Hong Kong Exchanges and Clearing Limited and The Stock Exchange of Hong Kong Limited take no responsibility for the contents of this announcement, make no representation as to its accuracy or completeness and expressly disclaim any liability whatsoever for any loss howsoever arising from or in reliance upon the whole or any part of the contents of this announcement.



China Smartpay Group Holdings Limited 中國支付通集團控股有限公司

(Incorporated in the Cayman Islands with limited liability) (Stock Code: 8325)

ANNUAL RESULTS ANNOUNCEMENT FOR THE YEAR ENDED 31 MARCH 2019

The board (the "**Board**") of directors (the "**Directors**") of China Smartpay Group Company Limited (the "**Company**", together with its subsidiaries, the "**Group**") hereby announces the annual results of the Group for the year ended 31 March 2019. This announcement, containing the full text of the 2019 annual report of the Company, complies with the relevant requirements of the Rules Governing the Listing of Securities on GEM of The Stock Exchange of Hong Kong Limited (the "**GEM Listing Rules**") in relation to information to accompany preliminary announcements of the annual results.

By order of the Board China Smartpay Group Holdings Limited Yan Dinggui Executive Deputy Chairman

Hong Kong, 28 June 2019

As at the date of this announcement, the Board comprises (i) three executive Directors, namely, Mr. Yan Dinggui, Dr. Cao Guoqi and Mr. Song Xiangping; (ii) one non-executive Director Mr. Zhang Huaqiao; and (iii) four independent non-executive Directors, namely, Mr. Wang Yiming, Mr. Lu Dongcheng, Dr. Yuan Shumin and Dr. Zhou Jinhuang.

This announcement, for which the directors of the Company collectively and individually accept full responsibility, includes particulars given in compliance with the GEM Listing Rules for the purpose of giving information with regard to the Company. The Directors, having made all reasonable enquiries, confirm that to the best of their knowledge and belief, the information contained in this announcement is accurate and complete in all material respects and not misleading or deceptive, and there are no other matters the omission of which would make any statement herein or this announcement misleading.

This announcement will remain on the "Latest Company Announcements" page of the GEM website at http://www.hkgem.com for at least 7 days from the date of its posting and on the Company's website at http://www.chinasmartpay.com.

CHARACTERISTICS OF GEM OF THE STOCK EXCHANGE OF HONG KONG LIMITED (THE "STOCK EXCHANGE")

GEM has been positioned as a market designed to accommodate small and mid-sized companies to which a higher investment risk may be attached than other companies listed on the Stock Exchange. Prospective investors should be aware of the potential risks of investing in such companies and should make the decision to invest only after due and careful consideration.

Given that the companies listed on GEM are generally small and mid-sized companies, there is a risk that securities traded on GEM may be more susceptible to high market volatility than securities traded on the Main Board of the Stock Exchange and no assurance is given that there will be a liquid market in the securities traded on GEM.

Hong Kong Exchanges and Clearing Limited and the Stock Exchange take no responsibility for the contents of this report, make no representation as to its accuracy or completeness and expressly disclaim any liability whatsoever for any loss howsoever arising from or in reliance upon the whole or any part of the contents of this report.

This report, for which the directors (the "Directors") of China Smartpay Group Holdings Limited (the "Company") collectively and individually accept full responsibility, includes particulars given in compliance with the Rules Governing the Listing of Securities on GEM of the Stock Exchange (the "GEM Listing Rules") for the purpose of giving information with regard to the Company. The Directors having made all reasonable enquiries, confirm that, to the best of their knowledge and belief the information contained in this report is accurate and complete in all material respects and not misleading or deceptive; and there are no other matters the omission of which would make any statement herein or this report misleading.

Contents



Corporate Information	3-4
Deputy Chairman's Statement	5
Management Discussion and Analysis	6-38
Biographical Details of Directors and Senior Management	39-41
Directors' Report	42-51
Corporate Governance Report	52-60
Environmental, Social and Governance Report	61-65
Independent Auditor's Report	66-72
Consolidated Income Statement	73
Consolidated Statement of Comprehensive Income	74
Consolidated Statement of Financial Position	75-76
Consolidated Statement of Changes in Equity	77-78
Consolidated Statement of Cash Flows	79
Notes to the Consolidated Financial Statements	80-179
Financial Summary	180

Corporate Information



DIRECTORS

Executive Directors

Mr. Yan Dinggui (Executive Deputy Chairman)Dr. Cao GuoqiMr. Song XiangpingMr. Fung Weichang (resigned on 30 October 2018)Mr. Xiong Wensen (resigned on 5 July 2018)

Non-executive Directors

Mr. Zhang Huaqiao *(Chairman)* Mr. Xie Zhichun (resigned on 22 October 2018)

Independent Non-executive Directors

Dr. Yuan Shumin Mr. Wang Yiming Mr. Lu Dongcheng Dr. Zhou Jinhuang

REGISTERED OFFICE

Cricket Square Hutchins Drive PO Box 2681 Grand Cayman KY1-1111 Cayman Islands

HEAD OFFICE AND PRINCIPAL PLACE OF BUSINESS

Office No. 01, 31st Floor Hong Kong Plaza 188 Connaught Road West Hong Kong

COMPANY SECRETARY

Mr. Tang Wai Leung, FCPA

COMPLIANCE OFFICERS

Dr. Yuan Shumin Dr. Cao Guoqi

AUDIT COMMITTEE

Dr. Yuan Shumin *(Chairman)* Mr. Wang Yiming Mr. Lu Dongcheng

REMUNERATION COMMITTEE

Dr. Yuan Shumin *(Chairman)* Mr. Wang Yiming Mr. Lu Dongcheng

NOMINATION COMMITTEE

Mr. Lu Dongcheng *(Chairman)* Mr. Wang Yiming Dr. Yuan Shumin

INTERNAL CONTROL COMMITTEE

Dr. Yuan Shumin *(Chairman)* Mr. Wang Yiming Mr. Lu Dongcheng

COMPLIANCE COMMITTEE

Dr. Cao Guoqi *(Chairman)* Mr. Wang Yiming Mr. Lu Dongcheng Dr. Yuan Shumin

AUTHORISED REPRESENTATIVES

Dr. Cao Guoqi Mr. Tang Wai Leung

COMPANY WEBSITE

www.chinasmartpay.com

STOCK CODE

08325

LEGAL ADVISOR

Tung & Co. Office 1601 16/F, LHT Tower 31 Queen's Road Central Hong Kong

AUDITOR

Mazars CPA Limited *Certified Public Accountants* 42/F, Central Plaza 18 Harbour Road Wan Chai Hong Kong



Corporate Information

HONG KONG SHARE REGISTRAR AND TRANSFER OFFICE

Union Registrars Limited Suites 3301-04, 33/F Two Chinachem Exchange Square 338 King's Road North Point Hong Kong

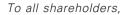
PRINCIPAL BANKERS

Dah Sing Bank Limited Bank of Communications Co., Limited Bangkok Bank Public Company Limited China Merchants Bank Co., Limited China Minsheng Bank

INVESTOR RELATIONS CONTACT

Phone: (852) 2546 8808 Fax: (852) 2546 3330 Email: info@smartpay.com.hk

Deputy Chairman's Statement



I hereby present the annual report of China Smartpay Group Holdings Limited (the "**Company**") and its subsidiaries (collectively referred to as the "**Group**") for the year ended 31 March 2019 to the shareholders of the Company.

For the year ended 31 March 2019, we recorded a net loss of approximately HK\$307.54 million. The loss was due to factors such as loss on early redemption of convertible bonds, loss on disposal of subsidiaries, impairment loss on goodwill and interests in associates, share-based compensation costs, spin-off expenses and interest expenses related to our bonds and convertible bonds. If we were to strip out such factors and items, our net loss for the financial year ended 31 March 2019 would be approximately HK\$72.15 million.

On the operational side, we will strengthen our business infrastructure, implement system reconstruction, focus on internal operation management, and strictly control various costs and expenses. In relation to payment platform and independently developed payment transaction system, the payment risk-control management system, coverage of merchant onboarding, risk assessment and approval, concurrent transaction monitoring and other payment processes will be optimised. 重慶小貸眾網小額貸款有限公司 ("**Massnet Microcredit**") has completed the update of credit system and the establishment of the credit investigation and reporting system of the central bank during the year. In respect of the prestige benefits business, the back-office IT systems will be restructured to meet business needs, including resources management system, appointment management system, merchant verification system, commodity item management system, sales management system and membership management system.

In response to the major adjustments to the regulatory policies in the People's Republic of China, we will timely adjust the product models in each segment, integrate the Group's business resources and enhance the business collaboration across various segments. For the payment segment, we will focus on breakthroughs in the industry solutions, and swiftly establish and expand the payment scale in different regions. During the year, we have built and successively rolled out numerous product lines for different segments such as cross-border payment, 開聯有道, 海外聚合, 商圈卡 and 積分商城 to facilitate our business model of "payment + industry solutions" and the continuous development of B-end enabling business solutions. Massnet Microcredit has maintained steady growth in its existing loan business, focused on launching the financing business, and proactively developed loan products in line with the Group's strategic upgrade and business integration to rapidly increase profitability. In regard to the prestige benefits segment, we have reinforced the channels of cooperation with banks, accelerated the expansion of new channels and established a flexible business model to maintain our advantages in product resources. Building on the existing basis of positioning bank card centres and credit card organisations as the major channel of cooperation, we have progressively explored more industry sectors to achieve more diversified and in-depth business collaboration with the channels of cooperation.

Currently, we are committed to integrating the Group's financial licensing resources to rapidly break through the development of our key industry business and realise steady growth in the Group's revenue and profit. We will continue to optimise the allocation of resources of the Group and different segments to create a sound and efficient operating system. We will continue to uphold the business direction of "enabling B-end" customers, with a focus on areas such as "human resources, cross-border e-commerce, payment aggregation" relying on the provision of scenarios and customer resources by our payment business. We will strive to solidify effective breakthroughs in business model innovation, product innovation, as well as industry resource integration and output.

On behalf of the Board, I would like to take this opportunity to express my gratitude to all shareholders, investors, and customers for their strong support.

Yan Dinggui Executive Deputy Chairman

Hong Kong, 28 June 2019

BUSINESS REVIEW

The Group offers a wide range of value-added and internet payment services to its customers and controls one of the only six payment service licences for nationwide prepaid cards and internet payment services in the People's Republic of China (the "**PRC**"). It has always been the Group's intention to provide its users with a one-stop solution combining payment, benefits and credit services. The Group operated in a steady and compliant manner and received recognition and commendation from regulatory authorities.

For internet payment business, the Group focuses on areas with rapid growth potentials and strives to establish partnerships with various parties to provide secure and convenient internet payment services for different financial institutions and bulk commodity trading platforms on the one hand, and provide cross-border payment and custom clearance services for cross-border e-commerce enterprises on the other hand. As one of the limited national prepaid card enterprises, we will utilise the resources of our branches to vigorously develop prepaid cards business across the nation in the future and intensively strengthened its presence in the areas of industry cooperation leveraging its own advantages.

According to the business data from third party payment industry, with internet payment business growth decelerating, prepaid card industry steadily developed within the criteria. A continuous stable growth of GDP and residents' income resulted in a general enhancement of self-discipline in the industry, a full acceleration of industrial opening and an extensive application and innovation of financial technology, and hence payment industry will keep growing up to a certain extent and go on developing rapidly.

For prestige benefits business, with the increased market demands and business cooperation needs, we launch the new official website and additional online sales channels to roll-out prestige benefits products directly to end customers in a gradual pace. In the prestige membership benefit service industry of banking and credit card organizations, in addition to the leading banks that issued more volume of the original credit cards, there are more and more small-and-medium banks concerned with benefit service for the cardholders and providing the customers of retail or credit card businesses with value-added benefit services. Besides, with the emerging consumption pattern of paid membership, there will be more demand for membership benefit in new retail sector and on internet platform. As to the industry ahead, there will be more service targets and larger market scale.

On 31 December 2018, the Group have executed a deed (the "**Deed of Confirmation**") confirming and ratifying the contents of their previous oral agreement made after their discussion and negotiation in relation to the second tranche consideration and the third tranche consideration contemplated under the sale and purchase agreement. Each of the vendors unconditionally and irrevocably waives and surrenders all his rights, title, interests and claims whatsoever (whether present or future) of and in the second tranche option, the third tranche option and the bonus absolutely in all respects and for all purposes; and releases and discharges the purchaser from all the obligations and liabilities to pay the sum of approximately HK\$37,766,000, being the total sum of the second tranche shortfall, the third tranche shortfall and the bonus, or any part thereof. For details, please refer to announcement dated 31 December 2018.

The Group is fully promoting further development of internet micro-credit business through infrastructure technology upgrading and business model optimisation. By adhering to its positioning of providing "inclusive financial services" and leveraging the internet scene platform, big data capability and technical applications, the Group will provide borrowers with various customised credit products based on their actual situations and meet their borrowing and consumption needs. Micro-credit industry experienced a greater development in the past few years and the assets formed by the internet credit providers represented by the leading internet enterprises such as BAT continually generated. In consideration of the development prospects for the businesses such as domestic consumption and personal operation, we are optimistic about the future industrial development. On 26 September 2018, the Group subscribed for the China Merchants Bank ("**CMB**") Wealth Management Product in the principal amount of RMB100,000,000 (equivalent to approximately HK\$113,850,000). The source of funds of the CMB subscription was made from the idle self-owned funds of the Group. The daily annualised rate of return of the CMB Wealth Management Product ranged from approximately 3% to approximately 3.5%. On 27 December 2018, the CMB Wealth Management Product under the CMB subscription is fully redeemed and the Group does not hold any CMB Wealth Management Product following the further CMB redemption.

For securities investment business, the Group entered into a sales and purchase agreement pursuant to which the Group agreed to transfer its 100% equity interests in a subsidiary, Vantage Network Global Network which held the equity investment in Nexion Technologies Limited (Stock code: 8420), at a consideration of HK\$5,000,000 to certain independent third parties in June 2018. The disposal transaction was completed on 4 June 2018. The fair value decrease of approximately HK\$10,463,000 up to date of disposal was recognised in other comprehensive expense during the year ended 31 March 2019.

Having considered the realisation of the accumulated change in fair value of equity investments, that was previously included in the fair value reserve (non-recycling), of approximately HK\$14,502,000 directly to accumulated losses, the total realised gain on disposal of a subsidiary of approximately HK\$5,018,000 was resulted.

On 28 September 2017, 8 February 2018, 8 May 2018, 27 June 2018 and 10 September 2018, the Group entered into a share disposal agreement and four supplemental agreements respectively. The purchaser, Mr. Wu Xiaoming ("**Mr. Wu**") agreed to purchase 508,000,000 ordinary shares of Zhi Cheng Holdings Limited ("**Zhi Cheng**"), the issued shares of which are listed on GEM (stock code: 8130), representing approximately 14.25% of the entire issued share capital of Zhi Cheng, at the price of HK\$0.16 per share. The total consideration is HK\$81,280,000. On 14 February 2019, the Group and Mr. Wu, as guarantors, and Dadi International Holdings Co., Limited ("**Dadi International**") as a new purchaser have entered into the new sales and purchase agreement that Dadi International has agreed to purchase 508,000,000 ordinary shares of Zhi Cheng, representing approximately 14.25% of the entire issued share capital of HK\$0.178 per share. For details, please refer to announcement dated 14 February 2019.

For merchant acquiring business, it is an established merchant acquirer in providing a suite of comprehensive payment processing services to merchants of all sizes frequently visited by Chinese tourists in Thailand.

There are three main revenue streams derived from the merchant acquiring business, including (i) MDR income; (ii) foreign exchange rate discount income; and (iii) marketing and distribution service income. For each successful transaction processed via its point-of-sale ("**POS**") terminals, MDR income is charged to its merchants based on certain percentage of the transaction value. Foreign exchange rate discount income is derived from its daily settlement with UnionPay International ("**UPI**") whereby a favourable spot exchange rate in Baht to United States dollars ("**US\$**") is offered by UPI in translating the nominated transaction value in Baht. The marketing and distribution service income represents the income derived from developing marketing channels for expanding the use of payment service system through its merchant network.



During the year, the merchant acquiring business continuously faced the risks of uncertainties in Thailand's economic outlook, its relationship with the People's Republic of China and the impact of Sino-US trade war, which would affect Chinese tourists' spending sentiments in Thailand. The management would continuously closely monitor the market conditions and adjust the business strategies to cope with the fluctuation in transaction value derived from its merchant network.

In July 2018, a boat carrying 105 people, mostly Chinese, sank on the way back from a popular snorkeling spot off the southern resort island of Phuket, causing a final death toll of 47 Chinese nationals. The situation worsened when the Deputy Prime Minister, General Prawit Wongsuwan, blamed Chinese tour operators in Phuket for the deadly accident. The speech caused rage among Chinese and a boycott was called. The Deputy Prime Minister then offered apology but not accepted by many Chinese. Such incident had an adverse impact on its revenue and net profit for the respective periods.

Spin-off of merchant acquiring business

Purpose of the Spin-Off

The principal purpose of the spin-off (the "Spin-Off") and the listing (the "Listing") of Oriental Payment Group Holdings Limited ("OPG") is to create separate listing platform on the Stock Exchange for the merchant acquiring business and the business activities engaged by the Group following completion of the Spin-off and the Listing (the "Remaining Group"), namely (i) the prepaid cards and internet payment business; (ii) the prestige benefits business; (iii) the internet micro-credit business; and (iv) the securities investment business (collectively known as the "Remaining Businesses") so that these business activities may raise equity and debt financing independently according to their respective business needs. The market positions and the valuation of the merchant acquiring business and the Remaining Businesses are distinctively different. Prior to the Spin-Off and the Listing, directors of the Group received from time to time feedbacks from shareholders and prospective investors that the positioning of the Group is unclear and that it would be difficult to appraise the value of the Group as a whole with such diverse business activities. Investors who have interest in the merchant acquiring business as one of the well recognised merchant acquiring businesses in this sector may not at the same time have interest in the Remaining Businesses. The situation limited the efforts of the Group in broadening its investor base. By implementing the Spin-Off and the Listing, the value of each of the merchant acquiring business and the Remaining Businesses would not rely on each other and can be fully reflected in the respective trading prices of their shares.

Benefits of the Spin-Off

The Spin-Off and the Listing are beneficial to the Company for the following reasons:

- (a) the Spin-Off will create an investment opportunity which would enable investors to have a better understanding of the business of the Remaining Group rather than a conglomerate of diversified business activities. The Remaining Businesses can then be valued on a standalone basis, which can release its true intrinsic value;
- (b) the Spin-Off and the Listing will allow the Company to target its shareholder base more effectively, which would in turn improve capital raising on a competitive basis and have better capital allocation to enhance growth within the Remaining Group;
- the Spin-Off and the Listing will lead to a more direct alignment of the responsibilities and accountability of the management of the Remaining Businesses with its operating and financial performance;
- (d) the Spin-Off and the Listing will enable each of the Company and OPG to have its own fund raising platform to directly and independently access both the debt and equity capital markets; and

(e) the Spin-Off and the Listing will deliver greater shareholder value to the Company on its merits and increase operational and financial transparency through which investors would be able to appraise and assess the performance and potential of the Remaining Businesses.

Based on the above backgrounds and benefits, the Board had decided to spin-off the Merchant Acquiring Business under separately listed company, OPG submitted application to the Stock Exchange in February 2018. The spin-off exercise was completed on 16 October 2018 and OPG became a separately listed company on the Stock Exchange with stock code 8613.

BUSINESS OUTLOOK

For prepaid cards and internet payment business, the Group has established or been actually operating several branch corporate entities, advancing the commencement of prepaid cards and internet business in each branch company. It is expected to attain a card issuing volume amounting to RMB2 billion for prepaid cards inside the PRC in FY2019 and a volume of 62.8 billion trades for internet payment. The current continuous stable growth of GDP and residents' income will provide a fundamental support to the sustainability of payment business. The regulators have constantly strengthened the regulation of non-banking payment institutions, and specifically cracked down on and investigated the operation of the payment business without license and the licensed institutions which provided the channels to the unlicensed institutions conducting payment business and therefore the payment institutions will be urged to reinforce their self-discipline and compliance management. As the Group legally commenced its business in strict compliance with the requirements in the long run, reinforcement of regulation by the regulators and crackdown on unlicensed operation of payment business may bring more businesses and customers to the Group, boosting the development of payment business for the Group. Focused on the breakthrough of the industrial solution, extending the progress everywhere can rapidly expand the payment scale. The module product lines such as cross-border payment, KLT Pay, 海外聚合, 商圈卡 & 積分商城 were established and launched in succession to promote the business model for "Payment + Industrial solution" and continue extending the direction to B-end enabling business. With the speedy growth of internet, the consumers have been used to utilizing the third party payment method to do consumptions. Meanwhile, the population of Chinese people who get used to online consumption keep growing at a fast pace and the growth rate has been up to 10% or above. With the eruption of internet mobile era and the development of 5G technology, the future third party companies will be more closely linked to human lifestyle in order to bring an all-round life service payment power to the people. On the other hand, Central Bank issued a series of significant regulatory measures against third party payment industry, which will speed up the restructuring of third party payment industry and will be a mix of challenges and opportunities for the payment companies being compliant with the requirements. The payment companies which develop within the criteria will embrace emergent developmental opportunities.

The mobile payment market represented by Singapore in Southeast Asia will be expanded, especially the integrated payment one that serves Chinese tourists. We have owned the integrated payment license in Singapore and will have a tremendous number of Chinese tourists who frequent Singapore and different Southeast Asian countries in the three years ahead, which will be a chance for us to be connected to the local micro, small and medium-sized merchants in Southeast Asia and a point of profit growth for new business. The mobile payment business of Southeast Asia is relatively outdated while a number of frequent Chinese tourists are nurturing such local payment market. We have plenty of experiences both in access to integrated payment and settlement system development and meanwhile, may seize the chance to diversify the merchant membership benefit products of Colourful and the financial credit products in compliance with the regulations in various Southeast Asian countries as well. This is the competitive advantage other peers do not have.

For internet-micro-credit business, Chinese government restricted the promotion for the networks of internet-micro-credit business and in general, prohibited the networking operational promotion. However, iMassBank with the support of abundant client base and database from the Group organically grew together

with the Group's business. Concurrently, the interest in inclusive finance (personal or small-and-micro enterprise) from licensed financial business and the developmental trend will exacerbate that sectorial competition and a higher standard in terms of product customization, customers' experience and etc. will be required. As a licensed internet-micro-credit institution, iMassBank will incessantly expand quality client sources and introduce fund leverages such as banks and trustees. Subject to effective risk control, the product patterns are enriched, the business scale enlarged and the profit contribution enhanced. Micro-credit finance introduces quality customer flow and gradually raises the interest rate reasonably in the form of combination of interindustry co-operations and intragroup resources.

For prestige benefits business, Colourful had a focus on the value-added services provided by banks and card issuing organizations to high-end cardholders, being a long-term partner with financial institutions and an officially designated service provider of Visa, Master, American Express and China UnionPay. As an experienced banking service provider for many years, Colourful, familiar with the benefits and rules of concession events of member loyalty program, has full procedural experience in member benefit services. After accumulation for many years, Colourful possesses a comprehensive IT system for eco-services, a sophisticated resources management platform & a merchant service platform (so that it can quickly expand and connect new benefits), a sophisticated customer service platform, a buffet platform, an afternoon tea platform, a hotel reservation platform, a hotel SPA platform, an airport/high-speed rail VIP lounge platform and a comprehensive online & offline merchant coupon code system, and all supermarket, food & beverage, entertainment, coffee and internet products may offer cash coupon and conversion coupon, which can bring diversified and customized products to the co-operative platforms. In order to meet the need of different business scenarios, with layout payment membership program and bonus point program, SaaS system for benefit services has been developed to integrate resources on the marketing platform for one-stop benefit services of internet technology + marketing platform + benefit services and in turn, to create a breakthrough as a pure role of provider, produce a full set of solution to benefit services, analyse the industrial business scenarios and come into production for establishment of an eco-system for open platform. On the other hand, Colourful utilizes its own licensed resources advantage to link itself to the financial services such as internet payment and consumption analysis for better use of the services to the Group's ecology. Colourful increases the share of procured and retailed products and in turn heightens the overall profit margin of the products via reduction of the share of use rate products. Through systematic and procedural optimization, it lowers labour participation and cuts manpower costs, strengthening optimization for existing partnership to lessen business costs across new benefit products (from hotel services to new products covering card, coupon, travel & healthcare), new business model (from products supply to system product services & operational services) and new industrial customers (from credit card centre to retail bank clients and clients from other industries). We have once updated the generation of the products in benefits business and set aside some products that have low gross profit and may incur losses, preferring providing the banks with better benefit service and also ensuring our own profit margin, to purely pursuing market share; on the other hand, the peer competition has become aggravated in mainland China and, combined with in-house product strategy adjustment at the same time, we generally arrange our own products' pricing, control our procurement costs in all aspects and implement pre-online product examination model to ensure that the profit margin would rise notably higher than that of last year.

For merchant acquiring business in Thailand, the Group faced the risks of uncertainties in Thailand's economic outlook, its relationship with China and the impact of Sino-US trade war, which would affect Chinese tourists' spending sentiments in Thailand. The management would closely monitor the market conditions and adjust the Group's business strategies to cope with the fluctuation in transaction value derived from its merchant network. By implementing the Spin-Off and the Listing, funding was raised by way of share offer and we expect to use in various investments including i) continuously improving the availability and enhancing functions of our stock of smart point-of-sale terminals; ii) developing our acquiring host system; iii) strengthening and broadening our marketing initiatives; iv) recruiting new talents; v) extending our payment processing services to cover other payment network associations; and vi) expanding to Cambodia.

As for the securities investment business, the Group will continue to capitalise on financial investment opportunities in the Company's related industries or markets to enhance capital returns, facilitate future growth and develop our core business segments.

FINANCIAL REVIEW

Revenue

The internet micro-credit services, the merchant acquiring transaction fee income and the foreign exchange rate discount income generated from merchant acquiring business in Thailand, the prepaid cards and internet payment business and the prestige benefits business all contributed to the total revenue of the Group for the year ended 31 March 2019. Total revenue of the Group for the year ended 31 March 2019 amounted to approximately HK\$629 million, of which approximately HK\$29 million was attributed to the internet micro-credit business; approximately HK\$298 million was attributed to the prepaid cards and internet payment business; approximately HK\$112 million was attributed to the merchant acquiring business in Thailand; and approximately HK\$190 million was attributed to the prestige benefits business respectively.

The Group's revenue for the year ended 31 March 2019 was approximately HK\$629 million, representing an increase of approximately 5% as compared to that of last year (2018: approximately HK\$598 million) because of the significant increase in the revenue of the prepaid cards and internet payment business. Such increase was mainly because the Group promoted online payment services actively and co-cooperate with different network merchants and the Group put in a lot of resources for enhancing the popularity of internet payment service. Meanwhile, according to the behaviors of the population of Chinese people in recent years, the trend for the use of electronic payment is increasing because it is more convenient and safe than that of cash payment.

As for the internet micro-credit business, the loan interest income decreased due to the settlement of one of the significant loans. Meanwhile, the Massnet Microcredit business temporarily suspended the lending business in the PRC in the first half of the financial year because it was monitored by the supervisory authority of Chongqing Financial Office and needed to optimise the system to comply with the requirement of Chongqing Financial Office.

Regarding to the prestige benefits business, the revenue from sales of prestige benefits card decreased mainly because the Group terminated the co-operation with a major customer, Shanghai Pudong Development Bank Co., Limited which recorded a significant decrease in issuance of prestige benefits cards because the gross profit margin was too low in regard to issuing prestige benefits cards. At the same time, the Group stopped to cooperate with some cold call centers because cold call marketing became less effective due to the PRC government's promotion and public awareness of telephone scam.

Hotel booking service income significantly decreased mainly because one of the major customers reduced their budget on credit cards loyalty points redemption and put fewer efforts to promote the redemption of loyalty point, which led to the decrease in service income. The Group did not continue the co-operation with another major customer, Shanghai Pudong Development Bank Co., Limited since August 2018. This led to a significant decrease in hotel booking service income.

As for the merchant acquiring business in Thailand, despite the slightly decrease in transaction volume handled, the increase in revenue was mainly attributable to a higher merchant discount rate ("**MDR**") charged for transactions in our merchant network using premium-class payment cards of China UnionPay.

Cost of Goods Sold/Cost of Services Rendered

Total cost of goods sold and cost of services rendered amounted to approximately HK\$501 million, representing an increase of approximately 38% as compared with that recorded in the last year. The cost of service rendered increased in line with the increase in revenue due to the operation model in prepaid cards and internet payment business changed during the year from acting as an agent to a principal. Therefore, the revenue and direct cost significantly increased and led to the significant decrease in gross profit margin.

General Administrative Expenses

The general administrative expenses of the Group for the year ended 31 March 2019 were approximately HK\$257 million, representing a decrease of approximately 4% from that of the last year. The decrease was primarily attributable to a decrease in share based compensation costs, salaries, allowances and other short-term employee benefits and, impairment loss on loan receivables and write-off of loan receivable.

Selling and Distribution Costs

The selling and distribution costs for the year ended 31 March 2019 amounted to approximately HK\$30 million, representing a decrease of approximately 51% from that in the last year. The decrease was mainly because the Group employed new information technology staff for development of the systems instead of outsourcing the development to the service providers and hence resulted in a decrease in the agency fee. Meanwhile, Massnet Microcredit re-started its online micro-credit business in May 2018 and changed the marketing strategy to fully relying on the suppliers for the promotion of their products and referral of potential borrowers.

Finance Costs

The finance costs for the year ended 31 March 2019 amounted to approximately HK\$48 million, representing an increase of approximately 2% from that in the last year. The increase was mainly due to the increase in the interest expenses on the convertible bonds and the secured interest bearing borrowings.

Loss for the Year

During the year ended 31 March 2019, the Group reported a net loss attributable to equity holders of the Company amounted to approximately HK\$308 million. Basic loss per share was approximately 18.74 HK cents as compared with approximately 23.03 HK cents recorded in the last year.

Impairment loss of goodwill and interest in associates

During the year ended 31 March 2019, goodwill of the business of AE investment Consulting Limited ("**AE Investment**") and its subsidiaries (the "**AE Group**") was impaired by approximately HK\$87,202,000 (the "**2019 AE Impairment**"), and goodwill of the business of Shenzhen Rongyifu Electronic Business Limited ("**Rongyifu**") was impaired by approximately HK\$8,651,000 (the "**2019 Rongyifu Impairment**").

Besides, during the year ended 31 March 2019, interest in associates of Shanghai Koolcloud Technology Co. Limited ("Koolcloud") and its wholly-owned subsidiary, Wuxi Kuyin Technology Limited (collectively referred to as the "Koolcloud Group") was impaired by approximately HK\$18,654,000 (the "2019 Koolcloud Impairment").

The AE Group

The AE Group witnessed a year-on-year decrease in total revenue in HK\$ by 32% in 2019. The decrease was chiefly attributable to the decrease in the revenue from issuance income of prestige benefits cards and hotel booking agency service income (the "**Prestige Benefits Business**") which is facing a more competitive market. In addition, the AE Group stopped to cooperate with one of the major customers and some cold call centers because cold call marketing became less effective due to the PRC government's promotion and public awareness of telephone scam. The AE Group did not meet the expected revenue in the previous forecast due to keen competitions in both markets.

In light of the challenging business environment in the Prestige Benefits Business, the Group applied a lower growth rate in the cash flow projections for the valuation for the goodwill of the Prestige Benefits Business by assessing the recoverable amount of the Prestige Benefits cash generated units ("**CGU**") with reference to the value-in-use calculation based on the cash flow projection of the AE Group, and thereby resulting in the 2019 AE Impairment. The value-in-use calculation is based on the estimated future cash flows expected to be derived from the asset or CGU discounted to its present value that reflects current market assessments of the time value of money and the risks specific to the asset or CGU and taken into consideration of the financial budgets approved by the Directors, which the management considered is the most suitable method for the assessment on the recoverable amount of the Prestige Benefit CGU. For details of the valuation method, major assumptions and the value of inputs used in the valuation, please refer to Note 16(c) to the consolidated financial statements.

Rongyifu

Rongyifu is engaged in the provision of internet payment clearing services (the "Internet Payment Clearing Business"). During the year ended 31 March 2019, with continuous diminishing in the customer portfolio maintained by the Internet Payment Clearing Business, Rongyifu ceased its existing business operation and there will be no revenue and profit generated in the future. Accordingly, the recoverable amount is minimal and not available for the valuation of goodwill. Therefore, impairment loss of remaining carrying amount was made on goodwill associated with the Internet Payment Clearing Business for the current reporting period and resulted in the 2019 Rongyifu Impairment. For details, please refer to Note 16(d) to the consolidated financial statements.

The Koolcloud Group

The Koolcloud Group is engaged in the manufacturing and trading of cutting-edge smart POS machines and related hardware, which could facilitate the expansion of the prepaid cards and internet payment business ("**Prepaid Cards and Internet Payment Business**") of the Group. In view of continuous diminishing in the revenue growth by the Koolcloud Group in recent years and coming future and profit will be diminishing in the future, the Group expected that there will have no cash inflow to the Group in the future. Accordingly, the recoverable amount is not available for the valuation of associate, and the 2019 Koolcloud Impairment was resulted, representing the remaining carrying amount of the interest in associates of the Koolcloud Group. For details, please refer to Note 15(d) to the consolidated financial statements.

Reasons for the change in assumptions used in the valuation for the impairment for the year ended 31 march 2019 as compared with the year ended 31 march 2018

(i) Financial forecast

AE Group has two revenue sources, namely, issuance income of prestige benefits card and hotel booking agency service income. The issuance income of prestige benefits card and hotel booking agency service income recorded a decrease of 23% and 56%, respectively, in 2019. The decrease was chiefly attributable to the decrease in the revenue resulted from facing stricter regulations and more competitive market. In addition, The AE Group stopped to cooperate with one of the major customers and some cold call centers because cold call marketing became less effective due to the PRC government's promotion and public awareness of telephone scam. Therefore, the management decides to lower the financial forecast for the valuation for the 2019 AE Impairment.

(ii) Growth rate/Gross profit margin

During the year ended 31 March 2019, as mentioned, due to stricter regulations from the PRC government and more competitive market, it is expected that the revenue growth rate of the Prestige Benefits Business would be decreased. Accordingly, the average growth rate has been lowered to 5% (2018: 10%).

Besides, based on the past performance on the increasing actual redemption rate of the hotel and catering entitlements, and expectation of market development, the gross profit margin has also been lowered to 11.9% (2018: 28.7%).

Meanwhile, as compared to the relevant industry growth forecast of the Prestige Benefits Business, the long-term growth rate is maintained at 3% (2018: 3%).

(iii) Discount rate

The discount rate applied was based on the same methodology in the previous year. The difference of discount rate between 2018 and 2019 is mainly because of the change in market parameter (i.e. the applied debt-to-equity ratio) and specific risk premium. The applied debt-to-equity ratio makes reference to comparable companies' trading data, while the specific risk premium was adjusted to reflect the uncertainty of business environment and market competitions.

(iv) Impairment of Rongyifu and the Koolcloud Group

Since the management expected that no revenue and profit would be generated from Rongyifu due to the cessation of business operation and no cash inflow contributed to the operation of the Koolcloud Group as mentioned above, no valuation is performed and full impairment is made on the remaining carrying amount on the goodwill of Rongyifu and interest in associates of the Koolcloud Group.

Impairment loss on trade receivables/loan receivables

(1) Trade receivables

The Group's customer base consists of a wide range of clients and the trade receivables are categorised by common risk characteristics that are representative of the customers' abilities to pay all amounts due in accordance with the contractual terms. The Group applies a simplified approach in calculating the expected credit loss ("**ECL**") for trade receivables and recognises a loss allowance based on lifetime ECL at each reporting date. The ECL under the provision matrix is calculated based on historical observed loss over the expected life of the trade receivables and adjusted for current and forward-looking factors to reflect differences between economic conditions during the period over which the historical data has been collected, current conditions and the Group's estimate on future economic conditions over the expected lives of the trade receivables. At 31 March 2019, the Group recognised loss allowance of approximately HK\$9,534,000 (2018: Nil) on the trade receivables.

(2) Loan receivables

The Group's loan receivables by geographical location are concentrated to debtors in the PRC and are influenced mainly by the individual characteristic of each customer. The Group has set up internal policies in determination of credit limits, credit approvals and other monitoring procedures to ensure that the follow-up action is taken to recover the overdue loan.

The Group's customer base consists of a wide range of loan receivables are categorised by common risk characteristics that are representative of the customers' abilities to pay all amounts due in accordance with the contractual terms. In estimating the ECL and in determining whether there is a significant increase in credit risk since initial recognition and whether the financial asset is credit-impaired, the Group has taken into account the historical actual credit loss experience for the borrowers and adjusted for forward-looking factors that are specific to the debtors and general economic conditions of the industry in which the counterparties operate, in estimating the probability of default of these financial assets, as well as the loss upon default in each case. At 31 March 2019, the Group recognised loss allowance of approximately HK\$37,515,000 (2018: approximately HK\$8,934,000) on the loan receivables.

LIQUIDITY AND FINANCIAL RESOURCES

The Group financed its operation through internally generated cash flows, public fund raising and other borrowings.

Disposal of Entire Shareholding in Zhi Cheng Holdings Limited ("Zhi Cheng") (stock code: 8130) and Early Redemption of Convertible Bonds

On 14 February 2019, Joy Grand Investment Limited ("**Joy Grand**"), an indirect wholly-owned subsidiary of the Company, Mr. Wu Xiaoming and Dadi International Holding Co., Limited ("**Dadi International**") entered into a sales and purchase agreement, pursuant to which Joy Grand agreed to sell, and Dadi International agreed to purchase, 508,000,000 ordinary shares, representing 14.25% of the entire issued share capital of Zhi Cheng, at a consideration of HK\$90,424,000 in aggregate, representing a price of HK\$0.178 per share. For details, please refer to the announcement of the Company dated 14 February 2019. The full consideration was used for the early redemption of the convertible bonds (the "**Redemption**") in the aggregate outstanding principal amount of USD12,000,000. The Redemption completed on 22 March 2019. For details, please refer to the announcement dated 22 March 2019.

At as 31 March 2019, the Group's other long-term borrowings amounted to Baht25,500,000 (equivalent to approximately HK\$6,335,000) (31 March 2018: Baht7,650,000 (equivalent to approximately HK\$1,936,000)) because a non-controlling shareholder, holding the issued and paid up preference share capital of OCG Thailand, carries a cumulative dividend at 9.5% per annum and such dividend was recorded as finance costs.

The gearing ratio of the Group, calculated as a ratio of total borrowings to total assets, for the years ended 31 March 2019 and 31 March 2018 were approximately 19.7% and 18.5% respectively.

As at 31 March 2019, the Group had net current assets of approximately HK\$139.54 million (2018: approximately HK\$715.42 million). Current ratio as at 31 March 2019 was approximately 1.17 (2018: approximately 2.24). The cash and cash equivalents of the Group as at 31 March 2019 were approximately HK\$201.03 million (2018: approximately HK\$289.22 million).

CAPITAL STRUCTURE

The total equity attributable to equity holders of the Company amounted to approximately HK\$948.91 million as at 31 March 2019 (2018: approximately HK\$1,322.49 million).

FOREIGN EXCHANGE EXPOSURE

The Group mainly operates in Hong Kong, the PRC and Thailand with the majority of business transactions being denominated and settled in Hong Kong dollars ("**HK\$**"), Renminbi ("**RMB**") and Baht, which are the functional currencies of relevant subsidiaries. The Group's trade receivables arising from the operation of merchant acquiring business in Thailand are mainly denominated in United States dollars ("**US\$**"). The Directors and senior management have monitored the related foreign currency risk exposure closely. Pursuant to a written foreign currency hedging policy approved by the Directors, the Group will enter into foreign currency forward contracts should the needs arise. As at 31 March 2019, the Group has outstanding foreign currency forward contracts for the exchange of US\$ with Baht of US\$5,400,000 (equivalent to approximately HK\$42,386,000) (2018: US\$6,000,000 (equivalent to approximately HK\$47,090,000)). The Directors and senior management will continue to monitor the foreign exchange exposure and will consider other applicable derivatives when necessary. Save as disclosed above, the Group did not have other derivatives for hedging against the foreign exchange rate risk as at 31 March 2019.

RESULTS AND DIVIDENDS

For the year ended 31 March 2019 the Group recorded a revenue of approximately HK\$629.44 million (2018: approximately HK\$589.48 million) and a loss attributable to equity holders of the Company of approximately HK\$308.14 million as compared with approximately HK\$361.23 million for the previous year. The basic loss per share was 18.47 HK cents (2018: basic loss per share 23.03 HK cents).

The Board does not recommend the payment of a final dividend for the year ended 31 March 2019 (2018: Nil).

EMPLOYEES AND REMUNERATION POLICY

As at 31 March 2019, the Group had a total staff of 389 (2018: 332) of whom 20 (2018: 26) was based in Hong Kong, 351 (2018: 288) were based in the PRC, 17 (2018: 17) were based in Thailand and 1 (2018: 1) was based in Singapore. The Group develops its human resources policies and procedures based on performance, merit and market conditions. The benefits provided by the Group to its employees include discretionary bonuses, medical schemes and share options. Discretionary bonus is linked to the performance of the Group as well as individual performance. The Group also arranges its staff for training to enhance their skills and knowledge.

MATERIAL ACQUISITIONS, DISPOSALS AND SIGNIFICANT INVESTMENT

Save as disclosed in this report, the Group has made no other material acquisitions, disposals or any significant investments during the year ended 31 March 2019.

CAPITAL COMMITMENTS

Save as disclosed in this annual report, as at 31 March 2019, the Group had commitments contracted for but not provided in the consolidated financial statements amounting to approximately HK\$14 million (2018: approximately HK\$15 million) in respect of the acquisition of equity interests in associates and approximately HK\$4 million (2018: Nil) in respect of intangible assets.

CHARGES ON ASSETS

Save as disclosed in this annual report, as at 31 March 2019, the Group did not have any charges on assets.

CONTINGENT LIABILITIES

Save as disclosed in this annual report, as at 31 March 2019, the Group did not have any significant contingent liabilities.

EVENTS AFTER THE REPORTING PERIOD

Details of the significant events after the reporting period are set out in note 40 to the consolidated financial statements.

INFORMATION ON THE STRUCTURED AGREEMENTS

(i) On 20 April 2015, the Group entered into sale and purchase agreements (the "Agreements") with certain independent third parties (the "Vendors") pursuant to which the Group/the Vendors both agree to acquire/sell the entire equity interests of the AE Group (the "AE Acquisition"). The AE Group is primarily engaged in the issuance of prestige benefits cards to premium consumers and financial institutions. Details of the AE Acquisition are set out in the Company's circular dated 12 June 2015.

The completion of the AE Acquisition is conditional upon, inter alias, satisfaction of the approval of the AE share subscription contemplated thereunder in a general meeting of the Company which shall not be waived in any event. Accordingly, the AE Acquisition and the AE share subscription was considered as a single transaction.

On 8 July 2015, the AE Acquisition was completed.

On 17 July 2015, the Company also completed a subscription agreement with the Vendors to issue and subscribe 63,953,488 ordinary shares of the Company at the subscription price of HK\$2.15 per share, amounting to proceeds of approximately HK\$137.5 million (the "**AE First Tranche Share Subscription**"). Upon the completion of the AE First Tranche Share Subscription, the first tranche consideration of the AE Acquisition was deemed to be satisfied.

63,953,488 ordinary shares issued under the AE First Tranche Share Subscription were deemed as part of the consideration transferred for the AE Acquisition. The fair value of the shares issued was measured in accordance with the published share price at the date of acquisition (i.e. 8 July 2015).

The second tranche consideration and the third tranche consideration of the AE Acquisition shall be a maximum of HK\$125 million which shall be settled by the allotment and issue of a maximum of 58,139,534 new ordinary shares of the Company at an issue price of HK\$2.15 per share to the Vendors. The second tranche consideration and the third tranche consideration of the AE Acquisition is subject to adjustments on the basis of the performance targets as stated in the Agreements in respect of the AE Acquisition.

On 11 January 2017, an aggregate of 25,116,279 ordinary shares of the Company was allotted and issued at the subscription price of HK\$2.15 per Share (the "**AE Second Tranche Share Subscription**") as settlement of the second tranche consideration of the AE Acquisition.

On 5 December 2017, an aggregate of 33,023,255 ordinary shares of the Company was allotted and issued at an agreed price of HK\$2.15 per Share (the "**AE Third Tranche Share Subscription**") as settlement of the third tranche consideration of the AE Acquisition.

By implementation of a series of structured agreements entered between an indirect wholly owned subsidiary of the Company, 客樂芙信息技術(上海)有限公司 (Colourful Message Technology (Shanghai) Limited*, "**Colourful**") upon completion of the AE Acquisition, Shanghai Jingyuan and the legal owners of Shanghai Jingyuan (the "**Colourful Structured Agreements**"), Colourful had obtained control over Shanghai Jingyuan and Colourful is entitled, or has rights, to variable returns from its involvement with Shanghai Jingyuan and has the ability to affect those returns through its power over Shanghai Jingyuan.

A summary of the information of AE Group, Colourful, Shanghai Jingyuan, Shanghai Jingyuan Shareholders and the Colourful Structured Agreements entered into between Colourful and Shanghai Jingyuan is set out below.

1.1 Particulars of AE Investment, AE Group, Colourful and Shanghai Jingyuan

AE Investment is an investment holding company incorporated in Hong Kong with limited liability. AE Group is principally engaged in the issuance of prestige benefits cards to premium consumers and financial institutions.

Colourful is a company incorporated in the PRC with limited liability. The entire interest of Colourful is wholly owned by AE Investment and indirectly held by the Group upon completion of the AE Acquisition. It has an approved business scope of provision of computer software development, design, production; sales of self-developed products; provision of related information technology consultation and technical support services; the wholesaling of similar computer software products; conducting import and export business; and provision of agency service for commission (other than auction).

Shanghai Jingyuan is a limited liability company incorporated in PRC.

The registered shareholders of the Shanghai Jingyuan are Mr. Lin Xiaofeng(林曉峰)("**Mr. Lin**") and Mr. Sun Yixin(孫懿鑫)("**Mr. Sun**"). Each of Mr. Lin and Mr. Sun owns 50% of the equity interests of the Shanghai Jingyuan as at the date of this report.

Mr. Lin is a PRC citizen. He is a registered shareholder of the Shanghai Jingyuan holding, as at the date of this report, 50% of the equity interests of the Shanghai Jingyuan and is an employee of the Group.

Mr. Sun is a PRC citizen. He is a registered shareholder of the Shanghai Jingyuan holding, as at the date of this report, 50% of the equity interests of the Shanghai Jingyuan and is an employee of the Group.

It is primarily engaged in the issuance and sales of the benefit cards to premium consumers and financial institutions. Colourful entered into the Colourful Structured Agreements with Shanghai Jingyuan in order to gain control over financing and business operations of Shanghai Jingyuan, and to be entitled to the economic interest and benefits of Shanghai Jingyuan.

* English translation for identification purpose only

1.2 Description of the business of AE Group

A substantial portion of revenue and profit of AE Group was derived from its issuance and sales of the benefits card business. AE Group generates revenue through its benefit cards via (i) telemarketing of benefit cards by the call center of its partner banks; and (ii) the bulk purchase of the benefit cards by banks and card issuing companies.

1.3 Summary of the major terms of the Colourful Structured Agreements

The Colourful Structured Agreements have been entered into among the parties to facilitate the contractual arrangement among AE Group, Colourful and Shanghai Jingyuan. Through the Colourful Structured Agreements and the AE Acquisition, the Group is able to exercise full and effective control over the finance and operation of Shanghai Jingyuan and in effect obtain the entire economic interest and benefits in Shanghai Jingyuan.

The Colourful Structured Agreements include (i) the Business Cooperation Agreement; (ii) the Technical Consultation and Services Agreement; (iii) the Pledge Agreements; (iv) the Share Disposal Agreements; (v) the Voting Rights Proxy Agreements; (vi) the Spouse Consent; and (vii) the Undertaking Letters entered into by the relevant parties. A summary of the principal terms of the Colourful Structured Agreements is set out below:

A. Business Cooperation Agreement

Parties:	(i) Colourful; and
	(ii) Shanghai Jingyuan.
Term:	The Business Cooperation Agreement shall take effect from the date of its execution and shall remain effective unless it is terminated by Colourful by giving 30 days' prior written notice to Shanghai Jingyuan or is required to be terminated under applicable PRC laws and regulations.
Services:	Pursuant to the Business Cooperation Agreement, Shanghai Jingyuan appointed Colourful as its exclusive service provider to provide complete technical support, business support and related consulting services during the term of the Business Cooperation Agreement in accordance with its terms and conditions, which may include all necessary services within the scope of Shanghai Jingyuan's business as may be determined from time to time by Shanghai Jingyuan and consented by Colourful, such as technical services, business consultations, equipment or property leasing, marketing consultancy, system integration, product research and development, system maintenance. Under the approved business scope of Colourful, Colourful is allowed to (i) provide computer software development, design and production; (ii) sell self-developed products; (iii) provide related information technology consultation and technical support services; (iv) conduct wholesale of similar computer software products; (v) conduct import and export business; and (vi) provide agency service for commission (other than auction). Accordingly, these services are provided within the approved business scope of Colourful.
Fees:	Details of the services to be provided by Colourful to Shanghai Jingyuan, the service fees and the payment terms are set out in the

Technical Consultation and Services Agreement.

- B. Technical Consultation and Services Agreement
 Parties: (i) Colourful; and
 - (ii) Shanghai Jingyuan.

Term:

The Technical Consultation and Services Agreement shall be effective perpetually from the date of its execution until Colourful agrees in writing to its termination.

Services: Pursuant to the Technical Consultation and Services Agreement, Colourful is the exclusive consultation and service provider of Shanghai Jingyuan and shall provide consultation and services to Shanghai Jingyuan in the areas of funding, human resources, technology and intellectual properties. The consultation and services to be provided by Colourful include (i) research and development of the relevant software and technology according to the needs of Shanghai Jingyuan's business and granting of the right to use the relevant software and technology to Shanghai Jingyuan; (ii) development, design, monitoring, testing and troubleshooting of the computer network equipment and website(s) of Shanghai Jingyuan; (iii) providing training and technical support to the staff of Shanghai Jingyuan; and (iv) providing consultation services regarding the marketing of Shanghai Jingyuan. Under the approved business scope of Colourful, Colourful is allowed to (i) provide computer software development, design and production; (ii) sell self-developed products; (iii) provide related information technology consultation and technical support services; (iv) conduct wholesale of similar computer software products; (v) conduct import and export business; and (vi) provide agency service for commission (other than auction). Accordingly, these services are provided within the approved business scope of Colourful.

Fees: Shanghai Jingyuan shall pay an annual service fee of RMB1 million to Colourful for the technical consultation services under the Technical Consultation and Services Agreement. Such fees will be payable on quarterly basis and shall be settled within 15 business days after the beginning of the relevant quarter. Nevertheless, in the event that Shanghai Jingyuan does not have sufficient working capital to settle the service fees, Shanghai Jingyuan has the right not to settle such fees.

Apart from the abovementioned annual service fees, Shanghai Jingyuan shall also, based on the actual amount of technical consultation and services provided by Colourful under the Technical Consultation and Services Agreement in the relevant quarter, pay a quarterly floating service fee to Colourful. Such floating fees shall be in the amount equivalent to the net income of Shanghai Jingyuan in the relevant quarter, including but not limited to, its revenue in each quarter or to be determined after taking into account, among other things, the number and qualification of the staff deployed to provide services and the time spent to provide the services for the relevant quarter.

/ ///			
С.	Pledge Agreements		
	Parties:	(i)	Colourful (as pledgee);
		(ii)	Shanghai Jingyuan Shareholders (each of them entered into a Pledge Agreement separately)(as pledgor); and
		(iii)	Shanghai Jingyuan.
	Pledge:	Pursuant to the Pledge Agreements, each of Shanghai Ji Shareholders pledged to Colourful his/her respective equity in in Shanghai Jingyuan as security for the full performance by S Jingyuan Shareholders and Shanghai Jingyuan of their obligation the Colourful Structured Agreements and the timely and full p of fees payable to Colourful under the Colourful Structured Agree (including but not limited to the consultation and service fees). The pledge shall take effect from the date of registration of th with the relevant Industrial and Commercial Administration in the PRC and shall remain effective until the abovement registration is discharged or released. The parties agreed that three business days following the execution of the Pledge Agreet Shanghai Jingyuan Shareholders and Shanghai Jingyuan shall the pledge in the shareholders' register of Shanghai Jingyuan.	
		the C	to the full payment of the consultation and service fees under olourful Structured Agreements, Colourful shall have the right to se of the pledge under the Pledge Agreements.
	Termination:	If (i) the Colourful Structured Agreements (other than the Agreements) are terminated in accordance with their resp terms; (ii) Shanghai Jingyuan shall no longer be held respo for any obligations under the Colourful Structured Agreement (iii) Colourful agrees in writing to terminate the Pledge Agree the Pledge Agreements shall be terminated and Colourful sha release the equity pledge under the Pledge Agreements as so reasonably practicable.	
	Undertakings:		ghai Jingyuan Shareholders and Shanghai Jingyuan undertake to Irful, among other things, that:
		(i)	unless with the prior written consent of Colourful, Shanghai Jingyuan shall not commence any operation activities (other than its ordinary and usual business) and shall not incur, inherit, provide guarantee for, or allow the existence of, any liability;
		(ii)	they shall maintain the asset value of Shanghai Jingyuan and shall not conduct any act or omission which will affect the operating conditions and asset value of Shanghai Jingyuan;

- (iii) unless with the prior written consent of Colourful, Shanghai Jingyuan shall not enter into any agreements with other party (other than those entered into in its ordinary and usual course of business); and
- (iv) without the prior written consent of Colourful, Shanghai Jingyuan Shareholders and Shanghai Jingyuan shall not, from the date of the Pledge Agreement, dispose of, transfer, pledge, or through any other means to dispose of any of the legal or beneficial interests of Shanghai Jingyuan over its assets, business or income, or creating any encumbrances over such interests.

Shanghai Jingyuan Shareholders (as the pledgors) undertakes to Colourful (as the pledge), among the other things, that:

- (i) saved in respect of the performance of the obligations of the parties under the Share Disposal Agreements, Shanghai Jingyuan Shareholders shall not, without the prior written consent of Colourful, transfer their equity interests in Shanghai Jingyuan, or create or allow the creation of any encumbrances over their equity interests in Shanghai Jingyuan during the term of the Pledge Agreements.
- D. Share Disposal Agreements

Parties:

(i) Colourful;

- (ii) Shanghai Jingyuan; and
- (iii) Shanghai Jingyuan Shareholders (each of them entered into a Share Disposal Agreement separately).
- Option: In consideration of the payment of RMB1 by Colourful, Shanghai Jingyuan Shareholders irrevocably agreed that on the condition that it is permitted by the PRC laws, Colourful has the right to require Shanghai Jingyuan Shareholders to fulfill and complete all approval and registration procedures as required under the PRC laws so as to allow Colourful to purchase, or designate one or more persons (each, a "**Designee**") to purchase, the entire equity interests of Shanghai Jingyuan Shareholders in Shanghai Jingyuan or any part thereof, at one or multiple time(s) at any time at Colourful's sole and absolute discretion and at the lowest price as permitted by the laws of PRC at the relevant time (such right being the "**Equity Interests Purchase Option**"). Colourful's Equity Interests Purchase Option shall be exclusive. Shanghai Jingyuan agrees to the grant by Shanghai Jingyuan Shareholders of the Equity Interests Purchase Option to Colourful.

Without the prior written consent of Colourful, Shanghai Jingyuan Shareholders shall not assign or delegate its rights and obligations under the Share Disposal Agreements.

Term: The Share Disposal Agreements shall take effect from the date of its execution and shall remain effective until all the equity interests in Shanghai Jingyuan owned by Shanghai Jingyuan Shareholders have been legally transferred to Colourful or its designee(s) in accordance with the terms of the Share Disposal Agreements.

Undertakings: Shanghai Jingyuan Shareholders and Shanghai Jingyuan undertake to Colourful, among other things, that:

- unless with the prior written consent of Colourful, Shanghai Jingyuan shall not commence any operation activities (other than its ordinary and usual business) and shall not incur, inherit, provide guarantee for or allow the existence of, any liability;
- they shall maintain the asset value of Shanghai Jingyuan and shall not conduct any act or omission which will affect the business operations and asset value of Shanghai Jingyuan; and
- (iii) unless with the prior written consent of Colourful, Shanghai Jingyuan shall not enter into any agreements with other party (other than those entered into in its ordinary and usual course of business).

Shanghai Jingyuan Shareholders further undertake to Colourful, among other things, that:

- (i) without the prior written consent of Colourful, Shanghai Jingyuan Shareholders shall not dispose of, transfer, pledge, or through any other means to dispose of any of their legal or beneficial interests of Shanghai Jingyuan, or creating any encumbrances over the legal or beneficial interests of Shanghai Jingyuan, save in respect of the pledge of equity interests to Colourful in accordance with the terms of the Pledge Agreements;
- (ii) Shanghai Jingyuan Shareholders shall procure the board of directors of Shanghai Jingyuan not to approve any sale, transfer, pledge, disposal or creation of any encumbrances over the legal or beneficial interests of Shanghai Jingyuan without the prior written consent of Colourful, save in respect of the pledge of equity interests to Colourful in accordance with the terms of the Pledge Agreements; and
- (iii) Shanghai Jingyuan Shareholders shall procure the board of directors of Shanghai Jingyuan not to approve any acquisition or investment from any person, either individually by Shanghai Jingyuan or jointly with any other person, without the prior written consent of Colourful.

- E. Voting Rights Proxy AgreementsParties: (i) Colourful;
 - (ii) Shanghai Jingyuan; and
 - (iii) Shanghai Jingyuan Shareholders (each of them entered into a Voting Rights Proxy Agreement separately).
 - Proxy of voting rights: Pursuant to the Voting Rights Proxy Agreements, Colourful (or its designee, which/who can be a director or successor of the direct or indirect shareholder of Colourful (including a liquidator replacing such director and/or his/her successor)) will have the power to, inter alia, exercise all shareholder's voting rights with respect to all matters to be discussed and voted in the shareholders' meeting of Shanghai Jingyuan, including but not limited to designation and appointment of, among others, director, chief executive officer and other senior management members of Shanghai Jingyuan, and execution of all necessary documents to be signed by the shareholders of Shanghai Jingyuan, minutes of Shanghai Jingyuan and any documents for registration to be lodged with relevant authority for and on behalf of Shanghai Jingyuan Shareholders.
 - Term: The Voting Rights Proxy Agreements shall be effective perpetually from the date of its execution until Colourful agrees in writing to its termination.
 - Undertakings: Shanghai Jingyuan Shareholders and Shanghai Jingyuan undertake to Colourful, among other things, that:
 - unless with the prior written consent of Colourful, Shanghai Jingyuan shall not commence any operation activities (other than its those ordinary and usual business) and shall not incur, inherit, provide guarantee for, or allow the existence of, any liability;
 - they shall maintain the asset value of Shanghai Jingyuan and shall not conduct any act or omission which will affect the operating conditions and asset value of Shanghai Jingyuan; and
 - (iii) unless with the prior written consent of Colourful, Shanghai Jingyuan shall not enter into any agreements with other party (other than those entered into in its ordinary and usual course of business).

F. Spouse Consent Parties:

Shanghai Jingyuan Shareholders (as the spouse of each other).

Particulars: Pursuant to the Spouse Consent, the spouse of each of Shanghai Jingyuan Shareholders confirmed, inter alia, (i) that he/she does not have any interests in the equity interests in Shanghai Jingyuan held by his/her spouse and undertakes not to make any claim in relation to such interests in Shanghai Jingyuan; (ii) confirms that the Pledge Agreement, the Share Disposal Agreement and the Voting Rights Proxy Agreement entered into by each of Shanghai Jingyuan Shareholders and any amendment or termination of such documents do not require his/her consent; (iii) undertakes to sign all the necessary documentation and do all necessary acts to ensure the proper performance of the aforesaid documents; and (iv) undertakes that if he/she is, due to whatsoever reason, entitled to any equity interests in Shanghai Jingyuan held by his/her spouse, he/she will be bound by the obligations as its shareholder under those documents (as amended from time to time), and to notify Colourful immediately of any breach of such documents or any material change of Shanghai Jingyuan and to assist Colourful in protecting its legitimate rights and obligations under those documents

- G. Undertaking Letters Parties:
- (i) Colourful; and
- (ii) Shanghai Jingyuan Shareholders (each of them entered into a Undertaking Letter separately).

Undertaking: The undertakings of Shanghai Jingyuan Shareholders under the Undertaking Letters are as follows:

- (i) to follow the instructions of Colourful in relation to the amendments to or termination of the Colourful Structured Agreements for compliance with (i) the laws, regulations and rules in the PRC (as amended from time to time); (ii) the GEM Listing Rules and the relevant rules and requirements as promulgated or amended from time to time; and (iii) the approval of Shareholders (other than those required to abstain from voting under the GEM Listing Rules) at the general meeting of the Company in respect of amendments to and/or termination of the Colourful Structured Agreements. Shanghai Jingyuan Shareholders shall also agree with such amendments to or termination of the Colourful Structured Agreements and procure Shanghai Jingyuan to agree to the same;
- after termination of the Colourful Structured Agreements, Shanghai Jingyuan Shareholders shall immediately and unconditionally return to Colourful the consideration received in any form pursuant to the Colourful Structured Agreements. Each of Shanghai Jingyuan Shareholders further undertakes that he/she would procure Shanghai Jingyuan to do the same;

- (iii) necessary arrangements have been made to protect the rights of Colourful under the Colourful Structured Agreements in case of death, bankruptcy or divorce of Shanghai Jingyuan Shareholders;
- (iv) to transfer his/her interest in Shanghai Jingyuan and all the rights attached thereto at the lowest price as permitted by the PRC laws to the individual or entity as designated by Colourful in accordance with the applicable PRC laws in the event that any one of Shanghai Jingyuan Shareholders (as the case may be) becomes incapable of performing the normal duty as a shareholder of Shanghai Jingyuan due to death, bankruptcy, divorce or any other incident; and
- (v) not to incur any unsecured personal loan (either oneoff or accumulated) in an aggregate amount of more than RMB100,000 without written consent of Colourful or its direct or indirect shareholders.

2. Revenue and assets subject to the Colourful Structured Agreements

The revenue attributable to Shanghai Jingyuan (i.e. the Colourful Structured Agreements) amounted to approximately RMB168,220,000 (equivalent to approximately HK\$190,740,000) for the year ended 31 March 2019 (2018: approximately RMB252,908,000 (equivalent to approximately HK\$282,935,000)). The total assets and net liabilities attributable to Shanghai Jingyuan (i.e. the Colourful Structured Agreements) amounted to approximately RMB102,352,000 (equivalent to approximately HK\$119,465,000) (2018: approximately RMB80,188,000 (equivalent to approximately HK\$100,235,000)) and RMB28,197,000 (equivalent to approximately HK\$32,911,000) (2018: net assets of RMB8,577,000 (equivalent to approximately HK\$10,721,000)) as at 31 March 2019.

3. Reasons for using the Colourful Structured Agreements

Shanghai Jingyuan is principally engaged in the issue and sale of prestige benefits card and it has commissioned its partner banks and credit card centers to sell its benefit cards via telemarketing. The sales of the benefit cards through telemarketing represented over 70% of Shanghai Jingyuan's total revenue. Telemarketing of Shanghai Jingyuan is mainly done through two channels, namely the third party call center and the call centers of the partner banks. However, the partner banks are aware of the privacy issues in respect of customers' data being handled by third party call center and are seeking to separate its sales and marketing functions of the benefit cards from its own call center business. As a result, the partner banks have requested Shanghai Jingyuan to set up its own call center and gradually shift all telemarketing activities to Shanghai Jingyuan's call center.

Shanghai Jingyuan currently possesses the licence for value-added telecommunications business operation (增值電信業務經營許可證) (the "**Licence**") issued by 中華人民共和國工業和信息化部 (the Ministry of Industry and Information Technology of the PRC) ("**MIIT**") which permits Shanghai Jingyuan's operation of call center business in the PRC.

According to the PRC legal adviser of the Group, the call center business operated by Shanghai Jingyuan is regulated by the relevant telecommunications regulatory departments of the PRC and is a type of value-added telecommunications business in which foreign investment is restricted. Foreign investment in such business is subject to the pre-approval by the MIIT. According to 外商投資電信企業管理規定 (the Provisions on the Administration of Foreign-funded Telecommunications Enterprises),

^{*} English translation for identification purpose only

the ultimate proportion of contribution of the foreign investors of a foreign-funded telecommunications enterprise that is engaged in the value-added services (including the radio paging business in the basic telecommunications services) shall not be more than 50%. In addition, according to 外商投資產 業指導目錄(2015年修訂) (the Catalogue of Industries for Guiding Foreign Investment (2015 Amended)), value-added telecommunications business is a business with restricted foreign investment and foreign ownership in such business cannot exceed 50% (except for e-commerce business).

4. Risks relating to the Colourful Structured Agreements

The PRC government may determine that the Colourful Structured Agreements do not comply with the applicable laws and regulations:

The PRC legal adviser of the Group is of the opinion that the Colourful Structured Agreements do not violate the mandatory laws and regulations in the PRC and are not considered to be in violation of Article 52 of the PRC Contract Law, which renders void any contracts deemed to be "concealing illegal intentions with a lawful form", and the related rules of the General Principle of Civil Law of the PRC, and therefore they are valid, binding and enforceable among relevant parties. However, the PRC legal adviser of the Group is also of the view that there can be no assurance that the Colourful Structured Agreements will be deemed by the relevant governmental or judicial authorities to be in compliance with the existing or future applicable PRC laws and regulations, or the relevant governmental or judicial authorities may in the future interpret the existing laws or regulations in the way that the Colourful Structured Agreements will be deemed to be in compliance of the PRC laws and regulations.

The Colourful Structured Agreements may not be as effective as direct ownership in providing control over Shanghai Jingyuan:

The Group relies on contractual arrangements under the Colourful Structured Agreements with Shanghai Jingyuan to operate the benefits card business in the PRC. These contractual arrangements may not be as effective in providing the Group with control over Shanghai Jingyuan as direct ownership in rare circumstances. If the Group had direct ownership of Shanghai Jingyuan, the Group would be able to deal with the equity interests in and the assets of Shanghai Jingyuan under any winding up situation.

Shanghai Jingyuan Shareholders may have potential conflict of interests with the Group:

The Group's control over Shanghai Jingyuan is based on the contractual arrangement under the Colourful Structured Agreements. Therefore, conflict of interests of Shanghai Jingyuan Shareholders will adversely affect the interests of the Company.

The contractual arrangements under the Colourful Structured Agreements may be subject to scrutiny of the PRC tax authorities and transfer pricing adjustments and additional tax may be imposed:

The Group could face material adverse tax consequences if the PRC tax authorities determine that the contractual arrangements under the Colourful Structured Agreements were not entered into based on arm's length negotiations. If the PRC tax authorities determine that the Colourful Structured

Agreements were not entered into on an arm's length basis, they may adjust the Group's income and expenses for PRC tax purposes in the form of a transfer pricing adjustment. A transfer pricing adjustment could adversely affect the Group's financial position by increasing the relevant tax liability without reducing the tax liabilities of Shanghai Jingyuan, and this could further result in late payment fees and other penalties to Shanghai Jingyuan for under-paid taxes. As a result, any transfer pricing adjustment could have a material adverse effect on the Group's financial position and results of operations.

The Company does not have any insurance which covers the risks relating to the Colourful Structured Agreements and the transactions contemplated thereunder:

The insurance of the Group does not cover the risks relating to the Colourful Structured Agreements and the transactions contemplated thereunder and the Company has no intention to purchase any new insurance in this regard. If any risk arises from the Colourful Structured Agreements in the future, such as those affecting the enforceability of the Colourful Structured Agreements and the relevant agreements for the transactions contemplated thereunder and the operation of Shanghai Jingyuan, the results of the Group may be adversely affected.

Certain provisions in the Colourful Structured Agreements may not be enforceable under the PRC laws:

The Colourful Structured Agreements include a clause in relation to dispute resolution among the parties where upon request by a disputing party, the courts in the PRC, Hong Kong and Cayman Islands shall have the power to grant interim remedies, such as withholding or freezing of the assets or on the equity interests of the party in breach. Upon the coming into effect of the relevant arbitral award, any party shall have the right to apply to the courts in the abovementioned jurisdictions for execution of such award. However, due to restrictions of the PRC laws, the PRC legal adviser of the Group is of the view that, even though the Colourful Structured Agreements provide that overseas courts (i.e. courts in Hong Kong and the Cayman Islands) shall have the power to grant interim remedies, such interim remedies (even if so granted by courts in Hong Kong or the Cayman Islands in favour of an aggrieved party) may not be recognised or enforced by the PRC courts. As a result, in the event that Shanghai Jingyuan or any of Shanghai Jingyuan Shareholders breaches the terms of the Colourful Structured Agreements, the Company may not be able to obtain sufficient remedies in a timely manner, and its ability to exert effective control over Shanghai Jingyuan could be materially and adversely affected.

The Company may incur substantial costs when the equity interests in Shanghai Jingyuan are transferred from Shanghai Jingyuan Shareholders to the Group:

As advised by the PRC legal adviser of the Group, under the current PRC laws, the legal or regulatory restriction in exercising the Equity Interests Purchase Option is 外商投資電信企業管理規定 (the Provisions on the Administration of Foreign-funded Telecommunications Enterprises) and 外商投資產業 指導目錄(2015年修定)(the Catalogue of Industries for Guiding Foreign Investment (2015 Amended)). The Company will unwind the Colourful Structured Agreements and procure Colourful to acquire the equity interests of Shanghai Jingyuan as soon as the relevant foreign investment restrictions in the PRC no longer exist. However, even if the foreign ownership restriction is relaxed, the transfer of the equity interests in Shanghai Jingyuan from Shanghai Jingyuan Shareholders to the Group may still be subject to substantial costs.

5. Material change

Saved as disclosed above, as at the date of this annual report, there is no material change in the Colourful Structured Agreements entered between Shanghai Jingyuan and Colourful and/or the circumstances under which they were adopted.

6. Unwinding of the Colourful Structured Agreements

The Company has undertaken to unwind the Colourful Structured Agreements entered between Shanghai Jingyuan and Colourful as soon as the relevant foreign investment restrictions in the PRC no longer exist such that the Company is allowed to hold interests in Shanghai Jingyuan directly or indirectly.

However, as at the date of this annual report, there is no unwinding of any of the Colourful Structured Agreements entered between Shanghai Jingyuan and Colourful nor any changes to the relevant foreign investment restrictions in the PRC.

(ii) The Shenzhen Yongle Structured Agreements

On 25 May 2014, the Group entered into a framework agreement (the "**Framework Agreement**") on the acquisition of 33% interests in Beijing Weike, which is a company established in the PRC with limited liability and holds 90% equity interests in Open Union. On 23 September 2014, upon completion of the acquisition of 33% interest in Beijing Weike and its 90%-owned subsidiary, Open Union (collectively referred as to the "**Beijing Weike Group**"), which are engaged in the issuance and acceptance of prepaid cards and the provision of internet payment service, through the Shenzhen Yongle Structured Agreements (as defined below) with 上海雍勒信息技術有限公司 (Shanghai Yongle Information Technology Company Limited*, "Shanghai Yongle"), at an aggregated cash consideration of RMB156,000,000 (equivalent to approximately HK\$196,076,000) (the "Beijing Weike JV Transaction"), Beijing Weike is classified as a joint venture of the Group and accounted for in the Group's consolidated financial statements under the equity method. Details of the Beijing Weike JV Transaction are set out in the Company's circular dated 1 September 2014.

On 15 October 2014, Beijing Weike, the shareholder of Beijing Weike, Shanghai Yongle, the shareholders of Shanghai Yongle (the "Shanghai Yongle Shareholders") and 深圳前海雍勒信息技術服務有限公司 (Shenzhen Qianhai Yongle Information Services Limited*, "Shenzhen Yongle"), an indirect wholly owned subsidiary of the Company, also entered into an option framework agreement on the proposed exercise of the call option to acquire the remaining 67% interest in Beijing Weike by Shanghai Yongle (the "Beijing Weike Acquisition"). Upon completion of the Beijing Weike Acquisition on 27 January 2015, Shenzhen Yongle, through Shanghai Yongle, acquired the remaining 67% interest in Beijing Weike at an aggregated consideration of RMB312,000,000 (equivalent to approximately HK\$392,152,000) which was settled by cash. Upon completion of the Beijing Weike Acquisition, Shenzhen Yongle, through Shanghai Yongle, enjoys 100% interest in Beijing Weike and Beijing Weike is classified as a subsidiary of the Group. Details of the Beijing Weike Acquisition are set out in the Company's circular dated 29 December 2014.

To facilitate the Beijing Weike JV Transaction and the Beijing Weike Acquisition, the Group's indirect wholly owned subsidiary, Shenzhen Yongle entered into a series of structured agreements (the "**Shenzhen Yongle Structured Agreements**") with Shanghai Yongle (which acquired 33% equity interests of Beijing Weike under the Beijing Weike JV Transaction and further acquired the remaining 67% equity interests in Beijing Weike under the Beijing Weike Acquisition), and the Shanghai Yongle Shareholders which enables Shenzhen Yongle to: (i) exercise effective financial and operational control over Shanghai Yongle; (ii) exercise the entire owners' voting rights of Shanghai Yongle; (iii) receive and be exposed to substantially all of the economic interest returns generated by Shanghai Yongle; (iv) have an irrevocable option to purchase the entire equity interests in Shanghai Yongle when and to the extent permitted under the PRC laws; and (v) obtain pledges over the entire equity interests of Shanghai Yongle from the Shanghai Yongle Shareholders.

A summary of the information of Shenzhen Yongle, Shanghai Yongle, the Shanghai Yongle Shareholders, Beijing Weike, Open Union and the Shenzhen Yongle Structured Agreements is set out below.

1.1 Particulars of Shenzhen Yongle, Shanghai Yongle, the Shanghai Yongle Shareholders, Beijing Weikie and Open Union

Shenzhen Yongle, a wholly-foreign-owned enterprise established in the PRC, is an indirect wholly owned subsidiary of the Company. The business scope of Shenzhen Yongle includes (i) development and provision of consultancy of computer hardware and software and network technology; (ii) provision of relevant technological services in respect of marketing promotion of bank cards and payment platform related products; and (iii) provision of consultancy of economic information.

Shanghai Yongle is a company established in the PRC with limited liability in accordance with the instruction of the Company for the investment in Open Union by the Group as contemplated under the Framework Agreement. The business scope of Shanghai Yongle includes provision of relevant technology development, technological services, technological consultation, technology transfer, software development and sales, graphic design, integration of computer system, sales and lease of hardware, consumable resources and office equipment (except finance lease) and network technology (excluding technology intermediary) within the scope of information technology (where the projects which require approval under laws shall only commence operating activities after the grant of approval by the relevant authority). Mr. Lin and Mr. Wu are the Shanghai Yongle Shareholders who owns 90% and 10% of the equity interests in Shanghai Yongle respectively. Mr. Lin and Mr. Wu are the employee and the ex-employee of the Company.

Beijing Weike is a company established in the PRC with limited liability and is wholly owned by Shanghai Yongle as at the date of this annual report. The principal businesses of Beijing Weike are research and development and provision of internet technology for e-commerce and mobile payment system such as prepaid cards. Open Union, which is owned by Beijing Weike as to 90% equity interests as at the date of this annual report, is a company established in the PRC with limited liability and is principally engaged in prepaid card business and internet payment services in the PRC.

1.2 Description of the business of the Beijing Weike Group

A substantial portion of revenue and profit of the Beijing Weike Group was derived from its prepaid card and internet payment business.

1.3 Summary of the major terms of the Shenzhen Yongle Structured Agreements

The Shenzhen Yongle Structured Agreements have been entered into among the parties to facilitate the contractual arrangement among, Shenzhen Yongle, Shanghai Yongle, Beijing Weike and Open Union for the Beijing Weike JV Transaction and the Beijing Weike Acquisition. Through the Shenzhen Yongle Structured Agreements, the Group is able to exercise full and effective control over the finance and operation of Shanghai Yongle and in effect obtain the entire economic interest and benefits in Shanghai Yongle.

Shenzhen Yongle and Shanghai Yongle entered into certain loan agreements (the "Loan Agreements") in order to facilitate the acquisition of equity interests in Beijing Weike by providing capital to Shanghai Yongle from Shenzhen Yongle.



The Shenzhen Yongle Structured Agreements include (i) the Business Cooperation Agreement; (ii) the Technical Consultation and Services Agreement; (iii) the Pledge Agreements; (iv) the Share Disposal Agreements; (v) the Voting Rights Proxy Agreements; and (vi) the Spouse Consent entered into by the relevant parties on the completion of the Framework Agreement. A summary of the principal terms of the Shenzhen Yongle Structured Agreements is set out below:

A. Business Cooperation Agreement

Parties: (i) Shenzhen Yongle; and

- (ii) Shanghai Yongle.
- Services: Pursuant to the Business Cooperation Agreement, Shanghai Yongle will appoint Shenzhen Yongle as its exclusive service provider to provide complete technical support, business support and related consulting services during the term of the Business Cooperation Agreement in accordance with its terms and conditions, which may include all necessary services within the scope of Shanghai Yongle's business as may be determined from time to time by Shanghai Yongle and consented by Shenzhen Yongle, such as technical services, business consultations, equipment or property leasing, marketing consultancy, system integration, product research and development, system maintenance and assisting Shanghai Yongle to provide necessary services to Beijing Weike and Open Union.
- Fees: Details of the services to be provided by Shenzhen Yongle to Shanghai Yongle, the service fees and the payment terms are set out in the Technical Consultation and Services Agreement.
- Term: The Business Cooperation Agreement shall take effect from the date of its execution and shall maintain effective unless it is terminated by Shenzhen Yongle by giving 30 days' prior written notice to Shanghai Yongle or is required to be terminated under applicable laws and regulations of the PRC.

- B. Technical Consultation and Services Agreement
 Parties: (i) Shenzhen Yongle; and
 - (ii) Shanghai Yongle.

Services: Pursuant to the Technical Consultation and Services Agreement, Shenzhen Yongle will be the exclusive consultation and service provider of Shanghai Yongle and shall provide consultation and services to Shanghai Yongle in the areas of funding, human resources, technology and intellectual properties and shall assist Shanghai Yongle in providing aforesaid services to Beijing Weike and Open Union, and Shanghai Yongle shall accept such consultation and services in accordance with the terms and conditions under the Technical Consultation and Services Agreement. The consultation and services to be provided by Shenzhen Yongle include (i) research and development of the relevant software and technology according to the needs of Shanghai Yongle's business and shall grant Shanghai Yongle the right to use the relevant software and technology; (ii) development, design, monitoring, testing and troubleshooting of the computer network equipment and website(s) of Shanghai Yongle; (iii) providing training and technical support to the staff of Shanghai Yongle; (iv) providing consultation services regarding the marketing of Shanghai Yongle; and (v) assisting Shanghai Yongle in providing the services as required by Beijing Weike and Open Union.

Fees: Shanghai Yongle shall pay an annual service fees of RMB1 million to Shenzhen Yongle for the technical consultation services under the Technical Consultation and Services Agreement. Such fees will be payable on quarterly basis and shall be settled within 15 business days after the beginning of the relevant quarter. Nevertheless, in the event that Shanghai Yongle does not have sufficient working capital to settle the service fees, Shanghai Yongle has the right not to settle such fees.

> Apart from the abovementioned annual service fees, Shanghai Yongle shall also, based on the actual amount of technical consultation and services provided by Shenzhen Yongle under the Technical Consultation and Services Agreement in the relevant quarter, pay a quarterly floating service fee to Shenzhen Yongle. Such floating fees shall be in the amount equivalent to the net income of Shanghai Yongle in the relevant quarter, including but not limited to, its revenue and all of the dividends derived from its interests in Beijing Weike in each quarter (provided that when Shanghai Yongle repays the loan amount to Shenzhen Yongle under the Loan Agreements), only 50% of the dividends derived from its interests in Beijing Weike will be used to settle the service fees) or to be determined after taking into account, among other things, the number and qualification of the staff deployed to provide services and the time spent to provide the services for the relevant quarter.

Term: The Technical Consultation and Services Agreement shall be effective perpetually from the date of its execution until Shenzhen Yongle agrees in writing to its termination.

C. Pledge Agreements

Parties:

(i) Shenzhen Yongle (as pledgee);

- (ii) the Shanghai Yongle Shareholders (each of them has entered into this Pledge Agreement separately) (as pledgor); and
- (iii) Shanghai Yongle.

Pledge: Pursuant to the Pledge Agreements, each of the Shanghai Yongle Shareholders will pledge to Shenzhen Yongle his respective equity interests in Shanghai Yongle (the "Equity Interests") as security for (A) the full performance by the Shanghai Yongle Shareholders and Shanghai Yongle of their obligations under the Shenzhen Yongle Structured Agreements and the timely and full payment of fees payable to Shenzhen Yongle under the Shenzhen Yongle Structured Agreements (including but not limited to the consultation and service fees); and (B) the full performance by Shanghai Yongle of its obligations under the Loan Agreements and the timely and full repayment of loans to Shenzhen Yongle under the Loan Agreements.

> The pledge shall take effect from the date of registration of the same with the relevant Industrial and Commercial Administration Bureau in the PRC and shall remain effective until the abovementioned registration is discharged or released. The parties agree that within three business days following the execution of the Pledge Agreements, the Shanghai Yongle Shareholders and Shanghai Yongle shall register the pledge in the shareholders' register of Shanghai Yongle.

> Prior to the full payment of the consultation and service fees under the Shenzhen Yongle Structured Agreements or full repayment of loans under the Loan Agreements, the Shanghai Yongle Shareholders shall not assign the Equity Interests without the prior written consent of Shenzhen Yongle.

Termination: If (i) the Shenzhen Yongle Structured Agreements (other than the Pledge Agreements) and the Loan Agreements are terminated in accordance with their respective terms; (ii) Shanghai Yongle shall no longer be held responsible for any obligations under the Shenzhen Yongle Structured Agreements and the Loan Agreements; and (iii) Shenzhen Yongle agrees in writing to terminate the Pledge Agreements, the Pledge Agreements shall be terminated and Shenzhen Yongle shall then release the equity pledge under the Pledge Agreements as soon as reasonably practicable.

Undertakings: The Shanghai Yongle Shareholders and Shanghai Yongle:

 unless with the prior written consent of Shenzhen Yongle, Shanghai Yongle shall not commence any operation activities (including but not limited to ordinary and usual business) and shall not incur, inherit, provide guarantee for, or allow the existence of, any liability;

- (ii) they shall maintain the asset value of Shanghai Yongle and shall not conduct any act or omission which will affect the operating conditions and asset value of Shanghai Yongle; and
- (iii) unless with the prior written consent of Shenzhen Yongle, Shanghai Yongle shall not enter into any agreement with other party.
- D. Share Disposal Agreements Parties: (i)

Shenzhen Yongle;

- (ii) the Shanghai Yongle Shareholders (each of them will enter into this Share Disposal Agreement separately); and
- (iii) Shanghai Yongle.

Option: In consideration of the payment of RMB1 by Shenzhen Yongle, the Shanghai Yongle Shareholders irrevocably agree that on the condition that it is permitted by the PRC laws, Shenzhen Yongle has the right to require the Shanghai Yongle Shareholders to fulfill and complete all approval and registration procedures as required under PRC laws so as to allow Shenzhen Yongle to purchase, or designate one or more persons (each, a "Designee") to purchase, the entire equity interests of the Shanghai Yongle Shareholders in Shanghai Yongle or any part thereof, at one or multiple time(s) at any time at Shenzhen Yongle's sole and absolute discretion and at the lowest price as permitted by the laws of PRC at the relevant time (such right being the "Equity Interests Purchase Option"). Shenzhen Yongle's Equity Interests Purchase Option shall be exclusive. Shanghai Yongle agrees to the grant by the Shanghai Yongle Shareholders of the Equity Interests Purchase Option to Shenzhen Yongle.

> Without the prior written consent of Shenzhen Yongle, the Shanghai Yongle Shareholders shall not assign or delegate its rights and obligations under the Share Disposal Agreements.

Term: The Share Disposal Agreements shall take effect from the date of its execution and shall remain effective until all the equity interests in Shanghai Yongle owned by the Shanghai Yongle Shareholders have been legally transferred to Shenzhen Yongle or the Designee(s) in accordance with the terms of the Share Disposal Agreements.

- Undertakings: The Shanghai Yongle Shareholders and Shanghai Yongle undertake to Shenzhen Yongle, among other things, that:
 - unless with the prior written consent of Shenzhen Yongle, Shanghai Yongle shall not commence any operation activities (including but not limited to ordinary and usual business) and shall not incur, inherit, provide guarantee for or allow the existence of, any liability;



- they shall maintain the asset value of Shanghai Yongle and shall not conduct any act or omission which will affect the business operations and asset value of Shanghai Yongle; and
- (iii) unless with the prior written consent of Shenzhen Yongle, Shanghai Yongle shall not enter into any agreement with other party.
- E. Voting Rights Proxy Agreements

Parties:

- The Shanghai Yongle Shareholders (each of them will enter into this Voting Rights Proxy Agreement separately) (as entrusting party);
- (ii) Shenzhen Yongle; and
- (iii) Shanghai Yongle.
- Proxy of voting rights: Pursuant to the Voting Rights Proxy Agreements, Shenzhen Yongle (or its designee, which can be a director or his/her successor of the direct or indirect shareholder of Shenzhen Yongle (including a liquidator replacing such director and his/her successor)) will have the power to, inter alia, exercise all shareholder's voting rights with respect to all matters to be discussed and voted in the shareholders' meeting of Shanghai Yongle, including but not limited to designation and appointment of, among others, the director, the chief executive officer and other senior management members of Shanghai Yongle, and execution of all necessary documents to be signed by the Shanghai Yongle Shareholders, minutes of Shanghai Yongle and any documents for registration to be lodged with relevant authority for and on behalf of the Shanghai Yongle Shareholders.
- Term: The Voting Rights Proxy Agreements shall be effective perpetually from the date of its execution until Shenzhen Yongle agrees in writing to its termination.
- Undertakings: The Shanghai Yongle Shareholders and Shanghai Yongle undertake to Shenzhen Yongle, among other things, that:
 - unless with the prior written consent of Shenzhen Yongle, Shanghai Yongle shall not commence any operation activities (including but not limited to those ordinary and usual business) and shall not incur, inherit, provide guarantee for, or allow the existence of, any liability;
 - they shall maintain the asset value of Shanghai Yongle and shall not conduct any act or omission which will affect the operating conditions and asset value of Shanghai Yongle; and
 - (iii) unless with the prior written consent of Shenzhen Yongle, Shanghai Yongle shall not enter into any agreement with other party.

F. Spouse Consent Parties:

The spouse of Mr. Lin.

Particulars: Pursuant to the Spouse Consent, the spouse of Mr. Lin shall, inter alia, (i) confirms that she does not have any interests in the equity interests in Shanghai Yongle and undertakes not to make any claim in relation to the interests in Shanghai Yongle; (ii) confirms that the Pledge Agreement, the Share Disposal Agreement and the Voting Rights Proxy Agreement entered into by Mr. Lin and any amendment or termination of such documents do not require her consent; (iii) undertakes to sign all the necessary documentation and do all necessary acts to ensure the proper performance of the aforesaid documents; and (iv) undertakes that if she is, due to whatsoever reason, entitled to any equity interests in Shanghai Yongle, she will be bound by the obligations as its shareholder under those documents (as amended from time to time), and to notify Shenzhen Yongle immediately of any breach of such documents or any material change of Shanghai Yongle and to assist Shenzhen Yongle in protecting its legitimate rights and obligations under those documents.

Further details of the Shenzhen Yongle Structured Agreements are set out in the Company's circulars dated 1 September 2014 and 29 December 2014.

2. Revenue and assets subject to the Shenzhen Yongle Structured Agreements

The revenue attributable to Shanghai Yongle (i.e. the Shenzhen Yongle Structured Agreements) amounted to approximately RMB257,092,000 (equivalent to approximately HK\$300,412,000) for the year ended 31 March 2019 (2018: approximately RMB76,028,000 (equivalent to approximately HK\$89,719,000)). The total assets and net assets attributable to Shanghai Yongle (i.e. the Shenzhen Yongle Structured Agreements) amounted to approximately RMB929,581,000 (equivalent to approximately HK\$1,085,007,000) (2018: approximately RMB944,128,000 (equivalent to approximately HK\$1,180,159,000)) and RMB537,424,000 (equivalent to approximately HK\$627,282,000) (2018: RMB529,880,000 (equivalent to approximately HK\$662,350,000)) as at 31 March 2019.

3. Reasons for using the Shenzhen Yongle Structured Agreements

Open Union is engaged in the issuance and acceptance of prepaid cards and internet payment services in the PRC and it possesses a licence which allows it to issue and accept prepaid cards within the PRC on a nationwide basis. The payment service business currently engaged by Open Union is subject to regulations in accordance with, among others, the "Administrative Measures Relating to Payment Services by Non-financial Institutions (非金融機構支付服務管理辦法)" (hereinafter referred to as the "**Payment Service Measures**") promulgated by the PBOC. The Payment Service Measures stipulates that non-financial institutions must not engage in the provision of payment services (such as online payments, the issue and acceptance of prepaid cards, and POS systems) without first obtaining an approval and a payment service licence from the PBOC. In accordance with Article 9 of the Payment Service Measures, regulations and rules addressing the scope of business and ownership restrictions for foreign investment in non-financial institutions engaged in payment services shall be separately stipulated by the PBOC and approved by the State Council of the PRC. As at the Latest Practicable Date, the PBOC has not yet stipulated any relevant rules and regulations nor granted any payment service licence to any foreign invested enterprise intending to be engaged in the provision of prepaid card business and internet payment services.

Management Discussion and Analysis

Moreover, according to the Guidance of Foreign Enterprise Investments (2011 Amended) the internet payment service provided by Open Union is a type of value-added telecommunications business where foreign investment is restricted. According to the Administrative Provisions on Foreign-Invested Telecommunications Enterprises, the foreign investor of a foreign-invested telecommunications services provider needs to demonstrate a good track record and experience in providing value-added telecommunications services. Based on the consultation with the MIIT by the PRC Legal Adviser, it is understood that if the nature or substance of business run by a foreign enterprise is the same or similar to the value-added services in the telecommunications industry as described in 電信業務分 類目錄 ("Category of Telecommunications Businesses") of the PRC, such foreign enterprise can be deemed to have the required operating track records and operating experience in value added telecommunications industry. Since the Group has been conducting business of card acceptance using public telecommunications networks in Thailand, the PRC Legal Adviser considers that the industry experience requirements of the MIIT should be satisfied.

After consultation with the PBOC, the Company was advised by the PRC Legal Adviser that since no relevant administrative measures have been promulgated by the State Council of the PRC, the PBOC normally does not accept any application for foreign direct investment in (i) a PRC company holding a payment service licence (which allows the holder to engage in internet payment and issuance and acceptance of prepaid card businesses); and (ii) the parent company of such licensed company (irrespective of the proportion of interests to be invested). Therefore, the PRC Legal Adviser considers that the PBOC currently does not allow foreign investors to invest in the internet payment business either directly or indirectly and irrespective of the proportion of such investment. Thus, it is not possible for the Group to participate in prepaid card business and internet payment services in the PRC through direct or indirect acquisition of the equity interests in Open Union and the most feasible way in achieving this is to provide capital to Shanghai Yongle by way of loans to facilitate its acquisition of Beijing Weike, which holds 90% of the equity interests in Open Union, and to obtain effective control over and the rights to enjoy the economic benefits in the assets of Beijing Weike, including 90% of the equity interests in Open Union through the Shenzhen Yongle Structured Agreements and other arrangements under the New Framework Agreement.

4. Risks relating to the Shenzhen Yongle Structured Agreements

The PRC government may determine that the Shenzhen Yongle Structured Agreements and the Loan Agreements do not comply with the applicable laws and regulations:

The PRC Legal Adviser is of the opinion that the Shenzhen Yongle Structured Agreements and the Loan Agreements do not violate the mandatory laws and regulations in the PRC and are not considered to be in violation of Article 52 of the PRC Contract Law, which renders void any contracts deemed to be "concealing illegal intentions with a lawful form", and the related rules of the General Principle of Civil Law of the PRC, and therefore they are valid, binding and enforceable among relevant parties. However, the PRC Legal Adviser is also of the view that there can be no assurance that the Shenzhen Yongle Structured Agreements and the Loan Agreements will be deemed by the relevant governmental or judicial authorities to be in compliance with the existing or future applicable PRC laws and regulations, or the relevant governmental or judicial authorities may in the future interpret the existing laws or regulations with the result that the Shenzhen Yongle Structured Agreements and the Loan Agreements will be deemed to be in compliance of the PRC laws and regulations. In particular, any future acquisition of rights, benefits or assets of or equity interests in Open Union pursuant to the Shenzhen Yongle Structured Agreements and the Loan Agreements will be subject to the laws and regulations then applicable.

Management Discussion and Analysis

The Shenzhen Yongle Structured Agreements may not be as effective as direct ownership in providing control over Open Union:

The Group relies on the Shenzhen Yongle Structured Agreements with Shanghai Yongle to operate the prepaid card business and internet payment services of Open Union (i.e. value-added telecommunications service) in the PRC. These Shenzhen Yongle Structured Agreements may not be as effective in providing the Group with control over Open Union as direct ownership in rare circumstance. If the Group had direct ownership of Open Union, the Group would be able to deal with the equity interests in and the assets of Open Union in winding up situation rather than acquiring such assets by exercising its exclusive acquisition right which are subject to the approval of the PBOC.

The Shanghai Yongle Shareholders may potentially have a conflict of interests with the Group:

The Group's control over Open Union is based on the contractual arrangement under the Shenzhen Yongle Structured Agreements and the Loan Agreements with, among others, Shanghai Yongle. Therefore, conflict of interests of the Shanghai Yongle Shareholders will adversely affect the interests of the Company. Since the Shanghai Yongle Shareholders are employees of the Company, they are required to follow instructions of the Company. However, there is no absolute certainty that the Shanghai Yongle Shareholders will act in favour of the Group at all times and the Group may suffer from any potential conflict of interests.

The Shenzhen Yongle Structured Agreements under the Framework Agreement may be subject to scrutiny of the PRC tax authorities and transfer pricing adjustments and additional tax may be imposed:

The Group could face material adverse tax consequences if the PRC tax authorities determine that the arrangements under the Shenzhen Yongle Structured Agreements, the Loan Agreements, the agreements in relation to the exclusive acquisition rights of the Company to acquire Open Union were not entered into based on arm's length negotiations. If the PRC tax authorities determine that these agreements were not entered into on an arm's length basis, they may adjust our income and expenses for PRC tax purposes in the form of a transfer pricing adjustment. A transfer pricing adjustment could adversely affect the Group's financial position by increasing the relevant tax liability without reducing the tax liabilities of Shanghai Yongle, and this could further result in late payment fees and other penalties to Shanghai Yongle for under-paid taxes. As a result, any transfer pricing adjustment could have a material adverse effect on the Group's financial position and results of operations.

The Company does not have any insurance which covers the risks relating to the Framework Agreement and the transactions contemplated thereunder:

The insurance of the Group does not cover the risks relating to the Framework Agreement and the transactions contemplated thereunder and the Company has no intention to purchase any new insurance in this regard. If any risk arises from the Framework Agreement in the future, such as those affecting the enforceability of the Shenzhen Yongle Structured Agreements and the relevant agreements for the transactions contemplated thereunder and the operation of Shanghai Yongle, Beijing Weike and Open Union, the results of the Group may be adversely affected.

Certain provisions in the Shenzhen Yongle Structured Agreements and the Loan Agreements may not be enforceable under PRC laws:

The Shenzhen Yongle Structured Agreements and the Loan Agreements contain a provision for resolving disputes by arbitration at South China International Economic and Trade Arbitration Commission, Shenzhen in accordance with its then prevailing arbitration rules. The Shenzhen Yongle Structured Agreements and the Loan Agreements include a clause in relation to dispute resolution among the parties where upon request by a disputing party, the courts in the PRC, Hong Kong and Cayman Islands shall have the power to grant interim remedies, such as withholding or freezing of the assets or on the equity interests of the party in breach. Upon the coming into effect of the relevant arbitral award, any party shall have the right to apply to the courts in the abovementioned jurisdictions for execution of such award.

Management Discussion and Analysis

However, due to restrictions of the PRC laws, the PRC Legal Adviser is of the view that, even though the Shenzhen Yongle Structured Agreements and the Loan Agreements provide that overseas courts (i.e. courts in Hong Kong and the Cayman Islands) shall have the power to grant interim remedies, such interim remedies (even if so granted by courts in Hong Kong or the Cayman Islands in favour of an aggrieved party) may not be recognised or enforced by the PRC courts. As a result, in the event that Shanghai Yongle or any of the Shanghai Yongle Shareholders breaches the terms of the Shenzhen Yongle Structured Agreements and the Loan Agreements, the Company may not be able to obtain sufficient remedies in a timely manner, and its ability to exert effective control over Shanghai Yongle, Beijing Weike and Open Union could be materially and adversely affected.

The Company may incur substantial costs when the ownership of Shanghai Yongle is transferred to Shenzhen Yongle:

The Group does not currently hold any equity interests in Shanghai Yongle and the Group (through Shenzhen Yongle) maintains effective control over Shanghai Yongle under the Shenzhen Yongle Structured Agreements. Pursuant to the Company's undertaking in relation to the contractual arrangement under the Framework Agreement and the terms of the Framework Agreement and the Shenzhen Yongle Structured Agreements, the Company will unwind the Shenzhen Yongle Structured Agreements and procure Shenzhen Yongle to acquire the equity interests of Shanghai Yongle as soon as the relevant foreign investment restrictions in the PRC no longer exist. As a result, the exact time for such acquisition is uncertain and it is possible that such acquisition may be subject to substantial costs which may materially affect the financial positions and results of the Company.

5. Material change

Saved as disclosed above, as at the date of this annual report, there is no material change in the Shenzhen Yongle Structured Agreements and/or the circumstances under which they were adopted.

6. Unwinding of the Shenzhen Yongle Structured Agreements

The Company has undertaken to unwind the Shenzhen Yongle Structured Agreements as soon as the relevant foreign investment restrictions in the PRC no longer exist such that the Company is allowed to hold interests in Open Union directly or indirectly.

However, as at the date of this annual report, there is no unwinding of any of the Shenzhen Yongle Structured Agreements or failure to unwind when the restrictions that led to the adoption of the Shenzhen Yongle Structure Agreements are removed.

Biographical Details of Directors and Senior Managements

DIRECTORS

Executive Directors

Mr. Yan Dinggui ("**Mr. Yan**"), aged 51, obtained a Master degree of Business Administration in 2016. He was appointed as the manager of the production department of 南京同創信息產業集團 (Nanjing Tongchuang Information Industry Group*) from May 1993 to July 1995 and was promoted as the deputy general manager of the Beijing Marketing Area of Nanjing Tongchuang Information Industry Group from July 1995 to December 1997. From January 1998 to December 1999, Mr. Yan served as the deputy director of Nanjing Tongchuang Information Industry Group Shanghai preparatory office. From January 2000 to December 2006, Mr. Yan was appointed as the general manager of 上海同天信息技術有限公司 (Shanghai Tongtian Information Technology Co., Ltd*). From March 2007 to December 2010, Mr. Yan served as the general manager of the Zhejiang Region of 北京天融信網絡安全技術有限公司. From September 2015, Mr. Yan was appointed as the Chairman of Shanghai Jiayin Financial Technology Co., Ltd., and the executive director of Shanghai Niwodai Internet Financial Information Service Co., Ltd.

Dr. Cao Guoqi ("**Dr. Cao**"), aged 55, was appointed as an executive director of the Company in September 2013. Dr. Cao has a Ph.D. in Economics and graduated from the Shanghai University of Finance and Economics, the University of Hong Kong, and the Shanghai Academy of Social Sciences. He has over 20 years of experience in project financing and investment, finance, fund investment and management, mergers and acquisitions, and corporate advisory. Dr. Cao is the executive director and general manager of Probest Limited and Master Energy Inc. He is also the deputy president of Asian Economics Research Institute at Shanghai University of Finance and Economics, an EMBA professor of Hunan University, a MBA supervisor at Advanced Institute of Finance of Shanghai Jiaotong University, and a research fellow at Shanghai Institute of Development Strategy. Currently, he acts as an independent non-executive director of Century Ginwa Retail Holdings Ltd., whose shares are listed on Main Board and an independent non-executive director of Dongwu Cement International Ltd., whose shares are listed on the Main Board of the Stock Exchange. From April 2014, he takes the position as the Chairman of SBI China Capital Group.

Dr. Cao was a probationary Economist in the International Currency Department of the Economic and Financial Affairs Councils, European Communities, as well as a Project Coordinator of the World Bank. From 1998 to 1999, he also acted as a CEO of Sui Chong Holdings Limited, whose shares were listed on the Main Board of the Stock Exchange. He co-founded Shanghai Jingcheng Internet Consulting Co. Ltd. with Shanghai Jiaotong University, and was elected as Chairman and CEO. In the early 2000s, Dr. Cao acted as the director and CEO of Shanghai Lingang New City Investment and Development Group Co., Ltd., and was in charge of the development of the Yangshan Deep Water Port and Lingang New City. He was also a director of Donghai Bridge Project Construction Co. Ltd., which built Donghai Bridge, the longest cross-sea bridges in the world with 32-kilometre cross-sea portion distance.

Mr. Song Xiangping ("**Mr. Song**"), aged 55, was appointed as an executive director of the Company in January 2015. He graduated from the Faculty of Electrification of 武漢鋼鐵學院 (Wuhan Institute of Iron and Steel Engineering*) in November 1983. He also obtained a degree of executive master of business administration from Cheung Kong Graduate School of Business in September 2013. Mr. Song joined the Industrial and Commercial Bank of China as engineering in August 1988. From October 2004 to June 2006, Mr. Song was the deputy general manager and overseas representative of the marketing department and the Hong Kong Branch of 上海銀商資訊有限公司 (China Union Loyalty Co. Ltd.*) and was promoted to the general manager of its Beijing and Hong Kong Branches from July 2006 to December 2007. From December 2007 to November 2010, Mr. Song joined 開聯信息技術有限公司 (Open Union Information Technology Co. Ltd.*) as the executive vice president and the general manager of the prepaid card business department. Since November 2010, Mr. Song has been the director and the president of Open Union.

* English translation for identification purpose only

Non-executive Director

Mr. Zhang Huaqiao ("**Mr. Zhang**"), aged 56, was appointed as a non-executive director and the chairman of the Company in September 2012 and March 2014 respectively and was re-designated as an executive director of the Company with effect from 13 May 2015. He was further re-designated as a non-executive director on 15 September 2017. He served at the Equities Department of UBS AG, Hong Kong Branch from June 1999 to April 2006 with the last capacity as the head and co-head of its China research team. From May 2006 to September 2008, Mr. Zhang served as an executive director of Shenzhen Investment Limited, a company listed on the Main Board of the Stock Exchange. From September 2008 to June 2011, Mr. Zhang served at UBS AG, Hong Kong with the last capacity as the deputy head of China Investment Banking Department. Mr. Zhang was subsequently an executive director and chief executive officer of Man Sang International Limited, a company listed on the Main Board of the Main Board of the Stock Exchange, between September 2011 and April 2012.

Currently, Mr. Zhang is an independent non-executive director of Fosun International Limited, Zhong An Real Estate Limited, China Huirong Financial Holdings Limited, Logan Property Holdings Company Limited and Luye Pharma Group Limited, and the shares of the five companies are listed on the Main Board of the Stock Exchange. He was an independent non-executive director of Wanda Hotel Development (169.HK) between September 2014 and May 2018. He was appointed as a director of Nanjing Central Emporium (Group) Stocks Co., Ltd. between March 2013 and June 2015, a company whose shares are listed on the Shanghai Stock Exchange. Between April 2014 and January 2018, Mr. Zhang was an independent non-executive director of Yancoal Australia Limited (ASX: YAL), a company whose shares are listed on the stock exchange in Australia. He was an independent non-executive director of Sinopec Oilfield Service Corporation (1033.HK) between February 2015 to March 2018.

Mr. Zhang obtained a master's degree in economics from the Financial Research Institute of the People's Bank of China in 1986 and a master's degree of economics of development from the Australian National University in 1991.

Independent Non-executive Directors

Mr. Wang Yiming ("**Mr. Wang**"), aged 52, was appointed as an independent non-executive director of the Company in August 2013. Mr. Wang is a member of the Company's audit committee, remuneration committee, nomination committee, internal control committee and compliance committee. Mr. Wang holds a bachelor degree in electronic and a master degree in business administration from Shanghai Jiao Tong University. He was appointed as an executive director of Shanghai Jiaoda Withub Information Industrial Company Limited, a company listed on GEM, in September 2004. Mr. Wang had resigned as the chief executive officer and the executive director of Shanghai Jiaoda Withub Information Industrial Company Limited in June 2014. He is currently the general manager of 上海申廣科技發展有限公司 (Shanghai Shenguang Technology Development Ltd.*).

Mr. Lu Dongcheng ("**Mr. Lu**"), aged 52, was appointed as an independent non-executive director of the Company in August 2013. Mr. Lu is the chairman of the Company's nomination committee and a member of the Company's audit committee, remuneration committee, nomination committee, internal control committee and compliance committee. Mr. Lu holds a Master degree of Business Administration from Yale University and a Doctor degree from Peking Medical University which has merged with Peking University. He was the partner of Infinity Group (Peking) Venture Capital Management Co., Ltd. during June 2008 to April 2011 and the chief executive officer of AnPing Capital Management Limited during May 2011 to April 2012. Mr. Lu is currently the chief executive officer of Suzhou Mountain View Equity Investment Management Co., Ltd. and the supervising partner of Mountain View Capital PE Funds. In May 2015, Mr. Lu was appointed as the managing partner of $\pm \pm \pm \pm \pm$ (Beijing Zhongshan Medical Health Fund*).

^{*} English translation for identification purpose only

Biographical Details of Directors and Senior Managements

Dr. Yuan Shumin ("**Dr. Yuan**"), aged 70, was appointed as an independent non-executive director of the Company in May 2014. Dr. Yuan is the Company's compliance officer, the chairman of the Company's audit committee, remuneration committee and internal control committee, and a member of the Company's nomination committee and compliance committee. Dr. Yuan was a member of the Chinese Institute of Certified Public Accountants. He obtained a doctorate degree in Science (part-time doctorate program) in the School of Management from Fudan University in January 1998. Dr. Yuan was the supervisor of teaching department, the assistant supervisor and the assistant dean of the School of Accountancy in Shanghai University of Finance and Economics from 1993 to 2000; and the standing assistant dean of the School of Adult Education in Shanghai University of Finance and Economics from 2000 to 2005, Dr. Yuan has joined the School of Accountancy until 2013. Since April 2014 to present, he acts as chief accountant of Sanda University. From June 2007, he acts as an independent non-executive director of Shanghai Jiaoda Withub Information Industrial Company Limited (8205.HK).

Dr. Zhou Jinhuang ("**Dr. Zhou**"), aged 53, was appointed as an independent non-executive director of the Company in June 2016. He obtained a Master of Economics from the School of Economics of the Beijing University in 1997 and a Doctorate degree in Economics from the Beijing Normal University (北京師範大學) in 2007. He has over 19 years of experience in banking and finance in the PRC. Dr. Zhou is currently the chairman of 京津冀協同票據交易中心股份有限公司. Prior to joining 京津冀協同票據交易中心股份有限公司, Dr. Zhou has been the vice-president of Shanghai Huarui Bank, the deputy director of the payment system department of the People's Bank of China (人民銀行支付結算司副司長), the director of the general office of the payment system department of the secretariat department of the general office of the People's Bank of China (人民銀行支付結算司副司長).

SENIOR MANAGEMENT

Mr. Lin Xiaofeng ("**Mr. Lin**"), aged 44, joined the Group in October 2013. He is the senior vice president of investment of the Company. Mr. Lin was an independent non-executive director of DX.com Holdings Limited from August 2013 to August 2016; a non-executive director of China Singyes Solar Technologies Holdings Limited from April 2008 to June 2011; and an executive director of AUPU Group Holdings Company Limited ("**AUPU**") from August 2011 to September 2013 and has been redesignated as a non-executive director of AUPU since September 2013, the shares of all these companies are or were listed on the Main Board of the Stock Exchange. Mr. Lin has extensive experience in finance and venture capital investment.

Ms. Song Qian ("**Ms. Song**"), aged 40, joined the Group on 1 December 2017. She is an experienced professional in the payment and banking industry in the PRC. She worked at the People's Bank of China, Xi'an Branch and Shaanxi Banking Regulatory Bureau from 2001 to 2005; at Ping An Insurance (Group) Company of China, Ltd. from 2008 to 2011, where she was involved in the full internal control process of the company and assumed major compliance management responsibilities. From 2011 to 2014, she worked at Orient Electronic Payment Co., Ltd., where she completed the establishment and effective implementation of its internal control system. She is familiar with COSO internal control management process and has extensive experience in legal compliance and internal control in the internet finance industry. She worked at Jiayin Credit Services Co., Ltd. from 2014 to 2017.

Mr. Tang Wai Leung ("**Mr. Tang**") aged 38, was appointed as the company secretary of the Company in February 2014. Mr. Tang holds a bachelor degree of Bachelor of Arts (Hons) in Accounting from the Hong Kong Polytechnic University. He is a fellow member of the Hong Kong Institute of Certified Public Accountants. Mr. Tang has over 12 years of experience in accounting and auditing.



The Board of Directors is pleased to present its annual report and the audited consolidated financial statements of the Group for the year ended 31 March 2019 to the shareholders.

PRINCIPAL ACTIVITIES

The principal activity of the Company is investment holding. Details of the principal activities of its subsidiaries are set out in note 13 to the consolidated financial statements.

RESULTS AND APPROPRIATIONS

The results of the Group for the year ended 31 March 2019 and the state of affairs of the Company and the Group at that date are set out in the consolidated financial statements which appear on page 73 to page 179 of this annual report.

DIVIDEND POLICY

The Company does not have a fixed dividend payout ratio. The Board adopted a dividend policy that aims to allow the Shareholders to participate in the Company's profits by provision of dividends whilst preserving the Company's liquidity to capture future growth opportunities. The Company may declare and pay dividends to the Shareholders depending on, amongst other factors, the Company's operation and financial performance, liquidity conditions, capital requirements, future funding needs, contractual restrictions, availability of reserves and prevailing economic climate. The Board has complete discretion on whether to pay a dividend, subject to Shareholders' approval, where applicable. The Board will review this policy from time to time and may adopt changes as appropriate at the relevant time.

The Board does not recommend the payment of final dividend for the year ended 31 March 2019.

FINANCIAL SUMMARY

A summary of the results and of the assets and liabilities of the Group for the past five financial years is set out in the financial summary on page 180 of this annual report. This summary does not form part of the audited consolidated financial statements.

SHARE CAPITAL

Details of movements in the share capital of the Company during the year are set out in note 30 to the consolidated financial statements.

PRE-EMPTIVE RIGHTS

There are no provisions for pre-emptive rights under the Company's Articles of Association or the laws of the Cayman Islands which would oblige the Company to offer new shares on a pro rata basis to existing shareholders.

PROPERTY, PLANT AND EQUIPMENT

Details of movements in the property, plant and equipment of the Group during the year are set out in note 17 to the consolidated financial statements.

RESERVE

Details of movements in the reserves of the Company and the Group during the year are set out in note 41(a) to the consolidated financial statements and in the consolidated statement of changes in equity, respectively.

DISTRIBUTABLE RESERVES

As at 31 March 2019, other than share premium, no other distributable reserve is available for distribution to shareholders by the Company.



MAJOR CUSTOMERS AND SUPPLIERS

For the year ended 31 March 2019, the percentage of revenue and cost of goods sold/cost of services rendered attributable to the Group's major customers and suppliers are set out below:

Revenue	
– The largest customer	18%
 The total of five largest customers 	36%
Cost of services rendered/cost of goods sold	
– The largest supplier	26%
- The total of five largest suppliers	40%

As far as the Directors are aware, neither the Directors nor their associates nor any shareholders (which to the knowledge of Directors own more than 5% of the Company's issued share capital) had any interest in the five largest customers and suppliers of the Group.

DIRECTORS

The Directors of the Company during the year and up to the date of the report were:

Executive Directors:

Mr. Yan Dinggui (Executive Deputy Chairman)Dr. Cao GuoqiMr. Song XiangpingMr. Fung Weichang (resigned on 30 October 2018)Mr. Xiong Wensen (resigned on 5 July 2018)

Non-executive Directors ("NED(s)"):

Mr. Zhang Huaqiao *(Chairman)* Mr. Xie Zhichun (resigned on 22 October 2018)

Independent Non-executive Directors ("INED(s)"):

Dr. Yuan Shumin Mr. Wang Yiming Mr. Lu Dongcheng Dr. Zhou Jinhuang

In accordance with Article 84(1) of the Company's Articles of Association, Mr. Zhang, Dr. Yuan and Dr. Zhou shall retire from office at the forthcoming annual general meeting of the Company. Being eligible, Mr. Zhang will offer himself for re-election as a non-executive Director and Dr. Yuan and Dr. Zhou will offer themselves for re-election as independent non-executive Directors.

BOARD OF DIRECTORS AND SENIOR MANAGEMENT

Biographic information of the Directors and senior management of the Group are set out on page 36 to page 38 of this annual report.

DIRECTOR'S SERVICE CONTRACTS/LETTER OF APPOINTMENT

Mr. Yan was appointed as an executive Director of the Company for an initial term of three years commencing from 15 September 2017 and expiring on 14 September 2020, subject to retirement by rotation and re-election under the Articles of Association of the Company. Mr. Yan shall receive a remuneration of HK\$20,000 per month payable in arrears.



Dr. Cao, the executive Director of the Company, entered into a letter of appointment for a term of three years commencing from 18 September 2016, subject to retirement by rotation and re-election under the Articles of Association of the Company. Dr. Cao shall receive a remuneration of HK\$20,000 per month payable in arrears.

Mr. Song, the executive Director of the Company, entered into a letter of appointment for a term of three years commencing from 16 January 2018, subject to retirement by rotation and re-election under the Articles of Association of the Company. Mr. Song shall receive a remuneration of HK\$100,000 per month payable in arrears.

The current basic annual salaries of the executive Directors are as follows:

Name	HK\$		
Mr. Yan	240,000		
Dr. Cao	240,000		
Mr. Song	1,200,000		
Mr. Fung (resigned on 30 October 2018)	70,000		
Mr. Xiong (resigned on 5 July 2018)	1,499,994		

Mr. Zhang was re-designated as a NED of the Company for a term of three years commencing from 15 September 2017. His directors' fee were HK\$480,000 per annum, and Mr. Zhang does not expect to receive any other remuneration (save for the share options that may be granted) for holding his office as the NED.

Mr. Wang and Mr. Lu were appointed as INEDs of the Company for a term of one year commencing from 2 August 2017 respectively. Their respective directors' fee was HK\$72,000 per annum. Dr. Yuan was appointed as an INED of the Company for a term of one year commencing from 19 May 2017. His director's fee was HK\$72,000 per annum. Dr. Zhou was appointed as an INED of the Company for an initial term of three years commencing from 8 June 2016. His director's fee was HK\$72,000 per annum. None of the INEDs is expected to receive any other remuneration (save for the share options that may be granted) for holding their offices as the INEDs.

None of the Directors proposed for re-election at the forthcoming Annual General Meeting has entered into any service agreement with the Company which was not determinable by the Company within one year without payment of compensation other than statutory compensation.

The Directors' remunerations (including any share options that may be granted to the Directors) is determined with reference to the results of the Group and the performance of the individual Director.

DIRECTORS' INTERESTS IN CONTRACTS

No Director had material interest, either directly or indirectly, in any contract of significance to the business of the Group to which the Company, or any of its subsidiaries was a party during the financial year ended 31 March 2019.

COMPETING INTERESTS

During the financial year ended 31 March 2019, none of the Directors or the controlling shareholders of the Company or their respective associates (as defined in the GEM Listing Rules) had an interest in any business which competes or may compete, either directly or indirectly, with the business of the Group nor any conflicts of interest which has or may have with the Group.

EMOLUMENT POLICY

A remuneration committee was set up for reviewing the Group's emolument policy and structure for all remunerations of the Directors and senior management based on the Group's operating results, individual performance and comparable market practices.

REMUNERATION OF DIRECTORS AND FIVE INDIVIDUALS WITH HIGHEST EMOLUMENTS

Details of the emoluments of the Directors and the five individuals with the highest emoluments are set out in notes 9 to 10 to the consolidated financial statements, respectively.

DIRECTORS' AND CHIEF EXECUTIVE'S INTERESTS AND SHORT POSITION IN THE SHARES, UNDERLYING SHARES AND DEBENTURES

As at 31 March 2019, the interests of the Directors and chief executive of the Company in the shares, underlying shares and debentures of the Company or any of its associated corporations (within the meaning of Part XV of the Securities and Futures Ordinance (the "**SFO**")) which were required to be notified to the Company and the Stock Exchange pursuant to Divisions 7 and 8 of Part XV of the SFO (including interests and short positions which they were taken or deemed to have under such provisions of the SFO), or were required pursuant to Section 352 of the SFO, to be entered in the register referred to therein, or were required, pursuant to Rule 5.46 to 5.67 of the GEM Listing Rules, to be notified to the Company and the Stock Exchange were as follows:

(a) Long positions in ordinary shares of HK\$0.01 each of the Company ("Shares")

Name	Capacity	Number of Shares	Percentage of shareholding
Mr. Yan	Interest in controlled corporations (Note 1)	490,019,430	29.80%
Dr. Cao	Interest of controlled corporation (Note 2)	150,000	0.01%
	Beneficial owner (Note 3)	21,000,000	1.28%
	Interest of spouse (Note 4)	1,370,000	0.08%
Mr. Zhang	Beneficial owner (Note 3)	25,000,000	1.52%
Mr. Song	Beneficial owner (Note 3)	5,000,000	0.30%
Dr. Zhou	Beneficial owner (Note 3)	1,400,000	0.09%

Notes: 1.

- 1. Information is extracted from the corporate substantial shareholder notices filed by Invech Holdings Limited ("Invech") and Bright New Vision Inc ("BNV") on 21 November 2018 and by 上海嘉銀 金融服務有限公司 ("上海嘉銀") and Mr. Yan on 26 November 2018. According to the notices, (i) Invech acquired the 103,908,918 Shares held by Jiayin Finance Holding Group Co., Limited and the 292,880,512 Shares held by Gayang (Hong Kong) Co., Limited, and became the beneficial owner of an aggregate of 490,019,430 Shares; (ii) BNV, being the controlling shareholder of Invech, is deemed to be interested in those 490,019,430 Shares; and (iii) As Mr. Yan, an executive Director, is the ultimate controlling shareholder of 上海嘉銀, which in turn is the indirect controlling shareholder of Invech and BNV, both Mr. Yan and 上海嘉銀 are deemed to be interested in those 490,019,430 Shares held by Bayang are deemed to be interested in those 490,019,430 Shares held by are deemed to be interested in those 490,019,430 Shares; and (iii) As Mr. Yan, an executive Director, is the ultimate controlling shareholder of 上海嘉銀, which in turn is the indirect controlling shareholder of Invech and BNV, both Mr. Yan and 上海嘉銀 are deemed to be interested in those 490,019,430 Shares held by Invech pursuant to Part XV of the SFO.
- These 150,000 Shares were held by Probest Limited ("Probest") which in turn is wholly owned by Dr. Cao, an executive Director. As Dr. Cao is the controlling shareholder of Probest, he is deemed to be interested in these 150,000 Shares held by Probest pursuant to Part XV of the SFO.
- 3. These Shares represent the share options granted to Dr. Cao, Mr. Zhang, Mr. Song and Dr. Zhou pursuant to the Company's share option scheme. Accordingly pursuant to Part XV of the SFO, they are taken to be interested in the underlying shares of the Company that they are entitled to subscribe for subject to the exercise of the share options granted.
- These 1,370,000 Shares were held by Ms. Zheng Lu who is the wife of Dr. Cao. Accordingly, Dr. Cao is deemed to be interested in these 1,370,000 Shares held by Ms. Zheng Lu pursuant to Part XV of the SFO.

(b) Associated corporation

Save as disclosed above, as at 31 March 2019, so far as is known to any of the Directors or the chief executive of the Company, none of the Directors or chief executive of the Company had any interests or short positions in the shares, underlying shares and debentures of the Company or its associated corporations (within the meaning of part XV of the SFO) which were required to be notified to the Company and the Stock Exchange pursuant to Divisions 7 & 8 of part XV of the SFO (including interest and short positions which they were taken or deemed to have under such provisions of the SFO), or were required, pursuant to Rules 5.46 to 5.67 of the GEM Listing Rules, to be notified to the Company and the Stock Exchange.

DIRECTORS' RIGHT TO ACQUIRE SHARES OR DEBENTURES

Save as disclosed above, at no time during the year, the Directors and the chief executive of the Company (including their spouse and children under 18 years of age) had any interest in, or had been granted, or exercised, any rights to subscribe for shares (or warrants or debentures, if applicable) of the Company and/ or its associated corporations (within the meaning of the SFO).

Save as disclosed above and in the share option scheme of the Company, at no time during the year was the Company, any of its subsidiaries, its associated companies, its fellow subsidiaries or its holding companies a party to any arrangements to enable the Directors or the chief executive of the Company to hold any interests or short positions in the shares or underlying shares in, or debentures of, the Company and/or its associated corporations (within the meaning of the SFO).

SUBSTANTIAL SHAREHOLDERS' AND OTHER PERSONS' INTERESTS AND SHORT POSITIONS IN SHARES AND UNDERLYING SHARES DISCLOSEABLE UNDER THE SFO

As at 31 March 2019, so far as is known to the Directors, the following persons (other than a Director or chief executive of the Company) had an interest or short position in the shares and underlying shares of the Company which would fall to be disclosed to the Company under the provisions of Divisions 2 and 3 of Part XV of the SFO or which were recorded in the register required to be kept by the Company under Section 336 of the SFO:

The Company

Long positions in Shares

Name	Capacity/Nature of interest	Number of Shares	Approximate percentage of shareholding
Mr. Zhang Chang (" Mr. Zhang ")	Interest of controlled corporation (Note 1)	170,000,000 (L)	10.34%
	Beneficial owner (Note 1)	93,090,000 (L)	5.66%
Sino Starlet Limited (" Sino Starlet ")	Beneficial owner (Note 1)	170,000,000 (L)	10.34%
Vered Capital Limited ("Vered Capital")	Person having a security interest in shares <i>(Note 2)</i>	260,090,000 (L)	15.82%
上海嘉銀金融服務有限公司 (" 上海嘉銀 ")	Interest of controlled corporation (Note 3)	490,019,430 (L)	29.80%
Bright New Vision Inc (" BNV ")	Interest of controlled corporation (Note 3)	490,019,430 (L)	29.80%
Invech Holdings Limited (" Invech ")	Beneficial owner (Note 3)	490,019,430 (L)	29.80%
Lujiazui Finance (Hong Kong) Limited	Beneficial owner (Note 4)	114,210,000 (L)	6.95%

Notes:

- Out of 263,090,000 Shares, 170,000,000 Shares were held by Sino Starlet, which in turn is wholly owned by Mr. Zhang. As Mr. Zhang is the controlling shareholder of Sino Starlet, he is deemed to be interested in these 170,000,000 Shares held by Sino Starlet pursuant to Part XV of the SFO.
- Information is extracted from the corporate substantial shareholder notices filed by Vered Capital on 27 July 2018. Accordingly to the notices, Vered Capital acquired the security interests of 170,000,000 Shares from Sino Starlet and 90,090,000 Shares from Mr. Zhang on 27 July 2018.

- 3. Information is extracted from the corporate substantial shareholder notices filed by Invech and BNV on 21 November 2018 and by 上海嘉銀 on 26 November 2018. According to the notices, (i) Invech acquired the 103,908,918 Shares held by Jiayin Finance Holding Group Co., Limited and the 292,880,512 Shares held by Gayang (Hong Kong) Co., Limited, and became the beneficial owner of an aggregate of 490,019,430 Shares; (ii) BNV, being the controlling shareholder of Invech, is deemed to be interested in those 490,019,430 Shares; and (iii) As 上海嘉銀 is the indirect controlling shareholder of Invech and BNV, 上海嘉銀 is deemed to be interested in those 490,019,430 Shares held by Invech pursuant to Part XV of the SFO.
- 4. Information is extracted from the corporate substantial shareholder notice filed by Lujiazui Finance (Hong Kong) Limited on 27 July 2018. According to the notice, (i) LJF Payment Company Limited has entered into voluntary liquidation, therefore LJF Payment Company Limited transferred 114,210,000 Shares to its parent company, Lujiazui Finance (Hong Kong) Limited as a result of the liquidation assets processing and (ii) Lujiazui Finance (Hong Kong) Limited or its directors are accustomed or obliged to act in accordance with the directions or instructions of 上海陸家嘴金融發展有限公司, 上海陸家嘴金融貿易區開發股份有限公司 and 上海陸家嘴(集團)有限公司.

Save as disclosed above, as at 31 March 2019, according to the register of interests required to be kept by the Company under section 336 of the SFO, there was no person who had any interest or short position in the shares or underlying shares of the Company which would fall to be disclosed to the Company under the provisions of Divisions 2 and 3 of Part XV of the SFO.

SHARE OPTION SCHEME

On 14 August 2009, the Company adopted a share option scheme (the "Scheme") for the purpose of recognising and motivating the contribution of the eligible persons to the Company and/or any of its subsidiaries and/or Invested Entity (as defined below). Pursuant to the Scheme, the Board may grant options to (i) any employee (whether full time or part time) of the Company, any of its subsidiaries or any entity (the "Invested Entity") in which the Company or any of its subsidiaries holds an equity interests, including any executive director but excluding any non-executive director of the Company, any of its subsidiaries or any Invested Entity; (ii) any non-executive director (including any independent non-executive director) of the Company, any of its subsidiaries or any Invested Entity; (iii) any shareholder of the Company, any of its subsidiaries or any Invested Entity who has, in the opinion of the Board, made contribution to the business growth of the Company, any of its subsidiaries or any Invested Entity; (iv) any supplier of goods and/or services to the Company, any of its subsidiaries or any Invested Entity; (v) any business collaborator, business consultant, joint venture or business partner, technical, financial, legal and other professional advisers engaged by the Company, any of its subsidiaries or any Invested Entity; or (vi) any associate of the directors or the substantial shareholders of the Company, any of its subsidiaries or any Invested Entity who has, in the opinion of the Board, made contribution to the business growth of the Company, any of its subsidiaries or any Invested Entity.

The total number of the Shares which may be issued upon exercise of all options to be granted under the Scheme and any other scheme must not exceed 493,256,608 Shares, representing 30% of the Shares in issue as at the date of Annual General Meeting (i.e. 15 September 2017) approving the refreshment of 30% Limit. The total number of the Shares issued and to be issued upon exercise of the options granted to a participant under the Scheme (including both exercised and outstanding options) in any 12-month period must not exceed 1% of the Shares in issue on the last day of such 12-month period unless approval from the shareholders of the Company in general meeting is obtained with such participant and his/her associates abstaining from voting.

The exercise period of an option under the Scheme will be notified by the Board to each participant which shall not exceed 10 years from the date upon which the option is granted. The Scheme does not contain specific provisions on the minimum period during which an option must be held before it can be exercised. Upon acceptance of the option, the eligible person shall pay HK\$1.00 to the Company by way of consideration for the grant. Subject to the early termination provisions of the Scheme, the Scheme will remain valid for a period of 10 years commencing from 14 August 2009.

The exercise price for Shares under the Scheme will be a price determined by the Board and notified to each grantee and will not be less than the highest of (i) the closing price of the Shares as stated in the Stock Exchange's daily quotations sheet on the date of grant, which must be a business day; (ii) the average closing price of the Shares as stated in the Stock Exchange's daily quotation sheets for the 5 business days immediately preceding the date of grant and (iii) the nominal value of the Shares.

For the year ended 31 March 2019, the Company granted the following share options under the Scheme:

Grantees	Date of grant		Exercise price (HK\$)	Closing price on the date of grant	Options outstanding as at 1 April 2018	Options granted since 1 April 2018	Options exercised since 1 April 2018	Options lapsed/ forfeited since 1 April 2018	Options outstanding as at 31 March 2019
Directors, chief executives and substantial shareholders									
Mr. Zhang	21 April 2015 1 September 2016	(Note 3) (Note 4)	2.22 1.68	2.20 1.68	20,000,000 5,000,000		_		20,000,000 5,000,000
Dr. Cao	19 November 2013 21 April 2015 1 September 2016	(Note 1) (Note 3) (Note 4)	1.66 2.22 1.68	1.64 2.20 1.68	6,000,000 5,000,000 10,000,000	- - -		(6,000,000) 	
Mr. Fung (resigned on (30 October 2018)	19 November 2013	(Note 1)	1.66	1.64	2,000,000	_	_	(2,000,000)	-
Mr. Xiong (resigned on 5 July 2018)	22 September 2014 21 April 2015	(Note 2) (Note 3)	1.55 2.22	1.40 2.20	8,600,000 5,000,000	_	_	(8,600,000) (5,000,000)	_
Mr. Song	21 April 2015	(Note 3)	2.22	2.20	5,000,000	_	_	_	5,000,000
Dr. Zhou	1 September 2016	(Note 4)	1.68	1.68	1,400,000	_	_	_	1,400,000
Employees and senior management	19 November 2013 22 September 2014 21 April 2015 1 September 2016	(Note 1) (Note 2) (Note 3) (Note 4)	1.66 1.55 2.22 1.68	1.64 1.40 2.20 1.68	7,500,000 30,500,000 15,000,000 77,000,000	- - -	- - -	(7,500,000) 	30,500,000 15,000,000 77,000,000
Others	19 November 2013 22 September 2014 21 April 2015	(Note 1) (Note 2) (Note 3)	1.66 1.55 2.22	1.64 1.40 2.20	38,500,000 32,900,000 53,680,000 323,080,000			(38,500,000) — — (67,600,000)	32,900,000 53,680,000 255,480,000



1. 11,000,000 of the share options have been vested on the date falling on the first anniversary of the date of grant and exercisable from 19 November 2013 to 18 November 2018, both dates inclusive.

4,500,000 of the share options have been vested on the date falling on the second anniversary of the date of grant and exercisable from 19 November 2014 to 18 November 2018, both dates inclusive.

38,500,000 of the share options have been vested on 27 January 2015, which represented the date when the services are provided and certain performance conditions are achieved and exercisable from 27 January 2015 to 18 November 2018, both dates inclusive.

All share options have been lapsed on 19 November 2018.

- 2. 72,000,000 of the share options have been vested on the date falling on the first anniversary of the date of grant and exercisable from 22 September 2014 to 21 September 2019, both dates inclusive.
- 3. One third of the share options have been vested on the date falling on the first anniversary of the date of grant and exercisable from 21 April 2016 to 20 April 2020, both dates inclusive.

Another one third of the share options have been vested on the date falling on the second anniversary of the date of grant and exercisable from 21 April 2017 to 20 April 2020, both dates inclusive.

The remaining of the share options have been vested on the date falling on the third anniversary of the date of grant and exercisable from 21 April 2018 to 20 April 2020, both dates inclusive.

4. One third of the share options have been vested on the date falling on the first anniversary of the date of grant and exercisable from 1 September 2017 to 31 August 2021, both dates inclusive.

The remaining of the share options shall be vested on the 1st day of each month over a period of three years commencing from 1 September 2018 in equal portions (1/36 each, rounded down to the nearest whole share option except the last portion to be vested) and exercisable from the respective date of vesting to 31 August 2021, both dates inclusive.

PURCHASE, REDEMPTION OR SALE OF LISTED SECURITIES OF THE COMPANY

Neither the Company, nor any of its subsidiaries purchased, redeemed or sold any of the Company's listed securities during the year ended 31 March 2019.

RETIREMENT SCHEMES

Particulars of the retirement schemes of the Group are set out in note 3 to the consolidated financial statements.

CONFIRMATION OF INDEPENDENCE

The Company has received from each of the INEDs an annual confirmation of independence pursuant to Rule 5.09 of the GEM Listing Rules and considers all the INEDs to be independent.

CORPORATE GOVERNANCE

A report on the principal corporate governance practices adopted by the Company is set out on page 52 to page 60 of this annual report.

SUFFICIENCY OF PUBLIC FLOAT

Based on information that is publicly available to the Company and within the knowledge of the Directors, at least 25% of the Company's total issued share capital was held by the public as at the date of this report.

ADDITIONAL INFORMATION OF BUSINESS REVIEW

Addition information of business review is set out on page 6 under the "Management Discussion and Analysis" of this report.

AUDITOR

The consolidated financial statements of the Group for the year ended 31 March 2019 have been audited by Mazars CPA Limited, who will retire and a resolution to re-appoint Mazars CPA Limited as auditor of the Company will be proposed at the forthcoming annual general meeting.

PUBLICATION OF INFORMATION ON WEBSITES

This annual report is available for viewing on the website of Stock Exchange at www.hkex.com.hk and on the website of the Company.

ON BEHALF OF THE BOARD

Yan Dinggui Executive Deputy Chairman

Hong Kong, 28 June 2019

CORPORATE GOVERNANCE CODE

The Board of the Company is committed to establish and maintain high standards of corporate governance to safeguard the interest of its shareholders and enhance its corporate value. The Company's corporate governance practices are based on the principles, code provisions and certain recommended best practices as set out in the Corporate Governance Code in Appendix 15 to the GEM Listing Rules (the "**CG Code**").

Throughout the year ended 31 March 2019, the Company has complied with all the code provisions in the CG Code.

DIRECTORS' SECURITIES TRANSACTIONS

The Company has adopted the required standard of dealings as set out in Rules 5.46 to 5.67 of the GEM Listing Rules as the code of conduct regarding the Directors' securities transactions in securities of the Company. Having made specific enquiry of all Directors, the Company is not aware of any non-compliance with the required standard of dealings as set out in the adopted code of conduct regarding Directors' securities transactions from 1 April 2018 to 31 March 2019.

BOARD OF DIRECTORS

Board composition

As at the date of this annual report, the Board comprised the following three executive Directors, one non-executive Director and four independent non-executive Directors:

Executive Directors:

Mr. Yan Dinggui *(Executive Deputy Chairman)* Dr. Cao Guoqi Mr. Song Xiangping

Non-executive Director:

Mr. Zhang Huaqiao (Chairman)

Independent Non-executive Directors:

Mr. Wang Yiming Mr. Lu Dongcheng Dr. Yuan Shumin Dr. Zhou Jinhuang

Biographical Details of Directors and Senior Management

The composition of the Board reflects the necessary balance of skills, experience and diversity of perspectives desirable for effective leadership of the Company and independence on decision making.

As at 31 March 2019, there were eight members in the Board comprising three executive Directors, one non-executive Director and four independent non-executive Directors ("**INEDs**"). The biographical details of the Directors are set out in the "Biographical Details of Directors and Senior Management" on page 39 to page 41 of this annual report. Their role and function are published on the Company's website and the Stock Exchange's website. Save as disclosed in this annual report, to the best knowledge of the Company, there is no other financial, business or family relationship among the Board members.



Diversity of Board

The Company has adopted a board diversity policy to achieve board diversity through the consideration of a number of factors, including but not limited to gender, age, cultural and educational background, professional experience, skills, knowledge and length of service. All board appointments will be based on meritocracy, and candidates will be considered against objective criteria, having due regard for the benefits of diversity on the Board.

During the year ended 31 March 2019, a total of 9 Board meetings and 1 annual general meeting of the Company were held. The individual attendance record of each Director at such meetings is tabulated as follows:

	Attendance of meetings Annual general Board meetings meeting		
	Doura mootingo	mooting	
Executive Directors			
Mr. Yan Dinggui (Executive Deputy Chairman)	9/9	0/1	
Dr. Cao Guoqi	9/9	1/1	
Mr. Song Xiangping	9/9	1/1	
Mr. Fung Weichang (resigned on 30 October 2018)	5/5	1/1	
Mr. Xiong Wensen (resigned on 5 July 2018)	2/2	—	
Non-executive Directors			
Mr. Zhang Huaqiao <i>(Chairman)</i>	9/9	1/1	
Mr. Xie Zhichun (resigned on 22 October 2018)	4/4	0/1	
Independent Non-executive Directors			
Mr. Wang Yiming	9/9	1/1	
Mr. Lu Dongcheng	9/9	1/1	
Dr. Yuan Shumin	9/9	1/1	
Dr. Zhou Jinhuang	9/9	1/1	

Responsibility and Delegation

The Company is governed by the Board, which is responsible for overseeing the overall strategy and development of the Company, as well as monitoring the internal control policies and evaluating the financial performance of the Group. The Board sets the overall strategies and directions for the Group with a view to developing its business and enhancing the shareholders' value.

Major corporate matters that are specifically delegated by the Board to the management including the preparation of annual, interim and quarterly accounts for approval by the Board before publication, execution of business strategies and initiatives adopted by the Board, implementation of adequate internal control systems and risk management procedures, and compliance with relevant statutory requirements and rules and regulations.

The Board reserves for its decision on all major matters of the Company, including approval and monitoring of all policy matters, overall strategies and budgets, internal control and risk management systems, material transactions (in particular those that may involve conflict of interests), financial information, appointment of directors and other significant financial and operational matters.

The Board is also responsible for developing and reviewing the Group's policies and practices on corporate governance and reviewing and monitoring the training and continuous professional development of our Directors.



Independent Non-executive Directors

In compliance with Rules 5.05(1), 5.05(2) and 5.05A of the GEM Listing Rules, the Company has appointed sufficient number of INEDs with at least one of them having appropriate professional qualifications or accounting or related financial management expertise and that the number of INEDs must be at least one-third of the Board. The INEDs, together with the executive Directors and the non-executive Director, ensure that the Board prepares its financial and other mandatory reports in strict compliance with the relevant standards and that appropriate systems are in place to protect the interest of the Company and its shareholders. The Company has received an annual confirmation of independence from each of the INEDs and considers that their independence is in compliance with the Rule 5.09 of the GEM Listing Rules as at the date of this report.

DIRECTORS' CONTINUING PROFESSIONAL DEVELOPMENT

Each newly appointed Director is provided with necessary induction and information to ensure that he has a proper understanding of the Company's operations and businesses as well as his responsibilities under the relevant statues, laws, rules and regulations. All Directors are encouraged to participate in continuous professional development to develop and refresh their knowledge and skills. Records of continuous professional development were received from the Directors. All of them have attended seminars and/or read materials and update relating to the latest development of the GEM Listing Rules and other applicable regulatory requirements during the year ended 31 March 2019.

All Directors pursued continuous professional development and relevant details are set out below:

	Attending seminars/ conferences/ forums	Reading journals/ updates/ articles/ materials
Executive Directors		
Mr. Yan Dinggui <i>(Executive Deputy Chairman)</i>	\checkmark	1
Dr. Cao Guoqi	\checkmark	1
Mr. Song Xiangping	\checkmark	1
Non-executive Director		
Mr. Zhang Huaqiao <i>(Chairman)</i>	\checkmark	1
Independent non-executive Directors		
Mr. Wang Yiming	\checkmark	1
Mr. Lu Dongcheng	\checkmark	1
Dr. Yuan Shumin	\checkmark	1
Dr. Zhou Jinhuang	\checkmark	1

CHAIRMAN AND CHIEF EXECUTIVE

The code provision A.2.1 stipulates that the roles of the chairman of the Board (the "**Chairman**") and the chief executive officer (the "**CEO**") should be separate and should not be performed by the same individual, and that the division of responsibilities between the Chairman and the CEO should be clearly stated.

The Company fully supports this division of responsibilities between the Chairman and CEO in order to ensure a balance of power and authority. The positions of the Chairman and the CEO are segregated and are held by Mr. Zhang and Mr. Song, respectively. These positions have clearly defined separate responsibilities.

APPOINTMENT, RE-ELECTION AND REMOVAL OF DIRECTORS

All Directors are appointed for a specific term. All the executive Directors of the Company are engaged on a service contract/letter of appointment with the Company for a term of three years.

Each of the non-executive Director and INEDs was appointed by a letter of appointment with the Company which is for a term of one year and a period of three years respectively, subject to re-election and other requirements under the Company's Articles of Association and their respective letters of appointment.

Besides, the procedures and process of appointment, re-election and removal of Directors are laid down in the Company's Articles of Association. According to Article 84 of the Article of Association of the Company, at each annual general meeting, one-third of the Directors for the time being (or, if their number is not a multiple of three, the number nearest to but not less than one-third) shall retire from office by rotation provided that every Director shall be subject to retirement at an annual general meeting at least once every three years.

Details for the re-election of Directors are set out in the "Directors' Report" of this annual report.

COMMITTEES

As part of the corporate governance practices, the Board has established an audit committee, a nomination committee, a remuneration committee, an internal control committee and a compliance committee. All of the committees are composed of INEDs (except for the compliance committee which comprises three INEDs and Dr. Cao) with terms of reference in accordance with the principles set out in the CG Code. The respective terms of reference of the audit committee, the nomination committee and the remuneration committee have been published on the Company's website and the Stock Exchange's website. The compositions of the various committees of the Company as at 31 March 2019 are set out below:

Audit committee

The audit committee members of the Company are as follows:

Independent non-executive Directors Attendance at meetings

Dr. Yuan Shumin <i>(Chairman)</i>	4/4
Mr. Wang Yiming	4/4
Mr. Lu Dongcheng	4/4

The audit committee meetings shall be held at least once every three months to consider, among others, the Company's budget, revised budget and quarterly, half-yearly and annual results prepared by the Board pursuant to the Company's internal control system. The audit committee held four meetings during the year. Details of the attendance by the members of the audit committee are set out above.

During the year ended 31 March 2019, the audit committee met with the external auditor to discuss the general scope of their audit work and reviewed the management representation letter. It also reviewed the quarterly, interim and annual financial statements and reports and discussed with the external auditor on any significant or unusual items before submission to the Board, reviewed the relationship with the external auditor by reference to the work performed by the auditor, their fees and terms of engagement and reviewed the adequacy and effectiveness of the Company's financial reporting system, internal control system, risk management system and associated procedures. It also reviewed the training and continuous professional development of the Directors and the senior management and reviewed the Company's compliance with the CG Code and disclosure in the Corporate Governance Report.



The current terms of reference of the Audit committee was adopted on 9 March 2016 so as to ensure the function of overseeing financial reporting system, risk management system and internal control system can be properly performed by the Audit Committee.

Nomination committee

The Company has established a nomination committee which considers and recommends to the Board suitably qualified persons to become the Company's Directors and is responsible for reviewing the structure, size and composition of the Board on a regular basis. The nomination committee members are as follows:

Independent non-executive Directors

Attendance at meetings

Mr. Lu Dongcheng <i>(Chairman)</i>	1/1
Mr. Wang Yiming	1/1
Dr. Yuan Shumin	1/1

The Board has adopted a board diversity policy which aims to set out the approach to achieve diversity on the Board. The Company continuously seek to enhance the effectiveness of its Board and to maintain the highest standards of corporate governance and recognises and embraces the benefits of having a diverse Board, which can be achieved through the consideration of a number of factors, including but not limited to talents, skills, regional and industry experience, background, gender and other qualities of the members of the Board. The nomination committee is responsible for identifying qualified candidates to become members of the Board. All appointments of members of the Board are based on merit and contribution that the selected candidates are likely to bring to the Board. The nomination committee will review the board diversity policy, as appropriate, to ensure its continuing effectiveness.

The meetings of the nomination committee shall be held not less than once a year. Details of the attendance by the members of the nomination committee are set out above.

Remuneration committee

The Company has established a remuneration committee which make recommendations to the Board on the Company's policy and structure for all remuneration of Directors and senior management and on the establishment of a formal and transparent procedure for developing policies on such remuneration. The remuneration committee regularly monitors the remunerations of all of the Directors and senior management of the Group such that their remunerations are set at appropriate levels. The remuneration committee members are as follows:

Independent non-executive Directors	Attendance at meetings
Dr. Yuan Shumin <i>(Chairman)</i> Mr. Wang Yiming	1/1 1/1
Mr. Lu Dongcheng	1/1

The meetings of the remuneration committee shall be held not less than once a year. Details of the attendance by the members of the remuneration committee are set out above.

The remuneration committee has reviewed the current remuneration packages of the Board members. Details of the Directors' remuneration are set out in note 9 to the consolidated financial statements. Remuneration payable to members of senior management (including Directors) fell within the following bands:

	Number
Nil to HK\$1,000,000	11
HK\$1,000,001 to HK\$2,000,000	3
	14

Internal control committee

The Company has established an internal control committee to review the Group's internal control and risk management procedures on a regular basis to ensure that proper and appropriate control in respect of the Group's finance, operations and human resources is in place. The internal control committee is also vested with the responsibility of reviewing and monitoring the training and continuous professional development of the Group's senior management.

The internal control committee members are as follows:

Independent non-executive Directors


Dr. Yuan Shumin (Chairman)4/4Mr. Wang Yiming4/4Mr. Lu Dongcheng4/4

The meetings of the internal control committee shall be held quarterly. The internal control committee held four meetings during the year. Details of the attendance by the members of the internal control committee are set out above.

Compliance committee

The Company has established a compliance committee to ensure the Group's compliance of rules and regulations applicable to the Group and in particular the GEM Listing Rules, and to monitor the preference share structure arrangement of OCG Thailand as well as the Group's tax affairs. Further, the compliance committee is responsible for developing, reviewing and monitoring the code of conduct applicable to Directors and the Group's employees and reviewing the Company's compliance with the CG Code and the disclosure in the Company's Corporate Governance Report. The compliance committee will report directly to the Board on the compliance matters of the Group. It will also seek advice from the Company's legal advisers to be retained from time to time.

Attendance at meetings



The compliance committee members are as follows:

Executive Director

Dr. Cao Guoqi *(Chairman)* - a compliance officer of the Company

Independent Non-executive Directors

Dr. Yuan Shumin Mr. Wang Yiming Mr. Lu Dongcheng

ACCOUNTABILITY AND AUDIT

Financial Reporting

The Board acknowledges its responsibilities for presenting a balanced, clear and comprehensive assessment of the Group's performance, position and prospects. Management shall provide sufficient explanation and information to the Board so that to enable the Board to make an informed assessment of the financial and other information presented before the Board for approval. Further, the Company also provides all members of the Board with monthly updates on the Group's performance, position and prospects to enable the Board as a whole and each Director to discharge their duties.

The Board also acknowledges their responsibilities of the preparation of the consolidated financial statements of the Group and ensures that the financial statements are prepared in accordance with the Hong Kong Financial Reporting Standards issued by the Hong Kong Institute of Certified Public Accountants and the disclosure requirement of the Hong Kong Companies Ordinance. The Board also ensures the timely publication of the financial statements of the Group.

The Directors confirm that, to the best of their knowledge, information and belief, having made all reasonable enquiries, they are not aware of any material uncertainties relating to events or conditions that may cast significant doubt about the Company's ability to continue as a going concern. Accordingly, the Board will continue to prepare the consolidated financial statements on a going concern basis.

The statement of external auditor of the Company, Mazars CPA Limited, about their reporting responsibilities on the financial statements of the Group is set out in the Independent Auditor's Report.

Internal control and risk management

The Board is responsible for monitoring the risk management and internal control systems of the Company and reviewing their effectiveness. These risk management and internal control systems are designed to manage rather than eliminate the risk of failure to achieve business objectives, and can only provide reasonable and not absolute assurance against material misstatement or loss.

Assisted by the Audit Committee, the Board evaluates and determines the nature and extent of significant risks it is willing to take in achieving the Company's strategic objectives. The Board lists the risks they identified and the relevant measures to manage or mitigate such risks. The Board also oversees the management in the design, implementation and monitoring of the risk management and internal control systems. Procedures have been designed and implemented to safeguard the Company's assets against unauthorised use or disposal, ensure maintenance of proper accounting records for provision of reliable financial information for internal use or for publication and ensure the Company's compliance with applicable laws, rules and regulations. The Board also ensures the adequacy of resources, staff qualifications and experience, training programmes and budget of the Company's accounting and financial reporting functions.

To ensure the effectiveness of the risk management and internal control systems, the Board requests the management to facilitate each of the departments of the Company to identify major risk events in the field it operates and assess the possibility of occurrence and influence of these risk events to the Company. Each department also prepares solutions and mitigation measures to deal with the possible risk events to the management. The management gathers the information from each of the departments and provide confirmations and feedbacks to the board on the effectiveness of the risk management and internal control system. Based on the information from the management, the Board conducted an annual review on the effectiveness of the Company's risk management and internal control system for the year ended 31 March 2019. The Board concluded that the risk management and internal control systems of the Company were adequate and effective during the year ended 31 March 2019.

The Company does not have an internal audit function as the Board presently considers that the size, nature and complexity of the Group's business does not require such function.

With respect of procedures and internal controls of the handling and dissemination of inside information, the Company is fully aware of its obligation under Part XIVA of the SFO and the Listing Rules. The Board has adopted a policy which contains the guidelines for the Directors, officers and relevant employees of the Company to ensure that the inside information of the Company is to be disseminated to the public in an equal and timely manner in accordance with applicable laws and regulations.

Auditor's remuneration

The auditor provides an objective assessment of the financial information presented by the management, and is considered one of the essential elements to ensure effective corporate governance. For the year ended 31 March 2019, the remuneration paid/payable to the auditor of the Company, Mazars CPA Limited are set out below:

Nature of services	Fees paid/ payable HK\$'000
Audit service Audit-related service (including agreed upon procedures on quarterly and interim result,	2,320
spin-off of OPG and others)	1,747
Total	4,067

* The auditor's remuneration disclosed in note 8(d) to the consolidated financial statements included approximately HK\$195,000, which was paid to the statutory auditors of the overseas subsidiaries of the Company (not Mazars CPA Limited).



Procedures for shareholders to convene an extraordinary general meeting and putting forward proposals at general meeting

Pursuant to the articles of association of the Company, any one or more members holding at the date of deposit of the requisition not less than one-tenth of the paid up capital of the Company carrying the right of voting at general meetings of the Company shall at all times have the right, by written requisition to the Board or the secretary of the Company, to require an extraordinary general meeting to be called by the Board for the transaction of any business specified in such requisition; and such meeting shall be held within two months after the deposit of such requisition. If the Board fails to proceed to convene such meeting within twenty-one days of such deposit, the requisitionist(s) himself (themselves) may do so in the same manner, and all reasonable expenses incurred by the requisitionist(s) as a result of the failure of the Board shall be reimbursed to the requisitionist(s) by the Company.

Procedures for putting enquiries to the Board

Shareholders may send their enquiries and concerns to the Board by addressing them to the secretary of the Company by mail at Office No. 01, 31st Floor, Hong Kong Plaza, 188 Connaught Road West, Hong Kong. The company secretary of the Company is responsible for forwarding communications relating to matters within the Board's direct responsibilities to the Board and communications relating to ordinary business matters, such as suggestions and inquiries, to the Directors of the Company.

Shareholders may also make enquires with the Board at the general meetings of the Company.

COMPANY SECRETARY

The company secretary supports the Board and Board Committees by ensuring good information flow within the Board and that Board policy and procedures are followed. The company secretary is a full time employee of the Company and has day-to-day knowledge of the Company's affairs. The company secretary is appointed by the Board and reports to the Chairman. The company secretary also plays an essential role in the relationship between the Company and its shareholders, and assists the Board in discharging its obligations to shareholders pursuant to the GEM Listing Rules.

Mr. Tang Wai Leung is the company secretary of the Company. He is a full-time employee of the Company and undertook over 15 hours of relevant professional training to update his skills and knowledge during the year ended 31 March 2019.

INVESTOR RELATIONS

The Company believes that maintaining a high level of transparency is a key to enhancing investor relations. It is committed to a policy of open and timely disclosure of corporate information to its shareholders and investors.

The Company updates its shareholders on its latest business developments and financial performance through its annual, interim and quarterly reports and notices, announcements and circulars. The corporate website of the Company (http://www.chinasmartpay.com) provides a communication platform to the public and the shareholders.

Environmental, Social and Governance Report

We are pleased to present this Environmental, Social and Governance Report (the "**ESG report**") in accordance with the Environmental, Social and Governance Reporting Guide (the "**ESG Guide**") published by the Stock Exchange, as contained in Appendix 20 to the GEM Listing Rules. The information stated in this report covers the period from 1 April 2018 to 31 March 2019 (the "**Reporting Period**") which aligns with the financial year as the 2019 annual report of the Group.

The Group's headquarters office is located in Shanghai, PRC, and its trading network covers the whole country, with branches in Hong Kong, Beijing, Shanghai and Thailand. The scope of this ESG report mainly includes data and activities of the office in Hong Kong, Beijing, Shanghai and Thailand which are the key operation sites of the Group.

This report describes the Group's policies that were designed to fulfil the Group's obligations with respect to sustainable development and social responsibilities areas, as required by the ESG Guide.

A ENVIRONMENT

Protecting environment is one of our key concerns; we are committed to protecting environment and focusing on environmental protection in our operation, hoping that through rigorous supervision and control to reduce our long-term negative impact on environment. The key environmental impacts from our operations mainly related to the energy consumption, sewage and waste management.

A1 Energy Management

The indirect greenhouse gas emission which generated from our daily electricity power consumption, is the main source of the Group's carbon footprint, we will keep monitoring and disclosing the Company's carbon footprint to find out and control the impact of our daily operation on environment. We implement the following energy-saving and energy efficiency measures at various office locations to reduce greenhouse gas emission:

- Install high-performance electrical equipment;
- Select and purchase high energy efficiency products;
- The employees must turn off light and unnecessary energy device to reduce energy consumption and avoid unnecessary waste of energy;
- Deploy natural light as much as possible;
- Monitor and review electricity consumption;
- Keeping all the doors and windows closed when the air conditioners are running, and setting and maintaining the office room temperature at 24 to 26°C.

A2 Use of Resources

The resources used by the Group are principally electricity, water and paper that are consumed in our offices.

A.2.1 Energy consumption

The water consumption of the Group is minimal because electricity is consumed during daily business operations in our offices through the use of indoor lighting, airconditioning, functioning of office equipment, functioning of equipment relating to repair and maintenance, etc. As mentioned in Section A1, the Group has established energy saving procedures that are in place to help reduce the Group's use of resources. **Environmental, Social and Governance Report**

During the year ended 31 March 2019, the Group's consumption in electricity were:

Indicators

2019

Total energy consumption (kWh)	186,360
Total energy consumption per employee (kWh/employee)	480

A.2.2 Water consumption

The Group does not consume significant water in its business activities. Regardless of limited water consumption, the Company still promote behavioral changes at office and encourage water conservation. Pantry and toilets are posted with environmental messages to remind employees for water conservation, which results in further enhancing our employees' awareness in water conservation.

During the year ended 31 March 2019, the Group's consumption in water cannot be measured reliably since the majority of water consumption were taken place in public area of the rental office.

A.2.3 Paper reduction

We encourage employees to reduce the use of paper by accessing the necessity of printing and where appropriate, using duplex printing and reprinting on singlesided printed paper. The Group also encourages electronic communication where advertisements and promotional materials are made in electronic form and delivered to customers via "WeChat".

The Group engages third parties for collection and handling of waste paper. The Group did not generate any hazardous waste and we are committed to reducing our paper consumption and waste. In addition, due to the nature of business, the Group did not have physical products for sale and therefore did not involve any use of packaging materials. Therefore, this disclosure is not applicable to the Group.

The Company has covered some of the resources conservation guidelines in the employees' handbook and requested every employee to save water and electricity. In addition, the Company has implemented a number of specific measures to conserve resources, such as:

- Recycling and reusing old computer accessories and electrical appliances;
- Replacing disposable batteries with rechargeable ones;
- Setting up recycling stations to encourage our employees to recycle waste papers, toner cartridges, rechargeable batteries, light bulbs and fluorescent tubes, etc;
- Using daylight whenever possible and installing energy efficient lighting in the office;
- Encouraging our employees to communicate electronically (e.g. by email) to reduce paper consumption;
- Encouraging our employees to use methods such as electronic scanning or electronic fax to reduce photocopying;

- Promoting two-sided printing of documents, and posting labels on all printers and copiers to remind employees to reduce paper consumption;
- Replacing plastic bags for office waste less frequently; and
- Actively implementing 3R initiatives of "reduce, reuse and recycle" in the ordinary course of business.

A3 Environment and natural resources

The Group pursues the best practice between the development and the environment, and takes into careful consideration of all the aspects and activities within the value chain to mitigate the impact on the environment. To achieve the sustainable development of the environment, the Group regularly provides environmental protection information and practical advice related to environmentally friendly living style to staff for circulation.

B SOCIETY

B1 Employment

Employees are regarded as the greatest and most valuable assets and core competitive advantages of the Group who continuously provide the source of innovation for the Group. The Group offers competitive remuneration and welfare, and implements comprehensive performance appraisal scheme to award and praise the staff with excellent performance and assists them with their career development and promotion within the Group by providing appropriate trainings and opportunities. Meanwhile, in order to create a favorable and fair working environment for employees and protect their physical and psychological health, the Group will give careful consideration to all the valuable suggestions for improving the working efficiency and harmonizing the working atmosphere proposed by employees, thereby establishing a united, harmonious and professional team for the Group.

The Group strictly complied with the regulations and provisions of laws in the PRC and Hong Kong, formulated and strictly implemented the relevant management system and measures, and expressly specified the employment, labor relations, treatment, promotion, benefits and retirement of the staff to safeguard their interests.

The Group strictly complied with the PRC laws and regulations and policies associated with social insurance, and made full contributions to various social insurance and housing provident fund for all the staff in a timely manner.

B2 Health and Safety

The Group has always placed emphasis on occupational safety and has set up an occupational health and safety management system to provide a safe working environment for office employees. The operation of the Group belongs to general office operation and does not involve high-risk or high hazard work. However, the Company identifies potential safety risk in the workplace and establish various safety practices. All staff must adhere to the safety guidelines. The Group provides its staff with relevant health and safety training such as fire safety and first aid knowledge training. In addition to the international labor standards and laws, the Group has created internal guidelines and systems specific to its industry to make sure that the employees would discharge their duties effectively.

Environmental, Social and Governance Report

During the year ended 31 March 2019, the Group has complied with relevant rules and regulations in the PRC, including the Law of the PRC on Work Safety and Occupational Disease Prevention and Control Law of the PRC, as well as the legislative requirements in Hong Kong, including the Occupational Safety and Health Ordinance. Meanwhile, the Group was not aware of any non-compliance with the health and safety laws and regulations.

B3 Development and Training

The Group adopts the principle of unified management and stratified training for the education and training of its staff. Upon joining the Company, new employees must participate in preservice training focusing on the Company's corporate culture, corporate policies and goals, production safety, necessary skills, etc. A series of tailor-made training courses are provided to senior management and middle management on anti-corruption practices for leaders as well as trainings for middle and senior management of listed companies. The Company will evaluate the training effects subsequently, so as to enhance the pertinence and effectiveness of training, which will further enhance the technical skills and professional quality of the Company's employees of each level achieving satisfactory results.

B4 Labor Standards

All employees are made aware of the Group's employment policies and guidelines, which are in compliance with the relevant laws and regulations. The Group has committed to maintaining a work environment that is free of discrimination and all employees are treated fairly regardless of age, marital status, pregnancy, race and religion. We strictly comply with the relevant PRC and Hong Kong labour regulations relating to working hours, rest and holidays to ensure the physical and mental health of all employees. Employees are not encouraged to work beyond working hours and are entitled to overtime pay in accordance with the local regulations.

During the Reporting Period, the Group has complied with all relevant labour standards. The Group has not been notified of any violation regarding the age of employment or labour dispute.

B5 Supply Chain Management

Given that the Group does not engage in production and consumption of raw materials, it is unnecessary to categorise the region of suppliers and record the number of suppliers. Our procurements are mainly office supplies. While purchasing products, impacts on environment will be considered during procurement process and products made from renewable materials are preferred.

B6 Product Responsibility

We are committed to providing the customers with high-quality products and services and settling customer complaints effectively, continuously improving service level and ensuring customer satisfaction.

- Make sure that the products and services comply with related laws and guidelines;
- Provide the customers with accurate product information and high-quality products, and develop recovery policy and after-sale service for related products;
- If there is a problem with a product, we will take the initiative to explain the problem and find a mutually satisfactory solution for the customers;

- After handling a customer complaint, a document should be archived properly, and the relevant department shall review the complaint and develop measures to prevent the recurrence of similar complaints, so that the Company's service quality keeps improving; and
- Customer information will only be used for business purpose, not for other unrelated purposes. All employees should handle and use customer information with extreme caution, protect customer information, and comply with statutory requirements in privacy law.

B7 Prevention of Corruption and Fraud

All of the Group's operations are in compliance with local and national legislation on standards of conduct, such as with the Prevention of Bribery Ordinance in Hong Kong and relevant legislation on anti-corruption and bribery in mainland China.

The Group requires employees to strictly conform to code of business ethics and forbids any corruption bribe behavior as stipulated in the employment contracts. In case of any conflict of interest, it must be reported to the Group's management immediately. Employees, who engage in business operations and represent the Company's professional image, are strictly prohibited to use business opportunities or power for personal interest or benefit.

B8 Community Investment

The Group always seeks to become a positive momentum in the communities in which it operates and maintains close communications and interactions with the communities in order to contribute to local development.

The Group believes that the creation of a beautiful and peaceful community relies on the cooperation of people, corporations and the government. By working together with various community partners, the Group believes it can bring a tremendous impact on the sustainable development of the communities in which it operates.

The Group will also actively encourage the staff to volunteer their time and skills to benefit local communities. It provides the employees with the opportunities to explore more issues of the society and environment and reinforce the Group's corporate values.





MAZARS CPA LIMITED 中審眾環(香港)會計師事務所有限公司

42nd Floor, Central Plaza 18 Harbour Road, Wanchai, Hong Kong 香港灣仔港灣道18號中環廣場42樓 Tel 電話: (852) 2909 5555 Fax 傳真: (852) 2810 0032 Email 電郵: info@mazars.hk Website 網址: www.mazars.hk

To the members of China Smartpay Group Holdings Limited (Incorporated in the Cayman Islands with limited liability)

OPINION

We have audited the consolidated financial statements of China Smartpay Group Holdings Limited (the "Company") and its subsidiaries (together the "Group") set out on pages 73 to 179, which comprise the consolidated statement of financial position as at 31 March 2019, and the consolidated income statement, the consolidated statement of comprehensive income, the consolidated statement of changes in equity and the consolidated statement of cash flows for the year then ended, and notes to the consolidated financial statements, including a summary of significant accounting policies.

In our opinion, the consolidated financial statements give a true and fair view of the financial position of the Group as at 31 March 2019, and of its financial performance and cash flows for the year then ended in accordance with Hong Kong Financial Reporting Standards ("HKFRSs") issued by the Hong Kong Institute of Certified Public Accountants (the "HKICPA") and have been properly prepared in compliance with the disclosure requirements of the Hong Kong Companies Ordinance.

BASIS FOR OPINION

We conducted our audit in accordance with Hong Kong Standards on Auditing ("HKSAs") issued by the HKICPA. Our responsibilities under those standards are further described in the "Auditor's Responsibilities for the Audit of the Consolidated Financial Statements" section of our report. We are independent of the Group in accordance with the HKICPA's Code of Ethics for Professional Accountants (the "Code"), and we have fulfilled our other ethical responsibilities in accordance with the Code. We believe that the audit evidence we have obtained is sufficient and appropriate to provide a basis for our opinion.

EMPHASIS OF MATTER

We draw attention to Note 29(c) to the consolidated financial statements which describes the effects and uncertainties relating to the breach of the business operation covenant under the terms and conditions of the fixed rate senior secured bonds (the "Bonds") in the aggregate principal amount of US\$48,000,000 (equivalent to approximately HK\$371,406,000) which are due to mature in the early August 2019. In the event that the holders of at least 85% in principal amount of the Bonds then outstanding (the "Majority Bondholders") confirm in writing that there is an occurrence of an event of default in connection with or as a result of such breach, the Majority Bondholders shall have the right to require by notice the Company to redeem the Bonds then outstanding. Taking into account the various matters to date as described in Note 29(c) to the consolidated financial statements, the board of directors considers that there is no material adverse impact on the financial position and operation of the Group as a result of such breach. Our opinion is not modified in respect of this matter.

Independent Auditor's Report

KEY AUDIT MATTERS

Key audit matters are those matters that, in our professional judgement, were of most significance in our audit of the consolidated financial statements for the year ended 31 March 2019. These matters were addressed in the context of our audit of the consolidated financial statements as a whole, and in forming our opinion thereon, and we do not provide a separate opinion on these matters.

Key Audit Matter

How our audit addressed the Key Audit Matter

Control over entities under structured agreements (the "Relevant Entities")

Refer to significant accounting policy and critical accounting estimate and judgement in Note 3 and the disclosures of the Relevant Entities in Note 13(a) and Note 13(c) to the consolidated financial statements

The Group, through certain of its indirect whollyowned subsidiaries, entered into series of structured agreements (the "Structured Agreements") in the People's Republic of China (the "PRC") with the Relevant Entities and the legal owners of the Relevant Entities. The Group, through the Structured Agreements, has exposure and rights to variable returns from its involvement with the Relevant Entities and has ability to affect those returns through its power over the Relevant Entities. Therefore, the Group is considered to have control over the Relevant Entities.

In determining the extent of the Group's involvement with and control over the Relevant Entities, the management considers a number of factors including whether the Group has: (1) exercised effective financial and operational control over the Relevant Entities; (2) exercised equity holders' voting rights of the Relevant Entities; (3) received substantially all of the economic interest returns generated by the Relevant Entities; (4) obtained an irrevocable and exclusive right to purchase the remaining entire equity interests in the Relevant Entities from the respective equity holders; and (5) obtained a pledge over the entire equity interests of the Relevant Entities from their respective equity holders under the Structured Agreements.

We have identified the above matter as a key audit matter because the Relevant Entities are material to the Group and the determination of whether the Group has control over the Relevant Entities involves a significant degree of management judgement. Our key procedures, among others, included:

- a) Evaluated the terms in the Structured Agreements in connection with the Group's control over the Relevant Entities;
- b) Understood how the Group controls the daily business operation of the Relevant Entities;
- c) Evaluated the management's assessment in relation to the control over the Relevant Entities according to *HKFRS 10 Consolidated Financial Statements;*
- d) Obtained an updated legal opinion from the Company's PRC legal counsel regarding whether the Structured Agreements are in compliance with relevant PRC laws and regulations and are legally binding and enforceable; and
- e) Evaluated the Company's PRC legal counsel's competence, capabilities and objectivity.

Independent Auditor's Report



KEY AUDIT MATTERS (continued)

Key Audit Matter

How our audit addressed the Key Audit Matter

Recognition of revenue from prepaid cards and internet payment business and internet microcredit business

Refer to significant accounting policy in Note 3 and the disclosures of revenue, loan receivables and unutilised float funds in Note 6, Note 22(b) and Note 25(c) to the consolidated financial statements respectively

The Group maintains sophisticated information technology ("IT") systems in (1) prepaid cards and internet payment business, in order to keep track the point of service provision for each transaction and also to keep track the issuance and subsequent consumption and utilisation of prepaid cards and the internet payment accounts; and (2) internet microcredit business, in order to review the creditability of each borrower, monitor each outstanding loan balance and calculate interest income arising from the loans. Revenue recognition in both businesses highly relies on information generated from the IT systems.

We have identified the above matter as a key audit matter because revenue is one of the Group's key performance indicators and it involves complicated IT systems, all of which give rise to an inherent risk that revenue could be recorded in an incorrect accounting period or could be subject to manipulation to meet targets or expectations.

Our key procedures, among others, included:

- a) With the involvement of our IT experts, assessed the design, implementation and operating effectiveness of management's general IT controls and key application controls over the Group's IT systems which govern revenue recognition, including access controls, controls over program changes, interfaces among different systems and key manual internal controls over revenue recognition;
- Testing the key controls over the calculation of the amounts billed to merchants and borrowers and capturing and recording of the revenue transactions;
- Reconciling revenue recognised in the systems to the general ledger and assessing whether the reconciling items were properly supported by underlying documentation, on sample basis;
- Testing the key controls over the authorisation of the rate changes and the input of such rates to the systems;
- e) Performed analytical procedures on revenue from prepaid cards and internet payment business and internet micro-credit business by extracting each type of revenue using independent inputs and information generated from the Group's IT systems and comparing them with recorded revenue;
- f) Inspected underlying documents for any journal entries which were considered to be significant or met other specified risk-based criteria; and
- g) Inspected the key terms and conditions of contracts with business partners and borrowers to assess if there were any terms and conditions that may affect the accounting treatment of the related revenue.

Independent Auditor's Report



Key Audit Matter

How our audit addressed the Key Audit Matter

Impairment of goodwill and interests in associates

Refer to significant accounting policy and critical accounting estimate and judgement in Note 3 and the disclosures of interests in associates and goodwill in Note 15 and Note 16 to the consolidated financial statements respectively

At 31 March 2019, the Group had goodwill (net of impairment loss) of approximately HK\$505,352,000 arising from acquisitions of businesses in prior years. In addition, the Group had interests in associates (net of impairment loss) of approximately HK\$223,280,000.

For the purpose of assessing impairment on goodwill arising from business combination, goodwill is allocated to cash generating units ("CGUs") and the recoverable amount of each CGU identified was determined with reference to value-in-use (the "VIU") calculations using cash flow projections. In addition, the Group was also required to estimate the recoverable amount of interests in associates, with reference to the VIU calculations, when an impairment indication existed. In carrying out the impairment assessments, significant management judgement was used to identify and evaluate indication of impairment, identify each CGU and determine the key assumptions underlying the VIU calculations.

Management has engaged an independent professional valuer to provide assistance in estimating the recoverable amount of certain significant CGUs and the interests in associates. Accordingly, impairment loss of approximately HK\$8,651,000 and HK\$87,202,000 on goodwill arising from the internet payment clearing CGU and the prestige benefits CGU have been recognised for the current reporting period respectively. In addition, impairment loss of approximately HK\$18,654,000 on the interests in associates has been recognised for the current reporting period.

We have identified the above matter as a key audit matter because those items are material to the Group and the estimation of recoverable amount of CGUs and interests in associates and assessment of impairment indication on each investment in associate involved a significant degree of management judgement and therefore was subject to an inherent risk of error. Our key procedures, among others, included:

- Evaluated the appropriateness and reasonableness of the Group's policies and process to identify indicators of impairment of interests in associates to perform the impairment test;
- Assessed the appropriateness of the valuation methodologies used by the independent professional valuer and management to estimate recoverable amount of CGUs and interests in associates;
- c) Reconciled key input data applied in the VIU calculations to reliable supporting evidence;
- Evaluated the independent professional valuer's competence, capabilities and objectivity;
- e) Challenged the reasonableness of key assumptions based on our knowledge and understanding of the businesses and industry; and
- f) Evaluated the sensitivity of the impairment tests to changes in key assumptions.



KEY AUDIT MATTERS (continued)

Key Audit Matter

How our audit addressed the Key Audit Matter

Recoverability assessment of trade and other receivables

Refer to significant accounting policy and critical accounting estimate and judgement in Note 3, the disclosures of trade and other receivables in Note 22 and the disclosures of the financial risk management – credit risk in Note 37(a)(iii) to the consolidated financial statements

At 31 March 2019, the Group had trade and other receivables of approximately HK\$477,914,000, net of loss allowances of approximately HK\$47,049,000.

Management performed credit evaluations for the Group's customers and assessed expected credit losses of trade and other receivables. These assessments were focused on the customers' settlement record and their current repayment ability, and also took into account information specific to respective customer as well as pertaining to the economic environment in which the customer operate.

All of these assessments involved significant judgements of the management.

We have identified the above matter as a key audit matter because the balances are material to the Group and significant degree of judgements were made by the management in assessing the credit standing of the Group's customers and therefore the estimation of expected credit losses of trade and other receivables. Our key procedures, among others, included:

- a) Obtained management's assessment of expected credit losses of trade and other receivables and assessed the reasonableness of the key underlying information referenced by the management;
- b) Checked and assessed whether the loss allowance was properly supported by considering available forward-looking information, the debtors' ageing analysis, settlement record and history of bad debt; and
- c) In respect of receivables of individual customer which had not been identified by management as potentially impaired, corroborated management's assessment with the external evidence obtained (e.g. public information available to us, our examination of the customers' payment records during the current year and subsequent to the end of the reporting period, as well as the historical collection records).

OTHER INFORMATION

The directors of the Company are responsible for the other information. The other information comprises the information included in the Company's 2018/2019 annual report but does not include the consolidated financial statements and our auditor's report thereon.

Our opinion on the consolidated financial statements does not cover the other information and we do not express any form of assurance conclusion thereon.

In connection with our audit of the consolidated financial statements, our responsibility is to read the other information and, in doing so, consider whether the other information is materially inconsistent with the consolidated financial statements or our knowledge obtained in the audit or otherwise appears to be materially misstated. If, based on the work we have performed, we conclude that there is a material misstatement of this other information, we are required to report that fact. We have nothing to report in this regard.

RESPONSIBILITIES OF DIRECTORS AND THOSE CHARGED WITH GOVERNANCE FOR THE CONSOLIDATED FINANCIAL STATEMENTS

The directors of the Company are responsible for the preparation of the consolidated financial statements that give a true and fair view in accordance with HKFRSs issued by the HKICPA and the disclosure requirements of the Hong Kong Companies Ordinance, and for such internal control as the directors determine is necessary to enable the preparation of consolidated financial statements that are free from material misstatement, whether due to fraud or error.

In preparing the consolidated financial statements, the directors are responsible for assessing the Group's ability to continue as a going concern, disclosing, as applicable, matters related to going concern and using the going concern basis of accounting unless the directors either intend to liquidate the Group or to cease operations, or have no realistic alternative but to do so.

The audit committee assists the directors in discharging their responsibilities for overseeing the Group's financial reporting process.


AUDITOR'S RESPONSIBILITIES FOR THE AUDIT OF THE CONSOLIDATED FINANCIAL STATEMENTS

Our objectives are to obtain reasonable assurance about whether the consolidated financial statements as a whole are free from material misstatement, whether due to fraud or error, and to issue an auditor's report that includes our opinion. This report is made solely to you, as a body, and for no other purpose. We do not assume responsibility towards or accept liability to any other person for the contents of this report.

Reasonable assurance is a high level of assurance, but is not a guarantee that an audit conducted in accordance with HKSAs will always detect a material misstatement when it exists. Misstatements can arise from fraud or error and are considered material if, individually or in the aggregate, they could reasonably be expected to influence the economic decisions of users taken on the basis of these consolidated financial statements.

As part of an audit in accordance with HKSAs, we exercise professional judgement and maintain professional skepticism throughout the audit. We also:

- Identify and assess the risks of material misstatement of the consolidated financial statements, whether due to fraud or error, design and perform audit procedures responsive to those risks, and obtain audit evidence that is sufficient and appropriate to provide a basis for our opinion. The risk of not detecting a material misstatement resulting from fraud is higher than for one resulting from error, as fraud may involve collusion, forgery, intentional omissions, misrepresentations, or the override of internal control.
- Obtain an understanding of internal control relevant to the audit in order to design audit procedures that are appropriate in the circumstances, but not for the purpose of expressing an opinion on the effectiveness of the Group's internal control.
- Evaluate the appropriateness of accounting policies used and the reasonableness of accounting estimates and related disclosures made by the directors.





AUDITOR'S RESPONSIBILITIES FOR THE AUDIT OF THE CONSOLIDATED FINANCIAL STATEMENTS (continued)

- Conclude on the appropriateness of the directors' use of the going concern basis of accounting and, based on the audit evidence obtained, whether a material uncertainty exists related to events or conditions that may cast significant doubt on the Group's ability to continue as a going concern. If we conclude that a material uncertainty exists, we are required to draw attention in our auditor's report to the related disclosures in the consolidated financial statements or, if such disclosures are inadequate, to modify our opinion. Our conclusions are based on the audit evidence obtained up to the date of our auditor's report. However, future events or conditions may cause the Group to cease to continue as a going concern.
- Evaluate the overall presentation, structure and content of the consolidated financial statements, including the disclosures, and whether the consolidated financial statements represent the underlying transactions and events in a manner that achieves fair presentation.
- Obtain sufficient appropriate audit evidence regarding the financial information of the entities or business activities within the Group to express an opinion on the consolidated financial statements. We are responsible for the direction, supervision and performance of the group audit. We remain solely responsible for our audit opinion.

We communicate with the audit committee and the directors regarding, among other matters, the planned scope and timing of the audit and significant audit findings, including any significant deficiencies in internal control that we identify during our audit.

We also provide the audit committee and the directors with a statement that we have complied with relevant ethical requirements regarding independence, and to communicate with them all relationships and other matters that may reasonably be thought to bear on our independence, and where applicable, related safeguards.

From the matters communicated with the audit committee and the directors, we determine those matters that were of most significance in the audit of the consolidated financial statements of the current period and are therefore the key audit matters. We describe these matters in our auditor's report unless law or regulation precludes public disclosure about the matter or when, in extremely rare circumstances, we determine that a matter should not be communicated in our report because the adverse consequences of doing so would reasonably be expected to outweigh the public interest benefits of such communication.

Mazars CPA Limited Certified Public Accountants Hong Kong, 28 June 2019

The engagement director on the audit resulting in this independent auditor's report is: **Fung Shiu Hang** Practising Certificate number: P04793

Consolidated Income Statement

Year ended 31 March 2019

		2010	2010
	Note	2019 <i>HK\$'000</i>	2018 <i>HK\$'000</i>
	NOLE	πκφ σσσ	1110000
Revenue	6	629,437	598,482
Cost of services rendered and cost of goods sold		(501,471)	(363,821)
Cross profit		127.066	224 661
Gross profit		127,966	234,661
Other income	7	10,527	11,837
General administrative expenses		(257,116)	(266,457)
Selling and distribution costs		(29,652)	(60,762)
Finance costs	8	(48,365)	(47,432)
Waiver of contingent consideration	26	37,766	(+7,+02)
Loss on early redemption of convertible bonds	20	(31,751)	
Fair value loss on contingent consideration	29 26	(31,751)	(20,676)
•		1 5 2 7	16,678
Fair value gain on derivative financial instruments	29	1,527	
Fair value loss on financial assets at FVPL	0.4	-	(56,388)
(Loss) Gain on disposal of subsidiaries	34	(9,564)	4,329
Gain on disposal of financial assets at FVPL		7,112	
Loss on disposal of equity interests in a joint venture	14	(29)	(144)
Impairment loss on goodwill	16	(95,853)	(73,588)
Impairment loss on interests in associates	15	(18,654)	(67,893)
Share of results of joint ventures		-	187
Share of results of associates		8,665	(30,453)
	0		
Loss before tax	8	(297,421)	(356,101)
Income tax expenses	11	(10,121)	(8,353)
Loss for the year		(307,542)	(364,454)
Attributable to:			
Equity holders of the Company		(308,140)	(361,229)
Non-controlling interests		(308,140)	(3,225)
		550	(3,223)
		(307,542)	(364,454)
Loss per share for loss attributable to equity holders of			
the Company			
	12	(18.74) HK cents	(23.03) HK cents
Basic	12	(1017 1) 1111 001110	
Basic	12		

ി

¢-0-

1

Consolidated Statement of Comprehensive Income

Year ended 31 March 2019

	Note	2019 <i>HK\$'000</i>	2018 <i>HK\$'000</i>
Loss for the year		(307,542)	(364,454)
Other comprehensive income (expenses) Items that will not be reclassified to profit or loss: Designated FVOCI – net movement in fair value reserve (non-cycling)	19(a)	(10,463)	_
Items that may be reclassified subsequently to profit or loss: Increase in fair value of available-for-sale financial assets			
(recycling)	19(a)	-	24,965
Share of other comprehensive (expenses) income of associates – exchange difference on translation Share of other comprehensive (expenses) income of joint		(16,660)	25,963
ventures – exchange difference on translation		(458)	961
Derecognition of exchange reserve upon disposal of equity interests in a joint venture Exchange difference on translation of foreign subsidiaries		120 (82,005)	64 127,944
Total comprehensive expenses for the year		(417,008)	(184,557)
Total comprehensive (expenses) income attributable to:			
Equity holders of the Company		(412,722)	(188,697)
Non-controlling interests		(4,286)	4,140
		(417,008)	(184,557)

Consolidated Statement of Financial Position

At 31 March 2019

		2019	2018
	Note	HK\$'000	HK\$'000
Non-current assets			
Interests in a joint venture	14	-	8,453
Interests in associates	15	223,280	252,570
Goodwill	16	505,352	633,130
Property, plant and equipment	17	45,353	55,244
Intangible assets	18	61,372	65,503
Other investments	19	-	34,425
Other receivables	22	75,832	91,063
Deferred tax assets	27	265	308
		911,454	1,140,696
Current assets			
Financial assets at FVPL	20	_	83,312
Inventories	21	648	1,529
Other investments	20	_	81
Tax recoverable	20	1,530	674
Trade and other receivables	22	402,082	483,064
Restricted funds	23	366,971	434,034
Cash and bank balances	23	201,034	289,223
	24	201,034	209,223
		972,265	1,291,917
Current liabilities			
Trade and other payables	25	452,196	525,222
Tax payables		9,128	13,505
Contingent consideration	26	_	37,766
Bonds payables	29	371,406	
		022 720	F76 402
		832,730	576,493
Net current assets		139,535	715,424
Total assets less current liabilities		1,050,989	1,856,120
Non-current liabilities			
Deferred tax liabilities	27	8,432	2,477
Other long-term liabilities	28	6,335	1,936
Derivative financial instruments	20	-	1,535
Bonds payables	29		369,773
Convertible bonds	29		78,650
		14,767	454,363
NET ASSETS		1,036,222	1,401,757

ി

0-

Ô

○-⑤-

Consolidated Statement of Financial Position

At 31 March 2019

	Note	2019 <i>HK\$'000</i>	2018 <i>HK\$'000</i>
Capital and reserves			
Share capital	30	16,441	16,441
Reserves		932,473	1,306,052
Equity attributable to equity holders of the Company		948,914	1,322,493
Non-controlling interests		87,308	79,264
TOTAL EQUITY		1,036,222	1,401,757

These consolidated financial statements on pages 73 to 179 were approved and authorised for issue by the Board of Directors on 28 June 2019 and signed on its behalf by

Cao Guoqi Director **Yan Dinggui** Director

Consolidated Statement of Changes in Equity Year ended 31 March 2019

			A	ttributable to e	quity holders of	the Company					
-	Share capital (Note 30) HK\$'000	Share premium (Note 31(a)) HK\$'000	Capital reserve (Note 31(b)) HK\$'000	Exchange reserve (Note 31(c)) HK\$'000	Statutory reserve (Note 31(d)) HK\$'000	Fair value Reserve (recycling) (Note 31(e)) HK\$'000	Share option reserve (Note 32) HK\$'000	Accumulated losses HK\$'000	Total HK\$'000	Non- controlling interests <i>HK\$'000</i>	Total equity <i>HK\$'000</i>
At 1 April 2017	14,611	1,329,806	6,996	(99,344)	6,256	_	192,747	(215,816)	1,235,256	60,406	1,295,662
Loss for the year	_	_	_	_	_	_	_	(361,229)	(361,229)	(3,225)	(364,454)
Other comprehensive income (expenses): Items that may be reclassified subsequently to profit or loss											
Change in fair value of available-for-sale financial assets Share of other comprehensive income of	_	_	_	_	_	24,965	-	-	24,965	-	24,965
associates – exchange difference on translation Share of other comprehensive income of	_	_	_	25,963	_	_	-	_	25,963	-	25,963
joint ventures - exchange difference on translation	-	_	_	961	_	_	-	_	961	_	961
Derecognition of exchange reserve upon disposal of a joint venture	_	_	_	64	_	_	-	_	64	_	64
Exchange difference on translation of foreign subsidiaries	_		_	120,579	_	_	_	_	120,579	7,365	127,944
Total comprehensive expenses for the year	_	-	_	147,567	_	24,965	_	(361,229)	(188,697)	4,140	(184,557)
Transactions with owners:											
Contributions and distributions Recognition of share-based compensation costs Forfeiture of share options		_	-	-	_	-	44,661 (2,571)	 2,571	44,661	-	44,661
Shares issued upon subscription in August 2017 (Note 30(a)) Consideration shares issued in December 2017	1,500	185,668	_	_	_	_	-	_	187,168	_	187,168
for fulfillment of performance target (Note 30(b)) Transfer to statutory reserve	330	46,893			1,080	-		(1,080)	47,223		47,223
	1,830	232,561	_	_	1,080	_	42,090	1,491	279,052	_	279,052
Changes in ownership interests Acquisition of non-controlling interests in a subsidiary	_	_	_	_	_	_	_	(1,891)	(1,891)	(32,679)	(34,570)
Non-controlling interests arising from acquisition of a subsidiary	_	_	_	_	_	_	_	_	_	47,397	47,397
	_	_	_	_	_	_	_	(1,891)	(1,891)	14,718	12,827
Disposal of subsidiaries	_	_	(1,498)	271	_	_	_	_	(1,227)	_	(1,227)
At 31 March 2018	16,441	1,562,367	5,498	48,494	7,336	24,965	234,837	(577,445)	1,322,493	79,264	1,401,757

Ô

0-

Ô

०-⑥-

Consolidated Statement of Changes in Equity Year ended 31 March 2019

				Attributal	ole to equity he	olders of the Co	ompany					
	Share capital (Note 30) HK\$'000	Share premium (Note 31(a)) HK\$'000	Capital reserve (Note 31(b)) HK\$'000	Exchange reserve (Note 31(c)) HK\$'000	Statutory reserve (Note 31(d)) HK\$'000	Fair value reserve (recycling) (Note 31(e)) HK\$'000	Fair value reserve (non- recycling) (Note 31(f)) HK\$'000	Share option reserve (Note 32) HK\$'000	Accumulated losses HK\$'000	Total <i>HK\$'000</i>	Non- controlling interests <i>HK\$'000</i>	Total equity <i>HK\$'000</i>
At 1 April 2018	16,441	1,562,367	5,498	48,494	7,336	24,965	-	234,837	(577,445)	1,322,493	79,264	1,401,757
Impact on initial application of HKFRS 9 (Note 3(i))	-	-	-	-	-	(24,965)	24,965	-	-	-	-	
At 1 April 2018 (adjusted)	16,441	1,562,367	5,498	48,494	7,336	-	24,965	234,837	(577,445)	1,322,493	79,264	1,401,757
Loss for the year	-	-	-	-	-	-	-	-	(308,140)	(308,140)	598	(307,542)
Other comprehensive income (expenses): Item that will not be reclassified to profit or loss Change in fair value of equity investments at Designated FVOCI (Note 19) Items that may be reclassified subsequently to profit or loss	-	-	-	-	-	-	(10,463)	-	-	(10,463)	-	(10,463)
Share of other comprehensive expenses of associates - exchange difference on translation	-	-	-	(16,660)	-	-	-	-	-	(16,660)	-	(16,660)
Share of other comprehensive expenses of joint ventures – exchange difference on translation	-	-	-	(458)	-	-	-	-	-	(458)	-	(458)
Derecognition of exchange reserve upon disposal of equity interests in a joint venture (<i>Note</i> 14) Exchange difference on translation of foreign	-	-	-	120	-	-	-	-	-	120	-	120
subsidiaries		-	-	(77,121)	-	-		-	-	(77,121)	(4,884)	(82,005)
Total comprehensive expenses for the year	-	-	-	(94,119)	-	-	(10,463)	-	(308,140)	(412,722)	(4,286)	(417,008)
Realisation of fair value reserve upon disposal of a subsidiary (Note 19)	-	-	-	-	-	-	(14,502)	_	14,502	-	-	
Transactions with owners: Contributions and distributions Recognition of share-based compensation costs (Note 32) Forfeiture of share options (Note 32(iii)) Lapse of share options (Note 32(iii))	-	- -	-	- -	- -	- -	- -	16,824 (11,853) (23,938)	 11,853 23,938	16,824 _ _	-	16,824 _ _
Dividends paid to non-controlling interests of non- wholly owned subsidiaries	_	_	_	_	_	_	_	_	_	-	(2,454)	(2,454)
Transfer to statutory reserve	-	-	-	-	3,498	-	-	-	(3,498)	-		
	-	-	-	-	3,498	-	-	(18,967)	32,293	16,824	(2,454)	14,370
Changes in ownership interests Deemed disposal of partial interest in OPG (as defined in Note 13) (<i>Note 13(d</i>)) Acquisition of non-controlling interest in a subsidiary (Note 13(f))	-	-	-	-	-	-	-	-	20,872 1,447	20,872 1,447	20,638 (2,268)	41,510 (821)
	-	-	-	-	-	-	-	-	22,319	22,319	18,370	40,689
Disposal of a subsidiary	-	-	-	-	-	-	-	-	-	-	(3,586)	(3,586)
At 31 March 2019	16,441	1,562,367	5,498	(45,625)	10,834	_	_	215,870	(816,471)	948,914	87,308	1,036,222

Consolidated Statement of Cash Flows

Year ended 31 March 2019

		2010	2018
	Mate	2019	
	Note	HK\$'000	HK\$'000
OPERATING ACTIVITIES	224	(
Cash used in operations	33(a)	(41,204)	(59,418)
Interest paid		(34,452)	(34,197)
Interest received		2,275	2,648
Income tax paid		(7,823)	(4,962)
Net cash used in operating activities		(81,204)	(95,929)
INVESTING ACTIVITIES			
			7
Acquisition of a subsidiary	24		(10.004)
Disposal of subsidiaries	34	7,123	(12,304)
Investment in an associate	. –	-	(915)
Additions in property, plant and equipment	17	(5,802)	(12,822)
Proceeds from disposal of property, plant and equipment		279	1,079
Additions in intangible assets	18	(16,948)	(42,118)
Proceeds from disposal of intangible assets		-	1,113
Purchase of financial assets at FVPL/other investments		(969,127)	(81)
Redemption of financial assets at FVPL		969,208	—
Proceeds from disposal of financial assets at FVPL	20(a)	90,424	_
Deposits on investments refunded (paid)	- (-)	9,162	(27,500)
Deposits paid for acquisition of intangible assets	22	(11,636)	(,,,
Dividend income from an associate	22	5,833	_
Proceeds from disposal of equity interests in a joint venture	14	8,082	3,048
	14	0,002	5,046
Net cash from (used in) investing activities		86,598	(90,493)
FINANCING ACTIVITIES			
Interest on convertible bonds paid		(3,815)	(3,781)
Dividends paid to non-controlling interests of non-wholly		(0/010/	(0,701)
owned subsidiaries		(2,454)	_
Repayment of convertible bonds	29(b)		_
	23(D)	(119,661)	_
Proceeds from deemed disposal of partial interest in OPG	10(1)	44 540	
(as defined in Note 13)	13(d)	41,510	—
Acquisition of non-controlling interest in a subsidiary	13(f)	(821)	—
Proceeds from capital injection from a preference			
shareholder of non-wholly owned subsidiary	33(b)	4,434	—
Proceeds from issuance of shares upon subscription		—	187,168
Net cash (used in) from financing activities		(80,807)	183,387
Net decrease in cash and cash equivalents		(75,413)	(3,035)
		(10)110)	(0,000)
Cash and cash equivalents at the beginning of the			004 555
reporting period		289,223	264,572
Effect on exchange rate changes		(12,776)	27,686
Cash and cash equivalents at the end of the reporting	04	004 004	
period, represented by cash and bank balances	24	201,034	289,223

ി

0

○-⑤-

1. CORPORATE INFORMATION

China Smartpay Group Holdings Limited (the "Company") was incorporated in the Cayman Islands on 12 December 2007 as an exempted company with limited liability. The Company's shares are listed on GEM of The Stock Exchange of Hong Kong Limited (the "Stock Exchange"). The Company's registered office is located at Cricket Square, Hutchins Drive, P.O. Box 2681, Grand Cayman, KY1-1111, Cayman Islands. The Company is an investment holding company and the principal activities of its subsidiaries, joint ventures and associates are set out in Note 13, Note 14 and Note 15 to the consolidated financial statements respectively.

The Company and its subsidiaries are herein collectively referred to as the "Group".

2. STATEMENT OF COMPLIANCE

The consolidated financial statements have been prepared in accordance with Hong Kong Financial Reporting Standards ("HKFRSs"), which collective term includes all applicable HKFRSs, Hong Kong Accounting Standards ("HKASs") and Interpretations issued by the Hong Kong Institute of Certified Public Accountants (the "HKICPA"), accounting principles generally accepted in Hong Kong and the disclosure requirements of the Hong Kong Companies Ordinance. The consolidated financial statements also comply with the applicable disclosure requirements under the Rules Governing the Listing of Securities on GEM of the Stock Exchange (the "GEM Listing Rules").

The consolidated financial statements have been prepared on a basis consistent with the accounting policies adopted in the 2017/2018 consolidated financial statements, except for the adoption of the new/revised HKFRSs that are relevant to the Group and effective from the current year as set out in Note 3 to the consolidated financial statements. The consolidated financial statements are rounded to the nearest thousand, unless otherwise indicated.

A summary of the principal accounting policies adopted by the Group is set out in Note 3 to the consolidated financial statements.

3. PRINCIPAL ACCOUNTING POLICIES

Adoption of new/revised HKFRSs

The Group has applied, for the first time, the following new/revised HKFRSs that are relevant to the Group.

Amendments to HKFRS 2: Classification and Measurement of Share-based Payment Transactions

The amendments provide requirements on the accounting for the effects of vesting and nonvesting conditions on the measurement of cash-settled share-based payments; share-based payment transactions with a net settlement feature for withholding tax obligations; and a modification to the terms and conditions of a share-based payment that changes the classification of the transaction from cash-settled to equity-settled.

The adoption of the amendments does not have any significant impact on the consolidated financial statements.

3. **PRINCIPAL ACCOUNTING POLICIES** (continued)

Adoption of new/revised HKFRSs (continued)

HK(IFRIC)-Int 22: Foreign Currency Transactions and Advance Consideration

The Interpretation clarifies that, in determining the spot exchange rate to use on initial recognition of the related asset, expense or income (or part of it) on the derecognition of a non-monetary asset or non-monetary liability relating to advance consideration, the date of the transaction is the date on which an entity initially recognised the non-monetary asset or non-monetary liability arising from the advance consideration.

The adoption of the Interpretation does not have any significant impact on the consolidated financial statements.

HKFRS 9: Financial Instruments

The following terms are used in these consolidated financial statements:

- FVPL: fair value through profit or loss.
- FVOCI: fair value through other comprehensive income.
- Designated FVOCI: equity instruments measured at FVOCI.
- Mandatory FVOCI: debt instruments measured at FVOCI.

HKFRS 9 replaces HKAS 39 "Financial Instruments: Recognition and Measurement" for annual periods beginning on or after 1 April 2018. It introduces new requirements for the classification and measurement of financial assets and financial liabilities, impairment for financial assets and hedge accounting.

In accordance with the transitional provisions in HKFRS 9, comparative information has not been restated and the Group has applied HKFRS 9 retrospectively to financial instruments that existed at 1 April 2018 (i.e. the date of initial application), except as described below (if applicable):

- (a) The following assessments are made on the basis of facts and circumstances that existed at the date of initial application:
 - (i) the determination of the business model within which a financial asset is held;
 - (ii) the designation of financial assets or financial liabilities at FVPL or, in case of financial assets, at Designated FVOCI; and
 - (iii) the de-designation of financial assets or financial liabilities at FVPL.

The above resulting classification shall be applied retrospectively.

- (b) If, at the date of initial application, determining whether there has been a significant increase in credit risk since initial recognition would require undue cost or effort, a loss allowance is recognised at an amount equal to lifetime expected credit losses at each reporting date until the financial instrument is derecognised unless that financial instrument has low credit risk at a reporting date.
- (c) For investments in equity instruments that were measured at cost under HKAS 39, the instruments are measured at fair value at the date of initial application.

Notes to the Consolidated Financial Statements

Year ended 31 March 2019

3. **PRINCIPAL ACCOUNTING POLICIES** (continued)

Adoption of new/revised HKFRSs (continued) HKFRS 9: Financial Instruments (continued)

nkrn3 3. rinanciai instruments (continueu)

Classification and measurement of financial assets and financial liabilities

The following table reconciles the original measurement categories and carrying amounts under HKAS 39 to the new measurement categories and carrying amounts under HKFRS 9 for each class of the Group's financial assets at 1 April 2018.

At 1 April 2018

			rement categorie amounts under H	
Measurement categories under HKAS 39	Carrying amounts under HKAS 39 HK\$'000	Amortised cost HK\$'000	Designated FVOCI HK\$'000	FVPL HK\$'000
Available-for-sale financial assets measured at fair value Equity investments listed in Hong Kong (<i>Note i</i>)	34,425	_	34,425	_
<i>Financial assets at FVPL</i> Equity investments listed in Hong Kong <i>(Note ii)</i>	83,312	_	_	83,312
Available-for-sale financial assets measured at cost Principal unguaranteed funds <i>(Note iii)</i>	81	_	_	81
<i>Loans and receivables</i> (<i>Note iv</i>) Trade and other receivables Restricted funds Bank balances and cash	462,770 434,034 289,223	462,770 434,034 289,223		
	1,415,202	1,297,384	34,425	83,393

3. **PRINCIPAL ACCOUNTING POLICIES** (continued)

Adoption of new/revised HKFRSs (continued)

HKFRS 9: Financial Instruments (continued)

Classification and measurement of financial assets and financial liabilities (continued) Note:

(i) The Group made an irrecoverable election to classify the equity investments listed in Hong Kong which were previously classified as available-for-sale financial assets amounting to approximately HK\$34,425,000 as financial assets at Designated FVOCI since, at the date of initial application, these investments are held for investment purpose, and neither held for trading nor contingent consideration recognised by an acquirer in a business combination to which HKFRS 3 applies.

Related fair value gains of approximately HK\$24,965,000 at 1 April 2018 were transferred from fair value reserves (recycling) to fair value reserves (non-recycling) on 1 April 2018, and will not be reclassified to profit or loss in future periods.

- (ii) The equity investments listed in Hong Kong that were previously classified as financial assets at FVPL amounting to approximately HK\$83,312,000 continue to be classified as financial assets at FVPL because they are held for trading.
- (iii) The principal unguaranteed funds that were previously classified as available-for-sale financial assets amounting to approximately HK\$81,000 are now reclassified to financial assets at FVPL. They do not meet the criteria to be classified as financial assets at amortised cost or Mandatory FVOCI or be designated as financial assets at Designated FVOCI in accordance with HKFRS 9, because their cash flows do not represent solely payments of principal and interest and they are not equity investments.
- (iv) These items continue to be measured at amortised cost because, at the date of initial application, the Group's business model is to hold these investments to collect the contractual cash flows and the cash flows represent solely payments of principal and interest on the principal amount outstanding.

The adoption of HKFRS 9 has no significant effect on the classification and measurement of the Group's financial liabilities.

HKFRS 15 Revenue from contracts with customers

HKFRS 15 replaces, among others, HKAS 18 and HKAS 11 which specified the revenue recognition arising from sale of goods and rendering of services and the accounting for construction contracts respectively. HKFRS 15 establishes a comprehensive framework for revenue recognition and certain costs from contracts with customers within its scope. It also introduces a cohesive set of disclosure requirements that would result in an entity providing users of financial statements with comprehensive information about the nature, amount, timing and uncertainty of revenue and cash flows arising from the entity's contracts with customers.

The Group has elected to apply the cumulative effect transition method and recognised the cumulative effect of initial adoption as an adjustment to the opening balance of components of equity at 1 April 2018 (i.e. the date of initial application), if any. Therefore, the comparative information has not been restated for the effect of HKFRS 15.

In addition, the Group has applied HKFRS 15 retrospectively only to contracts that were not completed, if any, at 1 April 2018 in accordance with the transitional provisions therein.

The adoption of HKFRS 15 does not have any significant impact on the consolidated financial statements.

3. **PRINCIPAL ACCOUNTING POLICIES** (continued)

Basis of measurement

The measurement basis used in the preparation of these consolidated financial statements is historical cost except for certain financial instruments which were stated at fair value as explained in the accounting policies set out below.

Basis of consolidation

The consolidated financial statements comprise the financial statements of the Company and all of its subsidiaries. The financial statements of the subsidiaries are prepared for the same reporting year as that of the Company using consistent accounting policies.

All intra-group balances, transactions, income and expenses and profits and losses resulting from intra-group transactions are eliminated in full. The results of subsidiaries are consolidated from the date on which the Group obtains control and continue to be consolidated until the date when such control ceases.

Non-controlling interests are presented, separately from equity holders of the Company, in the consolidated income statement and the consolidated statement of comprehensive income and within equity in the consolidated statement of financial position. The non-controlling interests in the acquiree, that are present ownership interests and entitle their holders to a proportionate share of the acquiree's net assets in event of liquidation, are measured initially either at fair value or at the present ownership instruments' proportionate share in the recognised amounts of the acquiree's identifiable net assets. This choice of measurement basis is made on an acquisition-by-acquisition basis. Other types of non-controlling interests are initially measured at fair value, unless another measurement basis is required by HKFRSs.

Allocation of total comprehensive income

Profit or loss and each component of other comprehensive income are attributed to the equity holders of the Company and to the non-controlling interests. Total comprehensive income is attributed to the equity holders of the Company and the non-controlling interests even if this results in the non-controlling interests having a deficit balance.

Changes in ownership interests

Changes in the Group's ownership interests in a subsidiary that do not result in a loss of control are accounted for as equity transactions. The carrying amounts of the controlling and non-controlling interests are adjusted to reflect the changes in their relative interests in the subsidiary. Any difference between the amount by which the non-controlling interests are adjusted and the fair value of the consideration paid or received is recognised directly in equity and attributed to the equity holders of the Company.

When the Group loses control of a subsidiary, the profit or loss on disposal is calculated as the difference between (i) the aggregate of the fair value of the consideration received and the fair value of any retained interest determined at the date when the control is lost and (ii) the carrying amount of the assets (including goodwill), and liabilities of the subsidiary and any non-controlling interests at the date when the control is lost. The amounts previously recognised in other comprehensive income in relation to the disposed subsidiary are accounted for on the same basis as would be required if the holding company had directly disposed of the related assets or liabilities. Any investment retained in the former subsidiary and any amounts owed by or to the former subsidiary are accounted for as a financial asset, associate, joint venture or others as appropriate from the date when the control is lost.

3. **PRINCIPAL ACCOUNTING POLICIES** (continued)

Subsidiaries

A subsidiary is an entity that is controlled by the Group. The Group controls an entity when it is exposed, or has rights, to variable returns from its involvement with the entity and has the ability to affect those returns through its power over the entity. The Group reassesses whether it controls an investee if facts and circumstances indicate that there are changes to one or more of the elements of control.

In the Company's statement of financial position which is presented in Note 41 to the consolidated financial statements, an investment in subsidiary is stated at cost less impairment losses. The carrying amount of the investment is reduced to its recoverable amount on an individual basis, if it is higher than the recoverable amount. The results of subsidiaries are accounted for by the Company on the basis of dividends received and receivable.

Associates and joint ventures

An associate is an entity over which the Group has significant influence. Significant influence is the power to participate in the financial and operating policy decisions of the investee but is not control or joint control of those policies.

A joint venture is a joint arrangement whereby the parties that have joint control of the arrangement have rights to the net assets of the arrangement. A joint arrangement is an arrangement of which two or more parties have joint control. Joint control is a contractually agreed sharing of control of an arrangement, which exists only when decisions about the relevant activities require the unanimous consent of the parties sharing control. The Group reassesses whether it has joint control of an arrangement and whether the type of joint arrangement in which it is involved has changed, if facts and circumstances change.

The Group's investment in associate or joint venture is accounted for under the equity method of accounting, except when the investment or a portion thereof is classified as held for sale. Under the equity method, the investment is initially recorded at cost and adjusted thereafter for the post-acquisition changes in the Group's share of the investee's net assets and any impairment loss relating to the investment. Except to the extent that the Group has incurred legal or constructive obligations or made payments on behalf of the investee, the Group discontinues recognising its share of further losses when the Group's share of losses of the investee equals or exceeds the carrying amount of its interest in the investee, which includes any long term interests that, in substance, form part of the Group's net investment in the investee.

Goodwill arising on an acquisition of an associate or a joint venture is measured as the excess of the cost of investment over the Group's share of the net fair value of the identifiable assets and liabilities of the acquired associate or joint venture. Such goodwill is included in interests in associates or joint ventures. On the other hand, any excess of the Group's share of its net fair value of identifiable assets and liabilities over the cost of investment is recognised immediately in profit or loss as an income.

Unrealised profits and losses resulting from transactions between the Group and its associates and joint ventures are eliminated to the extent of the Group's interest in the investees, except where unrealised losses provide evidence of an impairment of the asset transferred, in which case they are recognised immediately in profit or loss.

3. **PRINCIPAL ACCOUNTING POLICIES** (continued)

Associates and joint ventures (continued)

If an investment in a joint venture becomes an investment in an associate or vice versa, any retained interest is not remeasured. Instead, the investment continues to be accounted for under the equity method. In all other cases, on the loss of significant influence or joint control, the Group remeasures any retained interest in the former investee at fair value. The difference between the fair value of any retained investment and proceeds from disposing of the partial interest in the investee and the carrying amount of the investment at the date when significant influence or joint control is lost is recognised in profit or loss. In addition, all amounts previously recognised in other comprehensive income in respect of the former investee are accounted for on the same basis as would be required if the former investee had directly disposed of the related assets or liabilities. The fair value of the retained interests on the date of ceasing to be an associate or joint venture is regarded as the fair value on initial recognition as a financial asset.

Contingent consideration

Contingent consideration to be transferred by the Group as the acquirer in a business combination is recognised at acquisition-date fair value. Subsequent adjustments to consideration are recognised against goodwill only to the extent that they arise from new information obtained within the measurement period (a maximum of 12 months from the acquisition date) about the fair value at the acquisition date. The subsequent accounting for changes in the fair value of the contingent consideration is classified. Contingent consideration that is classified as equity is not remeasured at subsequent reporting dates and its subsequent settlement is accounted for within equity. Contingent consideration that is classified as an asset or a liability is remeasured at subsequent reporting dates with the corresponding gain or loss being recognised in profit or loss.

Goodwill

Goodwill arising on an acquisition of a subsidiary is measured at the excess of the consideration transferred, the amount of any non-controlling interest in the acquiree and the fair value of any previously held equity interests in the acquiree over the acquisition date amounts of the identifiable assets acquired and the liabilities assumed of the acquired subsidiary.

Goodwill on acquisition of subsidiary is recognised as a separate asset and is carried at cost less accumulated impairment losses, which is tested for impairment annually or more frequently if events or changes in circumstances indicate that the carrying value may be impaired. For the purpose of impairment test and determination of gain or loss on disposal, goodwill is allocated to cash-generating units. An impairment loss on goodwill is not reversed.

On the other hand, any excess of the acquisition date amounts of identifiable assets acquired and the liabilities assumed of the acquired subsidiary over the sum of the consideration transferred, the amount of any non-controlling interests in the acquiree and the fair value of the acquirer's previously held interest in the acquiree, if any, after reassessment, is recognised immediately in profit or loss as an income from bargain purchase.

Any resulting gain or loss arising from remeasuring the previously held equity interests in the acquiree at the acquisition-date fair value is recognised in profit or loss or other comprehensive income, as appropriate.

3. **PRINCIPAL ACCOUNTING POLICIES** (continued)

Property, plant and equipment

Property, plant and equipment are stated at cost less accumulated depreciation and impairment losses. The cost of an item of property, plant and equipment comprises its purchase price and any directly attributable costs of bringing the asset to its working condition and location for its intended use. Repairs and maintenance are charged to profit or loss during the period in which they are incurred.

As the Group's lease payments for its leasehold land and buildings cannot be allocated reliably between the land and buildings elements at the inception of the lease because similar land and buildings are not sold or leased separately, the entire lease payments are included in the cost of the leasehold land and buildings as a finance lease in property, plant and equipment.

Depreciation is provided to write-off the cost less accumulated impairment losses of property, plant and equipment, over their estimated useful lives as set out below from the date on which they are available for use and after taking into account their estimated residual values, using the straight-line method. Where parts of an item of property, plant and equipment have different useful lives, the cost of the item is allocated on a reasonable basis and depreciated separately:

Leasehold land and buildings	Over the shorter of unexpired term of lease and their estimated useful life
Leasehold improvements	3 years
Furniture and office equipment	3 – 5 years
Motor vehicles	4 years

An item of property, plant and equipment is derecognised upon disposal or when no future economic benefits are expected to arise from the continued use of the asset. Any gain or loss arising on derecognition of the asset (calculated as the difference between the net disposal proceeds and the carrying amount of the item) is included in profit or loss in the period in which the item is derecognised.

Intangible assets

Research and development costs

Research costs are expensed as incurred. Costs incurred on development activities, which involve the application of research findings to a plan or design for the production of new or substantially improved products and processes, are capitalised if the product or process is technically and commercially feasible and the Group has sufficient resources to complete the development. The expenditure capitalised includes the cost of materials, direct labour and an appropriate proportion of overheads. Other development expenditure is recognised in profit or loss as an expense as incurred. When the asset is available for use, the capitalised development costs are amortised on a straight-line basis over a period of 5 years.

Licence rights

Licence rights for the transaction processing system are stated at cost less accumulated amortisation and impairment losses. Amortisation is provided on the straight-line basis over the estimated useful lives of 10 years. Licence rights are tested for impairment where an indicator of impairment appears.

3. **PRINCIPAL ACCOUNTING POLICIES** (continued)

Intangible assets (continued)

Computer software

Computer software represents costs incurred for the development of the technology systems which are under the prepaid cards and internet payment business, prestige benefits business and internet micro-credit business. The costs are capitalised and amortised under the straight-line method over 5 years. Computer software are tested for impairment where an indicator of impairment appears.

Payment network membership

The initial cost of payment network membership is capitalised. Payment network membership with indefinite useful lives is carried at cost less accumulated impairment losses as the directors of the Company ("the Directors") consider that there is no foreseeable limit on the period of time over which the payment network membership can be used to generate economic benefits.

Financial instruments

Financial assets

Recognition and derecognition

Financial assets are recognised when and only when the Group becomes a party to the contractual provisions of the instruments and on a trade date basis.

A financial asset is derecognised when and only when (i) the Group's contractual rights to future cash flows from the financial asset expire or (ii) the Group transfers the financial asset and either (a) it transfers substantially all the risks and rewards of ownership of the financial asset, or (b) it neither transfers nor retains substantially all the risks and rewards of ownership of the financial asset but it does not retain control of the financial asset.

If the Group retains substantially all the risks and rewards of ownership of a transferred financial asset, the Group continues to recognise the financial asset.

If the Group neither transfers nor retains substantially all the risks and rewards of ownership and continues to control the transferred asset, the Group recognises the financial asset to the extent of its continuing involvement and an associated liability for amounts it may have to pay.

Classification and measurement – applicable from 1 April 2018

Financial assets (except for trade receivables without a significant financing component) are initially recognised at their fair value plus, in the case of financial assets not carried at FVPL, transaction costs that are directly attributable to the acquisition of the financial assets. Such trade receivables are initially measured at their transaction price.

On initial recognition, a financial asset is classified as (i) measured at amortised cost; (ii) Mandatory FVOCI; (iii) Designated FVOCI; or (iv) measured at FVPL.

The classification of financial assets at initial recognition depends on the Group's business model for managing the financial assets and the financial asset's contractual cash flow characteristics. Financial assets are not reclassified subsequent to their initial recognition unless the Group changes its business model for managing them, in which case all affected financial assets are reclassified on the first day of the first annual reporting period following the change in the business model (the "reclassification date").

Derivatives embedded in a hybrid contract in which a host is an asset within the scope of HKFRS 9 are not separated from the host. Instead, the entire hybrid contract is assessed for classification.

3. **PRINCIPAL ACCOUNTING POLICIES** (continued)

Financial instruments (continued)

Financial assets (continued)

Classification and measurement – applicable from 1 April 2018 (continued)

1) Financial assets measured at amortised cost

A financial asset is measured at amortised cost if it meets both of the following conditions and is not designated as at FVPL:

- (i) it is held within a business model whose objective is to hold financial assets in order to collect contractual cash flows; and
- (ii) its contractual terms give rise on specified dates to cash flows that are solely payments of principal and interest on the principal amount outstanding.

Financial assets at amortised cost are subsequently measured using the effective interest rate method and are subject to impairment. Gains and losses arising from impairment, derecognition or through the amortisation process are recognised in profit or loss.

The Group's financial assets at amortised cost included trade and other receivables, restricted funds and bank balances and cash.

2) Designated FVOCI

Upon initial recognition, the Group may make an irrevocable election to present subsequent changes in the fair value of an investment in an equity instrument that is neither held for trading nor contingent consideration recognised by an acquirer in a business combination to which HKFRS 3 applies in other comprehensive income. The classification is determined on an instrument-by-instrument basis.

These equity investments are subsequently measured at fair value and are not subject to impairment. Dividends are recognised in profit or loss unless the dividend clearly represents a recovery of part of the cost of the investment. Other gains or losses are recognised in other comprehensive income and shall not be subsequently reclassified to profit or loss. Upon derecognition, the cumulative gain or loss is transferred directly to accumulated profits or losses.

The Group's financial assets at Designated FVOCI include certain equity investments listed in Hong Kong.

3. **PRINCIPAL ACCOUNTING POLICIES** (continued)

Financial instruments (continued)

Financial assets (continued)

Classification and measurement – applicable from 1 April 2018 (continued)

3) Financial assets at FVPL

These investments include financial assets that are not measured at amortised cost or FVOCI, including financial assets held for trading, financial assets designated upon initial recognition as at FVPL, financial assets resulting from a contingent consideration arrangement in a business combination to which HKFRS 3 applies and financial assets that are otherwise required to be measured at FVPL. They are carried at fair value, with any resultant gain and loss recognised in profit or loss, which does not include any dividend or interest earned on the financial assets.

A financial asset is classified as held for trading if it is:

- (i) acquired principally for the purpose of selling it in the near term;
- part of a portfolio of identified financial instruments that are managed together and for which there is evidence of a recent actual pattern of short-term profit-taking on initial recognition; or
- (iii) a derivative that is not a financial guarantee contract or not a designated and effective hedging instrument.

Financial assets are designated at initial recognition as at FVPL only if doing so eliminates or significantly reduces a measurement or recognition inconsistency that would otherwise arise from measuring assets or liabilities or recognising the gains or losses on them on different bases.

The Group's financial assets measured at FVPL included certain equity investments listed in Hong Kong.

3. **PRINCIPAL ACCOUNTING POLICIES** (continued)

Financial instruments (continued)

Financial assets (continued)

Classification and measurement – applicable before 1 April 2018

Financial assets are initially recognised at their fair value plus, in the case of financial assets not carried at FVPL, transaction costs that are directly attributable to the acquisition of the financial assets.

The Group classified its financial assets into one of the following categories before 1 April 2018:

1) Financial assets at FVPL

Financial assets at FVPL include financial assets held for trading, financial assets designated upon initial recognition as at FVPL, and financial assets resulting from a contingent consideration arrangement in a business combination to which HKFRS 3 applies. They are carried at fair value, with any resultant gain and loss recognised in profit or loss, which does not include any dividend or interest earned on the financial assets.

Financial assets are classified as held for trading if they are (i) acquired principally for the purpose of selling in the near future; (ii) part of a portfolio of identified financial instruments that the Group manages together and has a recent actual pattern of short-term profit-taking; or (iii) derivatives that are not financial guarantee contracts or not designated and effective hedging instruments.

Financial assets are designated at initial recognition as at FVPL only if (i) the designation eliminates or significantly reduces the inconsistent treatment that would otherwise arise from measuring the assets or liabilities or recognising gains or losses on a different basis; or (ii) they are part of a group of financial assets and/or financial liabilities that are managed and their performance evaluated on a fair value basis, in accordance with a documented risk management strategy; or (iii) they contain embedded derivatives that would need to be separately recorded.

Where a contract contains one or more embedded derivatives, the entire hybrid contract may be designated as a financial asset at FVPL, except where the embedded derivative does not significantly modify the cash flows or it is clear that separation of the embedded derivative is prohibited.

2) Loans and receivables

Loans and receivables are non-derivative financial assets with fixed or determinable payments that are not quoted in an active market and are not held for trading. They are measured at amortised cost using the effective interest method, except where receivables are interest-free loans and without any fixed repayment term or the effect of discounting would be insignificant. In such case, the receivables are stated at cost less impairment loss. Amortised cost is calculated by taking into account any discount or premium on acquisition over the period to maturity. Gains and losses arising from derecognition, impairment or through the amortisation process are recognised in profit or loss.

3. **PRINCIPAL ACCOUNTING POLICIES** (continued)

Financial instruments (continued)

Financial assets (continued)

Classification and measurement – applicable before 1 April 2018 (continued)

3) Available-for-sale financial assets

Available-for-sale financial assets, which presented as other investments in the consolidated financial statements, are non-derivative financial assets that are either designated at this category or not classified in any of the other categories of financial assets. They are measured at fair value with changes in value recognised as a separate component of equity until the assets are sold, collected or otherwise disposed of, or until the assets are determined to be impaired, at which time the cumulative gain or loss previously reported in other comprehensive income shall be reclassified to profit or loss as a reclassification adjustment.

Available-for-sale financial assets that do not have a quoted market price in an active market and whose fair value cannot be reliably measured are stated at cost less impairment loss.

Financial liabilities

Recognition and derecognition

Financial liabilities are recognised when and only when the Group becomes a party to the contractual provisions of the instruments.

A financial liability is derecognised when and only when the liability is extinguished, that is, when the obligation specified in the relevant contract is discharged, cancelled or expires.

Classification and measurement

Financial liabilities are initially recognised at their fair value plus, in the case of financial liabilities not carried at FVPL, transaction costs that are direct attributable to the issue of the financial liabilities.

The Group's financial liabilities include trade and other payables, bonds payables and other long-term liabilities. All financial liabilities, except for financial liabilities at FVPL, are recognised initially at their fair value and subsequently measured at amortised cost, using the effective interest method, unless the effect of discounting would be insignificant, in which case they are stated at cost.

Financial liabilities at FVPL include financial liabilities held for trading, financial liabilities designated upon initial recognition as at FVPL and financial liabilities that are contingent consideration of an acquirer in a business combination to which HKFRS 3 applies. They are carried at fair value, with any resultant gain and loss (including interest expenses) recognised in profit or loss, except for the portion of fair value changes of financial liabilities designated at FVPL that are attributable to the credit risk of the liabilities which is presented in other comprehensive income unless such treatment would create or enlarge an accounting mismatch in profit or loss. The amounts presented in other comprehensive income shall not be subsequently transferred to profit or loss. Upon derecognition, the cumulative gain or loss is transferred directly to accumulated profits or losses. Interest expenses are presented separately from fair value gain or loss. Before the adoption of HKFRS 9, all the fair value gain or loss of financial liabilities at FVPL is recognised in profit or loss.

3. **PRINCIPAL ACCOUNTING POLICIES** (continued)

Financial instruments (continued) Financial liabilities (continued)

Classification and measurement (continued)

A financial liability is classified as held for trading if it is:

- (i) incurred principally for the purpose of repurchasing it in the near term;
- (ii) part of a portfolio of identified financial instruments that are managed together and for which there is evidence of a recent actual pattern of short-term profit-taking on initial recognition; or
- (iii) a derivative that is not a financial guarantee contract or not a designated and effective hedging instrument.

Financial liabilities are designated at initial recognition as at FVPL only if:

- the designation eliminates or significantly reduces a measurement or recognition inconsistency that would otherwise arise from measuring assets or liabilities or recognising the gains or losses on them on different bases;
- they are part of a group of financial liabilities or financial assets and financial liabilities that are managed and their performance evaluated on a fair value basis, in accordance with a documented risk management strategy; or
- (iii) they contain one or more embedded derivatives, in which case the entire hybrid contract may be designated as a financial liability at FVPL, except where the embedded derivatives do not significantly modify the cash flows or it is clear that separation of the embedded derivatives is prohibited.

Derivatives embedded in a hybrid contract with a host that is not an asset within the scope of HKFRS 9 are treated as separate derivatives when they meet the definition of a derivative, their economic characteristics and risks are not closely related to those of the host, and the hybrid contract is not measured at FVPL.

Effective interest method

The effective interest method is a method of calculating the amortised cost of a financial asset or financial liability and of allocating interest income or interest expense over the relevant period respectively. The effective interest rate is the rate that exactly discounts estimated future cash receipts or payments through the expected life of the financial asset or liability respectively, or where appropriate, a shorter period.

3. **PRINCIPAL ACCOUNTING POLICIES** (continued)

Financial instruments (continued)

Impairment of financial assets and other items under HKFRS 9

Applicable from 1 April 2018

The Group recognises loss allowances for expected credit losses ("ECL") on financial assets that are measured at amortised cost to which the impairment requirements apply in accordance with HKFRS 9. Except for the specific treatments as detailed below, at each reporting date, the Group measures a loss allowance for a financial asset at an amount equal to the lifetime ECL if the credit risk on that financial asset has increased significantly since initial recognition. If the credit risk on a financial asset has not increased significantly since initial recognition, the Group measures the loss allowance for that financial asset at an amount equal to 12-month ECL.

Measurement of ECL

ECL is a probability-weighted estimate of credit losses (i.e. the present value of all cash shortfalls) over the expected life of the financial instrument.

For financial assets, a credit loss is the present value of the difference between the contractual cash flows that are due to an entity under the contract and the cash flows that the entity expects to receive.

Lifetime ECL represents the ECL that will result from all possible default events over the expected life of a financial instrument while 12-month ECL represents the portion of lifetime ECL that is expected to result from default events on a financial instrument that are possible within 12 months after the reporting date.

Where ECL is measured on a collective basis, the financial instruments are grouped based on the following one or more shared credit risk characteristics:

- (i) past due information
- (ii) nature of instrument
- (iii) nature of collateral
- (iv) industry of debtors
- (v) geographical location of debtors
- (vi) external credit risk ratings

Loss allowance is remeasured at each reporting date to reflect changes in the financial instrument's credit risk and loss since initial recognition. The resulting changes in the loss allowance are recognised as an impairment gain or loss in profit or loss with a corresponding adjustment to the carrying amount of the financial instrument, except in the case of Mandatory FVOCI, the loss allowance is recognised in other comprehensive income and accumulated in the fair value reserve (recycling).

3. **PRINCIPAL ACCOUNTING POLICIES** (continued)

Financial instruments (continued)

Impairment of financial assets and other items under HKFRS 9 (continued)

Applicable from 1 April 2018 (continued)

Definition of default

The Group considers the following as constituting an event of default for internal credit risk management purposes as historical experience indicates that the Group may not receive the outstanding contractual amounts in full if the financial instrument that meets any of the following criteria.

- (i) information developed internally or obtained from external sources indicates that the debtor is unlikely to pay its creditors, including the Group, in full (without taking into account any collaterals held by the Group); or
- (ii) there is a breach of financial covenants by the counterparty.

Irrespective of the above analysis, the Group considers that default has occurred when a financial asset is more than 90 days past due unless the Group has reasonable and supportable information to demonstrate that a more lagging default criterion is more appropriate.

Assessment of significant increase in credit risk

In assessing whether the credit risk on a financial instrument has increased significantly since initial recognition, the Group compares the risk of a default occurring on the financial instrument as at the reporting date with the risk of a default occurring on the financial instrument as at the date of initial recognition. In making this assessment, the Group considers both quantitative and qualitative information that is reasonable and supportable, including historical experience and forward-looking information that is available without undue cost or effort. In particular, the following information is taken into account in the assessment:

- the debtor's failure to make payments of principal or interest on the due dates;
- an actual or expected significant deterioration in the financial instrument's external or internal credit rating (if available);
- an actual or expected significant deterioration in the operating results of the debtor; and
- actual or expected changes in the technological, market, economic or legal environment that have or may have a significant adverse effect on the debtor's ability to meet its obligation to the Group.

Irrespective of the outcome of the above assessment, the Group presumes that the credit risk on a financial instrument has increased significantly since initial recognition when contractual payments are more than 30 days past due.

Notes to the Consolidated Financial Statements

Year ended 31 March 2019

3. **PRINCIPAL ACCOUNTING POLICIES** (continued)

Financial instruments (continued) Impairment of financial assets and other items under HKFRS 9 (continued) Applicable from 1 April 2018 (continued) Low credit risk A financial instrument is determined to have low credit risk if:

- (i) it has a low risk of default;
- (ii) the borrower has a strong capacity to meet its contractual cash flow obligations in the near term; and
- (iii) adverse changes in economic and business conditions in the longer term may, but will not necessarily, reduce the ability of the borrower to fulfil its contractual cash flow obligations.

All financial assets, except for trade and loan receivables, are determined to have low credit risk.

Simplified approach of ECL

For trade receivables, the Group applies a simplified approach in calculating ECL. The Group recognises a loss allowance based on lifetime ECL at each reporting date and has established a provision matrix that is based on its historical credit loss experience, adjusted for forward-looking factors specific to the debtors and the economic environment.

Credit-impaired financial asset

A financial asset is credit-impaired when one or more events that have a detrimental impact on the estimated future cash flows of that financial asset have occurred. Evidence that a financial asset is credit-impaired include observable data about the following events:

- (a) significant financial difficulty of the issuer or the borrower.
- (b) a breach of contract, such as a default or past due event.
- (c) the lender(s) of the borrower, for economic or contractual reasons relating to the borrower's financial difficulty, having granted to the borrower a concession(s) that the lender(s) would not otherwise consider.
- (d) it is becoming probable that the borrower will enter bankruptcy or other financial reorganisation.
- (e) the disappearance of an active market for that financial asset because of financial difficulties.
- (f) the purchase or origination of a financial asset at a deep discount that reflects the incurred credit losses.

Write-off

The Group writes off a financial asset when the Group has no reasonable expectations of recovering the contractual cash flows on a financial asset in its entirety or a portion thereof. The Group expects no significant recovery from the amount written off. However, financial assets that are written off could still be subject to enforcement activities under the Group's procedures for recovery of amounts due, taking into account legal advice if appropriate. Any subsequent recovery is recognised in profit or loss.

3. **PRINCIPAL ACCOUNTING POLICIES** (continued)

Financial instruments (continued)

Impairment of financial assets and other items under HKFRS 9 (continued)

Applicable before 1 April 2018

At the end of each reporting period, the Group assesses whether there is objective evidence that financial assets, other than those at FVPL, are impaired. The impairment loss of financial assets carried at amortised cost is measured as the difference between the assets' carrying amount and the present value of estimated future cash flow discounted at the financial asset's original effective interest rate. Such impairment loss is reversed in subsequent periods through profit or loss when an increase in the asset's recoverable amount can be related objectively to an event occurring after the impairment was recognised, subject to a restriction that the carrying amount of the asset at the date the impairment is reversed does not exceed what the amortised cost would have been had the impairment not been recognised.

When an available-for-sale financial asset is impaired, a cumulative loss comprising the difference between its acquisition cost (net of any principal repayment and amortisation) and current fair value, less any previously recognised impairment loss in profit or loss, is reclassified from equity to profit or loss as a reclassification adjustment. Impairment losses recognised in profit or loss in respect of available-for-sale equity instrument are not reversed through profit or loss. Any subsequent increase in fair value of available-for-sale equity instrument after recognition of impairment loss is recognised in equity. Reversal of impairment loss of available-for-sale debt instruments are reversed through profit or loss, if the increase in fair value of the instrument can be objectively related to an event occurring after the impairment loss was recognised in profit or loss.

For an available-for-sale financial asset that is carried at cost, the amount of impairment loss is measured as the difference between the carrying amount of the financial asset and the present value of estimated future cash flows discounted at the current market rate of return for a similar financial asset. Such impairment loss shall not be reversed.

Convertible bonds

(a) Convertible bonds that contain an equity component

Convertible bonds that can be converted to equity share capital at the option of the holders, where the number of shares that would be issued on conversion and the value of the consideration that would be received at that time do not vary, are accounted for as compound financial instruments which contain both a liability component and an equity component.

At initial recognition, the liability component of the convertible bonds is measured as the present value of the future interest and principal payments, discounted at the market rate of interest applicable at the time of initial recognition to similar liabilities that do not have a conversion option. Any excess of proceeds over the amount initially recognised as the liability component is recognised as the equity component. Transactions costs that related to the issue of a compound financial instrument are allocated to the liability and equity components in proportion to the allocation of proceeds.

The liability component is subsequently carried at amortised cost. The interest expenses recognised in profit or loss on the liability component is calculated using the effective interest method. The equity component is recognised in a separate reserve until either the convertible bonds are converted or redeemed.

Year ended 31 March 2019

3. **PRINCIPAL ACCOUNTING POLICIES** (continued)

Convertible bonds (continued)

(a) Convertible bonds that contain an equity component (continued)

If the convertible bonds are converted, the amount previously recognised in equity, together with the carrying amount of the liability component at the time of conversion, are transferred to share capital and share premium as consideration for the shares issued.

If the convertible bonds are redeemed, the consideration paid and any transaction costs for the repurchase or redemption are allocated to the liability and equity components of the instrument at the date of the transaction.

(b) Other convertible bonds

Convertible bonds that do not contain an equity component are accounted for as follows:

At initial recognition, the derivative component of the convertible bonds is measured at fair value and presented as part of derivative financial instruments. Any excess of proceeds over the amount initially recognised as the derivative component is recognised as the liability component. Transaction costs that relate to the issue of convertible bonds are allocated to the liability and derivative components in proportion to the allocation of proceeds. The portion of the transaction costs relating to the liability component is recognised initially as part of the liability. The portion relating to the derivative component is recognised immediately in profit or loss.

The derivative component is subsequently re-measured in accordance with the accounting policies applicable to "Derivative financial instruments" set out below. The liability component is subsequently carried at amortised cost. The interest expenses recognised in profit or loss on the liability component is calculated using the effective interest method.

If the convertible bonds are converted, the carrying amounts of the derivative and the liability components, at the time of conversion, are transferred to share capital and share premium as consideration for the shares issued.

If the convertible bonds are redeemed, any difference between the amount paid and the carrying amounts of both components is recognised in profit or loss.

Share capital

Ordinary shares are classified as equity. Preference shares are classified as liabilities if they are redeemable at a specific date or at the shareholders' option; or if dividend payments are not discretionary. Preference shares that are not redeemable, or are redeemable only at the Group's option; and any dividend payments are discretionary, are classified as equity.

Cash equivalents

For the purpose of the consolidated statement of cash flows, cash equivalents represent short-term highly liquid investments which are readily convertible into known amounts of cash and which are subject to an insignificant risk of change in value.

3. **PRINCIPAL ACCOUNTING POLICIES** (continued)

Revenue recognition

Applicable from 1 April 2018

Revenue from contracts with customers within HKFRS 15

Nature of goods or services

The nature of the goods or services provided by the Group is as follows:

- (i) Prepaid cards and internet payment business
- (ii) Prestige benefits business
- (iii) Internet micro-credit business
- (iv) Merchant acquiring business

Identification of performance obligations

At contract inception, the Group assesses the goods or services promised in a contract with a customer and identifies as a performance obligation each promise to transfer to the customer either:

- (a) a good or service (or a bundle of goods or services) that is distinct; or
- (b) a series of distinct goods or services that are substantially the same and that have the same pattern of transfer to the customer.

A good or service that is promised to a customer is distinct if both of the following criteria are met:

- the customer can benefit from the good or service either on its own or together with other resources that are readily available to the customer (i.e. the good or service is capable of being distinct); and
- (b) the Group's promise to transfer the good or service to the customer is separately identifiable from other promises in the contract (i.e. the promise to transfer the good or service is distinct within the context of the contract).

3. PRINCIPAL ACCOUNTING POLICIES (continued)

Revenue recognition (continued)

Applicable from 1 April 2018 (continued)

Revenue from contracts with customers within HKFRS 15 (continued)

Timing of revenue recognition

Revenue is recognised when (or as) the Group satisfies a performance obligation by transferring a promised good or service (i.e. an asset) to a customer. An asset is transferred when (or as) the customer obtains control of that asset.

The Group transfers control of a good or service over time and, therefore, satisfies a performance obligation and recognises revenue over time, if one of the following criteria is met:

- (a) the customer simultaneously receives and consumes the benefits provided by the Group's performance as the Group performs;
- (b) the Group's performance creates or enhances an asset (for example, work in progress) that the customer controls as the asset is created or enhanced; or
- (c) the Group's performance does not create an asset with an alternative use to the Group and the Group has an enforceable right to payment for performance completed to date.

If a performance obligation is not satisfied over time, the Group satisfies the performance obligation at a point in time when the customer obtains control of the promised asset. In determining when the transfer of control occurs, the Group considers the concept of control and such indicators as legal title, physical possession, right to payment, significant risks and rewards of ownership of the asset, and customer acceptance.

Revenue or income is recognised on the following bases:

- Card issuing service fee income is recognised at a point in time by delivering the prepaid cards to customers.
- Management fee income of prepaid cards is recognised over time at specific rate on the unutilised float funds which has been inactive over three years which is recognised on an agreed percentage over the unutilised float funds outstanding.
- Merchant service fee income is recognised at a point in time by the Group to merchants at specific rates on the monetary value of consumptions made by the prepaid cards' holders / internet payment accounts users of the merchants' stores on a trade date basis.
- Service fee income of point of sales ("POS") machines and hotel booking agency service income are recognised at a point in time when services are rendered.
- Issuance income of prestige benefits cards is recognised at a point in time when the prestige benefits cards are delivered to customers.
- Sales of POS machines are recognised at a point in time when the goods are delivered to customers and the title is passed.
- Merchant acquiring transaction fee income ("MDR income") and marketing and distribution service income are recognised at a point in time at which the service is provided, which generally coincides with the time when the transactions are approved and executed.

3. **PRINCIPAL ACCOUNTING POLICIES** (continued)

Revenue recognition (continued)

Applicable from 1 April 2018 (continued)

Revenue from contracts with customers within HKFRS 15 (continued)

Variable consideration

If the consideration promised in a contract includes a variable amount, the Group estimates the amount of consideration to which it will be entitled in exchange for transferring the promised goods or services to a customer. The variable consideration is estimated by using either the expected-value or the most-likely-amount method whichever is better to predict the entitled amount. The estimated variable consideration is then included in the transaction price only to the extent that it is highly probable that a significant reversal in the amount of cumulative revenue recognised of the contract will not occur when the uncertainty associated with the variable consideration is subsequently resolved.

Income from financial assets

Loan interest income is recognised over time on a time proportion basis, taking into account the principal amounts outstanding and the effective interest rate applicable.

Foreign exchange rate discount income is recognised when the foreign currency denominated funds are received from the merchant acquiring business partner who offered a favourable exchange rate in settling its outstanding payable to the Group and converted into local currency which is usually on every business day.

Interest income from financial assets is recognised using the effective interest method. For financial assets measured at amortised cost that are not credit-impaired, the effective interest rate is applied to the gross carrying amount of the assets while it is applied to the amortised cost (i.e. the gross carrying amount net of loss allowance) in case of credit-impaired financial assets.

Applicable before 1 April 2018

Revenue is recognised when it is probable that the economic benefits will flow to the Group and when the revenue and costs, if applicable, can be measured reliably and on the following bases.

Card issuing service fee income is recognised when the prepaid cards are delivered to customers and issued cards are activated.

Management fee income of prepaid cards represents service fee charged by the Group to the holders of prepaid cards at specific rate on the unutilised float funds which has been inactive over three years which is recognised on an agreed percentage over the unutilised float funds outstanding.

Merchant service fee income represents service fee charged by the Group to merchants at specific rates on the monetary value of consumptions made by the prepaid cards' holders/internet payment accounts users of the merchants' stores which is recognised when the transactions occur.

Interest income from the accumulated unutilised float funds generated from the operation of the prepaid cards business and the internet payment business is accrued on a time basis, by reference to the principal outstanding and at the effective interest rate applicable.

Software development income, service fee income of POS machines and hotel booking agency service income are recognised when services are rendered.

Notes to the Consolidated Financial Statements

Year ended 31 March 2019

3. **PRINCIPAL ACCOUNTING POLICIES** (continued)

Revenue recognition (continued)

Applicable before 1 April 2018 (continued)

Issuance income of prestige benefits cards is recognised when the prestige benefits cards are delivered to customers.

Sales of POS machines are recognised on transfer of risks and rewards of ownership, which generally coincides with the time when the goods are delivered to customers and the title is passed.

Loan interest income from financial asset is accrued on a timely basis, by reference to the principal outstanding and at the effective interest rate applicable.

MDR Income is generally recognised on an accruals basis when the service has been provided, which generally coincides with the time when the transactions are approved and executed.

Foreign exchange rate discount income is recognised when the foreign currency denominated funds are received from the merchant acquiring business partner who offered a favourable exchange rate in settling its outstanding payable to the Group and converted into local currency which is usually on every business day.

Marketing and distribution service income is recognised when services are rendered.

Foreign currency translation

Items included in the financial statements of each of the Group's entities are measured using the currency of the primary economic environment in which the entity operates (the "functional currency"). Hong Kong Dollars ("HK\$") is the Company's functional currency.

Foreign currency transactions are translated into the functional currency using the exchange rates prevailing at the dates of the transactions. Foreign exchange gains and losses resulting from the settlement of such transactions and from the translation at perid-end exchange rates of monetary assets and liabilities denominated in foreign currencies are recognised in profit or loss.

The results and financial position of all the group entities that have a functional currency different from the presentation currency ("foreign operations") are translated into the presentation currency as follows:

- Assets and liabilities for each statement of financial position presented and, where applicable, goodwill and fair value adjustments on the carrying amounts of assets and liabilities arising on an acquisition of a foreign operation which are to be treated as assets and liabilities of that foreign operation, are translated at the closing rate at the end of the reporting period;
- Income and expenses for each income statement and statement of comprehensive income are translated at average exchange rates;
- All resulting exchange differences arising from the above translation and exchange differences arising from a monetary item that forms part of the Group's net investment in a foreign operation are recognised as a separate component of equity;

3. **PRINCIPAL ACCOUNTING POLICIES** (continued)

Foreign currency translation (continued)

- On the disposal of a foreign operation, which includes a disposal of the Group's entire interest in a foreign operation, a disposal involving the loss of control over a subsidiary that includes a foreign operation, or a partial disposal of an interest in a joint arrangement or an associate that includes a foreign operation of which the retained interest is no longer equity-accounted for, the cumulative amount of the exchange differences relating to the foreign operation that is recognised in other comprehensive income and accumulated in the separate component of equity is reclassified from equity to profit or loss when the gain or loss on disposal is recognised;
- On the partial disposal of the Group's interest in a subsidiary that includes a foreign operation which does not result in the Group losing control over the subsidiary, the proportionate share of the cumulative amount of the exchange differences recognised in the separate component of equity is re-attributed to the non-controlling interests in that foreign operation and are not reclassified to profit or loss; and
- On all other partial disposals, which includes partial disposal of associates or joint ventures that do not result in the Group losing significant influence or joint control, the proportionate share of the cumulative amount of exchange differences recognised in the separate component of equity is reclassified to profit or loss.

Inventories

Inventories are stated at the lower of cost and net realisable value. Cost, which comprises all costs of purchase and, where applicable, other costs that have been incurred in bringing the inventories to their present location and condition, is calculated using the first in, first out method. Net realisable value represents the estimated selling price in the ordinary course of business less the estimated costs necessary to make the sale.

When inventories are sold, the carrying amount of those inventories is recognised as an expense in the period in which the related revenue is recognised. The amount of any write-down of inventories to net realisable value and all losses of inventories are recognised as an expense in the period of the write-down or loss occurs. The amount of any reversal of any write-down of inventories is recognised as a reduction in the amount of inventories recognised as an expense in the period in which the reversal occurs.

Impairment of non-financial assets, other than goodwill

At the end of each reporting period, the Group reviews internal and external sources of information to assess whether there is any indication that its property, plant and equipment, intangible assets or interests in joint ventures and associates may be impaired or impairment loss previously recognised no longer exists or may be reduced. If any such indication exists, the recoverable amount of the asset is estimated, based on the higher of its fair value less costs of disposal and value in use. Where it is not possible to estimate the recoverable amount of an individual asset, the Group estimates the recoverable amount of the smallest group of assets that generates cash flows independently (i.e. cash-generating unit (the "CGU")).

If the recoverable amount of an asset or a CGU is estimated to be less than its carrying amount, the carrying amount of the asset or CGU is reduced to its recoverable amount. Impairment losses are recognised as an expense immediately.

3. **PRINCIPAL ACCOUNTING POLICIES** (continued)

Impairment of non-financial assets, other than goodwill (continued)

A reversal of impairment losses is limited to the carrying amount of the asset or CGU that would have been determined had no impairment loss been recognised in prior periods. Reversal of impairment losses is recognised as income in profit or loss immediately.

The accounting policy for recognition of the impairment loss for goodwill is stated in the accounting policy for goodwill in the earlier part of this note.

Provisions

Provisions are recognised when the Group has a present legal or constructive obligation as a result of past events, when it is probable that an outflow of resources embodying economic benefits will be required to settle the obligation, and when a reliable estimate of the amount of obligation can be made. Expenditures for which a provision has been recognised are charged against the related provision in the period in which the expenditures are incurred. Provisions are reviewed at the end of each reporting period and adjusted to reflect the current best estimate. Where the effect of the time value of money is material, the amount provided is the present value of the expenditures expected to be required to settle the obligation. Where the Group expects a provision to be reimbursed, the reimbursement is recognised as a separate asset but only when the reimbursement is virtually certain.

Government grants

Government grants are recognised at their fair value where there is reasonable assurance that the grant will be received and all attaching conditions will be complied with. When the grant relates to an expense item, it is recognised as income over the years necessary to match the grant on a systematic basis to the costs that it is intended to compensate. Where the grant relates to an asset, the fair value is credited to a deferred income account and is released to profit or loss over the expected useful life of the relevant asset by equal annual instalments.

Leases

Leases are classified as finance leases whenever the terms of the lease transfer substantially all the risks and rewards of ownership to the lessee. All other leases are classified as operating leases.

Rentals payable under operating leases are charged to profit or loss on a straight-line basis over the term of the relevant lease.

Lease incentives received are recognised in profit or loss as an integral part of the net consideration agreed for the use of the leased asset.

Employee benefits

Short term employee benefits

Salaries, annual bonuses, paid annual leave and the cost of non-monetary benefits are accrued in the period in which the associated services are rendered by employees.

3. **PRINCIPAL ACCOUNTING POLICIES** (continued)

Employee benefits (continued)

Defined contribution plans

The obligations for contributions to defined contribution retirement scheme in Hong Kong are recognised as expense in profit or loss as incurred. The assets of the scheme are held separately from those of the Group's entities established in Hong Kong in an independently administered fund.

In accordance with the rules and regulations in the People's Republic of China (the "PRC") and Thailand, the employees of the Group's entities established in the PRC and Thailand are required to participate in defined contribution retirement plans organised by local governments. Contributions to those plans are expensed as incurred and other than these monthly contributions, the Group has no further obligation for the payment of retirement benefits to its employees.

Share-based payment transactions

Equity-settled transactions

The Group's employees, including directors, receive remuneration in the form of share-based payment transactions, whereby the employees rendered services in exchange for shares or rights over shares. The cost of such transactions with employees is measured by reference to the fair value of the equity instruments at the grant date. The fair value of share options granted to employees is recognised as an employee cost with a corresponding increase in a reserve within equity. The fair value is determined using the binomial model, taking into account any market conditions and non-vesting conditions.

The cost of equity-settled transactions is recognised, together with a corresponding increase in equity, over the period in which the vesting conditions are to be fulfilled, ending on the date on which the entitlement of relevant employees to the award is no longer conditional on the satisfaction of any non-market vesting conditions (the "vesting date"). During the vesting period, the number of share options that is expected to vest ultimately is reviewed. Any adjustment to the cumulative fair value recognised in prior periods is charged/credited to profit or loss for the period of the review, with a corresponding adjustment to the reserve within equity.

When the share options are forfeited after the vesting date or are still not exercised at the expiry date, the amount previously recognised in share options reserve will be transferred to accumulated profit or losses.

No expense is recognised for awards that do not ultimately vest, except for awards conditional on a market condition or non-vesting condition, which are treated as vested irrespective of whether or not the market condition or non-vesting conditions satisfied, provided that all other performance conditions are satisfied. Where the terms of an equity-settled award are modified, an additional expense is recognised for any increase in the value of the transaction as a result of the modification, as measured at the date of modification. Where an equity-settled award is cancelled, it is treated as if it had vested on the date of cancellation, and any expense not yet recognised for the award is recognised immediately. However, if a new award is substituted for the cancelled award, and designated as a replacement award on the date that it is granted, the cancelled and new awards are treated as if they were a modification of the original award, as described above.

Share-based compensation cost payment transactions with parties other than employees are measured at fair value of the goods or services received, except where the fair value cannot be reliably estimated, in which case they are measured at the fair value of the equity instruments granted. In all cases, the fair value is measured at the date the Group obtains the goods or the counterparty renders the services.

3. **PRINCIPAL ACCOUNTING POLICIES** (continued)

Borrowing costs

Borrowing costs incurred, net of any investment income on the temporary investment of the specific borrowings, that are directly attributable to the acquisition, construction or production of qualifying assets, i.e. assets that necessarily take a substantial period of time to get ready for their intended use or sale, are capitalised as part of the cost of those assets. Capitalisation of such borrowing costs ceases when the assets are substantially ready for their intended use or sale. All other borrowing costs are recognised as an expense in the period in which they are incurred.

Taxation

The charge for current income tax is based on the results for the period as adjusted for items that are non-assessable or disallowed. It is calculated using tax rates that have been enacted or substantively enacted by the end of the reporting period.

Deferred tax is provided, using the liability method, on all temporary differences at the end of the reporting period between the tax bases of assets and liabilities and their carrying amounts in the consolidated financial statements. However, any deferred tax arising from initial recognition of goodwill, or other asset or liability in a transaction other than a business combination that at the time of the transaction affects neither the accounting profit nor taxable profit or loss is not recognised.

The deferred tax assets and liabilities are measured at the tax rates that are expected to apply to the period when the asset is recovered or the liability is settled, based on tax rates and tax laws that have been enacted or substantively enacted at the end of the reporting period.

Deferred tax assets are recognised to the extent that it is probable that future taxable profit will be available against which the deductible temporary differences, tax losses and credits can be utilised.

Deferred tax is provided on temporary differences arising on investment in subsidiaries, associates and joint ventures, except where the timing of the reversal of the temporary differences is controlled by the Group and it is probable that the temporary difference will not reverse in the foreseeable future.

Related parties

A related party is a person or entity that is related to the Group.

- (a) A person or a close member of that person's family is related to the Group if that person:
 - (i) has control or joint control over the Group;
 - (ii) has significant influence over the Group; or
 - (iii) is a member of the key management personnel of the Group or of the holding company of the Group (if any).

3. **PRINCIPAL ACCOUNTING POLICIES** (continued)

Related parties (continued)

- (b) An entity is related to the Group if any of the following conditions applies:
 - (i) the entity and the Group are members of the same group (which means that each holding company, subsidiary and fellow subsidiary is related to the others).
 - (ii) one entity is an associate or joint venture of the other entity (or an associate or joint venture of a member of a group of which the other entity is a member).
 - (iii) both entities are joint ventures of the same third party.
 - (iv) one entity is a joint venture of a third entity and the other entity is an associate of the third entity.
 - (v) the entity is a post-employment benefit plan for the benefit of employees of either the Group or an entity related to the Group. If the Group is itself such a plan, the sponsoring employers are also related to the Group.
 - (vi) the entity is controlled or jointly controlled by a person identified in (a).
 - (vii) a person identified in (a)(i) has significant influence over the entity or is a member of the key management personnel of the entity (or of a holding company of the entity).
 - (viii) the entity, or any member of a group of which it is a part, provides key management personnel services to the Group or to the holding company of the Group (if any).

Close members of the family of a person are those family members who may be expected to influence, or be influenced by, that person in their dealings with the entity and include:

- (a) that person's children and spouse or domestic partner;
- (b) children of that person's spouse or domestic partner; and
- (c) dependants of that person or that person's spouse or domestic partner.

In the definition of a related party, an associate includes subsidiaries of the associate and a joint venture includes subsidiaries of the joint venture.

Segment reporting

Operating segments, and the amounts of each segment item reported in the consolidated financial statements, are identified from the financial information provided regularly to the Group's most senior executive management for the purpose of allocating resources to, and assessing the performance of, the Group's various lines of business and geographical locations.

Operating segments that meet the quantitative thresholds are not aggregated for financial reporting purposes unless the segments have similar economic characteristics and are similar in respect of the nature of products and services, the type or class of customers, the methods used to distribute the products or provide the services, and the nature of the regulatory environment. Other operating segments may be aggregated if they share a majority of these criteria.

3. **PRINCIPAL ACCOUNTING POLICIES** (continued)

Critical accounting estimates and judgements

Estimates and assumptions concerning the future and judgements are made by the management in the preparation of the consolidated financial statements. They affect the application of the Group's accounting policies, reported amounts of assets, liabilities, income and expenses, and disclosures made. They are assessed on an on-going basis and are based on experience and relevant factors, including expectations of future events that are believed to be reasonable under the circumstances. Where appropriate, revisions to accounting estimates are recognised in the period of revision and future periods, in case the revision also affects future periods.

(a) Critical judgements made in applying accounting policies

(i) Subsidiary – Oriental City Group (Thailand) Company Limited ("OCG Thailand")

According to the relevant laws and regulations in Thailand, in particular the Foreign Business Act (the "FBA"), OCG Thailand, being a company engaged in merchant acquiring business in Thailand, must be owned as to more than 50% by Thai citizens.

With reference to the capital and voting rights structure of ordinary shares and preference shares (together the "Preference Shares Structure") of OCG Thailand as described in Note 13(e) to the consolidated financial statements, all the OCG Thailand's issued preference share capital is owned by Thai citizens. However, the Group is able to exercise majority 50% voting power in any shareholders' meeting of OCG Thailand.

The Company's legal advisors have confirmed that the Preference Shares Structure is in compliance with all existing laws and regulations in Thailand, in particular the FBA. In light of no previous supreme court judgement ruling the invalidity of capital structure similar to that of OCG Thailand as opposed to the FBA and related interpretations, after due and careful consideration of all relevant factors together with the legal opinion obtained, the management assesses and concludes that the Preference Shares Structure is valid, legal and enforceable in Thailand.

Based upon the management's judgement on the Preference Shares Structure, the Company accounts for OCG Thailand as a subsidiary on the ground that it is able to control OCG Thailand by exercising its majority voting power in any shareholders' meeting of OCG Thailand.

 (ii) Subsidiary – 上海雍勒信息技術有限公司 (Shanghai Yongle Information Technology Limited*, "Shanghai Yongle")

By implementation of a series of structured agreements entered among an indirect wholly-owned subsidiary of the Company, 深圳前海雍勒信息技術服務有限公司 (Shenzhen Qianhai Yongle Information Services Limited*, "Shenzhen Yongle"), Shanghai Yongle and the legal owners of Shanghai Yongle (the "Shenzhen Yongle Structured Agreements") as described in Note 13(a) to the consolidated financial statements, Shenzhen Yongle had obtained control over Shanghai Yongle and Shenzhen Yongle is exposed, or has rights, to variable returns from its involvement with Shanghai Yongle and has the ability to affect those returns through its power over Shanghai Yongle.

* English translation for identification purpose only.

3. **PRINCIPAL ACCOUNTING POLICIES** (continued)

Critical accounting estimates and judgements (continued)

(a) Critical judgements made in applying accounting policies (continued)

(ii) Subsidiary – 上海雍勒信息技術有限公司 (Shanghai Yongle Information Technology Limited*, "Shanghai Yongle") (continued)

The Company's legal advisors as to the applicable laws and regulations in the PRC have confirmed that the Shenzhen Yongle Structured Agreements are in compliance with all existing laws and regulations in the PRC. After due and careful consideration of all relevant factors together with the legal opinion obtained, the management assesses and concludes that the Shenzhen Yongle Structured Agreements are valid, legal and enforceable in the PRC.

Based upon the management's judgement on the Shenzhen Yongle Structured Agreements, the Company accounts for Shanghai Yongle and its subsidiaries, 微科睿思 在綫(北京)科技有限公司 (Wei Ke Rui Si Online (Beijing) Technology Company Limited*, "Beijing Weike") and 開聯通支付服務有限公司 (Open Union Payment Services Limited*, "Open Union"), as subsidiaries in accordance with HKFRS 10.

As the Group holds no equity interests in Shanghai Yongle but is subject to the Shenzhen Yongle Structured Agreements, significant judgement is necessary as to whether these contracts give the Group the ability to exercise control over Shanghai Yongle, including consideration of the PRC legal and regulatory requirements, foreign exchange control, or other influences, such as, force majeure etc.

(iii) Subsidiary – 上海靜元信息技術有限公司 (Shanghai Jingyuan Message Technology Limited*, "Shanghai Jingyuan")

By implementation of a series of structured agreements entered among an indirect wholly-owned subsidiary of the Company, 客樂芙信息技術(上海)有限公司 (Colourful Message Technology (Shanghai) Limited*, "Colourful"), Shanghai Jingyuan and the legal owners of Shanghai Jingyuan (the "Colourful Structured Agreements") as described in Note 13(c) to the consolidated financial statements, Colourful had obtained control over Shanghai Jingyuan and Colourful is exposed, or has rights, to variable returns from its involvement with Shanghai Jingyuan and has the ability to affect those returns through its power over Shanghai Jingyuan.

The Company's legal advisors as to the applicable laws and regulations in the PRC have confirmed that the Colourful Structured Agreements are in compliance with all existing laws and regulations in the PRC. After due and careful consideration of all relevant factors together with the legal opinion obtained, the management assesses and concludes that the Colourful Structured Agreements are valid, legal and enforceable in the PRC.

Based upon the management's judgement on the Colourful Structured Agreements, the Company accounts for Shanghai Jingyuan and its subsidiary, 上海遨樂網絡科技有限 公司 (Shanghai Aole Internet Technology Limited*, "Shanghai Aole"), as subsidiaries in accordance with HKFRS 10.

As the Group holds no equity interests in Shanghai Jingyuan but is subject to the Colourful Structured Agreements, significant judgement is necessary as to whether these contracts give the Group the ability to exercise control over Shanghai Jingyuan, including consideration of the PRC legal and regulatory requirements, foreign exchange control, or other influences, such as, force majeure etc.

* English translation for identification purpose only.

3. **PRINCIPAL ACCOUNTING POLICIES** (continued)

Critical accounting estimates and judgements (continued)

(b) Key sources of estimation uncertainty

(i) Impairment of investments and receivables

The Group assesses annually if its interests in subsidiaries/associates/joint ventures suffered any impairment in accordance with HKAS 36 and follows the guidance of HKFRS 9 in determining whether amounts due from these entities are impaired. Details of the approach are stated in the respective accounting policies. The assessment requires an estimation of future cash flows, including expected dividends, from the assets and the selection of appropriate discount rates. Future changes in financial performance and position of these entities would affect the estimation of impairment loss and cause in the adjustments of their carrying amounts.

(ii) Useful lives of property, plant and equipment and intangible assets

The management determines the estimated useful lives of the Group's property, plant and equipment and intangible assets based on the historical experience of the actual useful lives of the relevant assets of similar nature and functions. The estimated useful lives could be different as a result of technical innovations which could affect the related depreciation charges included in profit or loss.

(iii) Impairment of property, plant and equipment and intangible assets

The management determines whether the Group's property, plant and equipment and intangible assets are impaired when an indication of impairment exists. This requires an estimation of the recoverable amount of the property, plant and equipment and intangible assets, which is equal to the higher of the fair value less costs of disposal or the value in use. Estimating the value in use requires the management to make an estimate of the expected future cash flows from the property, plant and equipment and intangible assets and also to choose a suitable discount rate in order to calculate the present value of those cash flows. Any impairment will be charged to profit or loss.

(iv) Impairment of goodwill

The Group determines whether goodwill is impaired at least on an annual basis. This requires an estimation of the recoverable amount of the CGU to which the goodwill is allocated. Estimating the recoverable amount requires the management to choose a suitable valuation model and make estimation of the key valuation parameter and other relevant business assumptions. Details of the estimates used to calculate the recoverable amount are given in Note 16 to the consolidated financial statements.

(v) Provision of hotel and catering expenses

The management estimates the provision of hotel and catering expenses on the Group's prestige benefit cards with consideration of the current unclaimed hotel and catering benefits entitlements (the "Entitlements"), the historic redemption rates on the Entitlements, the estimates and assumptions on future redemption rates on the Entitlements and estimates of costs to fulfill the Entitlements. Differences between actual and estimated redemption rates generally affect the recognised expense and provision in future periods.

3. **PRINCIPAL ACCOUNTING POLICIES** (continued)

Critical accounting estimates and judgements (continued)

(b) Key sources of estimation uncertainty (continued)

(vi) Loss allowance for ECL

The Group's management estimates the loss allowance for trade receivables by using various inputs and assumptions including risk of a default and expected loss rate and loan receivables. The estimation involves high degree of uncertainty which is based on the Group's historical information, existing market conditions as well as forward-looking estimates at the end of each reporting period. Where the expectation is different from the original estimate, such difference will impact the carrying amount of trade receivables. Details of the key assumption and inputs used in estimating ECL are set out in Note 37 to the consolidated financial statements.

(vii) Income tax

There are certain transactions and calculations for which the ultimate tax determination is uncertain during the ordinary course of business. The Group recognises liabilities for anticipated tax issues based on estimates of whether additional taxes will be due. Where the final tax outcome of these matters is different from the amounts that were initially recorded, such differences will impact the income tax and deferred tax provisions in the period in which such determination is made. In addition, the realisation of the future income tax assets is dependent on the Group's ability to generate sufficient taxable income in future periods to utilise income tax benefits and income tax loss carry-forwards, as appropriate. Deviations of future profitability from estimates or in the income tax rate would result in adjustments to the value of future income tax assets and liabilities that could have a significant effect on results and financial position of the Group.

4. FUTURE CHANGES IN HKFRSs

At the date of authorisation of the consolidated financial statements, the HKICPA has issued a number of new/revised HKFRSs that are not yet effective for the current year, which the Group has not early adopted.

Annual Improvements to HKFRSs	2015-2017 Cycle 1
HKFRS 16	Leases ¹
HK(IFRIC)-Int 23	Uncertainty over Income Tax Treatments ¹
Amendments to HKAS 19	Employee benefits ¹
Amendments to HKAS 28	Investments in Associates and Joint Ventures ¹
Amendments to HKFRS 9	Prepayment Features with Negative Compensation ¹
Amendments to HKASs 1 and 8	Definition of Material ²
Amendments to HKFRS 3	Definition of a Business ³
HKFRS 17	Insurance Contracts ⁴
Amendments to HKFRS 10 and HKAS 28	Sale or Contribution of Assets between an Investor and its Associate or Joint Venture $^{\scriptscriptstyle 5}$

- ¹ Effective for annual periods beginning on or after 1 January 2019
- ² Effective for annual periods beginning on or after 1 January 2020
- ³ Effective for acquisitions that occur on or after the beginning of the first annual period beginning on or after 1 January 2020
- ⁴ Effective for annual periods beginning on or after 1 January 2021

⁵ The effective date to be determined

Except for HKFRS 16 as set out below, the Directors do not anticipate that the application of these new standards and amendments will have any material impact on the Group's financial statements in the future.

4. FUTURE CHANGES IN HKFRSs (continued)

HKFRS 16

HKFRS 16 significantly changes the lessee accounting by replacing the dual model under HKAS 17 with a single model which requires a lessee to recognise assets and liabilities for the rights and obligations created by leases unless the exemptions apply. Besides, among other changes, it requires enhanced disclosures to be provided by lessees and lessors. Based on the preliminary assessment, the management is of the opinion that the leases of certain properties by the Group which are currently classified as operating leases under HKAS 17 will trigger the recognition of right-of-use assets and lease liabilities in accordance with HKFRS 16. In subsequent measurement, depreciation (and, if applicable, impairment loss) and interest will be recognised on the right-of-use assets and the lease liabilities respectively, of which the amount in total for each reporting period is not expected to be significantly different from the periodic operating lease expenses recognised under HKAS 17. Apart from the effects as outlined above, it is not expected that HKFRS 16 will have a material impact on the future financial position, financial performance and cash flows of the Group upon adoption.

As set out in Note 36 to the consolidated financial statements, at 31 March 2019, the total future minimum lease payments under non-cancellable operating leases of the Group in respect of office premises amounted to approximately HK\$14,884,000. The Directors do not expect the adoption of HKFRS 16 as compared with the current accounting policy would result in significant impact on the Group's financial performance but it is expected that the Group has to separately recognise the interest expenses on the lease liabilities and the depreciation expense on the right-of-use assets, and that certain portion of the future minimum lease payments under the Group's operating leases will be required to be recognised in the Group's consolidated financial statement as right-of-use assets and lease liabilities. The Group will also be required to remeasure the lease liabilities upon the occurrence of certain events such as a change in the lease term and recognise the amount of the remeasurement of the lease liabilities will be presented within financing activities in the Group's consolidated statement of cash flows.

5. SEGMENT REPORTING

The Directors have been identified as the chief operating decision makers to evaluate the performance of operating segments and to allocate resources to those segments. Based on risks and returns and the Group's internal financial reporting, the Directors consider that the operating segments of the Group comprise:

- (i) prepaid cards and internet payment business in the PRC;
- (ii) prestige benefits business in the PRC;
- (iii) internet micro-credit business in the PRC;
- (iv) merchant acquiring business in Thailand; and
- (v) securities investment business in Hong Kong.

In addition, the Directors consider that the Group's place of domicile is Hong Kong, where the central management and control is located.

Segment results, which are the measures reported to the chief operating decision makers for the purposes of resources allocation and assessment of segment performance, represent the profit earned or loss incurred by each segment without allocation of other income, other gain or loss, finance costs, general administrative expenses incurred by corporate office, waiver of contingent consideration, loss on early redemption of convertible bonds, loss on disposal of equity interests in a joint venture, impairment loss on goodwill, impairment loss on interests in associates, share of results of associates and income tax.

Segment assets include property, plant and equipment, intangible assets, goodwill, interests in associates, other investments, deferred tax assets, inventories, tax recoverable, trade and other receivables, restricted funds and cash and bank balances. All assets are allocated to operating segments other than unallocated head office and corporate assets as these assets are managed on a group basis.

Segment liabilities include trade and other payables, tax payables, deferred tax liabilities and other long-term liabilities. All liabilities are allocated to operating segments other than unallocated head office and corporate liabilities as these liabilities are managed on a group basis.

In determining the Group's geographical segments, revenue is attributed to the segments based on the location where services are provided, assets and capital expenditure are attributed to the segments based on the location of the assets. The geographical segment information is reflected within operating segment information as the Group's five distinctive business activities are provided in three different locations.

Year ended 31 March 2019

5. **SEGMENT REPORTING** (continued)

Revenue from customers contributing 10% or more of the total revenue of the Group is also reflected within the operating segment information.

Year ended 31 March 2019

	Prepaid cards and internet payment business <i>HK\$</i> ′000	Prestige benefits business <i>HK\$'000</i>	Internet micro-credit business HK\$'000	Merchant acquiring business <i>HK\$'000</i>	Securities investment business <i>HK\$'000</i>	Consolidated HK\$'000
Segment revenue						
Major customer A	-	112,043	-	-	-	112,043
Other customers	297,908	78,697	28,987	111,802	-	517,394
	297,908	190,740	28,987	111,802	_	629,437
Segment results	260	(44,677)	(24,338)	(1,646)	(2,372)	(72,773)
Impairment loss on goodwill Impairment loss on interests in	(8,651)	(87,202)	-	-	-	(95,853)
associates	(18,654)	-	-	-	-	(18,654)
Unallocated other income						10,527
Unallocated finance costs						(48,365)
Unallocated other expenses and losses						(88,401)
Fair value gain on derivative financial instruments						1,527
Waiver of contingent consideration						37,766
Loss on early redemption of convertible bonds						(31,751)
Loss on disposal of a subsidiary						(80)
Loss on disposal of equity						(00)
interests in a joint venture						(29)
Share of results of associates						8,665
Loss before tax						(297,421)
Income tax expenses						(10,121)
Loss for the year						(307,542)

Year ended 31 March 2019

5. SEGMENT REPORTING (continued)

Year ended 31 March 2018

	Prepaid					
	cards and internet payment business <i>HK\$'000</i>	Prestige benefits business HK\$'000	Internet micro-credit business HK\$'000	Merchant acquiring business HK\$'000	Securities investment business <i>HK\$</i> '000	Consolidated HK\$'000
Segment revenue						
Major customer A	—	93,343	—	—		93,343
Major customer B		136,636			—	136,636
Other customers	110,336	52,959	99,125	106,083		368,503
	110,336	282,938	99,125	106,083		598,482
Segment results	18,236	(6,221)	(15,222)	1,742	(56,709)	(58,174)
Impairment loss on goodwill Impairment loss on interests in	(36,226)	(37,362)	_	_	_	(73,588)
associates	(67,893)	_	_	_		(67,893)
Unallocated other income	(,,					11,837
Unallocated finance costs						(47,432)
Unallocated other expenses and losses						(90,772)
Fair value loss on contingent consideration						(20,676)
Fair value gain on derivative						
financial instruments						16,678
Gain on disposal of subsidiaries Loss on disposal of equity						4,329
interests in a joint venture						(144)
Share of results of joint ventures						187
Share of results of associates						(30,453)
Loss before tax						(356,101)
Income tax expenses						(8,353)
Loss for the year						(364,454)

ି

0-

Year ended 31 March 2019

5. **SEGMENT REPORTING** (continued)

Segment assets and liabilities

An analysis of the Group's assets and liabilities by operating segments is set out below:

At 31 March 2019

	Prepaid cards and internet payment business <i>HK\$'000</i>	Prestige benefits business HK\$'000	Internet micro-credit business HK\$'000 <note></note>	Merchant acquiring business <i>HK\$</i> ′000	Securities investment business HK\$'000	Unallocated HK\$'000	Consolidated HK\$'000
Property, plant and equipment	30,662	166	2,490	11,809	_	226	45,353
Intangible assets	16,839	11,848	31,444	1,241	_	-	61,372
Goodwill	437,499	67,853	-	-	-	-	505,352
Other assets	678,922	67,816	325,390	78,768	-	120,746	1,271,642
Total assets	1,163,922	147,683	359,324	91,818	-	120,972	1,883,719
Total liabilities	359,962	44,157	7,143	53,656	_	382,579	847,497
Additional segment information:							
Amortisation	7,599	1,369	9,447	282	-	-	18,697
Depreciation	4,792	471	1,130	3,978	-	165	10,536
Impairment loss on goodwill	8,651	87,202	-	-	-	-	95,853
Impairment loss on interests in	40.054						40.054
associates	18,654	-	-	-	-	-	18,654
Loss allowance on trade receivables	0.070	4 0 0 0	0 000				0.544
Loss allowance on loan	2,279	4,933	2,332	-	-	-	9,544
receivables			29,222				29,222
Share-based compensation	-	-	29,222	-	-	-	29,222
costs	_	_	_	_	_	16,824	16,824
Spin-off expenses	_	_		 14,559		10,024	14,559
Waiver of contingent				14,555			14,555
consideration	_	(37,766)	_	_	_	_	(37,766)
Write-off of other receivables		(01/100)					(01)1007
and deposits	_	_	_	_	1,016	3,322	4,338
Write-off of property, plant and					.,	-,	.,
equipment	573	839	59	_	_	_	1,471
Operating lease charges on							
premises	6,982	2,935	1,287	1,071	_	649	12,924
Additions in intangible assets	3,477	13,226	5	240	_	_	16,948
Additions in property, plant and							
equipment	1,561	93	102	4,005	-	41	5,802

Year ended 31 March 2019

5. SEGMENT REPORTING (continued)

Segment assets and liabilities (continued)

At 31 March 2018

	Prepaid cards and internet payment business <i>HK\$</i> '000	Prestige benefits business HK\$'000	Internet micro-credit business HK\$'000 <note></note>	Merchant acquiring business HK\$'000	Securities investment business <i>HK\$</i> '000	Unallocated HK\$'000	Consolidated HK\$'000
Property, plant and equipment	37,628	1,481	3,820	11,999	_	316	55,244
Intangible assets	22,940	6	41,245	1,312	—	-	65,503
Goodwill	478,075	155,055	—	_	_	_	633,130
Financial assets at FVPL		-			83,312		83,312
Other assets	864,915	95,629	434,418	72,243	35,449	92,770	1,595,424
Total assets	1,403,558	252,171	479,483	85,554	118,761	93,086	2,432,613
Total liabilities	420,660	72,644	22,414	50,490	1,000	463,648	1,030,856
Additional segment information:							
Additional segment mornation.	7,479	71	6,079	221	_	_	13,850
Depreciation	5,486	417	468	2,847	_	315	9,533
Fair value loss on contingent	-,			_/•			-,
consideration	_	20,676	_	_	_	_	20,676
Fair value loss on financial							
assets at FVPL	_	_	_	_	56,388	_	56,388
Fair value gain on derivative							
financial instruments	_	_	_	_	_	16,678	16,678
Impairment loss on goodwill	36,226	37,362	_	_	_	_	73,588
Impairment loss on interests in							
associates	67,893	_	—	_	—	-	67,893
Loss allowance on loan							
receivables	—	_	24,770	—	—	—	24,770
Share-based compensation costs						44,661	44,661
Spin-off expenses	—	_	—	9,988	_	44,001	9,988
Write-off of other receivables	980	200	5,895	3,300	_	2,655	9,988 9,730
Write-off of loan receivables		200	6,989	_	_	2,000	6,989
Additions in intangible assets	116	_	41,451	551	_	_	42,118
Additions in property, plant and	110		1,101	001			72,110
equipment	1,610	1,514	3,843	5,846	_	9	12,822

<Note>

At 31 March 2019 and 2018, the Group's specified non-current assets (other than financial instruments and deferred tax assets) under internet micro-credit business segment were physically located in the PRC.

Year ended 31 March 2019

6. REVENUE

Revenue is analysed by category as follows:

	2019 <i>HK\$'000</i>	2018 <i>HK\$'000</i>
Revenue from contracts with customers within HKFRS 15		
Prepaid cards and internet payment business		
Card issuing service fee income	537	538
Management fee income of prepaid cards	1,109	13,800
Merchant service fee income	293,099	80,459
Software development income Sales and service fee income of POS machines	 1,873	3,805 4,123
Sales and service ree income or FOS machines	1,073	4,123
Prestige benefits business		
Issuance income of prestige benefits cards	154,121	199,389
Hotel booking agency service income	36,619	83,549
Internet micro-credit business		
Sales of goods	-	20,570
Trade financing software development income	-	2,572
Merchant acquiring business		
MDR income	86,250	81,457
Marketing and distribution service income	670	576
Revenue from other sources		
Prepaid cards and internet payment business		
Interest income from accumulated unutilised float funds	1,290	7,611
Internet micro-credit business		
Loan interest income	28,987	75,983
Merchant acquiring business		
Foreign exchange rate discount income	24,882	24,050
	629,437	598,482

Apart from management fee income of prepaid cards which is recognised over time, all remaining revenue from contracts with customers within HKFRS 15 generated by the Group during the year ended 31 March 2019, was recognised at a point in time.

7. OTHER INCOME

	2019 <i>HK\$'000</i>	2018 <i>HK\$'000</i>
Bank interest income from self-owned funds	2,275	2,648
Exchange gains, net	-	4,987
Gain on disposal of intangible assets	-	65
Gain on disposal of property, plant and equipment	30	_
Government grants	1,087	1,550
Investment income arising from principal unguaranteed funds	2,431	2,243
Wavier of other payable	2,217	_
Sundry income	2,487	344
	10,527	11,837

8. LOSS BEFORE TAX

This is stated after charging (crediting):

		2019 <i>HK\$'000</i>	2018 <i>HK\$'000</i>
(a)	Finance costs		
	Effective interest expense on convertible bonds (Note 29)	13,075	12,147
	Finance costs on other long-term liabilities	178	172
	Interest on bonds payables	35,112	35,113
		40.205	47 400
		48,365	47,432
(b)	Staff costs, including key management remuneration		
(6)	Salaries, allowances and other short-term employee		
	benefits	70,487	87,647
	Discretionary bonus (included in "Spin-off expenses")	1,287	_
	Contributions to defined contribution plans	15,132	17,251
	Share-based compensation costs	16,399	36,701
		103,305	141,599
(c)	Key management remuneration, including directors' remuneration		
	Salaries, allowances and other short-term employee		
	benefits	6,873	5,960
	Discretionary bonus (included in "Spin-off expenses")	484	
	Contributions to defined contribution plans	36	54
	Share-based compensation costs	5,023	14,748
		12,416	20,762

 \hat{o}

Year ended 31 March 2019

8. LOSS BEFORE TAX (continued)

		2019 <i>HK\$'000</i>	2018 <i>HK\$'000</i>
(d)	Other items		
	Auditor's remuneration	2,515	1,687
	Amortisation of intangible assets (included in "General administrative expenses" and "Selling and distribution		
	costs", as appropriate)	18,697	13,850
	Cost of goods sold	_	19,972
	Depreciation of property, plant and equipment (included in "General administrative expenses" and "Selling and		
	distribution costs", as appropriate)	10,536	9,533
	Exchange losses (gains), net	6,022	(4,987)
	Operating lease charges on premises	12,924	17,069
	(Gain) Loss on disposal of property, plant and equipment	(30)	215
	Loss allowance on trade receivables (Note 37)	9,544	_
	Loss allowance on loan receivables (Note 37)	29,222	24,770
	Share-based compensation costs to service providers	425	7,960
	Spin-off expenses (Note i)	14,559	9,988
	Write-down of inventories	_	676
	Write-off of other receivables and deposits (Note ii)	4,338	9,730
	Write-off of loan receivables	_	6,989
	Write-off of property, plant and equipment	1,471	844

Note:

- (i) The amount represents expenses incurred for processing the spin-off and separate listing of OPG (as defined in Note 13) on GEM of the Stock Exchange (the "Spin-off") as disclosed in Note 13(d) to the consolidated financial statements.
- (ii) During the year, the Group has written-off certain other receivables and deposits as management considered that recoverability of these other receivables and deposits is uncollectible.

9. INFORMATION ABOUT THE BENEFITS OF DIRECTORS

(a) Directors' remuneration

The aggregate amounts of remuneration received and receivable by the Directors are as follows:

- -					
-					
-					
-	240	-	-	1,761	2,001
	1,200	-	-	49	1,249
-	240	-	-	-	240
-	70 1,500	-	-	-	70 1,500
	1,300				1,000
_	3,250	_	-	1,810	5,060
480	_	_	_	1.051	1,531
280	-	-	-	_	280
760	_	_	_	1.051	1,811
				.,	.,
	-	-	-	-	72
	-	-	-	-	72
	-	-	-	-	72
12	-	-	-	240	312
288	-	_	-	240	528
1 0/9	2 250			3,101	7,399
	760 72 72 72 72 72 72	280 - 760 - 72 - 72 - 72 - 72 - 72 - 72 - 72 - 72 - 72 - 288 -	280 - - 760 - - 72 - - 72 - - 72 - - 72 - - 72 - - 72 - - 72 - - 72 - - 72 - - 288 - -	280 - - - 760 - - - 72 - - - 72 - - - 72 - - - 72 - - - 72 - - - 72 - - - 72 - - - 72 - - - 288 - - -	$\begin{array}{c ccccccccccccccccccccccccccccccccccc$

¹ Resigned during the year

Year ended 31 March 2019

9. INFORMATION ABOUT THE BENEFITS OF DIRECTORS (continued)

(a) Directors' remuneration (continued)

	Directors' fees HK\$'000	Salaries, allowances and other short-term employee benefits <i>HK\$</i> '000	Discretionary bonus HK\$'000	Contributions to defined contribution plans HK\$'000	Share-based compensation costs HK\$'000	Total <i>HK\$</i> *000
Year ended 31 March 2018						
Executive directors						
Dr. Cao Guoqi	_	240	—	_	3,888	4,128
Mr. Fung Weichang	_	120	—	—	—	120
Mr. Xiong Wensen	—	2,000	—	—	787	2,787
Mr. Song Xiangping	_	300	_	_	787	1,087
Mr. Yan Dinggui ¹	_	131	_	_	_	131
	_	2,791	_	_	5,462	8,253
Non-executive directors						
Mr. Zhang Hauqiao ²	_	480	_	18	4,699	5,197
Mr. Xie Zhichun ¹	445	_	_	_	_	445
	445	480		18	4,699	5,642
Independent non-executive directors						
Mr. Wang Yiming	72	_	_	_	_	72
Mr. Lu Dongcheng	72	_	_	_	_	72
Dr. Yuan Shumin	72	_	_	_	_	72
Dr. Zhou Jinhuang	72	_		_	434	506
	288	_		_	434	722
	733	3,271	_	18	10,595	14,617

¹ Appointed during the year

² Re-designated as non-executive director during the year

There was no arrangement under which a director waived or agreed to waive any remuneration for the years ended 31 March 2019 and 2018. In addition, no emoluments were paid by the Group to any of the Directors as an inducement to join, or upon joining the Group or as a compensation for loss of office for the years ended 31 March 2019 and 2018.

9. **INFORMATION ABOUT THE BENEFITS OF DIRECTORS** (continued)

(b) Loans, quasi-loans and other dealings in favour of directors

There were no other loans, quasi-loans or other dealings in favour of the directors that were entered into or subsisted during the years ended 31 March 2019 and 2018.

(c) Directors' material interests in transactions, arrangements or contracts

After consideration, other than disclosed in Notes 25(d), 25(e), 32 and 35 to the consolidated financial statements, no other transactions, arrangements and contracts of significance in relation to the Company's business to which the Company was a party and in which the Directors, or an entity connected with the Directors, had a material interest, whether directly or indirectly, subsisted at the end of the years or at any time during the years ended 31 March 2019 and 2018.

10. FIVE HIGHEST PAID EMPLOYEES

The five highest paid employees during the year included three (2018: three) directors, Dr. Cao Guoqi, Mr. Xiong Wensen and Mr. Song Xiangping (2018: Dr. Cao Guoqi, Mr. Xiong Wensen and Mr. Zhang Huaqiao), whose remunerations are set out in Note 9 to the consolidated financial statements. Details of the remunerations of the remaining two (2018: two) non-directors, highest paid employees for the years are as follows:

	2019 <i>HK\$'000</i>	2018 HK\$'000
Salaries, allowances and other short-term employee benefits Contributions to defined contribution plans Share-based compensation costs	2,460 36 3,634	2,460 36 7,254
	6,130	9,750

The number of non-directors, highest paid employees whose remunerations fell within the following bands:

	Number of	employees
Band	2019	2018
HK\$2,500,000 to HK\$3,000.000	1	_
HK\$3,000,001 to HK\$3,500,000	1	_
HK\$3,500,001 to HK\$4,000,000	-	_
HK\$4,000,001 to HK\$4,500,000	-	1
HK\$4,500,001 to HK\$5,000,000	-	_
HK\$5,000,001 to HK\$5,500,000	-	_
HK\$5,500,001 to HK\$6,000,000	—	1
	2	2

During the years ended 31 March 2019 and 2018, no remuneration was paid by the Group to any of the five highest paid employees as an inducement to join or upon joining the Group, or as compensation for loss of office.

There was no arrangement under which any of the five highest paid employees waived or agreed to waive any remuneration for the years ended 31 March 2019 and 2018.

Year ended 31 March 2019

11. TAXATION

	2019 <i>HK\$'000</i>	2018 <i>HK\$'000</i>
Current tax		
Hong Kong Profits Tax	_	_
PRC Enterprise Income Tax	1,704	7,382
Thailand Enterprise Income Tax	1,855	1,995
Withholding tax on dividend declared by a foreign subsidiary	568	1,231
	4,127	10,608
Deferred tax (Note 27)		
Utilisation (Recognition) of tax losses	23	(279)
Origination (Reversal) of temporary difference	5,971	(1,976)
		(2.2.2.)
	5,994	(2,255)
Income tax expenses for the year	10,121	8,353

(i) Hong Kong Profits Tax

Hong Kong Profits Tax has not been provided as some group entities' estimated assessable profits for the year were wholly absorbed by unrelieved tax losses brought forward from previous year, some incurred a loss for taxation purpose, and others had no assessable profits in Hong Kong for the years ended 31 March 2019 and 2018.

(ii) Income taxes outside Hong Kong

The Company and its subsidiaries established in the Cayman Island and the British Virgin Islands ("BVI") are exempted from the payment of income tax of the respective jurisdictions.

The Group's operations in the PRC are subject to enterprise income tax of the PRC ("PRC Enterprise Income Tax") at 25% (2018: 25%), except for Open Union and Shanghai Jingyuan which are subject to PRC Enterprise Income Tax at a preferential rate of 15% (2018: 15%) for high and new technology enterprises.

The Group's operations in Thailand are subject to Thailand Enterprise Income Tax at 20% (2018: 20%).

The Group's operation in Singapore is subject to Singapore Income Tax at 17% (2018: 17%).

The Group's operation in Korea is subject to Korea Corporate Income Tax ranged from 10% to 25% (2018: 10% to 22%).

The Group's operation in Cambodia is subject to Cambodia Corporate Income Tax at 20% (2018: 20%).

11. TAXATION (continued)

(ii) Income taxes outside Hong Kong (continued)

Dividends payable by a foreign invested enterprise in the PRC or Thailand to its foreign investors are subject to a 10% withholding tax, unless any foreign investor's jurisdiction of incorporation has a tax treaty with the PRC or Thailand that provides for a different withholding arrangement.

Dividends payable by an enterprise in Cambodia to its foreign investors are subject to a 14% withholding tax.

Reconciliation of income tax expenses

	2019 <i>HK\$′000</i>	2018 <i>HK\$'000</i>
Loss before tax	(297,421)	(356,101)
Income tax at applicable tax rate	(49,666)	(61,955)
Non-deductible expenses	56,777	73,583
Tax exempt revenue	(11,376)	(2,417)
Unrecognised tax losses	11,848	194
Utilisation of previously unrecognised tax losses	(35)	(723)
Recognition of previously unrecognised deferred tax assets	(1)	(279)
Withholding tax on dividends declared by a foreign subsidiary	568	1,230
Others	2,006	(1,280)
Income tax expenses for the year	10,121	8,353

The applicable tax rate is the weighted average of rates prevailing in the territories in which the Group's entities operate against profit or loss before tax. The change in applicable tax rate is caused by changes in the taxable results of the Group's subsidiaries in the respective countries in which the Group operates.

12. LOSS PER SHARE

Basic loss per share is calculated based on the loss for the year ended 31 March 2019 attributable to the equity holders of the Company of approximately HK\$308,140,000 (2018: HK\$361,229,000) and on the weighted average number of 1,644,188,693 ordinary shares (2018: 1,568,783,788 ordinary shares) in issue during the year ended 31 March 2019.

Diluted loss per share is the same as basic loss per share as the effect of potential ordinary shares is anti-dilutive during the years ended 31 March 2019 and 2018.

13. SUBSIDIARIES

In the opinion of the Directors, a complete list of the particulars of all subsidiaries will be of excessive length and therefore the table below lists the principal subsidiaries at the end of the reporting period, which principally affected the result for the year or formed a substantial portion of the net assets of the Group:

Place and date issued of incorporation/ paid up		Particulars of issued and paid up capital/ registered capital	interests	ownership s held by mpany	o Principal activities/ place of operation	
			2019	2018		
Directly held by the Company Koolcard Technology Limited	Hong Kong, 20 January 2016	Ordinary, HK\$25,000,000	100%	100%	Prepaid cards/The PRC	
Indirectly held by the Company Oriental Payment Group Holdings Limited ("OPG")	Cayman Islands, 19 January 2018	Ordinary, HK\$10,000	52.50% <note d=""></note>	_	Investment holding/ Hong Kong	
重慶市眾網小額貸款有限公司 Massnet Microcredit Company (Chongqing) Limited* ("Massnet Microcredit")	The PRC, 8 August 2016	Paid up capital, Renminbi ("RMB") 300,000,000	100%	100%	Internet micro-credit business/The PRC	
Smartpay Korea Co. Limited ("Smartpay Korea")	Korea, 26 May 2016	Paid up capital, South Korean Won ("KRW") 176,325,000 <i><note f=""></note></i>	100%	60%	Provision of travel package/Korea	
Union Evernew Investment Limited	Hong Kong, 29 May 2015	Ordinary, HK\$30,000	100%	100%	Investment holding/ Hong Kong	
上海啟峻信息科技有限公司 Qijun Information Technology Limited* ("Qijun Information Technology")	The PRC, 11 August 2014	Paid up capital, RMB20,000,000	100%	100%	Prepaid cards and internet payment business/The PRC	
深圳市融易付電子商務有限公司 Shenzhen Rongyifu Electronic Business Limited* ("Rongyifu")	The PRC, 29 January 2014	Registered capital, RMB3,000,000	100%	100%	Internet payment clearing services/ The PRC	
上海啟峻投資咨詢有限公司 Shanghai Qijun Investments Consultancy Service Limited*	The PRC, 20 December 2013	Paid up capital, RMB44,149,034	100%	100%	Software development and internet payment business/The PRC	
Million Promise Limited	Hong Kong, 9 July 2013	Ordinary, HK\$1	100%	100%	Trade financing/ Hong Kong	
Shanghai Jingyuan	The PRC, 15 January 2013	Paid up capital, RMB10,000,000	100% <note c=""></note>	100%	Prestige benefits business/The PRC	

Year ended 31 March 2019

13. SUBSIDIARIES (continued)

Name of the subsidiaries	Place and date of incorporation/ establishment	Particulars ofissued andEffective ownershippaid up capital/interests held byregistered capitalthe Company		date issued and Effective ownership ration/ paid up capital/ interests held by Principal ac		Principal activities/ place of operation
			2019	2018		
Open Union	The PRC, 8 November 2010	Paid up capital, RMB100,000,000	90% <note a=""> <note b=""></note></note>	90%	Prepaid cards and internet payment business/The PRC	
Shanghai Aole	The PRC, 16 August 2010	Paid up capital, RMB1,000,000	100% <note c=""></note>	100%	Hotel booking agency services/The PRC	
上海誠富創業投資有限公司 Shanghai Chengfu Chuangye Investment Limited* ("Chengfu Investment")	The PRC, 24 November 2008	Paid up capital, RMB65,299,200	83.62%	83.62%	Investment holding/ The PRC	
OCG Thailand	Thailand, 27 September 2004	Ordinary, Thai Baht ("Baht") 25,000,000 (2018: Baht 7,500,000)	52.50%	70%	Merchant acquiring business/Thailand	
		Preference, Baht 25,500,000 <i>(2018: Baht 7,650,000)</i> <i><note e=""></note></i>	-	_		

Except for the preference share capital issued by OCG Thailand, none of the subsidiaries had any debt securities outstanding at the end of the reporting period, or at any time during the reporting period.

<Note a>

The Group's indirect wholly-owned subsidiary, Shenzhen Yongle, entered into the Shenzhen Yongle Structured Agreements with Shanghai Yongle and the legal owners of Shanghai Yongle which enables Shenzhen Yongle to:

- exercise effective financial and operational control over Shanghai Yongle;
- exercise the entire owners' voting rights of Shanghai Yongle;
- receive and be exposed to substantially all of the economic interest returns generated by Shanghai Yongle;
- have an irrevocable option to purchase the entire equity interests in Shanghai Yongle when and to the extent permitted under the PRC laws; and
- obtain pledges over the entire equity interests of Shanghai Yongle from the legal owners of Shanghai Yongle.

The Directors are of the opinion that, notwithstanding the lack of the equity ownership, the Shenzhen Yongle Structured Agreements give Shenzhen Yongle control over Shanghai Yongle in substance under the principles set out in HKFRS 10 where Shenzhen Yongle is exposed, or has rights, to variable returns from its involvement with Shanghai Yongle and has the ability to affect those returns through power over Shanghai Yongle. Therefore, the Group regards Shanghai Yongle together with its subsidiaries (i.e. Beijing Weike and Open Union) as indirect subsidiaries under HKFRSs and Shanghai Yongle, Beijing Weike and Open Union are consolidated into the Group's consolidated financial statements.

13. SUBSIDIARIES (continued)

<Note b>

On 8 December 2015, Beijing Weike and開聯信息技術有限公司(Open Union Message Technology Limited* "Open Union Message"), a non-controlling shareholder of Open Union, entered into an agreement for Beijing Weike to acquire from Open Union Message the remaining 10% equity interests of Open Union at the aggregate consideration of RMB52.0 million (equivalent to approximately HK\$60.7 million). As at 31 March 2019, deposits of RMB52.0 million (equivalent to approximately HK\$60.7 million) (2018: RMB52 million (equivalent to approximately HK\$65 million)) had been paid and reported as "Deposits on investments" as set out in Note 22(c) to the consolidated financial statements. Such transaction is not yet completed at the date of approving the consolidated financial statements.

<Note c>

The Group's indirect wholly-owned subsidiary, Colourful, entered into the Colourful Structured Agreements with Shanghai Jingyuan and the legal owners of Shanghai Jingyuan which enables Colourful to:

- exercise effective financial and operational control over Shanghai Jingyuan;
- exercise the entire owners' voting rights of Shanghai Jingyuan;
- receive and be exposed to substantially all of the economic interest returns generated by Shanghai Jingyuan;
- have an irrevocable option to purchase the entire equity interests in Shanghai Jingyuan when and to the extent permitted under the PRC laws; and
- obtain pledges over the entire equity interests of Shanghai Jingyuan from the legal owners of Shanghai Jingyuan.

The Directors are of the opinion that, notwithstanding the lack of the equity ownership, the Colourful Structured Agreements give Colourful control over Shanghai Jingyuan in substance under the principles set out in HKFRS 10 where Colourful is exposed, or has rights, to variable returns from its involvement with Shanghai Jingyuan and has the ability to affect those returns through power over Shanghai Jingyuan. Therefore, the Group regards Shanghai Jingyuan together with its subsidiary (i.e. Shanghai Aole) as indirect subsidiaries under HKFRSs and Shanghai Jingyuan and Shanghai Aole are consolidated into the Group's consolidated financial statements.

<Note d>

On 16 October 2018, the shares of OPG, a non-wholly owned subsidiary of the Company, were listed on GEM of the Stock Exchange by way of share offer (Stock code: 8613). 250,000,000 new ordinary shares of OPG of HK\$0.01 each were issued at HK\$0.22 per share (the "OPG Share Offer"). On the same date, 749,999,800 ordinary shares of OPG of HK\$0.01 each were issued to its existing shareholders through capitalisation of HK\$7,499,998 standing to the credit of share premium account of OPG (the "Capitalisation Issue"). Immediately following completion of the Capitalisation Issue and the OPG Share Offer, the Group's effective equity interests in OPG decreased from 70% to 52.50%. OPG would remain as the non wholly-owned subsidiary of the Group. The net proceeds for the OPG Share Offer amounted to approximately HK\$41,510,000.

The financial impact of the OPG Share Offer is set out as follow:

	HK\$'000
Net consideration received Carrying amount of interests in OPG disposed of	41,510 (20,638)
Difference recognised directly in equity	20,872

The details of the OPG Share Offer were set out in the prospectus issued by OPG dated 27 September 2018 and the announcements of the Company dated 15 October 2018 and 16 October 2018.

13. SUBSIDIARIES (continued)

<Note e>

At the end of the reporting period, OCG Thailand's share capital is comprised of 2,500,000 ordinary shares with paid up amount of Baht 25,000,000 (equivalent to approximately HK\$5,909,000) (2018: Baht 7,500,000 (equivalent to approximately HK\$1,561,000)) and 2,550,000 preference shares with paid up amount of Baht 25,500,000 (equivalent to approximately HK\$6,335,000) (2018: Baht 7,650,000 (equivalent to approximately HK\$6,335,000)).

The holders of ordinary shares are entitled to receive dividends as declared from time to time and are entitled to one vote per share on any resolution of OCG Thailand.

The holder of preference shares, who is a Thai citizen, has the following rights:

- one vote for every ten shares held on any resolution of OCG Thailand;
- the right to receive cumulative dividend declared by OCG Thailand at the rate of 9.5% per annum on paid up value of the shares issued, prior to the ordinary shares; and
- the right to receive the distribution of the share capital, in the case of the winding up of OCG Thailand, prior to the ordinary shares, but limited to the paid up amount of the preference shares.

The preference shares as issued by OCG Thailand are classified as liabilities instead of equity in the consolidated financial statements in accordance with applicable accounting standards because, although they are not redeemable, the holders of which are entitled to receive 9.5% (per annum) cumulative dividend on the paid up value of the preference shares issued, which is treated as cost of financing, and are only entitled to OCG Thailand's residual assets limited to the nominal value of their paid-up capital.

Therefore, the results and financial position of OCG Thailand are included in the Group's consolidated financial statements, after accounting for the paid up value of the preference shares issued and its related cumulative dividend, to the extent of 52.5% (2018: 70%) ordinary equity interests attributable to the equity holders of the Company according to the proportion of ordinary shares indirectly held by the Company.

<Note f>

In April 2018, the Group's indirectly wholly-owned subsidiary, Smartpay Korea, entered into a sales and purchase agreement to repurchase 23,510 ordinary shares from all the remaining independent third parties shareholders at a consideration of approximately KRW115,693,000 (equivalent to approximately HK\$821,000). Upon the completion of repurchase, the Group's indirectly wholly-owned subsidiary, Gain Hill Corporation Limited holds 100% of the equity interests of Smartpay Korea which becomes a wholly-owned subsidiary of the Group. The Group derecognised the non-controlling interests ("NCI") in Smartpay Korea of approximately HK\$2,268,000 and recognised the difference between the consideration amount and the NCI of approximately HK\$1,447,000 directly in equity attributable to owners of the Company.

* English translation for identification purpose only.

Year ended 31 March 2019

13. SUBSIDIARIES (continued)

Financial information of subsidiaries with individually material NCI

The following table shows the information relating to each of the non wholly-owned subsidiaries that have material NCI. The summarised financial information represents amounts before inter-company eliminations.

	Chengfu Investment	OCG Thailand	Open Union
At 31 March 2019			
Proportion of NCI's ownership interests	16.38%	47.50%	10%
	HK\$'000	HK\$′000	HK\$′000
Current assets Non-current assets Current liabilities Non-current liabilities	1,885 274,957 (665) —	66,677 13,225 (46,086) (6,335)	524,857 31,123 (356,507) —
Net assets	276,177	27,481	199,473
Carrying amount of NCI	45,225	13,053	19,947
Year ended 31 March 2019	НК\$'000	HK\$′000	HK\$′000
Revenue Expenses	10,879 —	111,802 (104,522)	300,412 (288,261)
Profit Other comprehensive expenses	10,879 (19,246)	7,280 (503)	12,151 (13,034)
Total comprehensive (expenses) income	(8,367)	6,777	(883)
Profit attributable to NCI	1,781	2,731	1,215
Total comprehensive (expenses) income attributable to NCI	(1,370)	6,684	(88)
Dividends paid to NCI	(954)	_	
Net cash flows from (used in): Operating activities Investing activities Financing activities	5,998 — (5,626)	2,830 (15,982) 44,444	(38,565) 6,549 (54,267)
Total cash inflows (outflows)	372	31,292	(86,283)

Year ended 31 March 2019

13. SUBSIDIARIES (continued)

	Chengfu Investment	OCG Thailand	Open Union	Zhejiang Jie Ying <i><note 15c=""></note></i>
At 31 March 2018				
Proportion of NCI's ownership interests	16.38%	30%	10%	35%
	HK\$'000	HK\$'000	HK\$'000	HK\$'000
Current assets Non-current assets Current liabilities Non-current liabilities	1,620 289,075 (323) —	57,832 13,282 (47,064) (1,936)	565,579 44,097 (409,320) —	10,838 876 (57)
Net assets	290,372	22,114	200,356	11,657
Carrying amount of NCI	47,550	6,634	20,036	4,080
Year ended 31 March 2018 (or since acquisition)	HK\$'000	HK\$'000	HK\$'000	HK\$'000
Revenue Expenses	(22,396)	106,083 (107,178)	89,605 (73,671)	7,517 (7,648)
(Loss) Profit Other comprehensive income	(22,396) 23,330	(1,095) 2,519	15,934 18,568	(131) 1,149
Total comprehensive income	934	1,424	34,502	1,018
(Loss) Profit attributable to NCI	(3,668)	(329)	1,593	(46)
Total comprehensive income attributable to NCI	153	427	3,450	356
Net cash flows (used in) from: Operating activities Investing activities Financing activities	(173) — —	11,758 (6,836) —	5,772 (3,934) 9,607	497
Total cash (outflows) inflows	(173)	4,922	11,445	497

Ô

14. INTERESTS IN A JOINT VENTURE

2019 <i>HK\$'000</i>	2018 <i>HK\$'000</i>
—	8,453

Details of the joint venture were as follows:

Name of the joint venture	Principal place of business and place of incorporation	Registered and paid-up capital	Proportion or registered a capital indire the Cor	nd paid-up ctly held by	Principal activities
			2019	2018	
上海東方網通信技術有限公司 Shanghai Eastern Net Communication Technology Company Limited* ("Eastern Net")	The PRC	RMB20,000,000	-	40%	Promotion of prepaid cards and provision of related customer service

* English translation for identification purpose only.

In April 2018, the Group disposed of all equity interests in Eastern Net to an independent third party at a consideration of approximately RMB6,837,000 (equivalent to approximately HK\$8,082,000). At the date of disposal, the carrying amount of interests in Eastern Net was approximately RMB6,763,000 (equivalent to approximately HK\$8,115,000) and loss on disposal of Easten Net of approximately HK\$29,000, including derecognition of exchange reserve upon disposal of approximately HK\$120,000, was recognised for the year ended 31 March 2019. The disposal was completed in May 2018. Upon completion of the disposal, Eastern Net ceased to be a joint venture of the Group.

15. INTERESTS IN ASSOCIATES

	2019 <i>HK\$'000</i>	2018 <i>HK\$'000</i>
Share of net assets Goodwill <i>Less:</i> impairment loss	90,026 215,282 (82,028)	89,909 230,554 (67,893)
	223,280	252,570

15. **INTERESTS IN ASSOCIATES** (continued)

Details of all the associates at the end of the reporting period are as follows:

0

Name of the associates	Principal place of business and place of incorporation	Registered and paid-up capital	Proportion registered a capital indire the Co 2019	and paid-up ectly held by	Principal activities
上海商酷網絡科技有限公司 Shanghai Koolcloud Technology Co. Limited* ("Koolcloud")	The PRC	RMB29,500,000	22.21% <note d=""></note>	22.21%	Internet payment business
無錫酷銀科技有限公司 Wuxi Kuyin Technology Limited* ("Kuyin")	The PRC	RMB2,000,000	22.21% <note d=""></note>	22.21%	Manufacturing and sales of POS machines
廈門市民生通電子商務有限公司 Xiamen Minshengtong E-commerce Limited* ("Minshengtong")	The PRC	RMB10,000,000	38%	38%	E-commerce business
啟峻電子支付(武漢)有限公司 Qijun Electronic Payment (Wuhan) Limited* ("Qijun Wuhan")	The PRC	RMB100,000,000	35% <note a=""></note>	35%	Inactive
游娃娃(大連)網絡科技有限公司 Dalian Youwawa Business Service Limited* ("Dalian Youwawa")	The PRC	RMB1,500,000	20%	20%	Smart tourism solutions services
北京支碼互聯科技有限公司 Beijing Zhima Hulian Technology Limited * ("Beijing Zhima")	The PRC	RMB15,000,000	38.25%	38.25%	Technology development, promotion and consulting services
上海銀商資訊有限公司 China Union Loyalty Co., Limited* ("CUL")	The PRC	RMB102,128,000	48.88% <note b=""></note>	48.88%	POS machine data processing services
上海銀商電子商務有限公司 China Union Loyalty E-commerce Co., Limited* ("CUL E-commerce")	The PRC	RMB40,000,000	48.88% <note b=""></note>	48.88%	Prepaid cards and value added services
Hong Kong Union Loyalty Co., Limited ("HKUL")	Hong Kong	HK\$10,000	48.88% <note b=""></note>	48.88%	Inactive
浙江捷盈金融服務外包有限公司 Zhejiang Jie Ying Financial Contracting Service Limited* ("Zhejiang Jie Ying")	The PRC	RMB6,500,000	30.88% <note c=""></note>	65%	Leasing of POS machines

15. INTERESTS IN ASSOCIATES (continued)

All of the above associates are accounted for using the equity method in the consolidated financial statements. There are no capital commitment and contingent liabilities in relation to the associates themselves.

<Note a>

In March 2017, Qijun Wuhan had filed an application for deregistration to the local authority. All assets of Qijun Wuhan were written-off for the year ended 31 March 2017. Up to date of approving the consolidated financial statements, the deregistration was still under process and not yet completed.

<Note b>

The Group owned the equity interests in Chengfu Investment, which in turn holds 48.88% equity interests in CUL and its wholly-owned subsidiaries including CUL E-commerce and HKUL (collectively referred to as "CUL Group"). The CUL Group belongs to prepaid cards and internet payment business segment, and implicit goodwill (before the impairment loss) of approximately HK\$208,133,000 was recognised upon completion of acquisition of the CUL Group.

The Group carried out an impairment assessment for the interests in the CUL Group at 31 March 2019, with reference to a value-in-use calculation based on a cash flow projection of the CUL Group. The calculation uses cash flow projection based on financial budgets approved by the directors of the CUL Group covering a 5-year period. Cash flows beyond the 5-year period have been extrapolated using a 3% long-term growth rate. This growth rate is based on the relevant industry growth forecasts and does not exceed the average long-term growth rate for the relevant industry. Management of the CUL Group determined the growth rate based on past performance and the expectation of market development. The pre-tax rate used to discount the forecasted cash flows was 18.1% (2018: 22.7%). Based on the assessment, the recoverable amount of interests in the CUL Group based on the value-inuse calculation was approximately HK\$291,539,000 (2018: HK\$221,182,000). In view of the improvement of the financial performance of the CUL Group for the year ended 31 March 2019, the recoverable amount of interests in the CUL Group based on the value-in-use calculation exceeded its carrying amount. Accordingly, goodwill was not impaired (2018: impairment loss of approximately HK\$67,893,000). Management believed that any reasonably possible change in any of these assumptions would not cause the aggregate carrying amount of the associates to significantly exceed the aggregate recoverable amount.

<Note c>

On 30 September 2018, as detailed in Note 34 to the consolidated financial statements, the Group disposed of 34.12% equity interests in Zhejiang Jie Ying to an independent third party at a consideration of approximately RMB3 million (equivalent to approximately HK\$3.4 million). Upon completion of the disposal of Zhejiang Jie Ying, the Group's equity interests in Zhejiang Jie Ying decreased from 65% to 30.88%. Zhejiang Jie Ying ceased to be subsidiary of the Group and became associate of the Group.

<Note d>

The Group owned 22.21% equity interests in Koolcloud and its wholly-owned subsidiary, Kuyin (together the "Koolcloud Group"). In view of continuous diminishing in the revenue growth by Koolcloud Group in recent years and coming future and profit will be diminishing significantly in the future, the recoverable amount of Koolcloud was minimal and impairment loss of approximately HK\$18,654,000 was made on interests in associates for the year ended 31 March 2019.

* English translation for identification purpose only.

15. INTERESTS IN ASSOCIATES (continued)

Relationship with associates

Koolcloud and its wholly-owned subsidiary, Kuyin (together the "Koolcloud Group"), are engaged in the manufacturing and trading of cutting-edge smart POS machines and related hardware, which could facilitate the expansion of the prepaid cards and internet payment business of the Group.

Minshengtong, which is principally engaged in e-commerce business, could allow the market penetration of the Group to the PRC, mainly Fujian Province.

Qijun Wuhan, which is inactive, is in the process of deregistration during the year.

Dailian Youwawa is principally engaged in provision of smart tourism solutions services in the PRC, which could allow the Group to expand the smart tourism solution business to the PRC, mainly Liaoning Province.

Beijing Zhima is principally engaged in technology development, promotion and consulting services.

CUL Group is engaged in the provision of POS machine data processing services, prepaid cards and value added services, which could facilitate the expansion of POS machine data processing services, prepaid cards and value added services offered under the segment of "Prepaid cards and internet payment business" of the Group.

Zhejiang Jie Ying is principally engaged in leasing of POS machines in the PRC.

Fair value of investments

All of the above associates are not listed and there is no quoted market price available for the investments.

15. INTERESTS IN ASSOCIATES (continued)

Financial information of individually material associates

Summarised financial information of each of the material associates of the Group is set out below, which represents amounts shown in the associates' financial statements prepared in accordance with HKFRSs and adjusted by the Group for equity accounting purposes including any differences in accounting policies and fair value adjustments.

	Dailian Youwawa <i>HK\$′000</i>	Koolcloud Group <i>HK\$'000</i>	CUL Group HK\$'000 (Note (b))	Zhejiang Jie Jing <i>HK\$'000</i> (Note (c))
At 31 March 2019				
<i>Gross amounts</i> Non-current assets Current assets Current liabilities	603 8,621 (874)	11,856 18,852 (16,906)	12,698 229,605 (77,394)	603 9,766 (101)
Equity	8,350	13,802	164,909	10,268
<i>Reconciliation</i> Gross amount of equity	8,350	13,802	164,909	10,268
Group's ownership interests and voting rights	20%	22.21%	48.88%	30.88%
Group's share of equity Goodwill Impairment loss	1,670 5,369 —	3,065 15,567 (18,632)	80,611 194,346 (63,395)	3,171
Carrying amount of interests	7,039	_	211,562	3,171
Year ended 31 March 2019 (or since acquisition)				
<i>Gross amounts</i> Revenue	138,788	13,579	122,416	306
Profit (Loss)	118	(8,583)	10,303	(237)
Other comprehensive (expenses) income	(584)	(1,579)	(10,992)	259
Total comprehensive (expenses) income	(466)	(10,162)	(689)	22
Group's share of:				(=c)
Profit (Loss) Other comprehensive (expenses)	24	(1,906)	5,036	(73)
income	(117)	(351)	(5,373)	80
Total comprehensive (expenses) income	(93)	(2,257)	(337)	7

15. INTERESTS IN ASSOCIATES (continued)

Financial information of individually material associates (continued)

	Dailian Youwawa and its subsidiaries <i>HK\$'000</i>	Koolcloud Group <i>HK\$'000</i>	CUL Group HK\$'000
At 31 March 2018			
<i>Gross amounts</i> Non-current assets Current assets Current liabilities	838 10,223 (2,245)	12,325 30,185 (18,547)	18,744 209,346 (62,505)
Equity	8,816	23,963	165,585
<i>Reconciliation</i> Gross amount of equity	8,816	23,963	165,585
Group's ownership interests and voting rights	20%	22.21%	48.88%
Group's share of equity Goodwill Impairment loss	1,763 5,750 —	5,322 16,671 —	80,943 208,133 (67,893)
Carrying amount of interests	7,513	21,993	221,183
Year ended 31 March 2018 (or since acquisition/up to disposal)			
<i>Gross amounts</i> Revenue	170,235	21,662	164,531
Profit (Loss) Other comprehensive income	251 853	(2,888) 2,479	(45,817) 14,094
Total comprehensive income (expenses)	1,104	(409)	(31,723)
Group's share of: Profit (Loss) Other comprehensive income	50 171	(641) 551	(22,396) 6,890
Total comprehensive income (expenses)	221	(90)	(15,506)

Year ended 31 March 2019

16. GOODWILL

	E-commerce CGU HK\$'000 (Note (a))	Prepaid Cards and Internet Payment CGU HK\$'000 (Note (b))	Prestige Benefits CGU HK\$'000 (Note (c))	Internet Payment Clearing CGU HK\$'000 (Note (d))	Total <i>HK\$'000</i>
		(10010 (6))	(10010 (0))	(10010 (0))	
Reconciliation of carrying amount					
At 1 April 2017		422,442	192,417	42,955	657,814
Impairment loss	_		(37,362)	(36,226)	(73,588)
Exchange realignments	—	46,379		2,525	48,904
At 31 March 2018 and					
1 April 2018	_	468,821	155,055	9,254	633,130
Impairment loss	_		(87,202)	(8,651)	(95,853)
Exchange realignments	-	(31,322)		(603)	(31,925)
At 31 March 2019	_	437,499	67,853	_	505,352
Cost	000	400.001	100 417	45 400	707 700
Cost Accumulated impairment loss	988 (988)	468,821	192,417 (37,362)	45,480 (36,226)	707,706 (74,576)
	(900)		(37,302)	(30,220)	(74,570)
At 31 March 2018	_	468,821	155,055	9,254	633,130
Coot	000	427 400	102 /17	11 077	675 701
Cost Accumulated impairment loss	988 (988)	437,499	192,417 (124,564)	44,877 (44,877)	675,781 (170,429)
	(000)		(124,004)		(170,720)
At 31 March 2019	—	437,499	67,853	_	505,352

16(a) E-commerce CGU

Goodwill arising from the e-commerce business (the "E-commerce CGU") represented the acquisition of 100% equity interests in MCONE (HONG KONG) LIMITED at an aggregate consideration of HK\$2,500,000 in January 2014. The excess of the consideration transferred over the acquisition-date fair values of the identifiable assets acquired and the liabilities assumed of approximately HK\$988,000 was recognised as goodwill.

Impairment loss of approximately HK\$988,000 was made on goodwill associated with the E-commerce CGU in prior period.

16. GOODWILL (continued)

16(b) Prepaid Cards and Internet Payment CGU

On 23 September 2014 and 27 January 2015, Shanghai Yongle acquired 33% and 67% interests in Beijing Weike, respectively, at an aggregate consideration of RMB468 million (equivalent to approximately HK\$588 million). Beijing Weike, through its subsidiary, Open Union, is engaged in the issuance and acceptance of prepaid cards and the provision of internet payment service (the "Prepaid Cards and Internet Payment CGU"). The excess of the consideration transferred and the amount of NCI over the acquisition-date fair values of the identifiable assets acquired and the liabilities assumed of approximately RMB375,073,000 (equivalent to approximately HK\$471,429,000) was recognised as goodwill.

At 31 March 2019, the Group assessed the recoverable amount of the Prepaid Cards and Internet Payment CGU with reference to a value-in-use calculation based on cash flow projection of Beijing Weiki and its subsidiary. The calculation uses cash flow projection based on financial budgets approved by the Directors covering a 5-year period. Cash flows beyond the 5-year period have been extrapolated using a 3% long-term growth rate. This growth rate is based on the relevant industry growth forecasts and does not exceed the average long-term growth rate for the relevant industry.

The recoverable amount of the Prepaid Cards and Internet Payment CGU based on the value-inuse calculation exceeded its carrying amount. Accordingly, goodwill was not impaired.

Key assumptions and inputs used for the value-in-use calculation are as follows:

	2019	2018
Average growth rate	16%	24%
Long-term growth rate	3%	3%
Discount rate	23.0%	27.8%

Management determined the budgeted growth rate based on past performance and the expectation of market development. The discount rate used is pre-tax and reflects specific risks relating to the Prepaid Cards and Internet Payment CGU.

16. GOODWILL (continued)

16(c) Prestige Benefits CGU

On 8 July 2015, Firm Idea Limited ("Firm Idea") acquired the entire equity interests in AE Investment Consultancy Limited ("AE Investment") and its subsidiaries (i.e. Colourful and Shanghai Jingyuan) at an aggregate consideration of approximately HK\$192,968,000. The excess of the consideration transferred over the acquisition-date fair values of the identifiable assets acquired and the liabilities assumed of approximately HK\$190,721,000 was recognised as goodwill. Further in September 2015, Shanghai Jingyuan acquired the entire equity interests in Shanghai Aole at an aggregate consideration of approximately HK\$765,000. The excess of the consideration transferred over the acquisition-date fair values of the identifiable assets acquired and the liabilities assumed of approximately HK\$1,696,000. The excess of the consideration transferred over the acquisition-date fair values of the identifiable assets acquired and the liabilities assumed of approximately HK\$1,696,000 was recognised as goodwill. AE Investment, through its subsidiaries, Colourful, Shanghai Jingyuan and Shanghai Aole, is engaged in the issuance of prestige benefits cards to premium consumers and financial institutions (the "Prestige Benefits CGU").

At 31 March 2019, the Group assessed the recoverable amount of the Prestige Benefits CGU with reference to a value-in-use calculation based on cash flow projection of AE Investment and its subsidiaries. The calculation uses cash flow projection based on financial budgets approved by the Directors covering a 5-year period. Cash flows beyond the 5-year period have been extrapolated using a 3% long-term growth rate. This growth rate is based on the relevant industry growth forecasts and does not exceed the average long-term growth rate for the relevant industry.

In view of the increasing actual redemption rate of the hotel and catering entitlements and further decrease in revenue growth of prestige benefits business, the recoverable amount of the Prestige Benefits CGU based on the value-in-use calculation was approximately HK\$35,000,000 (2018: HK\$165,000,000). Accordingly, having compared with the carrying amount of the Prestige Benefit CGU, further impairment loss of approximately HK\$87,202,000 (2018: HK\$37,362,000) was recognised on goodwill associated with the Prestige Benefits CGU for the current reporting period.

Key assumptions and inputs used for value-in-use calculations are as follows:

	2019	2018
Gross profit margin	11.9%	28.7%
Average growth rate	5.0%	10.0%
Long-term growth rate	3%	3%
Discount rate	14.7%	20.6%

Management determined the budgeted gross profit margin and growth rate based on past performance and the expectation of market development. The discount rate used is pre-tax and reflects specific risks relating to the Prestige Benefits CGU.

16. GOODWILL (continued)

16(d) Internet Payment Clearing CGU

On 21 August 2015, Qijun Information Technology acquired the entire equity interests in Rongyifu at an aggregate consideration of RMB37,500,000 (equivalent to approximately HK\$45,743,000). Rongyifu is engaged in the provision of internet payment clearing services (the "Internet Payment Clearing CGU"). The excess of the consideration transferred over the acquisition-date fair values of the identifiable assets acquired and the liabilities assumed of approximately RMB38,102,000 (equivalent to approximately HK\$46,477,000) was recognised as goodwill.

At 31 March 2019, with continuous diminishing in the customer portfolio maintained by such CGU, Rongyifu ceased its existing business operation during the year ended 31 March 2019 and no revenue and profit generated in the future and the recoverable amount of such CGU was minimal. Accordingly, impairment loss of remaining carrying amount of approximately RMB7,404,000 (equivalent to approximately HK\$8,651,000) was made on goodwill associated with the Internet Payment Clearing CGU for the current reporting period.

16(e) Sensitivity of key assumptions

The management identified the following key assumptions in which a reasonably possible change on an individual basis would cause any or additional impairment loss.

Reasonably possible changes that individually cause additional impairment loss:

	Change	2019 Increase of impairment <i>HK\$'000</i>
Prestige Benefits CGU		
Gross profit margin	Decrease 1%	2,373
Average growth rate	Decrease 1%	19,980
Discount rate	Increase 1%	2,827

17. PROPERTY, PLANT AND EQUIPMENT

	Leasehold land and buildings HK\$'000	Leasehold improvements HK\$'000	Furniture and office equipment HK\$'000	Motor vehicles HK\$'000	Total HK\$'000
Cost					
At 1 April 2017	31,959	3,688	31,602	2,547	69,796
Additions	_	3,424	9,201	197	12,822
Disposal of subsidiaries	—	—	(505)	—	(505)
Disposals	—	—	(1,318)	(972)	(2,290)
Write-off	—	(2,136)	(30)	—	(2,166)
Exchange realignments	2,926	395	3,824	219	7,364
At 31 March 2018 and at 1 April 2018	34,885	5,371	42,774	1,991	85,021
Additions	_	152	5,650	_	5,802
Disposal of subsidiaries (Note 34)	_	(100)	(1,281)	_	(1,381)
Disposals	_	_	(892)	(31)	(923)
Write-off	—	(1,577)	(1,103)	—	(2,680)
Exchange realignments	(1,976)	(288)	(1,578)	(119)	(3,961)
At 31 March 2019	32,909	3,558	43,570	1,841	81,878
Accumulated depreciation	0.004	4.004	14.000	4 007	00 500
At 1 April 2017	3,321	1,624	14,338	1,237	20,520
Charges	1,528	1,139	6,279	587	9,533
Disposal of subsidiaries	—	—	(487)	(556)	(487)
Disposals Write-off	—	(1,293)	(440) (29)	(556)	(996) (1,322)
Exchange realignments	452	(1,293)	1,829	135	2,529
			.,020		
At 31 March 2018 and at 1 April 2018	5,301	1,583	21,490	1,403	29,777
Charges	1,513	1,039	7,702	282	10,536
Disposal of subsidiaries (Note 34)	—	(53)	(605)	_	(658)
Disposals	—	—	(645)	(29)	(674)
Write-off	—	(613)	(596)	—	(1,209)
Exchange realignments	(354)	(53)	(749)	(91)	(1,247)
At 31 March 2019	6,460	1,903	26,597	1,565	36,525
Net carrying amount At 31 March 2019	26,449	1,655	16,973	276	45,353
	20,743	1,000	10,070	210	-10,000
At 1 April 2018	29,584	3,788	21,284	588	55,244

The Group's leasehold land and buildings were situated in the PRC under an original lease term of 50 years and the remaining lease term was 46 years (2018: 47 years) at 31 March 2019.

Year ended 31 March 2019

18. INTANGIBLE ASSETS

Cost 41 April 2017 46,777 27 - Additions 41,789 - 329 Write-off (35) - - Disposals (1,113) - - Exchange realignments 5,066 3 - At 31 March 2018 and at 1 April 2018 92,484 30 329 Additions 16,948 - - Exchange realignments (3,871) (2) (6) At 31 March 2019 105,561 28 323 Accumulated amortisation and impairment loss - - - At 1 April 2017 12,336 7 - - Charges 13,847 3 - - Write-off (35) - - - Disposals (65) - - - Exchange realignments 1,246 1 - - At 31 March 2018 and at 1 April 2018 27,329 11 - - Charges 18,694 3 - - - Exchange realignm	Total HK\$'000	Payment network membership HK\$'000	Licence rights HK\$'000	Computer software HK\$'000	
Additions 41,789 - 329 Write-off (35) - - Disposals (1,113) - - Exchange realignments 5,066 3 - At 31 March 2018 and at 1 April 2018 92,484 30 329 Additions 16,948 - - Exchange realignments (3,871) (2) (6) At 31 March 2019 105,561 28 323 Accumulated amortisation and impairment loss - - - At 1 April 2017 12,336 7 - - Charges 13,847 3 - - Virite-off (35) - - - Disposals (65) - - - Exchange realignments 1,246 1 - - At 31 March 2018 and at 1 April 2018 27,329 11 - - At 31 March 2018 and at 1 April 2018 27,329 11 - - At 31 March 2019 44,527 13 - - Net					Cost
Write-off (35) - - Disposals (1,113) - - Exchange realignments 5,066 3 - At 31 March 2018 and at 1 April 2018 92,484 30 329 Additions 16,948 - - Exchange realignments (3,871) (2) (6) At 31 March 2019 105,561 28 323 Accumulated amortisation and impairment loss - - At 1 April 2017 12,336 7 - Charges 13,847 3 - Write-off (35) - - Disposals (65) - - Exchange realignments 1,246 1 - At 31 March 2018 and at 1 April 2018 27,329 11 - At 31 March 2018 and at 1 April 2018 27,329 11 - At 31 March 2019 44,527 13 - At 31 March 2019 44,527 13 - Net carrying amount - - -	46,804	_	27	46,777	At 1 April 2017
Disposals (1,113) - - Exchange realignments 5,066 3 - At 31 March 2018 and at 1 April 2018 92,484 30 329 Additions 16,948 - - Exchange realignments (3,871) (2) (6) At 31 March 2019 105,561 28 323 Accumulated amortisation and impairment loss - - At 1 April 2017 12,336 7 - Charges 13,847 3 - Write-off (35) - - Disposals (65) - - Exchange realignments 1,246 1 - At 31 March 2018 and at 1 April 2018 27,329 11 - At 31 March 2018 and at 1 April 2018 27,329 11 - Charges 18,694 3 - Exchange realignments (1,496) (1) - At 31 March 2019 44,527 13 - Net carrying amount - - -	42,118	329	_	41,789	Additions
Exchange realignments 5,066 3 - At 31 March 2018 and at 1 April 2018 92,484 30 329 Additions 16,948 - - Exchange realignments (3,871) (2) (6) At 31 March 2019 105,561 28 323 Accumulated amortisation and impairment loss - - At 1 April 2017 12,336 7 - Charges 13,847 3 - Write-off (35) - - Disposals (66) - - At 31 March 2018 and at 1 April 2018 27,329 11 - At 31 March 2018 and at 1 April 2018 27,329 11 - At 31 March 2018 and at 1 April 2018 27,329 11 - Charges 18,694 3 - Exchange realignments (1,496) (1) - At 31 March 2019 44,527 13 -	(35)	—	_	(35)	Write-off
At 31 March 2018 and at 1 April 2018 92,484 30 329 Additions 16,948 - - Exchange realignments (3,871) (2) (6) At 31 March 2019 105,561 28 323 Accumulated amortisation and impairment loss 12,336 7 - At 1 April 2017 12,336 7 - Charges 13,847 3 - Write-off (35) - - Disposals (65) - - Exchange realignments 1,246 1 - At 31 March 2018 and at 1 April 2018 27,329 11 - At 31 March 2018 and at 1 April 2018 27,329 11 - At 31 March 2019 44,527 13 - Net carrying amount Vet carrying amount - -	(1,113)	—	_	(1,113)	Disposals
Additions 16,948 - - Exchange realignments (3,871) (2) (6) At 31 March 2019 105,561 28 323 Accumulated amortisation and impairment loss 105,561 28 323 At 1 April 2017 12,336 7 - Charges 13,847 3 - Write-off (35) - - Disposals (65) - - Exchange realignments 1,246 1 - At 31 March 2018 and at 1 April 2018 27,329 11 - Charges 18,694 3 - Exchange realignments (1,496) (1) - At 31 March 2019 44,527 13 - Net carrying amount 44,527 13 -	5,069		3	5,066	Exchange realignments
Additions 16,948 - - Exchange realignments (3,871) (2) (6) At 31 March 2019 105,561 28 323 Accumulated amortisation and impairment loss 12,336 7 - At 1 April 2017 12,336 7 - Charges 13,847 3 - Write-off (35) - - Disposals (65) - - Exchange realignments 1,246 1 - At 31 March 2018 and at 1 April 2018 27,329 11 - Charges 18,694 3 - Exchange realignments (1,496) (1) - At 31 March 2019 44,527 13 - Net carrying amount 44,527 13 -	92,843	329	30	92,484	At 31 March 2018 and at 1 April 2018
At 31 March 2019 105,561 28 323 Accumulated amortisation and impairment loss 3 -	16,948	—	_		
Accumulated amortisation and impairment loss At 1 April 2017 12,336 7 - Charges 13,847 3 - Write-off (35) - - Disposals (65) - - Exchange realignments 1,246 1 - At 31 March 2018 and at 1 April 2018 27,329 11 - Charges 18,694 3 - Exchange realignments (1,496) (1) - At 31 March 2019 44,527 13 - Net carrying amount - - -	(3,879)	(6)	(2)	(3,871)	Exchange realignments
Accumulated amortisation and impairment loss At 1 April 2017 12,336 7 - Charges 13,847 3 - Write-off (35) - - Disposals (65) - - Exchange realignments 1,246 1 - At 31 March 2018 and at 1 April 2018 27,329 11 - Charges 18,694 3 - Exchange realignments (1,496) (1) - At 31 March 2019 44,527 13 - Net carrying amount - - -	105,912	323	28	105 561	At 31 March 2019
At 31 March 2018 and at 1 April 2018 27,329 11 Charges 18,694 3 Exchange realignments (1,496) (1) At 31 March 2019 44,527 13 Net carrying amount	12,343 13,850 (35) (65) 1,247	 	3	13,847 (35) (65)	At 1 April 2017 Charges Write-off Disposals
Charges 18,694 3 Exchange realignments (1,496) (1) At 31 March 2019 44,527 13 Net carrying amount	,				
Exchange realignments (1,496) (1) At 31 March 2019 44,527 13 - Net carrying amount	27,340	_			
At 31 March 2019 44,527 13 - Net carrying amount	18,697	—			-
Net carrying amount	(1,497)		(1)	(1,496)	Exchange realignments
	44,540	-	13	44,527	At 31 March 2019
	61,372	323	15	61.034	
At 1 April 2018 65,155 19 329	65,503				

Computer software represents costs incurred for the development of the technology systems which are used to support the prepaid cards and internet payment business, prestige benefits business and internet micro-credit business. The costs are capitalised and amortised under the straight-line method over 5 years.

The intangible assets are tested for impairment where an indicator of impairment appears by comparing their recoverable amounts to their carrying amounts at the end of each reporting period.

At 31 March 2019 and 2018, all the intangible assets are available for use and the management is of the view that there is no impairment indicator for the intangible assets.

19. OTHER INVESTMENTS – NON-CURRENT

	Note	2019 <i>HK\$'000</i>	2018 <i>HK\$'000</i>
Financial assets at Designated FVOCI Equity investments listed in Hong Kong	(a)	-	_
Available-for-sale financial assets at fair value Equity investments listed in Hong Kong	(a)	_	34,425

Notes:

(a) At 31 March 2018, the Group held 11.3% interests in the ordinary share capital of Nexion Technologies Limited ("Nexion") (Stock code: 8420), a company listed on GEM of the Stock Exchange. Nexion and its subsidiaries are principally engaged in the business of provision of cyber infrastructure solutions and research and development and provision of cyber security solutions services. Such investments were classified as available-for-sale financial assets.

Available-for-sale financial assets were reclassified to financial assets at Designated FVOCI upon the initial application of HKFRS 9 at 1 April 2018. Accordingly, the accumulated fair value gains of approximately HK\$24,965,000 were transferred from fair value reserves (recycling) to fair value reserves (non-recycling) on 1 April 2018, and will not be reclassified to profit or loss in future periods.

In June 2018, the Group disposed of its 100% equity interests in a subsidiary, Vantage Network Global Limited ("Vantage Network") which holds the equity investment in Nexion to certain independent third parties as disclosed in Note 34(a) to the consolidated financial statements. The fair value of the listed investment is determined on the basis of quoted market price at the date of disposal. During the year ended 31 March 2019, the fair value decrease of approximately HK\$10,463,000 up to date of disposal was recognised in other comprehensive expense.

Having considered the accumulated change in fair value of equity investments, that was previously included in the fair value reserve (non-recycling), of approximately HK\$14,502,000 directly to accumulated losses, the total gain on disposal of a subsidiary of approximately HK\$5,018,000 was resulted.

20. OTHER INVESTMENTS – CURRENT/FINANCIAL ASSETS AT FVPL

	Note	2019 <i>HK\$'000</i>	2018 <i>HK\$'000</i>
Financial assets at FVPL Equity investments listed in Hong Kong	(a)	-	83,312
Available-for-sale financial assets at cost Principal unguaranteed funds	(b)	-	81

Notes:

(a) At 31 March 2018, the listed equity investments represent 15.67% interests in the ordinary share capital of Zhi Cheng Holdings Limited (changed name as Dadi International Group Limited on 14 May 2019) ("Zhi Cheng") (the "Zhi Cheng Shares") (Stock code: 8130), a company listed on GEM of the Stock Exchange. Zhi Cheng and its subsidiaries are principally engaged in advertising and media related services, financial leasing and other financial services. Such investments were accounted for as financial assets at FVPL. The fair values of the listed equity investments are determined on the basis of quoted market price at the end of the reporting period. No dividends were received on these investments during the year ended 31 March 2019 (2018: Nil).

On 28 September 2017, Joy Grand Investment Limited ("Joy Grand"), an indirectly wholly-owned subsidiary of the Company, entered into a share disposal agreement with Mr. Wu Xiaoming ("Mr. Wu"), the executive director and the chief executive officer of Zhi Cheng to dispose of 508,000,000 Zhi Cheng's shares at a price of HK\$0.16 per share (the "Zhi Cheng Disposal") to Mr. Wu. The total consideration of the Zhi Cheng Disposal is HK\$81,280,000.

On 14 February 2019, Joy Grand and Mr. Wu entered into a termination deed, pursuant to which the parties have, conditional upon and subject to the execution and completion of the 2019 Zhi Cheng Disposal (as defined below) in the manner to Joy Grand's absolute satisfaction, undertaken to each other, among others, that the share disposal agreement of the Zhi Cheng Disposal shall be terminated.

On the same date, Joy Grand as vendor, Mr. Wu and the Company as guarantors, and Dadi International Holdings Co., Limited ("Dadi International") as purchaser entered into the sales and purchase agreement, pursuant to which Joy Grand has agreed to sell, and Dadi International has agreed to purchase 508,000,000 Zhi Cheng Shares, at a consideration of HK\$90,424,000 in aggregate, representing a price of HK\$0.178 per share (the "2019 Zhi Cheng Disposal"). On 19 February 2019, the 2019 Zhi Cheng Disposal was completed and the Group's entire interests in Zhi Cheng were derecognised.

Details of the above transactions are set out in the Company's announcements dated 28 September 2017, 8 February 2018, 8 May 2018, 27 June 2018, 10 September 2018, 9 November 2018, 14 February 2019 and 19 February 2019.

(b) The principal unguaranteed funds (the "Funds") can be redeemed from time to time. The Funds are unlisted investment funds which mainly invested in treasury bonds, bank debentures, central bank bills, enterprise/ corporate bonds and other investments in the PRC with high credit rating. The Funds bear interest at floating rate with expected return ranging from 3% to 3.5% per annum (2018: ranging from 3% to 3.5% per annum). At 31 March 2019, no funds were placed with banks in the PRC.

The Funds, which were previously classified as available-for-sale financial assets amounted to approximately HK\$81,000, were reclassified to financial assets at FVPL upon the initial application of HKFRS 9 at 1 April 2018.

Notes to the Consolidated Financial Statements

Year ended 31 March 2019

21. INVENTORIES

	2019 <i>HK\$′000</i>	2018 <i>HK\$'000</i>
Finished goods	648	1,529

22. TRADE AND OTHER RECEIVABLES

	Note	2019 <i>HK\$'000</i>	2018 <i>HK\$'000</i>
Trade receivables from third parties		111,263	122,218
Less: Loss allowance	37(a)(iii)	(9,534)	
	(a)	101,729	122,218
Loan receivables			
Loan and interest receivables from independent third			
parties		250,062	232,538
Less: Loss allowance	37(a)(iii)	(37,515)	(8,934)
	(b)	212,547	223,604
Other receivables			
Deposits on investments	(c)	64,196	91,063
Deposits paid for acquisition of intangible assets	36	11,636	—
Deposits paid to merchants	(d)	18,599	20,294
Deposits, prepayments and other debtors Due from associates	(e) (f)	57,535	105,016
	(f)	11,672	11,932
		163,638	228,305
		477,914	574,127
Analysed by:			
Non-current		75,832	91,063
Current		402,082	483,064
		477,914	574,127

22. TRADE AND OTHER RECEIVABLES (continued)

Included in trade and other receivables is the following amount denominated in a currency other than the functional currency of the Group's entities:

	2019 <i>HK\$'000</i>	2018 <i>HK\$'000</i>
RMB United States Dollar ("US\$")	 42,657	27,697 42,311
	42,657	70,008

Information about the Group's exposures to credit risks and loss allowance for trade and other receivables is included in Note 37 to the consolidated financial statements.

22(a) Trade receivables

The Group allows a credit period up to 90 days to its trade debtors. At the end of the reporting period, the ageing analysis of the trade receivables (net of loss allowance) by invoice date is as follows:

	2019 <i>HK\$'000</i>	2018 <i>HK\$'000</i>
Less than 1 month	49,737	77,967
1 month to 3 months	5,563	15,759
3 months to 6 months	6,010	19,559
Over 6 months	40,419	8,933
	101,729	122,218

At the end of the reporting period, the ageing analysis of trade receivables (net of loss allowance) by due date is as follows:

	2019 <i>HK\$'000</i>	2018 <i>HK\$'000</i>
Current	49,739	77,623
Past due:		
Less than 1 month	5,552	7,182
1 month to 3 months	5,929	15,262
3 months to 6 months	90	13,467
Over 6 months	40,419	8,684
	51,990	44,595
	101,729	122,218

22. TRADE AND OTHER RECEIVABLES (continued)

22(b) Loan receivables

At the end of the reporting period, the loan receivables:

- are unsecured (2018: approximately HK\$27,697,000 and HK\$70,077,000 secured by personal guarantee provided by equity holder of the borrowers and corporate guarantee provided by service providers respectively and the remaining balances were unsecured);
- (ii) carry interest rates ranging from 6.03% to 24% per annum (2018: approximately *HK\$212,135,000* which carried interest rates ranging from 8% to 24% per annum and the remaining balances were interest-free); and
- (iii) have contractual loan period between 3 months and 12 months (2018: 3 months and 12 months).

At the end of the reporting period, the ageing analysis of loan receivables (net of loss allowance) prepared based on loan commencement or renewal date set out in the relevant contracts is as follows:

	2019 <i>HK\$'000</i>	2018 <i>HK\$'000</i>
Less than 1 month	57,821	5,642
1 month to 3 months	59,709	34,073
3 months to 6 months	61,404	89,938
Over 6 months	33,613	93,951
	212,547	223,604

At the end of the reporting period, the ageing analysis of loan receivables (net of loss allowance) prepared based on contractual due date is as follows:

	2019 <i>HK\$'000</i>	2018 <i>HK\$'000</i>
Not yet past due	180,497	162,465
Past due:		
Less than 1 month	2,173	5,321
1 month to 3 months	6,380	8,126
3 months to 6 months	545	23,418
Over 6 months	22,952	24,274
	32,050	61,139
	212,547	223,604

Notes to the Consolidated Financial Statements

Year ended 31 March 2019

22. TRADE AND OTHER RECEIVABLES (continued)

22(c) Deposits on investments

	Note	2019 <i>HK\$'000</i>	2018 <i>HK\$'000</i>
Deposits on acquisition of the remaining interests in Open Union Deposits on potential investments in equity	13(b)	60,694	65,000
interests in other entities Deposits on potential investments in equity interests and acquisition of assets from other		3,502	22,500
entities		-	3,563
		64,196	91,063

22(d) Deposits paid to merchants

The amounts represented deposits paid to merchants as guarantees for the settlement of the spending made by prepaid cards' holders and internet payment accounts' holders.

22(e) Deposits, prepayments and other debtors

	Note	2019 <i>HK\$'000</i>	2018 <i>HK\$'000</i>
Funds prepaid to merchants Receivables from a service provider Other deposits, prepayments and other debtors Trade deposits and prepayments	(i) (ii)	1,919 417 55,012 187	2,673 39,649 62,494 200
		57,535	105,016

Notes:

- (i) The amounts represented funds remitted to the merchants in advance for the settlement of the spending to be made by the prepaid cards' holders and internet payment accounts' holders. The prepaid amounts are based on the historical spending pattern and expected transaction value with individual merchants.
- (ii) The amounts represented other receivables from a service provider of Massnet Microcredit for guarantee provided on certain loan receivables of the Group in prior year as mentioned in Note 22(b) to the consolidated financial statements. The amounts are unsecured, interest-free and repayable on demand.

22(f) Due from associates

The amounts due are unsecured, interest-free and repayable on demand.

Notes to the Consolidated Financial Statements

Year ended 31 March 2019

23. RESTRICTED FUNDS

	Note	2019 <i>HK\$'000</i>	2018 <i>HK\$'000</i>
Bank deposits in:			
Thailand	(a)	1,858	1,963
The PRC	(b)	365,113	432,071
		366,971	434,034

23(a) Thailand

Pursuant to the agreements signed with a merchant acquiring business partner, the amounts represent bank balances in banks in Thailand maintained solely for the purpose of settlement of outstanding trade payables for the merchant acquiring business and are restricted for use by the Group for any other purposes. The restricted bank balances are denominated in Baht.

23(b) The PRC

Pursuant to relevant laws and regulations in the PRC, the funds are maintained solely for the purpose of settlement of outstanding payable to merchants when the prepaid cards holders/ internet payment accounts' holders make purchase transactions with respective merchants and are not allowed to be used by the Group for any other purposes. The deposits are denominated in RMB and represented savings/current/fixed deposits accounts maintained with banks. They bear interest rates of 2.30% to 2.50% (2018: 2.30% to 4.20%) per annum.

24. CASH AND BANK BALANCES

	2019 <i>HK\$'000</i>	2018 <i>HK\$'000</i>
Bank balances and cash are denominated in:		
HK\$	38,404	15,987
RMB	141,931	258,858
Baht	15,452	7,549
KRW	3,302	5,098
US\$	1,067	1,044
Singapore Dollar	878	687
	201,034	289,223

25. TRADE AND OTHER PAYABLES

	Note	2019 <i>HK\$'000</i>	2018 <i>HK\$'000</i>
Trade payables	(a)	87,885	85,888
Prestige benefits cards – provision of hotel and			
catering expenses	(b)	10,256	13,031
Unutilised float funds	(C)	303,362	361,658
		401,503	460,577
Other payables			
Accruals and other payables		40,356	55,691
Due to a joint venture	(d)	-	4,282
Due to ex-shareholder of a subsidiary	(d)	861	922
Due to a director	(d)	3,502	3,750
Due to an associate Due to related companies	(d) (e)	722 5,252	
	10/	0,202	
		50,693	64,645
		452,196	525,222

25(a) Trade payables

The credit periods of trade payables ranged from 30 to 60 days. At the end of the reporting period, the ageing analysis of the trade payables by invoice date is as follows:

	2019 <i>HK\$′000</i>	2018 <i>HK\$'000</i>
Less than 1 month 1 month to 3 months Over 3 months	77,101 3,001 7,783	77,198 4,120 4,570
	87,885	85,888

25(b) Prestige benefits cards - provision of hotel and catering expenses

	2019 <i>HK\$'000</i>	2018 <i>HK\$'000</i>
At the beginning of the reporting period Additions Utilised	13,031 144,374 (147,149)	14,215 96,690 (97,874)
At the end of the reporting period	10,256	13,031

25. TRADE AND OTHER PAYABLES (continued)

25(c) Unutilised float funds

The balances represented amounts prepaid by the prepaid cards' holders and internet payment accounts' holders to the Group and unutilised at the end of the reporting period. The Group is required to pay to the merchants from these funds when the prepaid cards' holders and internet payment accounts' holders make purchase transactions with respective merchants. The settlement terms with merchants vary and are dependent on the negotiation between the Group and individual merchants and number of purchase transactions.

25(d) Due to a joint venture/ex-shareholder of a subsidiary/a director/an associate

The amounts due are unsecured, interest-free and repayable on demand.

25(e) Due to related companies

The amounts due are unsecured, interest-free and repayable on demand. The related companies are controlled by a director, Mr. Yan Dinggui.

26. CONTINGENT CONSIDERATION

	2019 <i>HK\$'000</i>	2018 <i>HK\$'000</i>
Reconciliation of carrying amount		
At the beginning of the reporting period	37,766	64,313
Consideration shares issued upon fulfilment of performance		
target	_	(47,223)
Fair value changes	_	20,676
Waiver of contingent consideration	(37,766)	_
At the end of the reporting period	_	37,766

On 20 April 2015, the Group entered into sale and purchase agreements (the "Agreements") with certain independent third parties (the "Vendors") pursuant to which the Group/the Vendors agreed to acquire/sell the entire equity interests of AE Investment and its subsidiaries (together the "AE Group") (the "AE Acquisition").

Pursuant to the Agreements, the maximum nominal consideration for the AE Acquisition is HK\$312 million, which comprises of an initial and additional consideration of HK\$175 million and HK\$12 million, respectively, together with a contingent consideration (the "Contingent Consideration). The Contingent Consideration of a maximum amount of HK\$125 million was to be settled by the allotment and issue of a maximum of 58,139,534 new ordinary shares of the Company at an issue price of HK\$2.15 per share which was subject to adjustments on the basis of the following performance targets as stated in the Agreements in respect of the AE Acquisition.

26. CONTINGENT CONSIDERATION (continued)

Further details of the AE Acquisition and the Contingent Consideration are set out in the Company's circular dated 12 June 2015 (the "AE Circular").

At 31 March 2018, the balance represents the Third Tranche Consideration measured at fair value of approximately HK\$23,777,000 and an unsettled balance of approximately HK\$12,558,000 arising from settlement of Second Tranche Consideration (as defined in the AE Circular).

In addition, pursuant to the Agreements, the Group paid to the senior management of the AE Group a bonus of RMB1,145,000 (equivalent to approximately HK\$1,431,000) equivalent to 30% of the surplus between the actual net profit and the performance targets and was not yet settled at 31 March 2018.

On 31 December 2018, the Group and the Vendors have executed a deed (the "Deed of Confirmation") confirming and ratifying the contents of their previous oral agreement made after their discussion and negotiation in relation to Contingent Consideration that the Vendors as the capacity of the exmanagement of AE Group unconditionally and irrevocably:

- waived and surrendered all his rights, title, interests and claims whatsoever (whether present or future) of and in the options of the Contingent Consideration together the bonus as set out in the Agreement absolutely in all respects and for all purposes; and
- released and discharged the Group from all the obligations and liabilities to pay approximately of HK\$37,766,000, being the total shortfall resulted from the Contingent Consideration together with the bonus, or any part thereof.

No amount would be payable between the Group and the Vendors in connection with the Deed of Confirmation. Waiver of the Contingent Consideration of approximately HK\$37,766,000 was recognised in profit or loss. Details of the Deed of Confirmation are set out in the Company's announcement dated 31 December 2018.

27. DEFERRED TAXATION

The movement for the year in the Group's deferred tax assets (liabilities) was as follows:

	Tax losses HK\$'000	Provisions HK\$'000	Undistributed earnings HK\$'000	Fair value adjustments HK\$'000	Total <i>HK\$'000</i>
At 1 April 2017	_	(1,762)	(1,213)	(1,264)	(4,239)
Credit to profit or loss	279	1,976	_	_	2,255
Exchange realignment		(185)			(185)
At 31 March 2018 and at 1 April 2018	279	29	(1,213)	(1,264)	(2,169)
Charge to profit or loss	(23)	(5,971)	_	_	(5,994)
Exchange realignment	_	(13)	_	_	(13)
At 31 March 2019	256	(5,955)	(1,213)	(1,264)	(8,176)

27. DEFERRED TAXATION (continued)

Recognised deferred tax assets (liabilities) at the end of the reporting period represent the following:

	Ass	sets	Liabilities		
	2019	2018	2019	2018	
	HK\$′000	HK\$'000	HK\$'000	HK\$'000	
	0	20	(5.055)		
Provisions	9	29	(5,955)		
Tax losses	256	279	-		
Fair value adjustments	-	_	(1,264)	(1,264)	
Withholding tax on undistributed					
earnings of a non-wholly owned					
subsidiary	-	_	(1,213)	(1,213)	
Deferred tax assets (liabilities)	265	308	(8,432)	(2,477)	
Amount expected to be recovered (settled) after more than 12 months	265	308	(8,432)	(2,477)	

At the end of the reporting period, deferred tax liabilities of approximately HK\$1,213,000 (2018: HK\$1,213,000) have been recognised for the future withholding tax implications of the portion of undistributed earnings of OCG Thailand that may be distributed in the foreseeable future. Certain retained earnings of OCG Thailand are kept for financing the continuing operations with reference to the working capital level. After considering the remaining retained earnings available for distribution in the foreseeable future, no additional provision for deferred taxation has been made for the year ended 31 March 2019.

For the retained earnings required for financing the continued operation, such retained earnings would be subject to additional taxation if they are distributed. At 31 March 2019, the estimated withholding tax effect on the distribution of such retained earnings of OCG Thailand was approximately of HK\$829,000 (2018: HK\$722,000).

In addition to OCG Thailand, the accumulated profits of certain subsidiaries in the PRC would be subject to additional taxation if they are distributed. At 31 March 2019, the estimated withholding tax effect on the distribution of accumulated profits of these entities was approximately of HK\$6,699,000 (2018: HK\$5,952,000). In the opinion of the Directors, these accumulated profits, at the present time, are required for financing the continuing operations of the entities and no distribution would be made in the foreseeable future. Accordingly, no provisions for additional deferred taxation have been made.

27. DEFERRED TAXATION (continued)

Unrecognised deferred taxation

The Group has not recognised deferred tax assets in respect of the tax losses, as set out below, because it is not probable that future taxable profit will be available against which the Group can utilise the benefits therefrom. The unrecognised tax losses will expire as follows:

	2019 <i>HK\$'000</i>	2018 HK\$'000
Year 2020	2,475	2,499
Year 2021	7,653	7,729
Year 2022	715	1,800
Year 2023	571	577
Year 2024	61,720	_
No expiry	4,537	4,472
	77,671	17,077

28. OTHER LONG-TERM LIABILITIES

Other long-term liabilities represent preference shares issued by OCG Thailand.

At the end of the reporting period, the Group had an outstanding amount due to a non-controlling shareholder of Baht 25,500,000 (equivalent to approximately HK\$6,335,000) (2018: Baht 7,650,000 (equivalent to approximately HK\$1,936,000)) in respect of the issued and paid up preference share capital of OCG Thailand, which carries cumulative dividend at 9.5% per annum, with no accrued dividend payable (2018: Nil).

29. BONDS/CONVERTIBLE BONDS

(a) Terms and Condition

In July 2016, the Company entered into subscription agreements with three independent third parties to issue:

- bonds with coupon interest rate of 9% per annum (the "First Bonds") in the principal amount of US\$32 million (equivalent to approximately HK\$248 million) which will mature on the third anniversary of the issue date; and
- (ii) convertible bonds with coupon interest rate of 4% per annum (the "First Convertible Bonds") in the principal amount of US\$8 million (equivalent to approximately HK\$62 million) which will mature on the third anniversary of the issue date. Based on the initial conversion price of HK\$1.90 per share, the holder of the First Convertible Bonds could convert into a maximum of 32,631,578 ordinary shares of the Company in any time on or after the date of issuance of the First Convertible Bonds up to and inclusive of the maturity date. The net price per conversion share under the First Convertible Bonds to be issued is approximately HK\$1.87.

The issuance of the First Bonds and the First Convertible Bonds were completed on 1 August 2016 and 12 August 2016, respectively. Details of the subscription of the First Bonds and the First Convertible Bonds including their major terms (including covenants, undertaking and security) are set out in the announcement of the Company dated 31 July 2016.

29. BONDS/CONVERTIBLE BONDS (continued)

(a) Terms and Condition (continued)

In August 2016, the Company entered into further subscription agreements with an independent third party to issue:

- bonds with coupon interest rate of 9% per annum (the "Second Bonds") in the principal amount of US\$16 million (equivalent to approximately HK\$124 million) which will mature on the third anniversary of the issue date; and
- (ii) convertible bonds with coupon interest rate of 4% per annum (the "Second Convertible Bonds") in the principal amount of US\$4 million (equivalent to approximately HK\$31 million) which will mature on the third anniversary of the issue date. Based on the initial conversion price of HK\$1.90 per share, the holder of the Second Convertible Bonds could convert into a maximum of 16,315,789 ordinary shares of the Company, in any time on or after the date of issuance of the Second Convertible Bonds up to and inclusive of the maturity date. The net price per conversion share under the Second Convertible Bonds to be issued is approximately HK\$1.87.

The issuance of the Second Bonds and the Second Convertible Bonds were completed on 4 August 2016 and 12 August 2016, respectively. Details of the subscription of the Second Bonds and the Second Convertible Bonds including their major terms (including covenants, undertaking and security) are set out in the announcement of the Company dated 2 August 2016.

The Company may redeem the First Convertible Bonds and/or the Second Convertible Bonds (collectively the "Convertible Bonds"), in whole but not in part, (i) on the first anniversary of the issue date of the Convertible Bonds, at a redemption price equals to 102% of the outstanding principal amount of the Convertible Bonds or (ii) on the second anniversary of the issue date of the Convertible Bonds, at a redemption price equals to 105% of the outstanding principal amount of the Convertible Bonds, in each case together with accrued and unpaid interest, default interest and costs and expenses reasonably incurred and are due and payable under the instruments of the Convertible Bonds to the redemption date.

The conversion price will be subject to the adjustment in certain circumstances. In the case of (i) offer of new shares for subscription by way of rights, or grant of options or warrants to subscribe for new shares; (ii) issuance of any securities, which are convertible into or exchangeable for or carrying rights of subscription of new shares, by the Company wholly for cash; (iii) modification of the rights of conversion or exchange or subscription attached to any of (ii); (iv) issuance of shares wholly for cash; and (v) issuance of shares by the Company for the acquisition of asset, the adjustment to the conversion price of the Convertible Bonds will take place only where the issue price or total effective consideration per share for shares to be allotted and issued by the Company upon conversion of the Convertible Bonds is less than 95% of the current market price per share.

At the date of issue of the Convertible Bonds, the embedded derivative components (i.e. early redemption option by the Company and conversion option by the bonds holders) of the Convertible Bonds (the "Derivative Component") were recognised at fair value and the excess of proceeds over the Derivative Component is recognised as the liability component. The Group has engaged an independent professional valuer to estimate the fair value of the Derivative Component on the date of issue of the Convertible Bonds as at 31 March 2018.

29. BONDS/CONVERTIBLE BONDS (continued)

(b) Early Redemption of Convertible Bonds

On 21 March 2019, the Company has sought written consent from each of the subscribers (the "Subscribers") of the Convertible Bonds for the early redemption of the Convertible Bonds in the aggregate outstanding principal amount of approximately US\$12,000,000 (equivalent to approximately HK\$89,437,000) on 22 March 2019 (the "Early Redemption Date") at a total redemption price (the "Redemption Price") of approximately US\$15,224,000 (equivalent to approximately HK\$119,661,000), including the outstanding principal amounts, outstanding interest and any additional amounts, costs, and expenses payable up to the Early Redemption Date (the "Early Redemption").

On the Early Redemption Date, the Company has settled the Early Redemption Price in full and the Early Redemption was completed on the same date. Accordingly, loss on early redemption of convertible bonds of approximately HK\$31,751,000 was resulted and recognised in the profit or loss.

Details of the written consent are set out in the Company's announcement dated 22 March 2019.

(c) Breach of Business Operation Covenant

Pursuant to the terms and conditions of the First Bonds and the Second Bonds (collectively referred to as the "Bonds") in the aggregate principal amount of US\$48,000,000 (equivalent to approximately HK\$371,406,000), the Company is required to give certain business operation covenants, which include, among others, the equity attributable to equity holders of the Company as shown in the annual or semi-annual reports of the Company published in accordance with the GEM Listing Rules being no less than HK\$1,200,000,000 (or its equivalent in any other currency) (the "Relevant Business Operation Covenant"). Based on the consolidated statement of financial position as at 31 March 2019, the equity attributable to the Company as at 31 March 2019 was less than HK\$1,200,000,000, which would constitute a breach of the Relevant Business Operation Covenant. Such breach may constitute an event of default. Should the holders of at least 85% in principal amount of the Bonds then outstanding (the "Majority Bondholders") confirm in writing that there is an occurrence of an event of default in connection with or as a result of such breach, the Majority Bondholders shall have the right to require by notice the Company to redeem the Bonds then outstanding.

Under such circumstances, the Company has been seeking consent from the bondholders for waiver (the "Waiver") of the Company's compliance with and satisfaction of the Relevant Business Operation Covenant. Up to the date of this consolidated financial statements, the Company has obtained the consent in writing for the Waiver from one of the bondholders who has subscribed for the Bonds in a principal amount of USD8,000,000 (equivalent to approximately HK\$62,507,000). The remaining bondholders have not granted the Waiver pending their perusal and analysis of this report, to be followed by their internal approval of granting such Waiver. Meanwhile, up to the date of this report, none of such remaining bondholders has expressed any intention to issue the above-mentioned written confirmation as to the occurrence of an event of default in connection with and as a result of the aforesaid breach for redemption of their respective Bonds.

In light of the forthcoming maturity of the First Bonds and Second Bonds in August 2019 (the "Maturity"), the Company is currently negotiating and discussing with the bondholders for settlement of issue relating to those bonds and may carry out any other fund raising activities as and when appropriate. However, no agreements and confirmations have been reached in this relation up to the date of authorisation of the consolidated financial statements.

29. BONDS/CONVERTIBLE BONDS (continued)

(c) Breach of Business Operation Covenant (continued)

Based on the Group's current financial position and operation together with financial support from the substantial shareholder as well as the Company's communication and understanding with the bondholders, the board of directors considers that there is no material adverse impact on the financial position and operation of the Group as a result of the breach of the Relevant Business Operation Covenant.

(d) The movements of the Convertible Bonds were as follows:

Derivative Component, classified as financial liabilities at fair value through profit or loss

	Conversion option HK\$'000	Early redemption option HK\$'000	Total HK\$'000
At the issue date	29,001	(10,796)	18,205
Fair value changes	(27,474)	10,796	(16,678)
At 31 March 2018 and at 1 April 2018	1,527	_	1,527
Fair value changes	(1,527)	_	(1,527)

At 31 March 2019

Liability Component, classified as financial liabilities at amortised costs

	HK\$'000
At 1 April 2017	70,284
Effective interest expenses	12,147
Interest paid	(3,781)
At 31 March 2018 and at 1 April 2018	78,650
Effective interest expenses	13,075
Interest paid	(3,815)
Repayment	(119,661)
Loss on early redemption	31,751

At 31 March 2019

30. SHARE CAPITAL

	2019	2019		3
	Number of shares	Nominal value <i>HK\$'000</i>	Number of shares	Nominal value HK\$'000
Authorised	2,000,000,000	20,000	2,000,000,000	20,000
Issued and fully paid At the beginning of the reporting period Shares issued upon subscription in	1,644,188,693	16,441	1,461,165,438	14,611
August 2017 <i>(Note (a))</i> Allotment of shares in December 2017	-	-	150,000,000	1,500
(Note (b))	-	_	33,023,255	330
At the end of the reporting period	1,644,188,693	16,441	1,644,188,693	16,441

Note:

- (a) In August 2017, a total number of 150,000,000 ordinary shares were issued via subscription to Gayang (Hong Kong) Co., Limited, a company ultimately controlled by Mr. Yan Dinggui, an executive director of the Company, at a price of HK\$1.25 per share. The Company raised proceeds of approximately RMB165,430,000 (equivalent to approximately HK\$190,000,000) to finance the Group's potential acquisition, investments and business expansion and settle borrowings (including bonds) and interest expenses incurred by the Company. The expenses of approximately HK\$2,832,000 arising from the subscription were recognised in the share premium account of the Company.
- (b) On 5 December 2017, the Company issued 33,023,255 shares of which approximately HK\$330,000 was credited to share capital and the remaining balance of approximately HK\$46,893,000 was credited to share premium account in relation to the settlement of the Third Tranche Consideration for the AE Acquisition (*Note 26*).

All shares issued during the year ended 31 March 2018 ranked pari passu with the existing shares in all respects.

31. RESERVES

31(a) Share premium

Share premium represents the excess of the net proceeds from issuance of the Company's shares over its par value. Under the law of the Cayman Islands and the Company's Articles of Association, it is distributable to the Company's shareholders provided that the Company is able to pay its debts as they fall due in the ordinary course of business.

31(b) Capital reserve

The capital reserve represents the aggregate amount of the nominal value of the registered capital of the companies comprising the Group less consideration paid to acquire the relevant interests, after adjusting the registered capital held by those attributable to the NCI and/or the deemed capital contribution from the former controlling party prior to the listing of the Company's shares on GEM of the Stock Exchange.

31. **RESERVES** (continued)

31(c) Exchange reserve

Exchange reserve of the Group comprises all foreign exchange differences arising from translation of the financial statements of the Group's subsidiaries. The reserve is dealt with in accordance with the accounting policies as set out in Note 3 to the consolidated financial statements.

31(d) Statutory reserve

In accordance with the relevant laws and regulations in Thailand, OCG Thailand is required to appropriate not less than 5% of its net profit to the statutory reserve upon each dividend distribution, until the statutory reserve reaches 10% of its registered authorised capital. The statutory reserve is not available for dividend distribution.

In accordance with the relevant laws and regulations in the PRC and the relevant articles of association of the group entities incorporated in the PRC (the "PRC Subsidiaries"), it is required to appropriate 10% of the annual statutory net profits of the PRC Subsidiaries, after offsetting any prior years' losses as determined under the PRC accounting standards, to the statutory surplus reserve fund before distributing the net profit. When the balance of the statutory surplus reserve fund reaches 50% of the paid-up capital of the PRC subsidiaries, any further appropriation is at the discretion of shareholders. The statutory surplus reserve fund can be used to offset prior years' losses, if any, and may be converted into paid-up capital provided that the remaining balance of the statutory surplus reserve fund after such conversion is no less than 25% of the paid-up capital.

31(e) Fair value reserve (recycling)

The fair value reserve (recycling) represented the cumulative net changes in the fair value of the equity investment listed in Hong Kong classified as available-for-sales financial assets held prior to 31 March 2018.

31(f) Fair value reserve (non-recycling)

Fair value reserve (non-recycling) comprises the accumulated net change in the fair value of financial assets at Designated FVOCI at the end of the reporting period and is dealt with in accordance with the accounting policies adopted.

31(g) Dividend

The Directors do not recommend the payment of a dividend for the years ended 31 March 2019 and 2018.

32. SHARE OPTION SCHEME

On 14 August 2009, the Company adopted a share option scheme (the "Scheme") for the purpose of recognising and motivating the contribution of the eligible persons to the Company and/or any of its subsidiaries and invested entities.

The total number of shares which may be issued upon exercise of all options to be granted under the Scheme and any other schemes must not exceed 10% of the shares in issue at the date of adoption of the Scheme (the "10% Limit") or the date of any shareholders' meeting in refreshing the 10% Limit, if applicable. The total number of the shares issued and to be issued upon exercise of the options granted to a participant under the Scheme (including both exercised and outstanding options) in any 12-month period must not exceed 1% of the shares in issue on the last day of such 12-month period unless approval from the shareholders of the Company in general meeting is obtained with such participant and his/her associates abstaining from voting.

The exercise period of an option under the Scheme will be notified by the Board of Directors to each participant, which shall not exceed 10 years from the date upon which the option is granted. The Scheme does not contain specific provisions on the minimum period during which an option must be held before it can be exercised. Upon acceptance of the option, the eligible person shall pay HK\$1 to the Company by way of consideration for the grant. Subject to the early termination provisions of the Scheme, the Scheme will remain valid for a period of 10 years commencing from 14 August 2009.

The exercise price for shares under the Scheme will be a price determined by the Board of Directors and notified to each grantee and will not be less than the highest of (i) the closing price of the shares as stated in the Stock Exchange's daily quotations sheet on the date of grant, which must be a business day; (ii) the average closing price of the shares as stated in the Stock Exchange's daily quotations sheets for the 5 business days immediately preceding the date of grant and (iii) the nominal value of the shares.

Pursuant to an ordinary resolution passed in Annual General Meeting ("AGM") on 28 September 2018, the refreshment of the 30% limit (the "Refreshment") was proposed and passed by shareholders in AGM. The total number of the shares which may be issued upon exercise of the options to be granted under the Refreshment must not exceed 493,256,608 shares, representing 30% of the issued share capital of the Company as at the date of the AGM approving the Refreshment. No further refreshment was proposed and passed up to the date of the consolidated financial statements.

At the end of the reporting period, options of 493,256,608 (2018: 493,256,608) of the Company, represent 30% (2018: 30%) of its issued share capital, are available for issue.

32. SHARE OPTION SCHEME (continued)

Movements on the number of share options outstanding during the year are as follows:

		Number of	options
	Note	2019	2018
At the beginning of the reporting period Forfeited during the year Lapsed during the year	(i) (ii) (iii)	323,080,000 (15,600,000) (52,000,000)	329,080,000 (6,000,000)
At the end of the reporting period		255,480,000	323,080,000
Weighted average exercise price			
At the beginning of the reporting period		HK\$1.82	HK\$1.80
At the end of the reporting period		HK\$1.86	HK\$1.82
Exercisable		HK\$1.86	HK\$1.82
Weighted average remaining contractual life		1.12 years	2.08 years
Exercisable option at the end of the reporting period		205,320,741	226,253,333
Range of exercise price for option outstanding		HK\$1.55- HK\$2.22	HK\$1.55- HK\$2.22

Note:

 On 19 November 2013, options of 6,000,000 and 2,000,000 shares were granted to Dr. Cao Guoqi and Mr. Fung Weichang respectively, who are executive directors of the Company appointed on 18 September 2013. In addition, options of 7,500,000 shares were granted to the Group's employees and options of 38,500,000 shares were granted to the Group's service providers. The share options were granted under the Scheme to subscribe the Company's ordinary shares at an exercise price of HK\$1.66 per share.

The validity period of the share options is five years from 19 November 2013, subject to the following vesting conditions:

- 11,000,000 share options: vested on 19 November 2013
- 4,500,000 share options: vested on 19 November 2014; and
- 38,500,000 share options: vested on 27 January 2015 which represented the date when the services are provided and certain performance conditions are achieved.
- On 22 September 2014, options of 8,600,000 shares were granted to Mr. Xiong Wensen, who is an executive director of the Company appointed on 3 June 2014. In addition, options of 63,400,000 shares were granted to the Group's employees and service providers. The share options were granted under the Scheme to subscribe the Company's ordinary shares at an exercise price of HK\$1.55 per share. The validity period of the share options is five years from 22 September 2014.

32. SHARE OPTION SCHEME (continued)

Note: (continued)

- (i) *(continued)*
 - On 21 April 2015, options of 103,680,000 shares were granted to certain eligible persons, of which options of 35,000,000 shares were granted to executive directors of the Company, and options of 15,000,000 and 53,680,000 shares were granted to the Group's employees and service providers, respectively. The share options were granted under the Scheme to subscribe the Company's ordinary shares at an exercise price of HK\$2.22 per share. Details of number of share options granted to the Directors are set out below:

Name of executive directors

Number of share options granted

Number of share options granted

Mr. Zhang Huaqiao	20,000,000
Dr. Cao Guoqi	5,000,000
Mr. Xiong Wensen	5,000,000
Mr. Song Xiangping	5,000,000

The validity period of the share options is five years from 21 April 2015, subject to the following vesting conditions:

- 34,560,000 share options: vested on 21 April 2016;
- 34,560,000 share options: vested on 21 April 2017; and
- 34,560,000 share options: vested on 21 April 2018.
- On 1 September 2016, options of 93,400,000 shares were granted to certain eligible persons, of which options of 15,000,000 and 1,400,000 shares were granted to executive directors and an independent non-executive director of the Company, respectively, under the Scheme to subscribe the Company's ordinary shares at an exercise price of HK\$1.68 per share. Details of number of share options granted to the Directors are set out below:

Name of executive directors/independent non-executive director

Mr. Zhang Huaqiao	5,000,000
Dr. Cao Guoqi	10,000,000
Dr. Zhou Jinhunag	1,400,000

The validity period of the share options is five years from 1 September 2016, subject to the following vesting conditions:

- 31,133,333 share options: vested on 1 September 2017; and
- 62,266,667 share options: vested on the 1st day of each month over a period of three years commencing from 1 September 2018 in equal portions.
- (ii) Upon the resignation of Mr. Xiong Wensen on 5 July 2018 and Mr. Fung Weichang on 30 October 2018, executive directors of the Company, 13,600,000 and 2,000,000 share options granted to Mr. Xiong Wensen and Mr. Fung Weichang, to subscribe the Company's ordinary shares at an exercise price ranging from HK\$1.55 to HK\$2.22 and HK\$1.66, respectively, were forfeited.
- (iii) Upon the expiry of the validity period, on 19 November 2018, 6,000,000 share options granted to Dr. Cao Guoqi, an executive director, and options of 7,500,000 shares granted to the Group's employees and options of 38,500,000 shares granted to the Group's service providers, to subscribe the Company's ordinary shares at an exercise price of HK\$1.66 per share were lapsed.

32. SHARE OPTION SCHEME (continued)

<Remark>

The fair value of outstanding share options (i) granted on 22 September 2014, 21 April 2015 and 1 September 2016 and (ii) the fulfillment of the performance conditions on 22 September 2014 and 21 April 2015 are calculated using the Binomial Option Pricing Model, with the following key inputs:

	Date of grant			Date of perf conditions	
	22 September 2014	21 April 2015	1 September 2016	22 September 2014	21 April 2015
	2014	2013	2010	2014	2013
Fair value	HK\$0.4736-	HK\$0.96-	HK\$0.86-	HK\$0.4736	HK\$0.96-
	HK\$0.6959	HK\$1.31	HK\$0.93		HK\$1.24
Share price immediately before the					
grant/fulfilment date	HK\$1.40	HK\$1.99	HK\$1.68	HK\$1.40	HK\$1.99
Share price at grant/fulfillment date	HK\$1.40	HK\$2.20	HK\$1.68	HK\$1.40	HK\$2.20
Exercise price	HK\$1.55	HK\$2.22	HK\$1.68	HK\$1.55	HK\$2.22
Expected volatility	78.34%	77.17%	67.40%	78.34%	77.17%
Risk-free interest rate	0.642%	1.021%	0.631%	0.642%	1.021%
Expected dividends	Nil	Nil	Nil	Nil	Nil
Voluntary exercise boundary multiple	1.60-2.47	1.60-2.47	2.47	1.60	1.60

The expected volatility was determined using the historical volatility of the Company's share prices. The values of above share options vary with different variables of certain subjective assumptions in regards to the limitation of calculation model applied.

In the opinion of the Directors, the fair value of the services provided by the service providers cannot be estimated reliably because those services provided are contingent to the occurrence of certain specific events of the Group without comparable transaction values in the market. Accordingly, the Group measured the services provided by reference to the fair value of the share options granted, at the date of services provided and performance conditions fulfilled on 22 September 2014.

During the year ended 31 March 2019, with reference to the fair value of the share options at grant date, the Group recognised approximately HK\$16,824,000 *(2018: HK\$44,661,000)* as the share-based compensation costs.

Notes to the Consolidated Financial Statements

Year ended 31 March 2019

33. OTHER CASH FLOW INFORMATION

33(a) Cash used in operations

	Note	2019 <i>HK\$'000</i>	2018 <i>HK\$'000</i>
Loss before tax		(297,421)	(356,101)
Share of results of joint ventures		-	(187)
Share of results of associates		(8,665)	30,453
Amortisation	18	18,697	13,850
Depreciation	17	10,536	9,533
(Gain) Loss on disposal of property, plant and			
equipment		(30)	215
Gain on disposal of financial assets at FVPL		(7,112)	—
Gain on disposal of intangible assets		_	(65)
Write-off of property, plant and equipment		1,471	844
Write-off of loan receivables		_	6,989
Write-off of other receivables and deposits		4,338	9,730
Impairment loss on goodwill	16	95,853	73,588
Impairment loss on interests in associates		18,654	67,893
Loss allowance on trade receivables	37(a)(iii)	9,544	_
Loss allowance on loan receivables	37(a)(iii)	29,222	24,770
Fair value gain on derivative financial			
instruments	29	(1,527)	(16,678)
Fair value loss on financial assets at FVPL		_	56,388
Fair value loss on contingent consideration	26	_	20,676
Waiver of contingent consideration	26	(37,766)	_
Loss on early redemption of convertible bonds	29	31,751	_
Loss (Gain) on disposal of subsidiaries	34	9,564	(4,329)
Loss on disposal of equity interests in a joint			
venture	14	29	144
Foreign exchange differences		(418)	10,522
Finance costs		48,365	47,432
Interest income		(2,275)	(2,648)
Share-based compensation costs		16,824	44,661
Changes in working capital:			
Inventories		782	2,256
Restricted funds		38,407	66,633
Trade and other receivables		(103,731)	42,570
Trade and other payables		83,704	(208,557)
Cash used in operations		(41,204)	(59,418)

33(b) Reconciliation of liabilities arising from financing activities

Details of the changes in the Group's liabilities from financing activities are as follows:

				Non-cash changes		
	At 1 April 2018 <i>HK\$'000</i>	Net cash flow <i>HK\$′000</i>	Foreign exchange movement <i>HK\$'000</i>	Redemption of convertible bonds <i>HK\$'000</i>	Effective interest expenses <i>HK\$'000</i>	At 31 March 2019 <i>HK\$'000</i>
Year ended 31 March 2019						
Derivative financial instruments Convertible bonds	1,527 78,650	 (123,476)		(1,527) 31,751	 13,075	_
Other long-term liabilities	1,936	4,434	(35)	_		6,335
	82,113	(119,042)	(35)	30,224	13,075	6,335

Notes to the Consolidated Financial Statements

Year ended 31 March 2019

34. DISPOSAL OF SUBSIDIARIES

The following summarises the consideration and the carrying amount of the assets and liabilities at the date of disposal:

	Vantage Network HK\$'000 <note a=""></note>	Zhejiang Jie Ying HK\$'000 <note b=""></note>	Total HK\$'000
Net assets disposed of			
Property, plant and equipment	—	723	723
Financial assets at Designated FVOCI	23,962	—	23,962
Trade and other receivables	6	8,949	8,955
Bank balances and cash	—	792	792
Trade and other payables	(9,484)	(219)	(9,703)
	14,484	10,245	24,729
Non-controlling interests		(3,586)	(3,586)
	14,484	6,659	21,143
Interest in an associate retained	14,404	(3,164)	(3,164)
Loss on disposal of subsidiaries	(9,484)	(80)	(9,564)
	5,000	3,415	8,415
Net cash flow on disposal of subsidiaries			
Cash consideration received	4,500	3,415	7,915
Cash and cash equivalents disposed of		(792)	(792)
Net inflow of cash and cash equivalents	4,500	2,623	7,123

Notes:

(a) In June 2018, the Group entered into a sales and purchase agreement pursuant to which the Group agreed to transfer its 100% equity interests in Vantage Network, at a consideration of HK\$5,000,000 to certain independent third parties. The principal activity of Vantage Network is investment holding. The disposal transaction was completed on 4 June 2018.

At 31 March 2019, HK\$4,500,000 of the consideration had been received and the remaining unsettled consideration of HK\$500,000 was included in "Deposits, prepayments and other debtors".

(b) In September 2018, the Group entered into the share transfer agreement to dispose of 34.12% equity interests in Zhejiang Jie Ying, at a consideration of RMB3,000,000 (equivalent to approximately HK\$3,415,000) to an independent third party. The principal activities of Zhejiang Jie Ying are leasing of POS machines in the PRC. Zhejiang Jie Ying became associates of the Group upon the completion of disposal transaction on 30 September 2018.

35. CONNECTED AND RELATED PARTY TRANSACTIONS

(a) In addition to the transactions detailed elsewhere in the consolidated financial statements, during the year, the Group had following transactions with related parties:

Related party relationship	Nature of transaction	2019 <i>HK\$'000</i>	2018 <i>HK\$'000</i>
Associates	Cost of services Sales of POS machines Service fee income of POS	2,679 452	342 326
	machines Purchase of POS machines	2,159 —	1,235 494
Related companies controlled by a director, Mr. Yan Dinggui	Service fee income of internet payment	2,327	1,471
	Prestige benefit card income	389	

(b) Details of the remuneration for key management personnel are set out in Note 8(c) to the consolidated financial statements.

36. COMMITMENTS

Commitments under operating leases

The Group leases a number of office premises under operating leases, which typically run for a period ranged from 1 to 4 years. None of the leases includes contingent rentals.

At the end of the reporting period, the Group had total future minimum lease payments under non-cancellable operating leases, which are payable as follows:

	2019 <i>HK\$'000</i>	2018 HK\$′000
Within one year In the second to fifth years inclusive	7,452 7,432	14,960 20,346
	14,884	35,306

Capital expenditure commitments

	2019 <i>HK\$'000</i>	2018 <i>HK\$'000</i>
Contracted but not provided for, net of deposits paid: Acquisition of equity interests in an associate Acquisition of intangible assets in respect of further developing the acquiring host system and extending the payment processing services to cover other payment	14,006	15,000
network associations*	3,985	_
	17,991	15,000

Deposits paid in respect of such intangible assets was recorded as part of other receivables as set out in Note 22 to the consolidated financial statements.

37. FINANCIAL INSTRUMENTS

(a) Financial risk management objectives and policies

The Group's principal financial instruments comprise of financial assets at FVPL, restricted funds, other investments, cash and bank balances, other long-term liabilities, contingent consideration, derivative financial instruments, bonds payables and convertible bonds. The main purpose of these financial instruments is to raise and maintain finance for the Group's operations. The Group has various other financial instruments such as trade and other receivables and trade and other payables, which arise directly from its business activities.

The main risks arising from the Group's financial instruments are (i) foreign currency risk, (ii) interest rate risk, (iii) credit risk and (iv) liquidity risk. The Directors meet regularly and cooperate closely with key management to identify and evaluate risks and generally adopt conservative strategies on the risk management and limit the Group's exposure to these risks to a minimum as follows:

(i) Foreign currency risk

The Group mainly operates in Hong Kong, the PRC and Thailand with majority of business transactions being denominated and settled in HK\$, RMB, US\$ and Baht.

Certain financial assets of the Group are denominated in currencies other than the functional currency of the respective group entities and therefore, exposed to foreign currency risk. The carrying amounts of those financial assets are analysed as follows:

Financial assets	2019 <i>HK\$′000</i>	2018 HK\$′000
US\$	42,657	42,311

The Group's trade receivables arising from the operation of the merchant acquiring business in Thailand are mainly denominated in US\$. The management monitors the related foreign currency risk exposure closely on daily basis and, pursuant to a written foreign currency hedging policy as approved by the management, the Group would only enter into foreign currency forward contracts should needs arise. At 31 March 2019, the Group had outstanding foreign currency forward contracts for the exchange of US\$ with Baht of US\$5,400,000 (equivalent to approximately HK\$42,386,000) (2018: US\$6,000,000 (equivalent to approximately HK\$47,090,000)). Considered the short contract period, no material fair value gain or loss has been recognised for the unrealised foreign currency forward contracts.

In addition, as detailed in Note 23 and Note 24 to the consolidated financial statements, part of the restricted and unrestricted bank balances and cash are denominated either in RMB or Baht. The conversion of RMB and Baht into foreign currencies, including HK\$, is subject to the rules and regulations of foreign exchange control promulgated by the PRC and Thailand government, respectively.

37. FINANCIAL INSTRUMENTS (continued)

(a) Financial risk management objectives and policies (continued)

(i) Foreign currency risk (continued)

At the end of the reporting period, the following table indicates the approximate change in the Group's loss before tax if exchange rate of US\$ had changed against the functional currencies of the respective group entities by 5% (2018: 5%) and all other variables were held constant:

	2019	2018
	HK\$'000	HK\$'000
US\$	2,133	2,116

The sensitivity analysis has been determined assuming that the change in foreign exchange rate had occurred at the end of the reporting period and had been applied to each of the Group's exposure to currency risk for financial instruments in existence at that date, and that all other variables, in particular interest rates, remain constant.

The stated changes represent management's assessment of reasonably possible changes in foreign exchange rates over the year until the end of the next reporting period.

(ii) Interest rate risk

The Group's exposure to market risk for changes in interest rates is related primarily to its interest-bearing financial assets including certain other investments, restricted funds and cash and bank balances.

At the end of the reporting period, if interest rates had been 50 basis points higher/lower and all other variables were held constant, the Group's loss before tax for the year would have been approximately HK\$3,237,000 (2018: HK\$3,599,000) lower/higher.

The Group's sensitivity to interest rates would change in the same direction as the changes in its interest-bearing balances of financial assets as mentioned above.

The sensitivity analysis above has been determined assuming that the change in interest rates had occurred throughout the reporting period and had been applied to the exposure to interest rate risk for the average balances of the interest-bearing financial assets in existence during the reporting period. The 50 basis point increase or decrease represents management's assessment of a reasonably possible change in interest rates.

37. FINANCIAL INSTRUMENTS (continued)

(a) Financial risk management objectives and policies (continued)

(iii) Credit risk

The carrying amount of financial assets recognised on the consolidated statement of financial position, which is net of impairment losses, represents the Group's exposure to credit risk without taking into account the value of any collateral held or other credit enhancements.

Trade receivables

The Group trades only with recognised and creditworthy third parties. It is the Group's policy that all customers who wish to trade on credit terms are subject to credit verification procedures. The Group limits its exposure to credit risk from trade receivables by establishing a maximum payment period of three months.

The Group's exposure to credit risk is influenced mainly by the individual characteristics of each customer. The default risk of the industry and country in which customers operate also has an influence on credit risk but to a lesser extent. Credit quality of a customer is assessed based on an extensive credit rating and individual credit limit assessment which is mainly based on the Group's own trading records.

At 31 March 2019

The Group's customer base consists of a wide range of clients and the trade receivables are categorised by common risk characteristics that are representative of the customers' abilities to pay all amounts due in accordance with the contractual terms. The Group applies a simplified approach in calculating ECL for trade receivables and recognises a loss allowance based on lifetime ECL at each reporting date and has established a provision matrix that is based on its historical credit loss experience, adjusted for forward-looking factors specific to the debtors and the economic environment. The expected loss rate used in the provision matrix is calculated for each category based on historical observed loss rates over the expected life of the trade receivables and adjusted for current and forward-looking factors to reflect differences between economic conditions during the period over which the historical data has been collected, current conditions and the Group's estimate on future economic conditions over the expected lives of the receivables.

37. FINANCIAL INSTRUMENTS (continued)

(a) Financial risk management objectives and policies (continued)

(iii) Credit risk (continued)

Trade receivables (continued)

At 31 March 2019 (continued)

The information about the exposure to credit risk and ECL for trade receivables using a provision matrix at 31 March 2019 is summarised below.

	Expected loss rate %	Gross carrying amount HK\$'000	Loss allowance HK\$'000	Net carrying amount HK\$'000	Credit- impaired
Not past due Past due:	_	49,739	_	49,739	No
Less than 1 month 1 month to 3 months 3 months to 6 months Over 6 months	 19%	5,552 5,929 90 49,953	(9,534)	5,552 5,929 90 40,419	No No No
		111,263	(9,534)	101,729	

At 31 March 2019, the Group recognised loss allowance of approximately HK\$9,534,000 *(2018: Nil)* on the trade receivables. The movement in the loss allowance for trade receivables during the year is summarised below.

	2019 <i>HK\$'000</i>	2018 <i>HK\$'000</i>
At the beginning of the reporting period	-	_
Increase in allowance Exchange realignments	9,544 (10)	_
At the end of the reporting period	9,534	

The management of the Group considered the ECL of trade receivables balance at 31 March 2018 was insignificant after taking into account of the provision matrix. At 31 March 2019, due to the increase in balances past due over 6 months, loss allowance was resulted. There was no change in the estimation techniques or significant assumptions made during the year.

At 31 March 2018

Included in the Group's trade receivables balance at 31 March 2018 were trade receivables with a carrying amount of approximately HK\$44,595,000, which were past due as at 31 March 2018 but which the Group had not impaired as there had not been any significant changes in credit quality and the Directors believed that the amounts would be fully receivable.

Receivables that were neither past due nor impaired at 31 March 2018 related to a wide range of customers for whom there was no history of default.

The Group does not hold any collateral over trade receivables as at 31 March 2019 (2018: Nil).

37. FINANCIAL INSTRUMENTS (continued)

(a) Financial risk management objectives and policies (continued)

(iii) Credit risk (continued)

Loan receivables

The Group's loan receivables by geographical location are concentrated to debtors in the PRC and are influenced mainly by the individual characteristic of each customer. The Group has set up internal policies in determination of credit limits, credit approvals and other monitoring procedures to ensure that the follow-up action is taken to recover the overdue loan.

The Group's customer base consists of a wide range of loan receivables are categorised by common risk characteristics that are representative of the customers' abilities to pay all amounts due in accordance with the contractual terms. In estimating the ECL and in determining whether there is a significant increase in credit risk since initial recognition and whether the financial asset is credit-impaired, the Group has taken into account the historical actual credit loss experience for the borrowers and adjusted for forward-looking factors that are specific to the debtors and general economic conditions of the industry in which the counterparties operate, in estimating the probability of default of these financial assets, as well as the loss upon default in each case. There was no change in the estimation techniques or significant assumptions made during the year.

The information about the ECL for the loan receivables as at 31 March 2019 is summarised below. The gross carrying amounts of the financial assets, by credit risk rating grades, are as follows:

Internal credit rating	Gross carrying amount HK\$'000	ECL	Loss allowance HK\$'000	Net carrying amount HK\$'000
Performing <i>(Note i)</i> Underperforming	180,497	12-month	—	180,497
(Note ii)	69,565	Lifetime _	(37,515)	32,050
	250,062	-	(37,515)	212,547

Note:

- Performing (normal credit quality) refers to the loans that have not had a significant increase in credit risk and ECL in the next 12 months will be recognised;
- (ii) Underperforming (significant increase in credit risk) refers to the loans that have had a significant increase in credit risk and for which the lifetime ECL will be recognised.

At 31 March 2018

Loan receivables that were past due but not impaired as at 31 March 2018 relate to borrowers that have good track record with the Group. Based on past experience, the Directors are of the opinion that no impairment is necessary in respect of these balances as there has not been significant change in credit quality of the borrowers and the balances are still considered fully recoverable.

Loan receivables that were neither past due nor impaired as at 31 March 2018 related to a wide range of borrowers for whom there was no recent history of default.

37. FINANCIAL INSTRUMENTS (continued)

(a) Financial risk management objectives and policies (continued)

(iii) Credit risk (continued)

Loan receivables (continued)

At 31 March 2019, the Group recognised loss allowance of approximately HK\$37,515,000 (2018: HK\$8,934,000) on the loan receivables. The movements in the loss allowance for loan receivables is summarised below. The comparative amounts represent the loss allowance for impairment losses recognised under HKAS 39.

	2019 <i>HK\$'000</i>	2018 <i>HK\$'000</i>
At the beginning of the reporting period Impairment loss Write-off Exchange realignments	8,934 29,222 — (641)	531 24,770 (16,892) 525
At the end of the reporting period	37,515	8,934

At 31 March 2019, due to the increase in balances past due over 6 months and the increase in the expected loss rate, additional loss allowance was resulted.

At the end of the reporting period, the Group had a concentration of credit risk as 14% (2018: 12%) and 26% (2018: 38%) of the total trade and loan receivables was due from the Group's largest debtors and the five largest debtors, respectively.

Other receivables

The Group considers that other receivables have low credit risk based on the debtors' strong capacity to meet its contractual cash flow obligations in the near term and low risk of default, therefore, the credit risk associated with other receivables is minimal. No loss allowance is recognised based on the measurement on 12-month ECL.

In estimating the ECL the Group has taken into account the financial position of the counterparties by reference to, among others, their management or audited accounts and available press information, adjusted for forward-looking factors that are specific to the counterparties and general economic conditions of the industry in which the counterparties operate, in estimating the probability of default of these financial assets, as well as the loss upon default. The management of the Group considers the ECL of the other receivables to be insignificant after taking into account the financial position and credit quality of the counterparties.

Restricted funds and bank balances and cash

The management considers the credit risk on restricted funds and bank balances and cash is minimal because the counterparties are authorised financial institutions with high credit-ratings assigned by international credit-rating agencies and state-owned banks with good reputation.

None of the Group's financial assets are securitised by collateral or other credit enhancements at the end of the reporting period.

37. FINANCIAL INSTRUMENTS (continued)

(a) Financial risk management objectives and policies (continued)

(iv) Liquidity risk

Management of the Group aims at maintaining sufficient level of cash and cash equivalents to finance the Group's operations and expected expansion. The Group's primary cash requirements include payments for operating expenses and additions or upgrades of property, plant and equipment and intangible assets. The Group finances its working capital requirements mainly by the funds generated from operations, public fund raisings and inception of interest-bearing borrowings (if any).

The Group's financial liabilities at the end of the reporting period based on contractual undiscounted payments are summarised below:

	Within one year or on demand HK\$'000	After one year but within two years HK\$'000	Upon winding up of OCG Thailand <remark 1=""> HK\$'000</remark>	Total <i>HK\$'000</i>
At 31 March 2019 Non-derivative financial liabilities		11.40000	1114 000	1114 000
Trade and other payables Bonds payables Other long-term liabilities	451,269 383,346		-	451,269 383,346
<remark 2=""></remark>	-	-	6,335	6,335
	834,615	_	6,335	840,950
At 31 March 2018 Non-derivative financial liabilities	E10 467			E10 457
Trade and other payables Bonds payables	519,457 33,480	 383,811		519,457 417,291
Convertible bonds Other long-term liabilities	3,720	94,426	_	98,146
<remark 2=""> Contingent consideration</remark>	37,766		1,936	1,936 37,766
	594,423	478,237	1,936	1,074,596
Derivative financial instruments	1,527	_	_	1,527
	595,950	478,237	1,936	1,076,123

37. FINANCIAL INSTRUMENTS (continued)

(a) Financial risk management objectives and policies (continued)

(iv) Liquidity risk (continued)

<Remark 1>

In case of the winding up of OCG Thailand, the holder of preference shares has the right to the distribution of the residual assets of OCG Thailand prior to the ordinary shares, but limited to the paid up amount of the preference shares.

<Remark 2>

The estimated annual finance cost of other long-term liabilities approximates to Baht 727,000 (equivalent to approximately HK\$178,000) (2018: Baht 727,000 (equivalent to approximately HK\$172,000)), which is not included in the above summary.

(b) Categories of financial instruments

Categories of financial instruments of the Group are set out as follows:

	Note	2019 <i>HK\$'000</i>	2018 <i>HK\$'000</i>
Financial assets Available-for-sales financial assets measured at fair value:			24 425
Equity investments listed in Hong Kong			34,425
Available-for-sales financial assets measured at cost:			
Principal unguaranteed funds		_	81
Financial assets at FVPL: Equity investments listed in Hong Kong		_	83,312
Financial assets at amortised cost Loans and receivables	(a) (a)	951,488 —	 1,186,027
Financial liabilities Financial liabilities measured at amortised cost	(b)	829,937	975,581
Financial liabilities at FVPL: Derivative financial instruments		_	1,527

Notes:

(a) Financial assets at amortised cost/loans and receivables include trade and other receivables, restricted funds and cash and bank balances.

(b) Financial liabilities at amortised cost include trade and other payables, bonds payables, convertible bonds and other long-term liabilities.

38. FAIR VALUE MEASUREMENTS

The following presents the assets and liabilities measured at fair value or required to disclose their fair value in these financial statements on a recurring basis across the three levels of the fair value hierarchy defined in HKFRS 13, "*Fair Value Measurement*" with the fair value measurement categorised in its entirety based on the lowest level input that is significant to the entire measurement. The levels of inputs are defined as follows:

- Level 1 (highest level): quoted prices (unadjusted) in active markets for identical assets or liabilities that the Group can access at the measurement date;
- Level 2: inputs other than quoted prices included within Level 1 that are observable for the asset or liability, either directly or indirectly;
- Level 3 (lowest level): unobservable inputs for the asset or liability.

(i) Assets and liabilities measured at fair value

	Level 1		
	2019 <i>HK\$′000</i>	2018 <i>HK\$'000</i>	
Available-for-sale financial assets at fair valueEquity investments listed in Hong Kong (Note 19)	_	34,425	
Financial assets at FVPL Equity investments listed in Hong Kong (Note 20) 	_	83,312	
	_	117,737	

	Lev	el 2
	2019	2018
	HK\$'000	HK\$'000
Financial liabilities measured at fair value		
Derivative financial instruments (Note 29)	-	1,527

During the years ended 31 March 2019 and 2018, there were no transfer between Level 1 and Level 2 fair value measurements, and no transfers into and out of Level 3 fair value measurements.

Valuation techniques and inputs used in Level 2 fair value measurements

The fair value of derivative financial instruments in Level 2 is calculated using binomial option pricing model. The fair value is determined based on main inputs of the quoted market price, observable dividend yields and volatility of the underlying listed equities investments and in consideration of contract terms, including the exercise price and maturity date.

(ii) Assets and liabilities not measured at fair value

The carrying amounts of financial assets and liabilities not measured at fair value are carried at amounts not materially different from their fair values at 31 March 2019 and 2018.

39. CAPITAL MANAGEMENT

The objectives of the Group's capital management are to safeguard its ability to continue as a going concern in order to provide returns for shareholders and benefits for other stakeholders, to maintain an optimal capital structure to reduce the cost of capital and to support the Group's stability and growth. The Directors consider the total equity as disclosed in the consolidated statement of financial position as the Group's capital.

The Group actively and regularly reviews and manages its capital structure to ensure optimal capital structure and shareholder returns, taking into consideration the future capital requirements of the Group. In order to maintain or adjust the capital structure, the Group may adjust the amount of dividends paid to shareholders, issue new shares or return capital to shareholders. No changes were made in the objectives, policies or processes during the years ended 31 March 2019 and 2018.

40. OTHER AND SUBSEQUENT EVENTS

On 23 November 2016, Qijun Information Technology entered into a subscription agreement with廣 州盈通電子科技有限公司 (Guangzhou Yingtong Electronic Technology Limited*, "Yingtong Electronic Technology"), a company registered in the PRC, and an independent third party, pursuant to which Qijun Information Technology agreed to subscribe 23.08% of the enlarged issued share capital of 廣 州盈通信息科技有限公司 (Guangzhou Yingtong Information Technology Limited*, "Yingtong Information Technology"), a wholly owned subsidiary of Yingtong Electronic Technology, for a consideration of RMB15 million (equivalent to approximately HK\$18.8 million). The principal activity of Yingtong Information Technology is provision of system development services. At 31 March 2019, a deposit of RMB3 million (equivalent to approximately HK\$3.5 million) (2018: RMB3 million (equivalent to approximately HK\$3.8 million)) had been paid and was included in "Deposits on investments" as set out in Note 22(c) to the consolidated financial statements. Upon completion of the transaction, the Group will hold 23.08% equity interests in Yingtong Information Technology. Yingtong Information Technology will become an associate of the Group. The transaction is not yet completed at the date of authorisation of the consolidated financial statements.

* English translation for identification purpose only.

41. STATEMENT OF FINANCIAL POSITION OF THE COMPANY

	Note	2019 <i>HK\$′000</i>	2018 <i>HK\$'000</i>
Non-current assets			
Interests in subsidiaries		1,280,518	1,866,467
Property, plant and equipment		38	116
		1,280,556	1,866,583
Current assets			
Other receivables		2,845	2,647
Cash and bank balances		455	599
		3,300	3,246
Current liabilities Bonds payables		371,406	
Other payables		13,095	
		13,033	3,110
		384,501	9,118
Net current liabilities		(381,201)	(5,872)
Non-current liabilities			
Derivative financial instruments		-	1,527
Bonds payables		-	369,773
Convertible bonds		-	78,650
		-	449,950
NET ASSETS		899,355	1,410,761
Capital and reserves			
Share capital	30	16,441	16,441
Reserves	41(a)	882,914	1,394,320
TOTAL EQUITY		899,355	1,410,761

The statement of financial position was approved and authorised for issue by the Board of Directors on 28 June 2019 and signed on its behalf by

Cao Guoqi Director **Yan Dinggui** Director

41. STATEMENT OF FINANCIAL POSITION OF THE COMPANY (continued)

(a) Movements of the reserves

	Note	Share premium HK\$'000 (Note 31(a))	Share option reserve HK\$'000 (Note 32)	Accumulated losses HK\$'000	Total HK\$'000
At 1 April 2017		1,329,806	192,747	(309,243)	1,213,310
Loss for the year and total comprehensive expenses for the year		_	_	(96,212)	(96,212)
Transactions with owners: Contribution and distribution Recognition of share-based compensation costs Forfeiture of share options Shares issued upon			44,661 (2,571)	 2,571	44,661 —
subscription in August 2017 Consideration shares issued in December 2017 for fulfillment of	30(a)	185,668	_	_	185,668
performance target	30(b)	46,893	_		46,893
Total transactions with owners		232,561	42,090	2,571	277,222
At 31 March 2018		1,562,367	234,837	(402,884)	1,394,320
At 1 April 2018		1,562,367	234,837	(402,884)	1,394,320
Loss for the year and total comprehensive expenses for the year		_	_	(528,230)	(528,230)
Transactions with owners: <i>Contribution and distribution</i> Recognition of share-based compensation costs Forfeiture of share options Lapse od share options	32 32(ii) 32(iii)		16,824 (11,853) (23,938)		16,824
Total transactions with owners	- 1	_	(18,967)	35,791	16,824
At 31 March 2019		1,562,367	215,870	(895,323)	882,914

At the end of the reporting period, other than share premium as stated in Note 31(a) to the consolidated financial statements, no other distributable reserve is available for distribution to shareholders by the Company.

Financial Summary

A summary of the Group's results for the last five financial years and the assets and liabilities of the Group as at 31 March 2019, 2018, 2017, 2016 and 2015, as extracted from the published audited financial statements for the years ended 31 March 2019, 31 March 2018, 31 March 2017, 31 March 2016 and 31 March 2015, is set out below. The amounts as set out in this financial summary are prepared as if the current structure of the Group had been in existence throughout the years presented.

	2019 <i>HK\$'000</i>	2018 <i>HK\$'000</i>	2017 <i>HK\$'000</i>	2016 <i>HK\$'000</i>	2015 <i>HK\$'000</i>
RESULTS					
Revenue	629,437	598,482	489,121	598,300	333,388
Cost of services rendered and cost of goods sold	(501,471)	(363,821)	(268,071)	(394,074)	(270,289)
Gross profit Other income General administrative expenses Selling and distribution costs Finance costs Waiver of contingent consideration Loss on early redemption of convertible	127,966 10,527 (257,116) (29,652) (48,365) 37,766	234,661 11,837 (266,457) (60,762) (47,432)	221,050 1,881 (234,837) (52,149) (31,095) –	204,226 2,553 (176,810) (38,129) (10,601) –	63,099 858 (113,972) (7,522) (2,534) –
bonds Fair value loss on contingent consideration	(31,751) –	_ (20,676)	(5,763)	_ (32,187)	
Fair value gain on derivative financial instruments	1,527	16,678	8,617	_	_
Fair value (loss) gain on financial assets at FVPL (Loss) Gain on disposal of subsidiaries Gain on disposal of financial assets at FVPL	_ (9,564) 7,112	(56,388) 4,329 –	(68,580) 570 –	139,700 _ _	- - -
Loss on disposal of equity interests in a joint venture Gain on disposal of equity interests in	(29)	(144)	_	-	-
an associate Impairment loss on goodwill Impairment loss on interests in associates Share of results of joint ventures Share of results of associates	_ (95,853) (18,654) _ 8,665	(73,588) (67,893) 187 (30,453)	(988) - 265 (1,874)	48 - - 6 (991)	– – (1,167) (1,519)
(Loss) Profit before taxation	(297,421)	(356,101)	(162,903)	87,815	(62,757)
Income tax expenses	(10,121)	(8,353)	(9,817)	(17,384)	(7,740)
(Loss) Profit for the year	(307,542)	(364,454)	(172,720)	70,431	(70,497)
Attributable to:					
Equity holders of the Company Non-controlling interests	(308,140) 598	(361,229) (3,225)	(174,396) 1,676	63,820 6,611	(78,232) 7,735
	(307,542)	(364,454)	(172,720)	70,431	(70,497)
ASSETS AND LIABILITIES					
Total assets Total liabilities	1,883,719 (847,497)	2,432,613 (1,030,856)	2,351,152 (1,055,490)	2,183,472 (793,698)	1,483,749 (889,381)
Net assets	1,036,222	1,401,757	1,295,662	1,389,774	584,368