Hong Kong Exchanges and Clearing Limited and The Stock Exchange of Hong Kong Limited take no responsibility for the contents of this announcement, make no representation as to its accuracy or completeness and expressly disclaim any liability whatsoever for any loss howsoever arising from or in reliance upon the whole or any part of the contents of this announcement.



中國太平洋保險(集團)股份有限公司 CHINA PACIFIC INSURANCE (GROUP) CO., LTD.

(A joint stock company incorporated in the People's Republic of China with limited liability)

(Stock Code: 02601)

Overseas Regulatory Announcement

This overseas regulatory announcement is made pursuant to Rule 13.10B of the Rules Governing the Listing of Securities on The Stock Exchange of Hong Kong Limited.

The announcement is attached hereof for information purpose only.

By Order of the Board
China Pacific Insurance (Group) Co., Ltd.
KONG Qingwei
Chairman

Hong Kong, 26 August 2019

As at the date of this announcement, the Executive Directors of the Company are Mr. KONG Qingwei and Mr. HE Qing; the Non-executive Directors of the Company are Mr. WANG Tayu, Mr. KONG Xiangqing, Ms. SUN Xiaoning, Mr. WU Junhao, Mr. LI Qiqiang, Mr. CHEN Xuanmin and Mr. HUANG Dinan; and the Independent Non-executive Directors of the Company are Mr. BAI Wei, Mr. LEE Ka Sze, Carmelo, Mr. CHEN Jizhong, Ms. LAM Tyng Yhi, Elizabeth and Mr. GAO Shanwen.

* *Note:* The appointment of Mr. LI Qiqiang is subject to approval by China Banking and Insurance Regulatory Commission.

2019 Interim Results Presentation China Pacific Insurance (Group) Co., Ltd.

August 27, 2019



Disclaimer

- These materials are for information purposes only and do not constitute or form part of an offer or invitation to sell or issue or the solicitation of an offer or invitation to buy or subscribe for securities of China Pacific Insurance (Group) Co., Ltd. (the "Company") or any holding company or any of its subsidiaries in any jurisdiction. No part of these materials shall form the basis of or be relied upon in connection with any contract or commitment whatsoever.
- The information contained in these materials has not been independently verified. No representation or warranty expressed or implied is made as to, and no reliance should be placed on, the fairness, accuracy, completeness or correctness of such information or opinions contained herein. The information and opinions contained in these materials are provided as of the date of the presentation, are subject to change without notice and will not be updated or otherwise revised to reflect any developments, which may occur after the date of the presentation. The Company nor any of its respective affiliates or any of its directors, officers, employees, advisers or representatives shall have any liability whatsoever (in negligence or otherwise) for any loss howsoever arising from any information contained or presented in these materials or otherwise arising in connection with these materials.
- These materials contain statements that reflect the Company's current beliefs and expectations about the future as of the respective dates indicated herein. These forward-looking statements are based on a number of assumptions about the Company's operations and factors beyond the Company's control and are subject to significant risks and uncertainties, and, accordingly, actual results may differ materially from these forward-looking statements. You should not place undue reliance on any forward-looking information. The Company assumes no obligations to update or otherwise revise these forward-looking statements for new information, events or circumstances that occur subsequent to such dates.

In the first half of 2019, on the one hand, we pursued steady development in the new economic cycle, and delivered solid business results. On the other hand, we pressed ahead with Transformation 2.0 in a bid to enhance capabilities for long-term growth.



Solid business performance

(unit: RMB yuan)













Note: The group net profit is based on figures attributable to shareholders of the parent company.



Supported national strategies and fulfilled corporate responsibility



 Supported the Yangtze River Delta Region Integration Initiative, and particularly the Demonstration Zone for Green and Integrated Development of the Yangtze River Delta, the New Shanghai Free Trade Zone, the Science and Technology Center and the Rural Areas Invigoration Initiative. As a long-term institutional investor, we vigorously supported infrastructural projects in transport and energy in central and western China.





 Intensified efforts in green financing, liability insurance against environment pollution to 2,253 firms across the country, with total sum assured over RMB2.462 billion



 Signed a co-operation agreement with China International Import Expo, officially designated as sponsor and insurance provider.

- Put in place long-term mechanisms to fight poverty with our own characteristics, combining poverty alleviation and poverty prevention.
- Covered over 5.98 million documented impoverished households via various programs, and a total of RMB2.32 trillion in sum assured to the poverty-stricken areas. "Fangpinbao" anti-poverty insurance program and the "Rainbow" e-commerce platform helped to make a difference.





"Insurance products + service" showing initial success



CPIC Home

- Launched an experience center and a retirement community in Hangzhou, after substantial progress in Chengdu and Dali, with deployment in elderly care sector taking shape.
- Joined hands with ORPEA, leveraging its expertise in premium elderly care and foster brand as a top-notch elderly care operator in China.





Taibao Lanben

 Provides integrated solutions spanning the whole process of hospital visits, bringing convenience and easier access to our customers.

Health counselling

Advance payment of medical bills

Green channel for terminal illnesses

Physical checks

Genetic screening

.....



Increased collaboration to drive value growth



Governments & Companies

- The number of customers which have entered into strategic partnership with us increased by 25% from the end of 2018. So far we have formed strategic partnership with 58% of China's provincial and municipal governments.
- Strategic partnerships boosted rapid development of agricultural insurance, government-sponsored critical illness programs, third-party administration of social medical insurance and product liability insurance for hightech equipment.
- Have been selected as occupational annuity manager of all the 25 provincial/municipal governments which started the bidding process.
- Became China's 2nd insurer with business license of agricultural insurance in all administrative regions of the country.



Auto Premium Cross-sold by Life Agents
(unit: RMB million)



Penetration of Long-term Life Insurance Customers by Short-term Medical Insurance





Digital empowerment continuously improved operational efficiency



Established Net Promoter
 Score platform, putting in place
 a closed-loop management
 mechanism of customer
 experience for CPIC Life and
 CPIC P/C.

Empowerment by Agency Channel App

- Supports a variety of functions, like customer relationships management, assistance in claims handling, training, real-time sales performance inquiry, and team management.
- Monthly average number of active users reached 640,000.

Enhancement of On-line Auto Insurance Claims Handling

- Number of on-line processed claims cases 520,000, an increase of 58%.
- Customers may process claims by uploading photos or video steaming, and may receive the payment in a minimum of 15 minutes.

Upgrade of E-agricultural System

- China's first brand for agricultural insurance.
- Database of crop insurance: smart delineation of farm-land boundaries, achieving digitalized land patches management, improving the verification efficiency by over 50%.
- Biometric identification platform for livestock insurance: supporting biometric identification, head counting and automatic weight reading.



Outlook

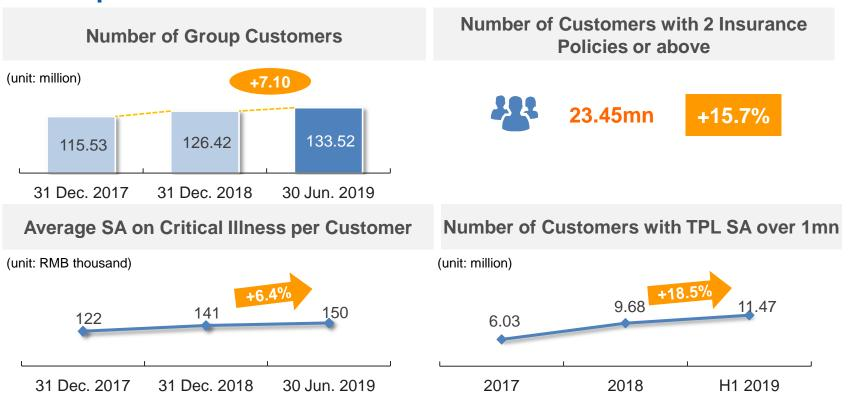
2019 is a year for Transformation to overcome difficulties

- ◆ Push forward in an all-around way the development model of insurance products + services, making service our differentiating competitiveness.
- Accelerate the establishment of a new model for the agency channel, focusing on agent productivity and income to achieve a shift of value growth drivers.
- Optimize resource allocation for renewal business to improve retention of high quality auto insurance customers, boosting the establishment of a high quality growth mode for the business.
- ◆ Enhance asset liability management, step up Group capabilities in integrated investment research, risk control and portfolio allocation.
- ◆ Establish mechanism for agile response, so that digitalization can empower the front-line business.
- ◆ Continue to deepen the model of collaborative development, and in particular, enhance collaboration at the grass-root levels, so as to translate the model into tangible value growth.



Performance Analysis

Group customers continued to grow, with steady increase in level of protection



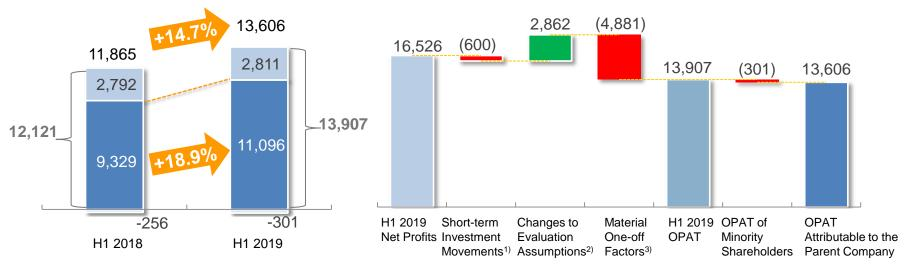
Note: The number of Group customers refers to the number of applicants and insureds who hold at least one insurance policy within the insurance period issued by one or any of CPIC subsidiaries as at the end of the reporting period. In the event that the applicants and insureds are the same person, they shall be deemed as one customer.

Group OPAT RMB13.606bn, an increase of 14.7%



- Life Insurance
- Others and Consolidation Cancelling-out
- **OPAT Attributable to Minority Shareholders**

OPAT = Net Profits - Short-term Investment Movements -Changes to Evaluation Assumptions – Material One-off Factors



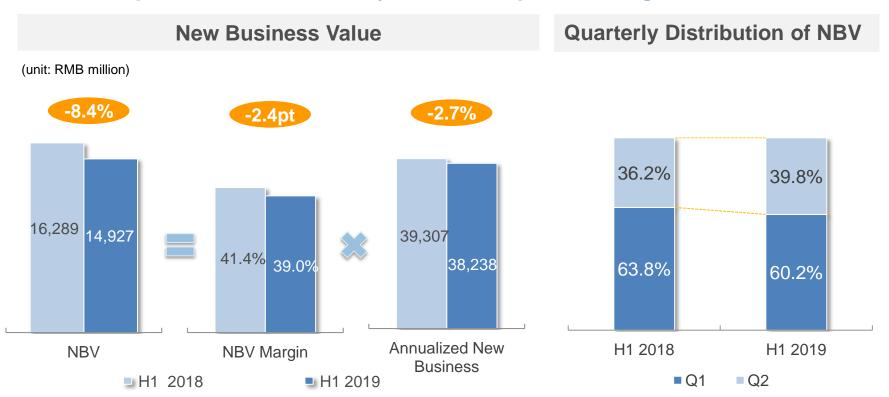
Notes:

- 1) Short-term investment movements refer to the difference between life insurance actual investment income and long-term investment assumption (5%), while adjusting for ensuing changes to liabilities on insurance and investment contracts, and considering the impact of corporate income tax.
- 2) Changes to evaluation assumptions are based on amounts arising from accounting estimates changes, considering the impact of corporate income tax.

 3) Material one-off factors for the first half of 2019 refer to the tax rebate of RMB4.881bn from 2018; OPAT for H1 2018 was adjusted retrospectively for new tax policy.

Life business (1/4)

NBV under pressure, with recovery in second quarter and growth more balanced





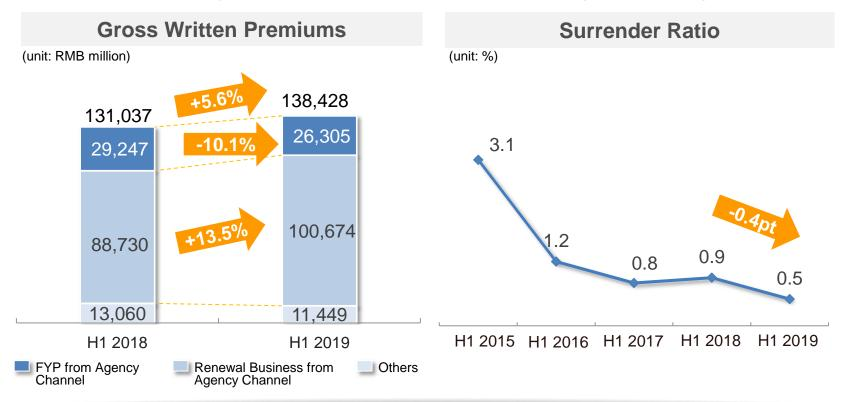
Life business (2/4) Sustained growth of residual margin

Residual Margin (unit: RMB million) 315,460 285,405 228,370 172,600 31 Dec. 2016 31 Dec. 2017 31 Dec. 2018 30 Jun. 2019



Life business (3/4)

Premiums driven by renewals, with business quality at healthy levels

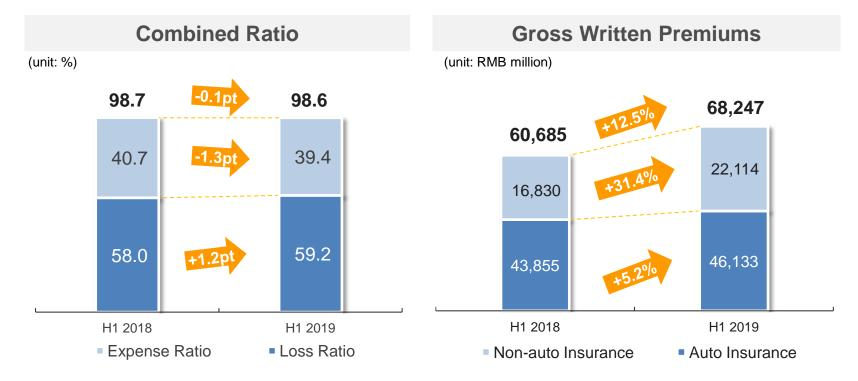




Life business (4/4) Core sales force maintained stability

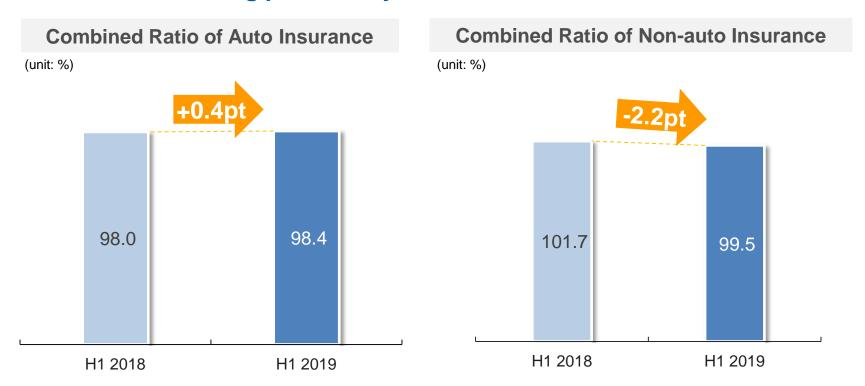


Property and casualty insurance (1/3) Combined ratio stable, with rapid top-line growth



Property and casualty insurance (2/3)

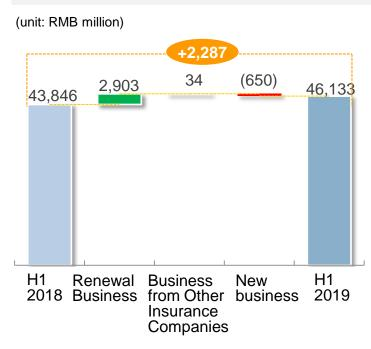
Achieved underwriting profitability for both auto and non-auto business



Property and casualty insurance (3/3)

Auto insurance driven by renewal business and non-auto by emerging lines





Agricultural Insurance

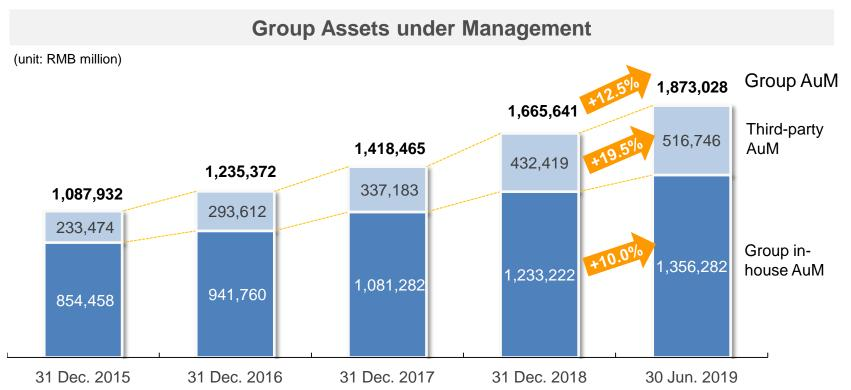
- Innovated products, transitioning from cost indemnity to income protection
- CPIC P/C and Anxin Agricultural combined realized primary insurance premiums of RMB4.308bn, a growth of 43.6%, with steady increase in market share

Guarantee Insurance

- Rapid growth based on effective risk control. Personal lines accounted for over 80%, with stable business quality on the back of continued improvement in the risk control systems and enhanced anti-fraud and credit risk management capabilities
- Reported RMB2.608bn in GWPs, up 47.0%



Asset management (1/4) Steady increase in Group AuM, with improved market competitiveness





Asset management (2/4) Continued to optimize strategic asset allocation

Group in-house investment portfolio	30 Jun. 2019 (%)	Change (pt)
Fixed income investments	82.6	(0.5)
Bonds	43.8	(2.5)
Term deposits	11.0	0.6
Debt investment schemes	11.1	0.2
Wealth management products 1)	9.9	1.5
Preferred shares	2.4	(0.2)
Other fixed income investments 2)	4.4	(0.1)
Equity investments	13.7	1.2
Equity funds	1.7	0.2
Bond funds	1.0	(0.2)
Stocks	5.7	1.6
Wealth management products 1)	0.0	(0.6)
Preferred shares	0.9	0.3
Other equity investments 3)	4.4	(0.1)
Investment properties	0.6	(0.1)
Cash, cash equivalents and others	3.1	(0.6)

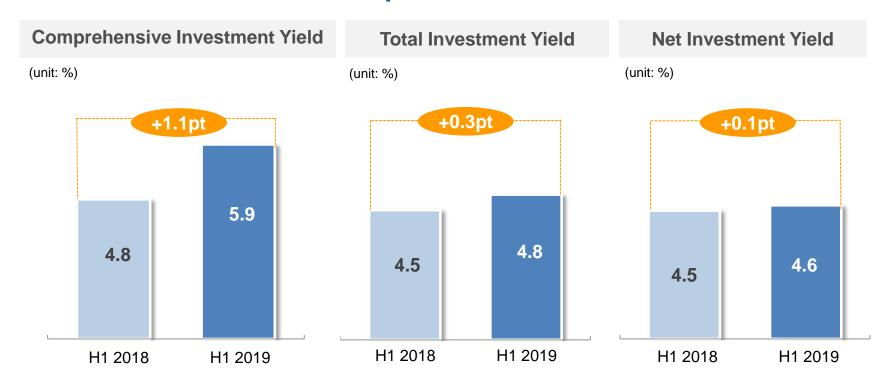
Notes:



¹⁾ Wealth management products include wealth management products issued by commercial banks, collective trust plans by trust firms, special asset management plans by securities firms and loan assets backed securities by banks, etc. 2) Other fixed income investments include restricted statutory deposits and policy loans, etc.

³⁾ Other equity investments include unlisted equities, etc.

Asset management (3/4) Realized solid investment performance

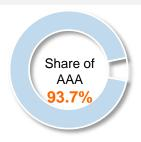


Asset management (4/4) Credit risk of investment assets well under control

External Credit Ratings of Corporate and Nongovernment-sponsored Bank Financial Bonds



External Credit Ratings of Private Financing Instruments





Mix and Distribution of Yields of Private Financing Instruments

Sectors	Share of Investments (%)	Nominal Yield (%)	Average Duration (year)	Average Remaining Duration(year)
Infrastructural projects	27.4	5.8	7.1	5.0
Non-bank financial institutions	22.6	5.4	4.5	2.0
Communications & transport	15.9	5.5	8.5	5.8
Real estate	15.7	5.8	6.1	3.9
Energy and manufacturing	11.4	5.8	5.9	3.3
Others	7.0	5.6	6.5	3.8
Total	100.0	5.6	6.4	4.0

Note: Private financing instruments include wealth management products issued by commercial banks, debt investment schemes, collective trust plans by trust firms, special asset management plans by securities firms and loans backed securities by banking institutions, etc., the same as "non-standard assets", a term used in previous reports.

Q&A

平时注入一滴水 难时拥有太平洋



