香港交易及結算所有限公司及香港聯合交易所有限公司對本公告之內容概不 負責,對其準確性或完整性亦不發表任何聲明,並明確表示概不就因本公告全 部或任何部份內容而產生或因倚賴該等內容而引致之任何損失承擔任何責任。



吉林省輝南長龍生化藥業股份有限公司 Jilin Province Huinan Changlong Bio-pharmacy Company Limited

(於中華人民共和國註冊成立之股份有限公司)

(股份代號:8049)

二零二零年度業績公告

吉林省輝南長龍生化藥業股份有限公司(「本公司」)之董事會(「董事會」)欣然宣佈,本公司及其附屬公司截至二零二零年十二月三十一日止年度之經審核業績。本公告載列本公司二零二零年年報全文,乃符合香港聯合交易所有限公司(「聯交所」)GEM證券上市規則(「GEM上市規則」)有關年度業績初步公告附載之資料之相關規定。

承董事會命 吉林省輝南長龍生化藥業股份有限公司 主席 張弘

中國 吉林省 二零二一年三月三十一日

於本公告日期,本公司董事會成員包括六名執行董事張弘、張曉光、趙寶剛、 吳國文、張翼及徐向夫;以及三名獨立非執行董事高永才、高其品及田傑。

本公告(吉林省輝南長龍生化藥業股份有限公司各董事願共同及個別對此負全 責)乃遵照香港聯合交易所有限公司《GEM證券上市規則》之規定而提供有關吉 林省輝南長龍生化藥業股份有限公司之資料。各董事經作出一切合理查詢後, 確認就彼等所知及所信:(1)本公告所載資料在各重大方面均屬準確及完整, 且無誤導成份;(2)並無遺漏任何其他事實致使本公告所載任何內容產生誤導; 及(3)本公告內表達的一切意見乃經審慎周詳的考慮後方作出,並以公平合理 的基準和假設為依據。

本公告將由其刊載日期起計至少七天於GEM網站www.hkgem.com「最新公司公告」一欄刊登。

CHARACTERISTICS OF THE GEM OF THE STOCK EXCHANGE OF HONG KONG LIMITED (THE "STOCK EXCHANGE")

GEM has been positioned as a market designed to accommodate small and mid-sized companies to which a higher investment risk may be attached than other companies listed on the main board of the Stock Exchange. Prospective investors should be aware of the potential risks of investing in such companies and should make the decision to invest only after due and careful consideration.

Given that the companies listed on the GEM are generally small and mid-sized companies, there is a risk that securities traded on the GEM may be more susceptible to high market volatility than securities traded on the Main Board of the Stock Exchange and no assurance is given that there will be a liquid market in the securities traded on the GEM.

Hong Kong Exchanges and Clearing Limited and the Stock Exchange take no responsibility for the contents of this report, make no representation as to its accuracy or completeness and expressly disclaim any liability whatsoever for any loss howsoever arising from or in reliance upon the whole or any part of the contents of this report.

This annual report, for which the directors of Jilin Province Huinan Changlong Bio-pharmacy Company Limited and its subsidiaries (the "Group" and the "Directors", respectively) collectively and individually accept full responsibility, includes particulars given in compliance with the Rules Governing the Listing of Securities on the GEM of the Stock Exchange for the purpose of giving information with regard to the Company. The Directors, having made all reasonable enquiries, confirm that to the best of their knowledge and belief, the information contained in this annual report is accurate and complete in all material respects and not misleading or deceptive, and there are no other matters the omission of which would make any statement herein or this annual report misleading.

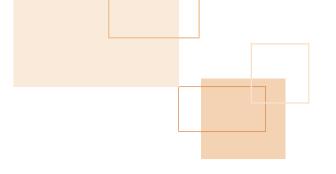
香港聯合交易所有限公司(「聯交所」)GEM之特色

GEM的定位,乃為中小型公司提供的市場,此等公司相比起其他在聯交所主板上市的公司帶有較高投資風險。有意投資的人士應了解投資於該等公司的潛在風險,並應經過審慎周詳的考慮後方作出投資決定。

由於GEM上市公司普遍為中小型公司,在GEM買賣的證券可能會較於聯交所主板買賣之證券承受較大的市場波動風險,同時無法保證在GEM買賣的證券會有高流通量的市場。

香港交易及結算所有限公司及聯交所對本報告之內容概不負責,對其準確性或完整性亦不發表任何聲明,並表明不會就本報告全部或任何部分內容而產生或因倚賴該等內容而引致之任何損失承擔任何責任。

本年度報告乃遵照聯交所GEM證券上市規則的規定而提供有關吉林省輝南長龍生化藥業股份有限公司及其附屬公司(「本集團」)的資料,本公司各董事(「董事」)願共同及個別對此負全責。董事經作出一切合理查詢後確認,就彼等所知及所信,本年度報告所載資料在所有重大方面均準確完整及並無誤導或欺詐成分,及概無遺漏其他事宜,致使本年度報告中任何聲明或本年度報告存在誤導成分。



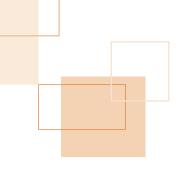
CONTENTS

目錄

3–4	Corporate Information 公司資料
5–7	Chairman's Statement 主席報告
8–14	Management Discussion and Analysis 管理層討論及分析
15–18	Biographical Details of Directors and Senior Management 董事及高級管理層簡歷
19–27	Report of the Directors 董事會報告書
28–35	Corporate Governance Report 企業管治報告
36	Report of the Supervisory Committee 監事會報告書
37–41	Environmental, Social and Governance Report 環境、社會及管治報告
42–50	Independent Auditor's Report 獨立核數師報告書
51	Consolidated Statement of Profit or Loss and Other Comprehensive Income 綜合損益及其他全面收益表
52–53	Consolidated Balance Sheet 綜合資產負債表
54	Consolidated Statement of Changes in Equity 綜合權益變動表
55–56	Consolidated Statement of Cash Flows 綜合現金流量表
57–123	Notes to the Financial Statements 財務報表附註
124	Five-Year Financial Summary 五年財務摘要

CORPORATE INFORMATION

公司資料



BOARD OF DIRECTORS

Executive Directors

Mr. Zhang Hong (Chairman)

Mr. Zhang Xiao Guang

Mr. Zhao Bao Gang

Mr. Wu Guo Wen

Mr. Zhang Yi

Mr. Xu Xiang Fu

Independent Non-Executive Directors

Mr. Gao Yong Cai

Ms. Tian Jie

Mr. Gao Qi Pin

SUPERVISORS

Mr. Wang Ying Xu

Mr. Yan Li Yu

Ms. Qiao Xiao Chun

COMPLIANCE OFFICER

Mr. Zhang Hong

AUTHORIZED REPRESENTATIVES

Mr. Zhang Hong

Mr. Zhao Bao Gang

AUDITORS

Reanda Lau & Au Yeung (HK) CPA Limited

Certified Public Accountants

Hong Kong

AUDIT COMMITTEE

Mr. Gao Yong Cai

Ms. Tian Jie

Mr. Gao Qi Pin

REMUNERATION COMMITTEE

Mr. Gao Yong Cai

Ms. Tian Jie

Mr. Gao Qi Pin

Mr. Zhang Hong

COMPANY SECRETARY AND QUALIFIED ACCOUNTANT

Mr. Mok Sai Cheong Mark, CPA, FCCA

董事會

執行董事

張弘先生(主席)

張曉光先生

趙寶剛先生

吳國文先生

張翼先生

徐向夫先生

獨立非執行董事

高永才先生

田傑女士

高其品先生

監事

王英旭先生

鄢禮玉先生

喬曉春女士

監察主任

張弘先生

授權代表

張弘先生

趙寶剛先生

核數師

利安達劉歐陽(香港)會計師事務所有限公司

執業會計師

香港

審核委員會

高永才先生

田傑女士

高其品先生

薪酬委員會

高永才先生

田傑女士

高其品先生

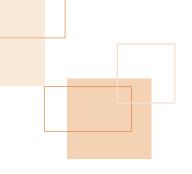
張弘先生

公司秘書兼合資格會計師

莫世昌先生,CPA, FCCA

CORPORATE INFORMATION

公司資料



NOMINATION COMMITTEE

Mr. Gao Yong Cai Ms. Tian Jie Mr. Gao Qi Pin Mr. Zhang Xiao Guang

H SHARE SHARE REGISTRAR AND TRANSFER OFFICE

Hong Kong Registrars Limited 17M Floor Hopewell Centre 183 Queen's Road East Hong Kong

PRINCIPAL BANKER

Industrial and Commercial Bank of China Huinan County Branch Tonghua Jilin Province PRC

PRINCIPAL PLACE OF BUSINESS IN HONG KONG

Room 1101–2, 11/F Office Tower Two, Grand Plaza 625 & 639 Nathan Road Mong Kok, Kowloon Hong Kong

STOCK CODE

8049

LEGAL ADDRESS

31 Beishan Street Chaoyang Town Huinan County Tonghua Jilin Province PRC

WEBSITE ADDRESS

http://www.jlchanglong.com

提名委員會

高永才先生 田傑女士 高其品先生 張曉光先生

H股過戶登記處

香港證券登記有限公司 香港 皇后大道東183號 合和中心 17M

主要往來銀行

中國工商銀行 輝南縣支行 中國 吉林省 通化市

香港主要營業地點

香港 九龍旺角 彌敦道625及639號 雅蘭中心辦公樓二期 11樓1101-2室

股份代號

8049

法定地址

中國 吉林省 通化市 輝南縣 朝陽鎮 北山街31號

網址

http://www.jlchanglong.com

CHAIRMAN'S STATEMENT

主席報告

As the Chairman and on behalf of the Board of Directors (the "Board"), I am pleased to present the audited consolidated result of Jilin Province Huinan Changlong Bio-pharmacy Company Limited (the "Company") and its subsidiaries (collectively referred to as the "Group") for the year ended 31 December 2020.

During the year under review, the total revenue of the Group for the year ended 31 December 2020 was approximately RMB622,250,000, representing a decrease of 3.7% as compared with RMB645,885,000 for the previous year. Profit for the year attributable to owners of the Company decreased to RMB126,558,000 from RMB144,726,000 last year. For the year ended 31 December 2020, basic earnings per share decreased to RMB22.59 cents from RMB25.83 cents last year.

The year 2020 was a very challenging year for the Company. The sudden COVID-19 outbreak has dealt a heavy blow on the global economy. We resumed work and production on the premise of ensuring safety as soon as possible after the epidemic to minimise the impact on our production and sales.

In recent years, due to the tightening environmental and resources constraints and the increasing national standards for pharmaceutical quality and environmental protection, production costs have been rising. The implementation of the pharmaceutical price control policy has led to a continuous decline in the overall price level of pharmaceutical products, and pharmaceutical companies are facing considerable pressure on their operations. However, we still overcame the impact of many factors and successfully completed the various project targets set at the beginning of the year. This year's achievements were the results of joint effort of our staff at all levels. As such, the Board would like to share its view on the Company's competitive edges with shareholders since these edges would allow the Company to achieve further success in the coming years.

本人謹代表董事會(「董事會」)欣然提呈吉林省 輝南長龍生化藥業股份有限公司(「本公司」)及 其附屬公司(合稱「本集團」)截至二零二零年 十二月三十一日止年度之經審核綜合業績。

於回顧年度內,截至二零二零年十二月 三十一日止年度本集團總收入約為人民幣 622,250,000元,較去年人民幣645,885,000 元減少3.7%。本年度本公司股權持有人應佔 溢利由去年人民幣144,726,000元減少至人民 幣126,558,000元。截至二零二零年十二月 三十一日止年度每股基本盈利由去年人民幣 25.83分減少至人民幣22.59分。

二零二零年,對公司來說,是極具嚴峻考驗的一年。新冠肺炎疫情突如其來,全球經濟受到了較大規模的衝擊,我們在疫後確保安全的情況下第一時間復工復產,最大限度的降低了疫情對企業生產和銷售的影響。

近幾年由於環境和資源約束加強,國家對藥品質量標準和環保標準不斷提高,企業生產成本不斷上升;藥品價格調控政策實施後,藥品整體價格水平持續下降,製藥企業面臨較大的經營壓力,我們依然克服了諸多因素影響,圓滿的完成年初確定各專案目標,本年業績是全體員工共同努力的成果。因此,董事會欣然與東分享本公司具有以下競爭力的優勢,該等優勢將為本公司以後之年度的發展再創新的輝煌。

CHAIRMAN'S STATEMENT

主席報告

Firstly, with emphasis on sales as always, we persisted in expanding the market through diverse channels and have established a professional marketing team that primarily consists of clinical academic members, supplemented by OTC members, which enabled the steady growth of sales. While firmly focusing on the sales target of the Hai Kun Shen Xi capsule (海昆腎喜膠囊), our dominant product, we strived to ensure no loss of existing market, continued to strengthen academic promotion, strived to explore uncharted markets, proactively organized and participated in academic conferences in relation to nephrology at state level and gained market share. Meanwhile, we continued to increase the sales of Compound Huonaoshu capsule (複方活腦舒膠囊), our branded product, and made further efforts in the production and marketing of injecting drugs, including Edaravone injection (依達拉奉注射液), and blood serum tablet (血脈清片), which propelled our sales to a new level.

Secondly, we emphasized the research and development of new drugs. We cooperated with a number of pharmaceutical universities, research institutes and a number of experts in the field of drug research and development and scholars and increased investment in developing technologically advanced new drugs, with independent intellectual property rights.

Thirdly, we have strictly followed the management regulations of the new version of Good Manufacturing Practice, strengthened management of production sites, established a rigorous quality control system, applied quality concepts to production management, and enhanced our efforts in quality control throughout the production process. In connection with Company's strategic development plan, we strictly implemented production management, enhanced quality, reduced costs, increased efficiency, so as to guarantee the supply of goods against rapid growth in sales.

Fourthly, focusing on the government's strategic plan on the development of healthcare industry and leveraging on the unique geographical resources, our subsidiaries has carried out healthcare industrial projects to facilitate sustainable, rapid and healthy development of the Company.

Fifthly, the Company will continue to explore and adjust its business strategy, innovate development model, with the aim of pursuing the path of sustainable development. We give full play to our technological advantages, increase investment in technology, and intensify product research and development, so as to capture the market with our leading technology and high-end products.

一、我們始終堅持以銷售工作為重點,堅持多 渠道開拓市場,建成了以臨床學術隊伍為主、 OTC隊伍為輔的專業化營銷團隊,使銷售業績 穩步發展。我們緊緊圍繞「海昆腎喜膠囊」這一 主導品種,堅持確保現有市場不丢失,繼續強 化學術推廣,努力開發空白市場,積極組織和 參與國家級腎病學術會議,努力提高市場佔有 率;同時繼續擴大公司名牌產品「複方活腦舒 膠囊」的銷售量,加大「依達拉奉注射液」等注 射劑品種和「血脈清片」等招商品種產銷力度, 使銷售業績再上一個新台階。

二、我們重視新藥研發工作,與國內多家藥科 大學、研發機構以及多名藥物領域研發專家、 學者共同合作,加大新藥研發的投入,開發具 有高科技含量,自主知識財產權的新藥。

三、我們嚴格執行新版GMP管理規程,加強生產現場管理,建立嚴謹的品質管制體系,把品質觀念貫徹到生產管理中,強化生產過程中品質監控力度,結合公司戰略發展部署,嚴抓生產管理,提品質、降成本、增效益,為銷售快速增長提供貨源保障。

四、圍繞政府大健康產業發展的戰略部署和得 天獨厚的地域資源,旗下子公司開展大健康產 業項目,實現公司持續、快速、健康發展。

五、公司將繼續探索和調整經營策略,創新發展模式,走可持續發展之路。進一步發揮科技優勢,增加科技投入,加大產品研發力度,以領先技術和高端產品搶佔市場創高點。

CHAIRMAN'S STATEMENT

主席報告

The Group acknowledges the importance of environmental, social and corporate governance as key elements in enhancing shareholders' value. Thus, it is dedicated to improving its policies in compliance with the respective regulatory requirements and in accordance with internationally recommended practices. To achieve this aim, the Group has continuously reviewed its resources, strengthened internal training and sought professional advice from experts so as to safeguard interests of the Group and the Company's shareholders as a whole.

Looking ahead, we will continue to adhere to our business philosophy, that is, "focusing on technological innovation and serving the public and endeavoring in the pursuit of health for people around the world". With pharmaceutical quality as the focus, market sales as the direction, scientific and technological innovation as the basis, and academic promotion as the strategy, we will strive to become globalized and contribute to the healthiness of the people around the world as the endeavor and pursuit of "Changlong people". Our ultimate goal is to achieve rapid growth for "New Changlong" and grow into a centennial enterprise.

On behalf of the Board, I would like to express my heartfelt thanks to all levels of staff and the management for their efforts and contributions in 2020 and my deep gratitude to our clients, business partners and owners for their utmost support.

By order of the Board **Zhang Hong** *Chairman*

Jilin Province, PRC 31 March 2021

本集團認同環境、社會及企業管治之重要性乃 提升股東價值之關鍵要素,故本集團致力改善 其相關政策,以遵守相應監管規定及符合國際 建議慣例。為達致此目標,本集團持續審視其 資源、加強內部培訓,以及尋求專家之專業意 見,以保障本集團及本公司股東之整體利益。

展望未來,我們將繼續秉承「科技創新厚德濟世」的企業經營理念。以藥品質量為核心,以市場銷售為導向,以科技創新為依托,以學術引領為手段,把走全球化道路,為世界人類健康做貢獻作為「長龍人」的不懈努力和追求,全力打造一個快速騰飛的新長龍,向百年企業奮進!

本人謹代表董事會對各級員工及管理層在二零 二零年之努力工作和付出表示衷心感謝,對客 戶、業務夥伴及本公司股權持有人之鼎力支持 致以深切謝意。

承董事會命 **張弘** *主席*

中國吉林省 二零二一年三月三十一日

管理層討論及分析



The year 2020 was a very challenging year for the Company. The sudden COVID-19 outbreak has dealt a heavy blow on the global economy. We resumed work and production on the premise of ensuring safety as soon as possible after the epidemic to minimise the impact on our production and sales.

In recent years, due to the tightening environmental and resources constraints and the increasing national standards for pharmaceutical quality and environmental protection, production costs have been rising. The implementation of the pharmaceutical price control policy has led to a continuous decline in the overall price level of pharmaceutical products, and pharmaceutical companies are facing considerable pressure on their operations. However, we still overcame the impact of many factors and successfully completed the various project targets set at the beginning of the year. This year's achievements were the results of joint effort of our staff at all levels. As such, the Board would like to share its view on the Company's competitive edges with shareholders since these edges would allow the Company to achieve further success in the coming years.

For the year ended 31 December 2020, the Group's revenue decreased to RMB622,250,000 from approximately RMB645,885,000 while the profit for the year attributable to owners of the Company decreased to RMB126,558,000 from RMB144,726,000. For the year ended 31 December 2020, basic earnings per share decreased to RMB22.59 cents from RMB25.83 cents last year.

For the year ended 31 December 2020, the manufacturing and sales of Hai Kun Shen Xi capsule (海昆腎喜膠囊) continued to be the Group's core source of revenue.

Investments in wealth management products

During the reporting year, the Group subscribed for and held various short-term investments, from time to time, in the wealth management products (the "Wealth Management Products") issued by Industrial and Commercial Bank of China, Agricultural Bank of China, China Construction Bank, Bank of China, Postal Saving Bank of China and Bank of Jilin. The Wealth Management Products were mainly relatively lower risk of default. The expected annualised rate of return of the Wealth Management Products subscribed during the year was around 1.58%–3.8% (2019: 2.8%–4.1%), which was relatively higher than the comparable market bank deposit interest rates.

業務回顧

二零二零年,對公司來說,是極具嚴峻考驗的一年。新冠肺炎疫情突如其來,全球經濟受到了較大規模的衝擊,我們在疫後確保安全的情況下第一時間復工復產,最大限度的降低了疫情對企業生產和銷售的影響。

近幾年由於環境和資源約束加強,國家對藥品質量標準和環保標準不斷提高,企業生產成本不斷上升;藥品價格調控政策實施後,藥品整體價格水平持續下降,製藥企業面臨較大的經營壓力,我們依然克服了諸多因素影響,固滿的完成年初確定各專案目標,本年業績是全體員工共同努力的成果。因此,董事會欣然與東分享本公司具有以下競爭力的優勢,該等優勢將為本公司以後之年度的發展再創新的輝煌。

截至二零二零年十二月三十一日止年度,本集團收入由約人民幣645,885,000元減少至人民幣622,250,000元。本年度本公司股權持有人應佔溢利由人民幣144,776,000元下降至人民幣126,558,000元。截至二零二零年十二月三十一日止年度,每股基本盈利由去年之人民幣25.83分減少至人民幣22.59分。

截至二零二零年十二月三十一日止年度,「海 昆腎喜膠囊」的生產及銷售繼續為本集團的核 心收入來源。

於理財產品的投資

於本報告年度內,本集團不時申購及持有多項 由中國工商銀行、中國農業銀行、中國建設銀 行、中國銀行、中國郵政儲蓄銀行及吉林銀行 所發行的理財產品(「理財產品」)短期投資。該 等理財產品主要為違約風險相對較低。於年內 申購的理財產品的預期年化回報率約為1.58% 至3.8%(二零一九年: 2.8%至4.1%),相對高 於可比市場銀行存款利率。

管理層討論及分析

As at 31 December 2020, the Company held Wealth Management Products totalling approximately RMB60,417,000. Information of the Wealth Management Products held by the Company as at 31 December 2020 is stated as follows:

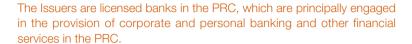
於二零二零年十二月三十一日,本公司持有理 財產品合共約人民幣60,417,000 元。本公司於 二零二零年十二月三十一日持有之理財產品之 資料如下:

Name of the issuer of the wealth management products (the "Issuers")	Name of the wealth management products	Expected annualised return rate	Initial investments cost	Unrealised gains on fair value change for the year ended 31 December 2020 截至 二零二零年十二月三十一日	Fair value as at 31 December 2020	Percentage to the Group's total assets as at 31 December 2020 佔本集團 於二零二零年
理財產品發行人之 名稱(「發行人」)	理財產品之名稱	預期年化 收益率	初始 投資成本 (RMB'000) (人民幣千元)	一月二丁一日 止年度 之公允值變動 之未實現收益 (RMB'000) (人民幣千元)	於二零二零年 十二月三十一日 之公允值 (RMB'000) (人民幣千元)	ボー专ー专生 十二月三十一日 之總資産 之百分比
Industrial and Commercial Bank of China 中國工商銀行	"Ri Sheng Yue Heng" return ascending corporate RMB wealth management product 「日升月恒」收益遞增型法人人民幣理財產品	2.20% to 3.30%	25,000	46	25,046	1.39%
Postal Saving Bank of China 中國郵政儲蓄銀行	"Cai Fu Xin Xin Xiang Rong" RMB wealth management product 「財富鑫鑫向榮」人民幣理財產品	1.20% to 3.00%	35,000	371	35,371	1.96%
Total 合計			60,000	417	60,417	

As at 31 December 2020, the unrealised gains on fair value change by the Group from the wealth management products as set out above amounted to approximately RMB417,000.

截至二零二零年十二月三十一日止,本集團自上文所載理財產品的公允值變動之未實現收益約為人民幣417,000元。

管理層討論及分析



發行人為中國的持牌銀行,主要在中國從事提供企業及個人銀行以及其他金融服務。

The subscriptions of Wealth Management Products were carried out by the Group for treasury management purpose in order to maximize the utilization of its surplus cash received from its business operations, with a view to achieving balanced yields whilst maintaining high liquidity and a low level of risks. Taking into account of, among others, the low level of risks and the expected rates of return, the Group considers that the subscriptions will provide the Group with better returns than the returns on deposits generally offered by commercial banks and increase the Group's overall earnings in the long run. The Group will monitor and manage the subscriptions more closely and effectively. As at 31 December 2020, the Group did not experience any losses on the wealth management products. Further, the subscriptions were funded by the surplus cash of the Company and are redeemable on demand or highly liquid, therefore they would not affect the working capital or the operation of the Group. As such, the Directors are of the view that the subscriptions are fair and reasonable and in the interests of the Group and the Shareholders as a whole. The Group will continue to seek opportunities in utilising its idle cash by investing in appropriate Wealth Management Products.

本集團就庫務管理目的而認購理財產品,以盡 量利用自其業務營運所得的現金盈餘,以達致 收益平衡並維持較高資本流動性及較低風險。 考慮到(其中包括)較低風險及預期收益率;本 集團認為該等認購事項為本集團所帶來的回報 將較商業銀行一般提供的存款回報更佳,就長 遠而言可增加本集團的整體盈利。本集團將更 密切及更有效監察及管理該等認購事項。於二 零二零年十二月三十一日,本集團並未出現任 何理財產品方面的損失。此外,該等認購事項 乃以本集團盈餘現金撥付,可按要求贖回或流 動性高,因此不會對本集團的營運資金或營運 造成影響。因此,董事認為,該等認購事項屬 公平合理,並符合本集團及股東的整體利益。 本集團將繼續尋求機會透過投資合適理財產品 利用其閒置現金。

During the reporting year, the number of principal guaranteed Wealth Management Products in the market has been decreasing and the expected return on Wealth Management Products has been gradually decreasing, while the annual return rate on long term time deposits is increasing and making it closer the return between time deposits and Wealth Management Products. Based on a prudent investment strategy, the management has changed the direction of investment and used idle funds to invest in time deposits, making even safer for the Group.

在本報告年度內,市場中保本類型的理財產品 一直減少及理財產品預期收益率逐漸下降,而 有見存款近年的收益率顯著提高,縮小存款與 理財產品收益差距。因此,管理層基於穩健的 投資策略,轉變投資方向,利用閒置資金投資 定期存款,以達到更安全的投資。

The Group has established a Risk Management Committee to strengthen the assessment and management of investments in Wealth Management Products and time deposits, and conducts regular reviews of the Group's investment projects to control potential investment risks.

本集團已經成立了風險管理委員會,以加強對 理財產品及定期存款投資評估及管理,定期對 集團投資專案進行審查,以控制潛在的投資風 險。

Save as disclosed, there were no other significant investments held during the period under review.

除所披露者外,於回顧期內概無持有其他重大 投資。

As at 31 December 2020, the Group's investments in the Wealth Management Products were classified as financial assets at fair value through profit or loss in its consolidated balance sheet, and amounted to approximately RMB60,417,000 (2019: RMB683,483,000). For the year ended 31 December 2020, the gain realised by the Group from the Wealth Management Products amounted to approximately RMB7,721,000 (2019: RMB11,428,000). As at 31 December 2020, the Group's investment in time deposits, classified as financial assets measured at amortised cost in its consolidated balance sheet amounted to approximately RMB805,020,000 (2019: RMB Nil).

於二零二零年十二月三十一日,本集團於理財產品的投資在其綜合資產負債表分類為透過損益按公允值列賬的金融資產,金額約為人民幣60,417,000元(二零一九年:人民幣683,483,000元)。截至二零二零年十二月三十一日止年度,本集團自理財產品實現的收益約為人民幣7,721,000元(二零一九年:人民幣11,428,000元)。於二零二零年十二月三十一日,本集團持有定期存款,於綜合資產額約為人民幣805,020,000元(二零一九年:無)。

管理層討論及分析



Good Manufacturing Practice (GMP)

During the year ended 31 December 2020, the Company has already obtained GMP certificates for the following:

- 1. Bulk Drug (Gardema Extract) valid until 28 January 2021
- 2. Membrane (Including Chinese Medicine Pretreatment & Extraction)
 valid until 28 January 2021
- 3. Powder for Injection (Cephalosporins) valid until 30 January 2024
- 4. Lyophilized Powder for Injection valid until 30 January 2024
- 5. Small Volume Injection valid until 30 January 2024
- 6. API (Edaravone) valid until 30 January 2024
- 7. Tablets, Capsules, Pills (Water Pills), Granules, Solution (External Use) (Including Chinese Medicine Pretreatment & Extraction) valid until 28 August 2022

As at 29 December 2020, Small Volume Injection, Power for Injection (Cephalosporins), Lyophilized Powder for Injection, Sterile API passed GMP compliance inspection.

RESEARCH AND DEVELOPMENT

The Research and Development (R&D) department is essential for the future success of a pharmaceutical company. In the past, our R&D department had successfully developed the medicine, Compound Huonaoshu capsule, which had generated huge profit to the Group and finally led to the listing of the Company in Hong Kong. In the year of 2003, our R&D department completed the development of Hai Kun Shen Xi capsule, which has now become the largest contributor of revenue and its revenue reached our target level.

The Group invested approximately RMB44,796,000 in research and development projects during the year.

營運回顧

「優良製造標準」認證(GMP)

截至二零二零年十二月三十一日止年度,本公司已獲得以下的GMP認證:

- 1. 原料藥(梔子提取物)-有效至二零二一 年一月二十八日
- 2. 膜劑(含中藥前處理及提取)-有效至二零二一年一月二十八日
- 3. 粉針劑(頭孢菌素類)-有效至二零二四 年一月三十日
- 4. 凍乾粉針劑-有效至二零二四年-月 三十日
- 5. 小容量注射液-有效至二零二四年-月 三十日
- 6. 原料藥(依達拉奉) 有效至二零二四年 - 月三十日
- 7. 片劑、硬膠囊劑、丸劑(水丸)、顆粒劑、溶液劑(外用)(含中藥前處理及提取)-有效期至二零二二年八月二十八日

小容量注射劑、粉針劑(頭孢菌素類)、凍乾 粉針劑、無菌原料藥,於二零二零年十二月 二十九日通過藥品GMP符合性檢查。

研究及開發

製藥公司之研發部對公司日後成功與否起重要 之作用。以往,我們的研發部成功開發複方活 腦舒膠囊,為本集團帶來龐大溢利,並最後促 使本公司於香港上市。於二零零三年,我們的 研發部完成開發海昆腎喜膠囊,現已成為我們 第一大收入來源,來自該藥品的收入達到預期 的目標。

本集團於本年度投放於研究及開發項目的資金 約人民幣44.796.000元。

管理層討論及分析



During the year, the Company upgraded the plant and ground of the No. 1 pre-treatment and extraction workshop and No. 3 solid dosage pills production workshop, and purchased new equipment to improve production capacity and meet market demand.

During the year, No. 2 small-volume injection workshop, No. 3 small-volume injection workshop, the oral liquid workshop and No. 2 bulk drug workshop were newly built for the research and development and production of generic drugs, and 16 varieties are expected to be developed. The Company's product mix has continued to expand, its research and development capabilities and market competitiveness have also improved.

FINANCIAL REVIEW

For the year ended 31 December 2020, the Group's recorded revenue amounted to approximately RMB622,250,000 (2019: RMB645,885,000), representing a decrease of approximately 3.7% as compared with the figure of the previous year. The audited profit for the year attributable to owners of the Company was approximately RMB126,558,000, representing a decrease of 12.55% as compared with RMB144,726,000 of the previous year. The basic earnings per share amounted to RMB22.59 cents (2019: RMB25.83 cents), representing a decrease of RMB3.24 cents over the previous year.

The Board of Directors is pleased with the financial performance in 2020. It is believed that the maintenance of profitability is attributed to the following reasons:

Firstly, we placed emphasis on sales and distribution and achieved breakthrough with the rapid growth of sales of our dominant products, thereby reaching our sales target.

Secondly, we have followed the management regulations of the new version of Good Manufacturing Practice, attached great importance to staff training and strengthened the production management in 2020, thereby bolstering the growth and development of the Group.

Thirdly, we continued to strengthen academic promotion, enhance our understanding of clinical performance of various medicines and explore the unique value of our products while proactively organizing and participating in academic conferences in relation to nephrology at national level.

生產設施

本年公司對前處理提取一車間、固體製劑三車間進行廠房、地面等方面升級改造,購置新型設備,提高了生產能力,滿足了市場需求。

本年新建了小容量注射劑二車間、小容量注射劑三車間、口服液車間、原料藥二車間,用於仿製藥的研發及生產,預計研發品種16個。公司產品目錄不斷豐富,提高了公司的研發能力和市場競爭力。

財務回顧

截至二零二零年十二月三十一日止年度,本集團錄得收入較去年減少約3.7%,至約人民幣622,250,000元(二零一九年:人民幣645,885,000元)。本年度本公司股權持有人應佔經審核溢利較去年人民幣144,726,000元減少12.55%,至約人民幣126,558,000元。每股基本盈利較去年減少人民幣3.24分至人民幣22.59分(二零一九年:人民幣25.83分)。

董事會對二零二零年的財務業績表示滿意,董 事會相信盈利能力得以維持乃歸功於以下幾點 原因:

一是堅持以銷售及分銷工作為重點,以主導品 種穩步增長為突破,使銷售業績達到預期目 標。

二是二零二零年內公司嚴格執行新版GMP管理 規程,注重人員培訓,強化生產管理,拉動了 集團持續發展。

三是繼續強化學術推廣,加強對藥品臨床情況 的了解,挖掘產品獨特價值,積極組織和參與 國家級腎病學術會議。

管理層討論及分析



四是進一步加強市場資源整合,促進人員合理 流動,統一供貨價格,規範銷售行為,圍繞臨 床銷售增量開展各項工作,開發醫院拓展醫藥 科室,尋找新的增長點。

Fifthly, we continued to strengthen the buildup of our sales teams, fill up market gaps, and link staff recruitment and filling up market gaps together with leadership responsibility system, increase the efforts in developing new products and lay a solid foundation for better corporate development.

五是繼續加強銷售隊伍建設,填補空白市場, 提高產品市場佔有率,把人員招聘、填補市場 與領導責任制度掛鈎,加大新品種開發力度, 為企業更好的發展奠定堅實基礎。

The gross profit margin for the year ended 31 December 2020 was approximately 85.3%, representing a 1.9% increase as compared with that of 83.4% for the year ended 31 December 2019.

截至二零二零年十二月三十一日止年度,邊際毛利約為85.3%,較截至二零一九年十二月三十一日止年度之83.4%增加1.9%。

For the year ended 31 December 2020, the Group recorded other income and gains of approximately RMB48,370,000, contrasting to a figure of RMB37,970,000 for the year ended 31 December 2019.

截至二零二零年十二月三十一日止年度,本集 團錄得其他收入及收益約人民幣48,370,000 元,而截至二零一九年十二月三十一日止年度 則為人民幣37,970,000元。

Distribution and selling costs decreased to approximately RMB258,808,000 for the year ended 31 December 2020 from approximately RMB336,217,000 in last year. These expenses accounted for 41.59% of revenue in 2020, which represented a 10.47% decrease from 52.06% as compared with the corresponding period of last year.

截至二零二零年十二月三十一日止年度,分銷及銷售開支由去年約人民幣336,217,000元減少至約人民幣258,808,000元。於二零二零年,該等開支佔收入的百分比為41.59%,較去年同期之52.06%減少10.47%。

For the year ended 31 December 2020, administrative expenses increased to approximately RMB169,546,000 from approximately RMB64,691,000 last year.

截至二零二零年十二月三十一日止年度,行政 開支由去年約人民幣64,691,000元增加至約人 民幣169,546,000元。

LIQUIDITY AND FINANCIAL RESOURCES

流動資金及財政來源

The Group has maintained a sound financial position during this year. As at 31 December 2020, cash and bank balances of the Group amounted to RMB26,017,000 (2019: RMB137,389,000) with total borrowings of RMB400,000 (2019: RMB2,350,000) which were interest bearing at commercial rates and unsecured. As at 31 December 2020, the Group had total assets of RMB1,804,503,000 (2019: RMB1,671,477,000) which were financed by current liabilities of RMB415,435,000 (2019: RMB387,872,000), long term borrowings of RMB Nil (2019: RMB490,000), deferred tax liabilities of RMB393,000 (2019: RMB Nil) and shareholders' equity of RMB1,345,482,000 (2019: RMB1,238,533,000).

本集團於本年度維持穩健的財政狀況。於二零二零年十二月三十一日,本集團的現金及銀行結餘合共為人民幣26,017,000元(二零一九年:人民幣137,389,000元),總貸款為人民幣400,000元(二零一九年:人民幣2,350,000元)。該等貸款以商業利率計息,並無抵押。於二零二零年十二月三十一日,本集團的資金經值為人民幣1,671,477,000元),資金來源為流動學。 人民幣1,671,477,000元),資金來源為流動學。 10,000元(二零一九年:人民幣零元(二零一九年:人民幣490,000元)、遞延稅項負債人民幣393,000元(二零一九年:人民幣零元)及股東權益人民幣1,345,482,000元(二零一九年:人民幣1,238,533,000元)。

管理層討論及分析



As at 31 December 2020, the Group had a net cash and cash equivalents of RMB26,017,000. As at 31 December 2020, the ratio of the total liabilities to the total assets of the Group was 25% (2019: 26%) which was calculated by dividing the Group's total liabilities of RMB459,021,000 (2019: RMB432,944,000) by the Group's total equity and liabilities of RMB1,804,503,000 (2019: RMB1,671,477,000). The Group's gearing ratio which derived from the total borrowings to total net assets was 0.02% (2019: 0.2%).

EMPLOYEES

The Group has a total of 951 employees and has employed some temporary sales persons.

Remuneration is determined by reference to market conditions and the performance, qualifications and experience of individual employee. Discretionary bonuses based on individual performance will be paid to employees as recognition of and reward for their contribution. Other benefits include contributions to retirement scheme and medical scheme.

ENVIRONMENTAL, SOCIAL AND CORPORATE RESPONSIBILITY

As a responsible corporation, the Group is committed to maintaining the highest environmental and social standards to ensure sustainable development of its business. The Group has complied with all relevant laws and regulations in relation to its business including health and safety, workplace conditions, employment and the environment. The Group understands a better future depends on everyone's participation and contribution. It has encouraged employees, customers, suppliers and other stakeholders to participate in environmental and social activities which benefit the community as a whole.

The Group maintains strong relationships with its employees, has enhanced cooperation with its suppliers and has provided high quality products and services to its customers so as to ensure sustainable development.

資本負債比率

於二零二零年十二月三十一日,本集團擁有 現金及現金等值物淨額人民幣26,017,000 元。於二零二零年十二月三十一日,本集團 負債總額相對於資產總值之比率為25%(二零 一九年:26%),該負債比率按本集團總負債 人民幣459,021,000元(二零一九年:人民幣 432,944,000元)除本集團總權益與總負債人 民幣1,804,503,000元(二零一九年:人民幣 1,671,477,000元)計算得出。本集團的資本負 債比率(以借款總額相對於資產總淨值之比率 計算)為0.02%(二零一九年:0.2%)。

僱員

本集團在職職工951名,並聘用若干臨時銷售 人員。

薪酬乃參照市場條件以及個別僱員的表現、資歷及經驗而釐定。酌情花紅乃按個別僱員的表現支付予僱員,作為對他們的貢獻之認同及獎勵。其他福利包括退休計劃供款及醫療計劃。

環境、社會及企業責任

作為一間具社會責任的企業,本集團致力維持 最高要求之環境及社會標準,以確保其業務可 持續發展。本集團已遵守所有與其業務有關的 相關法例及法規,包括健康及安全、工作環境 條件、就業及環境。本集團明白有賴所有人的 參與及貢獻才能成就美好將來,亦因此鼓勵僱 員、客戶、供應商及其他持份者參與環境及社 會活動,惠及整個社區。

本集團與其僱員維持緊密關係,加強與其供應 商之間的合作,並為其客戶提供優質產品及服 務,以確保可持續發展。

董事及高級管理層簡歷



Zhang Hong

Aged 66, male, is the Chairman and secretary of the Party committee. He holds a bachelor degree and is a senior economist. His previous positions are as follows: He was a teacher and the secretary of Youth League Committee of Huinan No. 4 Middle School from September 1978 to October 1983; he worked in county and town governments from November 1983 to September 1989, during which he held the position of deputy town head; he has been the Chairman, and secretary of the Party committee of Jilin Province Huinan Changlong Bio-pharmacy Company Limited since October 1989.

Mr. Zhang Hong is the father of Mr. Zhang Yi, our executive director.

Zhang Xiao Guang

Aged 57, male, is an executive director and general manager. He holds a bachelor degree and is a senior economist. He held the positions of the secretary of Youth League Committee of Chaoyang Town Engineer Affairs Equipment Factory of Shenyang Railway Bureau from July 1983 to September 1989; deputy director of Foreign Trade Bureau of Huinan County from October 1989 to November 1990; executive director and deputy general manager of the Company since December 1990; appointed as general manager since January 2015.

Zhao Bao Gang

Aged 54, male, is an executive director and chief finance officer. He holds a bachelor degree and is a senior accountant, a certified accountant and certified estimator. From August 1990 to May 1995, he acted as director of Finance Bureau of Huinan County; from June 1995 to February 2007, he held the position of director and equipment executive director and finance officer of Jilin Province Huinan Changlong Bio-pharmacy Company Limited and was appointed as executive director and chief finance officer of the Company since March 2007.

Wu Guo Wen

Aged 56, male, is an executive director and deputy sale director. He holds a master degree and is a senior engineer. From September 1988 to August 1991, he studied in Shanghai Medicine University; from February 1993 to May 1996, he pursued master degree in Jilin University; from June 1996 to August 2007, he acted as chief engineer of Huinan Changlong Bio-pharmacy Company and was appointed as executive director and chief engineer on 9 August 2007; appointed as deputy sale director of part of east China since 2010.

執行董事

張弘

董事長、黨委書記,男,66歲,大學學歷,高級經濟師。曾經擔任的重要職務及任期:1978年9月~1983年10月,任輝南四中教師、校團委書記:1983年11月~1989年9月,在縣直機關及鄉鎮工作,曾任大椅山鄉副鄉長:1989年10月起任吉林省輝南長龍生化藥業股份有限公司董事長及黨委書記至今。

張弘先生為我們的執行董事張翼先生的父親。

張曉光

執行董事、總經理,男,57歲,大學學歷,高級經濟師。1983年7月~1989年9月,任瀋陽鐵路局朝陽鎮工務器材廠團委書記:1989年10月~1990年11月,任輝南縣外貿局副局長:1990年12月起任公司執行董事、副總經理:2015年1月起任總經理。

趙寶剛

執行董事、財務總監,男,54歲,大學本科學歷,正高級會計師,註冊會計師,註冊評估師。1990年8月~1995年5月,在輝南縣財政局任科長;1995年6月~2007年2月,任吉林省輝南長龍生化藥業股份有限公司執行董事及財務科長兼設備科長;2007年3月起任公司執行董事兼財務總監至今。

吳國文

執行董事、銷售副總,男,56歲,碩士研究生,高級工程師。1988年9月~1991年8月,在上海醫藥大學學習:1993年2月~1996年5月,在吉林大學攻讀碩士學位:1996年6月~2007年8月任輝南長龍藥業公司總工程師:2007年8月9日任公司執行董事兼任總工程師:2010年任分管華東銷售副總經理至今。

董事及高級管理層簡歷



Aged 40, male is an executive director and executive deputy general manager, held a Master's degree. He attended combined Bachelor's and Master's degree programs in the clinical department of Jilin University for seven years from September 2000 to July 2007. He studied in the First Hospital of Jilin University from 2007 to 2008 and took up IMBA courses in Beijing Jiaotong University from 2009 to 2011. From 2011 to 2014, he worked as the General Manager in Changchun Changyuan Pharmaceutical Industry. He has been working in Jilin Province Huinan Changlong Bio-pharmancy Company Limited as executive deputy general manager.

Mr. Zhang Yi is son of Mr. Zhang Hong, the chairman and executive director of the Company.

Xu Xiang Fu

Aged 51, male, held a tertiary qualification. He graduated from the School of Medicine in Jilin, specializing in medicine, and is a senior engineer. He has been working for Changlong Pharmacy since 1992 and is currently the Deputy Technical General Manager of the Company. In 2015, he was awarded two patents for inventing the "Methodology for Retrieving Fucoidan" and "A Methodology for Retrieving Fucoidan". In 2016, he participated in the project of development and application in Haikun Shenxi Capsule and was awarded the second-tier prize in Jilin Province Science and Technology Award.

INDEPENDENT NON-EXECUTIVE DIRECTORS

Gao Yong Cai

Aged 65, male, Mr. Gao is a Chinese Certified Public Accountant. He has over 30 years of experience in audit and accounting services. He is currently serving as a partner of the Huinan Jin Shi Joint Certified Public Accountant (輝南金實聯合會計師事務所). Prior to this, he was a partner of Huinan County Audit Firm (輝南縣審計師事務所). He worked at the Resources Bureau of Huinan County (輝南縣物資局) from 1974 to 1994.

張翼

執行董事、常務副總經理,男,40歲,碩士學歷,2000年9月~2007年7月,吉林大學臨床系7年本碩連讀。2007年~2008年,吉林大學一院。2009年~2011年,北京交通大學IMBA。2011年~2014年,長春長源藥業公司總經理。2015年至今在吉林省輝南長龍生化藥業股份有限公司任常務副總經理。

張翼先生為本公司執行董事及主席張弘先生的 兒子。

徐向夫

男,51歲,大專學歷,畢業於吉林醫學院藥學專業,高級工程師。1992年~至今在長龍藥業工作,現任公司技術副總經理。2015年參與獲得「褐藻多糖硫酸酯提取方法」和「一種褐藻多糖硫酸酯提取方法」兩項發明專利,2016年參與海昆腎喜膠囊的開發與應用的項目,並獲得吉林省科學技術二等獎。

獨立非執行董事

高永オ

男,65歲,為中國註冊會計師。高先生於審計 及會計服務具逾三十年經驗。彼現時在輝南金 實聯合會計師事務所任職合夥人。在這之前, 彼曾於輝南縣審計師事務所任職合夥人。於 1974年至1994年於輝南縣物資局工作。

董事及高級管理層簡歷

Gao Qi Pin

Aged 69, male, is currently the Professor and Lecturer for Doctoral students in the research and development centre of Changchun University of Chinese Medicine. He graduated from Shenyang Pharmaceutical University with a Master's degree in 1982. He was the Deputy Dean and researcher of the provincial Academy of Sciences for Chinese Traditional Medicine from 1982 to 1998, during which he had been working in Kitasato Institute Hospital in Japan for two years and obtained the Doctoral degree after working in the University of Tromsø in Norway for more than four years. He was the Head of Jilin Provincial Institute for Drug Control and Secretary of party committee from 1998 to 2006. He is now the Professor and Lecturer for Doctoral students of Changchun College of Traditional Chinese Medicine, the Officer of Key Laboratory of Chinese Medicine Macromolecules in Jilin Province and the Officer of Key Research Centre for Active Components of Chinese Medicines in the Ministry of Education. He was the committee member of the eighth, ninth and tenth Chinese Pharmacopoeia Commission; the National New Drug Appraisal Expert; Science Advancement Award Appraisal Expert from the Ministry of Science, the Honoured President of provincial medicine society, senior associate expert from Jilin Province and the winner of special allowance from the State Council. He was once the person in charge for more than 20 national, provincial and divisional projects. He was involved in the research and development for three new medicines (Infantile spleenstrengthening oral solution (小兒健脾口服液), Colon Recovery Capsule (結腸康膠囊), Ginseng Glycopeptide Injection (人參糖肽注射液)), and initiated around 100 enhancements of standard revision for medicines, which have been implemented by our provincial enterprises. He possessed five invention patents. As the first awardee, he won one top-tier provincial and divisional prize, three second-tier prizes and a number of participant prizes. He has reached a leading international level with certification on the research studies of the structural effect and relationship among ginseng polysaccharide, tremella polysaccharide, polysaccharide and microsphere connectors. He was ranked the Outstanding Communist Party model of the Work Committee for Organs Under Direct Supervision for twice. His study background and working experience are as follows: educated youth in remote villages (November 1968 to August 1973); the student of the medicine department of Shenyang Medical College (August 1973 to October 1976); the pharmacist of the Jilin Provincial Institute (Baicheng District) for Drug Control (October 1976 to October 1980); the Master's degree postgraduate of Shenyang Medical College (October 1980 to December 1982); the Research Assistant, Research Associate, Researcher, Deputy Head, Head, Deputy Dean of School of Research of Chinese Medicines of the Jilin Province (December 1982 to March 1998), and among which: the Research Assistant of Kitasato Institute Hospital in Japan (August 1986 to August 1988); the Doctoral Postgraduate, Senior Visiting Scholar and Guest Researcher in the University of Tromsø in Norway (October 1993 to March 1998); the Senior Pharmacist and Head of Jilin Provincial Institute for Drug Control and Secretary of party committee (March 1998 to March 2006); the Professor and Officer of the research and development centre of Changchun University of Chinese Medicine (March 2006 until now).

高其品

男,69歳,現為長春中醫藥大學研發中心教 授,博士生導師。1982年畢業於瀋陽藥科大 學,獲碩士學位;1982年~1998年工作在省 中醫藥科學院,任副院長、研究員。在此期 間,到日本北裡研究所工作兩年,到挪威特魯 姆瑟大學工作四年多,獲得博士學位。1998 年~2006年在吉林省藥品檢驗所任所長、黨委 書記。現任長春中醫學院教授、博士生導師、 吉林省中藥大分子重點實驗室主任、教育部中 藥有效成分重點研究室主任。第八/九/十屆 國家藥典委員會委員;國家新藥評審專家;科 技部科技進步獎評審專家;省藥學會名譽理事 長、吉林省資深高級專家、國務院特殊津貼獲 得者;曾主持國家、省部級課題二十餘項。研 發新藥三項(小兒健脾口服液、結腸康膠囊、 人參糖肽注射液),主持藥品標準修訂提高近 百項,均已在我省企業轉化。獲有關發明專利 五項。作為第一獲獎人獲省、部級一等獎一 項,二等獎三項,參加人多項。在人參多糖、 銀耳多糖、多糖與微球連接物等構效關係的 研究,經鑒定達到了國際領先水準。曾兩次評 為省直工委優秀共產黨員標兵。學習及工作經 驗:1968年11月~1973年8月下鄉知識青年。 1973年8月~1976年10月瀋陽藥學院藥學系學 員。1976年10月~1980年10月吉林省白城地 區藥品檢驗所藥師。1980年10月~1982年12 月瀋陽藥學院碩十研究生。1982年12月~1998 年3月吉林省中醫中藥研究院、助研、副研、 研究員、副所長、所長、副院長。其中:1986 年8月~1988年8月日本北裡研究所助理研究 員。1993年10月~1998年3月挪威特魯姆瑟大 學博士研究生高訪學者客座研究員。1998年3 月~2006年3月吉林省藥品檢驗所主任藥師、所 長、黨委書記。2006年3月至今長春中醫藥大 學研發中心教授、主任。

董事及高級管理層簡歷



Aged 49, female, holds a bachelor's degree. Ms. Tian has been working at Jilin Huifa Law Firm (吉林省輝發律師事務所) since March 1993 and has over 20 years of experience in legal matters. She is currently serving as the director of Jilin Huifa Law Firm.

SUPERVISORS

Yan Li Yu

Aged 50, male, held a tertiary qualification. He has been working in Jilin Province Huinan Changlong Bio-pharmancy Company Limited since 1989 and is now the Superintendent of sales division of Changlong Pharmacy. He worked in the material division of Changlong Pharmcy from 1989 to 1994. He worked in the marketing and sales division of Changlong Pharmcy from 1996 to 1996. He worked in the material division of Changlong Pharmcy from 1996 to 2007. From 2007 until now, he has been working in the sales division of Changlong Pharmacy.

Qiao Xiao Chun

Aged 45, female, held a tertiary qualification. She has been working in Jilin Province Huinan Changlong Bio-pharmancy Company Limited since 1994 and is now the Workshop Officer of the solid pharmacy workshop of Changlong Pharmacy. She worked as a supporting staff for Changlong Pharmcy from July 1994 to January 1997. She was the Sales Manager stationed in Tianjin for Changlong Pharmacy from 1997 to 2003. She assumed the position of Superintendent of quality control division of Changlong Pharmacy from 2003 to 2012. Between 2012 and 2014, she was the Merchandiser of production supplies division of Changlong Pharmacy. She was the Deputy Head of production management division of Changlong Pharmacy from 2014 to 2016. From 2017 until now, she is the Workshop Officer of the solid pharmacy workshop of Changlong Pharmacy.

Wang Ying Xu

Aged 37, male, holds an associate degree. He worked in Jilin Huatai Certified Public Accountants (吉林省華泰會計師事務所) from September 2006 to December 2006. Since 2007, he has been working in Jilin Province Huinan Changlong Bio-pharmacy Company Limited and now serves as officer in finance department of the Company.

OTHER SENIOR MANAGEMENT

Mok Sai Cheong Mark

Aged 40, male, is the qualified accountant and company secretary. He holds a Bachelor's degree in accounting. He is a member of the Hong Kong Institute of Certified Public Accountants and a fellow of the Association of Chartered Certified Accountants. He has over 15 years of experience in auditing and accounting.

田傑

女,49歲,大學本科學歷,1993年3月在吉林 省輝發律師事務所工作任職至今,有法律專業 工作二十多年經驗。現任吉林省輝發律師事務 所主任。

監事

鄢禮玉

男,50歲,大專學歷,1989年至今在吉林省輝南長龍生化藥業股份有限公司工作,現任長龍藥業銷售部科員。1989年~1994年長龍藥業物料部。1994年~1996年長龍藥業市場銷售部。1996年~2007年長龍藥業物料部。2007年至今長龍藥業銷售部。

香鼬春

女,45歲,大專學歷,1994年至今在吉林 省輝南長龍生化藥業股份有限公司工作,現 任長龍藥業固體製劑一車間車間主任。1994 年7月~1997年1月長龍藥業後勤工作。1997 年~2003年長龍藥業駐天津銷售經理。2003 年~2012年長龍藥業質量保證部科員。2012 年~2014年長龍藥業生產供應部採購員。2014 年~2016年長龍藥業生產管理部副部長。2017 年至今長龍藥業固體製劑一車間車間主任。

王英旭

男,37歲,大專學歷,2006年9月~2006年12 月在吉林省華泰會計師事務所任職,2007年至 今在吉林省輝南長龍生化藥業股份有限公司工 作,現任長龍藥業財務部科員。

其他高級管理層

莫世昌

合資格會計師,公司秘書,男,40歲,會計學 學士。現為香港會計師公會註冊會計師及英國 特許公認會計師公會資深會員。莫先生已有逾 十五年審計及會計經驗。

董事會報告書



董事會欣然提呈其年報及本公司及本集團截至 二零二零年十二月三十一日止年度經審核財務 報表。

BASIS OF PREPARATION

The Company was established as a state-owned enterprise in the People's Republic of China (the "PRC") in 1989. On 29 December 1995, under the relevant provisions of the PRC Company Law, the Company was re-organised from a state-owned enterprise to a limited liability company. On 16 August 1996, with the approval of the Economic Restructuring Commission of Jilin Province, the Company was further converted into a joint stock limited company. On 20 April 1999, the Company made a bonus issue from capitalisation of retained profits at the proportion of one bonus share for every two existing shares.

The Company's H shares are listed on GEM of the Stock Exchange of Hong Kong Limited (the "Stock Exchange") on 24 May 2001.

PRINCIPAL ACTIVITY AND BUSINESS REVIEW

The Group is principally engaged in the manufacture and distribution of Chinese medicines and pharmaceutical products in the PRC under the brand names of Changlong and Qing Tong. There were no changes in the nature of the Group's principal activities during the year.

Business review of the Group is set out in the paragraph headed "Management Discussion and Analysis" of this annual report.

SEGMENTAL INFORMATION

The Group has only one business segment which is the manufacture and distribution of Chinese medicines and pharmaceutical products in the PRC. In 2020, revenue of the Group was generated entirely from sales in the PRC and all identifiable assets of the Group are located in the PRC. Accordingly, no business or geographical segmental analysis is prepared for the year.

RESULTS AND DIVIDENDS

The profit of the Group for the year ended 31 December 2020 and the state of affairs of the Company and of the Group at that date are set out in the financial statements on pages 51 to 123.

The Directors do not recommend the payment of a final dividend.

編製基準

本公司於一九八九年在中華人民共和國(「中國」)成立為一間國有企業。於一九九五年十二月二十九日,根據中國公司法有關條文,本公司由一間國有企業重組為一間有限責任公司。於一九九六年八月十六日,經吉林省經濟改革委員會的批准,本公司進一步改組為一間股份有限公司。於一九九九年四月二十日,本公司按兩股現有股份派發一股紅股的比例,將保留溢利化作資本以進行紅股發行。

本公司H股於二零零一年五月二十四日在香港聯合交易所有限公司(「聯交所」)GEM上市。

主要業務及業務回顧

本集團業務主要在中國製造及分銷長龍和清通 品牌中藥及醫藥產品。本集團的主要業務性質 於本年度期間並無改變。

本集團業務回顧載於本年報「管理層討論及分析 |一段。

分類資料

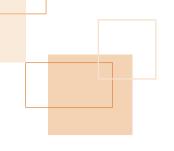
本集團只有一個業務分類,即於中國製造和分銷中藥及醫藥產品。於二零二零年,本集團收入全部來自中國之銷售,且本集團所有可識別資產均位於中國。因此,本年度並無編製業務或地區分類分析。

業績及股息

本集團截至二零二零年十二月三十一日止年度 之溢利,以及本公司及本集團於該日期之事務 狀況已載列於財務報表第51至123頁。

董事不建議派發末期股息。

董事會報告書



SUMMARY FINANCIAL INFORMATION

The following is a summary of the published results and the assets and liabilities of the Group prepared on the basis set out in the notes below. This summary is not part of the audited financial statements.

財務資料概要

業績

以下為本集團已公佈業績以及資產及負債之概要,乃按下文附註所載基準編製,本概要不屬 經審核財務報表之一部分。

Results

		2020 二零二零年 RMB'000 人民幣千元	2019 二零一九年 RMB'000 人民幣千元
Revenue	收入	622,250	645,885
Profit before income tax Income tax expense	除所得税前溢利 所得税支出	150,041 (23,483)	175,294 (30,568)
Profit for the year from ordinary activities attributable to owners of the Company	本年度本公司股權持有人應佔 日常業務溢利	126,558	144,726

Assets and liabilities

資	產	及	負	倩

		2020 二零二零年 RMB'000 人民幣千元	2019 二零一九年 RMB'000 人民幣千元
Total assets	總資產	1,804,503	1,671,477
Total liabilities	總負債	(459,021)	(432,944)
Net assets	資產淨值	1,345,482	1,238,533

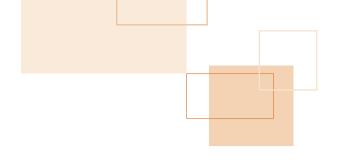
BEARER BIOLOGICAL ASSETS, PROPERTY, PLANT AND EQUIPMENT AND INTANGIBLE ASSETS

Details of movements in bearer biological assets, property, plant and equipment, and intangible assets of the Group during the year are set out in Notes 16, 17 and 21 to the financial statements respectively.

不記名生物資產、物業、廠房及設 備以及無形資產

於年內,本集團不記名生物資產、物業、廠房 及設備以及無形資產之變動詳情分別載於財務 報表附註16、17及21。

董事會報告書



MATERIAL INVESTMENTS, ACQUISITIONS AND DISPOSALS OF SUBSIDIARIES AND AFFILIATED COMPANIES

The Group made no material acquisitions or disposals of subsidiaries and affiliated companies during the year ended 31 December 2020. As at 31 December 2020, the Group had no other future plans for material investments or significant changes in capital assets of subsidiaries and affiliated companies.

SUBSIDIARIES

Particulars of the subsidiaries of the Company are set out in Note 20 to the financial statements.

BORROWINGS

Particulars of borrowings of the Group are set out in Note 30 to the financial statements.

CAPITAL STRUCTURE

The operations of the Group were financed mainly by shareholders' equity. The Group will continue to adopt its treasury policy of placing the Group's cash and cash equivalents in interest bearing deposits, and to fund operations with internal resources.

SHARE CAPITAL

Details of movements in share capital of the Company during the year are set out in Note 33 to the financial statements.

RESERVES

Details of movements in reserves of the Group and of the Company during the year are set out in the consolidated statement of changes in equity and in Note 34 to the financial statements respectively.

DISTRIBUTABLE RESERVES

As at 31 December 2020, the reserves of the Company available for cash distribution or distribution in specie was amounted to approximately RMB1,212,225,000 (2019: RMB1,101,692,000).

MAJOR CUSTOMERS AND SUPPLIERS

During the year, the Group sold about 15% of its goods to its five largest customers (2019: 14%) and sales to the largest customer included therein accounted for 5% (2019: 5%) of the Group's total sales.

In the year under review, the Group's purchases from the five largest suppliers accounted for about 22% (2019: 45%) of the Group's total purchases and purchases from the largest suppliers therein accounted for 9% (2019: 17%) of the Group's total purchases.

重大投資、收購及出售附屬公司及 聯屬公司

本集團於截至二零二零年十二月三十一日止年 度內概無作出任何附屬公司及聯屬公司之重大 收購及出售。於二零二零年十二月三十一日, 本集團並無其他未來計劃對任何附屬公司及聯 屬公司作重大投資或資本資產大幅改動。

附屬公司

本公司附屬公司之詳情載於財務報表附註20。

借貸

本集團貸款之詳情載於財務報表附註30。

股本結構

本集團之營運主要由股權支付。本集團將繼續 採納其財務政策,將本集團之現金及現金等值 物存放於計息存款並以內部資源支付其營運所 需資金。

股本

本公司於本年度內之股本變動詳情載於財務報 表附註33。

儲備

本集團及本公司於年內之儲備變動詳情分別載 於綜合權益變動表及財務報表附註34。

可分配儲備

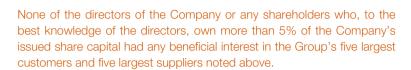
於二零二零年十二月三十一日,本公司可用作現金分配或實物分配之儲備約達人民幣1,212,225,000元(二零一九年:人民幣1,101,692,000元)。

主要客戶及供應商

於本年度內,本集團向五大客戶出售約15% (二零一九年:14%)之貨品,其中最大客戶佔 本集團總銷售額5%(二零一九年:5%)。

於回顧年度內,本集團五大供應商佔本集團總採購額約22%(二零一九年:45%),其中最大供應商佔本集團總採購額9%(二零一九年:17%)。

董事會報告書



就董事所知,擁有本公司已發行股本5%以上的本公司董事或任何股東概無於上述本集團五大客戶及五大供應商中擁有任何實益權益。

FOREIGN EXCHANGE RISK

For the years ended 31 December 2020 and 2019, the Group mainly generated revenue and incurred costs in Renminbi. The directors consider the impact on foreign exchange exposure of the Group is minimal. Accordingly the Group did not employ any financial instruments for hedging purposes.

CAPITAL COMMITMENTS

Details of the capital commitments of the Group as at 31 December 2020 are set out in Note 35 to the financial statements.

CONTINGENT LIABILITIES

As at 31 December 2020 and 2019, the Group had no material contingent liabilities.

DIRECTORS AND SUPERVISORS

The Directors and Supervisors of the Company during the year and up to the date of this report were as follows:

Executive Directors

Mr. Zhang Hong (Chairman)

Mr. Zhang Xiao Guang

Mr. Zhao Bao Gang

Mr. Wu Guo Wen

Mr. Zhang Yi

Mr. Xu Xiang Fu

Independent Non-Executive Directors

Mr. Gao Yong Cai

Ms. Tian Jie

Mr. Gao Qi Pin

Supervisors

Mr. Wang Ying Xu

Mr. Yan Li Yu

Ms. Qiao Xiao Chun

DIRECTORS' AND SENIOR MANAGEMENT'S BIOGRAPHIES

Biographical details of the Directors of the Company and the senior management of the Group are set out in the section "Biographical Details of Directors and Senior Management" of the annual report.

外匯風險

截至二零二零年及二零一九年十二月三十一日 止年度,本集團之主要收益及成本乃以人民幣 計算。董事認為,外匯風險對本集團之影響甚 微。因此,本集團並無運用任何金融工具作對 沖用涂。

資本承擔

本集團於二零二零年十二月三十一日之資本承 擔之詳情已載於財務報表附註35。

或然負債

於二零二零年及二零一九年十二月三十一日, 本集團並無任何重大或然負債。

董事及監事

本公司於本年內及截至本報告日期的董事及監 事如下:

執行董事

張弘先生(主席)

張曉光先生

趙寶剛先生

吳國文先生

張翼先生

徐向夫先生

獨立非執行董事

高永才先生

田傑女十

高其品先生

監事

王英旭先生


鄢禮玉先生

喬曉春女士

董事及高級管理層簡介

本公司董事及本集團高級管理層之簡介詳情載於年報「董事及高級管理層簡歷」一節。

董事會報告書



DIRECTORS OF SUBSIDIARIES

Listed below are the names of all the Directors who have served on the boards of the Group's subsidiaries during the year and up to the date of this Report:

Zhang Hong Zhang Xiao Guang Zhao Bao Gang Wu Guo Wen Zhang Yi

EMOLUMENTS OF DIRECTORS AND SUPERVISORS AND THE FIVE HIGHEST PAID INDIVIDUALS

Details of the Directors' and Supervisors' emoluments and those of the five highest paid individuals in the Group are set out in Note 14 to the financial statements.

DIRECTORS' AND SUPERVISORS' SERVICE CONTRACTS OR LETTERS OF APPOINTMENT

Each of the Directors and Supervisors (including the Independent Non-Executive Directors and the Supervisors) has entered into a service contract or letter of appointment with the Company for a term of three years. None of the Directors or the Supervisors had entered into any service contract or letter of appointment with the Company which is not terminable by the Company within one year without payment of compensation, other than statutory compensation.

DIRECTORS' AND SUPERVISORS' INTERESTS IN CONTRACTS

No directors had a significant beneficial interest, either directly or indirectly, in any contract of significance to the business of the Group to which the Company or its subsidiaries was a party during the year.

PURCHASE, SALES OR REDEMPTION OF LISTED SECURITIES

Neither the Company nor its subsidiaries purchased, sold or redeemed any of the Company's listed securities during the year.

PERMITTED INDEMNITY PROVISION

At no time during the financial year and up to the date of this directors' report, there was or is, any permitted indemnity provisions being in force for the benefit of any of the directors of the Company or any of its subsidiaries.

附屬公司董事

以下為所有於本年度內及截至本報告日期止之 期間出任本集團附屬公司董事的人士:

張弘 張曉 趙寶國 吳國文 張翼

董事、監事及五位最高薪人士之 酬金

董事、監事及本集團五位最高薪人士之酬金詳 情載於財務報表附註14。

董事及監事之服務合約或委任書

各董事及監事(包括獨立非執行董事及監事)已 與本公司訂立為期三年之服務合約或委任書。 董事及監事概無與本公司訂有本公司不得於一 年內終止而毋需支付賠償款項(法定賠償除外) 之服務合約或委任書。

董事及監事於合約中之權益

董事於年內概無於本公司或其附屬公司作為一 方且對本集團的業務屬重要的任何合約中擁有 直接或間接的重大實益權益。

購買、出售或贖回上市證券

年內,本公司或其附屬公司概無購買、出售或 贖回本公司任何上市證券。

獲准許彌償條文

於財政年度及截至本董事會報告書日期止任何時間,概無曾經存在或現存任何以本公司或其任何附屬公司之董事為受益人之獲准許彌償條 文生效。

DIRECTORS' AND SUPERVISORS' INTERESTS IN SHARES

At 31 December 2020, the interests and short positions of the Directors, supervisors and chief executives of the Company in the shares, underlying shares and debentures of the Company and its associated corporations (within the meaning of Part XV of the Securities and Futures Ordinance (the "SFO") as recorded in the register required to be kept under Section 352 of the SFO or as otherwise notified to the Company and the Stock Exchange pursuant to the minimum standards of dealing by directors as referred to in Rule 5.46 to 5.67 of the Rules Governing the Listing of Securities on GEM of the Stock Exchange (the "GEM Listing Rules") were as follows:

董事及監事於股份的權益

於二零二零年十二月三十一日,本公司董事、 監事及主要行政人員於本公司及其相聯法團 (定義見證券及期貨條例(「證券及期貨條例」) 第XV部)的股份、相關股份及債券中擁有根據 證券及期貨條例第352條,須列入該條所述登 記冊的權益及淡倉,或根據聯交所GEM證券上 市規則(「GEM上市規則」)第5.46條至5.67條所 指董事買賣最低標準而須知會本公司及聯交所 的權益及淡倉如下:

Long positions in shares

於股份的長倉

Director	Type of interests	Capacity	Number of Domestic Shares	Percentage of Domestic Shares	Percentage of total registered Share Capital 佔總註冊股本
董事	權益類別	身份	內資股數目	佔內資股百分比	的百分比
Zhang Hong 張弘	Personal 個人	Beneficial owner 實益擁有人	101,937,000	26.29	18.19
Zhang Xiao Guang 張曉光	Personal 個人	Beneficial owner 實益擁有人	42,315,000	10.91	7.55
Xu Xiang Fu 徐向夫	Personal 個人	Beneficial owner 實益擁有人	5,227,000	1.348	0.933
Wu Guo Wen 吳國文	Personal 個人	Beneficial owner 實益擁有人	900,000	0.232	0.161

Save as disclosed above, as at 31 December 2020, none of the Directors, supervisors and chief executives of the Company has any interests and short positions in the shares, underlying shares and debentures of the Company and its associated corporations (within the meaning of Part XV of the SFO) as recorded in the register required to be kept under section 352 of the SFO or as otherwise notified to the Company and the Stock Exchange pursuant to the minimum standards of dealing by directors as referred to in Rule 5.46 to 5.67 of the GEM Listing Rules.

除上文所披露者外,於二零二零年十二月三十一日,本公司董事、監事及主要行政人員概無於本公司及其相聯法團(定義見證券及期貨條例第XV部)的股份、相關股份及債券中擁有根據證券及期貨條例第352條,須列入該條所述登記冊的權益及淡倉,或根據GEM上市規則第5.46條至5.67條所指董事買賣最低標準而須知會本公司及聯交所的權益及淡倉。

DIRECTORS' RIGHTS TO ACQUIRE SHARES

Saved as disclosed under the headings "Directors' and supervisors' interests in shares" above, at no time during the year were there any rights to acquire benefits by means of the acquisition of shares in or debentures of the Company granted to any director, supervisor and chief executive or their respective spouses or children under 18 years of age, or were any such rights exercised by them; or was the Company, its holding company, or any of its subsidiaries a party to any arrangement to enable the directors, supervisors and chief executives to acquire such rights in any other body corporate.

INTERESTS DISCLOSEABLE UNDER THE SFO AND SUBSTANTIAL SHAREHOLDERS

As at 31 December 2020, the following persons (other than the Directors, supervisors and chief executives of the Company) had interests and short positions in the shares and underlying shares of the Company as recorded in the register required to be kept under Section 336 of the SFO.

Long positions in Domestic shares

董事購入股份的權利

除上文「董事及監事於股份的權益」一段所披露者外,各董事、監事及主要行政人員或彼等各自的配偶或十八歲以下子女概無獲授或行使任何透過購入本公司股份或債券而獲取利益之權利;而本公司、其控股公司或其任何附屬公司亦無訂立任何安排,讓董事、監事及主要行政人員可於任何其他法團購入該等權利。

根據證券及期貨條例須予披露的權 益及主要股東

於二零二零年十二月三十一日,按照本公司根據證券及期貨條例第336條置存的股東名冊顯示,以下人士(本公司董事、監事及主要行政人員除外)於本公司股份及相關股份中持有權益及淡倉。

於內資股的長倉

Name of shareholder	Capacity/ Nature of interest	Number of Domestic Shares	Percentage of Domestic Shares	Percentage of total registered Share Capital 佔總註冊股本
股東名稱 	身份/權益性質	入資股數目 ————————————————————————————————————	佔內資股百分比 ————————————————————————————————————	的百分比 ————————————————————————————————————
Huinan County SAB (Note) 輝南縣財源投資有限責任公司(附註)	Beneficial owner 實益擁有人	81,975,000	21.14	14.63

Note: Apart from the equity interest in the Company, Huinan County SAB does not have any direct or indirect interest in the Company, including representatives in the Board of Directors.

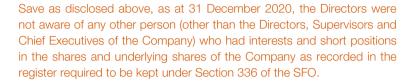
附註:除卻佔本公司的股本權益外,輝南縣財源投資有限責任公司並無擁有本公司的任何直接或間接權益,包括在董事會內的代表。

Long positions in H shares

於H股的長倉

Name of shareholder	Capacity	Number of H Shares	Percentage of H Shares	Percentage of total registered Share Capital 佔總註冊股本
股東名稱 ————————————————————————————————————	身份 ————————————————————————————————————	H股數目 	佔H股百分比 ————————	的百分比
Chen Jingwei 陳京偉	Beneficial owner 實益擁有人	29,520,000	17.11	5.269
Shen Qianzhen 沈茜珍	Beneficial owner 實益擁有人	13,996,000	8.11	2.498

董事會報告書



MANAGEMENT CONTRACTS

No contracts concerning the management and administration of the whole or any substantial part of the business of the Group and the Company were entered into or were in existence during the year.

COMPETING INTEREST

None of the Directors, the management shareholders, the significant shareholders or the substantial shareholders (as defined in the GEM Listing Rules) of the Company had any interest in a business, which competes or may compete with the business of the Group.

PRE-EMPTIVE RIGHT

There are no provisions for pre-emptive rights under the article of association of the Company or the laws of the PRC, being the jurisdiction in which the Company was established, which would oblige the Company to offer new shares on a pro rata basis to existing shareholders.

CONNECTED TRANSACTIONS

During the year, the Group had no material related party transactions, which constituted connected transactions under the GEM Listing Rules.

STAFF RETIREMENT SCHEME

Details of the staff retirement scheme of the Group and the employer's staff retirement costs charged to the profit and loss account for the year are set out in note 15 to the financial statements.

AUDIT COMMITTEE

The Company set up an Audit Committee on 24 May 2001 with written terms of reference in compliance with the requirements as set out in Rules 5.28 and 5.29 of the GEM Listing Rules. The primary duties of the Audit Committee are to review and provide supervision over the financial reporting procedures and internal control system of the Group.

The committee has reviewed with the management the accounting principles and practices adopted by the Group and discussed internal controls and financial reporting matters, including a review of the audited results of the Group for the year ended 31 December 2020.

除上述所披露者外,於二零二零年十二月三十一日,按證券及期貨條例第336條存置之股東名冊所示,董事並不知悉任何其他人士(本公司董事、監事及主要行政人員除外)擁有本公司股份及相關股份的權益及淡倉。

管理合約

年內,本公司概無訂立任何有關本集團及本公司全部或任何重大部分業務之管理及行政之合約,亦無仍有效之該等合約。

競爭權益

本公司各董事、管理層股東、高持股量股東或主要股東(定義見GEM上市規則)概無於對本集 團業務構成或可能構成競爭的任何業務中擁有 任何權益。

優先購股權

本公司之公司章程細則或中國法律(即本公司 成立之司法權區)並無有關優先購股權之規 定,並無要求本公司須按比例向現有股東發售 新股。

關連交易

於本年度內,本集團並無根據GEM上市規則構 成關連交易之重大關連人士交易。

僱員退休計劃

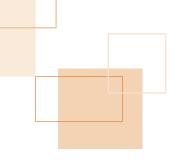
本集團之僱員退休計劃及於年內損益賬中扣除 之僱主所承擔之僱員退休成本之詳情載於財務 報表附註15。

審核委員會

本公司於二零零一年五月二十四日成立審核委員會,並遵照GEM上市規則第5.28及5.29條之規定,訂立書面職權範圍。審核委員會之主要職責是審核及監督本集團之財務報告程序及內部監控系統。

委員會已與管理層檢討本集團採納之會計原則 及慣例,並商討有關內部監控及財務報告事 宜,包括審核本集團截至二零二零年十二月 三十一日止年度之經審核業績。

董事會報告書



FIVE YEAR FINANCIAL SUMMARY

A summary of the results and of the assets and liabilities of the Group for the last five financial years, as extracted from the published audited financial statements and reclassified as appropriate, is set out on page 124 of the annual report. This summary does not form part of the audited financial statements.

PUBLIC FLOAT

Based on the information that is publicly available to the Company and to the best of the directors' knowledge, as at the date of this annual report, there was a sufficient prescribed public float of the issued shares of the Company under the GEM Listing Rules.

CORPORATE GOVERNANCE

A report on the principle corporate governance practices adopted by the Company is set out on pages 28 to 35 of the annual report.

AUDITORS

A resolution will be submitted to Annual General Meeting of the Company to re-appoint the auditors, Reanda Lau & Au Yeung (HK) CPA Limited.

By order of the Board

Zhang Hong

Chairman

Jilin Province, PRC 31 March 2021

五年財務摘要

本集團過去五個財政年度之業績、資產及負債 摘要,乃摘錄自已刊發之經審核財務報表, 且已於合適時作出重新歸類,載於年報第124 頁。該摘要並不構成經審核財務報表之一部 分。

公眾持股量

根據本公司獲得之公開資料及據董事所知,於本年報刊發日期,根據GEM上市規則,本公司已發行股份之公眾持股量充足。

企業管治

有關本公司所採納主要企業管治常規之報告載 於年報第28至35頁。

核數師

本公司將於週年股東大會上提呈決議案以續聘 利安達劉歐陽(香港)會計師事務所有限公司為 本公司核數師。

承董事會命

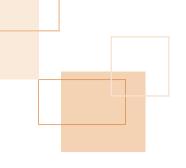
張弘

主席

中國吉林省

二零二一年三月三十一日

企業管治報告



CORPORATE GOVERNANCE PRACTICES

The Company is committed to achieve high standards of corporate governance to safeguard the interest of its shareholders and enhance its corporate value. Throughout the year ended 31 December 2020 and up to the date of this annual report, the Company has complied with the Corporate Governance Code as set out in Appendix 15 of the GEM Listing Rules.

CODE OF CONDUCT REGARDING SECURITIES TRANSACTIONS BY DIRECTORS

The Company has adopted a code of conduct regarding securities transactions by directors on terms no less than the required standard of dealings as set out in rules 5.48 to 5.67 of the GEM Listing Rules. The Company has also made specific enquiry of all Directors and the Company was not aware of any non-compliance with the required standard of dealings and its code of conduct regarding securities transactions by Directors throughout the year ended 31 December 2020.

BOARD OF DIRECTORS AND BOARD MEETINGS

The Directors of the Company during the year and up to the date of this report were:

Executive Directors

Mr. Zhang Hong (Chairman)

Mr. Zhang Xiao Guang

Mr. Zhao Bao Gang

Mr. Wu Guo Wen

1VII. VVA GAO VVC

Mr. Zhang Yi

Mr. Xu Xiang Fu

Independent Non-Executive Directors

Mr. Gao Yong Cai Ms. Tian Jie

Mr. Gao Qi Pin

As at the date of this report, the Board comprised nine Directors, six of whom are Executive Directors, three of whom are INEDs of the Company. Details of backgrounds and qualifications of each Director are set out on the section headed "Biographical Details of Directors and Senior Management" of this annual report.

企業管治常規

本公司致力於達致高標準的企業管治,以保障 其股東權益及提升其企業價值。截至二零二零 年十二月三十一日止整個年度及直至本年報刊 發日期,本公司已遵守GEM上市規則附錄15所 載企業管治守則。

董事進行證券交易的標準守則

本公司已就董事進行證券交易採納操守準則,條款不寬於GEM上市規則第5.48至5.67條所載董事進行證券交易的標準守則。本公司經向全體董事作出特定查詢後,於截至二零二零年十二月三十一日止年度全年,本公司並不知悉任何不遵守證券交易規定交易準則和有關董事進行證券交易操守準則之情況。

董事會及董事會會議

年內及截至本報告日期,本公司董事有:

執行董事

張弘先生(主席)

張曉光先生

趙寶剛先生

吳國文先生

張翼先生

徐向夫先生

獨立非執行董事

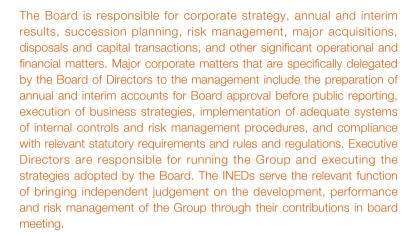
高永才先生

田傑女士

高其品先生

於本報告日期,董事會由九名董事組成,其中 六名為本公司之執行董事,三名為本公司之獨 立非執行董事。各董事的背景及資歷詳情載於 本年報「董事及高級管理層簡歷」一節。

企業管治報告



All Directors have been given sufficient time and attention to the affairs of the Group. Each executive Director has sufficient experience to hold the position so as to carry out his duties effectively and efficiently.

The Board considers that each INED of the Company is independent in character and judgement. The Company has received from each INED a written confirmation of his independence pursuant to Rule 5.09 of the GEM Listing Rules.

The Board meets at least four times each year at approximately quarterly intervals to discuss the Group's business development, operation and financial performance. Board papers are circulated not less than 7 days before the Board meetings to enable the Directors to make informed decisions on matters to be raised at the board meetings. Minutes of board meetings are kept be the Company Secretary and are open for inspection at any reasonable time on reasonable notice by any Director.

To the best knowledge of the Directors, other than the family relationship disclosed in the biographical details of directors and senior management set out on pages 15 to 18 of this annual report, there is no financial, business and family relationship among the members of the Board.

董事會負責企業策略、年度及中期業績、繼任等劃、風險管理、主要收購、出售及資事會見,以及其他重大營運及財務事宜。董事會財授予管理層處理之重大公司事宜包括編製作度及中期賬目並於公開公佈前供董事會抵准及中期賬目並於公開公佈前供董事會抵入及遵守相關法定規定、規則董會採納之策略。獨立非執行董事透過在董事會議上發表意見,履行為本集團的發展、表現和風險管理計入獨立判斷的有關功能。

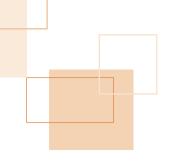
所有董事已獲給予充份時間和資料關注本集團 事務。每名執行董事均有足夠經驗擔任其職位 以有效和有效率執行職務。

董事會認為,本公司各獨立非執行董事的身份 及判斷均具獨立性。本公司已接獲各獨立非執 行董事之確認書,確認彼等符合GEM上市規則 第5.09條所載有關獨立性之規定。

董事會每年最少舉行四次會議,約每一季度舉行一次,討論本集團的業務發展、營運及財務表現。董事會文件須於董事會會議前最少7天發出,使董事可就提呈董事會會議的事項作出知情決定。董事會會議記錄由公司秘書備存,任何董事可在發出合理通知下於任何合理時段查閱董事會會議記錄。

據董事所知悉,除於本年報第15至18頁所載的 董事及高級管理層簡歷中披露的親屬關係外, 董事會各成員之間並無財務、業務及親屬關 係。

企業管治報告



Board meetings

During the year, six regular board meetings were held. Details of the attendance of the Directors are as follows:

董事會會議

年內,已舉行六次常規董事會會議。董事會出 席詳情如下:

Directors	董事	Meetings attended/held 已出席/已舉行會議
	+1.	
Executive Directors	執行董事	
Mr. Zhang Hong (Chairman)	張弘先生 <i>(主席)</i>	6/6
Mr. Zhang Xiao Guang	張曉光先生	6/6
Mr. Zhao Bao Gang	趙寶剛先生	6/6
Mr. Wu Guo Wen	吳國文先生	6/6
Mr. Zhang Yi	張翼先生	6/6
Mr. Xu Xiang Fu	徐向夫先生	6/6
Independent Non-Executive Directors	獨立非執行董事	
Mr. Gao Yong Cai	高永才先生	6/6
Ms. Tian Jie	田傑女士	6/6
Mr. Gao Qi Pin	高其品先生	6/6
IVII. Gau Qi FIII	间共叫儿工	0/0

Apart from the above regular board meetings of the years, the Board of Directors will meet on other occasions when a board-level decision on a particular matter is required. The Directors will receive details of agenda items for decision and minutes of committee meetings in advance of each board meeting.

除上述各年度之定期董事會會議外,董事會可 在必須就特定事宜作出董事會層次之決定時另 行召開會議。於每次召開董事會會議前,董事 將預先收到須作決定之議程項目及委員會會議 記錄詳情。

CHAIRMAN AND CHIEF EXECUTIVE OFFICER

Under the code provision A.2.1, the roles of chairman and chief executive officer should be separated and should not be performed by the same individual. Mr. Zhang Hong assumes the role of both the chairman and the chief executive officer of the Company. The Board is of the view that this has not compromised accountability and independent decision making for the following reasons:

主席及行政總裁

根據守則條文A.2.1條規定,主席及行政總裁的 角色應各自獨立,不應由同一人士所擔任。張 弘先生現同時擔任本公司之主席及行政總裁。 董事會認為,此情況並未影響其問責及作出獨 立決定,原因如下:

- the Audit Committee composes exclusively of Independent Nonexecutive Directors:
- the Independent Directors have free and direct access to the Company's external auditors and independent professional advice when considered necessary.
- 審核委員會僅由獨立非執行董事組成;
- 獨立董事可於認為有需要時隨時和直接 尋求本公司外聘核數師意見及獨立專業 意見。

企業管治報告



INDEPENDENT NON-EXECUTIVE DIRECTORS

The Company appointed INEDs who have appropriate and sufficient experience and qualification to carry out their duties so as to protect the interests of shareholders. Mr. Gao Yong Cai, Mr. Gao Qi Pin and Ms. Tian Jie are the INEDs.

All INEDs are subject to retirement by rotation in accordance with the articles of association of the Company. All the existing INEDs are appointed for an initial term of three years and the term of office shall continue after the expiration of the initial term until at least 1 month's prior written notice is given by either party or the Company to terminate the same.

DIRECTORS' CONTINUING PROFESSIONAL DEVELOPMENT PROGRAMME

Every Director receives comprehensive, formal and tailored induction on appointment and they are continually updated on developments in the statutory and regulatory regime, and the business and market changes to facilitate the discharge of their responsibilities and obligations under the GEM Listing Rules and relevant statutory requirements.

To ensure that all Directors' contribution into the Board remain informed and relevant, they have participated in continuous professional development for the year ended 31 December 2020 to develop and refresh their knowledge and skill. During the year under review, the Company has provided updates and coordinated training on the GEM Listing Rules and relevant regulatory requirements to the Directors.

REMUNERATION COMMITTEE

According to the Code, the Company has set up a Remuneration Committee on 29 September 2005. As at the date of this report, the chairman of the committee is Mr. Gao Yong Cai, an INED, and other members include Ms. Tian Jie, Mr. Gao Qi Pin and Mr. Zhang Hong. The remuneration committee schedules meet at least once a year and the quorum necessary for the transaction of business is two.

主席張弘先生現為本公司主要股東且具備資深 行業經驗。彼受推動為本集團之增長及盈利能 力作出貢獻。董事會認為,擁有一位執行主席 乃符合本集團之最佳利益,因為藉此董事會可 受惠於獲得一位對本集團業務具深厚認識,並 有能力於有關事宜及發展適時引導董事會作出 討論和向董事會進行簡報的主席,藉以促進董 事會與管理層之間的公開交流。

獨立非執行董事

本公司委任的獨立非執行董事擁有適當和足夠 經驗及學歷履行職務,以保障股東權益。高永 才先生、高其品先生及田傑女士為獨立非執行 董事。

所有獨立非執行董事均須根據本公司組織章程 細則輪席告退。所有現有獨立非執行董事獲委 任之任期初步為三年,初步任期屆滿後任期將 會繼續,直至任何一方發出最少一個月書面通 知或本公司予以終止為止。

董事的持續專業發展課程

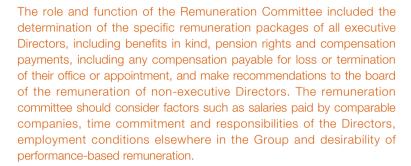
各董事於獲委任時均會獲得全面、正式及訂做的就任指引,並持續獲知會有關法定及監管制度的最新發展以及業務及市場變化,以協助其履行其於GEM上市規則及有關法例規定項下的職責及義務。

為確保全體董事均能為董事會作出知情及相關的決策,截至二零二零年十二月三十一日止年度內,彼等已持續參與專業發展,以精進並更新其知識和技能。於回顧年度內,本公司已根據GEM上市規則及相關監管規定為董事提供最新資訊及舉辦培訓。

薪酬委員會

根據守則,本公司已於二零零五年九月二十九 日設立薪酬委員會。於本報告日期,委員會主 席為獨立非執行董事高永才先生,其他成員包 括田傑女士、高其品先生及張弘先生。薪酬委 員會定期每年最少舉行一次會議,議事所須之 法定人數為兩人。

企業管治報告



For the financial year ended 31 December 2020, the Remuneration Committee held two meetings. The individual attendance records of each member are as follows:

薪酬委員會之角色及功能包括釐定所有執行董事之特定薪酬組合,包括實物利益、退休金及補償付款(包括因失去或終止彼等職位或委任應付之任何補償)以及向董事會就非執行董事之薪酬提供建議。薪酬委員會應考慮各種因素,例如可比較公司支付之薪金、董事承擔之時間及責任、本集團其他地方之聘用條件及按表現釐定薪酬之可取性。

於截至二零二零年十二月三十一日止財政年度,薪酬委員會舉行了兩次會議。各成員之個別出席記錄如下:

Members	成員	Meetings attended/held 已出席/已舉行會議
Mr. Gao Yong Cai	高永才先生	2/2
Ms. Tian Jie	田傑女士	2/2
Mr. Gao Qi Pin	高其品先生	2/2
Mr. Zhang Hong	張弘先生	2/2

For the year ended 31 December 2020, the Remuneration Committee reviewed matters relating to remuneration for the Directors and members of senior management, and discussed the remuneration policy of the Group.

The remuneration committee of the Company has considered and reviewed the existing terms of employment contracts of the Executive Directors and appointment letters of the INEDs. The Remuneration Committee of the Company considers that the existing terms of employment contracts of the Executive Directors and appointment letters of the INEDs are fair and reasonable.

本公司薪酬委員會已考慮和審議執行董事受聘合約及獨立非執行董事委任書之現行條款。本

公司薪酬委員會認為執行董事受聘合約及獨立非執行董事委任書之現行條款屬公平合理。

於截至二零二零年十二月三十一日止年度,薪

酬委員會審核了與董事及高級管理人員薪酬相

關事宜,並商討了本集團之薪酬政策。

NOMINATION COMMITTEE

The Company has established the Nomination Committee according to the relevant provisions of the GEM Listing Rules with written terms of reference. Its primary responsibilities include reviewing and supervising the framework, number of members and composition of the Board and making proposals to the Board in respect of any changes and identifying and nominating suitable persons for appointment of Director.

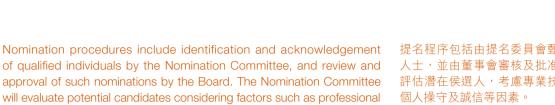
As at the date of this report, the Nomination Committee comprises of one Executive Director, Mr. Zhang Xiao Guang and three INEDs, Mr. Gao Yong Cai, Mr. Gao Qi Pin and Ms. Tian Jie, Mr. Gao Yong Cai is the chairman of the Nomination Committee.

提名委員會

本公司已根據GEM上市規則相關條文成立提名委員會,並以書面訂立其職權範圍。其主要責任包括審核和監督董事會之架構、成員人數及組織,並就任何變動向董事會作出建議和提名適當董事委任人選。

於本報告日期,提名委員會由一名執行董事張 曉光先生及三名獨立非執行董事高永才先生、 高其品先生及田傑女士所組成,高永才先生擔 任提名委員會主席。

企業管治報告



For the financial year ended 31 December 2020, the Nomination Committee held two meetings. During the meeting, the Nomination Committee has reviewed and discussed the framework, number of members and composition of the Board. Also, the Nomination Committee has identified and made proposals in respect of the outstanding appointment of Executive Directors and INEDs. The individual attendance records of each member are as follows:

expertise, relevant experience, personal ethics and integrity.

提名程序包括由提名委員會甄別及認可合資格 人士,並由董事會審核及批准。提名委員會將 評估潛在侯選人,考慮專業技能、相關經驗、

截至二零二零年十二月三十一日止財政年度, 提名委員會舉行了兩次會議。會上提名委員會 審議並討論了董事會架構、成員人數及組成。 提名委員會亦就執行董事及獨立非執行董事之 空缺人潠作出甄別及建議。各成員之個別出席 記錄如下:

成員	Meetings attended/held 已出席/已舉行會議
高永才先生	2/2
田傑女士	2/2
高其品先生	2/2
張曉光先生	2/2
	高永才先生 田傑女士 高其品先生

AUDIT COMMITTEE

The Audit Committee was established in 2001 and currently comprises three members, Mr. Gao Yong Cai, Mr. Gao Qi Pin and Ms. Tian Jie. All of them are INEDs. The chairman of the Audit Committee is Mr. Gao Yong Cai. The Board considers that each Audit Committee has broad commercial experience and there is a suitable mix of expertise in business, legal, accounting and financial management in the Audit Committee.

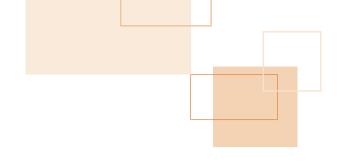
None of the members of the Audit Committee has any personal financial interests, conflicts of interests arising from cross-directorships or dayto-day involvement in the running of the business. During the year, the Audit Committee carried out their own independent review of the interim and annual financial statements and financial reports and statements included in circulars of the Company published during the year. The Audit Committee completed its review of the adequacy and effectiveness of the Company's systems of internal control and reported its findings and recommendations to the Board.

審核委員會

審核委員會成立於二零零一年,目前由高永才 先生、高其品先生及田傑女士三名成員組成。 彼等均為獨立非執行董事。審核委員會主席為 高永才先生。董事會認為各審核委員會成員均 具有廣泛的商業經驗,審核委員會內適當地融 合了商業、法律、會計及財務管理等方面的專 業知識。

審核委員會概無成員擁有任何個人權益、自跨 董事身份產生利益衝突或參與日常本公司業務 經營。年內,審核委員會曾獨立審閱年內刊發 載於本公司通函之中期及年度財務報表及財務 報告及報表。審核委員會亦完成審核本公司內 部監控系統之充足性和有效性,並向董事會報 告其調查結果及建議。

企業管治報告



The Audit Committee held four meetings during the year under review. Details of the attendance of the audit committee meetings are as follows:

審核委員會於回顧年度內共舉行四次會議。審 核委員會會議之出席詳情如下:

Members	成員	Meetings attended/held 已出席/已舉行會議
Mr. Gao Yong Cai	高永才先生	4/4
Ms. Tian Jie	田傑女士	4/4
Mr. Gao Qi Pin	高其品先生	4/4

The Group's unaudited quarterly and interim results and annual audited results during the year ended 31 December 2020 have been reviewed by the Audit Committee, which was of the opinion that the preparation of such results were complied with the applicable accounting standards and requirements and that adequate disclosure have been made.

AUDITOR'S REMUNERATION

Reanda Lau & Au Yeung (HK) CPA Limited was the auditor of the Company for the year ended 31 December 2020. Other than annual auditing services, Reanda Lau & Au Yeung (HK) CPA Limited did not provide non-auditing services to the Company or any of the Group's companies during the year.

Auditor's remuneration for the year ended 31 December 2020 is set out in Note 9 to the financial statements.

DIRECTORS' RESPONSIBILITIES FOR THE FINANCIAL STATEMENTS

The Directors have the responsibilities for the preparation of the financial statements of the Group and shall ensure that the financial statements are in accordance with statutory requirements and applicable accounting standards. The Directors also ensure the timely publication of the financial statements of the Group.

The statements of the external auditors of the Company, Reanda Lau & Au Yeung (HK) CPA Limited, about its reporting responsibilities on the financial statements of the Group is set out in the Independent Auditor's Report on pages 42 to 50 of this annual report.

COMPANY SECRETARY

In 2020, the Company Secretary took the relevant professional training of 15 hours relating to general corporate governance issues.

本集團截至二零二零年十二月三十一日止年度 之未經審核季度、中期業績及年度經審核業績 已由審核委員會審閱,彼等認為該等業績之編 製乃符合適用會計準則及規定,並已適當作出 披露。

核數師薪酬

截至二零二零年十二月三十一日止年度,本公司之核數師為利安達劉歐陽(香港)會計師事務所有限公司。除年度審核服務外,年內利安達劉歐陽(香港)會計師事務所有限公司並無向本公司或任何本集團成員公司提供非核數服務。

截至二零二零年十二月三十一日止年度核數師 薪酬載於財務報表附註9。

董事對財務報表之責任

董事已負責編製本集團之財務報表,並確保該等財務報表乃遵照法定要求及適用會計準則編製。董事亦確保本集團之財務報表準時刊發。

本公司外聘核數師利安達劉歐陽(香港)會計師事務所有限公司就其對本集團財務報表報告責任之陳述載於本年報第42至50頁「獨立核數師報告書」。

公司秘書

於二零二零年,公司秘書已進行有關企業管治 事宜的15小時相關專業培訓。

企業管治報告



The Board is responsible for ensuring that the Group has a sound and effective internal control system. The Group is committed to the identification, monitoring and management of risks associated with its business activities and has implemented a practical and effective control system which includes a defined management structure with limits of authority, a sound cash management system and periodic review of the Group's operation and performance by the Audit Committee and the Board. The internal control system is reviewed on an ongoing basis by the Board to ensure it is effective. The Board is satisfied that, based on information furnished to it and on its own observations, the present internal controls of the Group are satisfactory. The Board has conducted review of the effectiveness of the system of internal control and is of the view that the system of internal control adopted for the year is sound and effective. The Group does not maintain its own internal audit team for cost-saving reason but the work is shared between related parties in the Company to assist the Audit Committee to review the effectiveness of the Group's risk management and internal control system.

INVESTOR RELATIONS

The Company disclosed all necessary information to the shareholders in compliance with GEM Listing Rules. Extensive information about the Company's activities is provided in the Annual Report and the Interim Report which are sent to shareholders. There is regular dialogue with institutional investors. Enquiries from individuals on matters relating to their shareholdings and the business of the Company are welcomed and are dealt with in an informative and timely manner.

All shareholders have 45 days' notice of the Annual General Meeting at which all directors and Committee chairs are available for questions. All shareholders are encouraged to attend the Annual General Meeting.

LOOKING FORWARD

The Group will keep on reviewing its corporate governance standards on a timely basis and the Board endeavors to take necessary actions to ensure compliance with the required practices and standards including the provisions of the Code on Corporate Governance Practices introduced by the Stock Exchange.

內部監控及風險管理

投資者關係

本公司已遵照GEM上市規則之規定向股東披露所有必須之資料。有關本公司活動之廣泛資料於寄發股東之年報及中期報告內提供。本公司與機構投資者保持定期聯絡。本公司歡迎個別人士就其股權事宜及本公司業務提出查詢,並會詳盡和適時處理該等查詢。

所有股東均於舉行股東週年大會前獲發45日通知,所有董事及委員會主席均出席大會回答問題。本公司鼓勵所有股東出席股東週年大會。

未來前景

本集團將不斷適時審核其企業管治準則,而董 事會則積極採取必須行動確保遵守所須常規及 準則,包括聯交所頒佈之企業管治常規守則。

REPORT OF THE SUPERVISORY COMMITTEE

監事會報告書



(a joint stock limited company incorporated in the People's Republic of China with limited liability)

During the year ended 31 December 2020, in accordance with the Company Law of the PRC, the requirements of the relevant laws and regulations of Hong Kong and the articles of association of the Company (the "relevant rules and regulations"), the Supervisory Committee of the Company exercised conscientiously its authority, safeguarded the interests of the shareholders of the Company and the Company, and followed the principle of honesty and integrity and worked cautiously and diligently.

During the year, we provided reasonable suggestions and advice on the operations and development plans to the Directors and strictly and effectively monitored whether the policies of the Company had conformed with the relevant rules and regulations or safeguarded the interests of the shareholders of the Company.

After investigation, we consider that the audited financial statements of the Company give a true and fair picture of the operating results and asset position of the Company. We also consider that the Report of the Directors and the profit distribution proposal meet the relevant rules and regulations. We have attended the meeting of the Board. We are of the opinion that the meeting was convened in accordance with the relevant rules and regulations. We consider that the members of the Board, the general manager and other senior management of the Company have strictly complied with the principle of honesty and trustworthiness, worked diligently and sincerely exercised their authority to the best interests of the Company. None of the Directors, general manager nor other senior management of the Company have abused their powers, caused damage to the interests of the Company and infringed upon the interests of the Company shareholders and its staff, nor have they violated the relevant rules and regulations.

We are satisfied with the various accomplishments and the costeffectiveness of the Company. We are confident that the Company will have a good prospect of future development.

By order of the Supervisory Committee

Jilin Province Huinan Changlong Bio-pharmacy Company Limited

Qiao Xiao Chun

Jilin Province, PRC 31 March 2021

致吉林省輝南長龍生化藥業股份有限公司 列位股東

(於中華人民共和國註冊成立之股份有限公司)

本公司監事會於截至二零二零年十二月三十一日止年度內,遵照《中華人民共和國公司法》、香港有關法律及法規以及本公司章程細則的規定(「有關法規」),遵守誠信原則,工作克勤盡職,認真履行職權,維護本公司股東及本公司權益。

在本年度內,本監事會就業務及發展計劃方面 向董事提供合理的建議及意見,並對本公司政 策是否符合有關法規或有否保障本公司股東的 權益,進行了嚴謹及有效的監督。

本監事會對本公司各項工作和取得的經濟效益 表示滿意,對公司未來的發展前景充滿信心。

承監事會命

吉林省輝南長龍生化藥業股份有限公司

喬曉春

中國吉林省 二零二一年三月三十一日

環境、社會及管治報告



A. ENVIRONMENT

1. Emissions

The major raw materials used by the Group in production are various kinds of Chinese herbal medicines and their production and operation may have a minor effect on the environment and the natural resources. The Group actively fulfils its social responsibilities, always adheres to the concept that development and environmental protection are equally important and makes rational use of various resources to protect the environment. The Group strictly complies with the provisions of the Environmental Protection Law of the People's Republic of China so as to achieve saving energy and consumption reduction, lowering discharges and improving efficiency, and try our best to minimize the impact that the production and operation process have on the ecosystem.

2. Use of resources

The Group also advocates the concept of green production so as to achieve the target of energy saving, consumption lowering and discharge reduction. The Group saved various kinds of resources by optimising the technological process, enhancing the technology standard, using LED energy-saving lighting and cutting down water consumption during the production process. Moreover, with respect to the protection and recycling of water resources, the Group adopted a recycle system throughout the production process so as to reduce the amount of water resources used.

During the year ended 31 December 2020, the Group's consumption in electricity, coal and water were:

Electricity: 4,750,000 kWh
Coal: 11,830 Tonnes
Water: 152,409 Tonnes

3. Environment and natural resources

The Group pursues the best practice between the development and the environment, and takes into careful consideration of all the aspects and activities within the value chain to mitigate the impact on the environment. To achieve the sustainable development of the environment, the Group regularly provides environmental protection information and practical advice related to environmentally friendly living style to staff for circulation.

截至二零二零年十二月三十一日止年度,本集 團已遵守GEM上市規則附錄二十所載《環境、 社會及管治報告指引》載列的「不遵守就解釋」 條文,有關資料如下所述。

A. 環境

1. 排放物

2. 資源使用

本集團亦倡導綠色生產理念,達到 節能、降耗、減污的目的。本集團、 在生產過程中通過完善工藝流程、 提升技術含量,亦採取LED節能照明、節約用水等措施,節約各類預 源。同時,在水資源保護及再利用 上,本集團生產環節均採用循環水 系統,以減少水資源的使用量。

於截至二零二零年十二月三十一日 止年度,本集團耗電,耗煤及耗水 量為:

電力: 4,750,000千瓦時 煤炭: 11,830公噸 水: 152,409公噸

3. 環境及天然資源

本集團追求與環境的最佳實務,以及對價值鏈內的各個營運方面及活動作出謹慎考慮,減低對環境的影響。為達成環境可持續發展,本集團定期向員工傳閱環保訊息及有關環保生活方式的實用建議。

環境、社會及管治報告



Employment and labor practices

1. Employment

Employees are regarded as the greatest and most valuable assets and core competitive advantages of the Group who continuously provide the source of innovation for the Group. The Group offers competitive remuneration and welfare, and implements comprehensive performance appraisal scheme to award and praise the staff with excellent performance and assists them with their career development and promotion within the Group by providing appropriate trainings and opportunities. Meanwhile, in order to create a favorable and fair working environment for employees and protect their physical and psychological health, the Group will give careful consideration to all the valuable suggestions for improving the working efficiency and harmonizing the working atmosphere proposed by employees, thereby establishing a united, harmonious and professional team for the Group.

The Group strictly complied with the regulations and provisions of laws in the PRC and Hong Kong, formulated and strictly implemented the relevant management system and measures, and expressly specified the employment, labor relations, treatment, promotion, benefits and retirement of the staff to safeguard their interests.

The Group strictly complied with the PRC laws and regulations and policies associated with social insurance, and made full contributions to various social insurance and housing provident fund for all the staff in a timely manner.

2. Health and safety

Employees are the most important wealth and resources of the Group, therefore, the health and safety of employees are always the top priority of the Group. The Group is committed to protecting the employees with production safety while endeavour to protect and care about their healthy and to provide a safe, healthy and protected workplace.

The Group established a comprehensive management system in occupational health and safety, strictly complied with the regulations of occupational health and safety in mainland China and Hong Kong, and laid a solid foundation for safe operation. As at 31 December 2020, the Group did not experience any significant safety accident during the operation.

B. 社會

僱傭及勞工常規

1. 僱傭

本集團嚴格執行中國及香港之相關 法規條例,制訂並嚴格執行相關管 理制度及辦法,對員工的聘用、勞 動關係、待遇、升遷、福利、退休 等方面作出明確規定,致力保障員 工的權益。

本集團嚴格按照中國有關社會保險 的法律法規和政策規定,為全體員 工按時足額繳納各項社會保險及住 房公積金。

2. 健康與安全

員工是本集團最重要的財富和資源,因此本集團始終把員工的健康 與安全放在首位,集團以安全生產 保護員工,致力於為員工提供健康 關懷,亦為員工提供安全、健康及 受保障的工作環境。

本集團在職業健康安全設立了完善的管理制度,嚴格遵照中國內地及香港之職業健康安全法例,為安全營運奠定穩固基礎。於二零二零年十二月三十一日,本集團於營運時並未發生重大的安全事故。

環境、社會及管治報告



The Group adopts the principle of unified management and stratified training for the education and training of its staff. Upon joining the Group, new employees must participate in pre-service training focusing on the Group's corporate culture, corporate policies and goals, production safety, necessary skills, etc. A series of tailor-made training courses are provided to senior management and middle management on anti-corruption practices for leaders as well as trainings for middle and senior management of listed companies. The Group will evaluate the training effects subsequently, so as to enhance the pertinence and effectiveness of training, which will further enhance the technical skills and professional quality of the Group's employees of each level achieving satisfactory results.

4. Labour standards

There is a clear requirement on the age of applicants in the recruitment management system of the Group. The Group will review and check the identification information of applicants during the recruitment process and absolutely no child labor will be employed. Applicants should provide documents of educational background and working experience for our verification when they report to work. Any suspected applicants providing false documents of educational background and working experience will not be employed. The Group strives to create a safe, healthy and comfortable working environment for the employees, and provide labor protection, reasonable remuneration and various benefits to the employees. The Group enters into an employment contract with each of the employees in accordance with relevant regulations in the PRC and in Hong Kong, and forbids any kind of forced labor.

Operational practices

5. Supply chain management

Supply chain management is always one of the key links in the Group's quality control system. The Group focuses on the risk management of product quality and keeps a close eye on signals of quality and safety crisis of its medicines. Attaching great importance to product compliance, the Group organizes self-inspections and rectifications in a timely manner to ensure product quality.

3. 發展及培訓

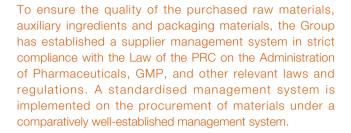
4. 勞工準則

營運慣例

5. 供應鏈管理

供應鏈管理始終是本集團質量控制體系重要環節之一。本集團注重產品質量的風險管理,關注藥品質量安全的危機信號,及時自檢自查,高度重視產品的合規性。

環境、社會及管治報告



The Group also carries out long-term quality monitoring and regular reviews on all suppliers. In case of a significant change in supplier qualification or serious quality issue occurs, the Group may suspend the delivery of the supplier in question immediately to ensure the quality of the medicine of the Group.

6. Product responsibility

The Group is committed to ensuring product safety. Especially, as most of our products are pharmaceuticals, product quality and safety are undoubtedly the top priority of the Group.

The Group always sticks to strict product quality control throughout the production process. The Group's quality control is executed primarily in accordance with relevant requirements of GMP quality management system.

The Group has formulated a complete set of quality inspection management standards covering traditional Chinese medical materials, auxiliary ingredients, packaging materials, semi-finished and finished products, and sets out requirements on various test objects, test methods and test contents. During the year, the Group had no products recall due to quality.

Meanwhile, the Group carried out advertisement promotion in accordance with the law, further safeguarded the rights and interests of consumers, ensured the legal compliance of the Group's advertisement promotion and stringently prohibited any acts that would cause damage to the image of the Group and the brand, such as illegal advertisements.

為確保本集團所有原料、輔料及包材的供應質量,本集團嚴格按照《中華人民共和國藥品管理法》、GMP及其他相關法律法規的要求,制定了供貨商管理制度,對物料採購推行標準化管理,建立了日趨完善的管理體系。

本集團亦會對所有供貨商進行長期 質量監控及定期評審,如發現供貨 商資質有重大變動或出現嚴重質量 問題,本集團立即停止該供貨商之 供貨,確保本集團藥品質量安全。

6. 產品責任

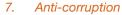
本集團致力於確保產品安全,特別 是集團的產品大多屬藥品,保證產 品質量及安全無疑是集團工作的重 中之重。

在生產過程中,本集團始終堅持嚴格的產品質量控制。本集團的質量控制主要根據GMP質量管理體系的相關要求執行。

本集團制定了各項質量檢驗管理標準,包括中藥材、輔料、包材、半成品及成品,對各種檢驗對象、檢驗方法與檢驗內容作出了詳細規定。年內,本集團未出現因產品質量問題而召回產品之情形。

同時,本集團依法進行廣告宣傳, 進一步保障消費者權益、確保集團 廣告宣傳合法合規,嚴格遏制違法 廣告等有損集團及品牌形象的情形 發生。

環境、社會及管治報告



All of the Group's operations are in compliance with local and national legislation on standards of conduct, such as with the Prevention of Bribery Ordinance in Hong Kong and relevant legislation on anti-corruption and bribery in mainland China.

The Group requires employees to strictly conform to code of business ethics and forbids any corruption bribe behavior as stipulated in the employment contracts. In case of any conflict of interest, it must be reported to the Group's management immediately. Employees, who engage in business operations and represent the Group's professional image, are strictly prohibited to use business opportunities or power for personal interest or benefit.

Community

8. Community investment

The Group always seeks to become a positive momentum in the communities in which it operates and maintains close communications and interactions with the communities in order to contribute to local development.

The Group believes that the creation of a beautiful and peaceful community relies on the cooperation of people, corporations and the government. By working together with various community partners, the Group believes it can bring a tremendous impact on the sustainable development of the communities in which it operates.

The Group will also actively encourage the staff to volunteer their time and skills to benefit local communities. It provides the employees with the opportunities to explore more issues of the society and environment and reinforce the Group's corporate values.

7. 反貪污

本集團所有的業務均遵守當地及國家法例的操守準則,例如香港的防止賄賂條例以及中國內地相關反貪腐法例。

在僱用合約中,本集團要求員工嚴格遵守商業道德準則,杜絕任何貪污及賄賂行為。如有利益衝突,需要及時向本集團管理層申報。參與業務營運及代表本集團的專業形象的員工,嚴禁利用商機或職權取得個人利益或好處。

社區

8. 社區投資

本集團努力尋求成為營運所處社區 的正面力量,並一直與小區維持密 切溝通和互動,為社區發展作出貢 獻。

本集團相信創造一個美好平和的社 區需要市民、企業及政府共同的參 與。透過與不同的社區夥伴通力合 作,本集團相信可為營運所處社區 的可持續發展帶來重大影響。

本集團亦將積極鼓勵員工無償付出 時間和技能,以惠及本地社區,借 此給予僱員機會瞭解更多社會及環 境問題,及增強本集團企業價值。

獨立核數師報告書



Reanda Lau & Au Yeung (HK) CPA Limited 利安達劉歐陽(香港)會計師事務所有限公司

21/F, Tai Yau Building, 181 Johnston Road, Wanchai, Hong Kong 香港灣仔 莊士敦道181號 大有大廈21樓

INDEPENDENT AUDITOR'S REPORT TO THE MEMBERS OF JILIN PROVINCE HUINAN CHANGLONG BIO-PHARMACY COMPANY LIMITED

(a joint stock limited company incorporated in the People's Republic of China with limited liability)

OPINION

We have audited the consolidated financial statements of Jilin Province Huinan Changlong Bio-pharmacy Company Limited ("the Company") and its subsidiaries ("the Group") set out on pages 51 to 123, which comprise the consolidated balance sheet as at 31 December 2020, the consolidated statement of profit or loss and other comprehensive income, the consolidated statement of changes in equity and the consolidated statement of cash flows for the year then ended and notes to the consolidated financial statements, including a summary of significant accounting policies.

In our opinion, the consolidated financial statements give a true and fair view of the consolidated financial position of the Group as at 31 December 2020, and of its consolidated financial performance and its consolidated cash flows for the year then ended in accordance with Hong Kong Financial Reporting Standards ("HKFRSs") issued by the Hong Kong Institute of Certified Public Accountants ("HKICPA") and have been properly prepared in compliance with the disclosure requirements of the Hong Kong Companies Ordinance.

致吉林省輝南長龍生化藥業股份有 限公司成員之獨立核數師報告書

(於中華人民共和國註冊成立之股份有限公司)

意見

本核數師(以下簡稱「我們」)已審計列載於第 51至123頁的吉林省輝南長龍生化藥業股份有 限公司(以下簡稱「貴公司」)及其附屬公司(以 下統稱「貴集團」)的綜合財務報表,此財務報 表包括於二零二零年十二月三十一日的綜合資 產負債表與截至該日止年度的綜合損益及其他 全面收益表、綜合權益變動表和綜合現金流量 表,以及財務報表附註,包括主要會計政策概 要。

我們認為,該等綜合財務報表已根據香港會計師公會頒佈的《香港財務報告準則》真實而中肯地反映了 貴集團於二零二零年十二月三十一日的綜合財務狀況及截至該日止年度的綜合財務表現及綜合現金流量,並已遵照香港《公司條例》的披露要求妥為擬備。

獨立核數師報告書



Reanda Lau & Au Yeung (HK) CPA Limited 利安達劉歐陽(香港)會計師事務所有限公司

21/F, Tai Yau Building, 181 Johnston Road, Wanchai, Hong Kong 香港灣仔 莊士敦道181號 大有大廈21樓

BASIS OF OPINION

We conducted our audit in accordance with Hong Kong Standards on Auditing ("HKSAs") issued by the HKICPA. Our responsibilities under those standards are further described in the Auditor's Responsibilities for the Audit of the Consolidated Financial Statements section of our report. We are independent of the Group in accordance with the HKICPA's Code of Ethics for Professional Accountants (the "Code"), and we have fulfilled our other ethical responsibilities in accordance with the Code.

We believe that the audit evidence we have obtained is sufficient and appropriate to provide a basis for our opinion.

KEY AUDIT MATTERS

Key audit matters are those matters that, in our professional judgement, were of most significance in our audit of the consolidated financial statements of the current period. These matters were addressed in the context of our audit of the consolidated financial statements as a whole, and in forming our opinion thereon, and we do not provide a separate opinion on these matters.

Key audit matters identified in our audit are summarised as follows:

 Impairment of trade receivables and contract assets, advances to staff and other receivables

意見的基礎

我們已根據香港會計師公會頒佈的《香港審計準則》進行審計。我們在該等準則下承擔的責任已在本報告「核數師就審計綜合財務報表承擔的責任」部分中作進一步闡述。根據香港會計師公會頒佈的《專業會計師道德守則》(以下簡稱「守則」),我們獨立於 貴集團,並已履行這些道德要求以及守則中的其他專業道德責任。

我們相信,我們所獲得的審計憑證能充足及適當地為我們的審計意見提供基礎。

關鍵審計事項

關鍵審計事項是根據我們的專業判斷,認為對本期綜合財務報表的審計最為重要的事項。這些事項是在我們審計整體綜合財務報表及出具意見時進行處理的。我們不會對這些事項提供單獨的意見。

我們在審計中識別的關鍵審計事項概述如下:

應收貿易賬款及合約資產、向員工墊款 及其他應收款項的減值

獨立核數師報告書



Reanda Lau & Au Yeung (HK) CPA Limited 利安達劉歐陽(香港)會計師事務所有限公司

21/F, Tai Yau Building, 181 Johnston Road, Wanchai, Hong Kong

香港灣仔 莊士敦道181號 大有大廈21樓

KEY AUDIT MATTERS (continued)

Impairment of trade receivables and contract assets, advances to staff and other receivables

Refer to Note 3, Note 24 and 25 to the consolidated financial statements for the related disclosures. As at 31 December 2020, gross trade receivables and contract assets, advances to staff and other receivables of the Group amounted to RMB392 million, RMB23 million and RMB65 million respectively, which accounted for approximately 22%, 1% and 4% of the Group's total assets respectively. The allowance for expected credit losses of trade receivables and contract assets, advances to staff and other receivables amounted to RMB139 million, RMB14 million and RMB20 million respectively, all of which was attributable to customers located in China.

Management judgement is required in assessing and determining the recoverability of trade receivables and contract assets, advances to staff and other receivables and adequacy of allowance made using the expected credit losses ("ECL") model under HKFRS 9 "Financial Instruments". These judgement includes estimating and evaluating expected future receipts from the receivables based on historical experience, ageing analysis, subsequent settlement status, past collection history, current economic conditions and forward looking information.

We focused on this area due to the magnitude of the receivables and the estimation and judgement involved in the determination of the recoverable amounts of trade receivables and contract assets, advances to staff and other receivables.

關鍵審計事項(續)

應收貿易賬款及合約資產,向員工墊款及 其他應收款項的減值

有關相關事項的披露,請參閱綜合財務報表附註3、附註24及附註25。於二零二零年十二月三十一日, 貴集團的應收貿易賬款及合約資產,向員工墊款及其他應收款項總額約為人民幣3.92億元、人民幣0.23億元及人民幣0.65億元,佔 貴集團總資產約22%、1%及4%。應收貿易賬款及合約資產,向員工墊款及其他應收款項的減值撥備約為人民幣1.39億元、人民幣0.14億元及人民幣0.2億元,當中全部源自中國的客戶。

根據香港財務報告準則第9號金融工具,評估 及釐定應收貿易賬款及合約資產,向員工墊款 及其他應收款項的可收回性及使用預期信貸虧 損(「預期信貸虧損」)模式計提的撥備是否充足 時須管理層作出判斷。該等判斷包括基於過往 經驗、應收款賬齡分析、報告期結束後的收款 情況、過往收款記錄、當前經濟情況及前瞻性 資料。

我們關注此範疇是鑑於應收賬款及合約資產, 向員工墊款及其他應收款項的重大數額,以及 在釐定應收款可收回金額時涉及的估計和判 斷。

獨立核數師報告書



Reanda Lau & Au Yeung (HK) CPA Limited 利安達劉歐陽(香港)會計師事務所有限公司

21/F, Tai Yau Building, 181 Johnston Road, Wanchai, Hong Kong 香港灣仔 莊士敦道181號 大有大廈21樓

KEY AUDIT MATTERS (continued)

How our audit addressed the Key Audit Matter

Our audit procedures in relation to the management's assessment on recoverability of trade receivables and contract assets, advances to staff and other receivables included:

- Understood the credit control procedures performed by the management, including its procedures on periodic review on aged receivables and assessment on recoverability of these receivables;
- Evaluating the management's impairment assessment of receivables;
- Assessing the reasonableness of management's loss allowance estimates by examining the information used by management to form such judgements, including testing the accuracy of the historical default data, evaluating whether the historical loss rates are appropriately adjusted based on current economic conditions and forward-looking information;
- Tested on a sample basis, the accuracy of ageing profile on receivables by checking to the underlying source documents; and
- Tested subsequent settlement of receivables balances. Where settlement had not been received subsequent to the year end for those unprovided aged receivables beyond the credit period as at year end, we obtained the management's assessment on the recoverability of these debts and corroborated explanations with historical settlement pattern and underlying correspondence with the relevant customers.

Based upon the above, we are satisifed that the estimation and judgement made by the management in respect of the collectability of receivables were supportable by the available evidence.

關鍵審計事項(續) 我們的審計如何處理關鍵審計事項

我們對有關管理層評估應收貿易賬款及合約資產,向員工墊款及其他應收款項可收回性之審計程序包括:

- 理解管理層執行的信用監控程序,包括 其對定期審閱逾期應收款項及評估該等 應收款項可收回性的程序;
- 評估管理層的應收賬款減值評估;
- 一 透過檢查管理層達致有關判斷時所用資料,評估管理層對虧損撥備的估計是否合理,包括測試歷史違約數據之準確性,根據當前經濟狀況及前瞻性資料評估歷史虧損率是否已適當調整;
- 透過檢查相關原始文件,以抽樣方式測 試應收賬款賬齡之準確性;及
- 測試應收賬款結餘於結算日後的償付情況。對於在年結日已超出其信貸期而未撥備的逾期應收款項在年末後仍未有付款,我們取得了管理層對該等應收賬款可收回性所作的評估,並透過相關客戶過往的償付模式和有關的往來信函佐證其解釋。

基於上述各項,我們有證據支持管理層就應收款項可收回性所作的估計及判斷。

獨立核數師報告書



Reanda Lau & Au Yeung (HK) CPA Limited 利安達劉歐陽(香港)會計師事務所有限公司

21/F, Tai Yau Building, 181 Johnston Road, Wanchai, Hong Kong 香港灣仔 莊士敦道181號 大有大廈21樓

OTHER INFORMATION

The directors are responsible for the other information. The other information comprises all of the information included in the annual report other than the consolidated financial statements and our auditor's report thereon.

Our opinion on the consolidated financial statements does not cover the other information and we do not and will not express any form of assurance conclusion thereon.

In connection with our audit of the consolidated financial statements, our responsibility is to read the other information identified above and, in doing so, consider whether the other information is materially inconsistent with the consolidated financial statements or our knowledge obtained in the audit, or otherwise appears to be materially misstated.

If, based on the work we have performed, we conclude that there is a material misstatement of this other information, we are required to report that fact. We have nothing to report in this regard.

其他信息

董事須對其他信息負責。其他信息包括年報內的所有信息,但不包括綜合財務報表及我們的核數師報告。

我們對綜合財務報表的意見並不涵蓋其他信息,我們亦不對該等其他信息發表任何形式的 鑒證結論。

結合我們對綜合財務報表的審計,我們的責任 是閱讀其他信息,在此過程中,考慮其他信息 是否與綜合財務報表或我們在審計過程中所了 解的情況存在重大抵觸或者似乎存在重大錯誤 陳述的情況。

基於我們已執行的工作,如果我們認為其他信息存在重大錯誤陳述,我們需要報告該事實。 在這方面,我們沒有任何報告。

獨立核數師報告書



Reanda Lau & Au Yeung (HK) CPA Limited 利安達劉歐陽(香港)會計師事務所有限公司

21/F, Tai Yau Building, 181 Johnston Road, Wanchai, Hong Kong 香港灣仔 莊士敦道181號 大有大廈21樓

RESPONSIBILITIES OF DIRECTORS AND THOSE CHARGED WITH GOVERNANCE FOR THE CONSOLIDATED FINANCIAL STATEMENTS

The directors are responsible for the preparation of the consolidated financial statements that give a true and fair view in accordance with HKFRSs issued by the HKICPA and the disclosure requirements of the Hong Kong Companies Ordinance, and for such internal control as the directors determine is necessary to enable the preparation of consolidated financial statements that are free from material misstatement, whether due to fraud or error.

In preparing the consolidated financial statements, the directors are responsible for assessing the Group's ability to continue as a going concern, disclosing, as applicable, matters related to going concern and using the going concern basis of accounting unless the directors either intend to liquidate the Group or to cease operations, or have no realistic alternative but to do so.

Those charged with governance is responsible for overseeing the Group's financial reporting process.

董事及治理層綜合財務報表須承擔 的責任

董事須負責根據香港會計師公會頒佈的《香港財務報告準則》及香港《公司條例》的披露規定擬備真實而中肯的綜合財務報表,並對其認為為使綜合財務報表的擬備不存在由於欺詐或錯誤而導致的重大錯誤陳述所需的內部控制負責。

在擬備綜合財務報表時,董事負責評估 貴集團持續經營的能力,並在適用情況下披露與持續經營有關的事項,以及使用持續經營為會計基礎,除非董事有意將 貴集團清盤或停止經營,或別無其他實際的替代方案。

治理層須負責監督 貴集團的財務報告過程。

獨立核數師報告書



Reanda Lau & Au Yeung (HK) CPA Limited 利安達劉歐陽(香港)會計師事務所有限公司

21/F, Tai Yau Building, 181 Johnston Road, Wanchai, Hong Kong

香港灣仔 莊士敦道181號 大有大廈21樓

AUDITOR'S RESPONSIBILITIES FOR THE AUDIT OF THE CONSOLIDATED FINANCIAL STATEMENTS

Our objectives are to obtain reasonable assurance about whether the consolidated financial statements as a whole are free from material misstatement, whether due to fraud or error, and to issue an auditor's report that includes our opinion. We report our opinion solely to you, as a body, and for no other purpose. We do not assume responsibility towards or accept liability to any other person for the contents of this report. Reasonable assurance is a high level of assurance, but is not a guarantee that an audit conducted in accordance with HKSAs will always detect a material misstatement when it exists. Misstatements can arise from fraud or error and are considered material if, individually or in the aggregate, they could reasonably be expected to influence the economic decisions of users taken on the basis of these consolidated financial statements.

As part of an audit in accordance with HKSAs, we exercise professional judgment and maintain professional skepticism throughout the audit. We also:

- Identify and assess the risks of material misstatement of the consolidated financial statements, whether due to fraud or error, design and perform audit procedures responsive to those risks, and obtain audit evidence that is sufficient and appropriate to provide a basis for our opinion. The risk of not detecting a material misstatement resulting from fraud is higher than for one resulting from error, as fraud may involve collusion, forgery, intentional omissions, misrepresentations, or the override of internal control.
- Obtain an understanding of internal control relevant to the audit in order to design audit procedures that are appropriate in the circumstances, but not for the purpose of expressing an opinion on the effectiveness of the Group's internal control.
- Evaluate the appropriateness of accounting policies used and the reasonableness of accounting estimates and related disclosures made by the directors.

核數師就審計綜合財務報表承擔的 青任

我們的目標,是對綜合財務報表整體是否不存在由於欺詐或錯誤而導致的重大錯誤陳述即得合理保證,並出具包括我們意見的核數師報告。本報告僅向 閣下(作為整體)提供,除此之外本報告別無其他目的。我們不會就本報告的內容向任何其他人士負上或承擔任何責稅。合理保證是高水平的保證,但不能保證按任何責按語為,在某一重大錯誤,不在某一重大錯誤,可能影響綜合財務報表使用者依賴綜合財務報表所作出的經濟決定,則有關的錯誤陳述可被視作重大。

在根據《香港審計準則》進行審計的過程中,我 們運用了專業判斷,保持了專業懷疑態度。我 們亦:

- 識別和評估由於欺詐或錯誤而導致綜合 財務報表存在重大錯誤陳述的風險,設 計及執行審計程序以應對這些風險,以 及獲取充足和適當的審計憑證,作為我 們意見的基礎。由於欺詐可能涉及 課、偽造、蓄意遺漏、虛假陳述,或 以 駕於內部控制之上,因此未能發現因欺 詐而導致的重大錯誤陳述的風險高於未 能發現因錯誤而導致的重大錯誤陳述的 風險。
- 了解與審計相關的內部控制,以設計適當的審計程序,但目的並非對 貴集團內部控制的有效性發表意見。
- 評價董事所採用會計政策的恰當性及作 出會計估計和相關披露的合理性。

獨立核數師報告書



Reanda Lau & Au Yeung (HK) CPA Limited 利安達劉歐陽(香港)會計師事務所有限公司

21/F, Tai Yau Building, 181 Johnston Road, Wanchai, Hong Kong

香港灣仔 莊士敦道181號 大有大廈21樓

AUDITOR'S RESPONSIBILITIES FOR THE AUDIT OF THE CONSOLIDATED FINANCIAL STATEMENTS (continued)

- Conclude on the appropriateness of the directors' use of the going concern basis of accounting and, based on the audit evidence obtained, whether a material uncertainty exists related to events or conditions that may cast significant doubt on the Group's ability to continue as a going concern. If we conclude that a material uncertainty exists, we are required to draw attention in our auditor's report to the related disclosures in the consolidated financial statements or, if such disclosures are inadequate, to modify our opinion. Our conclusions are based on the audit evidence obtained up to the date of our auditor's report. However, future events or conditions may cause the Group to cease to continue as a going concern.
- Evaluate the overall presentation, structure and content of the consolidated financial statements, including the disclosures, and whether the consolidated financial statements represent the underlying transactions and events in a manner that achieves fair presentation.
- Obtain sufficient appropriate audit evidence regarding the financial information of the entities or business activities within the Group to express an opinion on the consolidated financial statements.
 We are responsible for the direction, supervision and performance of the group audit. We remain solely responsible for our audit opinion.

We communicate with those charged with governance regarding, among other matters, the planned scope and timing of the audit and significant audit findings, including any significant deficiencies in internal control that we identify during our audit.

核數師就審計綜合財務報表承擔的 責任(續)

- 對董事採用持續經營會計基礎的恰當性作出結論。根據所獲取的審計憑證,確定是否存在與事項或情況有關的重大持續經營能力產生重大疑慮。如果我們認為存在重大不確定性,則有必要在核數師報告中提請使用者注意綜合財務不足的相關披露。假若有關的披露不足們的相關遊發表非無保留意見。我們應當發表非無保留意見。我們應當發表,與我們應當發表,與我們應當發表,所不來事項或情況可能導致。
- 評價綜合財務報表的整體列報方式、結構和內容,包括披露,以及綜合財務報表是否中肯反映交易和事項。
- 就 貴集團內實體或業務活動的財務信息獲取充足、適當的審計憑證,以便對綜合財務報表發表意見。我們負責 貴集團審計的方向、監督和執行。我們為審計意見承擔全部責任。

除其他事項外,我們與治理層溝通了計劃的審計範圍、時間安排、重大審計發現等,包括我們在審計中識別出內部控制的任何重大缺陷。

獨立核數師報告書



Reanda Lau & Au Yeung (HK) CPA Limited 利安達劉歐陽(香港)會計師事務所有限公司

21/F, Tai Yau Building, 181 Johnston Road, Wanchai, Hong Kong 香港灣仔 莊士敦道181號 大有大廈21樓

AUDITOR'S RESPONSIBILITIES FOR THE AUDIT OF THE CONSOLIDATED FINANCIAL STATEMENTS (continued)

We also provide those charged with governance with a statement that we have complied with relevant ethical requirements regarding independence, and to communicate with them all relationships and other matters that may reasonably be thought to bear on our independence, and where applicable, related safeguards.

From the matters communicated with those charged with governance, we determine those matters that were of most significance in the audit of the consolidated financial statements of the current period and are therefore the key audit matters. We describe these matters in our auditor's report unless law or regulation precludes public disclosure about the matter or when, in extremely rare circumstances, we determine that a matter should not be communicated in our report because the adverse consequences of doing so would reasonably be expected to outweigh the public interest benefits of such communication.

The engagement partner on the audit resulting in this independent auditor's report is Yu Kwong Man.

Reanda Lau & Au Yeung (HK) CPA Limited

Certified Public Accountants

Yu Kwong Man

Director

Practising Certificate number P04645

Hong Kong, 31 March 2021

核數師就審計綜合財務報表承擔的責任(續)

我們還向治理層提交聲明,說明我們已符合有關獨立性的相關專業道德要求,並與他們溝通有可能合理地被認為會影響我們獨立性的所有關係和其他事項,以及在適用的情況下,相關的防範措施。

從與治理層溝通的事項中,我們確定哪些事項 對本期綜合財務報表的審計最為重要,因而構 成關鍵審計事項。我們在核數師報告中描述這 些事項,除非法律法規不允許公開披露這些事 項,或在極端罕見的情況下,如果合理預期在 我們報告中溝通某事項造成的負面後果超過產 生的公眾利益,我們決定不應在報告中溝通該 事項。

出具本獨立核數師報告的審計項目合夥人是余 廣文。

利安達劉歐陽(香港)會計師事務所有限公司 執業會計師

余廣文

董事

執業證書編號P04645

香港,二零二一年三月三十一日

CONSOLIDATED STATEMENT OF PROFIT OR LOSS AND OTHER COMPREHENSIVE INCOME 綜合損益及其他全面收益表

For the year ended 31 December 2020 截至二零二零年十二月三十一日止年度 (Expressed in Renminbi) (以人民幣呈示)

		Notes 附註	2020 二零二零年 RMB'000 人民幣千元	2019 二零一九年 RMB'000 人民幣千元
Revenue Cost of sales	收入 銷售成本	4	622,250 (91,512)	645,885 (107,533)
Gross profit	毛利		530,738	538,352
Other income Other gains Distribution and selling costs Administrative expenses	其他收入 其他收益 分銷及銷售開支 行政開支	6 7	47,953 417 (258,808) (169,546)	29,487 8,483 (336,217) (64,691)
Profit from operations	經營溢利		150,754	175,414
Finance costs	融資成本	8	(713)	(120)
Profit before income tax	除所得税前溢利	9	150,041	175,294
Income tax expense	所得税支出	10(a)	(23,483)	(30,568)
Profit for the year	本年度溢利		126,558	144,726
Other comprehensive income	其他全面收益		_	_
Total comprehensive income for the year	本年度全面收益總額		126,558	144,726
Profit attributable to: Owners of the Company	以下應佔溢利: 本公司擁有人		126,558	144,726
Total comprehensive income attributable to:	以下應佔全面收益總額:			
Owners of the Company	本公司擁有人 ————————————————————————————————————		126,558	144,726
Earnings per share - Basic (RMB cents)	每股盈利 一基本(人民幣分)	11	22.59	25.83

The accompanying notes form an integral part of these consolidated 隨附之附註屬本綜合財務報表整體之一部分。 financial statements.

CONSOLIDATED BALANCE SHEET

綜合資產負債表

As at 31 December 2020 於二零二零年十二月三十一日 (Expressed in Renminbi) (以人民幣呈示)

		Notes 附註	2020 二零二零年 RMB'000 人民幣千元	2019 二零一九年 RMB'000 人民幣千元
ASSETS AND LIABILITIES Non-current assets Bearer biological assets Property, plant and equipment Right-of-use assets Construction in progress Intangible assets Financial assets measured at amortised cost Deferred tax assets	資產及負債 非流動資產 不記名生物資產 物業不能房及設備 使用權資產 在建工程 無形資產 以攤銷成本計量的 金融資產 遞延税項資產	16 17 18 19 21 27 32	14,905 169,969 37,408 124,305 - 648,519 1,510	13,402 145,242 38,340 74,061 - - 1,510
Current assets Inventories Trade receivables Contract assets Other receivables, deposits and prepayments Financial assets at fair value through profit or loss Financial assets measured at amortised cost Cash and cash equivalents	流動資產 存貨 應收貿易賬款 合約資產 其他應收款項、訂金及 預付款項 按公允值計入損益的 金融資產 以攤銷成本計量的 金融資產 現金及現金等值物	22 24(a) 24(b) 25 23 27 26	996,616 55,000 206,374 45,755 257,823 60,417 156,501 26,017	272,555 50,145 260,154 34,934 232,817 683,483 – 137,389
Current liabilities Trade payables Contract liabilities Other payables and accruals Deferred income Income tax payable Other tax payables Loan from government authority Dividend payable	流動負債 應付貿易賬款 合約負債 其他應付款項及應計費用 遞延收入 應付所得税 其他應付税項 政府機關貸款 應付股息	28 29 31 30	42,628 7,564 287,842 989 26,642 25,892 400 23,478	1,398,922 34,553 8,902 270,051 989 29,255 22,516 1,860 19,746
Net current assets Total assets less current liabilities	流動資產淨值		415,435 392,452 1,389,068	387,872 1,011,050 1,283,605

CONSOLIDATED BALANCE SHEET

綜合資產負債表

As at 31 December 2020 於二零二零年十二月三十一日 (Expressed in Renminbi) (以人民幣呈示)

		Notes 附註	2020 二零二零年 RMB'000 人民幣千元	2019 二零一九年 RMB'000 人民幣千元
Non-current liabilities Loan from government authority Deferred income Deferred tax liabilities	非流動負債 政府機關貸款 遞延收入 遞延税項負債	30 31 32	- 43,193 393	490 44,582 -
			43,586	45,072
Net assets	資產淨值		1,345,482	1,238,533
EQUITY ATTRIBUTABLE TO OWNERS OF THE COMPANY	本公司擁有人應佔 權益			
Share capital Reserves	股本儲備	33	56,025 1,289,457	56,025 1,182,508
Total equity	權益總額		1,345,482	1,238,533

The accompanying notes form an integral part of these consolidated financial statements.

隨附之附註屬本綜合財務報表整體之一部份。

These consolidated financial statements were approved and authorised for issue by the board of directors on 31 March 2021.

該等綜合財務報表於二零二一年三月三十一日 獲董事會批准及授權發佈。

ZHANG HONG

張弘 Director 董事 **ZHAO BAO GANG** 趙寶剛 Director 董事

CONSOLIDATED STATEMENT OF CHANGES IN EQUITY

綜合權益變動表

For the year ended 31 December 2020 截至二零二零年十二月三十一日止年度 (Expressed in Renminbi) (以人民幣呈示)

		Share capital 股本 RMB'000 人民幣千元 (Note 32) (附註32)	Share premium 股份溢價 RMB'000 人民幣千元 (Note 33(b)(i)) (附註33(b)(i))	Statutory surplus reserve 法定盈餘儲備 RMB'000 人民幣千元 (Note 33(b)(ii)) (附註33(b)(ii))	Retained profits 保留溢利 RMB'000 人民幣千元	Total 總計 RMB'000 人民幣千元
Balance at 1 January 2019 Comprehensive income	於二零一九年一月一日之結餘 全面收益	56,025	51,098	33,242	992,660	1,133,025
Profit for the year	本年度溢利	-	-	-	144,726	144,726
Other comprehensive income	其他全面收益	_	_	_	-	_
Total comprehensive income Transactions with owners	全面收益總額 與 股東之交易	56,025	51,098	33,242	1,137,386	1,277,751
Dividends paid (Note 13)	支付股息(附註13)	-	-	-	(39,218)	(39,218)
At 31 December 2019	於二零一九年十二月三十一日	56,025	51,098	33,242	1,098,168	1,238,533
Balance at 1 January 2020	於二零二零年一月一日之結餘	56,025	51,098	33,242	1,098,168	1,238,533
Comprehensive income Profit for the year	全面收益 本年度溢利	-	_	-	126,558	126,558
Other comprehensive income	其他全面收益	-	-	-	-	-
Total comprehensive income Transactions with owners	全面收益總額 與 股東之交易	56,025	51,098	33,242	1,224,726	1,365,091
Dividends paid (Note 13)	支付股息 <i>(附註13)</i>	-	-	-	(19,609)	(19,609)
At 31 December 2020	於二零二零年十二月三十一日	56,025	51,098	33,242	1,205,217	1,345,482

The accompanying notes form an integral part of these consolidated 隨附之附註屬本綜合財務報表整體之一部分。 financial statements.

CONSOLIDATED STATEMENT OF CASH FLOWS

綜合現金流量表

For the year ended 31 December 2020 截至二零二零年十二月三十一日止年度 (Expressed in Renminbi) (以人民幣呈示)

		Notes 附註	2020 二零二零年 RMB'000 人民幣千元	2019 二零一九年 RMB'000 人民幣千元
Cash from operating activities	經營活動產生之現金			
Profit before income tax	除所得税前溢利		150,041	175,294
Adjustments for:	調整項目:			
Interest income	利息收入	6	(7,717)	(3,813)
Yield gains on financial assets at fair value through profit or loss	按公允值計入損益的 金融資產回報收益	6	(7,721)	(11,428)
Gross interest income from financial assets	並	O	(1,121)	(11,420)
measured at amortised cost	的利息收益總額	6	(20,468)	_
Loss allowance of trade receivables and	應收貿易賬款及		, , ,	
contract assets	合約資產之虧損撥備	9	69,809	10,054
Reversal of obsolete and slow-moving inventories	廢棄及滯銷存貨撥回	6	(974)	(1,324)
Interest expenses	利息支出	8	713	120
Depreciation of property, plant and equipment Depreciation of right-of-use assets	物業、廠房及設備折舊 使用權資產折舊	9 9	21,230 932	20,229 1.092
Net gain on financial assets at fair value	按公允值計入損益的	9	932	1,092
through profit or loss	金融資產的淨收益	7	(417)	(8,483)
Provision for loss allowance on other receivables	其他應收款項之虧損撥備	9	23,844	4,651
Government subsidies	政府補貼	6	(76)	(4,005)
Recognition of deferred income	確認遞延收入	6	(1,389)	(588)
Loss on disposal of property, plant and equipment	出售物業、廠房及設備虧損	9	1,059	
Operating cash flows before working	營運資金變動前之經營			
capital changes	現金流量		228,866	181,799
(Increase)/decrease in inventories	存貨(增加)/減少		(3,881)	3,635
Decrease/(increase) in trade receivables	應收貿易賬款減少/(增加)		14,092	(26,126)
(Increase)/decrease in contract assets	合約資產(增加)/減少		(40,942)	15,619
Increase in other receivables, deposits	其他應收款項、訂金及 預付款項增加		(40, 206)	(10,000)
and prepayments Increase in trade payables	應付貿易賬款增加		(48,396) 8,075	(12,060) 2,848
Increase in trade payables Increase/(decrease) in other payables	其他應付款項及應計費用		0,075	2,040
and accruals	增加/(減少)		17,791	(10,395)
Decrease in contract liabilities	合約負債減少		(1,338)	(5,877)
Increase in other tax payables	其他應付税項增加		3,376	5,762
Cash generated from operations	經營業務產生之現金		177,643	155,205

CONSOLIDATED STATEMENT OF CASH FLOWS

綜合現金流量表

For the year ended 31 December 2020 截至二零二零年十二月三十一日止年度 (Expressed in Renminbi) (以人民幣呈示)

		Notes 附註	2020 二零二零年 RMB'000 人民幣千元	2019 二零一九年 RMB'000 人民幣千元
Cash flows from operating activities Cash generated from operations Income tax paid Interest paid	經營活動產生之現金流量 經營業務產生之現金 已付所得稅 已付利息		177,643 (25,703) (713)	155,205 (22,576) (120)
Net cash generated from operating activities	經營活動產生之現金淨額		151,227	132,509
Cash flows from investing activities Lease payment Purchase of bearer biological assets Purchase of property, plant and equipment Purchase of construction in progress Purchase of financial assets at fair value through profit or loss Proceeds from settlement of financial assets at fair value through profit or loss Interest received Yield gains on financial assets at fair value through profit or loss Increase in financial assets measured at amortised cost	投資業務產生之現金流量和賃付款開買不記名生物資產開買買物。 不課工程 開買實按 不建工程 開買 在 不	18 16 17 19	(1,503) (38,248) (59,012) (390,000) 1,013,483 7,711 7,721 (785,000)	(23,910) (1,657) (8,880) (6,473) (1,360,000) 1,256,612 3,813 11,428
Net cash used in investing activities	投資業務所用之現金淨額		(244,848)	(129,067)
Cash flows from financing activities Proceeds from government subsidies Repayment of loan from government authority Dividend paid	融資業務產生之現金流量 政府補貼所得款項 償還政府機關貸款 已付股息	40 40	76 (1,950) (15,877)	4,405 - (28,798)
Net cash used in financing activities	融資業務所用之現金淨額		(17,751)	(24,393)
Net decrease in cash and cash equivalents	現金及現金等值物減少		(111,372)	(20,951)
Cash and cash equivalents at beginning of year	年初現金及現金等值物		137,389	158,340
Cash and cash equivalents at end of year	年終現金及現金等值物		26,017	137,389
Analysis of the balance of cash and cash equivalents Cash and bank balances	現金及現金等值物結餘分析 現金及銀行結餘	26	26,017	137,389

The accompanying notes form an integral part of these consolidated 隨附之附註屬本綜合財務報表整體之一部分。 financial statements.

財務報表附註

(Expressed in Renminbi) (以人民幣呈示)

1. GENERAL INFORMATION

The Company was established as a state-owned enterprise in the People's Republic of China (the "PRC") in 1989. On 29 December 1995, under the relevant provisions of the Company Law of the PRC, the Company was re-organised from a state-owned enterprise to a limited liability company. On 16 August 1996, with the approval of the Economic Restructuring Commission of Jilin Province, the Company was further converted into a joint stock limited company. On 20 April 1999, the Company made a bonus issue from capitalisation of retained profits in the proportion of one bonus share for every two existing shares.

The Company's H shares are listed on GEM of The Stock Exchange of Hong Kong Limited (the "Stock Exchange") on 24 May 2001.

The Company is principally engaged in the manufacture and distribution of Chinese medicines and pharmaceutical products in the PRC under the brand names of Changlong and Qing Tong. The principal activities of the subsidiaries are set out in Note 20.

The legal address and the principal place of business of the Company are disclosed in the corporate information section to the annual report.

2. SUMMARY OF SIGNIFICANT ACCOUNTING POLICIES

The principal accounting policies applied in the preparation of these consolidated financial statements are set out below. These policies have been consistently applied to all the years presented, unless otherwise stated.

(a) Statement of compliance

These consolidated financial statements have been prepared in accordance with Hong Kong Financial Reporting Standards ("HKFRSs") which collective term includes all applicable individual Hong Kong Financial Reporting Standards, Hong Kong Accounting Standards ("HKASs") and Interpretation issued by the Hong Kong Institute of Certified Public Accountants ("HKICPA"), accounting principles generally accepted in Hong Kong, applicable disclosure provisions of the Rules Governing the Listing of Securities on the GEM of The Stock Exchange of Hong Kong Limited (the "GEM Listing Rules") and the applicable requirements of the Hong Kong Companies Ordinance.

1. 一般資料

本公司於一九八九年在中華人民共和國(「中國」)成立為一間國有企業學園有企業才會一一十二月二十九司法有關條文,本公司由由司法有關條文,本公司在公業重組為一間有限公司任公司,經濟學的批准,本公司再改出年份。於一九九六年八月十六日,經吉林組組內之一十日,本公司按每兩股現有股份資本以發行紅股。

本公司H股於二零零一年五月二十四日 在香港聯合交易所有限公司(「聯交所」) GEM上市。

本公司主要以長龍及清通品牌在中國從事製造及分銷中藥及醫藥產品。附屬公司的主要業務載於附註20。

本公司法定地址和主要營業地點已在本 年度報告公司資料部分中披露。

2. 重大會計政策概要

編製該等綜合財務報表所採納之主要會 計政策載於下文。除另有指明外,該等 政策乃貫徹應用於所呈報之年度。

(a) 遵例聲明

該等綜合財務報表乃按照香港會計師公會頒佈的香港財務報告準則」,由於報告之間別香港財務報告準則」,香港會計準則(「香港會計學則」)及其詮釋)、香港普遍採納內公司。 會計原則、香港聯合交易所有限之間, 會計原則(「GEM上市規則」) 適用的披露條文及香港《公司條例》的適用規定而編製。

財務報表附註

(Expressed in Renminbi) (以人民幣呈示)

2. SUMMARY OF SIGNIFICANT ACCOUNTING POLICIES (continued)

(b) Basis of preparation

The consolidated financial statements have been prepared under the historical cost convention, as modified by certain biological assets and financial assets at fair value through profit or loss which are measured at fair value.

The preparation of financial statements in conformity with HKFRSs requires the use of certain critical accounting estimates. It also requires the management to exercise its judgement in the process of applying the Group's accounting policies. The areas involving a higher degree of judgement or complexity, or areas where assumptions and estimates are significant to the consolidated financial statements are disclosed in Note 3.

(c) Change in accounting policy and disclosures

In the current year, the Group has applied, for the first time, the following new and revised standards, amendments and interpretations (collectively referred to as the "new and revised HKFRSs") issued by the Hong Kong Institute of Certified Public Accountants, which are effective for the Group's financial year beginning from 1 January 2020. A summary of the new and revised HKFRS applied by the Group is set out as follows:

HKAS 1 and HKAS 8 Definition of Material

(amendment)

HKFRS 3 (amendment) Definition of a Business

Revised Conceptual Framework for Financial Reporting

Framework
HKFRS 7, HKFRS 9 Interest Rate Benchmark Reform

and HKAS 39 (amendment)

The adoption of amendments and interpretations to standards does not have any significant impact to the results and financial position of the Group.

2. 重大會計政策概要(續)

(b) 編製基準

本綜合財務報表已按歷史成本法慣例編製,並以公允值計量之若干生物資產及按公允值計入損益的金融資產作出修訂。

根據香港財務報告準則編製財務報 表須運用若干關鍵會計估計,而管 理層於應用本集團會計政策亦須作 出判斷。涉及作出較高水平判斷或 較為複雜之範疇或有關假設及估計 對綜合財務報表而言屬重大之範疇 於附註3披露。

(c) 會計政策及披露之變更

本集團於本年度首次應用下列由香港會計師公會頒佈並於本集團自二零二零年一月一日起財政年度生效之新訂及經修訂準則、修訂及詮釋(統稱為「新訂及經修訂香港財務報告準則」)。本集團應用的新訂及經修訂香港財務報告準則概要載列如下:

香港會計準則第1號 重大的定義

及香港會計準則 第8號(修訂本)

香港財務報告準則 業務的定義

第3號(修訂本)

經修訂概念框架 財務報告的經修訂概念框架

香港財務報告準則 利率基準改革

第7號、香港財務報告準則第9號及香港會計準則第39號(修訂本)

採納準則修訂本及詮釋並不會對本 集團的業績及財務狀況造成任何重 大影響。

財務報表附註

(Expressed in Renminbi) (以人民幣呈示)

SUMMARY OF SIGNIFICANT ACCOUNTING POLICIES (continued)

(d) New standards, amendments and interpretation of HKFRSs issued but are not effective for the financial year beginning on 1 January 2020 and have not been early adopted by the Group

The Group has not early applied the following new and amendments to HKFRSs that have been issued but are not yet effective:

COVID-19-related Rent Concessions¹ HKFRS 16 (amendment)

Amendments to HKFRS 9. HKAS 39, HKFRS 7.

HKFRS 4 and HKFRS 16

Interest Rate Benchmark Reform - Phase 22

HKFRS 3 (amendment) Reference to the Conceptual Framework³

HKAS 16 (amendment) Property, Plant and Equipment: Proceeds before

intended use3

Onerous Contracts - Cost of Fulfilling a Contract3 HKAS 37 (amendment)

Annual Improvements Annual Improvements to HKFRS Standards 2018–20203

Amendments to Accounting Merger Accounting for Common Control Combinations³

Guideline 5

Hong Kong Interpretation 5

Presentation of Financial Statements – Classification by the Borrower of a Term Loan that Contains a

Repayment on Demand Clause⁴

HKFRS 17 Insurance contracts4

Classification of Liabilities as Current or Non-current⁴ HKAS 1 (amendment)

HKFRS 10 and Sale or Contribution of assets between an investor and

HKAS 28 (amendment) its associate or joint venture⁵

Effective for annual periods beginning on or after 1 June 2020.

Effective for annual periods beginning on or after 1 January 2021.

Effective for annual periods beginning on or after 1 January 2022.

Effective for annual periods beginning on or after 1 January 2023.

Effective for annual periods beginning on or after a date to be determined.

重大會計政策概要(續)

已頒佈但尚未於二零二零年一 月一日開始之財政年度生效之 新訂準則、經修訂香港財務報 告準則及詮釋

> 本集團並無提早採納以下已頒佈但 尚未生效之新訂及經修訂香港財務 報告準則:

香港財務報告準則 與COVID-19相關的和金 第16號(修訂本) 優惠1

利率基準改革-第2階段2 香港財務報告準則

第9號、香港會計 準則第39號、 香港財務報告準則 第7號、香港財務 報告準則第4號及 香港財務報告準則 第16號(修訂本)

香港財務報告準則 參考概念框架3

第3號(修訂本)

香港會計準則第16號 物業、廠房及設備:作擬 (修訂本) 定用涂前的所得款項3

香港會計準則第37號 虧損性合同一履行合同的 (修訂本)

二零一八年至二零二零年 年度改進 香港財務報告準則的

年度改進3

會計指引5(修訂本) 共同控制的合併會計法3

香港詮釋第5號 (二零二零年)

財務報表之呈列-借款人 對包含隨時要求償還

條文之有期貸款之分

保險合同4 香港財務報告準則

第17號

香港會計準則第1號 (修訂本)

將負債分類為流動負債或

香港財務報告準則 第10號及香港會計

非流動負債4 投資者與其聯營公司或合

營企業之間的資產出 準則第28號(修訂本) 售或注資⁵

於二零二零年六月一日或之後開始之 年度期間生效。

於二零二一年一月一日或之後開始之 年度期間生效。

於二零二二年一月一日或之後開始之 年度期間生效。

於二零二三年一月一日或之後開始之 年度期間生效。

於待定日期或之後開始之年度期間生

財務報表附註

(Expressed in Renminbi) (以人民幣呈示)

2. SUMMARY OF SIGNIFICANT ACCOUNTING POLICIES (continued)

(d) New standards, amendments and interpretation of HKFRSs issued but are not effective for the financial year beginning on 1 January 2020 and have not been early adopted by the Group (continued)

The directors of the Company anticipate that the application of all the new and amendments to HKFRSs above will have no material impact on the consolidated financial statements in the foreseeable future.

(e) Consolidation

A subsidiary is an entity (including a structured entity) over which the Group has control. The Group controls an entity when the Group is exposed to, or has rights to, variable returns from its involvement with the entity and has the ability to affect those returns through its power over the entity. Subsidiaries are consolidated from the date on which control is transferred to the Group. They are deconsolidated from the date that control ceases.

(i) Business combination

The Group applies the acquisition method to account for business combinations. The consideration transferred for the acquisition of a subsidiary is the fair values of the assets transferred, the liabilities incurred to the former owners of the acquiree and the equity interests issued by the Group. The consideration transferred includes the fair value of any asset or liability resulting from a contingent consideration arrangement. Identifiable assets acquired and liabilities and contingent liabilities assumed in a business combination are measured initially at their fair values at the acquisition date. The Group recognises any non-controlling interest in the acquiree on an acquisition-by-acquisition basis, either at fair value or at the non-controlling interest's proportionate share of the recognised amounts of acquiree's identifiable net assets. Acquisition-related costs are expensed as incurred.

2. 重大會計政策概要(續)

(d) 已頒佈但尚未於二零二零年一 月一日開始之財政年度生效之 新訂準則、經修訂香港財務報 告準則及詮釋(續)

> 本公司董事預期應用所有上述新訂 及經修訂香港財務報告準則於可見 未來對綜合財務報表不會有重大影 響。

(e) 綜合

附屬公司指本集團對其具有控制權的所有主體(包括結構性主體)。當本集團因為參與該主體而承擔可數回報的風險或享有可變回報的權益,並有能力透過其對該主體的權力影響此等回報時,本集團即控制該主體。附屬公司在控制權轉及公司在控制權終止之日起停止合併入賬。

(i) 業務合併

本集團採用購買法將業務合 併入賬。購買附屬公司的轉 讓代價為本集團所轉讓資 產、對被收購方前擁有人所 產生負債及所發行股權的公 允值。轉讓代價包括或然代 價安排產生的任何資產或負 债的公允值。於業務合併時 所購買的可識別資產及所承 擔的負債及或然負債,初步 按購買日的公允值計量。就 個別收購基準,本集團以公 允值或按非控制性權益所佔 被購買方資產淨值可確認的 比例確認於被購買方之任何 非控制性權益。收購相關成 本於產生時支銷。

財務報表附註

(Expressed in Renminbi) (以人民幣呈示)

2. SUMMARY OF SIGNIFICANT ACCOUNTING POLICIES (continued)

(e) Consolidation (continued)

(i) Business combination (continued)

If the business combination is achieved in stages, the acquisition date carrying value of the acquirer's previously held equity interest in the acquiree is re-measured to fair value at the acquisition date; any gains or losses arising from such re-measurement are recognised in profit or loss.

Any contingent consideration to be transferred by the Group is recognised at fair value at the acquisition date. Subsequent changes to the fair value of the contingent consideration that is deemed to be an asset or liability is recognised in accordance with HKAS 39 either in profit or loss or as a change to other comprehensive income. Contingent consideration that is classified as equity is not remeasured, and its subsequent settlement is accounted for within equity.

(ii) Changes in ownership interests in subsidiaries without change of control

Transactions with non-controlling interests that do not result in loss of control are accounted for as equity transactions — that is, as transactions with the owners of the subsidiary in their capacity as owners. The difference between fair value of any consideration paid and the relevant share acquired of the carrying value of net assets of the subsidiary is recorded in equity. Gains or losses on disposals to non-controlling interests are also recorded in equity.

2. 重大會計政策概要(續)

(e) 綜合(續)

(i) 業務合併(續)

若業務合併分階段進行,則 收購方先前所持被收購方推 益於收購日期的無面值按收 購日期公允值重新計量而產 任何因有關重新計量而產生 的收益或虧損已於損益賬中 確認。

(ii) 不導致失去控制權之附屬公 司所有權權益變動

財務報表附註

(Expressed in Renminbi) (以人民幣呈示)

2. SUMMARY OF SIGNIFICANT ACCOUNTING POLICIES (continued)

(e) Consolidation (continued)

(iii) Disposal of subsidiaries

When the Group ceases to have control, any retained interest in the entity is re-measured to its fair value at the date when control is lost, with the change in carrying amount recognised in profit or loss. The fair value is the initial carrying amount for the purposes of subsequently accounting for the retained interest as an associate, joint venture or financial asset. In addition, any amounts previously recognised in other comprehensive income in respect of that entity are accounted for as if the Group had directly disposed of the related assets or liabilities. This may mean that amounts previously recognised in other comprehensive income are reclassified to profit or loss.

(iv) Separate financial statements

Investment in subsidiaries are included in the Company's balance sheet at cost less impairment. The results of subsidiaries are accounted for the Company on the basis of dividends received and receivables.

Impairment testing of the investment in subsidiaries is required upon receiving dividends from these investments if the dividend exceeds the total comprehensive income of the subsidiary in the period the dividend is declared or if the carrying amount of the investment in the separate financial statements exceeds the carrying amount in the consolidated financial statements of the investee's net assets including goodwill.

2. 重大會計政策概要(續)

(e) 綜合(續)

(iii) 出售附屬公司

(iv) 獨立財務報表

在本公司之資產負債表內, 於附屬公司的投資是按成本 扣除減值列賬。附屬公司之 業績由本公司按已收及應收 之股息入賬。

投資於附屬公司之減值測試 於自此等投資收取之股息 逾附屬公司宣經報或投過間 之全面收益總額或投資被 值於獨立財務報表超逾被 資公司之資產淨值(包括商 資)於綜合財務報表內之 值而作出。

財務報表附註

(Expressed in Renminbi) (以人民幣呈示)

2. SUMMARY OF SIGNIFICANT ACCOUNTING POLICIES (continued)

(f) Biological assets

Biological assets are living animals and plants managed by the Group which is involved in the agricultural activities of the transformation of biological assets for sale or into agricultural product.

Biological assets are measured at fair value less estimated point-of-sale costs at initial recognition and at each balance sheet date. The fair value of these biological assets is determined based on active market prices in the local market with reference to comparable age, breed and genetic merit. The gain or loss arising on initial recognition and subsequent changes in fair values less estimated point-of-sale costs of biological assets is recognised in profit or loss in the period in which it arise. Biological assets that are in the stage of cultivation or do not have a quoted market price in an active market and whose fair value cannot be reliably measured are recognised in the balance sheet at cost less any impairment losses.

(g) Property, plant and equipment

Property, plant and equipment is stated at historical cost less accumulated depreciation and any impairment losses. Historical cost includes expenditure that is directly attributable to the acquisition of the items. Subsequent costs are included in the assets carrying amount or recognised as a separate asset, as appropriate, only when it is probable that future economic benefits associated with the item will flow to the Group and the cost of the item can be measured reliably. The carrying amount of the replaced part is derecognised. All other repairs and maintenance are charged to the consolidated statement of profit or loss and other comprehensive income during the financial period in which they are incurred.

Depreciation is calculated using the straight-line method to allocate their costs or revalued amounts to their residual value over their estimated useful lives. The assets' residual values and useful lives are reviewed, and adjusted if appropriate, at the end of each reporting period. The principal annual rates are as follows:

Buildings 10 to 30 years
Plant and machinery 6 years
Transportation equipment 8 years
Furniture, fixtures and equipment 5 years

2. 重大會計政策概要(續)

(f) 生物資產

生物資產為本集團管理之牲畜及植物,包括通過農業活動而轉變待售的生物資產或農產品之生物資產。

(g) 物業、廠房及設備

物業、廠房及設備按歷史成本值減 累計折舊及任何減值虧損列賬。 是成本值包括收購項目直接應佔 開支。其後成本僅於項目隨附未 經濟利益可能流入本集團及資產的 本可以可靠地計量時計入資產的 有或確認為個別資產(倘適用)。 。 有其他維修及保養開支均於產生的 財政期間於綜合損益及其他全面收 益表扣除。

折舊乃以直線法按其估計使用年限 將成本值或重估金額分攤至其剩餘 價值計算。該資產之剩餘價值以及 使用年限於各報告期末進行審閱及 調整(倘適用)。主要之折舊年率如 下:

樓宇10至30年廠房及機械6年運輸設備8年傢俬、裝置及設備5年

財務報表附註

(Expressed in Renminbi) (以人民幣呈示)

2. SUMMARY OF SIGNIFICANT ACCOUNTING POLICIES (continued)

(g) Property, plant and equipment (continued)

An asset's carrying amount is written down immediately to its recoverable amount if the asset's carrying amount is greater than its estimated recoverable amount.

Gains or losses on the disposal are determined by comparing the proceeds with the carrying amount and are recognised in the consolidated statement of profit or loss and other comprehensive income.

(h) Transfer from property, plant and equipment to investment property carried at cost

The Group transfers a property from property, plant and equipment to investment property when there is a change of use to hold the property to earn rentals or/and for capital appreciation rather than for its own use in the ordinary course of business.

(i) Investment property

Investment property is property held to earn rentals and/or for capital appreciation.

Investment property is initially measured at cost, including any directly attributable expenditure. Subsequent to initial recognition, investment property is stated at cost less subsequent accumulated depreciation and any accumulated impairment losses. Depreciation is recognised so as to write off the cost of investment properties over their estimated useful lives using the straight-line method.

An investment property is derecognised upon disposal or when the investment property is permanently withdrawn from use and no future economic benefits are expected from its disposals. Any gain or loss arising on derecognition of the property (calculated as the difference between the net disposal proceeds and the carrying amount of the asset) is included in the profit or loss in the period in which the property is derecognised.

2. 重大會計政策概要(續)

(g) 物業、廠房及設備(續)

倘一項資產之賬面值大於其估計可 收回金額,其賬面值將即時減至其 可收回金額。

出售所產生的盈虧乃指該款項與賬 面值的比較數字,有關盈虧於綜合 損益及其他全面收益表確認。

(h) 從物業、廠房及設備轉移至按 成本列賬之投資

當持有物業之用途從於日常業務過程中自用轉變為賺取租金或/及資本增值時,本集團會將該物業從物業、廠房及設備轉移至投資物業。

(i) 投資物業

投資物業乃為賺取租金及/或資本 增值而持有之物業。

投資物業初始按成本計量,而成本 乃包括任何直接應佔支出。於初始 確認後,投資物業按成本減其後累 計折舊及任何累計減值虧損列賬。 折舊乃於投資物業之估計可使用年 期以直線法撇銷投資物業之成本而 確認。

投資物業於出售或永久棄用,且預期出售不會帶來未來經濟利益時終止確認。終止確認物業產生之任何收益或虧損(按出售所得款項淨額與資產賬面金額間之差額計算)於終止確認物業之期間計入損益。

財務報表附註

(Expressed in Renminbi) (以人民幣呈示)

2. SUMMARY OF SIGNIFICANT ACCOUNTING POLICIES (continued)

(i) Leases

The Group assesses at contract inception whether a contract is, or contains, a lease. A contract is, or contains, a lease if the contract conveys the right to control the use of an identified asset for a period of time in exchange for consideration.

Group as a lessee

The Group applies a single recognition and measurement approach for all leases, except for short-term leases and leases of low-value assets. The Group recognises lease liabilities to make lease payments and right-of-use assets representing the right to use the underlying assets.

(a) Right-of-use assets

Right-of-use assets are recognised at the commencement date of the lease (that is the date the underlying asset is available for use). Right-of-use assets are measured at cost, less any accumulated depreciation and any impairment losses, and adjusted for any remeasurement of lease liabilities. The cost of right-of-use assets includes the amount of lease liabilities recognised, initial direct costs incurred, and lease payments made at or before the commencement date less any lease incentives received. Right-of-use assets are depreciated over the lease term of the leasehold land.

(b) Short-term leases and leases of low-value assets

The Group applies the short-term lease recognition exemption to its short-term leases of machinery and equipment (that is those leases that have a lease term of 12 months or less from the commencement date and do not contain a purchase option). Lease payments on short-term leases and leases of low-value assets are recognised as an expense on a straight-line basis over the lease term.

(k) Construction in progress

Construction in progress represents buildings, plant and equipment under construction and pending installation, and is stated at historical cost less any impairment losses. No depreciation is made on construction in progress until such time as the relevant property, plants and equipment are available for use. Cost comprises all construction expenditure and other direct costs of construction. Construction in progress is transferred to the appropriate category of property, plant and equipment when the asset being constructed becomes available to use.

2. 重大會計政策概要(續)

(j) 租賃

本集團在合約開始時評估合約是否 為租賃或包含租賃。倘一份合約在 一段時間內為換取對價而讓渡一項 可識別資產使用之控制權,則該合 約為一項租賃或包含一項租賃。

本集團作為承租人

本集團就所有租賃應用單一之方法 確認及計量,短期租賃及低價值資 產租賃除外。本集團確認租賃負債 以作出租賃付款,而使用權資產代 表使用相關資產的權利。

(a) 使用權資產

(b) 短期租賃及低價值資產租賃

本集團對其機械設備的短期 租賃(自開始日起租賃期為12 個月或更短而且不包含購買 選擇權)採用短期租賃確認豁 免。短期租賃及低價值資產 租賃之租賃付款額在租賃期 內按直線法確認為開支。

(k) 在建工程

在建工程指興建中的樓宇、廠房及 待安裝的設備,以歷史成本值扣除 減值虧損入賬。直至有關物業、廠 房及設備可供使用前,在建工程並 無折舊。成本包括所有建造支出及 其他直接建造成本。在建工程於在 建資產可使用時重新轉撥為物業、 廠房及設備之適當類別。

財務報表附註

(Expressed in Renminbi) (以人民幣呈示)

2. SUMMARY OF SIGNIFICANT ACCOUNTING POLICIES (continued)

(I) Intangible assets

(i) Purchased know-how and prescription

Purchased know-how and prescription are stated at historical cost less accumulated amortisation and impairment losses. Amortisation is charged on a straight-line basis over their estimated useful lives, which range from 5 to 12 years from the date of commercial production. The estimated useful life and amortisation method are reviewed at the end of each balance sheet date, with the effect of any changes in estimate being accounted for on a prospective basis.

(ii) Research and development expenditure

Expenditure on research activities is recognised as an expense in the financial period in which it is incurred. Expenditure on development activities is capitalised if the product or process is technically and commercially feasible and the Group has sufficient resources and the intention to complete development. The expenditure capitalised includes the costs of materials, direct labour, and appropriate proportion of overheads and borrowing costs, where applicable. Capitalised development costs are stated at historical cost less accumulated amortisation and impairment losses. Amortisation begins when development is completed and the assets is available for use. Other development expenditure is recognised as an expense in the financial period in which it is incurred.

(iii) Purchased in-process research and development assets acquired through separate purchase

In-process research and development assets acquired through separate purchase are recognised as intangible assets at historical cost less accumulated amortisation and impairment losses.

Amortisation and impairment assessment are accounted for in a similar manner as internal development expenditure set out in (ii) above.

2. 重大會計政策概要(續)

(I) 無形資產

(i) 購入技術及藥方

購入技術及藥方按歷史成本 值扣除累計攤銷及減值虧損 入賬。購入技術及藥方乃 直線法按其估計可使用年期 (於商業生產日期起5至12年) 進行攤銷。估計可使用年期 及攤銷方法乃於各結算日結 束時檢討,估計變動之影響 按預先計提之基準入賬。

(ii) 研發開支

(iii) 個別購入而獲得的進行中之 研發資產

個別購入而獲得的進行中研 發資產按歷史成本值減除累 計攤銷及減值虧損確認為無 形資產。

攤銷及減值評估按類似方法 作上述(i)中所載之內部開發開 支列賬。

財務報表附註

(Expressed in Renminbi) (以人民幣呈示)

2. SUMMARY OF SIGNIFICANT ACCOUNTING POLICIES (continued)

(m) Impairment of non-financial assets

Assets that have an indefinite useful life — for example, goodwill or intangible assets not ready to use — are not subject to amortisation and are tested annually for impairment. Assets that are subject to amortisation are reviewed for impairment whenever events or changes in circumstances indicate that the carrying amount may not be recoverable. An impairment loss is recognised for the amount by which the asset's carrying amount exceeds its recoverable amount. The recoverable amount is the higher of an asset's fair value less costs to sell and value in use. For the purpose of assessing impairment, assets are grouped at the lowest levels for which there are separately identifiable cash flows (cash-generating units). Non-financial assets other than goodwill that suffered an impairment are reviewed for possible reversal of the impairment at each reporting date.

(n) Inventories

Inventories are stated at the lower of cost and net realisable value. Cost is determined using the weighted average cost formula. The cost of finished goods and work in progress comprises raw materials, direct labour, other direct costs and related production overheads (based on normal operating capacity). It excludes borrowing costs. Net realisable value is the estimated selling price in the ordinary course of business, less applicable variable selling expenses.

(o) Financial assets

(a) Classification

The Group classifies its financial assets in the following measurement categories:

- those to be measured subsequently at fair value (either through other comprehensive income ("OCI") or through profit or loss), and
- those to be measured at amortised cost.

2. 重大會計政策概要(續)

(m) 非金融資產減值

(n) 存貨

存貨按成本值及可變現淨值兩者之較低者列賬。成本值乃按加權平均成本法釐定。製成品及在製品之成本包括原料、直接員工成本、其他直接成本及相關之產品間接費用(根據正常經營能力),惟不包括借貸成本。可變現淨值乃按正常業務過程中的估計售價,減去適用的變動銷售開支計算。

(o) 金融資產

(a) 分類

本集團將其金融資產分類為 下列計量類別:

- 一 隨後按公允值計量(透過其他全面收益(「其他全面收益」)或透過損益)的金融資產,及
- 按攤銷成本計量的金融 資產。

財務報表附註

(Expressed in Renminbi) (以人民幣呈示)

2. SUMMARY OF SIGNIFICANT ACCOUNTING POLICIES (continued)

(o) Financial assets (continued)

(a) Classification (continued)

The classification depends on the entity's business model for managing the financial assets and the contractual terms of the cash flows.

For assets measured at fair value, gains and losses will either be recorded in profit or loss or OCI. For investments in equity instruments that are not held for trading, this will depend on whether the Group has made an irrevocable election at the time of initial recognition to account for the equity investment at fair value through other comprehensive income ("FVOCI").

(b) Recognition and derecognition

Regular way purchases and sales of financial assets are recognised on trade-date, the date on which the Group commits to purchase or sell the asset. Financial assets are derecognised when the rights to receive cash flows from the financial assets have expired or have been transferred and the Group has transferred substantially all the risks and rewards of ownership.

(c) Measurement

At initial recognition, the Group measures a financial asset at its fair value plus, in the case of a financial asset not at fair value through profit or loss ("FVPL"), transaction costs that are directly attributable to the acquisition of the financial asset.

2. 重大會計政策概要(續)

(o) 金融資產(續)

(a) 分類(續)

分類視乎實體管理金融資產 的業務摸式及現金流量之合 約條款而定。

(b) 確認及終止確認

以常規方式購入及出售的金融資產在交易日(即本集團承諾購入或出售該資產之日)確認。當從金融資產收取現金流量的權利已屆滿或已轉,且本集團已將擁有權的絕大部分風險及回報轉讓時,即終止確認金融資產。

(c) 計量

於初始確認時,本集團按公允值計量金融資產,倘金融資產並非按公允值計入損益」),則 另加收購該金融資產直接應 佔的交易成本。

財務報表附註

(Expressed in Renminbi) (以人民幣呈示)

2. SUMMARY OF SIGNIFICANT ACCOUNTING POLICIES (continued)

(o) Financial assets (continued)

(c) Measurement (continued) Equity instruments

The Group subsequently measures all equity investments at fair value. Where the Group's management has elected to present fair value gains and losses on equity investments in OCI, there is no subsequent reclassification of fair value gains and losses to profit or loss following the derecognition of the investment. Dividends from such investments continue to be recognised in profit or loss as other income when the Group's right to receive payments is established.

Changes in the fair value of financial assets at FVPL are recognised in other losses in the statement of profit or loss as applicable. Impairment losses (and reversal of impairment losses) on equity investments measured at FVOCI are not reported separately from other changes in fair value.

(d) Impairment

The Group assesses on a forward looking basis the expected credit losses associated with its financial assets carried at amortised cost. The impairment methodology applied depends on whether there has been a significant increase in credit risk.

For trade receivables, the Group applies the simplified approach permitted by HKFRS 9, which requires expected lifetime losses to be recognised from initial recognition of the receivables, see note 3(b) for further details.

2. 重大會計政策概要(續)

(o) 金融資產(續)

(c) 計量(續) *股本工具*

按公允值計入損益的金融資產公允值變動於損益表確認為其他虧損(按適用情況)。按公允值計入其他全面收益計量的股本投資的減值虧損(及減值虧損撥回)不會因公允值其他變動而分開列報。

(d) 減值

本集團按預期基準評估按攤 銷成本列賬的金融資產相關 的預期信貸損失。所採用的 減值方法取決於信貸風險是 否顯著增加。

就貿易應收款項而言,本集 團採用香港財務報告準則第9 號所准許的簡化方法,該方 法要求預期終身損失於應收 款項初步確認時確認,詳情 請參閱附註3(b)。

財務報表附註

(Expressed in Renminbi) (以人民幣呈示)

2. SUMMARY OF SIGNIFICANT ACCOUNTING POLICIES (continued)

(p) Cash and cash equivalents

In the consolidated statement of cash flows, cash and cash equivalents include cash in hand, deposits held at call with banks, and other short-term highly liquid investments with original maturities of three months or less, and bank overdrafts. In the consolidated and entity balance sheet, bank overdrafts are shown within "bank borrowings" in current liabilities.

(q) Current and deferred income tax

The tax expense for the period comprises current and deferred tax. Tax is recognised in the consolidated statement of profit or loss, except to the extent that it relates to items recognised in consolidated other comprehensive income or directly in equity. In this case, the tax is also recognised in consolidated other comprehensive income or directly in equity, respectively.

The current income tax charge is calculated on the basis of the tax laws enacted or substantively enacted at the balance sheet date in the countries where the Company and its subsidiaries operate and generate taxable income. The management periodically evaluates positions taken in tax returns with respect to situations in which applicable tax regulation is subject to interpretation. It establishes provisions where appropriate on the basis of amounts expected to be paid to the tax authorities.

Deferred income tax is recognised, using the liability method, on temporary differences arising between the tax bases of assets and liabilities and their carrying amounts in the consolidated financial statements. However, deferred tax liabilities are not recognised if they arise from the initial recognition of goodwill, the deferred income tax is not accounted for if it arises from initial recognition of an asset or liability in a transaction other than a business combination that at the time of the transaction affects neither accounting nor taxable profit or loss. Deferred income tax is determined using tax rates (or laws) that have been enacted or substantially enacted by the balance sheet date and are expected to apply when the related deferred income tax asset is realised or the deferred income tax liability is settled.

2. 重大會計政策概要(續)

(p) 現金及現金等值物

綜合現金流量表之現金及現金等值物包括手頭現金及銀行通知存款,以及於三個月或以內到期之其他短期高流動性投資及銀行透支。銀行透支於綜合及實體資產負債表中流動負債之「銀行借貸」呈列。

(q) 即期及遞延所得税

期內稅項開支包括即期及遞延稅。 稅項於綜合損益表確認,惟與於綜 合其他全面收益或直接於權益確認 的項目有關的稅項則除外。在此情 況下,稅項亦分別於綜合其他全面 收益或直接於權益內確認。

即期所得税開支根據該公司及其附屬公司經營業務及產生應課税收入的國家於結算日已頒佈或實際上於資產負債表日期已頒佈的稅法計算。管理層會定期評估須對適稅用稅項法規作出詮釋的情況下在報稅稅稅稅稅,並在恰當時按預期稅的稅務機關繳納的金額為基準設定撥備。

財務報表附註

(Expressed in Renminbi) (以人民幣呈示)

2. SUMMARY OF SIGNIFICANT ACCOUNTING POLICIES (continued)

(q) Current and deferred income tax (continued)

Deferred income tax assets are recognised only to the extent that it is probable that future taxable profit will be available against which the temporary differences can be utilised.

Deferred income tax assets and liabilities are offset when there is a legally enforceable right to offset current tax assets against current tax liabilities and when the deferred income taxes assets and liabilities relate to income taxes levied by the same taxation authority on either the taxable entity or different taxable entities where there is an intention to settle the balances on a net basis.

(r) Provisions

Provisions for environmental restoration, restructuring costs and legal claims are recognised when: the Group has a present legal or constructive obligation as a result of past events; it is probable that an outflow of resource will be required to settle the obligation; and the amount has been reliably estimated. Restructuring provisions comprised lease termination penalties and employee termination payments. Provisions are not recognised for future operating losses.

Where there are a number of similar obligations, the likelihood that an outflow will be required in settlement is determined by considering the class of obligations as a whole. A provision is recognised even if the likelihood of an outflow with respect to any one item included in the same class of obligations may be small.

Provisions are measured at the present value of the expenditures expected to be required to settle the obligation using a pre-tax rate that reflects current market assessments of the time value of money and the risks specific to the obligation. The increase in the provision due to passage of time is recognised as interest expense.

2. 重大會計政策概要(續)

(q) 即期及遞延所得税(續)

遞延所得税項資產僅於很有可能於 日後可取得應課税溢利,而暫時性 差異可以被使用時,方予以確認。

當有可依法執行之權利以即期稅項資產抵銷即期稅項負債時,以及當遞延所得稅資產及負債涉及同一稅務機關對應課稅實體或不同應課稅實體徵收之所得稅,且有意按淨額結算結餘,則可將遞延所得稅資產及負債抵銷。

(r) 撥備

環境恢復撥備、重建成本及法律索 償於出現下列情況時確認:本集團 由於過往事件而須負上現時法律或 建設責任;可能需要自資源撥付以 履行責任;且該金額已作出可靠估 計。重建成本撥備包括終止租約罰 款及終止僱員合約賠款。未來經營 虧損並無確認撥備。

當有若干類似責任時,須就該等責任類別整體釐定付款現金流出。即使同類責任包括之任何一個項目之 現金流出金額較小,仍須作出撥 備。

撥備採用税前利率按照預期需結算 有關責任的支出現值計量,該利率 反映當時市場對金錢時間值和有關 責任固有風險的評估。隨著時間過 去而增加的撥備確認為利息費用。

財務報表附註

(Expressed in Renminbi) (以人民幣呈示)

2. SUMMARY OF SIGNIFICANT ACCOUNTING POLICIES (continued)

(s) Foreign currency translation

(i) Functional and presentation currency

Items included in the financial statements of each of the Group's entities are measured using the currency of the primary economic environment in which the entity operates (the "functional currency"). The financial statements are presented in Renminbi ("RMB"), which is the Company's functional and the Group's presentation currency.

(ii) Transactions and balances

Foreign currency transactions are translated into the functional currency using the exchange rates prevailing at the dates of the transactions or valuation where items are re-measured. Foreign exchange gains and losses resulting from the settlement of such transactions and from the translation at year- end exchange rates of monetary assets and liabilities denominated in foreign currencies are recognised in the consolidated statement of profit or loss, except when deferred in equity as qualifying cash flow hedges and qualifying net investment hedges.

Foreign exchange gains and losses that relate to borrowings and cash and cash equivalents are presented in the consolidated statement of profit or loss within "finance income or cost". All other foreign exchange gains and losses are presented in the consolidated statement of profit or loss income statement within "other gains and/(losses)". Currency translation differences arising are recognised in consolidated other comprehensive income.

Changes in the fair value of monetary securities denominated in foreign currency classified as available for sale are analysed between translation differences resulting from changes in the amortised cost of the security and other changes in the carrying amount of the security. Translation differences related to changes in amortised cost are recognised in profit or loss, and other changes in carrying amount are recognised in consolidated other comprehensive income.

2. 重大會計政策概要(續)

(s) 外幣兑換

(i) 功能及呈列貨幣

本集團各實體財務報表中包括的項目採用其經營所在地區的主要經濟環境通行的貨幣(「功能貨幣」)計量。財務報表以人民幣(「人民幣」)呈列,人民幣為本公司的功能貨幣及本集團呈列貨幣。

(ii) 交易及結餘

與借貸和現金及現金等值項目有關的匯兑損益,均於綜合損益表的「融資收入或成本」內呈列。全部其他匯兑損益乃於綜合損益表的「其他收益及/(虧損)」內呈列。所產生之換算差額於綜合其他全面收益確認。

財務報表附註

(Expressed in Renminbi) (以人民幣呈示)

2. SUMMARY OF SIGNIFICANT ACCOUNTING POLICIES (continued)

(s) Foreign currency translation (continued)

ii) Transactions and balances (continued)

Translation differences on non-monetary financial assets and liabilities such as equities held at fair value through profit or loss are recognised in consolidated profit or loss as part of the fair value gain or loss. Translation differences on non-monetary financial assets, such as equities classified as financial assets at FVOCI, are included in other comprehensive income.

(iii) Group companies

The results and financial position of all the group entities (none of which has the currency of a hyper-inflationary economy) that have a functional currency different from the presentation currency are translated into the presentation currency as follows:

- (a) assets and liabilities for each balance sheet presented are translated at the closing rate at the date of that balance sheet;
- (b) income and expenses for each statement of profit or loss are translated at average exchange rates (unless this average is not a reasonable approximation of the cumulative effect of the rates prevailing on the transaction dates, in which case income and expenses are translated at the dates of the transactions); and
- (c) all resulting exchange differences are recognised in other comprehensive income.

Goodwill and fair value adjustments arising on the acquisition of a foreign entity are treated as assets and liabilities of the foreign entity and translated at the closing rate. Currency translation differences arising are recognised in consolidated other comprehensive income.

2. 重大會計政策概要(續)

(s) 外幣兑換(續)

(ii) 交易及結餘(續)

非貨幣金融資產及負債(如透過損益按公允值持有之證券)的換算差額乃於綜合損益確認為透過損益按公允值計值之一部份。非貨幣金融資產之換算差額(如分類為按公允值計入其他全面收益的金融資產之證券)計入其他全面收益。

(iii) 集團公司

功能貨幣與呈列貨幣不同的 所有集團實體(當中沒有嚴重 通脹貨幣)的業績及財務狀 況,按如下方式換算為呈列 貨幣:

- (a) 於各所示資產負債表內 之資產及負債乃按於該 結算表日期之收市匯率 換算:
- (b) 每份損益表內的收入和 開支按平均匯率換算 (除非此平均值並不代 表交易日期匯率的累計 影響的合理約數;在此 情況下,收支則按交易 日期的匯率換算);及
- (c) 所有由此而產生的匯兑 差額於其他全面收益確 認。

因收購海外實體產生的商譽 及公允值調整視為海外實體 資產和負債,並按收市匯率 換算。換算差額將於綜合其 他全面收益確認。

財務報表附註

(Expressed in Renminbi) (以人民幣呈示)

2. SUMMARY OF SIGNIFICANT ACCOUNTING POLICIES (continued)

(t) Government grants

Grants from the PRC government are recognised at their fair value where there is a reasonable assurance that the grant will be received and the Group will comply with the attached conditions.

Government grants relating to costs are deferred and recognised in the consolidated statement of profit or loss over the period necessary to match them with the costs that they are intended to compensate.

Government grants relating to prepaid land lease payment and intangible assets are included in non-current liabilities as deferred income and are credited to the consolidated statement of profit or loss and other comprehensive income on a straight-line basis over the expected useful lives of the related assets.

(u) Employee benefits

(i) Employee leave entitlements

Employee entitlements to annual leave are recognized when they accrue to employees. A provision is made for the estimated liability for annual leave as a result of services rendered by employees up to balance sheet date.

Employee entitlements to sick leave and maternity leave are not recognized until the time of leave.

(ii) Pension obligations

The employees in Mainland China participate in the defined contribution retirement plans managed by the local government authorities whereby they are required to contribute to the schemes at fixed rates of the employees' salary costs. The Group's contributions to these plans are charged to profit or loss when incurred.

The Group has no obligations for the payment of the retirement and other post-retirement benefits of staff other than the contributions described above.

2. 重大會計政策概要(續)

(t) 政府補助

中國政府補助於可合理確定將會收 取而本集團符合所有相關條件時, 按公允值確認入賬。

有關成本之政府補助均會於對應擬 彌償成本所需之期間遞延並在綜合 損益表確認入賬。

有關預付土地租金及無形資產的政府補助計入於非流動負債為遞延收入並按相關資產之估計可使用年期以直線法入賬於綜合損益及其他全面收益表。

(u) 僱員福利

(i) 僱員應享假期

僱員在年假之權利於僱員應 享有時確認。本集團為截至 結算日止僱員已提供之服務 而產生之年假之估計負債作 出撥備。

僱員之病假及產假不作確 認,直至僱員正式休假為止。

(ii) 退休金責任

除上述供款外,本集團並無 支付員工退休及其他退休後 福利的責任。

財務報表附註

(Expressed in Renminbi) (以人民幣呈示)

2. SUMMARY OF SIGNIFICANT ACCOUNTING POLICIES (continued)

(v) Borrowings

Borrowings are recognised initially at fair value, net of transaction costs incurred. Borrowings are subsequently carried at amortised cost; any difference between the proceeds (net of transaction costs) and the redemption value is recognised in the consolidated statement of profit or loss and other comprehensive income over the period of the borrowings using the effective interest method.

Fees paid on the establishment of loan facilities are recognised as transaction costs of the loan to the extent that it is probable that some or all of the facilities will be drawn down. In this case, the fee is deferred until the draw-down occurs. To the extent there is no evidence that it is probable that some or all of the facility will be drawn down, the fee is capitalised as a prepayment for liquidity services and amortised over the period of the facility to which it relates.

Borrowings are classified as current liabilities unless the Group has an unconditional right to defer settlement of the liability for at least 12 months after the end of the reporting period.

(w) Trade and other receivables

Trade receivables are amounts due from customers for merchandise sold or services performed in the ordinary course of business. Trade and other receivables are recognised initially at fair value and subsequently measured at amortised cost using the effective interest method, less allowance for impairment (see note 2(o)(d) for a description of impairment policy). If collection of trade and other receivables is expected in one year or less (or in the normal operating cycle of the business if longer), they are classified as current assets. If not, they are presented as non-current assets.

2. 重大會計政策概要(續)

(v) 借貸

借貸初步按公允值(經扣除所產生的交易成本)確認。借貸其後按攤銷成本列賬;所得款項(經扣除交易成本)與贖回價值之間的任何差額乃採用實際利率法於借貸期內在綜合損益及其他全面收益表確認。

在貸款很有可能部分或全部提取的情況下,就設立貸款融資支付的費用乃確認為貸款交易成本。在此情況下,該費用將遞延至提取貸款稅生時。在並無跡象顯示該貸款下,該費用搬充資本作為流動資金服務的預付款項,並於其相關融資期間內予以攤銷。

除非本集團有權無條件遞延償付負 債至報告期末後至少十二個月,否 則借貸會分類為流動負債。

(w) 應收賬款及其他應收款項

應收賬款乃於日常業務過程中就銷售商品或提供服務而應收客戶之款項。應收賬款及其他應收款項初步按公允值確認,其後利用實際利率法按攤銷成本扣除減值撥備計量(有關減值政策詳見附註2(o)(d))。倘應收賬款及其他應收款項預計將在一年或以內收回(或在業務正常經營週期內之較長期間),則分類為流動資產。否則,在非流動資產中列報。

財務報表附註

(Expressed in Renminbi) (以人民幣呈示)

2. SUMMARY OF SIGNIFICANT ACCOUNTING 2. POLICIES (continued)

(x) Related parties

A party is considered to be related to the Group if:

- (a) the party is a person or a close member of that person's family and that person:
 - (i) has control or joint control over the Group;
 - (ii) has significant influence over the Group; or
 - (iii) is a member of the key management personnel of the Group or of a parent of the Group;
- (b) the party is an entity where any of the following conditions applies:
 - the entity and the Group are members of the same group (which means that each parent, subsidiary and fellow subsidiary is related to the others);
 - (ii) one entity is an associate or joint venture of the other entity (an associate or joint venture of a member of a group of which the other entity is a member);
 - (iii) both entities are joint ventures of the same third party;
 - (iv) one entity is a joint venture of a third entity and the other entity is an associate of the third party;
 - the entity is a post-employment benefit plan for the benefit of employees of either the Group or an entity related to the Group;
 - (vi) the entity controlled or jointly controlled by a person identified in (a); and
 - (vii) a person identified in (a)(i) has significant influence over the entity or is a member of the key management personnel of the entity (or of a parent of the entity).

Close members of the family of a person are those family members who may be expected to influence, or be influence by, that person in their dealings with the entity.

2. 重大會計政策概要(續)

(x) 關連人士

一名人士被視為與本集團有關連, 倘:

- (a) 該方屬以下人士或其直系親屬:
 - (i) 控制或共同控制本集 團:
 - (ii) 對本集團有重大影響;
 - (iii) 為本集團或本集團母公司的主要管理層成員;
- (b) 該方為符合以下條件的實體:
 - (i) 該實體及本集團屬同一 集團的成員(即各母公司、附屬公司及同系附 屬公司互相關聯);
 - (ii) 一個實體為另一實體的聯營公司或合營企業 (或為某一集團的成員 的聯營公司或合營企 業,而該另一實體為此 集團的成員);
 - (iii) 兩個實體均為同一第三 方的合營企業;
 - (iv) 一個實體為第三方實體 的合營企業及另一實體 為第三方實體的聯營公 司:
 - (v) 該實體乃為本集團或與 本集團有關聯的實體的 僱員之利益而設的離職 後福利計劃;
 - (vi) 該實體受(a)部所識別的 人士控制或共同控制;
 - (vii) 於(a)(i)所識別對實體有 重大影響的人士,或是 實體(或實體的母公司) 高級管理人員的成員公 司。

與該人士關係密切的家庭成員是指 他們在與實體進行交易時,預期可 能會影響該人士或受該人士影響的 家庭成員。

財務報表附註

(Expressed in Renminbi) (以人民幣呈示)

2. SUMMARY OF SIGNIFICANT ACCOUNTING POLICIES (continued)

(y) Revenue recognition

Revenue is measured at the fair value of the consideration received and receivable, and represents amounts receivable for goods supplied or service performed, stated net of rebates and returns. The Group recognises revenue when the amount of revenue can be reliably measured; when it is probable that future economic benefits will flow to the entity; and when specific criteria have been met for each of the Group's activities, as described below. The Group bases its estimates of returns on historical results, taking into consideration the type of customers, the type of transactions and the specifics of each arrangement.

Sales of goods

Revenue from the sale of good directly to the customers is recognized at the point that the control of the inventory have passed to the customers, which is primarily upon the acceptance of the products by the customers. The customers have full discretion over the products, and there is no unfulfilled obligation that could affect the customers' acceptance of the products.

Interest income

Interest income is recognised as it accrues using the effective interest method. For financial assets measured at amortised cost that are not credit-impaired, the effective interest rate is applied to the gross carrying amount of the asset.

A contract asset represents the Group's right to consideration in exchange for goods or services that the Group has transferred to a customer that is not yet unconditional. It is assessed for impairment in accordance with HKFRS 9. In contrast, a receivable represents the Group's unconditional right to consideration, i.e. only the passage of time is required before payment of that consideration is due.

A contract liability represents the Group's obligation to transfer goods or services to a customer for which the Group has received consideration (or an amount of consideration is due) from the customer. If a customer pays consideration before the Group transfers goods or services to the customer, a contract liability is recognised when the payment is made or the payment is due (whichever is earlier). Contractual liabilities are recognised as revenue when the Group performs under the contract.

2. 重大會計政策概要(續)

(y) 收入確認

收入按已收及應收代價的公允值計算,為就所供應商品或所履行的服務扣除折扣及退貨應收款項。當收入金額能夠可靠計量;未來經濟利益有可能流入實體;及本集團各項活動符合具體條件時(如下文集團會確認收入。本集團會確認收入。本集團根據其過往業績並考慮客戶類別、交易種類及每項安排的特點作出回報估計。

產品銷售

直接向客戶銷售商品所得收入於存貨的控制權已轉移予客戶時(主要於客戶接受產品後)確認。客戶對產品有充分酌情權且並無未履行責任可影響客戶對該等產品的接納。

利息收入

利息收入採用實際利率法按累計確認。有關並無信用減值的按攤銷成本計量的金融資產,實際利率會應用於資產的賬面總額。

合約資產指本集團就向客戶轉讓之 貨品或服務而收取代價,但尚未成 為無條件之權利。其根據香港財務 報告準則第9號進行減值評估。相 反,應收款項指本集團收取代價之 無條件權利,亦即代表代價到期支 付前僅須待時間推移。

合約負債指本集團轉讓產品或服務 予一名客戶的責任,而就此本集團 已收到來自客戶的代價(或代價的 金額已到期)。倘客戶於本集團轉 讓產品或服務予一名客戶前支付代 價,當作出支付或款項到期時(以 較早者為準),一項合約負債已獲 確認,當本集團根據合約履行,合 約負債獲確認為收入。

財務報表附註

(Expressed in Renminbi) (以人民幣呈示)

2. SUMMARY OF SIGNIFICANT ACCOUNTING POLICIES (continued)

(z) Trade and other payables

Trade payables are obligations to pay for goods or services that have been acquired in the ordinary course of business from suppliers. Trade payables are classified as current liabilities if payment is due within one year or less (or in the normal operating cycle of the business if longer). If not, they are presented as non-current liabilities.

(aa) Segment reporting

Operating segments are reported in a manner consistent with the internal reporting provided to the chief operating decision-maker. The chief operating decision-maker, who is responsible for allocating resources and assessing performance of the operating segments, has been identified as the executive directors that makes strategic decisions.

3. CRITICAL ACCOUNTING ESTIMATES AND JUDGEMENTS

Estimates and judgements are continuously evaluated and are based on historical experience and other factors, including expectations of future events that are believed to be reasonable under the circumstances.

The Group makes estimates and assumptions concerning the future. The resulting accounting estimates will, by definition, seldom equal the related actual results. The estimates and assumptions that have a significant risk of causing a material adjustment to the carrying amounts of assets and liabilities within the next financial year are addressed below.

(a) Impairment of non-financial assets

The Group tests annually whether assets have suffered any impairment in accordance with the accounting policy stated in note 2(m). The recoverable amounts of cashgenerating units have been determined based on value-inuse calculations. The value-in-use calculation requires the Group to estimate the future cash flows expected to arise from the cash-generating unit and a suitable discount rate in order to calculate present value, which has been prepared on the basis of the management's assumptions and estimates.

2. 重大會計政策概要(續)

(z) 應付貿易賬款及其他應付款項

應付貿易賬款是本集團在日常運作過程中從供應商購買貨品或使用服務產生的支付責任。如果應付貿易賬款預計將在一年或一年以內支付(或更長的業務正常經營周期範圍內的時間),則分類為流動負債。否則,其將呈列為非流動負債。

(aa) 分類報告

經營分類之呈報方式與向主要營運 決策者提供之內部報告貫徹一致。 主要營運決策者負責分配資源及評 估經營分類表現,其已被確認為作 出策略性決策之執行董事。

3. 關鍵會計估計及判斷

估計及判斷會不斷予以評估,並以過往 經驗及其他因素(包括在有關情況下相信 為合理的未來事件預測)為依據。

本集團會對未來作出估計及假設。所導致的會計估計,顧名思義,甚少與有關實際結果相符。具有重大風險須於下一財政年度內對資產及負債的賬面值作出重大調整的估計及假設載列如下。

(a) 非金融資產減值

根據附註2(m)所述的會計政策,本 集團每年測試資產是否出現減值。 現金產生單位之可收回金額以使用 價值法釐定。在計算使用價值時, 本集團需估計現金產生單位之未來 現金流量,並以適當之折現率計算 其現值,此乃根據管理層的假設及 估計編製。

財務報表附註

(Expressed in Renminbi) (以人民幣呈示)

3. CRITICAL ACCOUNTING ESTIMATES AND JUDGEMENTS (continued)

(b) Provision of ECL for trade receivables and contract assets, advances to staff and other receivables

The Group uses provision matrix to calculate ECL for the trade receivables. The provision rates are based on management judgement as groupings of various debtors that have similar loss patterns. The provision matrix is based on the Group's historical default rates taking into consideration forward-looking information that is reasonable and supportable available without undue costs or effort. At the end of each reporting period, the historical observed default rates are reassessed and changes in the forward-looking information are considered. In addition, trade receivables with significant balances and credit impaired are assessed for ECL individually. The provision of ECL is sensitive to changes in estimates. The information about the ECL and the Group's trade receivables are disclosed in note 38.

(c) Estimation of useful lives of property, plant and equipment and intangible assets

The Group's management determines the estimated useful lives and related depreciation or amortisation charges for its property, plant and equipment and intangible assets. This estimate is based on the historical experience of the actual useful lives of property, plant and equipment and purchase know-how and prescription of similar nature and functions. It could change significantly as a result of technical innovations and competitor actions in response to severe industry cycles. Management will increase the depreciation or amortisation charge where useful lives are less than previously estimated lives, or it will write-off or write-down technically obsolete or non-strategic assets that have been abandoned or sold.

(d) Income taxes

The Company is subject to income tax in the PRC. Significant judgement is required in determining the provision for income tax. There are many transactions and calculations for which the ultimate tax determination is uncertain. The Company recognises liabilities for anticipated tax audit issues based on estimates of whether additional taxes will be due. Where the final tax outcome of these matters is different from the amounts that were initially recorded, such differences will impact the current and deferred income tax assets and liabilities in the period in which such determination is made.

3. 關鍵會計估計及判斷(續)

(b) 應收貿易賬款及合約資產,向 員工墊款及其他應收款項的預 期信貸虧損撥備

(c) 物業、廠房及設備以及無形資 產可使用年期之估計

(d) 所得税

本公司須繳納中國之所得稅。於釐 定所得稅撥備時須作出重大判斷項 在公司有頗多未能確定最終稅預期項 交易及計算。本公司於確認預期 項審核事宜之負債時,建基於預期 出現預外應繳稅項之預測。倘認錄 事宜之最終稅務結果與初步記試錄 金額不同,有關差額將影響作出發 定之期間內之即期及遞延所得稅資 產及負債。

財務報表附註

(Expressed in Renminbi) (以人民幣呈示)

4. REVENUE

The principal activities of the Group are manufacture and distribution of Chinese medicines and pharmaceutical products. Revenue represents the invoiced value of merchandise sold less allowances for returns, discounts, value-added tax and other sales related taxes.

4. 收入

本集團之主要業務是製造及分銷中藥及 醫藥產品。收入指銷售商品的發票值, 並已減去有關退貨、折扣、增值稅及其 他銷售相關稅項的金額。

		2020 二零二零年 RMB'000 人民幣千元	2019 二零一九年 RMB'000 人民幣千元
Sales of Chinese medicines and pharmaceutical products	中藥及醫藥產品銷售	622,250	645,885

5. SEGMENT INFORMATION

Seament information

Information reported to the Executive Directors of the Company, being the chief operating decision-makers ("CODM"), for the purpose of resource allocation and assessment of segment performance focuses on types of goods delivered.

The executive directors have identified that, the Group has only one reportable operating segment, which is the manufacture and distribution of Chinese medicines and pharmaceutical products in the PRC. Since this is the only reportable operating segment of the Group, no further operating segment analysis thereof is presented.

Geographical information

In addition, the Group's revenue, expenses, results, assets and liabilities and capital expenditures are predominantly attributable to a single geographical region, which is the PRC. Therefore, no analysis by geographical regions is presented.

Information about major customers

There is no revenue from customers for the years ended 31 December 2020 and 2019 contributed over 10% of the total operating revenue of the Group.

5. 分類資料

分部資料

本集團按所交付貨物種類向本公司執行董事,即主要經營決策人(「主要經營決策人」),就資源分配及評核分類表現呈報分類資料。

執行董事已識別本集團僅有一個可呈報經營分部,而該唯一分部於中國製造和分銷中藥及醫藥產品。由於此分部為本集團僅有的一個可呈報經營分部,因此,並無呈報其進一步經營分部分析。

地區資料

此外,本集團的收入、開支、業績、資產及負債以及資本開支絕大部份來自單一地區,即中國。因此,並無呈報地區分析。

有關主要客戶之資料

截至二零二零年及二零一九年十二月 三十一日止年度,並無來自客戶之收入 佔本集團總營運收入超過10%。

財務報表附註

(Expressed in Renminbi) (以人民幣呈示)

6. OTHER INCOME

6. 其他收入

		Note 附註	2020 二零二零年 RMB'000 人民幣千元	2019 二零一九年 RMB'000 人民幣千元
Bank interest income Other interest income Government subsidies (Note) Recognition of deferred income Yield gains on financial assets at fair value through profit or loss Gross interest income from financial assets measured at amortised cost	銀行利息收入 其他利息收入 政府補貼(附註) 確認遞延收入 按公允值計入損益的金融 資產回報收益 以攤銷成本計量的財務資產 的利息收益總額	31	3,826 3,891 76 1,389 7,721	374 3,439 4,005 588 11,428
Reversal of provision for obsolete and slow-moving inventories Compensation received Penalty income Others	廢棄及滯銷存貨撥備 撥回 賠償收入 罰款收入 其他		974 282 599 8,727	1,324 2,422 291 5,616

Note: During the year ended 31 December 2020 and 2019, the Group received subsidies from various local municipal government bodies in the PRC, which aimed at the general financing of the business and technology development of the Group.

附註:於截至二零二零年及二零一九年十二月 三十一日止年度,本集團獲得中國不同地方 市政府機關的資助,旨在為本集團的業務及 技術發展提供一般性資金。

7. OTHER GAINS

7. 其他收益

		2020 二零二零年 RMB'000 人民幣千元	2019 二零一九年 RMB'000 人民幣千元
Net gain on financial assets at fair value through profit or loss	按公允值計入損益的金融資產 的淨收益	417	8,483

財務報表附註

(Expressed in Renminbi) (以人民幣呈示)

8. FINANCE COSTS

8. 融資成本

		2020 二零二零年 RMB'000 人民幣千元	2019 二零一九年 RMB'000 人民幣千元
Interest expenses on a loan from government authority Bank interest expenses	政府機關貸款之利息費用銀行利息費用	93 620	- 120
		713	120

9. PROFIT BEFORE INCOME TAX

9. 除所得税前溢利

		Notes 附註	2020 二零二零年 RMB'000 人民幣千元	2019 二零一九年 RMB'000 人民幣千元
Profit before income tax for the year is arrived at after charging:	本年度除所得税前溢利已扣 除下列各項:			
Cost of inventories sold (excluding additional provision for, and write off of obsolete and	已出售存貨成本 (不包括增加撥備及 撇銷廢棄及滯銷存貨)		05.400	
slow-moving inventories) Provision for loss allowance	應收貿易賬款及		85,498	100,054
for trade receivables	合約資產之虧損撥備	24	69,809	10,054
Provision for loss allowance on other receivables Auditor's remuneration	其他應收款項之 虧損撥備 核數師酬金	25	23,844 299	4,651 314
Research and development cost Depreciation of property,	研發成本 物業、廠房及設備		33,197	11,632
plant and equipment Depreciation of right-of-use assets Employee benefits expenses and human resources cost (excluding directors' and supervisors' remuneration):	折舊 使用權資產折舊 員工福利費用及人力資源 成本(不包括董事及 監事酬金):	17 18	21,230 932	20,229 1,092
Salaries and allowances Sales commission Pension scheme contributions	薪金及津貼 業務員佣金 退休金計劃供款		113,008 20,496 1,963	125,724 93,805 2,660
Loss on disposal of property, plant and equipment	出售物業、廠房及設備 虧損		1,059	_

財務報表附註

(Expressed in Renminbi) (以人民幣呈示)

10. INCOME TAX EXPENSE

(a) Income tax represents:

10. 所得税支出

(a) 所得税包括:

		2020 二零二零年 RMB'000 人民幣千元	2019 二零一九年 RMB'000 人民幣千元
PRC corporate income tax - Current year - Overprovision in prior years Deferred taxation (Note 32)	中國企業所得税 一本年度 一過往年度超額撥備 遞延税項(<i>附註32</i>)	23,511 (421) 393	31,635 (449) (618)
		23,483	30,568

The PRC corporate income tax is provided according to the relevant laws and regulations in the PRC.

On 16 March 2007, the National People's Congress approved the PRC Enterprise Income Tax Law, which became effective from 1 January 2008. In accordance with the new tax law, an unified enterprise income tax rate of 25% is applied to both domestic-invested enterprises and foreign-invested enterprises.

On 17 September 2015, the Company was accredited as a "National New and High-tech Enterprise" by the Jilin Provincial Science and Technology Bureau (吉林省科學技術廳). The Company is entitled to a reduced PRC corporate Income tax rate of 15% for another three consecutive years commenced since year 2018.

中國企業所得税乃根據中國有關法 律及法規撥備。

於二零零七年三月十六日,全國人 大會議批准中國企業所得税法,由 二零零八年一月一日起生效。根據 新税法,所有內資及外資企業按統 一税率25%繳納企業所得税。

本公司於二零一五年九月十七日獲 吉林省科學技術廳譽為「國家高新 技術企業」。本公司於二零一八年 起計連續三年可按減免中國企業所 得税率至15%繳納税項。

財務報表附註

(Expressed in Renminbi) (以人民幣呈示)

10. INCOME TAX EXPENSE (continued)

10. 所得税支出(續)

- (b) Reconciliation between tax expense and accounting profit at applicable tax rate:
- (b) 税項支出與會計溢利按適用税 率對賬如下:

		2020 二零二零年 RMB'000 人民幣千元	2019 二零一九年 RMB'000 人民幣千元
Profit before income tax	除所得税前溢利	150,041	175,294
National tax calculated at PRC enterprise income tax rate of 15% (2019: 15%) Tax effect of non-taxable income Tax effect of non-deductible expenses Overprovision in prior years Deferred tax on temporary differences in prior year	按中國企業所得税率15% (二零一九年:15%) 計算的國税 毋須課税收入的税務影響 不可扣税開支的税務影響 過往年度超額撥備 過往年度暫時差額之遞延税項	22,506 (53) 1,058 (421) 393	26,294 - 5,341 (449) (618)
Income tax expense	所得税支出	23,483	30,568

財務報表附註

(Expressed in Renminbi) (以人民幣呈示)

11. EARNINGS PER SHARE

The calculation of basic earnings per share for the year ended 31 December 2020 is based on the profit attributable to owners of the Group for the year of RMB126,558,000 (2019: RMB144,726,000) and 560,250,000 shares in issue during the year (2019: 560,250,000 shares).

Diluted earnings per share is not presented as there were no dilutive potential ordinary shares in existence during the years ended 31 December 2020 and 2019.

12. PROFIT ATTRIBUTABLE TO OWNERS OF THE COMPANY

Profit attributable to owners of the Company for the year ended 31 December 2020 includes a profit of RMB130,142,000 (2019: RMB147,102,000) which has been dealt with in the financial statements of the Company (Note 34).

13. DIVIDENDS

The Company declared a special dividend of RMB3.5 cents per share on 15 May 2020 and paid on 20 August 2020.

No final dividend has been proposed or paid by the Company in respect of the year ended 31 December 2020 (2019: Nil).

11. 每股盈利

截至二零二零年十二月三十一日止年度,每股基本盈利乃根據年內本集團擁有人應佔溢利人民幣126,558,000元(二零一九年:人民幣144,726,000元)及年內已發行股份560,250,000股(二零一九年:560,250,000股)計算。

由於截至二零二零年及二零一九年十二 月三十一日止年度並無潛在攤薄普通 股,故並無呈列每股攤薄盈利。

12. 本公司擁有人應佔溢利

截至二零二零年十二月三十一日止年度內,本公司擁有人應佔溢利包括溢利人民幣130,142,000元(二零一九年:人民幣147,102,000元),該溢利已於本公司之財務報表中處理(附註34)。

13. 股息

本公司已於二零二零年五月十五日宣派 特別股息每股人民幣3.5分及於二零二零 年八月二十日支付。

本公司並不建議或派付截至二零二零年 十二月三十一日止年度之任何末期股息 (二零一九年:無)。

		2020 二零二零年 RMB'000 人民幣千元	2019 二零一九年 RMB'000 人民幣千元
Special dividends	特別股息	19,609	39,218

財務報表附註

(Expressed in Renminbi) (以人民幣呈示)

14. DIRECTORS' AND SENIOR EXECUTIVES' 14. 董事及高級行政人員酬金 REMUNERATION

(a) 董事酬金

(a) Directors' remuneration

Directors' remuneration for the year, disclosed pursuant to the GEM Listing Rules and section 383 of the Hong Kong Companies Ordinance (Cap. 622) and Part 2 of the Companies (Disclosure of Information about Benefits of Directors) Regulation is as follows:

年內,根據GEM上市規則及香港 《公司條例》(第622章)第383條及 《公司(披露董事利益資料)規例》第 2部之規定所披露的董事酬金如下:

2020

二零二零年

		Directors' fees 董事袍金 RMB'000 人民幣千元	Salaries, allowances and other benefits 薪金、津貼 及其他利益 RMB'000 人民幣千元	Discretionary bonus 酌情花紅 RMB'000 人民幣千元 (Note (i)) (附註(j))	Pension fund contributions 退休金供款 RMB'000 人民幣千元	2020 Total 二零二零年 總酬金 RMB'000 人民幣千元
Executive Directors: Zhang Hong (Chairman) Zhang Xiao Guang Zhao Bao Gang Wu Guo Wen Zhang Yi	執行董事: 張弘(主席) 張曉光 趙寶剛 吳國文 張強	- - - -	267 212 165 60 176	248 187 111 55 133	- 8 27 8 5	515 407 303 123 314
Xu Xiang Fu Independent Non-Executive Directors: Gao Qi Pin Gao Yong Cai	徐向夫 <i>獨立非執行董事:</i> 高其品 高永才	- - -	62	- 10	5 - -	218 62 10
Tian Jie	田傑	-	1,069	10	53	1,987

Note: (i)

A discretionary bonus is recommended by the Remuneration Committee and is approved by the board of directors, having determined with reference to the Group's operating results, individual performance and comparable market statistics.

附註:(i)

財務報表附註

(Expressed in Renminbi) (以人民幣呈示)

14. DIRECTORS' AND SENIOR EXECUTIVES' 14. 董事及高級行政人員酬金(續) REMUNERATION (continued)

(a) Directors' remuneration (continued)

(a) 董事酬金(續)

2019

二零一九年

			Salaries,			
			allowances		Pension	
		Directors'	and other	Discretionary	fund	2019
		fees	benefits	bonus	contributions	Total
			薪金、津貼	#U+ U/-	\= / \ \ / \ #	二零一九年
		董事袍金	及其他利益	酌情花紅	退休金供款	總酬金
		RMB'000	RMB'000	RMB'000	RMB'000	RMB'000
		人民幣千元	人民幣千元	人民幣千元 (Note (i)) <i>(附註(i))</i>	人民幣千元	人民幣千元
Executive Directors: Zhang Hong (Chairman) Zhang Xiao Guang Zhao Bao Gang Wu Guo Wen Zhang Yi	<i>執行董事:</i> 張弘 <i>(主席)</i> 張曉光 趙寶剛 吳國文 張翼	- - - -	278 218 176 60 110	248 186 110 89	– 20 45 20 15	526 424 331 169 247
Xu Xiang Fu	徐向夫	-	115	111	15	241
Independent Non-Executive Directors:	獨立非執行董事:					
Gao Qi Pin	高其品	_	68	_	-	68
Gao Yong Cai	高永才	_	_	10	-	10
Tian Jie	田傑		29	10		39
		-	1,054	886	115	2,055

Note: (i)

A discretionary bonus is recommended by the Remuneration Committee and is approved by the board of directors, having determined with reference to the Group's operating results, individual performance and comparable market statistics. 附註:(i)

財務報表附註

(Expressed in Renminbi) (以人民幣呈示)

14. DIRECTORS' AND SENIOR EXECUTIVES' 14. 董事及高級行政人員酬金(續) **REMUNERATION** (continued)

(b) Senior executives' remuneration

Details of remuneration paid to the Supervisors of the Company which were all below HK\$1,000,000 (equivalent to RMB839,000 for the year ended 31 December 2020 and RMB882,000 for the year ended 31 December 2019) are as follows:

(b) 高級行政人員酬金

本集團向本公司各監事支付之酬金 均低於1,000,000港元(於截至二零 二零年十二月三十一日止年度相當 於人民幣839,000元及於截至二零 一九年十二月三十一日止年度相當 於人民幣882,000元),其詳情如 下:

二零二零年

2020

	Salaries, allowances and other benefits 薪金、津貼 及其他利益 RMB'000 人民幣千元	Discretionary bonus 酌情花紅 RMB'000 人民幣千元 (Note (i)) (附註(j))	Pension fund contributions 退休金供款 RMB'000 人民幣千元	2020 Total 二零二零年 總酬金 RMB'000 人民幣千元
Supervisors: 監事: Qiao Xiao Chun 喬曉春 Wang Ying Xu 王英旭 Yan Li Yu 鄢禮玉	64 37 35	55 5 5	5 5 5	124 47 45
	136	65	15	216

Note: (i)

A discretionary bonus is recommended by the Remuneration Committee and is approved by the board of directors, having determined with reference to the Group's operating results, individual performance and comparable market statistics.

附註:(i)

財務報表附註

(Expressed in Renminbi) (以人民幣呈示)

14. DIRECTORS' AND SENIOR EXECUTIVES' 14. 董事及高級行政人員酬金(續) REMUNERATION (continued)

(b) Senior executives' remuneration (continued)

(b) 高級行政人員酬金(續)

2019

二零一九年

Note: (i)

A discretionary bonus is recommended by the Remuneration Committee and is approved by the board of directors, having determined with reference to the Group's operating results, individual performance and comparable market statistics.

附註:(i)

財務報表附註

(Expressed in Renminbi) (以人民幣呈示)

14. DIRECTORS' AND SENIOR EXECUTIVES' 14. 董事及高級行政人員酬金(續) **REMUNERATION** (continued)

(c) Five highest paid individuals

The five highest paid individuals during the year included zero Directors (2019: two Directors) whose remuneration were set out in (a) above. Details of remuneration of the five (2019: three) highest paid, non-director employee whose remuneration was below HK\$1,000,000 (equivalent to RMB839,000 for the year ended 31 December 2020 and RMB882,000 for the year ended 31 December 2019) are as follows:

(c) 五名最高薪酬人士

年內五名最高薪酬人士包括零名董 事(二零一九年:二名董事),其酬 金詳情於上文(a)項載列。另外, 本集團五名最高薪酬非董事僱員 (二零一九年:三名)之薪酬低於 1,000,000港元(截至二零二零年 十二月三十一日止年度相等於人 民幣839,000元及截至二零一九年 十二月三十一日止年度相等於人民 幣882,000元),其薪酬詳情如下:

	2020 二零二零年 RMB'000 人民幣千元	2019 二零一九年 RMB'000 人民幣千元
、津貼及其他利 金計劃供款	3,178 24	461 -
	3,202	461

Other than the emoluments of directors disclosed in (a) above, the emoluments of supervisors and other senior management whose profiles are included in the Biographical Details of Directors and Senior Management section of this report were below HK\$1,000,000, equivalent to RMB839,000 (2019: equivalent to RMB882,000) for the year ended 31 December 2020 and for the year ended 31 December 2019.

During the years ended 31 December 2020 and 2019, no emoluments were paid by the Group to these highest paid employees as an inducement to join, or upon joining the Group, or as compensation for loss of office.

除上文(a)項已披露的董事酬金外, 簡介載於本報告「董事及高級管理 層簡歷」一節的監事及其他高級管 理人員的酬金於截至二零二零年 十二月三十一日止年度及截至二零 一九年十二月三十一日止年度均低 於1,000,000港元,相當於人民幣 839,000元(二零一九年:相當於人 民幣882,000元)。

截至二零二零年及二零一九年十二 月三十一日止年度,本集團並無向 該等最高薪酬僱員支付任何酬金作 為其加入或於加入本集團時之獎 賞,或作離職之補償。

財務報表附註

(Expressed in Renminbi) (以人民幣呈示)

15. EMPLOYEE RETIREMENT BENEFITS

Defined contribution retirement plans

Pursuant to the relevant labour rules and regulations in the PRC, the Group participate in a defined contribution retirement benefit scheme (the "Scheme") organised by the PRC municipal government authority in the Jilin Province whereby the Group is required to make contributions to the Scheme at certain percentage of the eligible employees' relevant salaries. The local government authority is responsible for the entire pension obligation payable to retired employees.

The Group's contribution to retirement benefits schemes for the year ended 31 December 2020 amounted to RMB2,031,000 (2019: RMB2,820,000). The Group has no other material obligation for the payment of pension benefits associated with the Scheme.

16. BEARER BIOLOGICAL ASSETS

Bearer biological assets comprise:

15. 退休福利計劃

定額供款退休計劃

根據中國相關勞動規則及法規,本集團參與由中國吉林省市政府機關組織的定額供款退休福利計劃(「該計劃」),據此,本集團須按合資格僱員的相關工資的一定百分比向該計劃供款。地方政府機關對應付退休僱員的全部退休金計劃責任負責。

於截至二零二零年十二月三十一日止年度,本集團所支付的退休福利計劃供款為人民幣2,031,000元(二零一九年:人民幣2,820,000元)。本集團並無其他有關該計劃的重大退休福利付款責任。

16. 不記名生物資產

不記名生物資產包括:

		2020 二零二零年 RMB'000 人民幣千元	2019 二零一九年 RMB'000 人民幣千元
Ginseng, at cost	人参・按成本值	14,905	13,402
Carrying amount at 31 December	於十二月三十一日之賬面值	14,905	13,402

財務報表附註

(Expressed in Renminbi) (以人民幣呈示)

16. BEARER BIOLOGICAL ASSETS (continued)

Reconciliation of carrying amounts of bearer biological assets:

16. 不記名生物資產(續)

不記名生物資產賬面值對賬:

		2020 二零二零年 RMB'000 人民幣千元	2019 二零一九年 RMB'000 人民幣千元
Ginseng	人參		
Carrying amount at 1 January Additions during the year	於一月一日之賬面值 年內添置	13,402 1,503	11,745 1,657
Carrying amount at 31 December	於十二月三十一日之賬面值	14,905	13,402

The carrying amounts of ginseng were valued at their original costs. These assets are in their early stage of cultivation and preparation and active market prices are not available. In addition, the Directors are of the view that the original costs would approximate their fair values at this stage of their development.

人參的賬面值按初始成本計值。該等資產處於養植及準備初期,且並無活躍市價。另外,董事認為初始成本與彼等於該發展階段之公允值相若。

財務報表附註

(Expressed in Renminbi) (以人民幣呈示)

17. PROPERTY, PLANT AND EQUIPMENT

17. 物業、廠房及設備

		Buildings	Plant and machinery	Transportation equipment	Furniture, fixtures and equipment	Total
		1 de - 3	÷ ~ - 144.00	V77.4A A.P. 144	傢俱、裝置	/ * \ \ 1
		樓宇	廠房及機器	運輸設備	及設備	總計
		RMB'000 人民幣千元	RMB'000 人民幣千元	RMB'000 人民幣千元	RMB'000 人民幣千元	RMB'000 人民幣千元
Cost:	成本:					
At 1 January 2019	於二零一九年一月一日	152,078	117,317	9,456	4,269	283,120
Additions	添置	1,651	4,173	2,974	82	8,880
At 31 December 2019	於二零一九年十二月三十一日	153,729	121,490	12,430	4,351	292,000
Additions	添置	5,367	29,327	3,338	216	38,248
Disposals	出售	(1,542)	(7,267)	(179)	(182)	(9,170)
Transfer	轉撥	_	8,768		_	8,768
At 31 December 2020	於二零二零年十二月三十一日	157,554	152,318	15,589	4,385	329,846
Accumulated depreciation:	累計折舊:					
At 1 January 2019	於二零一九年一月一日	42,567	76,613	4,474	2,875	126,529
Charge for the year (Note 9)	年內支銷 <i>(附註9)</i>	5,160	13,258	1,389	422	20,229
At 31 December 2019	於二零一九年十二月三十一日	47,727	89,871	5,863	3,297	146,758
Charge for the year (Note 9)	年內支銷 <i>(附註9)</i>	5,010	14,059	1,683	478	21,230
Written back on disposals	出售撥回	(494)	(7,262)	(179)	(176)	(8,111)
At 31 December 2020	於二零二零年十二月三十一日	52,243	96,668	7,367	3,599	159,877
Carrying amount: At 31 December 2020	脹面值: 於二零二零年十二月三十一日	105,311	55,650	8,222	786	169,969
At 31 December 2019	於二零一九年十二月三十一日	106,002	31,619	6,567	1,054	145,242

財務報表附註

(Expressed in Renminbi) (以人民幣呈示)

18. RIGHT-OF-USE ASSETS

18. 使用權資產

- (a) The carrying amounts of the Group's right-of-use assets and the movements during the year are as follows:
- (a) 年內本集團之使用權資產賬面值及 變動如下:

Land use rights 土地使用權

		2020 二零二零年 RMB'000 人民幣千元	2019 二零一九年 RMB'000 人民幣千元
As at 1 January Impact on adoption of HKFRS 16	於一月一日 應用香港財務報告準則第16號 之影響	38,340	- 15,522
Additions	添置	_	23,910
Depreciation charge	折舊開支	(932)	(1,092)
As at 31 December	於十二月三十一日	37,408	38,340

- (b) The amounts recognised in profit or loss in relation to leases are as follows:
- (b) 於損益中確認的租賃相關款項如 下:

	2020 二零二零年 RMB'000 人民幣千元	2019 二零一九年 RMB'000 人民幣千元
Depreciation charge of right-of-use 使用權資產折舊開支 assets	932	1,092
Total amount recognised in profit or loss 損益中確認款項總額	932	1,092

財務報表附註

(Expressed in Renminbi) (以人民幣呈示)

19. CONSTRUCTION IN PROGRESS

19. 在建工程

		2020 二零二零年 RMB'000 人民幣千元	2019 二零一九年 RMB'000 人民幣千元
At 1 January Additions Transfer	於一月一日 增添 轉撥	74,061 59,012 (8,768)	67,588 6,473 –
At 31 December	於十二月三十一日	124,305	74,061

20. INVESTMENT IN SUBSIDIARIES

20. 於附屬公司的投資

The Company 本公司

	11.5	11.4.4	
	2020 二零二零年 RMB'000 人民幣千元	2019 二零一九年 RMB'000 人民幣千元	
Unlisted investment, at cost 非上市投資,按成本值	85,000	85,000	
Amounts due from subsidiaries 應收附屬公司款項	_	_	
Amounts due to subsidiaries 應付附屬公司款項	(69,238)	(69,342)	

財務報表附註

(Expressed in Renminbi) (以人民幣呈示)

20. INVESTMENT IN SUBSIDIARIES (continued)

20. 於附屬公司的投資(續)

Particulars of the subsidiaries as at 31 December 2020 were as follows:

於二零二零年十二月三十一日,附屬公司詳情如下:

Name of subsidiary 附屬公司名稱	Country of incorporation and operation and legal entity status 註冊成立及 經營的國家及法定實體地位	Issued and fully paid share capital/ registered capital 已發行及繳足 股本/註冊資本	Percentage of ordinary shares held directly 直接持有普通股份的百分比	Principal activity 主要業務
吉林省林下藥用植物經營有限公司	中國,有限責任公司 PRC, limited liability company	人民幣5,000,000元 RMB5,000,000	100%	暫無活動 Dormant
吉林省長龍源生物科技有限公司 (「長龍源」)*1	中國,有限責任公司 PRC, limited liability company	人民幣20,000,000元 RMB20,000,000	100%	製造及分銷保健產品 Manufacture and distribution of health products
吉林長龍食品飲料有限責任公司 (「長龍食品」)#2	中國,有限責任公司 PRC, limited liability company	人民幣20,000,000元 RMB20,000,000	100%	生產及分銷飲料及預包裝 食品 Manufacture and distribution of beverages and pre- packaged food
吉林省長龍房地產開發有限公司 (「長龍房地產」)#3	中國,有限責任公司 PRC, limited liability company	人民幣20,000,000元 RMB20,000,000	100%	尚未開展業務 Not yet commenced business
吉林省長海生物科技有限公司 (「長海」)#4	中國·有限責任公司 PRC, limited liability company	人民幣20,000,000元 RMB20,000,000	100%	分銷保健產品 Distribution of health products

The amounts due from/(to) subsidiaries classified as current assets/(liabilities) respectively in the Company's balance sheet are unsecured, interest-free and repayable on demand.

- 應收/(應付)附屬公司款項分別歸類 入本公司資產負債表之流動資產/(負債),為無抵押、免息及按要求償還。
- #1 As at 31 December 2020, 長龍源 had no paid-up capital. Its capital is to be fully paid-up before 10 September 2026.
- #1 於二零二零年十二月三十一日,長龍源並無 繳足股本,其股本將於二零二六年九月十日 前悉數繳足。
- #2 As at 31 December 2020, 長龍食品 had no paid-up capital. Its capital is to be fully paid-up before 1 February 2023.
- #2 於二零二零年十二月三十一日,長龍食品並 無繳足股本,其股本將於二零二三年二月一 日前悉數繳足。
- #3 As at 31 December 2020, 長龍房地產 had no paid-up capital. Its capital is to be fully paid-up before 30 January 2023.
- #3 於二零二零年十二月三十一日,長龍房地產 並無繳足股本,其股本將於二零二三年一月 三十日前悉數繳足。
- #4 As at 31 December 2020, 長海 had no paid-up capital. Its capital is to be fully paid-up before 1 March 2038.
- #4 於二零二零年十二月三十一日,長海並無繳 足股本,其股本將於二零三八年三月一日前 悉數繳足。

財務報表附註

(Expressed in Renminbi) (以人民幣呈示)

20. INVESTMENT IN SUBSIDIARIES (continued)

None of the subsidiaries had issued any debt securities at the end of the reporting period or at any time during both years.

21. INTANGIBLE ASSETS

20. 於附屬公司的投資(續)

附屬公司概無於報告期末或兩個年度的 任何時間發行任何債務證券。

21. 無形資產

		RMB'000 人民幣千元 ————
Cost:	成本:	
At 1 January 2019	於二零一九年一月一日	68,135
Additions	增加 ————————————————————————————————————	
At 31 December 2019 and	於二零一九年十二月三十一日及	
31 December 2020	二零二零年十二月三十一日 ————————————————————————————————————	68,135
Accumulated amortisation and impairment loss:	累計攤銷及減值虧損:	
At 1 January 2019	於二零一九年一月一日	68,135
Impairment	減值	
At 31 December 2019 and	於二零一九年十二月三十一日及	
31 December 2020	二零二零年十二月三十一日 ————————————————————————————————————	68,135
Carrying amount:	・・・・・・・・・・・・・・・・・・・・・・・・・・・・・・・・・・・・	
At 31 December 2019 and	於二零一九年十二月三十一日及	
31 December 2020	二零二零年十二月三十一日	-

Purchased know-how and prescription were acquired through research and development cooperation with independent third parties and were all acquired in cash.

During the year, the Directors reviewed the carrying amount of the purchased know-how and prescription based on the future economic benefits generated from these assets. No impairment loss was recognised for the current year (2019: Nil). 購入技術及藥方乃與獨立第三方合作研 發,且全部以現金購入。

年內,董事根據該等資產未來產生之經濟利益檢討所購入技術及藥方之賬面值。本年度無確認減值虧損(二零一九年:無)。

財務報表附註

(Expressed in Renminbi) (以人民幣呈示)

22. INVENTORIES

22. 存貨

		2020 二零二零年 RMB'000 人民幣千元	2019 二零一九年 RMB'000 人民幣千元
Raw materials Work in progress Finished goods	原材料 在製品 製成品	33,627 12,863 8,630	20,119 25,386 5,734
		55,120	51,239
Less: Provision for obsolete and slow-moving inventories	減:廢棄及滯銷存貨撥備	(120)	(1,094)
		55,000	50,145

During the year ended 31 December 2020, provision on obsolete and slow-moving inventories amounted to RMB974,000 was written back (2019: provision of RMB1,324,000).

During the year ended 31 December 2020, no obsolete and slow-moving inventories were written off (2019: Nil).

During the year ended 31 December 2020, no obsolete and slow-moving inventories which the provision were already made in prior years, were written off (2019: Nil).

截至二零二零年十二月三十一日止年度,已作出人民幣974,000元之廢棄及滯銷存貨撥備撥回(二零一九年:人民幣1,324,000元撥備)。

截至二零二零年十二月三十一日止年度,並無對廢棄及滯銷存貨作出撇銷(二零一九年:無)。

截至二零二零年十二月三十一日止年度,並無對已於以前年度作出撥備的廢棄及滯銷存貨於過往年度作出撇銷(二零一九年:無)。

財務報表附註

(Expressed in Renminbi) (以人民幣呈示)

23. FINANCIAL ASSETS AT FAIR VALUE 23. 按公允值計入損益的金融資產 THROUGH PROFIT OR LOSS

		2020 二零二零年 RMB'000 人民幣千元	2019 二零一九年 RMB'000 人民幣千元
Current assets Unlisted financial assets	流動資產 非上市金融資產	60,417	683,483

The fair value of financial assets at fair value through profit or loss are within level 3 of fair value hierarchy (note 38(f)).

按公允值計入損益的金融資產公允值屬 公允值層級中第三層級(附註38(f))。

24. TRADE RECEIVABLES AND CONTRACT 24. 應收貿易賬款及合約資產 ASSETS

(a) Trade receivables

(a) 應收貿易賬款

		2020 二零二零年 RMB'000 人民幣千元	2019 二零一九年 RMB'000 人民幣千元
Trade receivables Less: Loss allowance	應收貿易賬款 減:虧損撥備	281,746 (75,372)	295,838 (35,684)
Trade receivables – net	應收貿易賬款-淨額	206,374	260,154

⁽i) The Group's policy is to allow an average credit period of 180 days to its trade customers.

⁽i) 本集團政策為給予貿易客戶 平均180日之信貸期。

財務報表附註

(Expressed in Renminbi) (以人民幣呈示)

24. TRADE RECEIVABLES AND CONTRACT 24. 應收貿易賬款及合約資產(續) **ASSETS** (continued)

- (a) Trade receivables (continued)
 - The ageing analysis of trade receivables, based on the invoice date and net of loss allowance of trade receivables, is as follows:

- 應收貿易賬款(續) (a)
 - 根據發票日期及扣除應收貿 易賬款虧損撥備,應收貿易 賬款的賬齡分析如下:

		2020 二零二零年 RMB'000 人民幣千元	2019 二零一九年 RMB'000 人民幣千元
0–30 days 31–90 days 91–180 days More than 180 days	0-30日 31-90日 91-180日 超過180日	77,055 48,771 40,521 40,027	66,993 53,302 30,118 109,741
		206,374	260,154

- The Group applies the simplified approach to provide for expected credit losses prescribed by HKFRS 9, which permits the use of the lifetime expected loss provision for trade receivables. To measure the expected credit losses, these receivables have been grouped based on shared credit risk characteristics and the aging from billing. See Note 38(a) for further information about expected credit loss provision. Impairment losses are recognised in consolidated income statement within "administrative expenses". See note 2(o) for information about how impairment losses are calculated.
- 本集團應用香港財務報告準 則第9號訂明的簡化方法計提 預期信貸虧損,其允許就應 收貿易賬款計提全期預期虧 損撥備。為計量預期信貸虧 損,該等應收款項根據共同 信貸風險特徵及賬單賬齡進 行分組。有關預期信貸虧損 撥備的進一步資料,見附註 38(a)。減值虧損於綜合收益 表「行政開支」內確認。有關 減值虧損如何計算之資料, 見附註2(o)。

財務報表附註

(Expressed in Renminbi) (以人民幣呈示)

24. TRADE RECEIVABLES AND CONTRACT 24. 應收貿易賬款及合約資產(續) ASSETS (continued)

(a) Trade receivables (continued)

(iii) (continued)

The movements in the loss allowance during the year are as follows:

(a) 應收貿易賬款(續)

(iii) (續)

年內虧損撥備的變動如下:

		2020 二零二零年 RMB'000 人民幣千元	2019 二零一九年 RMB'000 人民幣千元
Opening balance Addition	年初結餘 增加撥備	35,684 39,688	20,386 15,298
Closing balance	年末結餘	75,372	35,684

Loss allowance had been made for the estimated irrecoverable amounts arising from the sale of goods. The loss allowance was determined by the directors with reference to past default experience, current economic conditions and forward-looking information.

(iv) The Directors consider the carrying amount of trade receivables approximates their fair value.

虧損撥備乃就出售貨物之估計不可收回金額作出。董事已參考過往拖欠經驗,當前經濟情況及前瞻性資料釐定虧損撥備金額。

(iv) 董事認為,應收貿易賬款之 賬面值與其公允值相若。

(b) Contract assets

(b) 合約資產

		2020 二零二零年 RMB'000 人民幣千元	2019 二零一九年 RMB'000 人民幣千元
Contract assets Less: Loss allowance	合約資 產 減:虧損撥備	109,800 (64,045)	68,858 (33,924)
Contract assets – net	合約資產-淨額	45,755	34,934

財務報表附註

(Expressed in Renminbi) (以人民幣呈示)

25. OTHER RECEIVABLES, DEPOSITS AND 25. 其他應收款項、訂金及預付款 PREPAYMENTS 項

		2020 二零二零年 RMB'000 人民幣千元	2019 二零一九年 RMB'000 人民幣千元
Deposits and prepayments Advances to staff, net Other receivables, net Bills receivables Interest income receivable	訂金及預付款項 向員工墊款,淨額 其他應收款項,淨額 應收票據 應收利息收入	40,614 8,581 45,693 162,481 454	42,979 21,994 22,771 145,073
		257,823	232,817

During the year, no provision for impairment on deposits and prepayments was made (2019: Nil).

At 31 December 2020 and 2019, certain of the Group's advances to staff and other receivables were considered to be impaired. For advances to staff and other receivables, impairment is measured as 12-month expected credit losses since there has been no significant increase in credit risk since initial recognition. The impaired receivables related to staff and debtors that were in financial difficulties and the following loss allowance has been made.

年內,並無對訂金及預付款項作出減值 撥備(二零一九年:無)。

於二零二零年及二零一九年十二月三十一日,本集團向員工墊付的若計 項及其他應收款項被認為已減值。就自員工墊款及其他應收款項而言,減值計量為12個月預期信貸虧損,原因是該計量始確認後信貸風險並無大幅增長。該對的時間,管理層已作出以下虧損撥備。

		Advances to staff 向員工墊款		Other receivables 其他應收款項	
		2020 二零二零年 RMB'000 人民幣千元	2019 二零一九年 RMB'000 人民幣千元	2020 二零二零年 RMB'000 人民幣千元	2019 二零一九年 RMB'000 人民幣千元
Gross amounts Less: Loss allowance	總額 減:虧損撥備	22,811 (14,230)	29,518 (7,524)	65,413 (19,720)	25,353 (2,582)
Net amounts	淨額	8,581	21,994	45,693	22,771

財務報表附註

(Expressed in Renminbi) (以人民幣呈示)

25. OTHER RECEIVABLES, DEPOSITS AND PREPAYMENTS (continued)

As at 31 December 2020, except for an amount of RMB50,000,000 (2019: Nil), which are secured, interest bearing at 4% per annum and repayable within agreed fixed terms, the Group does not hold any agreed collateral over the balances. The movements in the loss allowance of advances to staff and other receivables during the year, are as follows:

25. 其他應收款項、訂金及預付款項(續)

除為數人民幣50,000,000元的款項以抵押品作擔保,以年利率4%計息及須於議定的固定期限內償還外,本集團並無就上述結餘持有任何抵押品。年內向員工墊款及其他應收款項虧損撥備的變動如下:

		2020 二零二零年 RMB'000 人民幣千元	2019 二零一九年 RMB'000 人民幣千元
At 1 January Additions of loss allowance	於一月一日 增加撥備	10,106 23,844	5,455 4,651
At 31 December	於十二月三十一日	33,950	10,106

26. CASH AND CASH EQUIVALENTS AND TERM 26. 現金 DEPOSITS

Cash and bank balances comprise cash held by the Group and short-term bank deposits with an original maturity of three months or less. The directors consider the carrying amount of these assets approximates their fair value.

The RMB is not freely convertible into other currencies, however, under Mainland China's Foreign Exchange Control Regulations and Administration of Settlement, Sale and Payment of Foreign Exchange Regulations, the Group is permitted to exchange RMB for other currencies through banks authorised to conduct foreign exchange business.

26. 現金及現金等值物及定期存款

現金及銀行結餘包括本集團持有現金及 原到期日為三個月或以下之短期銀行存 款。董事認為,此等資產之賬面值與其 公允值相若。

人民幣不能自由兑換為其他貨幣,然而,根據中國大陸之外匯管理規定、結 匯、售匯及付匯管理規定,本集團獲准 透過獲授權進行外匯業務之銀行將人民 幣兑換為其他貨幣。

	2020 二零二零年 RMB'000 人民幣千元	2019 二零一九年 RMB'000 人民幣千元
Bank balances 銀行存款 Short-term bank deposits with original maturity 原到期日少於三個月之	24,017	137,389
of less than three months 短期銀行存款	2,000	
Bank balances and cash 銀行結餘及現金	26,017	137,389

財務報表附註

(Expressed in Renminbi) (以人民幣呈示)

26. CASH AND CASH EQUIVALENTS AND TERM DEPOSITS (continued)

Short-term bank deposits and bank balances and cash are denominated in RMB.

Cash at banks carry interest at market rates ranging from 0.3% to 0.35% (2019: 0.3% to 0.35%) per annum. Short-term bank deposits with original maturity of less than three months carry interest at market rates ranging from 1.82% to 2.1% (2019: Nil) per annum.

26. 現金及現金等值物及定期存款 (續)

短期銀行存款及銀行結餘及現金以人民 幣列值。

銀行結存按市場利率每年0.3%至0.35%計息(2019年:每年0.3%至0.35%)。原到期日少於三個月之短期銀行存款按介乎每年1.82%至2.1%的市場利率計息(2019年:無)。

27. FINANCIAL ASSETS MEASURED AT 27. 以攤銷成本計量的金融資產 AMORTISED COST

		2020 二零二零年 RMB'000 人民幣千元	2019 二零一九年 RMB'000 人民幣千元
Term deposits with initial term of over three months and less than one year Term deposits with initial term of over one year	原到期日大於三個月 小於一年的定期存款 原到期日大於一年 的定期存款	156,501 648,519	- -
		805,020	-

- (a) Bank deposits with original maturity of more than three months carry interest at a market rates of 1.54% to 4.125% (2019: Nil) per annum.
- (b) No provision for impairment loss for these financial assets was made at 31 December 2020 and 31 December 2019 as the financial assets were considered to be of low credit risk and the expected credit loss of these financial assets was minimal. Deposits were placed with the licensed banks in the PRC with good credit rating. All these financial assets had no history of default and there was no unfavourable current conditions and forecast of future economic conditions at the reporting dates.
- (c) The fair values of financial assets maturing after twelve months are disclosed in note 38(f)(iii).

- (a) 原到期日超過三個月之銀行存款按 市場利率每年1.54%至4.125%的市 場利率計息(2019年:無)。
- (b) 於2020年12月31日及2019年12月 31日,這些財務資產並無減值虧 損撥備,因集團認為財務資產的信 貸風險偏低,預期信貸虧損微乎其 微。存款只存放在中國享有良好信 用評級的持牌銀行。所有這些財務 資產均無違約記錄,而於有關呈報 日期的當前狀況及未來經濟狀況均 不存在不利因素。
- (c) 12個月後到期的財務資產的公平值 於附註38(f)(iii)披露。

財務報表附註

(Expressed in Renminbi) (以人民幣呈示)

28. TRADE PAYABLES

The ageing analysis of trade payables, based on the invoice date, is as follows:

28. 應付貿易賬款

以下為基於發票日期的應付貿易賬款的 賬齡分析:

		2020 二零二零年 RMB'000 人民幣千元	2019 二零一九年 RMB'000 人民幣千元
Current 31–90 days Over 90 days	即期 31-90日 超過90日	13,535 4,404 24,689	1,552 4,406 28,595
		42,628	34,553

The average credit period from the Group's trade creditors is 90 to 180 days.

Trade payables principally comprise amounts outstanding for trade purchases. The directors consider the carrying amount of trade payables approximates their fair value.

本集團貿易債權人之平均信貸期為90日 至180日。

應付貿易賬款主要包括未償還購貨金額。董事認為應付貿易賬款之賬面值與 其公允值相若。

29. OTHER PAYABLES AND ACCRUALS

29. 其他應付款項及應計費用

		2020 二零二零年 RMB'000 人民幣千元	2019 二零一九年 RMB'000 人民幣千元
Other payables Accrued salaries Accrued welfare Bills payable Accruals	其他應付款 應付工資 應付福利費 應付票據 預提費用	101,867 9,659 6,872 18,493 150,951	90,191 759 7,461 – 171,640
		287,842	270,051

財務報表附註

(Expressed in Renminbi) (以人民幣呈示)

30. LOAN FROM GOVERNMENT AUTHORITY

Loan was obtained from Huinan County Finance Bureau for the purpose of research and development activities of the Group. The loan is unsecured and bear interest at one year term saving interest rate promulgated by The People's Bank of China plus 0.3% per annum. The loan is repayable by instalments until July 2022 as follows:

30. 政府機關貸款

輝南縣財政局授出貸款供本集團的研發活動之用。該等貸款為無抵押,按中國人民銀行頒佈的一年期儲蓄利率加0.3厘的年利率計息。該等貸款須按下列方式於二零二二年七月前分期償還:

		2020 二零二零年 RMB'000 人民幣千元	2019 二零一九年 RMB'000 人民幣千元
Within one year After one year but within two years	一年內 於一年後但兩年內	400	1,860 490
		400	2,350

31. DEFERRED INCOME

31. 遞延收入

	2020 二零二零年 RMB'000 人民幣千元	2019 二零一九年 RMB'000 人民幣千元
At 1 January	45,571 - //註6) (1,389)	45,759 400 (588)
At 31 December 於十二月三十一	日 44,182	45,571
Carrying amount at 31 December 於十二月三十一 Portion classified as current liabilities 分類為流動負債		45,571 (989)
Portion classified as non-current liabilities 分類為非流動負	債部份 43,193	44,582

During the year ended 2020, the Group did not receive government grants (2019: RMB400,000) from Jilin Province Finance Bureau and Huinan County Finance Bureau in relation to support investments on plant and equipment for further research and development of the Group's intangible assets.

本集團於二零二零年內沒有獲得吉林省 財政局和輝南縣財政局對支持本集團的 廠房及設備投資和無形資產作進一步 研發之政府補助(二零一九年:人民幣 400,000元)。

財務報表附註

(Expressed in Renminbi) (以人民幣呈示)

32. DEFERRED INCOME TAX

32. 遞延所得税

The analysis of deferred income tax assets and liabilities is as follows:

遞延所得税資產及負債之分析如下:

		2020 二零二零年 RMB'000 人民幣千元	2019 二零一九年 RMB'000 人民幣千元
Deferred tax assets: - Deferred tax assets to be recovered after more than 12 months	遞延税項資產: 一將於超過12個月後收回之遞延 税項資產	(1,510)	(1,510)
Deferred tax liabilities: - Deferred tax liabilities to be recovered after more than 12 months	遞延税項負債: -將於超過12個月後收回之遞延 税項負債	393	-
Deferred tax (assets)/liabilities, net	遞延税項(資產)/負債淨額	(1,117)	(1,510)

The gross movement on the deferred income tax account is as follows:

遞延所得税賬目的整體變動如下:

		2020 二零二零年 RMB'000 人民幣千元	2019 二零一九年 RMB'000 人民幣千元
As at 1 January Credited to profit or loss (Note 10(a))	於一月一日 於損益內計入(<i>附註10(a)</i>)	(1,510) -	(892) (618)
		(1,510)	(1,510)

財務報表附註

(Expressed in Renminbi) (以人民幣呈示)

32. 遞延所得税(續)

32. DEFERRED INCOME TAX (continued)The movements during the year in the deferred tax assets and liabilities are as follows:

年內遞延税項資產及負債的變動如下:

Deferred tax liabilities

遞延税項負債

		2020 二零二零年 RMB'000 人民幣千元	2019 二零一九年 RMB'000 人民幣千元
At 1 January	於一月一日	_	52
Debited/(credited) to profit or loss (Note 10(a))	於損益內扣除/(計入) <i>(附註10(a))</i>	393	(52)
At 31 December	於十二月三十一日	393	_

Deferred tax assets

遞延税項資產

		2020 二零二零年 RMB'000 人民幣千元	2019 二零一九年 RMB'000 人民幣千元
At 1 January Credited to profit or loss (Note 10(a))	於一月一日 於損益內計入 <i>(附註10(a))</i>	(1,510) -	(944) (566)
As at 31 December	於十二月三十一日	(1,510)	(1,510)

The deferred tax (assets)/liabilities recognised at the balance sheet date represented deferred tax arising from accelerated depreciation allowances.

於結算日確認之遞延税項(資產)/負債 指來自加速折舊抵免之遞延税項。

33. SHARE CAPITAL

33. 股本

		2020 二零二零年		2019 二零一九年	
		Number of shares 股數	Amount 金額 RMB'000 人民幣千元	Number of shares 股數	Amount 金額 RMB'000 人民幣千元
Domestic shares of RMB0.10 each	每股面值人民幣0.10元的	007 750 000	00.775	007 750 000	00.775
H shares of RMB0.10 each	內資股 每股面值人民幣0.10元的 H股	387,750,000 172,500,000	38,775 17,250	387,750,000 172,500,000	38,775 17,250
	. 100	560,250,000	56,025	560,250,000	56,025
		300,230,000	30,023	000,200,000	50,025

財務報表附註

(Expressed in Renminbi) (以人民幣呈示)

34. BALANCE SHEET AND MOVEMENT OF 34. 本公司的資產負債表及儲備的 RESERVES OF THE COMPANY 變動

(a) Balance sheet of the Company

(a) 本公司的資產負債表

As at 31 December 於十二月三十一日

			バⅠ—月	= I = H
		Notes 附註	2020 二零二零年 RMB'000 人民幣千元	2019 二零一九年 RMB'000 人民幣千元
ASSETS AND LIABILITIES	資產及負債			
Non-current assets Bearer biological assets Property, plant and equipment Investment properties Right-of-use assets Construction in progress Investment in subsidiaries Intangible assets Financial assets measured at amortised cost	非流動資產 不記載資產 不記載 不記載 不完	20	14,905 164,377 3,604 37,408 124,305 85,000 - 648,519	13,402 140,607 2,098 38,340 74,061 85,000
Deferred tax assets	<u>遞延税項資產</u> ————————————————————————————————————		1,510	1,510
			1,079,628	355,018
Current assets Inventories Trade receivables Contract assets Other receivables, deposits and prepayments Amounts due from subsidiaries Financial assets at fair value through profit or le Financial assets measured at amortised cost Cash and cash equivalents	流動資產 存貨 應收貿易賬款 合約資產 其他應收款項、訂金及預付款項 應收附屬公司款項 度收附屬公司款項 按公允值計入損益的金融資產 以攤銷成本計量的金融資產 現金及現金等值物	20	53,229 205,631 45,755 237,523 - 60,417 156,501 21,412	48,198 259,618 34,934 231,015 - 683,483 - 129,533
			780,468	1,386,781
Current liabilities Trade payables Contract liabilities Other payables and accruals Amounts due to subsidiaries Deferred income Income tax payable Other tax payables Loan from government authority Dividend payable	流動負債 應付貿易賬款 合約個人	20	41,949 7,446 267,596 69,238 989 26,642 26,182 400 23,478	33,518 8,903 268,292 69,342 989 29,255 22,765 1,860 19,746
			463,920	454,670
Net current assets	流動資產淨值		316,548	932,111
Total assets less current liabilities	總資產減流動負債		1,396,176	1,287,129

財務報表附註

(Expressed in Renminbi) (以人民幣呈示)

34. BALANCE SHEET AND MOVEMENT OF 34. 本公司的資產負債表及儲備的 RESERVES OF THE COMPANY (continued)

(a) Balance sheet of the Company (continued)

變動(續)

(a) 本公司的資產負債表(續)

As at 31 December 於十二月三十一日

		Notes 附註	2020 二零二零年 RMB'000 人民幣千元	2019 二零一九年 RMB'000 人民幣千元
Non-current liabilities Loan from government authority Deferred income Deferred tax liabilities	非流動負債 政府機關貸款 遞延收入 遞延税項負債		- 43,193 393	490 44,582 -
			43,586	45,072
Net assets	資產淨值		1,352,590	1,242,057
EQUITY Share capital Reserves	權益 股本 儲備	33 34(b)	56,025 1,296,565	56,025 1,186,032
Total equity	權益總額		1,352,590	1,242,057

These financial statements were approved and authorised for issue by the board of directors on 31 March 2021.

該等財務報表於二零二一年三月 三十一日獲董事會批准及授權發 佈。

ZHANG HONG 張弘 Director

董事

ZHAO BAO GANG 趙寶剛 Director 董事

財務報表附註

(Expressed in Renminbi) (以人民幣呈示)

34. BALANCE SHEET AND MOVEMENT OF 34. 本公司的資產負債表及儲備的 RESERVES OF THE COMPANY (continued) 變動(續)

(b) Movement of reserves of the Company

(b) 本公司儲備的變動

		Share premium 股份溢價 RMB'000 人民幣千元 (Note (i)) (附註(i))	Statutory surplus reserve 法定盈餘儲備 RMB'000 人民幣千元 (Note (ii)) (附註(ii))	Retained profits 保留溢利 RMB'000 人民幣千元	Total 總計 RMB'000 人民幣千元
At 1 January 2019 Profit for the year Dividends paid	於二零一九年一月一日 本年度溢利 支付股息	51,098 - -	33,242 - -	993,808 147,102 (39,218)	1,078,148 147,102 (39,218)
At 31 December 2019 Profit for the year Dividends paid	於二零一九年 十二月三十一日 本年度溢利 支付股息	51,098 - -	33,242 - -	1,101,692 130,142 (19,609)	1,186,032 130,142 (19,609)
At 31 December 2020	於二零二零年 十二月三十一日	51,098	33,242	1,212,225	1,296,565

Notes:

(i) Share premium

The Company's share premium account represents the premium arising from shares issued at a price in excess of their par value per share.

(ii) Statutory surplus reserve

In accordance with the Company Law of the PRC and the Company's articles of association, the Company and its PRC subsidiaries will appropriate 10 percent of their annual statutory net profit (after offsetting any prior years' losses) to the statutory surplus reserve account. When the balance of such reserve reaches 50 percent of these entities' share capital, any further appropriation is optional. The statutory surplus reserve can be utilised to offset prior years' losses or to issue bonus shares. However, such statutory surplus reserve must be maintained at a minimum of 25 percent of share capital after such issuance.

附註:

(i) 股份溢價

本公司股份溢價指以超過每股面值之 價格發行之股份產生之溢價。

(ii) 法定盈餘儲備

根據中國公司法及本公司公司章程細則,本公司及其中國附屬公司扣除過往年度任何虧損後,須撥出10%的年度法定統利至法定盈餘儲備戶口。當該盈餘儲備的結餘達該等公司股本之50%,本公司可自行選擇是否進一步撥出款項。法定盈餘儲備可用作彌補過往年度的虧損或發行紅股。然而,紅股發行後法定盈餘儲備須最少維持於股本的25%。

財務報表附註

(Expressed in Renminbi) (以人民幣呈示)

35. CAPITAL COMMITMENTS

At the balance sheet date, the Group had capital commitments contracted for but not provided for as follows:

35. 資本承擔

於結算日,本集團已訂約但未作撥備的 資本承擔如下:

		2020 二零二零年 RMB'000 人民幣千元	2019 二零一九年 RMB'000 人民幣千元
·	精無形資產 、物業、廠房及設備	1,750 3,554	1,750 171
		5,304	1,921

36. RELATED PARTY TRANSACTIONS

Related party transactions concerned with numbers of key management during the year comprised only remuneration paid to the Executive Directors, and is set out in Note 14 to the financial statements.

37. CAPITAL RISK MANAGEMENT

Capital management

The Group's primary objectives when managing capital are to safeguard the Group's ability to continue as a going concern, so that it can continue to provide returns for shareholders, by pricing products and services commensurately with the level of risk and by securing access to finance at a reasonable cost.

The Group actively and regularly reviews and manages its capital structure to ensure optimal capital structure and shareholder returns that might be possible with higher levels of borrowings and the advantages and security afforded by a sound capital position, and makes judgements to the capital structure in light of changes in economic conditions.

Consistent with industry practice, the Group monitors its capital structure using a gearing ratio, which is total debts divided by adjusted capital. Total debts represent total borrowings. Adjusted capital includes all components of shareholders' equity less unrealized reserves.

In order to maintain or adjust the gearing ratio, the Group may issue new shares, return capital to shareholders, raise new debt financing or sell assets to reduce debt.

36. 關連人士交易

年內數名主要管理層成員之有關關連人士交易僅包括向執行董事支付酬金,其 酬金載於財務報表附註14。

37. 資本風險管理

資本管理

本集團管理資本之主要目標是保障本集 團可持續經營的能力從而透過與風險水 平相對應之產品及服務定價以及獲得合 理成本的融資,繼續為股東創造回報。

本集團積極及定期對資本架構開展檢討 及管理,以在可能伴隨較高借貸水平與 良好的資本狀況帶來的好處及保障情況 下確保達致最佳資本結構並向股東提供 最高回報,並因應經濟環境的變化對資 本架構作出判斷。

本著業內慣例,本集團以資本負債比率 作為監控其資本架構之基準,即債務總 額除以經調整資本。債務總額指借貸總 額。經調整資本包括所有股東權益項目 減未變現儲備。

為維持或調整資本負債比率,本集團可 能發行新股、向股東歸還資本、作出新 的債務融資或出售資產以減少負債。

財務報表附註

(Expressed in Renminbi) (以人民幣呈示)

37. CAPITAL RISK MANAGEMENT (continued)

Capital management (continued)

The gearing ratio at 31 December 2020 and 2019 was 0.03% and 0.2% respectively, calculated as follows:

37. 資本風險管理(續) 資本管理(續)

於二零二零年及二零一九年十二月 三十一日之資本負債比率分別為0.03%及 0.2%,計算如下:

		2020 二零二零年 RMB'000 人民幣千元	2019 二零一九年 RMB'000 人民幣千元
Total debts - Loan from government authority	債務總額 一政府機關貸款	400	2,350
		400	2,350
Shareholders' equity	股東權益	1,345,482	1,238,533
Gearing ratio	資本負債比率	0.03%	0.20%

38. FINANCIAL RISK MANAGEMENT

Financial risk management

The Group's activities expose it to a variety of financial risks, including credit risk, liquidity risk, interest rate risk, currency risk, price risk and fair values risk. The Group does not hold or issue derivative financial instruments either for hedging or for trading purposes. These risks are managed by the Group's financial management policies and practices as described below to minimise potential effects on the Group's financial performance.

(a) Credit risk

The Group's principal financial assets are cash and bank balances, trade and other receivables, contract assets, financial assets measured at amortised cost and financial assets at fair value through profit or loss. The Group's credit risk is primarily attributable to its trade and other receivables. The Group allows an average credit period of 180 days to its trade customers. The amounts presented in the balance sheets are net of loss allowance.

The Group does not have any significant credit risk exposure to any single trade counterparty or any Group of trade counterparties having similar characteristics. It has policies in place to ensure that sales are made to customers with an appropriate credit history.

38. 財務風險管理

財務風險管理

本集團的活動使其承受著多種財務風險,包括信貸風險、流動資金風險、利率風險、貨幣風險、價格風險及允值風險。本集團並無持有或發行衍生金融工具作對沖或買賣用途。如下文所述,該等風險由本集團的財務管理政策及常規加以管理,以盡量減低對本集團財務表現的潛在影響。

(a) 信貸風險

本集團之主要金融資產為現金及銀行結餘、應收貿易賬款及其他應收貿易賬款及其他應收貿易賬款及其他應於項、合約資產、以攤銷成本計量。 的金融資產。本集團之信貸風險主要來自其應收貿易賬款及其他應收貿易賬款及其他應收買易客戶授出 要來自其應收貿易客戶授債 下均信貸期為180日。資產負债 內所列的金額已扣除虧損撥備。

本集團並無就任何特徵類似的單一或一組貿易交易對手承擔重大信貸 風險。本集團已制定政策確保向具 備妥當信貸往績的客戶作出銷售。

財務報表附註

(Expressed in Renminbi) (以人民幣呈示)

38. FINANCIAL RISK MANAGEMENT (continued)

Financial risk management (continued)

(a) Credit risk (continued)

The expected loss rates are based on the historical monthly outstanding balances of trade receivables of 36 months before 31 December 2020 and the corresponding historical credit losses experienced within this period. The historical loss rates are adjusted to reflect current and forwardlooking information on macroeconomic factors affecting the ability of the customers to settle the receivables.

As at 31 December 2020, 1.9% (2019: 2.3%) and 7.3% (2019: 7.6%) of the total trade receivables was due from the Group's largest customer and the five largest customers, respectively.

The carrying amount of the trade and other receivables, contract assets, financial assets at fair value through profit or loss, and cash and bank balances and financial assets included in the consolidated balance sheet represents the Group's maximum exposure to credit risk in relation to the Group's financial assets.

The Group's management performs periodic credit evaluations/reviews of its customers and ensure that sales are made to customers with an appropriate credit history. The Group places deposits with major banks in Mainland China, to limit the amount of credit exposure to any financial institution. Trade and bills receivables, contract assets and other receivables are subject to the expected credit loss model. To lower the Group's exposure to credit risk, the Group may request deposits from certain of their customers before delivery of goods.

38. 財務風險管理(續) 財務風險管理(續)

(a) 信貸風險(續)

預期虧損率乃基於二零二零年十二 月三十一日之前36個月過往月份尚 未償還之貿易應收帳款結餘,以及 在該等期間經歷的相應歷史信貸虧 損。歷史虧損率已作出調整以反映 影響客戶結算應收款能力的宏觀經 濟因素的當前及前瞻性資料。

於二零二零年十二月三十一日, 應收本集團最大客戶及五大客戶 的應收貿易賬款總額分別為1.9% (2019年: 2.3%)及7.3%(2019年: 7.6%)。

應收貿易賬款、其他應收款項、合約資產、按公允值計入損益的金融資產、現金及銀行結餘及金融資產於綜合資產負債表內所列的賬面值為本集團就本集團的金融資產承擔的最高信貸風險。

財務報表附註

(Expressed in Renminbi) (以人民幣呈示)

38. FINANCIAL RISK MANAGEMENT (continued)

Financial risk management (continued)

(a) Credit risk (continued)

The Group has trade receivables from sales of products that are subject to HKFRS 9's new expected credit loss model. The Group applies the HKFRS 9 simplified approach to measuring expected credit losses which uses a lifetime expected loss allowance for all trade receivables from initial recognition. To measure the expected credit losses, trade receivables have been grouped based on shared credit risk characteristics and the ageing days. The expected loss rates are based on the payment profiles of sales and the corresponding historical credit losses experienced. The historical loss rates are adjusted to reflect current and forward-looking information on macroeconomic factors affecting the ability of the customers to settle the receivables. On that basis, the loss allowance as at 31 December 2020 and 31 December 2019 was determined as follows for trade receivables:

38. 財務風險管理(續) 財務風險管理(續)

(a) 信貸風險(續)

本集團有須遵守香港財務報告準則 第9號的新預期信貸虧損模式的產 品銷售應收貿易賬款。本集團採用 香港財務報告準則第9號簡化方法 計量預期信貸虧損,於初步確認 時,為所有應收貿易賬款撥備整個 存續期內的預期虧損。為計量預期 信貸虧損,應收貿易賬款已根據攤 佔信貸風險特點及賬齡分類。預期 虧損率基於銷售的付款情況及本期 間內出現的相應過往信貸虧損。過 往虧損率作出調整以反映影響客戶 結算應收款項能力的宏觀經濟因素 的當前及前瞻性資料。按此基準, 於二零二零年十二月三十一日及二 零一九年十二月三十一日的應收貿 易賬款虧損撥備乃釐定如下:

		Within 6 months 6個月以內 RMB'000 人民幣千元	Over 6 months to 18 months 超過6個月 至18個月 RMB'000 人民幣千元	Over 18 months 超過18個月 RMB'000 人民幣千元	Total 總計 RMB'000 人民幣千元
At 31 December 2020 Gross carrying amount Expected loss rate Loss allowance	於二零二零年 十二月三十一日 賬面總值 預期虧損率 虧損撥備	195,606 0–15% 29,259	49,898 30–60% 17,417	36,242 60–100% 28,696	281,746 75,372
At 31 December 2019 Gross carrying amount Expected loss rate Loss allowance	於二零一九年 十二月三十一日 賬面總值 預期虧損率 虧損撥備	153,691 0–10% 3,278	130,787 10–25% 21,046	11,360 100% 11,360	295,838 35,684

Impairment losses on trade receivables are presented as net impairment losses within operating profit. Subsequent recoveries of amounts previously written off are credited against the same line item. 應收貿易賬款的減值虧損於經營溢利內呈列為減值虧損淨額。其後收回先前已撤銷的金額於則計入同一項目。

財務報表附註

(Expressed in Renminbi) (以人民幣呈示)

38. FINANCIAL RISK MANAGEMENT (continued)

Financial risk management (continued)

(b) Liquidity risk

Individual operating entities within the Group are responsible for their own cash management, including the short term investment of cash surpluses and the raising of loans to cover expected cash demands, subject to approval by the Company's board of directors when the borrowings exceed certain predetermined levels of authority. The Group's policy is to regularly monitor its liquidity requirements and its compliance with lending covenants, to ensure that it maintains sufficient reserves of cash to meet its liquidity requirements in the short and longer term.

The following table details the remaining contractual maturities at the balance sheet date of the Group's financial liabilities, which are based on contractual undiscounted cash flows (including interest payments computed using contractual rates, or if floating, based on rates current at the balance sheet date) and the earliest date the Group and the Company can be required to pay.

38. 財務風險管理(續) 財務風險管理(續)

(b) 流動資金風險

本集團旗下個別營運實體負責其各 自的現金管理,包括短期投資現金 認餘及籌措貸款以應付預期現金需 求,惟在借款高於若干獲事先釐 權限水平時須獲本公司董事先會 准。本集團的政策為定期監察其流 動資金需求及是否符合借貸契諾, 確保其能維持足夠現金儲備,以 付其短期及長期流動資金需求。

下表載列本集團財務負債於結算日的餘下合約到期日詳情,乃根據訂約未折現現金流量(包括根據合約利率,或如為浮動利率,則其於結算日的利率計算的利息)以及本集團及本公司可能須付款的最早日期計算。

財務報表附註

(Expressed in Renminbi) (以人民幣呈示)

38. FINANCIAL RISK MANAGEMENT (continued)

•

38. 財務風險管理(續) 財務風險管理(續)

Financial risk management (continued)

(b) 流動資金風險(續)

(b) Liquidity risk (continue	ed
------------------------------	----

		Carrying amount 賬面值 RMB'000 人民幣千元	Total contractual undiscounted cash flow 訂約未折現 現金流總額 RMB'000 人民幣千元	Within 1 year or on demand 一年內或 按要求 RMB'000 人民幣千元	More than 1 year but less than 2 years 一年後至 兩年內 RMB'000 人民幣千元	More than 2 years but less than 5 years 兩年後至 五年內 RMB'000 人民幣千元	More than 5 years 五年後 RMB'000 人民幣千元
2020 Trade payables Contract liabilities Other payables and accruals Income tax payable Other tax payables Dividend payable Loan from government authority	二零二零年 應付貿易賬款 合約負債 其他應付款項及應計費用 應付所得稅 其他應付稅項 應付稅息 政府機關貸款	42,628 7,564 287,842 26,642 25,892 23,478 400	42,628 7,564 287,842 26,642 25,892 23,478 400	42,628 7,564 287,842 26,642 25,892 23,478 400	-	- - - - -	- - - - -
		414,446	414,446	414,446	-	_	-
		Carrying amount 賬面值 RMB'000 人民幣千元	Total contractual undiscounted cash flow 訂約未折現 現金流總額 RMB'000 人民幣千元	Within 1 year or on demand 一年內或 按要求 RMB'000 人民幣千元	More than 1 year but less than 2 years 一年後至 兩年內 RMB'000 人民幣千元	More than 2 years but less than 5 years 兩年後至 五年內 RMB'000 人民幣千元	More than 5 years 五年後 RMB'000 人民幣千元
2019 Trade payables Contract liabilities Other payables and accruals Income tax payable Other tax payables Dividend payable Loan from government authority	二零一九年 應付貿易賬款 合約負債 其他應付款項及應計費用 應付所得稅 其他應付稅項 應付股息 政府機關貸款	34,553 8,902 270,051 29,255 22,516 19,746 2,350	34,553 8,902 270,051 29,255 22,516 19,746 2,423	34,553 8,902 270,051 29,255 22,516 19,746 1,902	- - - - - 521	- - - - -	- - - - -

財務報表附註

(Expressed in Renminbi) (以人民幣呈示)

38. FINANCIAL RISK MANAGEMENT (continued)

Financial risk management (continued)

(c) Interest rate risk

The Group's interest rate risk arises primarily from its borrowings from the bank and the Huinan County Finance Bureau. Borrowings at variable rates expose the Group to cash flow interest rate risk. The Group's interest rate profile as monitored by the management is set out below:

38. 財務風險管理(續) 財務風險管理(續)

(c) 利率風險

本集團的利率風險主要來自銀行及 輝南縣財政局的借貸。按浮動利率 作出的借款令本集團面對現金流量 利率風險。受管理層監控的本集團 利率概況載列如下:

		2020 二零二零年		2019 二零一九年	
	Effective interest rate 實際利率		Effective interest rate 實際利率		
	%	RMB'000 人民幣千元	%	RMB'000 人民幣千元	
Variable rate borrowings 浮息借貸 Loan from government 政府機關貸	款				
authority	1.8	400	1.8	2,350	

The interest rate and terms of repayment of the Group's borrowings are disclosed in Note 30 to the financial statements.

At 31 December 2020, it was estimated that a general increase or decrease of 100 basis points in interest rates, with all other variables held constant, would decrease or increase the Group's profit after taxation and retained profits by RMB4,000 (2019: RMB23,500).

The sensitivity analysis above has been determined assuming that the change in interest rates had occurred at the balance sheet date and had been applied to the exposure to interest rate risk for the borrowings in existence at that date. The 100 basis point increase or decrease represents the management's assessment of a reasonably possible change in interest rates over the period until the next annual balance sheet date.

(d) Currency risk

The Group mainly operated in the PRC with most of the transactions settled in Renminbi and did not have significant exposure to risk resulting from changes in foreign currency exchange rates.

本集團的借貸利率及還款期於財務 報表附註30披露。

於二零二零年十二月三十一日,假設其他變數不變,倘整體利率上升或下降100個基點,估計將導致本集團稅後溢利及保留溢利減少或增加人民幣4,000元(二零一九年:人民幣23,500元)。

上述敏感度分析乃假設利率已於結算日有所變動,且已計入於該日的借貸利率風險後釐定。上升或下降100個基點為管理層對截至下一年度結算日止期間利率可能出現的合理變動的評估。

(d) 貨幣風險

本集團主要於中國經營業務,大部 分交易以人民幣結算,故概無因外 幣匯率變動而產生的重大風險。

財務報表附註

(Expressed in Renminbi) (以人民幣呈示)

38. FINANCIAL RISK MANAGEMENT (continued)

Financial risk management (continued)

(e) Price risk

The Group is not exposed to any equity price risk or commodity price risk.

(f) Fair value estimation

(i) Fair value hierarchy

This section explains the judgements and estimates made in determining the fair values of the financial instruments that are recognised and measured at fair value in the financial statements. To provide an indication about the reliability of the inputs used in determining fair value, the Group has classified its financial instruments into the three levels prescribed under the accounting standards.

38. 財務風險管理(續) 財務風險管理(續)

(e) 價格風險

本集團概無面對任何股票價格風險 或商品價格風險。

(f) 公允值估計

(i) 公允值層級

該章節説明釐定於財務報表 中按公允值確認及計量的財 務工具的公允值的判斷及 計。為得出釐定公允值所用 輸入數據的可信程度指標, 本集團根據會計準則將其金 融工具分為三層。

		Note 附註	2020 二零二零年 RMB'000 人民幣千元	2019 二零一九年 RMB'000 人民幣千元
Level 3 Recurring fair value measurements Financial assets at fair value through profit or loss	第三層級經常性公允值 計量 按公允值計入損益的 金融資產	23	60,417	683,483

There were no transfers between levels 1 and 2 for recurring fair value measurements during the year. For transfers in and out of level 3 measurements see (ii) below.

The Group's policy is to recognise transfers into and transfers out of fair value hierarchy levels as at the end of the year.

於年內,經常性公允值計量第一及二層級之間概無轉撥。第三層級計量轉入及轉出見下文(ii)。

本集團政策為於年末確認公 允值層級架構的轉入及轉出 數額。

財務報表附註

(Expressed in Renminbi) (以人民幣呈示)

38. FINANCIAL RISK MANAGEMENT (continued)

Financial risk management (continued)

- (f) Fair value estimation (continued)
 - (i) Fair value hierarchy (continued)

Level 1: The fair value of financial instruments traded in active markets is based on quoted market prices at the end of the year. The quoted market price used for financial assets held by the Group is the current bid price. These instruments are included in level 1.

Level 2: The fair value of financial instruments that are not traded in an active market (for example, overthe-counter derivatives) is determined using valuation techniques which maximise the use of observable market data and rely as little as possible on entity-specific estimates. If all significant inputs required to fair value an instrument are observable, the instrument is included in level 2.

Level 3: If one or more of the significant inputs is not based on observable market data, the instrument is included in level 3. This is the case for unlisted equity securities.

38. 財務風險管理(續) 財務風險管理(續)

- (f) 公允值估計(續)
 - (i) 公允值層級(續)

第一層級:於活躍市場上交易的金融工具的公允值是按年末的市場報價計算。本集團所持金融資產使用的市場報價是現行買入價。該等工具會被列入第一層級。

第三層級:倘一項或多項重要輸入數據並非根據可觀察市場數據釐定,則有關工具會被列入第三層級。此為未上市股本證券之情況。

財務報表附註

(Expressed in Renminbi) (以人民幣呈示)

38. FINANCIAL RISK MANAGEMENT (continued)

Financial risk management (continued)

- (f) Fair value estimation (continued)
 - (ii) Fair value measurements using significant unobservable inputs (level 3)

The following table presents the changes in level 3 instruments for the year:

38. 財務風險管理(續) 財務風險管理(續)

- (f) 公允值估計(續)
 - (ii) 利用重要不可觀察輸入數據 計量公允值(第三層級)

下表呈列於年內第三層級工具的變動:

		2020 二零二零年 RMB'000 人民幣千元	2019 二零一九年 RMB'000 人民幣千元
Opening balance Acquisitions Disposals Net gain on financial assets at fair value	年初結餘 收購 出售 按公允值計入損益的金融	683,483 390,000 (1,013,483)	571,612 1,360,000 (1,256,612)
through profit or loss Closing balance	資產的淨收益 年末結餘	417 60,417	8,483 683,483

The above instruments included in level 3 represent wealth management products, both principal and non-principal guaranteed, issued by financial institution in the PRC which was classified as financial assets at fair value through profit of loss.

There were no transfers between levels 1, 2 and 3 during the year.

The key unobservable input is the expected annualised return rate of the financial product, ranging from 1.2% to 3.3% per annum (2019: 2.8% to 4.1% per annum), which is determined by the financial institution.

(iii) Fair value of financial assets and liabilities carried at other than fair value

All financial instruments measured at other than fair value are carried at cost or amortised cost that were not materially different from their fair values as at 31 December 2020 and 2019.

上文第三層級所包括的工具 為中國金融機構發行的理財 產品,包括保本及非保本, 該等工具分類為按公允值計 入損益的金融資產。

於年內,第一層級、第二層 級及第三層級間並無轉移。

主要不可觀察輸入數據為金融機構釐定的理財產品預期年化收益率,約為1.2%至3.3%(2019:2.8%至4.1%)。

(iii) 並非按公平價值列賬的金融 資產及負債的公平價值

於二零二零年十二月三十一日及二零一九年十二月三十一日,所有並非按公平價值計量的金融工具均按與其公平價值並無重大差異的成本或攤銷成本列賬。

財務報表附註

(Expressed in Renminbi) (以人民幣呈示)

39. SUMMARY OF FINANCIAL ASSETS AND FINANCIAL LIABILITIES BY CATEGORY

The carrying amounts of the Group's financial assets and financial liabilities as recognised at 31 December 2020 and 2019 may be categorised as follows:

39. 金融資產及金融負債按類別劃分的概要

本集團於二零二零年及二零一九年十二 月三十一日所確認的金融資產及金融負 債的賬面值可按下文所述予以分類:

		2020 二零二零年 RMB'000 人民幣千元	2019 二零一九年 RMB'000 人民幣千元
Financial assets Financial assets at fair value through profit or loss Financial assets measured at amortised cost	金融資產 按公允值計入損益的金融資產 以攤銷成本計量的金融資產	60,417 805,020	683,483
Loan and receivables (including cash and bank balances)	貸款及應收款項 (包括現金及銀行結餘)	535,969	665,294
Financial liabilities Financial liabilities measured at amortised cost	金融負債 按攤銷成本列值的金融負債	459,021	432,944

財務報表附註

(Expressed in Renminbi) (以人民幣呈示)

40. RECONCILIATION OF LIABILITIES ARISING FROM FINANCING ACTIVITIES

The table below details changes in the Group's liabilities arising from financing activities, including both cash and non-cash changes. Liabilities arising from financing activities are those for which cash flows were, or future cash flows will be, classified in the Group's consolidated statement of cash flows as cash flows from financing activities.

40. 融資活動產生的負債對賬

下表載列本集團融資活動產生的負債變動詳情,包括現金及非現金變動。融資活動產生的負債為將於本集團綜合現金流量表中分類為融資活動現金流量的現金流量或未來現金流量。

		Loan from government authority 政府機關貸款 RMB'000 人民幣千元 (Note 29) (附註29)	Dividend payable 應付股息 RMB'000 人民幣千元	Total 總計 RMB'000 人民幣千元
At 1 January 2019 Financing cash outflows Dividend declared	於二零一九年一月一日 融資現金流出 股息宣派	2,350 - -	9,326 (28,798) 39,218	11,676 (28,798) 39,218
At 31 December 2019	於二零一九年 十二月三十一日	2,350	19,746	22,096
At 1 January 2020 Repayment of loan Interest expenses Financing cash outflows Dividend declared	於二零二零年一月一日 償還貸款 利息支出 融資現金流出 股息宣派	2,350 (2,043) 93 - -	19,746 - - (15,877) 19,609	22,096 (2,043) 93 (15,877) 19,609
At 31 December 2020	於二零二零年 十二月三十一日	400	23,478	23,878

41. APPROVAL OF THE FINANCIAL STATEMENTS

The financial statements were approved and authorised for issue by the Board of Directors on 31 March 2021.

41. 審批財務報表

董事會於二零二一年三月三十一日審批 和一授權刊發此等財務報表。

FIVE-YEAR FINANCIAL SUMMARY

五年財務摘要

(Expressed in Renminbi) (以人民幣呈示)

A summary of the results and of the assets and liabilities of the Group for the last five financial years, as extracted from the published audited financial statements is set out below.

本集團摘錄自已刊發經審核財務報表之過去五 個財政年度之業績、資產及負債摘要載列如 下。

OPERATING RESULTS

經營業績

Year ended 31 December 截至十二月三十一日止年度

		2020 二零二零年 RMB'000 人民幣千元	2019 二零一九年 RMB'000 人民幣千元	2018 二零一八年 RMB'000 人民幣千元	2017 二零一七年 RMB'000 人民幣千元	2016 二零一六年 RMB'000 人民幣千元
Revenue Cost of sales	收入 銷售成本	622,250 (91,512)	645,885 (107,533)	647,672 (115,554)	645,303 (114,250)	654,119 (135,266)
Gross profit	毛利	530,738	538,352	532,118	531,053	518,853
Other income and net gains or losses Distribution and selling costs Administrative expenses	其他收入及收益或 虧損淨額 分銷及銷售開支 行政開支	48,370 (258,808) (169,546)	37,970 (336,217) (64,691)	58,188 (375,480) (28,450)	24,008 (335,128) (47,165)	16,135 (327,202) (40,400)
Profit from operations Finance costs	經營溢利 融資成本	150,754 (713)	175,414 (120)	186,376 (53)	172,768 -	167,386 (101)
Profit before income tax Income tax expense	除所得税前溢利 所得税開支	150,041 (23,483)	175,294 (30,568)	186,323 (25,107)	172,768 (28,366)	167,285 (24,615)
Profit for the year attributable to owners of the Company	年內本公司擁有人 應佔溢利	126,558	144,726	161,216	144,402	142,670

ASSETS AND LIABILITIES

資產及負債

As at 31 December 於十二月三十一日

	2020	2019	2018	2017	2016
	二零二零年	二零一九年	二零一八年	二零一七年	二零一六年
	RMB'000	RMB'000	RMB'000	RMB'000	RMB'000
	人民幣千元	人民幣千元	人民幣千元	人民幣千元	人民幣千元
Bearer biological assets Property, plant and equipment Prepared lease payments Right-of-use assets Construction in progress Intangible assets Financial assets measured 不記名生物資產 物業、廠房及設備 物業、廠房及設備 使用權資產 在建工程 無形資產	14,905	13,402	11,745	11,440	10,844
	169,969	145,242	156,591	166,133	172,672
	-	-	15,068	15,520	15,974
	37,408	38,340	-	-	-
	124,305	74,061	67,588	44,127	23,271
amortised cost Deferred tax assets Current assets Current liabilities Non-current liabilities amortised cost	648,519 1,510 807,887 (415,435) (43,586)	1,510 1,398,922 (387,872) (45,072)	944 1,302,905 (375,484) (46,332)	316 1,000,536 (200,083) (26,962)	852,495 (180,198) (28,433)
Net assets 資產淨值	1,345,482	1,238,533	1,133,025	1,011,027	866,625
Share capital 股本	56,025	56,025	56,025	56,025	56,025
Reserves 儲備	1,289,457	1,182,508	1,077,000	955,002	810,600
Total equity 權益總額	1,345,482	1,238,533	1,133,025	1,011,027	866,625