2017 ANNUAL年 REPORT報



Have a fresh 在卜蜂蓮花開始

CP Lotus is determined to offer customers with the fresh and pleasurable shopping experience via our great variety of high-quality merchandise at saving price, the clean, tidy and comfortable environment, as well as warm and friendly service. Each year over 300 million customers enjoy their shopping at CP Lotus.


C.P. Corporate University (operated by a subsidiary of CP Lotus) received 2017 CCFA Excellent Corporate University Talent Development Award during 2017.

day at Lotus 新鮮的一天

卜蜂蓮花致力於打造顧客所喜愛的生活購物場所,通過豐富優質優惠的商品、乾淨整潔舒適的環境以及親切友好的服務,為顧客提供新鮮、愉快的購物體驗。每年有超過三億的顧客在卜蜂蓮花享受愉悦的購物體驗。

於二零一七年,正大企業大學(由卜蜂蓮花子公司經營)獲頒發 2017 CCFA 優秀企業大學人才發展體系獎。

Our Company 我們的公司



C.P. Lotus Corporation ("CP Lotus") is one of the leading retail operators in China. As at the date of the Chairman's Statement, CP Lotus owns and operates 70 retail stores and 2 shopping malls under the brand name "Lotus", offering fresh and pleasurable shopping experience to all families by providing a neat and comfortable environment, an assortment of high-quality and safe merchandise, and a warm and friendly service.

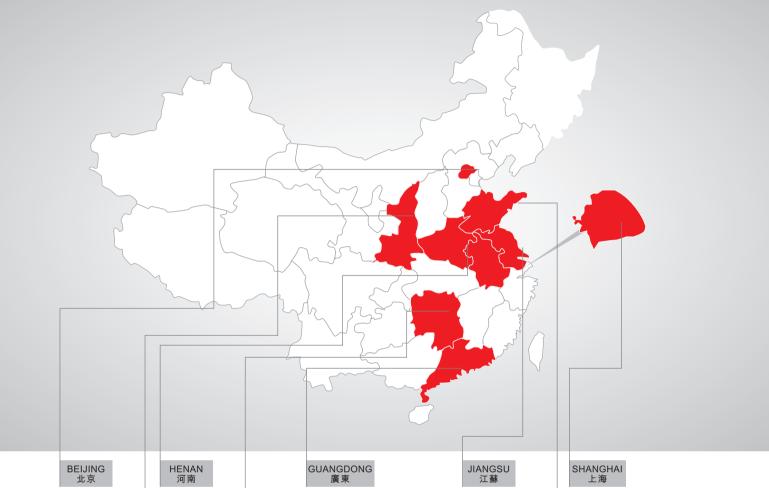
Our ultimate controlling shareholder, Charoen Pokphand Group Company Limited ("CP Group"), is one of the leading conglomerates in Asia with over 90 years of operating experience in various industries including Agro-Industry & Food, retail and telecom. While the CP Group is headquartered in Thailand, it is one of the largest and oldest foreign investors in China today.

卜蜂蓮花有限公司(「卜蜂蓮花」) 乃中國市場領先的零售商之一。截至董事長報告書之日期,卜蜂蓮花已開設並經營70家以「卜蜂蓮花」命名的零售門店及2所購物中心,通過整潔舒適的環境、豐富優質且安全的商品和親切友好的服務,為所有家庭提供新鮮、愉快的購物體驗。

卜蜂蓮花有限公司的最終控股股東Charoen Pokphand Group Company Limited (「卜蜂集團」)是亞洲領先的企業集團之一,在農牧及食品業、零售業和電訊業等多個領域擁有超過90年的悠久歷史。總部位於泰國的卜蜂集團(在中國稱為「正大集團」)目前已成為中國規模最大、歷史最悠久的外資投資方之一。

Store Network

門店分佈



Chaoyang Store Tongzhou Store Chengfu Lu Store Zichenyuan Store 朝陽店 通州店 成府路店 紫辰苑店

Zhengzhou Zijingshan Lu Store

Donghuan Lu Store 鄭州

紫荊山路店 東環路店

SHAANXI

Xian

Tangyan Lu Store Changying Lu Store Fengcheng Store Lotus Centre

(Shopping Mall) Mingguang Lu Store

西安 唐延路店 長纓路店鳳城店 (購物中心) 明光路店

Guangzhou

Guangzhou Sanyuanii Store Tianhe Store Huadu Store Changxing Store Huangshixi Lu Store Xintong Dongling Store Foshan Nanhai Store Yanbu Store Yanbu Store

Sanshui Store

Sanshui Store Huangqi Store Vivo City Store Jinshazhou Store Lecong Store Lishui Store Xingtan Store

Jiangmen Jiangmen Store Shantou

HUNAN

Changsha

富興店

星沙店

Fuxing Store

Xingsha Store Jieyang Dongshan Store Rongcheng Store

Yongzhou Yongzhou Store Chaoai Puning Puning Store

Shantou
Changping Store
Chenghai Store
Jinping Store
Jinping Store
Tianshan Lu Store
Dongxia Store
Lotus Center
(Shopping Mall)
Chaoyang Mianbei Store
Heping Store

Chaozhou Chaozhou Store Chaoan Store

Puning Store

Meizhou

Lagriaocheng Store 晋梅華陽新陽陽基學州僑江都西東江店城 運店店店店店店店 Yangjiang
Xinduhui Store
Yangxi Store
Yangdong Store Zhanjiang Dingsheng Square Store
Lianjiang Store
Zhongshan
Zhongshan Xiaolan Store **過江** 鼎盛廣場店 廉江店

中山中山小欖店

Kunshan Changjiangbei Lu Store Nantong

Gongnongnan Lu Store Xuzhou Jiefangnan Lu Store Heping Lu Store

Wuxi Huishan Store

昆山 長江北路店 南通

無錫 惠山店

Yanggaonan Lu Store Chuanchang Lu Store Wuzhong Lu Store Shangnan Lu Store Caoan Lu Store Super Brand Mall Store Wenshui Lu Store Yanggaobei Lu Store Songjiang Yueyang Store Chuansha Store Nanfeng Store Yanggaozhong Lu Store Jinshan Weiqing Store Yunchuan Lu Store Pujiang Store

楊高南路店 船廠路店 吳中路店 上南路店 曹安廣場店正大廣場店 楊高中路店 金山衛清店 蘊川路店 浦江店

SHANDONG

Qingdao Liaoyangxi Lu Store

青島 遼陽西路店

Contents

目錄

02	Financial Highlights
	財務摘要
03	Chairman's Statement
	董事長報告書

Management's Discussion and Analysis

管理層討論及分析

06 Key Performance Indicators 關鍵表現指標

07 Financial Review 財務回顧

14 Business Review 業務回顧

22 Looking Forward 展望

Corporate Governance

企業管治

23 Corporate Governance Report 企業管治報告書

32 Biographical Details of Directors 董事履歷詳情

Financial Statements

財務報表

37 Report of the Directors 董事報告書

50 Independent Auditor's Report 獨立核數師報告書

63 Consolidated Statement of Profit or Loss 綜合損益表

Comprehensive Income

綜合損益及其他全面收益報表

65 Consolidated Statement of Financial Position 綜合財務狀況報表

67 Consolidated Statement of Changes in Equity 綜合權益變動報表

68 Consolidated Cash Flow Statement 綜合現金流量報表

70 Notes to the Financial Statements 財務報表附註

138 Summary of Financial Information 財務資料概要

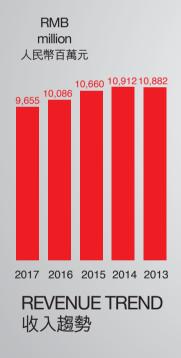
Supplementary Information

補充資料

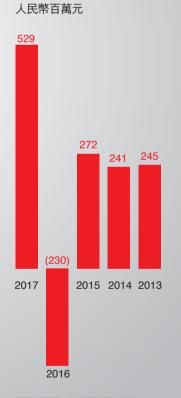
139 Corporate Information 公司資料

141 Financial Calendar and Shareholder Information 財務曆程及股東資料

			Revenue 收入	Gross Profit 毛利	Profit/(loss) for the year 年度 溢利/(虧損)	EBITDA 息税折舊及 攤銷前損益
2017	RMB million	人民幣 百萬元	9,655.2	1,736.5	179.0	528.8
2016	RMB million	人民幣 百萬元	10,085.7	1,738.5	(537.6)	(229.7)
	Change	變動	(4.3)%	(0.1)%	(133.3%)	(330.2)%







RMB

million

EBITDA TREND 息税折舊及攤銷前 損益趨勢



Chairman's Statement

董事長報告書

I am delighted the Group had a good year building a solid foundation and returned to profitability.

我很高興的看到集團在今年打下了一個堅 實的基礎,並且實現扭虧為盈。

Operating Environment

In 2017, China's gross domestic products ("GDP") grew by 6.9% to approximately RMB82.7 trillion, representing an increase of 0.2 percentage point compared to last year, its first acceleration in growth in seven years; disposal income also increased by 7.3% as a result of the steady growth of the economy. The overall consumer price index ("CPI") was up by 1.6% compared to the previous year while the food CPI increased by 1.5%.

Total retail sales of consumer goods in China reached RMB36.6 trillion, a growth of 10.2% year on year of which RMB7.2 trillion came from online sales, an increase of 32.2% compared to last year. According to the China National Commercial Information Centre, the sales growth of 100 key retailers rose 2.8%.

Business Review

The Group recorded revenue of RMB9,655.2 million and a profit attributable to equity shareholders of the Company was RMB179.0 million for the year ended 31 December 2017 compared to a loss of RMB537.6 million (including a non-cash impairment loss of RMB351.2 million) in 2016. As outlined here in the 2016 Annual Report, the Group developed a strategic turnaround plan after carrying out a deep and wide-ranging review of the business, its strength, shortcomings, opportunities and threats. Since setting out our strategic turnaround plan, excellent progress has been made across many of the key pillars that underpin the strategy. This has been reflected in robust cost reduction at both head office and store level as a result of a leaner and more efficient workforce, an expanded knowledge of our customer preferences and further improvements in service levels, while more efforts will need to be invested in driving revenue growth in the coming year. To this end, and on behalf of the Board, I would like to thank our Management team and our 11,800 plus colleagues for their hard work and commitment in driving the business forward and for their passion to provide our customers with better products and service.

營運環境

二零一七年全年中國國內生產總值增長 6.9%至人民幣約82.7萬億元,較上年增長 0.2百分點,七年來首次實現加速增長。 隨著經濟穩定的增長,可支配收入也增長 7.3%。全國居民消費價格指數比上年上 漲1.6%,食品價格上漲1.5%。

中國社會消費品零售總額為人民幣36.6 萬億元,比上年增長10.2%。全國網上 零售額為人民幣7.2萬億元,比上年增長 32.2%。根據中華全國商業信息中心的檢 測資料,二零一七年全年全國百家重點大 型零售企業零售額同比上升2.8%。

業務回顧

本集團二零一七年錄得收入96.552億元以 及股東應佔溢利人民幣1.790億元,二零 一六年錄得人民幣5.376億元虧損(包括非 現金的減值損失人民幣3.512億元)。在二 零一六年的年報中提到,我們對本集團的 業務的優勢和劣勢、機遇和挑戰進行了深 入而廣泛的審視進而決定轉變集團的發展 戰略方案。自製定戰略方案以來,在許多 關鍵點上取得良好的進展,支撐了戰略目 標。這些都反映在因總部和門店實現更精 簡和高效的勞動力令成本的大幅降低,擴 展了對顧客需求的瞭解和服務水平的提 高;未來我們需要投入更多的努力,來推 動下一年度的收入增長。為此,並代表董 事會,我要感謝我們管理團隊和11.800多 名員工辛勤的工作和對於推動業務發展的 貢獻,為我們的客戶提供了更好的產品和

Chairman's Statement

董事長報告書

In terms of network expansion, the Group opened seven new hypermarket stores in 2017, of which four were located in the third and fourth tier cities of Guangdong Province, two in Hunan Province and one in Shaanxi Province. The Group also opened a neighbourhood store in Beijing. The eight new stores brought to us an additional total sales floor of approximately 43,250 square meters. In addition to another new hypermarket opened in Xian in January 2018, the Group currently has a network of 70 stores and two shopping centres.

Governance

We have continued to comply without exception with all relevant rules and regulations. We continued to work on the corporate responsibility and sustainable development initiatives and have complied with the obligations set out in the Hong Kong Stock Exchange ESG Guidelines.

Prospect

Building on the solid foundations we created in 2017, we are looking to the future with confidence and strength and are excited about the challenges and opportunities that lie ahead. We are actively looking into the development of different business formats to cater for customers' different needs and to diversify income streams, and we will also be upgrading our ERP systems to provide omni-channel functionalities, making our business more flexible, capable of catering to customer requests, and better connected across the enterprise. We have detailed plans and initiatives to mitigate cost headwinds and to further improve productivity and efficiency. We will also be stepping up our network expansion in 2018.

The strategic turnaround plan is well underway and is delivering significant momentum across the organisation. Crucially, we have a talented group of engaged colleagues who remain totally focused on implementing our strategy and on meeting the evolving expectations of our customers and providing them with the very best customer service; in doing so we will drive sustainable long-term growth.

Appreciation

I would like to take this opportunity, on behalf of the Board, to extend our appreciation and gratitude to our shareholders, banks and vendors for their continuing trust and support, and again to every one of my colleagues across the business for their hard work and contribution to what had been a very encouraging year for the Group. Lastly, I would also like to thank my fellow Board members for their continued guidance and support.

Soopakij Chearavanont Chairman

23 February 2018

企業治理

本集團一直致力遵守所有的法律法規,我們繼續致力於企業責任和可持續發展的措施,並遵守了聯交所在關於環境、社會及管治報告指引的要求。

前景

集團戰略轉型計劃進展順利,同時也為組織提供了重要的動力。更為重要的是,我們有一群有才能的同事,保持完全專注於實施我們的戰略和滿足我們顧客發展的期望,向他們提供最好的客戶服務,如此,我們將推動長期的可持續發展。

致謝

本人謹代表董事會,向過去一年中給予卜蜂蓮花信任及大力支持的股東、銀行以及 供應商,以及再次向付出不懈努力和為集 團進步做出貢獻的每一位員工表示衷心感 謝。最後,向一直指導和支持我的各位董 事會成員表示衷心感謝!

謝吉人 主席

二零一八年二月二十三日

06

Management's Discussion and Analysis

管理層討論及分析

Key Performance Indicators ("KPIs")

關鍵表現指標(「關鍵表現指標」)

KPIs of revenue, margin and expenses are detailed in the financial review. Details of other key performance indicators used in the management of the business are provided below:

收入、利率及費用之關鍵表現指標已詳列於財務回顧。其他用於業務管理之關鍵表現指標如下:

Retail selling space		2017	2016	Change
零售銷售空間		二零一七年	二零一六年	變動
Store numbers	店舗數目	69	61	13.1%
Sq. meters ('000)	平方米(千)	788.4*	751.7*	4.9%

We measure our growth not only by how much sales we do, we also look at the amount of retail selling space which in part is determined by how fast we expand our network.

我們計量增長不單考慮銷售額,亦考慮零售銷 售空間數量,這是取決於我們擴展網絡的步伐 有多快。

Selling space is defined as the sales floor area and area sub-leased to others, excludes shopping mall

銷售空間為銷售樓層面積及分租予他方之面積,但 不包括購物中心

* excludes the two stores currently closed for renovation

* 不包括因店舖翻新而停業的兩家店舖

Like-for-like sales growth		2017	2016	Change
同比店舖增長		二零一七年	二零一六年	變動
Sales growth	銷售增長	-8.0%	-8.2%	0.2%

Comparable store sales are a valuable measure not only of individual store performance but of the overall financial health of the Company.

可比較店舖銷售額是很重要的計量指標,不僅 計量個別店舖的表現,也可計量公司整體的財 務健康狀況。

Like-for-like sales growth is calculated by comparing the sales derived in the stores, which were opened over 12 full months as two consecutive years

同比店鋪增長以比較於連續兩個年度,已開業超過 12個整月之店鋪之銷售計算

Average customer count 每日平均顧客人次	per day	2017 二零一七年	2016 二零一六年	Change 變動
Customer visit	訪店客數	4,241	4,688	-9.5%

By looking at the customer count change and in particular the change in different demographic groups helps the Company to design more focused marketing strategies.

透過注意顧客人次的變化,特別是不同客戶群中人口統計的變化,有助於本公司設計更加合適的營銷策略。

Average customer count is calculated as total customer count divided by 365 days of Like-for-like store only

平均顧客人次以同比店舖之總人次除以365天計算



管理層討論及分析

FINANCIAL REVIEW

C. P. Lotus Corporation (the "Company") and its subsidiaries (together the "Group") recorded a net profit attributable to equity shareholders of the Company for the year ended 31 December 2017 (the "Reporting Period") of RMB179.0 million (2016: loss of RMB537.6 million).

財務回顧

卜蜂蓮花有限公司(「本公司」)及其附屬公司(統稱「本集團」)截至二零一七年十二月三十一日止年度(「報告期間」)錄得本公司股東應佔溢利淨額為人民幣179,000,000元(二零一六年:人民幣537,600,000元之虧損)。

CONSOLIDATED STATEMENT OF PROFIT OR LOSS

綜合指益表

For the year ended 31 December 2017 截至二零一七年十二月三十一日止年度

		2017 二零一七年 RMB million 人民幣百萬元	2016 二零一六年 RMB million 人民幣百萬元	Change 變動 RMB million 人民幣百萬元	Change 變動 %
Revenue Gross profit Other revenue and other net loss Distribution and store operating costs Administrative expenses Finance costs Income tax	收入 毛利 其他收益及其他虧損淨額 商店配送及營運成本 行政費用 融資成本 所得税	9,655.2 1,736.5 563.8 (1,707.1) (266.4) (101.6) (46.2)	10,085.7 1,738.5 124.1 (1,892.0) (402.5) (82.8) (22.9)	(430.5) (2.0) 439.7 184.9 136.1 (18.8) (23.3)	(4.3) (0.1) 354.3 (9.8) (33.8) 22.7 101.7
Profit/(loss) for the year	年度溢利/(虧損)	179.0	(537.6)	716.6	(133.3)
Profit/(loss) for the year attributable to: Equity shareholders of the Company	以下人士應佔年度溢利/(虧損): 本公司股東	179.0	(537.6)	716.6	(133.3)

Revenue fell by RMB430.5 million or 4.3% to RMB9,655.2 million. The reduction was due to revenue contributed by seven new hypermarkets and one neighbourhood store opened in 2017 being insufficient to offset the 8.0% reduction in same store sales, which was a result of the continued easing of the economy and the intensified competition from online retailers. In addition, the business integration of online and offline accelerated in 2017 and several new forms of retail stores were have emerged in the market, giving customers more choices and increasing competition. All merchandise categories, except fresh food, recorded a reduction in sales as compared to last year with apparel and electronic appliances being the most affected categories, recording a 17.7% and 18.0% reduction respectively.

Gross profit margin was 18.0% of sales (2016: 17.2%), although gross profit reduced by RMB2.0 million or 0.1%. Gross profit margin consists of front and back margin: front margin is sales minus direct cost of sales, while back margin represents income from suppliers such as discounts and allowances. Front margin improved by 0.5 percentage point to 9.0% and back margin up 0.3 percentage point from 8.7% to 9.0%. The improvement in gross profit margin was mainly the result of reduction of low margin sales. The front margin amount, despite the 4.3% drop in sales, was up RMB5.2 million as compared to last year. The drop in sales led to lower volume rebates received from suppliers

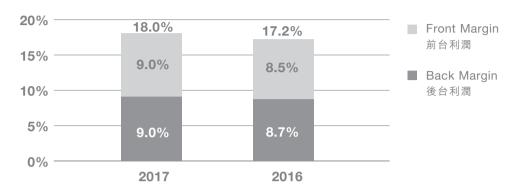
收入減少人民幣430,500,000元或4.3%至人民幣9,655,200,000元。減少主要由於在一七年有七家新大型超市及一家都里便售所帶來之銷售貢獻不足以抵銷同在線下售下。 8.0%,這是由於經濟持續及在線上上,多國人 的激烈競爭。此外,二零一七年線上和新等 的激烈的快速增長及市場上出現了加強 的整售店,為顧客提供更多選擇及加額與 於新鮮食品外,所有商品類別的銷售電 局期相比均錄得減幅,其中服裝和家 影響,分別下降17.7%和18.0%。

毛利率乃銷售額之18.0%(二零一六年:17.2%),即使毛利減少人民幣2,000,000元或0.1%。毛利率由前台利潤與後台利潤所成:前台利潤指銷售額減去直接銷售成本;而後台利潤指來自供應商之收入,如折扣及津貼。前台利潤改善了0.5%至9.0%及後台利潤改善了0.3%,由8.7%上升至9.0%。毛利率的上升主要是減少低利潤銷售所致。儘管銷售幣下降4.3%,但前台利潤較上年度增加人的的5,200,000元。銷售下降導致收取供應商的返利減少。

管理層討論及分析

GROSS PROFIT MARGIN

毛利率



Other revenue and other net loss was RMB563.8 million or 5.8% of sales (2016: RMB124.1 million or 1.2% of sales), comprised mainly lease income, being income received from the leasing of store space. An impairment loss of goodwill, intangible assets and property, plant and equipment in the amount of RMB351.2 million was recorded in 2016. Lease income increased by RMB41.7 million to RMB522.8 million as a result of contribution from the seven new hypermarkets and one neighbourhood store which were opened during the Reporting Period and higher rental charged upon lease renewal. An exchange gain of RMB73.0 million as a result of appreciation in RMB/US dollars exchange rate of over 5.8% during the year was recorded against our US dollars ("USD") borrowing; however, such gain was offset by the loss from the USD forward foreign exchange contract of approximately RMB103.7 million. The USD forward foreign exchange contract matures on 23 July 2018.

Distribution and store operating costs was RMB1,707.1 million or 17.7% of sales (2016: RMB1,892.0 million or 18.8% of sales). It comprised mainly personnel expenses, rental, utilities and depreciation and amortization for a total of RMB1,520.9 million, representing 15.8% of sales. Personnel expenses reduced by approximately RMB67.6 million despite the opening of seven new hypermarkets and one neighbourhood store and an annual increase in statutory minimum wages. Rental expenses and tax paid reduced by RMB44.2 million due to the VAT tax reform in May 2016. Overall, the significant reduction in total distribution and store operating costs amounting to RMB184.9 million was a result of a continued refining of the Group's cost structure and improvement in productivity and work efficiency, leading to a reduction in controllable expenses such as cleaning, security, sales promotion and transportation expenses.



管理層討論及分析

Administrative expenses was RMB266.4 million or 2.8% of sales as compared to RMB402.5 million or 4.0% of sales in 2016. It mainly consisted of personnel expenses of RMB213.0 million, depreciation and amortization charge of RMB13.0 million, rental of RMB17.3 million and professional fee of RMB8.5 million. The reduction was mainly from the RMB91.0 million reduction in personnel expenses, largely the result of the continued refinement of organisation structure and improvement in productivity and work efficiency in our administrative functions. A compensation payment of RMB6.4 million was made during the Reporting Period relating to the organisation restructuring, as compared to RMB40.1 million in 2016.

Financial costs was RMB101.6 million, or 1.1% of sales, representing an increase of RMB18.8 million from last year.

Income tax was RMB46.2 million (2016: RMB22.9 million).

Net profit attributable to equity shareholders of the Company was RMB179.0 million (2016: loss of RMB537.6 million including an impairment loss of goodwill, intangible assets and property, plant and equipment in the amount of RMB351.2 million). The significant turnaround was largely due to the reduction in distribution and store operating costs of RMB184.9 million and administrative expenses of RMB136.1 million.

Capital expenditure was RMB330.5 million for the year under review, mainly for the opening of new stores, renovation of existing stores and replacement of equipment. The Group financed its capital expenditure through a combination of cash generated from its operations activities and loans from the controlling shareholder banking facilities.

行政費用為人民幣266,400,000元或銷售額之2.8%比較二零一六年的銷售額為人民幣402,500,000元或銷售額之4.0%。其主舊稅402,500,000元或銷售額之4.0%。其舊稅期支人民幣13,000,000元、折舊及民幣17,300,000元及專業費用人民幣8,500,000元。減少主要由於人事費用減少了人民幣91,000,000元,主要是公司架構不斷精效率不集團行政功能方面提升生產力和工作徵率金額,在架構重組下,於報告期間內的賠償價金額,以民幣6,400,000元,而二零一六年的賠償金為人民幣40,100,000元。

財務開支為人民幣101,600,000元或銷售額之 1.1%,對比去年增加了人民幣18,800,000元。

所得税為人民幣46,200,000元(二零一六年: 人民幣22,900,000元)。

本公司股東應佔溢利淨額為人民幣 179,000,000元(二零一六年:虧損淨額人民幣 537,600,000元,包括人民幣351,200,000元之 商譽、無形資產、物業、廠房及設備之減值虧 損)。此重大轉向主要是由於減少商店配送及 營運成本人民幣184,900,000元及行政費用人 民幣136,100,000元。

資本開支於回顧年度內為人民幣330,500,000元,主要為開設新店舖、現有店舖翻新及重置設備。本集團從營運業務、控股股東貸款及銀行融資所產生之現金組合提供予其資本開支。



管理層討論及分析

CONSOLIDATED STATEMENT OF FINANCIAL POSITION

綜合財務狀況報表 As at 31 December 2017 於二零一七年十二月三十一日

		2017 二零一七年 RMB million	2016 二零一六年 RMB million	Change 變動 RMB million	Change 變動
		人民幣百萬元	人民幣百萬元	人民幣百萬元	%
Property, plant and equipment and interests in leasehold land held for	物業、廠房及設備及 營運租賃之自用土地	1 010 0	1 000 7	400 5	7.0
own use under operating leases Goodwill	租賃權益 商譽	1,813.2 2,654.3	1,689.7 2,654.3	123.5	7.3
Cash and cash equivalents	現金及現金等額	166.1	204.9	(38.8)	(18.9)
Pledged bank deposits	已抵押銀行存款	59.9	59.5	0.4	0.7
Inventories	存貨	1,144.7	1,240.5	(95.8)	(7.7)
Trade and other receivables Other assets	營運及其他應收款項 其他資產	849.1 186.8	830.3 207.0	18.8 (20.2)	2.3
Other assets	央心具性			(20.2)	(9.8)
Total Assets	總資產	6,874.1	6,886.2	(12.1)	(0.2)
Loans from controlling shareholder,	控股股東貸款、銀行貸款、				
bank loans, overdrafts and other loans	透支及其他貸款	1,186.3	1,241.2	(54.9)	(4.4)
Trade payables and other liabilities	營運應付款項及其他負債	3,998.2	4,122.1	(123.9)	(3.0)
	(+ h- h-				
Total liabilities	總負債	5,184.5	5,363.3	(178.8)	(3.3)
Net Assets	資產淨額	1,689.6	1,522.9	166.7	10.9
Share capital	股本	405.7	405.7		
Reserves	儲備	1,283.9	1,117.2	166.7	14.9
Total Equity	權益總額	1,689.6	1,522.9	166.7	10.9

Property, plant and equipment & interests in leasehold land held for own use under operating lease increased, mainly because of additions in property, plant and equipment of RMB330.5 million for the opening of new stores and other store renovation; depreciation and amortization for the year of RMB193.9 million, and because certain property, plant and equipment with carrying amount of RMB13.0 million was disposed of during the Reporting Period.

物業、房產及設備及營運租賃之自用土地租賃權益增加主要因開設新店與其他店舖翻新而添置物業、房產及設備人民幣330,500,000元;於年度內之折舊及攤銷合共人民幣193,900,000元,及因於報告期間內出售物業、房產及設備賬面值為人民幣13,000,000元。

管理層討論及分析

Goodwill of RMB2,654.3 million of which RMB2,526.8 million, RMB124.0 million and RMB3.4 million are allocated to the East China Region, the South China Region and North China Region respectively. Impairment test on the goodwill value is carried out annually based on a number of assumptions including discount rates, forecast growth rates and expected changes to direct prices and selling costs. No goodwill impairment provision was made in 2017 (2016: goodwill impairment loss of RMB257.5 million was recognised).

Cash and cash equivalents amounted to RMB166.1 million as of 31 December 2017 (2016: RMB204.9 million).

Pledged bank deposits amounted to RMB59.9 million as at 31 December 2017 (2016: RMB59.5 million), mainly represents deposits pledged for the issuance of bank accepted bills for payments to suppliers.

Inventories balance was RMB1,144.7 million as at 31 December 2017, a decrease of RMB95.8 million with an average inventory turnover days of 53 days (2016: 54 days).

Trade and other receivables increased by RMB18.8 million to RMB849.1 million (2016: RMB830.3 million). Included in the balance was RMB383.3 million (2016: RMB401.9 million) of trade receivables and other receivables. All the trade and other receivables, apart from rental deposits of RMB125.5 million (2016: RMB117.6 million), are expected to be recovered within one year and thus no provision was made. Also included in the balance was RMB465.8 million (2016: RMB387.2 million) of receivables from related companies. Credit terms of 30 days to 90 days was offered to related companies and corporate customers with ongoing relationship, over 66.7% of the trade receivable outstanding had an ageing of less than 90 days. Subsequent to the end of the reporting period, RMB146.5 million or 33.0% of total trade receivables due from related companies had been received, which was all included in the over 90 days category in the ageing analysis.

Other assets of RMB186.8 million comprised of intangible assets of RMB137.4 million, deferred tax assets of RMB35.0 million, and prepaid lease payments for premises of RMB14.4 million. Intangible assets relate to operating lease agreements acquired in the acquisition of subsidiaries in 2008 and in 2012. Intangible assets are amortised using the straight-line method over the remaining lease terms which vary from 10 to 30 years.

Loan from controlling shareholder, bank loans, overdrafts and other loans amounted to RMB1,186.3 million as at 31 December 2017, a reduction of RMB54.9 million, due to the appreciation in RMB/US dollars exchange rate against our USD borrowing. Of the RMB1,186.3 million outstanding, RMB913.0 million relates

商譽人民幣2,654,300,000元,當中人民幣2,526,800,000元、人民幣124,000,000元及人民幣3,400,000元分別分配至華東地區、華南地區以及華北地區。商譽價值之減值測試,為每年根據多項假設(包括貼現率、預測增長率及直接售價與銷售成本之預期改變)進行。於二零一七年並無商譽減值撥備(二零一六年:商譽減值虧損的確認約人民幣257,500,000元)。

現金及現金等額於二零一七年十二月三十一日 為人民幣166,100,000元(二零一六年:人民幣 204,900,000元)。

已抵押銀行存款於二零一七年十二月三十一日 為人民幣59,900,000元(二零一六年:人民幣 59,500,000元),主要向供應商付款而發出銀 行承兑匯票。

存貨結餘於二零一七年十二月三十一日為人民幣1,144,700,000元,減少人民幣95,800,000元,而平均存貨周轉日數為53日(二零一六年:54日)。

營運及其他應收款項增加人民幣18.800.000元 至人民幣849.100.000元(二零一六年:人民幣 830,300,000元)。此數額當中包括營運應收款 項及其他應收款項人民幣383,300,000元(二零 一六年:人民幣401,900,000元)。除了租賃按 金人民幣125,500,000元(二零一六年:人民幣 117,600,000元)外,預期所有營運應收款項及 其他應收款項將可於一年內收回及因此並未 計提撥備。此數額當中亦包括應收相關企業款 項人民幣465,800,000元(二零一六年:人民幣 387.200.000元),三十至九十日之付款期提供 予有持續關係之相關企業及公司客戶。超過營 運應收款項的66.7%的賬齡少於九十日。於報 告期末後,已收取相關企業之總營運應收款項 為人民幣146.500.000元或總營運應收款項之 33.0%,在賬齡分析中,全為超過九十日之賬 齡類款。

其他資產為人民幣186,800,000元,主要包含無形資產人民幣137,400,000元、遞延税項資產人民幣35,000,000元及預付物業租賃費人民幣14,400,000元。無形資產乃關於在二零零八年及二零一二年收購附屬公司時收購營運租賃協議。無形資產以直線法於餘下租賃期(介乎10至30年)進行攤銷。

控股股東貸款、銀行貸款、透支及其他貸款 於二零一七年十二月三十一日減少了人民幣 54,900,000至人民幣1,186,300,000元,是由 於我們美元借款的人民幣兑美元匯率升值。 於尚未償還的人民幣1,186,300,000元當中,

管理層討論及分析

to loan extended by C.P. Holdings (BVI) Investment Company Limited ("CPH"), the controlling shareholder of the Company, and is repayable on 26 December 2018. The Company has received a letter of support from CPH, which confirmed it will continue to provide adequate support to the Group so as to enable it to continue its operation for the foreseeable future.

人民幣913,000,000元為本公司控股股東C.P. Holding (BVI) Investment Company Limited (「CPH」)提供之貸款,並於二零一八年十二月二十六日到期償還。本公司已從CPH收到一份支持函件確認將繼續向本集團提供充足支持,以使其於可預見將來繼續其運作。

LOAN PORTFOLIO 貸款組合 As at 31 December 2017

AS AL 31 December 2017 以一家二上年十二月二十二

		Bank loans and overdrafts 銀行貸款及透支 RMB million 人民幣百萬元	Loans from controlling shareholder 控股股東貸款 RMB million 人民幣百萬元	Loans from third parties 第三方提供之貸款 RMB million 人民幣百萬元	Total 總額 RMB million 人民幣百萬元
Within one year	一年內	229.9	913.0	43.4	1,186.3

Trade payables and other liabilities as at 31 December 2017 was RMB3,998.2 million (2016: RMB4,122.1 million) of which RMB171.9 million (2016: RMB140.4 million) was due to related parties. The forward foreign exchange contracts with a net fair value RMB40.1 million (2016: RMB41.2 million included in trade and other receivables) has been recognized as derivative financial instruments and included in the trade and other payables during the Reporting Period.

Reserves balance was RMB1,283.9 million as at 31 December 2017 (2016: RMB1,117.2 million). It comprises share premium of RMB1,933.2 million, other reserves of RMB231.4 million and accumulated losses of RMB880.8 million.

Capital structure

The Group finances its own working capital requirement through a combination of funds generated from operations, loans from controlling shareholder and bank and other borrowings.

Liquidity and finance resources

During the Reporting Period, the Group's sources of fund were primarily from operating activities and loans from the controlling shareholder and banking facilities. The reduction in net cash and cash equivalents was mainly due to the cash generated from operation and additional bank borrowing being less than the capital expenditure payments and repayment of bank loans and interest. However, we expect that we will continue to have sufficient cash to meet our business needs.

營運應付款項及其他負債於二零一七年十二月三十一日為人民幣3,998,200,000元(二零一六年:人民幣4,122,100,000元),當中人民幣171,900,000元(二零一六年:人民幣140,400,000元)為應付相關人士之款項。的公允值為人民幣40,100,000元(二零一六年的公允值為人民幣40,100,000元(二零一六年十入營運及其他應收款項的公允值為人民幣41,200,000元),並於報告期間計入營運及其他應付款項。

儲備於二零一七年十二月三十一日之結餘 為人民幣1,283,900,000元(二零一六年: 人民幣1,117,200,000元)。此包含股份溢價 人民幣1,933,200,000元、其他儲備人民幣 231,400,000元及累計虧損人民幣880,800,000 元。

資本架構

本集團以營運、控股股東貸款與銀行及其他貸 款共同產生之資金作為其營運資本。

流動性及財務資源

於報告期間內,本集團之資金來源主要源自營運業務、控股股東貸款及銀行融資。現金及現金等額淨額減少主要由於營運產生之現金及增加貸款、少於資本開支與償還銀行貸款及利息。但本集團預期將繼續產生充足現金,以應付業務所需。

管理層討論及分析

ended 31 December 截至十二月三十一日止年度 2017 二零一七年 二零一六年 Cash and cash equivalents (RMB million) 現金及現金等額(人民幣百萬元) 166.1 204.9 Loans from controlling shareholder. 控股股東貸款、銀行貸款、 bank loans, overdrafts and other loans 透支及其他貸款 (人民幣百萬元) (RMB million) 1.186.3 1.241.2 現金(流出)/流入淨額 Net cash (outflow)/inflow after effect of foreign exchange (經考慮外幣匯率轉變之影響) rate changes (RMB million) (人民幣百萬元) (20.8)21.1 流動比率(倍) Current ratio (x) 0.44 0.56 速動比率(倍) 0.21 0.26 Quick ratio (x) Gearing ratio (x) 資本與負債比率(倍) (defined as loans from controlling shareholder, (以控股股東貸款、銀行貸款、 bank loans, overdrafts and other loans 透支及其他貸款 divided by total equity) 除以總權益計算) 0.70 0.82

During the Reporting Period, bank loans bore interest at six-month PBOC Rate multiplied by 1.20, being 5.22% per annum, or bear fixed interest ranging from 4.70% to 5.22% per annum. The loan from controlling shareholder bore interest at three-month London Interbank Offered Rate ("LIBOR") plus a margin, which during the Reporting Period varied between 4.50% per annum to 5.15% per annum.

於報告期間內,銀行貸款按中國人民銀行六個月之浮動利率,乘以1.20,即年利率5.22%或固定年利率4.70%至5.22%。本公司控股股東貸款於報告期間內按三個月倫敦銀行同業拆息(「倫敦銀行同業拆息」)加年利率4.50%至5.15%計息。

For the year

Foreign currency exposure

The Directors consider that as all of the Group's retail operations are based in the PRC, the Group is not exposed to significant currency risks in its retail operations.

The Group is exposed to foreign currency risk from shareholder and other loans which are denominated in USD. The Company entered into USD forward foreign exchange contracts. As at 31 December 2017, one contract with a notional amount of USD139.8 million which will expire on 23 July 2018 was outstanding. A loss of RMB103.7 million was recorded as of 31 December 2017 from these USD forward foreign exchange contracts as a result of the appreciation in RMB against USD. The Group did not enter into derivative transactions for speculative purposes during the Reporting Period.

Contingent liabilities

As at 31 December 2017, the Group had issued one guarantee to an independent third party which expires in 2025 and one guarantee to a bank which expires in April 2018 in respect of finance lease arrangements entered into by a subsidiary. The Directors do not consider it probable that claims will be made against the Group under either of the guarantees. The maximum liability of the Group as at 31 December 2017 under the guarantees issued was 100% of the future minimum lease payments under the lease arrangements entered into by the subsidiary of RMB60.0 million.

外匯風險

董事認為本集團之所有零售業務均位於中國,本集團於其零售業務概無重大之外匯風險。

本集團面對之外匯風險為以美元結算之股東貸款及其他貸款。本公司訂立數份美元遠期外匯期貨合約。於二零一七年十二月三十一日,內分名義本金額為139,800,000美元的合約將於二零一八年七月二十三日到期。截至二零一一年十二月三十一日止年度,因人民幣兑美元匯率升值使美元遠期外匯期貨合約產生人民幣103,700,000元之虧損。於報告期間內,本集團沒有進行任何投機目的之衍生交易。

或然負債

於二零一七年十二月三十一日,本集團向獨立第三方發出一項於二零二五年到期之擔保,並且發出一項於二零一八年四月到期之銀行擔保,為其附屬公司訂立之融資租賃安排作擔保。董事並不認為以上任何擔保將可能向本集團索償。本集團於發出之擔保下於二零一七年十二月三十一日之最大負債乃附屬公司訂立租賃協議之未來最少租賃付款之100%為人民幣60,000,000元。

管理層討論及分析

Employees, training and remuneration policy

The Group employed approximately 11,870 employees as at 31 December 2017, of which approximately 1,185 were head office staff and approximately 10,685 were store employees. The Group remunerates its employees based on their performance and experience at the prevailing market remuneration levels. Other employee benefits include insurance and medical cover, and subsidised training programs.

BUSINESS REVIEW

Store network

During the Reporting Period, the Group opened seven new hypermarkets, of which four were located in the third and fourth tier cities of Guangdong Province, two in Hunan Province and one in Shaanxi Province. The Group also opened a neighbourhood store in Beijing. The eight new stores brought to us an additional total sales floor of approximately 43,250 square meters. Including a new store which was opened in Xian in January 2018, the Group currently has a network of 70 stores with a total sales floor of approximately 525,000 square meters. The Group also operates two shopping centres, one in Shantou and one in Xian. Of the 70 stores, approximately 56% are located in southern China, 29% in eastern China and the remaining in cities, for example Beijing, Xian and Zhengzhou.

Optimisation of merchandise, sales space and enhanced relationship with suppliers

During the Reporting Period, the Group continued to review and enhance its merchandise mix and offerings. We continued to expand our direct sourcing capabilities and identify more product supply origins. More direct purchases for fresh food from overseas such as lobsters from Boston and cherries from Chile were made, providing our customers with better product range and at lower prices by eliminating middlemen and agents. In addition, the Group continued to invest in quality control to ensure freshness and food safety and strictly adhere to the laws and regulations of food and production safety.

The Group continued to regularly review its inventory level, in particular of slow-moving items, and strengthen inventory management, such as forecast and stock clearance after a tab promotion ends. In addition, our house brand team continued to work closely with the merchandise and marketing team to develop competitively priced house brand products to enhance the Group's differentiation and competitiveness. During the Reporting Period, the Group had 42 housebrand SKUs and plan to increase the SKUs to 200 in the year 2018.

僱員、培訓及酬金政策

於二零一七年十二月三十一日,本集團共聘用約11,870名僱員,當中約1,185名為總部之職員及約10,685名為店舖之員工。本集團根據僱員之表現與經驗及當時之市場薪酬水平,釐訂其薪津。其他僱員福利包括保險及醫療與資助培訓。

業務回顧

店舖網絡

優化商品、銷售空間及改善與供應商之關係

於報告期間內,本集團繼續檢討及加強其商品組合及供應。本集團繼續擴充直接採購能力力。 整認更多產品供應來源。從海外直接採購單子, 新鮮食品,如來自波士頓龍蝦及智利車厘子採 免除中間人和代理人,為顧客提供更佳之採購 商品種類及更低之價格。此外,本集團繼續投 商於質量監控以確保新鮮及食品安全,以及嚴 格遵守食品法律法規和生產安全。

本集團繼續定期檢討其存貨水平(尤其滯銷項目)及加強存貨管理,如於促銷結束後之銷售預測及清貨。此外,我們的品牌團隊繼續與商品和營銷團隊緊密合作,開發具有價格競爭力的自家品牌產品,以提升集團的差異化和競爭力。於報告期間內,本集團擁有已開發之42個自家品牌商品。



管理層討論及分析

As the disposable income continued to rise and customers look for more premium products, we have expanded our import team capability to bring in a wider range of imports products directly from overseas vendors. The Group continued its review of the allocation of sales space among different categories in response to the relaxation of China's one-child policy and the impact of online retail to the demand of particular categories of merchandise. More space is now allocated to fresh products and mother and baby care sections as a wider range of higher quality products were brought in to satisfy the growing demand while sales space for electronic appliances and apparel has been reduced. Furthermore, to optimise the operation structure and increase income, the self-operated space of some stores had been reduced to make room for larger lease areas. A bigger lease area allowed us to create a community shopping environment by bringing in large-scale tenants such as cinema and gym, and community supporting service merchants. We completed the reallocation of space and upgrades in 17 stores during the Reporting Period.

The Group continued to adopt the data-based approach for supplier selection and procurement. The Group selected suppliers in an open, fair and transparent manner and formed strategic alliance with the suppliers to carry out monitoring and assessment, so as to keep abreast with market trends and improve sales by bringing in new products. Meanwhile, the Group strictly performed its obligations under contracts and offered promotional display of products, gaining wide recognition among the suppliers. In a survey "Advantage Report Mirror" carried out by the Advantage Group International Inc., which interviewed over 130 major suppliers in China on their perceptions of 12 major nationwide and 32 regional retail operators in areas such as category/business development, logistics and retail execution. Lotus ranked 6th among the nationwide category and moved one place up from 2016. The Group continued to work closely with our suppliers. A vendor conference was held in May 2017 to celebrate the Group's 20th anniversary, to show our appreciation to all the suppliers who had supported us over the years and to discuss products and industry trends going forward. Our vendor service team continued to provide high quality service to our vendors through designated office and meeting space to receive and address any enquiry from the vendors. To further enhance our service level, another invoice processing centre was set up in Shanghai with the objective to expedite invoice processing time and improve response time to handle suppliers' enquiry.

Improvement of operation and system efficiency

The Group continued to optimize the use of systems and tools to improve operating efficiency. We carried out a comprehensive review of the working conditions of our equipment in stores, focusing on the replacement of high energy consumption, high maintenance aging equipment and facilities to save energy and improve operating efficiency. We also installed time- or voice-controlled lights to reduce energy consumption.

本集團繼續採用數據基礎方案選擇供應商和 進行採購。本集團以公開、公平和透明方式去 選擇供應商、與供應商成立戰略聯盟以實行監 察及評估,與市場並進及引入新產品以改善銷 售。同時,本集團嚴格執行供應合約之責任並 提供推廣性產品展示,贏得供應商間之廣泛認 可。在Advantage Group International Inc.進 行的「Advantage Report Mirror」調查中,該 調查採訪了130多家中國主要供應商,他們對 12個全國和32個地區零售商在各方面的觀感, 如在類別/業務發展、物流和零售等領域;蓮 花在全國零售商排名第六位,較二零一六年上 升一位。本集團繼續與供應商緊密合作。本集 **團於二零一七年五月舉行一次供應商大會,慶** 祝本集團成立二十週年,向過去多年來一直支 持我們的供應商表示感謝,並就未來的產品和 行業趨勢進行討論。我們的供應商服務團隊透 過指定辦公室及會議空間以接收及解答供應商 的疑問。為了更進一步提高服務水平,我們在 上海設立了另一個發票處理中心,目的是加快 發票處理時間, 並縮短處理回應供應商查詢的

提升營運及系統效率

本集團繼續利用系統及工具改善營運效率。 對店舖內設備的運行狀態進行全面檢討,集中 更換耗能大、高維修的老化設備,達致節能降 耗,提高運營效率。我們還安裝了時間或語音 控制照明系統,以減少能源消耗。



管理層討論及分析

We continued to enhance our LOTUS-GO shopping app to integrate the online and offline business. LOTUS-GO app was a self-developed application, allowing customers to scan the barcode of the products in store which they want to buy and make payment at designated LOTUS-GO paying machine instead of using the traditional cashier counters. In addition, the application provides the latest information on products and promotion activities. The membership card is also linked to the application, saving app user the needs to carry a membership card with them during store visits. Customers can also place the order on the app and they can choose self-pick up or home delivery. Currently, this application is available to both of our customers in southern and western China.

The Group continued to develop integrated data analysis to understand business trends, performance of a particular promotion activity, customer preferences and buying behaviours, in order to help develop further tailor-made marketing activities, optimise merchandise assortment and improve overall efficiency.

During the Reporting Period, the Group completed the upgrade of the E-contract system, enabling the data on the e-contract to be shared with the vendor management system. This helped remove the redundancy for duplicate entry and eliminate human error in data-input and improve efficiency.

The Group continued to review work process and procedures both at store and head office level in order to minimize redundancy and eliminate unproductive practices.

Optimisation of supply chain management

The distribution centre is an integral part of our retail business and the Group had continued to strengthen its network and improved functionality and efficiency. During the Reporting Period, the Group continued to strengthen its supply chain process and procedures and implemented upgraded tools and equipment to improve efficiency and lower human errors. The Group was also recognised by the China Food Cold Chain Association for having a comprehensive supply chain network, top of class and efficient service system and an outstanding workforce.

During the Reporting Period, as the Group stepped up its store expansion in western China, to further strengthen its nationwide logistic network by opening two new distribution centres in Hunan and Xian and relocating the distribution centre in Guangzhou to a bigger site to cater for the increasing volume of goods handled.

我們繼續提升LOTUS-GO購物應用程式,整合線上及線下業務。LOTUS-GO應用程式式式式式自行開發的應用程序,顧客可以並在指統的應用程序的條碼,並在指統的人OTUS-GO付款機所是使用的原理,使用的原理,使用的原理,使用的原理,使用的原理,可以透過的時間,與選擇自取貨件或送貨到府上區的顧客使用程式們在華南和華西區的顧客使用程式可供我們在華南和華西區的顧客使用程式可供我們在華南和華西區的顧客使用。

本集團繼續發展綜合數據庫分析,以了解業務 趨勢、特定促銷活動的銷售表現、顧客喜好及 購買模式,以協助開發進一步度身訂造的營銷 活動、優化商品種類及提升整體效率。


於報告期間內,本集團完成電子合約系統的升級,使電子合約之數據可與虛擬記憶系統共享。此有助移除重複輸入之冗餘與減少數據輸入之人為錯誤及改善效率。

本集團繼續在店舖及總部層面檢討工作流程和 步驟,務求盡量減少冗餘,並摒棄非生產性的 程序。

優化供應鏈網絡管理

配送中心乃本集團零售業務之重要部份,本集團已繼續加強其網絡及改善其功能與效率。於報告期間內,本集團繼續加強其供應鏈網絡流程與程序,並提升工具及設備,以改善效率及降低人為錯誤。本集團亦獲得「中國食品冷鏈產業協會」認可,擁有完整的供應鏈網絡,一流而有效率的服務系統和優秀的員工隊伍。

於報告期間內,隨著本集團加強在華西地區增加店舖,進一步加強全國物流網絡,在湖南、西安兩地開設兩所新建配送中心,以及將其在廣州的配送中心搬遷至更大的選址以應付日益增長的貨品處理量。



管理層討論及分析

Strengthening of customer satisfaction and enhancement of brand awareness

During the Reporting Period, the Group continued to focus on traditional poster marketing and differentiated marketing, carefully planned and organized festival marketing, themed marketing, and other large-scale marketing and promoting activities. We continued to raise awareness of women's welfare through our widely recognized "Spring Pink" theme and the Group continued our very successful "50% off thanks-giving activity" throughout the year, The Group also held a couple of "midnight bonanza" in the Shanghai region to further boost sales.

We also applied new media technology such as "wechat public number" and "wechat moments" to create neighbourhood communication groups for customers located within 5km radius of a store. Promotion news and coupons are sent to these groups periodically to raise brand awareness and increase sales.

Our performance depends on our ability to attract and retain customers and to serve their demand. We continued to make sure our customer service centre in each store and also our call centres operate effectively and that there is sufficient capacity to handle volumes. In addition, we also conducted periodic focus group surveys to assess customer opinions and satisfaction levels to ensure that our staff remained focused on delivering excellent customer service. The Group's customer base is diversified and, excluding the wholesale sales to the subsidiaries of Whole Sino Limited ("WSL"), a related party, there is no customer with whom transactions have exceeded 1% of the Group's revenue. In 2017, merchandise sold to the retail stores owned and operated by WSL subsidiaries amounted to approximately RMB653.6 million or 6.8% of Group sales (2016: RMB749.1 million or 7.4%). Prices offered to WSL were determined based on prevailing market prices and were no less favourable than those available to the Group from independent third parties.

Legal and regulatory compliance

The Group strives to comply in all material aspects with the relevant laws and regulations which are regarded as having a significant impact on the Group, and has not come across incidence of material breach or non-compliance during the Reporting Period.

People Development

Training and development is one of the strategic priorities in attracting, developing and retaining knowledgeable and skilled workforce. During the Reporting Period, the Group continued the evaluation of the organization structure in order to improve overall productivity and lower the operating cost including giving employees multi-posts with multiple skills and simplifying process and procedures. By simplifying the reporting hierarchy and optimisation of roles and functions, we were able to reduce the total head count by approximately 3.0% compared to the same period last year despite having opened eight more stores during the Reporting Period.

加強顧客忠誠度及品牌認知

報告期間內,本集團繼續以傳統海報營銷和差異化營銷為重點,策劃及安排節日營銷、主題營銷、大型營銷及推廣活動。我們通過廣泛認可的「粉紅春天」計劃,繼續提高對婦女福利的認識;本集團繼續於年內舉行其非常成功之「感恩5折活動」。本集團亦於上海地區舉辦了數次「午夜獎賞」活動,進一步促進銷售額。

我們還利用「微信公眾號」、「微信朋友圈」等新媒體技術在店舖內半徑5千米範圍內建立針對顧客的微信群。促銷活動消息和優惠券定期發送給這些微信群,增強顧客的品牌印象,爭取並轉化消費。

我們之表現取決於我們吸引及保留顧客之能 力及服務他們的需求。本集團繼續確保我們每 家店舖之顧客服務中心及我們的顧客服務熱 線有效地運作及有足夠能力處理大量需求。此 外,本集團亦進行集中組別調查以評估顧客意 見及滿意度,確保我們的員工維持專注於提供 卓越的客戶服務。本集團的顧客群多元化,不 包括向Whole Sino Limited(「WSL」)(本集團 的關聯方)之附屬公司提供批發商品,沒有任 何零售顧客的交易超過本集團收入的1%。於 二零一七年,由本集團銷售予此等由WSL附屬 公司擁有及經營之零售店舖之商品約為人民 幣653.600.000元或本集團銷售額的6.8%(二 零一六年:人民幣749,100,000元或7.4%)。向 WSL提供的商品價格乃根據現行市價釐定,不 遜於獨立第三方向本集團提供之價格。

法律及規例之遵守

本集團致力遵守在各主要方面被視為對本集團 有顯著影響之相關法律及規例,並於報告期間 內概無重大違反或未能遵守之情況。

發展員工

培訓與發展乃吸引、培養及保留知識技能型員工的首要戰略之一。於報告期間內,本集團繼續對集團架構進行評估,以提高整體生產力並降低經營成本,包括安排多技能員工負責多種工作崗位,並簡化流程和工序。儘管在報告期間內新開設了8家店舖,但透過簡化報告架構及優化角色與職能,集團能夠將總人數與去年同期相比減少約3.0%。

管理層討論及分析

We continued to organize training seminars to our employees including orientation trainings for new employees, training on our code of ethics, training for job planning, job skills and case studies of previous non-compliances and training specifically designed for the merchandise team to improve their negotiation skills.

The Group continued work closely with the Charoen Pokphand Group Company Limited ("CP Group") to develop talents. Talented young recruits were sent to C.P. Leadership Institute to participate in the Future Leader Program organized by the CP Group.

In order to better motivate employees to achieve our sales and profitability targets in 2017, corresponding incentive mechanisms were developed for the stores, procurement and head office support departments. The Group continued to implement the reform of our store incentive mechanism, we continued to conduct store partner system to promote the stores to carry out their business activities with sales and profit as the core targets. Overall profit target were also set for each operation department.

Our Safety, Occupational Health and Environmental ("SHE") Policy

As a responsible employer and store operator, the Group pays great attention to the health and safety of our employees, our customers and our business partners. In addition, we also recognise we have a responsibility and an obligation to work to reduce the direct impact of our business operations on the natural environment. Our performance in SHE is an integral part of our business activities and a foundation for sustainable development. Our SHE commitment includes:

- Promote SHE culture in the organisation and implement SHE policy and procedures to create a sustainable future;
- Improve the environmental quality and ensure that the safety and health of our employees is the top priority;
- Comply with all rules and regulations relating to our business operation;
- Prevention of pollution, disease, injury and accidents;
- Continuous training to employees to increase awareness and knowledge and encourage participation in SHE activities;
- Explore opportunities through research and new technology to promote energy saving, resource recovery, recycling and re-use of resources: and
- Establish effective communication channel to convey the SHE policy to employees, customers, business partners and the public.

For details of the environmental related activities performed in 2017, please refer Company's 2017 Environmental, Social and Governance Report published on the Company's website and on the website of the Hong Kong Stock Exchange.

我們繼續為員工舉辦培訓研討會,包括新員工入職培訓、道德操守培訓、工作規劃培訓、技能培訓及過去不合規個案研究,以及專為商品 團隊設計的培訓,以改善他們的談判技巧。

本集團繼續與Charoen Pokphand Group Company Limited (「卜蜂集團」) 緊密合作培訓人才。有才能新入職的青年會被派往C.P. Leadership Institute參加由卜蜂集團安排的未來領導者計劃。

為了更佳激勵員工以達致在二零一七年實現銷售和盈利目標,針對店舖、採購和總部後勤部門制定了相應的激勵機制。本集團繼續實施店鋪激勵機制改革,繼續開展店舖合作夥伴系統,促進店舖拓展以銷售及盈利為核心目標的商業活動。也為每個營運部門設定整體盈利目標。

安全、職業健康及環境(「SHE」)政策

作為一個負責任之僱主及店舖經營者,本集團極為注視我們僱員、顧客及商業夥伴之健康及安全。此外,我們亦認為我們有責任及義務去努力減低我們企業營運對自然環境的直接影響。我們於SHE的表現為構成整體業務活動之部份及可持續發展之基礎。我們之SHE承諾如下:

- 於機構內推廣SHE文化及實施SHE政策 及程序以創造可持續之未來;
- 改善工作環境質素及確保我們僱員之安全及健康為優先重點;
- 符合所有關乎我們企業營運之規則及規例;
- 防止污染、疾病、傷害及意外;
- 提供持續的僱員培訓以增強對SHE政策的認知度及知識,並鼓勵參與SHE活動;
- 透過研發及以新科技探索機會而推廣節能、資源回收、再造及資源再用;及
- 成立有效溝通渠道向僱員、顧客、商業 夥伴及公眾傳遞SHE政策。

有關於2017年本集團参與與環境相關活動的詳情,請參閱透過在本公司及香港交易及結算所有限公司網站公佈的2017年環境、社會及管治報告。

管理層討論及分析

Principal Risks and Uncertainties facing the Group

The Group's businesses, financial condition, results of operations or growth prospects maybe affected by risks and uncertainties pertaining to the Group's businesses, the factors set out below are considered to be the principal risks faced by the Group. They do not comprise all of the risks associated with our business and are not set out in priority order. Additional risks not presently known to management, or currently deemed to be less material, may also have an adverse effect on the business.

Business Risks

Unclear strategy or strategy not being implemented – Our business may suffer if we do not have a clear defined strategy or if our strategy follows the wrong direction or is not effectively communicated or implemented. The Group is operating in a highly competitive industry and the retail industry itself is undergoing a transformational change in this digital age. An unclear or unsuccessful strategy against the growth of e-commerce as well as against other competitors and failure to compete on areas including price, product range, quality and multichannel service may adversely affect our market share and profitability.

Mitigating measures:

Business strategy is reviewed regularly to determine how sales and profit budgets can be achieved or bettered, and business operations made more efficient. This process includes setting of seasonal and annual budgets and longer term financial objectives to identify ways to improve/increase shareholders value. Critical to these processes are the consideration of wider economic and industry specific trends that affect the Group's businesses, the competitiveness position of its product offer and the financial structure of the Group. In addition, the Audit Committee monitors strategic and operational risk regularly and any significant matters are reported to the Board.

Product safety – Concerns regarding the safety of products offered at our stores or the safety and quality of our supply chain could cause customers to avoid purchasing certain products from us even if the basis for the concern is beyond our control or whether or not based on fact. These concerns could discourage consumers from buying from us and may have an adverse effect on our turnover and our reputation. Our business may also suffer if we fail to work with our suppliers to ensure our products are designed and delivered to meet a high standard and to ensure we can trace provenance.

本集團面對的主要風險及不明朗因素

本集團之業務、財務狀況、營運業績或增長展 望可能受本集團業務相關之風險及不明朗因素 影響,以下是本集團面對之主要風險。此等並 未包括與我們業務有關之所有風險及並非按優 先次序而排列。以及管理層現時仍未知悉之附 加風險,或現時被視為較不重要者,亦可能帶 來業務之不利影響。

業務風險

不清晰之策略或並未實行之策略一倘我們沒有 一個清晰明確的策略或倘我們的策略隨著錯誤 方向,或未能有效地溝通或實行,或會影響 們的業務。本集團於高競爭性行業營運及 業本身於此數碼化時代經歷轉型改革。一個 清晰或不成功的策略與電子商貿增長競爭包 任何其他競爭對手競爭及於關鍵範疇包括失 格、產品種類、質素及多渠道服務競爭之失響 可能對我們的市場佔有率及盈利帶來不利影響。

緩解措施:

定期審查業務策略,以制定如何令銷售和利潤能達標或超越預期,以及提升業務營運效率。這個過程包括制定季度和年度預算和長期關目標,以改善/增加股東價值。其中過程關與決於經濟及行業具體趨勢對集團之業務。其供產品定位的競爭力及本集團的財務結構幣定來之影響。此外,審核委員會定期監測電路,並向董事會報告任何重大事項。

產品安全-對於我們店舖提供之產品安全之憂 慮或我們供應鏈之安全及品質可引致顧客 向我們購買若干產品(即使憂慮基於非明 能控制或是否基於事實)。此等憂慮可阻 不可我們購買及可能會帶來我們營業額及 不利影響。倘我們未能與我們的供應到 之不利影響。倘我們未能與我們的供應到 以確保我們的產品在設計及配送方面達到可能 準及確保我們可追查來源,我們的業務也可能 受影響。

管理層討論及分析

Mitigating measures:

Product quality and safety are core requirements at all stages of the product's life cycle. The Group reference and assist suppliers based on strict requirement specifications for hygiene and conformity, among other things. Throughout the supply chain, inspections are increased and particular attention is paid to fresh produce. Stores perform daily checks on the quality of other merchandise and are subject to rigorous analysis and auditing procedures.

Distribution centre and logistics:

The Group regularly reviews the warehousing and distribution operations that support the business. Risks include business interruptions due to physical damage, access restrictions, breakdowns, capacity storages, IT systems failure, inefficient processes and third party failures.

Mitigating measures:

Planning processes are in place to ensure there is sufficient warehouse handling capacity for expected future volumes over the short and longer terms. In addition, service levels, warehouse handling, inbound logistics and delivery costs are monitored continuously to ensure goods are delivered to our warehouses and our retail stores in a timely and cost-efficient manner.

Retail store network – The Group is primarily engaged in the operation of hypermarkets, and our performance depends on profitably developing the trading space of the store network. Prime retail sites will generally remain in demand, and increased competition for these can result in higher future rents.

Mitigating measures:

The predominately leased portfolio is actively monitored by senior management, with openings, refits and closures based on store profitability and cash payback. The Group will continue to invest in new space where its financial criteria are met, and will renew and refurbish its existing portfolio where appropriate.

Reliance on key systems – The Group rely heavily on the continued availability and integrity of its IT systems, which must record and process substantial volume of data and conduct inventory management accurately and quickly. Any significant failure in the IT processes of our retail operations in stores or in our supply chain could impact our ability to trade. The damage or interruption of any of the systems can be due to events that are beyond the control of the Group.

緩解措施:

產品質量和安全是產品於各個階段的生命週期核心要求。本集團參考和協助供應商(其中包括)對衛生和規格的嚴格要求規範。在整個供應鏈中,本集團特別注意對新鮮產品的檢測。在嚴格的分析和審計程式下,店舖會對其他商品進行日常質量檢查。

配送中心及物流:

為提供業務支援,本集團會為倉庫及配送營運作定期檢討。風險包括業務因實物損壞而造成的中斷、存取限制、裝置故障、容量存儲、資訊科技系統故障、低效流程及第三方造成的損害。

緩解措施:

本集團有規劃流程以確保倉庫有足夠的能力應 付未來預計短期及長期的貨品數量。此外,我 們不斷監察服務水準、倉庫處理、入庫物流及 運輸成本以確保貨物準時和以符合成本效益的 方式配送到我們的倉庫及銷售店舖。

銷售店舖網絡-本集團主要從事經營大型超市,業績取決於有利地開發零售銷售空間。優質的銷售地點將維持需求殷切,競爭加劇導致未來租金上調。

緩解措施:

主要租賃協議組合由高級管理人員緊密監察, 店舖開業、裝修和關閉基於店舖的盈利能力和 現金回流。本集團會在達到其財務上的標準 下,將繼續投資新店,並將在適當情況下更新 和翻新其現有組合。

倚賴重要系統一本集團倚重資訊科技的持續可用性及完整性,它必須記錄並處理大量的數據及進行準確快捷的庫存管理。我們店舗或供應鏈內之零售業務之資訊科技程式中的任何重大故障,均可影響我們之交易能力。本集團控制以外之事件可引致任何系統上的損毀或中斷。



管理層討論及分析

Mitigating measures:

System's vulnerability and penetration testing, business continuity plans and back up facilities are in place and are tested regularly to ensure that business interruptions are minimized and data is protected from corruption or unauthorized use. IT risks are also managed through the application of internal policies and change management procedures. Despite having proper procedures in place, the Group cannot fully guarantee our systems are foolproof.

Foreign Exchange and Interest Rate Risks

The Group's retail operations are all based in the PRC and all of our turnover and substantial portion of our expenditure are denominated in Renminbi, the Group is therefore not exposed to significant currency risk in its operations. However, as RMB is not a freely convertible currency, the Group is exposed to foreign currency risk from bank loans and other loans which are denominated in USD. The risk that exchange rate volatility may have an adverse effect on our balance sheet or profit and loss account.

The interest rate for the shareholder loan and other loan is based on LIBOR, our profit and loss account maybe adversely affected by rising interest rates.

Mitigating measures:

CP Lotus operates a centralised treasury function which is responsible for managing its liquidity, interest and foreign currency risks. The Group's treasury function operates under a Board-approved policy. This includes approved counter-party and other limits which are designed to mitigate the Group's exposure to financial risk. However, there can be no guarantee that the Group would be able to compensate or hedge against such adverse effects.

Funding and Liquidity Risks

The Group finances its operations by a combination of funds generated from operating activities, banking facilities and commercial paper. Weak performance could put pressure on free cash flow and credit metrics and affect our ability to borrow or increase our cost of our borrowing. In addition, underperform against plan may result in impairment of asset values.

緩解措施:

本集團具備系統漏洞和滲透測試、業務持續性計劃及備用設施,並定期測試以確保將業務中斷的影響減至最少及防止貪污舞弊或未經授權使用資料。本集團透過內部的制度及應變管理程序以應付訊科技風險。即使本集團已具備相應之控制程序,亦未能完全保證系統萬無一失。

外幣匯兑及息率風險

由於股東貸款及其他貸款息率均以倫敦銀行同業拆息為基礎,我們的損益表可能受息率增加 而帶來不利影響。

緩解措施:

卜蜂蓮花以集中財務職能運作,負責管理其流動性、息率及外匯風險。本集團之財務職能按董事會批准政策運作。此包括批准之交易方及其他上限,以減輕本集團面對之財務風險。然而,概無法保證本集團可彌補或對沖該等不利影響。

資金及流動風險

本集團以主要源自營運業務、銀行及商業票據 融資產生之資金作為其營運資本。業績不符合 預期將構成自由現金流及信用額度之壓力及影 響我們借貸能力或增加借貸成本。此外,業績 不符合預期可能導致資產減值。

管理層討論及分析

Mitigating measures:

The Group has adequate medium and long term financing in place to support its business operations, and the Group's cash position and forecasts are regularly monitored and reported.

People

The Group's continued development relies on the continued service of its senior management and technical personnel, and its ability to attract, retain, develop and motivate the best people with the right capabilities at all levels, failure to do so could limit our ability to succeed.

Mitigating measures:

Group offers competitive compensation packages as well as subsidised training program, professional courses and seminars, and regular on the job training. Remuneration policies and succession planning are subject to periodic benchmarking to ensure they remain appropriate for the Group.

LOOKING FORWARD

China economy has entered into the "new normal" stage of development marked by stable growth. The future focus would be on expanding the total market on a moderate scale while reforming the supply structure and improving the quality and efficiency of the supply system. Domestic demand expansion and consumption upgrade will act as strong support for the future growth of consumer retail industry.

We expect 2018 to be another challenging year but we are looking into the future with confidence. As the Group plans to step up its network expansion, it is very important for us to continue to remain very diligent in the selection of new store location to maintain quality and profitability. The recent acceleration of the business integration of online and offline demonstrates traditional brick and mortar stores are as important as ever and shopping is for many people a pleasurable experience that cannot be replicated online. We will therefore continue to improve our service level. At the same time, it is also important for us to develop different forms to cater for the customers' different and evolving needs. As a results, we are actively looking into the development of smaller sized retail formats. We will continue head office restructuring including streamlining the administrative process to reduce office overheads and headcounts. We are also continuing negotiations with a number of landlords to restructure the rental payment structure. We are optimistic that in the absence of unforeseen circumstances, we can build on the solid foundation created in 2017 and deliver another satisfactory performance in 2018.

緩解措施:

本集團擁有足夠的中期及長期融資以支持其業 務營運,以及本集團定期監察和匯報其現金狀 況及預算。

員工

本集團之持續發展有賴高級管理人員及專業技術人材持續之努力,以及集團吸引、留住、發展員工和激勵優秀的人材的能力,在各階層盡展所長;否則,集團的成功將受到局限。

緩解措施:

集團提供具有競爭力的薪酬福利及培訓計劃津 貼、專業課程和研討會及定期的在職訓練。薪 酬政策和繼承計劃需要定時進行檢討以確保它 們仍然適合本集團。

展望

中國經濟已進入一個穩定增長的「新的正常」發展階段。未來的重點是適度擴大整體市場,同時革新供應結構、提高系統的質素和供應系統的效益。內需擴張和消費升級將成為消費品零售行業未來增長的強大支持。

我們預計二零一八年將會充滿挑戰,但我們對 展望未來正充滿信心。由於本集團計劃進一步 加強網絡擴張,因此,繼續對選擇新店的位置 十分審慎,此對確保品質及提高盈利能力十分 重要。最近線上線下業務整合的加速演示傳統 的實體店與以往一樣重要,購物是讓人們有愉 快的體驗,這是線上購物不可複製的。因此, 我們將繼續提高服務水平。同時,為了滿足顧 客不同的需要,開發不同的業務模式也是非常 重要的。所以我們正在積極研究小型零售業務 的發展。我們將繼續對總部進行重組,包括簡 化行政流程,以減少辦公室管理費用及員工數 量。我們正在與一些業主繼續商討重組租金 之支付結構。我們保持樂觀,在可預見的情況 下,我們可以在二零一七年創造的堅實基礎之 上,在二零一八年再次取得令人滿意的成績。



企業管治報告書

The Company is committed to maintaining the highest standards of corporate governance that properly protect and promote the interests of all shareholders at all times. The Board believes that good corporate governance practice is the cornerstone for a successful business, not only an exercise in compliance.

本公司承諾謹守奉行最高標準之企業管治,以 於任何時間妥善保障及促進全體股東權益。董 事會相信良好的企業管治實踐乃成功企業之基 石,不僅限於執行遵守守則。

CORPORATE GOVERNANCE CODE

The Board regularly reviews the Group's corporate governance guidelines and practices. During the year, the Company has applied the principles and complied with all of the relevant code provisions prescribed in the Corporate Governance Code ("Code Provisions") as set out in Appendix 14 of the Rules Governing the Listing of Securities on The Stock Exchange of Hong Kong Limited (the "Listing Rules").

THE BOARD

The Board is accountable to the shareholders for the leadership and control of the Company and is collectively responsible for promoting the success of the Company and its businesses. The Board decides on corporate strategies and supervises the financial performance, management and organisation on behalf of the shareholders.

The non-executive directors (including the independent non-executive directors) provide advisory, check and balances for effective and constructive contribution to the Board to safeguard interest of the shareholders and the Company as a whole.

The Board delegates the authority and responsibility for implementing day-to-day operations, business strategies and management of the Group's businesses to certain executive directors and senior management and certain specific responsibilities to the Board committees.

Board Composition

As at the date of the annual report, the Board comprises thirteen members, eight are executive directors (including a Chairman, an Executive Chairman and three Vice Chairmen) and five are independent non-executive directors. Detailed biographies of the directors can be found on pages 32 to 36 of this annual report.

On 28 February 2018, Mr. Chan Yiu-Cheong, Ed has resigned as executive director and Vice Chairman.

Chairman and Chief Executive Officer ("CEO")

The roles of Chairman and CEO of the Company are separated and the positions are held by separate individuals with a view to maintain an effective segregation of duties between management of the Board and day-to-day management of the Group's business. There is no financial, business, family or other material/relevant relationship between the Chairman and CEO.

企業管治守則

董事會定期監控本集團之企業管治方針及慣例。於年內,本公司已應用原則及遵守香港聯合交易所有限公司證券上市規則(「上市規則」) 附錄十四所載之《企業管治守則》之所有相關守則條文(「守則條文」)。

董事會

董事會就本公司之領導及監控向股東負責,並 共同負責促進本公司及其業務之成果。董事會 決定有關企業策略及為股東監督財務表現、管 理及組織。

非執行董事(包括獨立非執行董事)向董事會提供意見、核查及制衡,對維護股東和本公司整體的利益作出有效和建設性的貢獻。

董事會委派若干執行董事及高級管理人員權力 及責任處理日常營運事務、業務策略及本集團 之業務管理及若干特定責任予董事委員會。

董事會之組成

於本年報日期,董事會共有十三位成員,當中 八位為執行董事(包括一位主席、一位執行董 事長及三位副董事長)及五位為獨立非執行董 事。董事之履歷詳情載於本年報第32至36頁 內。

於二零一八年二月二十八日,陳耀昌先生已辭 任為執行董事及副董事長。

主席及首席執行官(「首席執行官」)

本公司主席及首席執行官之職務已明確區分,並分別由兩人擔任,以維持識別董事會管理與本集團業務日常管理職務之有效分工。主席與首席執行官概無任何財務、業務、親屬或其他重大/相關之關係。

企業管治報告書

Mr. Soopakij Chearavanont is the Chairman of the Company. He is responsible for overseeing the function of the Board and formulating overall strategies and policies of the Company and providing leadership to the Board so that the Board works efficiently and discharges its responsibilities such that all key and appropriate issues are discussed and addressed in a timely manner.

謝吉人先生為本公司之主席。彼負責監察董事 會之功能及制訂本公司整體策略與政策、領導 董事會使其有效率地工作及履行職責,致使所 有重要及合適之事項可獲董事會適時討論及處 理。

Mr. Weng Hai Xin is the CEO of the Company. He is responsible for the day-to-day management of the C.P. Lotus Group's business within the strategic development plans of the Company overseen by Mr. Li Wen Hai, Executive Chairman of the Company.

翁海鑫先生為本公司之首席執行官,負責按李 聞海先生(執行董事長)監督本公司策略發展計 劃內卜蜂蓮花集團業務之日常管理。

Board and Committee Attendance

board and committee Attendance

The Board held seven meetings in 2017. Details of the attendance of each individual director at Board meetings, committee meetings and general meeting during 2017 are set out below:

董事會及委員會之出席率

董事會於二零一七年舉行七次董事會會議,每 位董事於二零一七年內出席董事會會議、委員 會會議及股東大會之詳情載列如下:

No. of meetings attended/held 出席/舉行會議之數目

Directors	董事	Shareholder 股東大會	Board 董事會	Nomination Committee 提名委員會	Remuneration Committee 薪酬委員會	Audit Committee 審核委員會	Corporate Governance Committee 企業管治委員會
Executive Directors	執行董事						
Mr. Soopakij Chearavanont	謝吉人先生	1/1	4/7	1/1	1/1	-	-
Mr. Li Wen Hai	李聞海先生	1/1	7/7	-	-	-	-
Mr. Narong Chearavanont	謝明欣先生	1/1	5/7	-	-	-	-
Mr. Chan Yiu-Cheong, Ed	陳耀昌先生	0/1	4/7	_	-	-	-
Mr. Michael Ross	羅家順先生	0/1	1/7	_	-	-	-
Mr. Yang Xiaoping	楊小平先生	0/1	0/7	-	-	-	-
Mr. Meth Jiaravanont	謝克俊先生	1/1	4/7	-	-	-	-
Mr. Suphachai Chearavanont	謝鎔仁先生	0/1	1/7	-	-	-	-
Mr. Umroong Sanphasitvong	Umroong Sanphasitvong先生	1/1	7/7	-	1/1	4/4*	2/2
Independent Non-Executive Directors	獨立非執行董事						
Mr. Viroj Sangsnit	Viroj Sangsnit先生	1/1	7/7	1/1	1/1	4/4	2/2
Mr. Songkitti Jaggabatara	Songkitti Jaggabatara先生	1/1	7/7	_	1/1	4/4	_
Mr. Itthaporn Subhawong	Itthaporn Subhawong先生	1/1	7/7	_	-	1/4*	-
Mr. Prasobsook Boondech	Prasobsook Boondech先生	1/1	7/7	-	_	1/4*	2/2
Mr. Cheng Yuk Wo	鄭毓和先生	1/1	7/7	1/1	1/1	4/4	-
No. of meetings	會議數目	1	7	1	1	4	2

^{*} attended on voluntary basis



^{*} 自願參加

企業管治報告書

Messrs. Soopakij Chearavanont, Narong Chearavanont and Suphachai Chearavanont are brothers. They are the cousins of Mr. Meth Jiaravanont. Mr. Michael Ross is the brother-inlaw of Messrs. Soopakij Chearavanont, Narong Chearavanont and Suphachai Chearavanont and cousin-in-law of Mr. Meth Jiaravanont. Save as disclosed above, there are no family relationships among members of the Board and between the Chairman and the CEO.

謝吉人先生、謝明欣先生及謝鎔仁先生乃兄弟之關係。彼等乃謝克俊先生之堂弟。羅家順先生乃謝吉人先生、謝明欣先生及謝鎔仁先生之姐夫及謝克俊先生之堂妹夫。除以上披露者外,其他董事會成員之間及主席與首席執行官之間概無任何親屬關係。

Continuous Professional Development

The individual training record of each director of the Company was received for the year ended 31 December 2017. Messrs. Soopakij Chearavanont, Li Wen Hai, Narong Chearavanont, Chan Yiu-Cheong, Ed, Michael Ross, Meth Jiaravanont, Umroong Sanphasitvong, Viroj Sangsnit, Songkitti Jaggabatara, Itthaporn Subhawong, Prasobsook Boondech and Cheng Yuk Wo participated in continuous professional development by attending seminar relevant to business or directors' duties and responsibilities. Messrs. Yang Xiaoping and Suphachai Chearavanont participated in continuous professional development by reading materials.

Securities Transactions by Directors/Officers

The Company has adopted the Model Code for Securities Transactions by Directors of Listed Issuers as set out in Appendix 10 of the Listing Rules (the "Model Code") as the code of conduct regarding securities transactions by directors. Having made specific enquiry of all directors, they confirmed that they have fully complied with the required standards as set out in the Model Code. Officers/employees deemed to be in possession of unpublished price-sensitive or confidential information in relation to the Company or its shares are prohibited from dealing in securities of the Company in accordance with written guidelines.

Appointment, Re-election and Removal

There was no appointment of directors during the year.

All newly appointed directors shall be briefed by the Company's lawyers about their duties and obligations as a director of a listed company in Hong Kong.

The executive directors are not appointed for a specific term. The independent non-executive directors are appointed for a term of one year, which is renewable. All of the directors are subject to retirement by rotation and re-election by shareholders at general meetings of the Company, in accordance with the Articles of Association of the Company (the "Articles").

Directors who are appointed by the Board must retire at the next following general meeting/annual general meeting after their appointment, but they are eligible for re-election at that general meeting, and such election is separate from the normal retirement of directors by rotation. According to the Articles, at least one-third of the directors who have served the longest on the Board from last re-election are required to retire by rotation at each annual general meeting. The retiring directors are eligible for re-election at the same annual general meeting.

持續專業發展

本公司已收到每位董事截至二零一七年十二月三十一日止年度之培訓記錄。謝吉人先生、李聞海先生、謝明欣先生、陳耀昌先生、羅家順先生、謝克俊先生、Umroong Sanphasitvong先生、Viroj Sangsnit先生、Songkitti Jaggabatara先生、Itthaporn Subhawong先生、Prasobsook Boondech先生及鄭毓和先生透過出席與業務或董事職責相關之研討會參與持續專業發展。楊小平先生及謝鎔仁先生透過閱讀相關資料參與持續專業發展。

董事/高級職員之證券交易活動

本公司已採納上市規則附錄十《上市發行人董事進行證券交易的標準守則》(「標準守則」)有 為董事證券交易行為之操守守則。經向所標準 事作出明確查詢後,彼等確認已完全遵守標準 守則所規定之標準。被視為擁有有關本公司司 其股份之未公佈的股價敏感或保密資料本公司 設券進行交易。

委任、重選及罷免

於年內,概無董事委任。

任何新委任之董事將獲本公司之律師概述彼等 作為香港上市公司董事之職責。

執行董事並無固定任期。獨立非執行董事之任 期為一年(可續任)。所有董事須根據本公司之 組織章程細則(「細則」)輸席告退及於本公司之 股東大會上膺選連任。

獲董事會委任之董事,須在接受委任後的首個股東大會/股東週年大會上退任,但可於該股東大會上膺選連任及該重選並不計入一般董事之輪席告退。根據細則,最少三分之一董事,自彼等上次重選起於董事會之任期最長者,須於每屆股東週年大會上輪席告退。退任董事亦可於同一股東週年大會上膺選連任。

企業管治報告書

BOARD AND OTHER COMMITTEES

Audit Committee

The Audit Committee consists of three independent non-executive directors of the Company, Messrs. Cheng Yuk Wo (Chairman), Viroj Sangsnit and Songkitti Jaggabatara with the purpose of monitoring the integrity of the Group's financial statements and providing assurance to the Board that the financial statements comply with accounting standards, stock exchange and legal requirements in relation to financial reporting. The Audit Committee met twice in 2017 to review work done by external auditors, review financial position, oversees financial reporting system, review the effectiveness of the risk management and internal control systems and procedures. The Audit Committee receives updates from Internal Audit and has dialogue with senior management on their control responsibilities. The written terms of reference of the Audit Committee is posted on the Company's website.

During the year under review, the remuneration paid/payable to the Group's external auditors, Messrs. KPMG is set out as follows:

董事委員會

審核委員會

審核委員會由本公司三位獨立非執行董事:鄭毓和先生(主席)、Viroj Sangsnit先生生 Songkitti Jaggabatara先生組成,以監察 題財務報表之完整性及向董事會提供保保 跨與財務報告有關之會計準則及聯交行兩以 律要求。審核委員會於二零一七年舉行兩次財 議,並審閱外聘核數師之工作報告、審閱財務報告系統、風險管理及次 控系統的有效性與內部監控程序。審核委員會 收取內部審計部門之更新並與高級管理人 對被不公司之網站。

於回顧年度內,本集團已付/應付外聘核數師-畢馬威會計師事務所之酬金載列如下:

Fee Paid/Payable 已付/應付費用 2017 二零一七年 (RMB'000) (人民幣千元)

Audit Services
Other Services


審計服務 其他服務 3,450 265

Remuneration Committee

The Remuneration Committee consists of three independent non-executive directors of the Company, Messrs. Cheng Yuk Wo (Chairman), Viroj Sangsnit and Songkitti Jaggabatara and two executive directors of the Company, Messrs. Soopakij Chearavanont and Umroong Sanphasitvong. The main roles and responsibilities of the Remuneration Committee are set out by the Board with clearly defined written terms of reference posted on the Company's website. The Remuneration Committee is responsible for the formulation of the Group's remuneration policies and for the approval of remuneration packages for all directors except that its members do not participate in the determination of his own remuneration. The Remuneration Committee determines the remuneration of executive directors and senior management, including benefits in kind, fees, salaries, allowances, bonuses, incentive payment, share option, pension right and compensation payment (including any compensation payable for loss or termination of their office or appointment etc). The determination of the Remuneration Committee was made in consultation with and taking recommendations from the Chairman of the Board and other advisers as appropriate with reference to the performance of the directors during the year and was submitted for endorsement by the Board. The Remuneration Committee met once in 2017 to discharge its duties. Details of the directors' emoluments are set out in Note 6 to the financial statements.

薪酬委員會

薪酬委員會由本公司三位獨立非執行董 事:鄭毓和先生(主席)、Viroj Sangsnit先 生及Songkitti Jaggabatara先生,及本公 司兩位執行董事:謝吉人先生與Umroong Sanphasitvong先生組成。薪酬委員會之職權 由董事會釐定及職權範圍已載於本公司之網 站。薪酬委員會負責釐定本集團之薪酬政策及 批准所有董事之薪酬待遇,惟其成員不可參與 釐定其各自之薪酬。薪酬委員會釐定執行董事 及高級管理人員之薪酬,包括非現金利益、費 用、薪金、津貼、花紅、獎金、購股權、退休 金權利及賠償金額(包括喪失或終止職務或委 任之任何應付賠償等)。薪酬委員會之決定乃 參考董事於年內之表現並諮詢及採納董事會主 席及其他顧問之意見(如適用),並提呈董事會 批准。薪酬委員會於二零一七年舉行一次會議 以履行其職責。董事薪酬詳情載於財務報表附 註6。



企業管治報告書

Nomination Committee

The Nomination Committee consists of one executive director of the Company, Mr. Soopakij Chearavanont (Chairman) and two independent non-executive directors of the Company, Messrs. Viroj Sangsnit and Cheng Yuk Wo. The main roles and responsibilities of the Nomination Committee include determining and reviewing the nomination policy and Board diversity policy, making recommendations to the structure, size and composition of the Board at least annually, the appointment and re-appointment of the directors and identify their suitabilities and to access the independence of the independent non-executive directors. The Nomination Committee met once in 2017 to discharge its duties, including review the Board composition, assess the independency of independent non-executive directors under the guidelines of the Listing Rules and review of the Board diversity policy and terms of reference. The written terms of reference of the Nomination Committee is posted on the Company's website.

Corporate Governance Committee

The Corporate Governance Committee consists of two independent non-executive directors of the Company, Messrs. Prasobsook Boondech (Chairman) and Viroj Sangsnit and one executive director of the Company, Mr. Umroong Sanphasitvong. The main roles and responsibilities of the Corporate Governance Committee include reviewing the Company's corporate governance policies and practices, review and monitor the training and continuous professional development of directors, the Company's policies and practices on compliance with legal and regulatory requirements, the compliance of the Model Code and written employee guidelines, and the compliance with the Code Provisions. The Corporate Governance Committee met twice in 2017 to discharge the aforesaid duties. The written terms of reference of the Corporate Governance Committee is posted on the Company's website.

SUMMARY OF BOARD DIVERSITY POLICY

According to the Board diversity policy of the Company, selection of candidates will be based on a range of diversity perspectives, including but not limited to, gender, age, culture and educational background, ethnicity, professional experience, skills, knowledge and length of service in the Company etc. The ultimate decision will be based on merit and contribution that the selected candidates will bring to the Board. Steady progress was made on achieving those objectives.

提名委員會

企業管治委員會

董事會多元化政策概要

根據本公司之董事會多元化政策,揀選候選人將根據一系列多元化觀點,包括但不限於,性別、年齡、文化及教育背景、種族、專業經驗、技能、知識及於本公司之服務年期。最終決定取決於揀選之候選人將為董事會帶來之優勢及貢獻。達標之進度平穩。



企業管治報告書

INTERNAL CONTROL, RISK MANAGEMENT AND FINANCIAL REPORTING

內部監控、風險管理及財務報告

The Board is responsible for managing business and operational risks and maintaining proper and effective systems of risk management and internal controls to safeguard the shareholders' investment and the Group's assets against unauthorized use or disposition. The Board acknowledges it is responsible for the risk management and internal control systems and review of the effectiveness, and has through the Audit Committee conducted a review of the effectiveness of the risk management and internal control systems of the Company and its subsidiaries. The Group has adopted comprehensive procedures with duly assigned levels of authority in areas of financial, operational controls, and risk management to ensure that its assets and resources remain secure at all times.

The Audit Committee is responsible for, through dialogue with management and the use of risk management and internal audit functions, reviewing the effectiveness of the risk management and internal control systems annually and reporting to the Board any significant risks and issues.

審核委員會負責透過與管理層之對話,及履行其風險管理及內部審核職能,以每年度檢討風險管理及內部監控系統之成效並向董事會匯報任何重大風險及問題。

The risk management function is responsible for analyzing possible risks that may affect the Group's business operations and finding measures to eliminate, prevent and control risks. The Group has invested in distribution centers and information technology systems such as the store management system and the distribution center system. Information technology has played a major role in assisting the Group to achieve higher efficiency in data storage and analysis. Any error or problem in the information technology systems may affect the Group's ability to manage store operation on a normal basis and negatively affect the Group's operation performance.

風險管理職能負責分析可能影響本集團業務營 運之潛在風險及找出消除、預防及監控風險之 措施。本集團已投資於配送中心及資訊科技系統,如店舖管理系統及配送中心系統。資訊科 技對本集團達到更高之數據儲存及分析效率有 極大幫助。任何資訊科技系統之錯誤或問營率 可能會影響本集團於日常運作中管理店舖營運 之能力,並對本集團之營運表現造成負面影響。

The internal audit department is fully independent of business operations. It has full and complete access to any of the Group's records, physical properties and personnel relevant to a review. Deriving its authority from the Audit Committee, the internal audit department reports administratively to the CEO and functionally to the Audit Committee.

內部審核部門完全獨立於業務營運。其可全面 而完整地接觸任何與檢討工作有關之本集團記 錄、實物財產及人員。該部門之權力由審核委 員會界定,在行政方面向首席執行官匯報及在 職能方面向審核委員會匯報。

The Group developed the "Enterprise Risk Management System" in 2016 as an on-going process for increasing the efficiency in identifying, evaluating and managing the significant risks associated with the business of the Group, which alerts any such risk to the management team and prevent significant financial or operating losses to the Group. The System has designated responsible personnel of the relevant business unit to identify, assess, manage relevant risks with respect to material control areas including financial, operational and compliance and execute mitigation measures accordingly. Results of risk evaluation are reported to the Audit Committee semi-annually through risk management function which continuously oversees the effectiveness of the risk management system and ensures that the relevant control measures are properly implemented within prescribed timeline. A risk management policy which sets out the framework, guideline, procedures and action plans was adopted by the Board as recommended by the Audit Committee.

企業管治報告書

During the year 2017, the Group engaged an external professional firm which expertized in inventory physical count process to provide an independent transparency, accuracy and time efficiency of store inventory physical count management to the Group. The firm further provided analysis and suggestion the effectiveness of inventory management prevention risk in the stores to the Group.

The internal audit function of the Group carried out internal control review on a regular basis on the internal control procedures to ensure individual continuing connected transactions are conducted in accordance with the pricing policies or applicable mechanism under the relevant framework agreements. The internal audit function is also responsible for evaluating the effectiveness of procedures in relation to risk management and internal control systems and submits the reports on its findings to the Audit Committee annually. The Board regularly receives and reviews monthly updates to undergo overall assessment of the Company's business performance.

The Audit Committee provides independent review on the effectiveness of the risk management and internal control systems of the Group and makes appropriate recommendation to the Board. The Board then reviews the internal audit report and approves applicable policies and procedures designed by the management. The Board believes that the existing risk management and internal control systems are adequate and effective. The Board is satisfied with the adequacy of the resources, qualification and experience of staff of the Group's accounting and financial reporting function and their training schemes and budget upon its review.

The objective of operation audit is to provide an independent and objective evaluation of the quality and effectiveness of store operations including risk management and internal controls established by the management. Each store goes through a detailed monthly inspection of key operating activities such as cash flow, received goods, claims and payments. Storewide physical counts are carried out at least once each year. The operation audit department reports to the Chief Financial Officer.

The Board acknowledges its responsibility for the preparation of financial statements which give a true and fair view of the Group's state of affairs. The Directors are not aware of any material uncertainties relating to events or conditions that may cast significant doubt upon the Group's ability to continue as a going concern.

The statement of the auditor of the Company about responsibilities on the financial statement of the Group is set out in the Independent Auditor's Report section on page 60 to 62 of the annual report.

Regarding the procedures and internal control for the handling and dissemination of inside information, the Company is aware of and has complied with its disclosure obligations under the Listing Rules and Part XIVA of the Securities and Futures Ordinance (the "Disclosure of Inside Information") through establishing internal procedures to ensure inside information is escalated to the senior level and disseminated as soon as possible. Any information required to be disclosed under Rule 13.09 of the Listing Rules and/or the Disclosure of Inside Information would be announced timely.

於二零一七年,本集團聘請外部庫存盤點專業 機構提供盤點服務,盤點專業機構是向集團提 供獨立且具透明度、準確性及有效率的店舖庫 存實物盤點管理。該機構以及進一步對庫存管 理的有效性提供分析和建議及預防本集團有可 能出現的風險。

本集團之內部審核職能已定期進行內部監控審查及審查內部監控程序,以確保個別持續關連交易已按照有關框架協議的定價政策或適用的機制進行。內部審核職能負責評估風險管理和內部監控制度的有效性,並每年向審核委員會提交其調查結果報告。董事會定期收到並審閱每月更新,來對本公司業績表現進行全面評估。

審核委員會對本集團風險管理和內部監控制度的有效性進行獨立審查,並向董事會提出合適的建議。董事會負責審核內部審核報告內部監控制度可以與關於,現有的風險管理及內部監控制度充分而且有效。董事會已審核本集團會計及財務報告制度的資源、資格及經驗以及彼等的培制方案及預算,並對上述的充足性感到滿意。

營運審核之目的乃對店舗營運之質素及效率 提供獨立客觀之評估,包括管理層訂立之風險 管理及內部監控措施。每家店舗之主要營運活 動,如現金流動、收取貨品、索償及付款,均 須每月進行詳盡檢查。全店實地盤點於每年至 少進行一次。營運審核部門向首席財務長匯報。

董事會確認負責編製旨在能真實及公平地反映本集團業務狀況之財務報表。董事並不知悉任何關於事件或情況之重大不明朗因素而可對本集團之持續經營能力構成重大疑問。

本公司核數師關於本集團財務報表責任之聲明 載於年報第60至62頁之獨立核數師報書告中。

就處理及發佈內幕消息之程序及內部監控方面,本公司透過內部程序確保內幕消息盡快傳遞到高層及盡快傳達,本公司已知悉及已符合其於上市規則以及證券及期貨條例第XIVA部(「披露內幕消息」)項下之披露責任。而任何須根據上市規則第13.09條及/或披露內幕消息規定予以披露之資料適時作出公佈。

企業管治報告書

SHAREHOLDERS' RIGHTS

Pursuant to Article 72 and 73 of the Articles, general meetings can be convened on the written requisition of any two members of the Company deposited at the registered office specifying the objects of the meeting and signed by the requisitionists.

Any extraordinary general meeting called for the passing of a special resolution shall be called by notice in writing of not less than a period which is the longer of twenty-one days and ten clear business days, and any other extraordinary general meeting shall be called by notice in writing of not less than a period which is the longer of fourteen days and ten clear business days. The notice shall be exclusive of the day on which it is served or deemed to be served and of the day for which it is given, and shall specify the place, the day and the hour of meeting and, in case of special business (as defined in Article 75 of the Articles), particulars of the resolutions to be considered at the meeting, and shall be given in manner hereinafter mentioned or in such other manner, if any, as may be prescribed by the Company in general meeting to such persons as are, under these Articles, entitled to receive such notices from the Company provided that a meeting of the Company notwithstanding that it is called by shorter notice than that specified in this Article be deemed to have been duly called if it is so agreed by a majority in number of the members having a right to attend and vote at the meeting, being a majority together holding not less than ninety-five per cent in nominal value of the shares giving that right.

Shareholders' enquiries put to the Board or any proposals to be put forward at general meetings can be emailed to contact@cplotuscorp.com or by mail to:

C.P. Lotus Corporation 21/F., Far East Finance Centre 16 Harcourt Road, Hong Kong


股東權利

根據細則第72及73條,本公司之任何兩名股東可以書面申請召開股東大會,並須於説明會議目的之書面申請上簽署及交至註冊辦事處。

任何涌過一項特別決議案之股東特別大會須發 出不少於二十一日及十個完整營業日(以較長 期間者為準)之書面湧告,及任何其他股東特 別大會須發出不少於十四日及十個完整營業日 (以較長期間者為準)之書面通告。通告並不包 括送達或被視為送達之日期及不包括發出日 期,並應説明會議的地點、日期及時間,並在 特別業務(按細則第75條之定義)之情況下, 説明會議上將考慮的決議案之明細,並應按細 則指明或以本公司在股東大會上規定的其他 方式(如有),向根據細則有權收到本公司通 告之人士發出,惟本公司會議,即使以較細則 所規定的通知期短通告召開, 倘獲有權與會並 在會上投票表決的大多數股東贊成,大多數乃 指持有不少於授予該表決權的股份面值百分之 九十五,會議被視作適當召開。

股東向董事會提出查詢或在股東大會提出任何 建議,可電郵至contact@cplotuscorp.com或 郵寄至:

卜蜂蓮花有限公司 香港夏慤道十六號 遠東金融中心二十一樓



企業管治報告書

COMMUNICATIONS WITH SHAREHOLDERS AND INVESTORS

Effective communication with shareholders and investors and the provision of high standards of disclosure and financial transparency have always been one of the Group's priorities. A number of formal communication channels are available to shareholders for the performance of the Group including annual and interim report, press release and announcements. Annual general meeting and other general meetings provide a useful opportunity for the Board to maintain a constructive dialogue with our shareholders.

The Group is committed to maintain continuing open dialogue with institutional investors and analysts as a mean of developing their understanding of our strategy, operations, management and plans and raising any issues they may have and provide the Group with valuable feedbacks and insights.

The Company has its company website http://www.cplotuscorp.com which provides additional channel for shareholders and interested parties to access the Group's information.

CONSTITUTIONAL DOCUMENTS

There is no significant change in the Company's constitutional documents during the year ended 31 December 2017.

與股東及投資者之溝涌

與股東及投資者之有效溝通及提供高水平之披 露與財務透明度乃本集團一貫重點之一。若干 正式之溝涌渠道可讓股東掌握本集團之表現, 包括年度及中期報告、新聞稿及公告。股東週 年大會及其他股東大會為董事會與股東提供建 設性交流之有效機會。

本集團致力與機構投資者及分析員維持持續開 放交流讓彼等對本集團之策略、營運、管理及 計劃作進一步了解,並為彼等提出任何意見及 為本集團提供寶貴信息及灼見之平台。

本公司之網站為http://www.cplotuscorp.com, 提供額外渠道使股東及有興趣人士獲取本集團 之資料。

組織章程文件

於截至二零一七年十二月三十一日止之年度 內,本公司之組織章程文件概無重大變更。



董事履歷詳情

Mr. Soopakij Chearavanont, aged 54, is Executive Director and Chairman of the Company and has been an Executive Director since 2000. Mr. Chearavanont has been a member of the Remuneration Committee of the Company and the Chairman of the Nomination Committee of the Company since 1 April 2012. He obtained a Bachelor of Science degree in the College of Business and Public Administration of New York University, USA and has extensive multinational investment and management experience in various industries. Mr. Chearavanont is an executive director and Vice Chairman of C.P. Pokphand Co. Ltd., a non-executive director and the Chairman of Chia Tai Enterprises International Limited which are companies listed on the Main Board of The Stock Exchange of Hong Kong Limited. He is also a non-executive director of Ping An Insurance (Group) Company of China, Ltd., a company listed on the Main Board of The Stock Exchange of Hong Kong Limited and the Shanghai Stock Exchange. Mr. Chearavanont is a director of True Corporation Public Company Limited and CP ALL Public Company Limited, all of which are listed on The Stock Exchange of Thailand. He is also the Chairman of True Visions Public Company Limited and the Chairman of Charoen Pokphand Group Company Limited. Mr. Chearavanont was previously a director of Siam Makro Public Company Limited (a company listed on The Stock Exchange of Thailand).

Mr. Li Wen Hai, aged 60, has been an Executive Director of the Company since September 2006. He was re-designated as Vice Chairman of the Company with effect from 18 April 2008 and redesignated as Senior Vice Chairman and Chief Executive Officer of the Company with effect from 22 October 2013. He ceased to be Senior Vice Chairman and Chief Executive Officer and was redesignated as Executive Chairman of the Company with effect from 1 December 2015. Mr. Li obtained a Master degree in Business Administration from Huazhong Normal University, PRC and is a senior economist. He has extensive experience in retail business.

Mr. Narong Chearavanont, aged 53, has been an Executive Director of the Company since 2001. He was re-designated as Vice Chairman of the Company in September 2006. He obtained a Bachelor of Science degree in Business Administration from New York University, USA, Certificate of Advance Management Program in Transforming Proven Leaders into Global Executives from Harvard Business School, Harvard University, USA and an Honorary Doctorate degree of Business Administration from Ramkamhaeng University, Thailand. Mr. Chearavanont has extensive experience in the retail and trading industries. He is a director of True Corporation Public Company Limited, CP ALL Public Company Limited and Siam Makro Public Company Limited, all of which are listed on The Stock Exchange of Thailand.

謝吉人先生,54歲,為本公司之執行董事及 主席及白二零零零年出任為執行董事。謝先 生自二零一二年四月一日為本公司之薪酬委 員會成員及本公司之提名委員會主席。彼持 有美國紐約大學商業及公共管理學院之理學 士學位,並擁有跨國性投資及管理不同行業 之資深經驗。謝先生現為卜蜂國際有限公司 之執行董事及副董事長、正大企業國際有限 公司之非執行董事及董事長(兩家均為香港 聯合交易所有限公司主板上市之公司)。彼亦 為中國平安保險(集團)股份有限公司之非執 行董事(一家於香港聯合交易所有限公司主 板及上海證券交易所上市之公司)。謝先生為 True Corporation Public Company Limited 及 CP ALL Public Company Limited 之董事 (所有均為泰國證券交易所上市之公司)。彼亦 為 True Visions Public Company Limited 及 Charoen Pokphand Group Company Limited 之主席。謝先生曾擔任 Siam Makro Public Company Limited(一家在泰國證券交易所上 市的公司)的董事。

李聞海先生,60歲,自二零零六年九月出任為不公司之執行董事。彼於二零零八年四月日十日調任為本公司之副董事長及於二零一三人司之副董事長及於二零一三人軍執行官。彼於二零一五年十二月一日官職,一十二十首。 在本公司之資深副董事長兼首席執行官範 任本公司之資深副董事長,並則 任本執行董事長。李先生乃中國華中師範 任為管理系之碩士研究生及高級經濟師。 有零售業務之資深經驗。

謝明欣先生,53歲,自二零零一年出任為本公司之執行董事。彼於二零零六年九月調任為本公司之副董事長。彼持有美國紐約大學工商管理系之理學士學位、美國哈佛大學哈佛商學院進階管理證書(Certificate of Advance Management Program in Transforming Proven Leaders into Global Executives)及泰國Ramkamhaeng University工商管理系之榮譽博士學位。謝先生擁有零售及貿易業務之資深經驗。彼為True Corporation Public Company Limited及Siam Makro Public Company Limited及Siam Makro Public Company Limited之董事(所有均為泰國證券交易所上市之公司)。

董事履歷詳情

Mr. Chan Yiu-Cheong, Ed, aged 55, was an Executive Director and Vice Chairman of the Company from 1 April 2012 to 28 February 2018. He obtained a Bachelor degree from the University of Chicago, USA and a Master degree from the Sloan School of Management, Massachusetts Institute of Technology, USA. Mr. Chan was a Regional Director North Asia of the Diary Farm Group and a director of Dairy Farm Management Services Limited from November 2001 to November 2006. He was the President and Chief Executive Officer of Walmart China from November 2006 to October 2011. Mr. Chan has ceased to be a Vice Chairman of Charoen Pokphand Group Company Limited. He is also a non-executive director of Treasury Wine Estates Limited, a company listed on the Australian Securities Exchange and independent non-executive director of Link Real Estate Investment Trust, which is listed on the Main Board of The Stock Exchange of Hong Kong Limited. Mr. Chan is also an independent non-executive director of Yum China Holdings, Inc., which is listed on the New York Stock Exchange.

Mr. Michael Ross, aged 53, has been an Executive Director of the Company since September 2006. He was re-designated as Executive Vice Chairman of the Company with effect from 1 May 2008 and ceased to hold such position with effect from 1 September 2010. Mr. Ross has been re-designated as Vice Chairman of the Company with effect from 1 January 2012. He obtained a Master degree in Science from University of Salford, United Kingdom and a Bachelor degree in Hospitality Management from The Hong Kong Polytechnic University, Hong Kong. He completed an Executive Program at the Kennedy School of Government of Harvard University in USA in 2009. He has extensive experience in retail business. Since joining Lotus Supercenter in 1999, he had served in major key positions in Business Development, Operations and Merchandising. During this period, Mr. Ross had also served as Regional President in Southern Region & Eastern Region of Lotus. Mr. Ross has been a member of the Chinese People's Political Consultative Conference (CPPCC) Shanghai Pudong New Area Committee since June 2013.

Mr. Yang Xiaoping, aged 54, has been an Executive Director of the Company since April 2000. He was re-designated as Vice Chairman of the Company with effect from 14 May 2007 and ceased to hold such position with effect from 1 September 2010. Mr. Yang was redesignated as Vice Chairman of the Company with effect from 1 January 2012. He has more than 20 years' of extensive experience in the international trading and investment in the PRC and has good contact with central, provincial and municipal governors. Mr. Yang is a non-executive director of Ping An Insurance (Group) Company of China, Ltd. (a company listed on the Main Board of The Stock Exchange of Hong Kong Limited and the Shanghai Stock Exchange), CITIC Limited (a company listed on the Main Board of The Stock Exchange of Hong Kong Limited), and Tianjin Binhai Teda Logistics (Group) Corporation Limited (a company listed on the GEM Board of The Stock Exchange of Hong Kong Limited).

陳耀昌先生,55歲,自二零一二年四月一日至二零一八年二月二十八日出任為本公司之執行董事及副董事長。彼持有美國芝加哥士學位。陳先生於二零零一年十一月至二零零六年十一月期間曾為牛奶公司集團北亞區董事。彼於二零零六年十一月至二零一一年十月曾為沃爾瑪中國之總裁兼首席執行官。陳先生不再擔任Charoen Pokphand Group Company Limited之副董事長。彼亦為Treasury Wine Estates Limited (一家於澳洲證券交易所上市之公司)之非執行董事及領展房地產投資信託基金(於香港聯合交易所有限公司主板上市)之獨立非執行董事。彼亦為 Yum China Holdings, Inc. (於紐約證券交易所上市)之獨立非執行董事。



董事履歷詳情

Mr. Meth Jiaravanont, aged 59, has been an Executive Director of the Company since 2005. He obtained a Bachelor of Arts degree in Economics from Occidental College, California, USA and a Master degree in Business Administration from New York University, USA. Mr. Jiaravanont has extensive experience in investment, finance, banking and strategic business development in Asia and USA. He is currently a non-executive director of C.P. Pokphand Co. Ltd., a company listed on the Main Board of The Stock Exchange of Hong Kong Limited. He is currently also the Senior Executive Assistant to the Chairman-Finance of Charoen Pokphand Group Company Limited and a director of CPPC Public Company Limited.

Mr. Suphachai Chearavanont, aged 51, has been an Executive Director of the Company since 2000. He obtained a Bachelor of Science degree in Business Administration from Boston University in USA, majoring in Financial Management. Mr. Chearavanont has extensive experience in the telecommunication and broadcasting industries. He is an executive director of C.P. Pokphand Co. Ltd., a company listed on the Main Board of The Stock Exchange of Hong Kong Limited, a director, President and Chief Executive Officer of True Corporation Public Company Limited which is listed on The Stock Exchange of Thailand. Mr. Chearavanont is also a director and Chief Executive Officer of True Visions Public Company Limited and True Move Company Limited. He is also the Chief Executive Officer of Charoen Pokphand Group Company Limited. Mr. Chearavanont was previously a director of Siam Makro Public Company Limited (a company listed on The Stock Exchange of Thailand).

Mr. Umroong Sanphasitvong, aged 65, has been an Executive Director of the Company since 2005. He was appointed as a member of the Remuneration Committee and Corporate Governance Committee of the Company in December 2006 and August 2016, respectively. He obtained a Bachelor and a Master degree in Accounting from Thammasat University, Thailand and has extensive experience in financial management. Mr. Sanphasitvong is currently a director of True Corporation Public Company Limited, CP ALL Public Company Limited and Siam Makro Public Company Limited, all of which are listed on The Stock Exchange of Thailand, and of CPPC Public Company Limited. He is also the Deputy Group Chief Financial Officer of Charoen Pokphand Group Company Limited.

謝克俊先生,59歲,自二零零五年出任為本公司之執行董事。彼持有美國加州Occidental College之經濟學文學士學位及美國紐約大學工商管理碩士學位。謝先生擁有於亞洲及美國之投資、金融、銀行及策略性業務發展之資深經驗。彼現為卜蜂國際有限公司(一家於香港聯合交易所有限公司主板上市之公司)之非執行董事。彼現亦為Charoen Pokphand Group Company Limited之董事長(財務)資深執行助理及CPPC Public Company Limited之董事。

謝鎔仁先生,51歲,自二零零零年出任為本公司之執行董事。彼持有美國波士頓大學。 商管理系之理學士學位,並主修金融管理。謝 先生擁有電訊及廣播業務之資深經驗。彼現 為卜蜂國際有限公司(一家於香港聯合交易所 有限公司主板上市之公司)之執行董事及True Corporation Public Company Limited(於泰 國證券交易所上市之公司)之董事及總裁兼 首席執行官。謝先生亦為True Visions Public Company Limited及True Move Company Limited之董事及首席執行官。彼亦為Charoen Pokphand Group Company Limited之首席 執行官。謝先生曾擔任Siam Makro Public Company Limited(一家在泰國證券交易所上 市的公司)的董事。

Umroong Sanphasitvong先生,65歲,自二零零五年出任為本公司之執行董事,並分別於二零零六年十二月及二零一六年八月獲委任為本公司之薪酬委員會及企業管治委員會成員。彼持有泰國 Thammasat University會計系之學士及碩士學位,擁有金融管理之資深經驗。Sanphasitvong先生現為True Corporation Public Company Limited、CP ALL Public Company Limited、Siam Makro Public Company Limited(所有均為泰國證券交易所上市之公司)及CPPC Public Company Limited之董事。彼亦為Charoen Pokphand Group Company Limited之集團副首席財務長。

董事履歷詳情

Mr. Viroj Sangsnit, aged 82, has been an Independent Non-Executive Director of the Company and a member of Audit Committee of the Company since 1999. He is also a member of Remuneration Committee of the Company. He was appointed as a member of Nomination Committee and Corporate Governance Committee of the Company with effect from 1 April 2012 and 20 August 2016 respectively. Mr. Sangsnit was the Deputy Minister of Transport from 1991 to 1992 and the Deputy of Minister of Defense in 1996 in Thailand.

Mr. Songkitti Jaggabatara, aged 67, has been an Independent Non-Executive Director and a member of the Audit Committee and the Remuneration Committee of the Company since 1 April 2012. He obtained a Bachelor of Science degree from the Chulachomklao Royal Military Academy, Thailand and graduated from National Defence College of Thailand. Mr. Jaggabatara served in the Royal Thai Armed Forces for 39 years and was appointed as Chief of Defence Forces of the Royal Thai Armed Forces in 2008. He retired from the Royal Thai Armed Forces on 30 September 2011. Mr. Jaggabatara is currently an Advisor to Kasetphand Industry Co., Ltd., a subsidiary of Charoen Pokphand Group Company Limited.

Mr. Itthaporn Subhawong, aged 66, has been an Independent Non-Executive Director of the Company since 31 December 2012. He graduated from National Defence College of Thailand. Mr. Subhawong served in the Royal Thai Air Force ("RTAF") for 37 years and was appointed as Air Chief Marshal of the RTAF in 2007. He was appointed the 21st Commander-in-Chief of the RTAF on 1 October 2008. Mr. Subhawong retired as Commander-in-Chief of the RTAF on 30 September 2012.

Mr. Prasobsook Boondech, aged 72, has been an Independent Non-Executive Director of the Company since 31 December 2012. He was appointed as the Chairman of the Corporate Governance Committee with effect from 20 August 2016. He has been an independent director of CP ALL Public Company Limited (a company listed on The Stock Exchange of Thailand). He obtained a Bachelor of Laws degree from Thammasat University, Thailand. Mr. Boondech was admitted as Barrister-at-Law, Institute of Legal Education, Thai Bar Association, Thailand in 1967 and Barrister-at-Law, Lincoln's Inn, England in 1972. He has extensive experience in the legal field and is a lecturer on Family Law, Faculty of Law, Chulalongkorn University and Institute of Legal Education, Thailard Association, Thailand. Mr. Boondech was the President of the Senate of Thailand from 2008 to 2011.

Viroj Sangsnit先生,82歲,自一九九九年出 任為本公司之獨立非執行董事及本公司之審 核委員會成員。彼亦為本公司之薪酬委員會 成員。彼分別於二零一二年四月一日及二零 一六年八月二十日獲委任為提名委員會及企業 管治委員會之成員。Sangsnit先生於一九九一 至一九九二年出任泰國運輸部副部長及於 一九九六年出任泰國國防部副部長。

Itthaporn Subhawong先生,66歲,自二零一二年十二月三十一日出任為本公司之獨立非執行董事。彼畢業於泰國National Defence College。Subhawong先生於Royal Thai Air Force (「RTAF」)服役37年,並於二零零七年獲委任為RTAF之空軍上將。彼於二零零八年十月一日獲委任為RTAF之第二十一任總司令。Subhawong先生於二零一二年九月三十日退任RTAF之總司令一職。

Prasobsook Boondech先生,72歳,自二 零一二年十二月三十一日出任為本公司之 獨立非執行董事。於二零一六年八月二十日 獲委任為企業管治委員會主席。彼亦為CP ALL Public Company Limited(一家在泰國 證券交易所上市的公司)之獨立董事。彼持 有泰國Thammasat University法律系之學士 學位。Boondech先生於一九六七年認許為 泰國Institute of Legal Education, Thai Bar Association之大律師及於一九七二年認許為英 國Lincoln's Inn之大律師。彼擁有於法律方面 之資深經驗及為泰國Chulalongkorn University 法律系與Institute of Legal Education, Thai Bar Association家庭法之講師。Boondech先 生於二零零八至二零一一年曾為泰國上議院主 席。



董事履歷詳情

Mr. Cheng Yuk Wo, aged 57, has been an Independent Non-Executive Director of the Company and the Chairman of the Audit Committee of the Company since 2004. He was a member of the Remuneration Committee of the Company and became its Chairman on 1 April 2012, when he also became a member of the Nomination Committee of the Company. Mr. Cheng obtained a Master of Science (Economics) degree, majoring in Accounting and Finance from London School of Economics, England and a Bachelor of Arts (Honours) degree in Accounting from University of Kent, England. He is a Fellow of the Institute of Chartered Accountants in England and Wales and the Hong Kong Institute of Certified Public Accountants, and a member of the Chartered Professional Accountants of Canada. Mr. Cheng has over 20 years' of expertise in accounting, finance and corporate advisory services.

Mr. Cheng is currently an independent non-executive director of Chia Tai Enterprises International Limited, CSI Properties Limited, Chong Hing Bank Limited, HKC (Holdings) Limited, Goldbond Group Holdings Limited, CPMC Holdings Limited, DTXS Silk Road Investment Holdings Company Limited, Top Spring International Holdings Limited, Liu Chong Hing Investment Limited and Kidsland International Holdings Limited, all of which are listed on the Main Board of The Stock Exchange of Hong Kong Limited. He is also an independent non-executive director of each of Miricor Enterprises Holdings Limited and Somerley Capital Holdings Limited, companies listed on the GEM Board of The Stock Exchange of Hong Kong Limited. He was an independent non-executive director of Imagi International Holdings Limited listed on the Main Board of The Stock Exchange of Hong Kong Limited from July 2010 to January 2016.

董事報告書

The directors present their annual report and the audited financial statements for the year ended 31 December 2017.

PRINCIPAL ACTIVITIES

The Company is an investment holding company. Through its subsidiaries, the Company is principally engaged in the operation of large scale hypermarket stores located in the northern, southern and eastern parts of China.

BUSINESS REVIEW

The business review of the Group (including discussions on principal risks and uncertainties, environmental policies, compliance with laws and regulations and key relationship with suppliers, customers and employees), KPIs and future development of the Group for the year ended 31 December 2017 is set out in "Management's Discussion and Analysis" of this annual report.

The directors are not aware of any important events affecting the Group since the end of the financial year under review.

RESULTS AND DIVIDENDS

The results of the Group for the year ended 31 December 2017 are set out in the consolidated statement of profit or loss on page 63 of the financial statements.

The directors do not recommend the payment of a dividend in respect of the year (2016: Nil).

SHARE CAPITAL

Details of the share capital of the Company are set out in note 24 to the financial statements.

DISTRIBUTABLE RESERVES

As at 31 December 2017, the aggregate amount of reserves available for distribution to equity shareholders of the Company was HK\$2,226,537,000 (equivalent to RMB1,828,576,000) (2016: HK\$2,358,326,000 (equivalent to RMB2,103,160,000)) as computed in accordance with the Companies Law of the Cayman Islands.

MAJOR CUSTOMERS AND SUPPLIERS

The aggregate purchases attributable to the Group's five largest suppliers accounted for less than 30% of the Group's total purchases for the year.

The aggregate sales attributable to the Group's five largest customers accounted for less than 30% of the Group's total revenue for the year.

CHARITABLE DONATIONS

Charitable donations made by the Group during the year amounted to RMB11,000 (2016: RMB3,000).

董事謹提呈彼等之年報及截至二零一七年十二月三十一日止年度之經審核財務報告。

主要業務

本公司乃一家投資控股公司。本公司透過其附屬公司主要於華北、華南及華東地區經營大型 超市。

業務回顧

本集團截至二零一七年十二月三十一日止年度的業務回顧(包括討論主要風險和不確定因素、環境政策、遵守法律法規以及與供應商、顧客和僱員的主要關係),關鍵績效指標和集團未來發展載於「管理層討論及分析」。

自回顧財政年度結束以來,董事並不知悉任何 影響本集團的重大事件。

業績及股息

本集團於截至二零一七年十二月三十一日止年 度之業績載於財務報表第63頁之綜合損益表 內。

董事不建議派發本年度之股息(二零一六年:無)。

股本

本公司之股本詳情載於財務報表附註24。

可供分派儲備

於二零一七年十二月三十一日,根據開曼群島之公司法計算,累計之可供分派予本公司股東之儲備為2,226,537,000港元(相等於人民幣1,828,576,000元)(二零一六年:2,358,326,000港元(相等於人民幣2,103,160,000元))。

主要顧客及供應商

本集團於本年度向五大供應商之累計採購額, 佔本集團總採購額少於30%。

本集團於本年度向五大顧客之累計銷售額,佔本集團總收入少於30%。

慈善捐款

本集團於年內之慈善捐款為人民幣11,000元 (二零一六年:人民幣3,000元)。

38

Report of the Directors

董事報告書

DIRECTORS

The directors of the Company during the year and up to the date of this report were:

Executive Directors:

Mr. Soopakij Chearavanont

Mr. Li Wen Hai

Mr. Narong Chearavanont

Mr. Chan Yiu-Cheong, Ed (Resigned on 28 February 2018)

Mr. Michael Ross

Mr. Yang Xiaoping

Mr. Meth Jiaravanont

Mr. Suphachai Chearavanont

Mr. Umroong Sanphasitvong

Independent Non-Executive Directors:

Mr. Viroj Sangsnit

Mr. Songkitti Jaggabatara

Mr. Itthaporn Subhawong

Mr. Prasobsook Boondech

Mr. Cheng Yuk Wo

In accordance with Article 116 of the Company's Articles of Association, Messrs. Li Wen Hai, Yang Xiaoping, Songkitti Jaggabatara, Itthaporn Subhawong and Prasobsook Boondech, will retire by rotation and, being eligible, will offer themselves for re-election at the forthcoming annual general meeting ("AGM"). Details of the directors proposed to be re-elected at the forthcoming AGM are set out in the relevant circular to be despatched to the shareholders of the Company.

The independent non-executive directors of the Company are appointed for a term of one year, which is renewable and are subject to retirement by rotation and re-election at the AGM of the Company in accordance with the Company's Articles of Association.

The Company has received, from each of the independent non-executive directors, an annual confirmation of his independence pursuant to Rule 3.13 of the Rules Governing the Listing of Securities on The Stock Exchange of Hong Kong Limited (the "Stock Exchange") (the "Listing Rules"), and considers that all of the independent non-executive directors are independent.

DIRECTORS' EMOLUMENTS

Details of directors' emoluments are set out in note 6 to the financial statements.

DIRECTORS' SERVICE CONTRACTS

No director proposed for re-election at the forthcoming AGM has a service contract which is not determinable by the employer within one year without payment of compensation (other than statutory compensation).

董事

於年內及截至本報告日,本公司之董事如下:

執行董事:

謝吉人先生

李聞海先生

謝明欣先生

陳耀昌先生(於二零一八年二月二十八日辭任)

羅家順先生

楊小平先生

謝克俊先生

謝鎔仁先生

Umroong Sanphasitvong先生

獨立非執行董事:

Viroj Sangsnit先生

Songkitti Jaggabatara先生

Itthaporn Subhawong先生

Prasobsook Boondech先生

鄭毓和先生

根據本公司之組織章程細則第116條,李聞海先生、楊小平先生、Songkitti Jaggabatara先生,Itthaporn Subhawong先生及Prasobsook Boondech先生將輪值告退,並表示願意於應屆股東週年大會(「股東週年大會」)上膺選連任。建議於應屆股東週年大會重選之董事資料載於將寄發予本公司股東之有關通函內。

本公司之獨立非執行董事之任期為一年(可續任),並須按本公司之組織章程細則於本公司之股東週年大會上輪值告退及膺選連任。

本公司已收到每位獨立非執行董事按香港聯合交易所有限公司(「聯交所」)證券上市規則(「上市規則」)第3.13條之年度確認函,及確認所有獨立非執行董事均為獨立人士。

金幅電量

董事酬金詳情載於財務報表附註6。

董事服務合約

概無建議於應屆股東週年大會重選之董事與本 集團簽訂由本集團於一年內終止而須作出任何 賠償(法定賠償除外)之服務合約。

董事報告書

DIRECTORS' MATERIAL INTERESTS IN TRANSACTION, ARRANGEMENT AND CONTRACT

Save for the transactions as disclosed in the section headed "Continuing Connected Transactions" below and the material related party transactions as disclosed in note 29 to the financial statements of the annual report, none of the Directors had any material interests, either directly or indirectly, in any transaction, arrangement and contract of significance to the business of the Group to which the Company, or any of its holding companies, subsidiaries and fellow subsidiaries was a party during the year ended 31 December 2017.

DIRECTORS' INTERESTS IN COMPETING BUSINESS

As at 31 December 2017, the directors were not aware that any of the directors had interests in any business apart from the Group's business, which competes or is likely to compete, either directly or indirectly, with the business of the Group which falls to be disclosed under the Listing Rules.

DIRECTORS' AND CHIEF EXECUTIVE'S INTERESTS AND SHORT POSITIONS IN SHARES, UNDERLYING SHARES AND DEBENTURES

As at 31 December 2017, the interests and short positions of the directors and chief executive of the Company in shares, underlying shares and debentures of the Company or any associated corporation (within the meaning of the Securities and Futures Ordinance ("SFO")) as recorded in the register required to be kept under Section 352 of the SFO or as otherwise notified to the Company and the Stock Exchange pursuant to the Model Code were as follows:

(i) Long positions in shares of the Company

董事於交易、安排及合約中的 重大權益

除下文「持續關連交易」一節所披露之交易及年報內財務報表附註29披露之重大相關人士之交易外,於截至二零一七年十二月三十一日止年度內,概無董事於本公司或其任何控股公司、附屬公司和同系附屬公司所訂立的任何對本集團業務而言的交易、安排或重大合約中直接或間接擁有任何重大權益。

董事於競爭業務之權益

於二零一七年十二月三十一日,董事概不知悉 任何董事持有與本集團業務以外直接或間接構 成競爭或可能構成競爭之任何業務,而須按上 市規則披露。

董事及最高行政人員於股份、相 關股份及債權證中擁有之權益及 淡倉

於二零一七年十二月三十一日,本公司之董事及最高行政人員根據證券及期貨條例(「證券條例」)第352條須予備存之登記冊所記錄者;或根據標準守則已通知本公司及聯交所於本公司或任何相聯法團(定義見證券條例第XV部)之股份、相關股份及債權證中擁有之權益及淡倉如下:

Annrovimato

(i) 於本公司好倉之股份

Name of directors	董事名稱	Number of shares held 持有股份數目	percentage of shareholding 持股量 概約百份比
Mr. Soopakij Chearavanont	謝吉人先生	183,240,198	1.66%
Mr. Narong Chearavanont	謝明欣先生	183,240,198	1.66%
Mr. Yang Xiaoping	楊小平先生	183,240,198	1.66%
Mr. Meth Jiaravanont	謝克俊先生	61,080,066	0.55%
Mr. Suphachai Chearavanont	謝鎔仁先生	122,160,132	1.11%
Mr. Umroong Sanphasitvong	Umroong Sanphasitvong先生	61,080,066	0.55%

董事報告書

DIRECTORS' AND CHIEF EXECUTIVE'S INTERESTS AND SHORT POSITIONS IN SHARES, UNDERLYING SHARES AND DEBENTURES (Continued)

(ii) Long positions in shares of associated corporations

董事及最高行政人員於股份、相關股份及債權證中擁有之權益及 淡倉(續)

(ii) 於相聯法團好倉之股份

Name of directors 董事名稱	Name of associated corporations 相聯法團名稱	Number of shares held 持有股份數目	Approximate percentage of shareholding 持股量 概約百份比
Mr. Li Wen Hai 李聞海先生	Kinghill Limited	171,428	0.05%
Y面两九五 Mr. Yang Xiaoping 楊小平先生	Kinghill Limited	171,428	0.05%

Save as disclosed above, as at 31 December 2017, none of the directors and chief executive of the Company had any interest or short positions in shares, underlying shares and debentures of the Company or any associated corporation (within the meaning of Part XV of the SFO) as recorded in the register required to be kept under Section 352 of the SFO or as otherwise notified to the Company and the Stock Exchange pursuant to the Model Code.

除以上披露者外,於二零一七年十二月三十一日,概無本公司之董事及高級行政人員根據證券條例第352條須予備存之登記冊所記錄者;或根據標準守則規定已通知本公司及聯交所於本公司或任何相聯法團(定義見證券條例第XV部)之股份、相關股份及債權證中擁有之權益及淡倉。

SUBSTANTIAL SHAREHOLDERS' AND OTHER PERSONS' INTERESTS AND SHORT POSITIONS IN SHARES AND UNDERLYING SHARES

大股東及其他人士於股份及相關 股份中持有之權益及淡倉

As at 31 December 2017, the interests and short positions of the substantial shareholders and other persons, other than a director or chief executive of the Company, in shares and underlying shares of the Company as recorded in the register required to be kept under Section 336 of the SFO were as follows:

Long positions in shares of the Company:

於二零一七年十二月三十一日,大股東及本公司董事或最高行政人員以外之其他人士根據證券條例第336條須予備存之登記冊所記錄者於本公司之股份及相關股份中擁有之權益及淡倉如下:

於本公司好倉之股份

Name of shareholders	股東名稱	Notes 附註		Approximate percentage of shareholding 持股量概約 百份比
C.P. Holding (BVI) Investment	C.P. Holding (BVI) Investment			
Company Limited ("CPH")	Company Limited (「CPH」)	(1)	18,083,521,003	164.11%
Worth Access Trading Limited	Worth Access Trading Limited			
("Worth Access")	([Worth Access])	(1)	18,083,521,003	164.11%
CPG Overseas Company Limited	CPG Overseas Company Limited			
("CPG Overseas")	(「CPG Overseas」)	(1)	18,083,521,003	164.11%
Charoen Pokphand Group	Charoen Pokphand Group		_ O Y	
Company Limited ("CPG")	Company Limited ([CPG])	(1)	18,450,001,399	167.44%
	0 1 1 9 0 1 10			$\gamma \mid \gamma \mid$

董事報告書

SUBSTANTIAL SHAREHOLDERS' AND OTHER PERSONS' INTERESTS AND SHORT POSITIONS IN SHARES AND UNDERLYING SHARES (Continued)

Notes:

(1) Worth Access had declared an interest in the same 18,083,521,003 shares in which CPH had declared an interest by virtue of Worth Access' shareholding in CPH. CPG Overseas had declared an interest in the same 18,083,521,003 shares by virtue of its shareholding in Worth Access. CPG had declared an interest in the same 18,083,521,003 shares by virtue of its shareholding in CPG Overseas and an interest in 366,480,396 shares by virtue of its shareholding in a subsidiary.

Save as disclosed above, as at 31 December 2017, none of the substantial shareholders and other persons, other than a director or chief executive of the Company, had any interest or short positions in shares and underlying shares of the Company as recorded in the register required to be kept under Section 336 of the SFO.

CONTRACT OF SIGNIFICANCE

Save for the transactions as disclosed in the section headed "Continuing Connected Transactions" below and the material related party transactions as disclosed in note 29 to the financial statements of the annual report, there were no contract of significance between the Company or any of its subsidiaries and a controlling shareholder (as defined in the Listing Rules) of the Company or any of its subsidiaries during the year ended 31 December 2017.

PERMITTED INDEMNITY PROVISION

A permitted indemnity provision (whether made by the Company or otherwise) was in force for the year ended 31 December 2017.

Pursuant to the Company's Articles of Association, every director shall be entitled to be indemnified out of the assets of the Company against all losses or liabilities which he may sustain or incur in or about the execution of the duties of his office or otherwise in relation thereto. There is appropriate directors' and officers' liability insurance coverage for the directors and officers of the Group.

MANAGEMENT CONTRACTS

No contract concerning the management and administration of the whole or any substantial part of the business of the Company were entered into or in existence during the year ended 31 December 2017.

大股東及其他人士於股份及相關股份中持有之權益及淡倉(續)

附註:

(1) Worth Access公佈因擁有CPH之股權而同樣擁有CPH已公佈之18,083,521,003股股份權益。CPG Overseas公佈因擁有Worth Access之股權而同樣擁有18,083,521,003股股份權益。CPG公佈因擁有CPG Overseas之股權而同樣擁有該18,083,521,003股股份權益及因擁有一家附屬公司之股權而同樣擁有其366,480,396股股份權益。

除以上披露者外,本公司於二零一七年十二月 三十一日概無大股東及本公司董事或最高行政 人員以外之其他人士根據證券條例第336條須 予備存之登記冊所記錄者於本公司股份及相關 股份中擁有之權益及淡倉。

重大合約

除下文「持續關連交易」一節所披露之交易及年報內財務報表附註29披露之重大相關人士之交易外,於截至二零一七年十二月三十一日止年度內,本公司或其任何附屬公司概無與本公司或其任何附屬公司的控股股東(定義見上市規則)訂立重大合約。

獲准許的彌償條文

截至二零一七年十二月三十一日止年度,獲准 許的彌償條文(不論是否由本公司訂立)正有 效。

根據本公司之組織章程細則,每位董事有權就其任期內,或因執行其職務而可能遭致或發生與此相關之一切損失或責任從本公司資產中獲得賠償。本公司已為本集團董事及高級職員購買適當的董事及高級職員責任保險作為保障。

管理合約

截至二零一七年十二月三十一日止年度,概無 就本公司全部或任何重大部份業務之管理及行 政訂立任何合約。



董事報告書

EMOLUMENT POLICY

The Group's emolument policy and long-term incentive schemes of the Group are set out in "Employees, training and remuneration policy" on page 14 of this annual report.

The emolument payable to any director of the Company was determined with reference to his duties and responsibilities within the Group and his anticipated time and effort to be spent on the Company's matters.

SHARE OPTION SCHEME

The Company operates a share option scheme ("Share Option Scheme") which was adopted by the shareholders of the Company in the annual general meeting held on 22 June 2012. The Share Option Scheme will remain in force for 10 years from that date unless otherwise cancelled or amended.

The Share Option Scheme was established for the purpose of providing incentives and rewards to eligible persons who contribute to the success of the Group's operations. Eligible persons of the Share Option Scheme include the Company's directors and employees of the Group and those persons that, in the opinion of the Directors, have contributions or potential contributions to the Group.

The total number of ordinary shares of the Company which may be issued upon exercise of all options to be granted under the Share Option Scheme must not in aggregate exceed 10% of the ordinary shares of the Company in issue as at the date of adoption of the Share Option Scheme, being 979,624,307 ordinary shares of the Company, based on 9,796,243,070 issued ordinary shares of the Company as at the date of adoption of the Share Option Scheme in 2012. Such maximum number of ordinary shares issuable upon exercise of all the share options which may be granted under the Share Option Scheme now represents 8.89% of the issued ordinary shares of the Company as at the date of this report.

The maximum number of ordinary shares issuable upon exercise of the share options granted to each eligible person under the Share Option Scheme and any other share option schemes of the Company within any 12-month period is limited to 1% of the ordinary shares of the Company in issue. Any further grant of share options in excess of this limit is subject to shareholders' approval in advance in a general meeting.

薪酬政策

本集團之薪酬政策及本集團之長期獎勵計劃載於本年報第14頁之「僱員、培訓及酬金政策」。

支付予本公司任何董事之薪酬參照彼於本集團 之職責及彼於處理本公司事務預期所需之時間 及努力而釐定。

購股權計劃

本公司運作的一個購股權計劃(「該購股權計劃」),乃本公司股東於二零一二年六月二十二日舉行的股東週年大會上獲採納。除另行取消或修訂外,該購股權計劃自該日起持續有效十年。

成立該購股權計劃之目的為鼓勵及獎賞對本集團運作具貢獻之人士。合資格參與購股權計劃之人士包括本公司之董事及本集團僱員及董事認為對本集團具貢獻或潛在貢獻之人士。

根據該購股權計劃將可授出之購股權在悉數行使時可予發行之本公司普通股股份總數,得超過採納該購股權計劃當日本公司已發行之公司普通股股份之10%,即979,624,307股本公司普通股份之10%,即979,624,307股本公司进入。於本報告書日期,根據該購股權計劃授出的購股權在悉數行使時可予發行之普通股分最高數目為現時本公司已發行之普通股份8.89%。

在任何12個月內就每名該購股權計劃及其他購股權計劃的合資格參與人士獲授的購股權可發行的普通股股份不得超過本公司已發行股份的1%。若再授出購股權超過此限額,則須預先獲股東於股東大會上批准。



董事報告書

SHARE OPTION SCHEME

Share options granted to a director, chief executive or substantial shareholder of the Company, or to any of their associates, are subject to approval in advance by the independent non-executive Directors. In addition, share options granted to a substantial shareholder or an independent non-executive director of the Company, or to any of their associates, in excess of 0.1% of the ordinary shares of the Company in issue and with an aggregate value (based on the closing price of the Company's ordinary shares at the date of grant) in excess of HK\$5 million, within any 12-month period, are subject to shareholders' approval in advance in a general meeting.

The offer of a grant of share options may be accepted within 21 days from the date of offer (including the date of offer granted), upon payment of a nominal consideration of HK\$10 in total by grantee.

The exercise period of the share options granted is determinable by the Directors but shall commence after the grant and end on a date which is not later than 10 years from the date of grant of the share options.

The exercise price of the share options is determinable by the Board, but shall be at least the highest of (i) the Stock Exchange closing price of the Company's ordinary shares on the date the share option is offered; and (ii) the average Stock Exchange closing price of the Company's ordinary shares for the five trading days immediately preceding the date of grant and (iii) the nominal value of the ordinary share of the Company.

As of the date of this report, there were no share options granted, exercised, cancelled or lapsed under the Share Option Scheme.

ARRANGEMENT TO ACQUIRE SHARES OR DEBENTURES

Save as disclosed in the section "Share Option Scheme" above, neither the Company nor any of its holding companies or any of its subsidiaries was a party to any arrangement to enable the directors of the Company to acquire benefits by means of the acquisition of shares in, or debentures of, the Company or any other body corporate at the end of the year or at any time during the year ended 31 December 2017.

EQUITY-LINKED AGREEMENTS

The Company has not entered into any equity-linked agreement during the reporting period.

As at 31 December 2017, the total convertible preference shares of the Company in issue included 1,518,807,075 Series A convertible preference shares, 3,897,110,334 Series B convertible preference shares, 3,671,509,764 Series C convertible preference shares and 2,211,382,609 Series D convertible preference shares.

購股權計劃

凡向本公司董事、主要行政人員或主要股東 彼等各自之聯繫人士授予購股權必須本 至主要股東獲之批准。此外,倘向各自之聯繫之 主要股東或獨立非執行董事或彼等各自劃獲 大士就該購股權計劃及其他購股權計劃及其他 購股權,如任何12個月內行使時須發行送 時 行之普通股股份合共超過股份於每 股份之0.1%及按普通股股份於每次授出 權當日之市價計算之總值超逾五百萬港元 須預先取得股東於股東大會上之批准。

授出購股權之要約可於提出該要約日期起計21 日(包括作出要約當日)內獲接納,而購股權承 授人須支付10港元作代價。

授予之購股權行使期由董事決定,並以授予購股權日起至授予日後之10年內。

購股權之行使價由董事會釐定,惟至少高於(i) 本公司股份於購股權要約之日期於聯交所之普 通股收市價;及(ii)本公司股份於授予當日前五 個交易日於聯交所之普通股平均收市價;及(iii) 本公司普通股股份之面值。

於本報告書日期,概無根據該購股權計劃已授 出、行使、註銷或失效的購股權。

購入股份或債權證之安排

除上述「購股權計劃」一節所披露外,於截至二零一七年十二月三十一日止年度之年終或年內之任何時間,本公司、其任何控股公司或其任何附屬公司概無作為任何安排下之一方,而使本公司之董事能藉購入本公司或任何其他法人團體之股份或債權證而獲取利益。

股票掛鈎協議

於報告期內,本公司尚未訂立任何股票掛鈎協 議。

於二零一七年十二月三十一日,本公司之已發行可換股優先股總數分別包括1,518,807,075股A系列可換股優先股、3,897,110,334股B系列可換股優先股、3,671,509,764股C系列可換股優先股。 先股及2,211,382,609股D系列可換股優先股。

董事報告書

EQUITY-LINKED AGREEMENTS (Continued)

1,518,807,075 Series A convertible preference shares were issued on 31 October 2008 pursuant to the Acquisition Agreement dated 17 May 2007 as part of the consideration for the acquisition of subsidiaries. Details are set out in the circular dated 29 June 2007.

3,897,110,334 Series B convertible preference shares were issued on 30 June 2010 pursuant to the Agreement dated 16 March 2010 to redeem the convertible bonds issued by the Company at the aggregate principle amount of HK\$1,519,873,031. Details are set out in the circular dated 1 April 2010.

3,673,765,764 Series C convertible preference shares were issued on 23 December 2011 pursuant to the Underwriting Agreement dated 14 October 2011 and the Open Offer as set out in the prospectus dated 2 December 2011. Net proceeds from the issue of Series C convertible preference shares amounted to HK\$805,056,000. Up to 31 December 2016, a total of 2,256,000 Series C convertible preference shares were converted to ordinary shares.

2,211,382,609 Series D convertible preference shares were issued on 1 January 2012 pursuant to the Acquisition Agreement dated 14 October 2011 as the consideration for the acquisition of subsidiaries. Details are set out in the circular dated 1 November 2011.

The holders of these preference shares have the right to convert any preference share into the Company's ordinary shares at any time at the conversion ratio of 1 to 1, each subject to the minimum public float requirement under the Listing Rules. Adjustments to the conversion price are only made upon dilutive and other events which are related to the Company issuing new shares or convertible debts.

Save as disclosed above and in the section "Share Option Scheme", no equity-linked agreement was entered into or subsisted during the year ended 31 December 2017.

股票掛鈎協議(續)

於二零零八年十月三十一日,本公司根據二零零七年五月十七日之收購協議發行1,518,807,075股A系列可換股優先股,作為收購附屬公司之部份代價。詳情載於二零零七年六月二十九日之通函內。

於二零一零年六月三十日,本公司根據二零一零年三月十六日之協議發行3,897,110,334股B系列可換股優先股以贖回累計本金額1,519,873,031港元之本公司已發行可換股債券。詳情載於二零一零年四月一日之通函內。

於二零一一年十二月二十三日,本公司根據二零一一年十月十四日之包銷協議及載於二零一一年十二月二日有關公開發售之章程發行3,673,765,764股C系列可換股優先股。發行C系列可換股優先股所得款項淨額為805,056,000港元。截至二零一六年十二月三十一日,合共2,256,000股C系列可換股優先股已兑換為普通股。

於二零一二年一月一日,本公司根據二零一一年十月十四日之收購協議發行2,211,382,609股D系列可換股優先股,作為收購附屬公司之代價。詳情載於二零一一年十一月一日之通函內。

此等優先股持有人享有於任何時間以每1對1的 比率兑換任何優先股為本公司普通股之權利, 但須符合上市規則維持最低公眾持股量之規 定。兑換價之調整只限於攤薄及其他與本公司 發行新股或可換股債務之事項。

除上述及「購股權計劃」一節所披露外,截至二零一七年十二月三十一日止之年度內,概無訂立或存在之股票掛鈎協議。



董事報告書

DISCLOSURE PURSUANT TO RULE 13.51B(1) OF LISTING RULES

Mr. Chan Yiu-Cheong, Ed resigned as executive director and Vice Chairman of the Company.

Mr. Prasobsook Boondech was appointed as an independent director of CP ALL Public Company Limited (a company listed on The Stock Exchange of Thailand).

Mr. Cheng Yuk Wo was appointed as an independent non-executive director of Kidsland International Holdings Limited, a company listed on the Main Board of The Stock Exchange of Hong Kong Limited.

CONTINUING CONNECTED TRANSACTIONS

Purchase Agreements

On 4 November 2016, the Company entered into the 2017 Purchase Agreement with High Orient Enterprises Limited ("HOEL") to purchase certain merchandise from HOEL or any of the HOEL Related Entities (as defined in that agreement) for the term from 1 January 2017 to 31 December 2019.

Leases and Sub-leases

On 26 May 2008, Kunshan Tailian Supermarket Co., Ltd. ("Kunshan Tailian") and Kunshan Xinmin Property Co., Ltd. (昆山莘閔房地產有限公司) ("Kunshan Ximin") entered into a lease (the "Kunshan Lease") in relation to a property located at West side of North Changjiang Road, Zhoushi Town, Kunshan, the PRC, with an area of approximately 29,466 square meters for the term from 26 May 2008 to 24 November 2024. On 15 December 2014, Shanghai Kinghill Ltd. (上海帝泰發展有限公司) ("Shanghai Kinghill") acquired 100% equity interest in Kunshan Xinmin.

根據上市規則第13.51B(1)須予 披露資料

陳耀昌先生辭任為本公司之執行董事及副董事 長。

Prasobsook Boondech先生獲委任為CP ALL Public Company Limited (一家在泰國證券交易所上市的公司)的獨立董事。

鄭毓和先生獲委任為凱知樂國際控股有限公司 (一家在香港聯合交易所有限公司主板上市之公司)之獨立非執行董事。

持續關連交易

採購協議

於二零一六年十一月四日,本公司與High Orient Enterprises Limited (「HOEL」) 訂立二零一七年採購協議以向HOEL或任何HOEL相關企業(按該協議之定義)採購若干商品,年期自二零一七年一月一日起至二零一九年十二月三十一日止。

租賃協議與分租協議

於二零零八年五月二十六日,昆山泰蓮超市有限公司(「昆山泰蓮」)與昆山莘閔房地產有限公司(「昆山奉閔」)就位於中國昆山市周市鎮長江北路西側(面積約29,466平方米)之物業訂立租賃協議(「昆山租賃協議)」,年期自二零零八年五月二十六日起至二零二四年十一月二十四日止。於二零一四年十二月十五日,上海帝泰發展有限公司(「上海帝泰」)收購昆山莘閔100%股本權益。



董事報告書

CONTINUING CONNECTED TRANSACTIONS (Continued)

Leases and Sub-leases (Continued)

On 31 October 2008, Hefei Ailian Supermarket Co., Ltd. ("Hefei Ailian") and Tongshan Development & Management (Hefei) Co., Ltd. (桐山實業開發管理(合肥)有限公司)("Tongshan Enterprise") entered into a lease (the "Hefei Lease") in relation to a property located at Southeast Corner, Junction of He'an Road and Furong Road, Hefei Economic & Technological Development Area, Hefei, the PRC, with an area of approximately 23,100 square meters for the term from 1 November 2008 to 17 March 2025. The Hefei Lease Assignment Agreement taken effect from 1 April 2014 was entered into among Hefei Ailian, Tongshan Enterprise and Anhui Zhengtong Enterprises Co., Ltd. (安徽正桐實業有限公司) ("Anhui Zhengtong") to assign the Hefei Lease from Tongshan Enterprise to Anhui Zhengtong.

Shantou Lotus Supermarket Chain Store Co., Ltd. ("Shantou Lotus") and Ping An Trust Co., Ltd. (平安信託有限責任公司) ("Ping An Trust") entered into a lease (the "Shantou Lease") in relation to a property located at Feng Ze Zhuang, Changping Road, Longhu District, Shantou, the PRC, with an area of approximately 20,400 square meters for the term from 12 December 2005 to 11 December 2025. The Shantou Lease was subsequently revised and assumed by 汕頭市信平投資諮詢有限公司 ("Xinping Investment") as lessor on 1 December 2013. On 5 March 2015, Shanghai Kinghill acquired 100% equity interest in Xinping Investment.

On 30 December 2016, Shanghai Lotus Supermarket Chain Store Co., Ltd. ("SLS") and Shanghai Kinghill entered into a lease (the "2017 Super Brand Mall Lease") in relation to a portion of the Super Brand Mall situated at No. 168 Lujiazui Xi Road, Pudong New District, Shanghai, the PRC, with a total floor area of approximately 13,500 square meters for the monthly rental of RMB1,500,000, equivalent to an annual rental of RMB18,000,000 for the term from 1 January 2017 to 31 December 2017.

On 30 December 2016, SLS and Chia Tai Commercial Real Estate Management Co., Ltd. (正大商業房地產管理有限公司) ("CTCREM") entered into a sub-lease (the "2017 SLS Sub-Lease"), for the term from 1 January 2017 to 31 December 2017, for a monthly rent of RMB555,750, equivalent to an annual rent of RMB6,669,000 from 1 January 2017 to 31 December 2017, plus (i) a commission of 5% on the excess of subletting rental income received by CTCREM over the rent receivable by SLS under the 2017 SLS Sub-Lease; and (ii) a commission of 15% on the advertising and promotion income received by CTCREM derived from the property located at No. 2128 Yang Gao Zhong Lu, Pudong New District, Shanghai, the PRC, with an area of approximately 6,527 square meters.

持續關連交易(續)

租賃協議與分租協議(續)

於二零零八年十月三十一日,合肥愛蓮超市有 限公司(「合肥愛蓮」)及桐山實業開發國理(合 肥)有限公司(「桐山實業」)就位於中國 合肥經濟開發區合安路與芙蓉路交配租實肥內 (面積約23,100平方米)之物業訂立租賃協議」),年期自二零零八合門租賃協議」 月一日起至二零二五年三月十七日公司(「安 月一日起至二零一四年四月一日生愛徽正桐」)已訂立於二零一四年四月一日生產 正桐」)已訂立於二零一四年四月一日生合 肥租賃主體變更協議以由桐山實業變更合肥租 賃協議之主體至安徽正桐。

汕頭易初蓮花連鎖超市有限公司(「汕頭蓮花」)及平安信託有限責任公司就位於中國汕頭頭市龍湖區長平路豐澤莊(面積約20,400平方米)之物業訂立租賃協議(「汕頭租賃協議」),年二月十二日止。汕頭租賃協議隨後於二零一三年十二月一日被修訂及汕頭市信平投資諮零一五日十二月一日被修訂及沿頭市信平投資」)承接為出租方。於二零一五年三月五日,上海帝泰收購信平投資100%股本權益。

於二零一六年十二月三十日,上海易初蓮花連鎖超市有限公司(「上海蓮花」)與上海帝泰就位於中國上海市浦東新區陸家嘴西路168號正大廣場之部份(總樓房面積約13,500平方米之租賃)訂立租賃協議(「二零一七年正大廣場租赁協議」),每月租金為人民幣1,500,000元,相等於每年租金人民幣18,000,000元,年期自二零一七年一月一日起至二零一七年十二月三十一日止。

於二零一六年十二月三十日,上海蓮花與正大 商業房地產管理有限公司(「正大商房」) 租協議(「二零一七年上海蓮花分租協議」) 年期自二零一七年一月一日起至二零一日上,二零一七年一月一日人民幣6,669,000元,相等於每年租金人民幣6,669,000元,加上(i)正大商房分租收入減去於二零差的元,加上(i)正大商房分租收入減去於二零差額後5%之佣金;及(ii)正大商房源自有關位業的上海蓮花分租協議下上海蓮花應收租位款 個上海市浦東新區楊高中路2128號之物業(面積約6,527平方米)之廣告及推廣收入15%之佣金。

董事報告書

CONTINUING CONNECTED TRANSACTIONS (Continued)

持續關連交易(續)

Transaction Related Details

Kunshan Tailian, Hefei Ailian, Shantou Lotus and SLS are wholly-owned subsidiaries of the Company established in the PRC.

CPG is interested in approximately 64.93% of the issued share capital of the Company, and is therefore the controlling shareholder of the Company.

As each of Anhui Zhengtong, Kunshan Xinmin, Shanghai Kinghill, CTCREM and HOEL is also an indirect subsidiary of CPG, Anhui Zhengtong, Kunshan Xinmin, Shanghai Kinghill, CTCREM and HOEL are connected persons of the Company for the purposes of the Listing Rules.

The transactions contemplated under each of the Kunshan Lease, the Hefei Lease, the Shantou Lease, the 2017 Super Brand Mall Lease and the 2017 SLS Sub-Lease constituted continuing connected transactions exempt from independent shareholders' approval but were subject to reporting and announcement requirements under the Listing Rules.

The transactions contemplated under the 2017 Purchase Agreement constituted non-exempt continuing connected transactions for the Company within the meaning of the Listing Rules and were approved by the independent shareholders of the Company on 16 December 2016.

Details of the abovementioned continuing connected transactions are set out in the announcements dated 25 November 2013, 14 March 2014, 15 December 2014, 6 March 2015, 4 November 2016 and 30 December 2016 and the circular dated 25 November 2016.

相關交易細節

昆山泰蓮、合肥愛蓮、汕頭蓮花及上海蓮花均 為本公司於中國成立之全資附屬公司。

CPG持有本公司已發行股本約64.93%權益,並因此為本公司之控股股東。

由於安徽正桐、昆山莘閔、上海帝泰、正大商 房及HOEL乃CPG之間接附屬公司,根據上市 規則,安徽正桐、昆山莘閔、上海帝泰、正大 商房及HOEL乃本公司之關連人士。

昆山租賃協議、合肥租賃協議、汕頭租賃協議、二零一七年正大廣場租賃協議及二零一七年上海蓮花分租協議項下之交易構成上市規則下獲豁免獨立股東批准規定之持續關連交易及只須符合上市規則有關申報及公告之規定。

二零一七年採購協議項下之交易構成上市規則 下本公司不獲豁免持續關連交易,並已於二零 一六年十二月十六日獲本公司之獨立股東批准。

上述之持續關連交易詳情載於二零一三年十一 月二十五日、二零一四年三月十四日、二零 一四年十二月十五日、二零一五年三月六日、 二零一六年十一月四日及二零一六年十二月 三十日之公告及二零一六年十一月二十五日之 通函內。



Approved

Report of the Directors

董事報告書

CONTINUING CONNECTED TRANSACTIONS (Continued)

持續關連交易(續)

Transaction Related Details (Continued)

相關交易細節(續)

The actual transactions and approved annual caps for the abovementioned continuing connected transaction agreements during the year from 1 January 2017 to 31 December 2017 are as follows:

上述持續關連交易協議於二零一七年一月一日 至二零一七年十二月三十一日之年度內之實際 交易與獲批年度上限如下:

		Actual Transactions 實際交易 RMB'000 人民幣千元	Annual Caps 獲批年度 上限 RMB'000 人民幣千元
Non-exempt continuing connected transaction agreements: 2017 Purchase Agreement	不獲豁免持續關連 交易協議: 二零一七年採購協議	81,637	119,200
Exempt continuing connected transaction agreements: Kunshan Lease Shantou Lease 2017 Super Brand Mall Lease 2017 SLS Sub-Lease	獲豁免持續關連 交易協議: 昆山租賃協議 汕頭租賃協議 二零一七年正大廣場租賃協議 二零一七年上海蓮花分租協議	7,808 14,999 18,000 7,195	N/A N/A 18,000 8,000

The Company's auditor was engaged to report on the Group's continuing connected transactions in accordance with Hong Kong Standard on Assurance Engagements (HKSAE) 3000 (Revised) "Assurance Engagements other than Audits or Reviews of Historical Financial Information" and with reference to Practice Note 740 "Auditor's letter on Continuing Connected Transactions under the Hong Kong Listing Rules" issued by the Hong Kong Institute of Certified Public Accountants. The auditors have issued their unqualified letter containing their findings and conclusions in respect of the continuing connected transactions disclosed by the Company in accordance with Rule 14A.56 of the Listing Rules. A copy of the auditor's letter has been provided by the Company to the Stock Exchange.

本公司核數師已獲聘根據香港會計師公會頒佈之香港核證工作準則第3000號(經修訂)「兩核或審閱歷史財務資料以外之核證工作」及參照實務説明第740號「關於香港上市規則所述持續關連交易。核數師已根據上市規則第14A.56條發出無保留意見函件,當中載有核數師到共為認可被露以上持續關連交易之調查結果及所。本公司已將核數師函件副本送呈聯交所。

The independent non-executive directors of the Company have reviewed the continuing connected transactions and confirmed that the transactions were entered into:

本公司之獨立非執行董事已審閱持續關連交易 及確認此等交易:

- (a) in the ordinary and usual course of business of the Group;
- (a) 在本集團之日常業務中訂立;

(b) on normal commercial terms or better; and

- (b) 按一般商務條款或更佳條款進行;及
- (c) according to the agreements governing them on terms that are fair and reasonable and in the interests of the shareholders of the Company as a whole.
- (c) 根據有關交易之協議進行,條款公平合理,並且符合本公司股東之整體利益。

董事報告書

PRE-EMPTIVE RIGHTS

No pre-emptive rights exist under the Company's Articles of Association or laws of the Cayman Islands where the Company is incorporated.

AUDIT COMMITTEE

The Audit Committee comprises three independent non-executive directors of the Company. The Audit Committee has reviewed with management the accounting principles and practices adopted by the Group and discussed internal control and financial reporting matters, including the review of the financial statements for the year ended 31 December 2017.

PURCHASE, SALE OR REDEMPTION OF THE COMPANY'S LISTED SECURITIES

During the year, neither the Company nor any of its subsidiaries purchased, sold or redeemed any of the Company's listed securities.

SUFFICIENCY OF PUBLIC FLOAT

Based on information that is publicly available to the Company and within the knowledge of the directors of the Company as at the date of this report, the Company has maintained the prescribed public float under the Listing Rules.

AUDITORS

Messrs. KPMG will retire and, being eligible, offer themselves for re-appointment. A resolution for the re-appointment of Messrs. KPMG as auditors of the Company will be proposed at the forthcoming AGM.

On behalf of the Board

Soopakij Chearavanont Director

Hong Kong, 23 February 2018

優先購買權

根據本公司之組織章程細則及開曼群島(本公司之成立地點)之法例,概無優先購買權。

審核委員會

審核委員會之成員包括本公司之三位獨立非執行董事。審核委員會與管理層已檢討本集團 採納之會計準則及規例,並討論內部監控及財 務報告事項,包括審閱截至二零一七年十二月 三十一日止年度之財務報表。

購買、出售或贖回本公司之上市 證券

於年內,本公司及其任何附屬公司概無購買、 出售或贖回本公司之任何上市證券。

足夠公眾持股量

於本報告日,根據本公司所得之公眾資料及本公司董事知悉,本公司已按上市規則規定維持 所述之公眾持股量。

核數師

畢馬威會計師事務所將退任,並願意膺選連任。重選畢馬威會計師事務所為本公司核數師 之決議案將於應屆股東週年大會上提呈。

承董事會命

董事 謝吉人

香港,二零一八年二月二十三日



獨立核數師報告書

Independent auditor's report to the shareholders of C.P. Lotus Corporation

(incorporated in the Cayman Islands with limited liability)

Opinion

We have audited the consolidated financial statements of C.P. Lotus Corporation ("the Company") and its subsidiaries ("the Group") set out on pages 63 to 137, which comprise the consolidated statement of financial position as at 31 December 2017, the consolidated statement of profit or loss, the consolidated statement of profit or loss and other comprehensive income, the consolidated statement of changes in equity and the consolidated cash flow statement for the year then ended and notes to the consolidated financial statements, including a summary of significant accounting policies.

In our opinion, the consolidated financial statements give a true and fair view of the consolidated financial position of the Group as at 31 December 2017 and of its consolidated financial performance and its consolidated cash flows for the year then ended in accordance with Hong Kong Financial Reporting Standards ("HKFRSs") issued by the Hong Kong Institute of Certified Public Accountants ("HKICPA") and have been properly prepared in compliance with the disclosure requirements of the Hong Kong Companies Ordinance.

Basis for opinion

We conducted our audit in accordance with Hong Kong Standards on Auditing ("HKSAs") issued by the HKICPA. Our responsibilities under those standards are further described in the *Auditor's responsibilities for the audit of the consolidated financial statements* section of our report. We are independent of the Group in accordance with the HKICPA's *Code of Ethics for Professional Accountants* ("the Code") together with any ethical requirements that are relevant to our audit of the consolidated financial statements in the Cayman Islands, and we have fulfilled our other ethical responsibilities in accordance with these requirements and the Code. We believe that the audit evidence we have obtained is sufficient and appropriate to provide a basis for our opinion.

Key audit matters

Key audit matters are those matters that, in our professional judgement, were of most significance in our audit of the consolidated financial statements of the current period. These matters were addressed in the context of our audit of the consolidated financial statements as a whole, and in forming our opinion thereon, and we do not provide a separate opinion on these matters.

致卜蜂蓮花有限公司 股東之獨立核數師報告書 (於閱彙群島註冊成立之有限責任公司)

意見


本核數師(以下簡稱「我們」)已審核列載於第63 至第137頁卜蜂蓮花有限公司(「貴公司」)及其 附屬公司(統稱「貴集團」)之綜合財務報表,此 財務報表包括於二零一七年十二月三十一日之 綜合財務狀況報表與截至該日止年度之綜合損 益表、綜合損益及其他全面收益報表、綜合權 益變動報表與綜合現金流量報表,及主要會計 政策概要。

我們認為,該等綜合財務報表已根據香港會計師公會(「香港會計師公會」)頒佈的香港財務報告準則(「香港財務報告準則」)真實而中肯地反映了貴集團於二零一七年十二月三十一日之綜合財務狀況及截至該日止年度的綜合財務表現及綜合現金流量,並已遵照香港公司條例之披露要求妥為編製。

意見的基礎

關鍵審計事項

關鍵審計事項是根據我們的專業判斷,認為對本期綜合財務報表的審計最為重要的事項。這 些事項是在我們審計整體綜合財務報表及出具 意見時進行處理的。我們不會對這些事項提供 單獨的意見。



獨立核數師報告書

Key audit matters (Continued)

關鍵審計事項(續)

Assessment of the Group's ability to continue as a going concern 評估 貴集團持續經營能力

Refer to note 1(b) to the consolidated financial statements. 請參閱綜合財務報表附註1(b)。

The Key Audit Matter 關鍵審計事項

The Group had net current liabilities of RMB 2,796.6million as at 31 December 2017.

於二零一七年十二月三十一日, 貴集團的流動負債淨額 為人民幣2,796,600,000元。

The Group finances its operations and expansion plans through a combination of operating cash flows generated from sales of merchandise and leasing store premises and loans from banks and its controlling shareholder. The Company's controlling shareholder, C.P. Holding (BVI) Investment Company Limited ("CPH"), has also confirmed that it will continue to provide adequate support to the Group so as to enable it to continue its operations for the foreseeable future. 貴集團以商品銷售、租賃店舖物業與銀行及控股股東貸款共同產生的營運資金作為營運和擴張計劃之資本。 貴公司已從其控股股東C.P. Holding (BVI) Investment Company Limited (「CPH」) 也收到一份函件確認將繼續向 貴集團提供充足支持,以使其於可預見將來繼續其運作。

Based on the cash flow forecast of the Group for the twelve-month period ending 31 December 2018 prepared by the directors and unutilised financing facilities on hand, together with the support from its controlling shareholder, the directors have concluded that it is appropriate to prepare the consolidated financial statements on a going concern basis.

根據 貴集團董事編製截至二零一八年十二月三十一日止十二個月期間之現金流量預報及現有未使用之融資信貸額,以及來自控股股東的支持, 貴集團董事認為以持續經營基礎編製綜合財務報表屬合適。

How the matter was addressed in our audit 我們的審計如何處理該事項

Our audit procedures to assess the appropriateness of management's use of the going concern assumption in the preparation of the consolidated financial statements included the following:

我們在評估管理層以持續經營基礎編製綜合財務報表是否 適當時,執行了以下審計程序:

- walking through the business planning process and assessing the design, implementation and operating effectiveness of key internal controls over the assessment of going concern, including the preparation of cash flow forecasts;
- 對業務規劃流程實施穿行檢查,並評價持續經營 (包括編製現金流量預報)時的關鍵內部控制在設 計、實施和操作上的有效性;
- comparing the future expected cash flows in the cash flow forecast with the Group's business plan approved by the board of directors;
- 將現金流量預測中的未來預期現金流量與 貴集團 董事會批准的業務計劃作對比;
- comparing the key assumptions adopted by management in preparing the cash flow forecast, including revenue and lease income, turnover days for inventories and trade payables, store opening plans and relevant capital expenditure, with historical data and assessing whether any material variations were consistent with our expectations based on our understanding of the Group's business;
- 將管理層在編製現金流量預報時採用的關鍵假設 (包括收入和租金收入、庫存和應付賬款周轉天數、 開店計劃和相關資本支出),與歷史數據作比較, 並根據我們對 貴集團業務的了解,評估有關重大 差異是否符合我們的預期;
- assessing the sensitivities of the cash flow forecast by considering plausible changes to the key assumptions adopted by management and considering the resulting impact on the going concern assumption;
- 經考慮管理層採納的關鍵假設的合理變動,評估現金流預報的敏感度,並考慮對持續經營假設產生的影響;

獨立核數師報告書

Key audit matters (Continued)

關鍵審計事項(續)

Assessment of the Group's ability to continue as a going concern (Continued) 評估 貴集團持續經營能力(續)

The Key Audit Matter 關鍵審計事項

We identified the assessment of the Group's ability to continue as a going concern as a key audit matter because the assessment of the Group's ability to continue as a going concern is dependent upon certain management assumptions and judgements, in particular in relation to the future cash flows to be generated from operations and the ability of the Group to renew or obtain financing facilities as and when necessary.

我們將評估 貴集團持續經營能力識別為關鍵審計事項,因為評估 貴集團持續經營能力取決於某些管理層的假設和判斷,尤其是有關營運活動產生之未來現金流量以及貴集團於需要時續期或取得融資信貸之能力。

How the matter was addressed in our audit 我們的審計如何處理該事項

- obtaining written confirmations from banks and related parties in respect of the existence and terms of existing debt facilities available during the twelve-month period ending 31 December 2018; and
- 就截至二零一八年十二月三十一日止十二個月期間 內現有可用之債務融資及條款,向銀行和相關人士 取得書面確認;及
- considering the disclosures in the consolidated financial statements in respect of the directors' assessment of the Group's ability to continue as a going concern with reference to the requirements of the prevailing accounting standards.
- 參照現行會計準則的要求,考慮董事於綜合財務報表中有關。貴集團以持續經營基準為營運能力之評估的披露。

獨立核數師報告書

Key audit matters (Continued)

關鍵審計事項(續)

Assessing potential impairment of goodwill 商譽潛在減值的評估

Refer to note 11 and the accounting policies set out in notes 1(g) and 1(l)(ii) to the consolidated financial statements.

請參閱綜合財務報表附註11及附註1(q)與1(I)(ii)所載的會計政策。

The Key Audit Matter 關鍵審計事項

As at 31 December 2017, the Group's goodwill, which amounted to RMB2,654.3 million, was allocated to three groups of cash-generating units ("CGUs"), representing the East, South, and North China Regions. 於二零一七年十二月三十一日, 貴集團之商譽為人民幣 2,654,300,000元,分配至華東、華南及華北地區之三個 現金產生單位 (「現金產生單位 |) 組。

An annual impairment assessment of goodwill is performed by management. The recoverable amounts of the assets allocated to each group of CGUs are determined by management based on value in use calculations.

管理層對商譽進行年度減值評估。管理層根據分配予每組 現金產生單位之資產的使用價值而釐定其可收回數額。

The value in use was estimated by preparing discounted cash flow forecasts. The preparation of discounted cash flow forecasts involves the exercise of significant management judgement, in particular in forecasting future revenue, future gross profit margins and future store operating and administrative expenses and in determining the long-term growth rates and discount rates applied.

使用價值是通過編製貼現現金流量預報來估算的。貼現現金流量預報的編製涉及管理層重大的判斷,特別是在預測未來收入、未來毛利率和未來店舖營運和管理費用,以及確定長期增長率和貼現率。

No impairment losses of goodwill were recognised for the year ended 31 December 2017 as the recoverable amounts of the respective CGUs as determined on the basis set out above were higher than their carrying amounts.

由於根據上述基準釐定各現金產生單位之可收回金額高於其賬面值,故並無就截至二零一七年十二月三十一日止年度確認商譽減值虧損。

How the matter was addressed in our audit 我們的審計如何處理該事項

Our audit procedures to assess potential impairment of goodwill included the following:

我們於評估商譽潛在減值時所執行以下審計程序包括:

- evaluating management's identification of CGUs and the amounts of goodwill and assets allocated to each group of CGUs;
- 評估管理層對現金產生單位的識別以及分配至每個 現金產生單位組的商譽和資產金額;
- using our internal valuation specialists to assist us in evaluating the methodology used by management in the preparation of the discounted cash flow forecasts with reference to the requirements of the prevailing accounting standards;
- 我們在內部估值專家的協助下參照現行會計準則之 規定,評估管理層在編製貼現現金流量預報時所使 用的方法;
- comparing the significant inputs used in the discounted cash flow forecasts, including future revenue, future gross profit margins and future store operating and administrative expenses with the relevant data in the financial budgets approved by the board of directors, industry reports and agreements signed subsequent to the reporting date;
- 將貼現現金流量預報中使用的關鍵輸入值(包括未來收入、未來毛利率和未來營運及管理費用)與董事會批准的財務預算、行業報告和報告日期後簽訂的協議作對比;
- comparing the significant inputs used in discounted cash flow forecasts prepared in the prior year with the current year's performance to assess how accurate the prior year's discounted cash flow forecasts were and making enquiries of management as to the reasons for any significant variations identified;
- 將往年編製貼現現金流量預報所使用的關鍵輸入值 與本年度業績作對比,以評估往年貼現現金流量預 報的準確程度,並向管理層詢問顯著差異的原因;

獨立核數師報告書

Key audit matters (Continued)

關鍵審計事項(續)

Assessing potential	impairment	of g	oodwill	(Continued)
商譽潛在減值的評估((續)			

The	Key	Audit	Matter	
關鍵	審計	事項		

We identified assessing potential impairment of goodwill as a key audit matter because the impairment assessment prepared by management is complex and involves a significant degree of judgement in determining the assumptions, particularly the long term growth rates and the discount rates applied, and could be subject to management bias.

我們將評估商譽的潛在減值識別為關鍵審計事項,因為管理層所編製的減值評估是複雜的,在確定假設時(尤其是所採用的長期增長率和貼現率)涉及重大判斷,並可能因管理層的偏向而有所影響。

How the matter was addressed in our audit 我們的審計如何處理該事項

- assessing the long-term growth rate and discount rate used in the discounted cash flow forecasts by benchmarking against other similar retailers:
- 透過對比其他同類零售商的標準,評估貼現現金流量預報中使用的長期增長率和貼現率;
- obtaining sensitivity analyses of the key assumptions adopted in the discounted cash flow forecasts prepared by management and considering the resulting impact on the impairment charges for the year and whether there were any indicators of management bias;
- 取得管理層在編製貼現現金流量預報時對所採用的 關鍵假設準備的敏感性分析,並考慮由此對本年度 減值數額所產生的影響以及是否存在管理層偏向的 跡象;及
- considering the disclosures in the consolidated financial statements in respect of the impairment assessment of goodwill, including the key assumptions and sensitivities to changes in such assumptions, with reference to the requirements of the prevailing accounting standards.
- 參照現行會計準則之規定,考慮綜合財務報表中有關商譽減值評估的披露,包括關鍵假設及對該等假設變動的敏感性分析。



獨立核數師報告書

Key audit matters (Continued)

關鍵審計事項(續)

Potential impairment of property, plant and equipment and intangible assets of certain of the Group's stores 若干店舖的物業、房產和設備以及無形資產的潛在減值的評估

Refer to notes 9 and 10 and the accounting policies set out in notes 1(i), 1(j) and 1(l)(ii) to the consolidated financial statements.

請參閱綜合財務報表附註9及10以及附註1(i)、1(j)與1(l)(ii)所載的會計政策。

The Key Audit Matter 關鍵審計事項

Certain stores of the Group have sustained losses from operations or have experienced decreasing store turnover or decreasing gross cash flows from operation.

由於 貴集團若干店舖持續經營虧損,或業務營業額減少或總現金流減少。

Management considers that these factors are indicators of potential impairment whereby there is a risk that the carrying value of property, plant and equipment and intangible assets (which represent favourable lease interests) of certain of the Group's stores may not be recoverable in full through the future cash flows to be generated from trading operations of these stores or from disposal of these assets.

管理層認為此乃潛在減值的跡象,據此,該等店舖之物業、房產及設備及無形資產(為有利租賃權益)的賬面價值,存有可能無法通過該等店舖運營或資產出售所產生的未來現金流量得以全數收回的風險。

Management reviews the performance of individual stores at the end of each reporting period to identify stores for which indicators of impairment exist.

於每個報告期末,管理層檢討各家店舖的業績,以識別有減值跡象之店舖。

For those stores where indicators of impairment were identified, the recoverable amount of property, plant and equipment and intangible assets attributable to these stores is determined by management based on value in use calculations on a store-by-store basis. In determining the value in use of these assets, discounted cash flow forecasts were prepared by management for each store for which indicators of impairment were identified.

就已識別有減值跡象之店舖,管理層會根據每家相關店舖的使用價值計算物業、房產及設備以及無形資產的可收回數額。管理層為每家已識別有減值跡象之店舖編製貼現現金流量預報,以釐定其使用價值。

How the matter was addressed in our audit 我們的審計如何處理該事項

Our audit procedures to assess potential impairment of property, plant and equipment and intangible assets of certain of the Group's stores included the following: 我們於評估 貴集團若干店舖的物業、房產和設備以及無形資產的潛在減值時所執行的審計程序包括:

- challenging the Group's impairment assessment model by assessing the impairment indicators identified by management and considering whether the discounted cash flow forecasts on a store-by-store basis supported the carrying value of the relevant assets. We also considered whether the assessment indicated that a reversal of a past impairment was necessary;
- 透過評估管理層識別的減值跡象及考慮每家相關店 舖作出的貼現現金流量預測是否支持相關資產的賬 面價值,對 貴集團的減值評估模式提出質疑。我 們同時考量上述評估是否支持回撥以往的減值;
- using our internal valuation specialists to assist us in evaluating the methodology used by management in the preparation of the discounted cash flow forecasts with reference to the requirements of the prevailing accounting standards;
- 我們在內部估值專家的協助參照現行會計準則之規定,評估管理層在編製貼現現金流量預報時所使用的方法;
- comparing the most significant inputs used in the discounted cash flow forecasts, including future growth rates in revenue, future gross margins and future store operating and administrative expenses, with the historical performance of these stores, store budgets approved by store management, industry reports and agreements signed subsequent to the reporting date;
- 將貼現現金流量預報中使用的關鍵輸入值(包括未來收入增長率、未來毛利率和未來店舖營運和管理費用)與該等店舖的過往表現、管理層批准的財務預算、行業報告和報告期後簽訂的協議作對比;

獨立核數師報告書

Key audit matters (Continued)

關鍵審計事項(續)

Potential impairment of property, plant and equipment and intangible assets of certain of the Group's stores (Continued)

若干店舖的物業、房產和設備以及無形資產的潛在減值的評估(續)

The Key Audit Matter 關鍵審計事項

The preparation of discounted cash flow forecasts involves the exercise of significant management judgement, particularly in estimating future growth rates in revenue, future gross margins and future store operating and administrative expenses and in determining the discount rates applied.

貼現現金流量預報的編製涉及管理層重大的判斷,尤其是在估計未來收入增長率、未來毛利率、未來店舖營運與管理費用,以及確定適用的貼現率。

We identified the potential impairment of property, plant and equipment and intangible assets of certain of the Group's stores as a key audit matter because determining the indicators of impairment and the level of impairment, if any, involves a significant degree of management judgement, particularly in forecasting future cash flows and estimating the recoverable amounts of these assets, both of which are inherently uncertain and could be subject to management bias.

我們將集團若干店舖的物業、房產和設備以及無形資產的 潛在減值識別為關鍵審計事項,因為在確定減值跡象和減 值水平(如有)時,涉及到管理層高度的判斷能力,尤其是 預測未來現金流量和估計該等資產的可收回數額,兩者俱 為內在不確定性的,且可能受管理層的偏向左右。 How the matter was addressed in our audit 我們的審計如何處理該事項

- comparing the most significant inputs used in the discounted cash flow forecasts prepared in the prior year with the current year's performance of these stores to assess the accuracy of the prior year's discounted cash flow forecasts and enquiring of management for any significant variations identified;
- 比較往年編製的貼現現金流量預測中使用的關鍵輸入值與該等店舖當年的業績,以評估往年貼現現金流預測的準確性,並向管理層詢問任何重大差異的原因;
- assessing the discount rates used in the discounted cash flow forecasts, by benchmarking against other similar retailers;
- 透過對比其他同類零售商的標準,評估貼現現金流量預報中使用的貼現率;
- obtaining a sensitivity analysis of the key assumptions adopted in the discounted cash flow forecasts prepared by management and considering the resulting impact on the impairment charge for the year and whether there were any indicators of management bias;
- 取得管理層對於編製的貼現現金流量預報採用的關鍵假設進行敏感性分析,並考慮由此對年度內減值數額的影響以及是否存在管理層偏見的跡象;及
- considering the disclosures in the consolidated financial statements in respect of the impairment assessment of property, plant and equipment and intangible assets of certain of the Group's stores, including the key assumptions and sensitivities to changes in such assumptions, with reference to the requirements of the prevailing accounting standards.
- 參照現行會計準則之規定,考慮綜合財務報表中就 有關 貴集團若干店舖的物業、房產和設備以及無 形資產的潛在減值評估的披露,包括關鍵假設及對 此等假設變動的敏感性分析。



獨立核數師報告書

Key audit matters (Continued)

關鍵審計事項(續)

Recognition of supplier income 供應商收入確認

Refer to the accounting policies set out in note 1(m) to the consolidated financial statements. 請參閱綜合財務報表附註1(m)所載的會計政策。

The Key Audit Matter 關鍵審計事項

The Group earns supplier income under several types of different arrangements with its suppliers. The arrangements vary in nature and size and include volume based discounts and rebates and fees earned from assisting suppliers with their marketing campaigns.

貴集團通過與供應商訂立多種不同安排賺取供應商收入。 該等安排於性質與規模上各有不同,類型包括按量釐定的 折扣和返利,以及通過協助供應商進行營銷活動而收取的 費用。

Volume based discounts and rebates are recognised as a deduction from the cost of purchase of merchandise when the performance conditions associated with them are met.

按量釐定的折扣和返利在符合相關績效條件達成情況下被確認為商品採購成本的扣減額。

Fees earned from assisting suppliers with their marketing campaigns are earned over the period of the contractual agreements with individual suppliers. The total income recognised is, therefore, based on the expected entitlement earned up to the financial reporting date under each agreement.

通過協助供應商進行營銷活動而賺取的費用乃於與個別供 應商訂立的合同協議期內確認為收入。因此,該總收入乃 根據各份協議截至財務報表日期預期賺取的權利而釐定。

We identified recognition of supplier income as a key audit matter because the size and complexity of the arrangements with suppliers increase the risk that the consolidated financial statements may not promptly or accurately reflect the Group's entitlements under the contracts agreed with suppliers.

我們將供應商收入確認確定為關鍵審計事項,因為與供應商訂立安排的規模和複雜性會增加 貴集團與供應商所訂立協議項下的權益可能無法在綜合財務報表中及時或準確地反映的風險。

How the matter was addressed in our audit 我們的審計如何處理該事項

Our audit procedures to assess the recognition of supplier income included the following: 我們於評估供應商收入確認時所執行的審計程序包括:

- understanding and evaluating the design, implementation and operating effectiveness of
 - management's key internal controls over the recognition of supplier income;
- 了解和評估管理層於確認供應商收入時所採用的關鍵內部控制在設計、實施和操作上的有效性;
- assessing the Group's revenue recognition policies in respect of supplier income by inspecting the terms and conditions set out in each type of standard agreement used with suppliers with reference to the requirements of the prevailing accounting standards;
- 審查與供應商使用的各類型標準協議中載列的條款 和條件,以評估 貴集團就供應商收入確認的政策 是否參照現行會計準則之規定;
- evaluating, on a sample basis, the inputs to the information technology applications which calculate volume based discounts and rebates by comparing the inputs with underlying documentation, including sales and purchase volume data and discount and rebate rates in the respective agreements;
- 透過抽樣審閱按量釐定折扣和返利的資訊科技應 用程式之輸入值,並將該等資料與相關文件(包括 銷售和採購數據以及各份協議中載列的折扣和返利 率)作對比;
- evaluating, on a sample basis, the recognition of fees earned from assisting suppliers with their marketing campaigns by inspecting underlying documentation, including supplier income agreements or confirmations from suppliers in respect of the fulfilment of performance conditions; and
- 透過抽樣審閱相關文件(包括供應商收入協議或自供應商有關達成績效條件的確認書)以評估通過協助供應商進行營銷活動所收取費用是否已確認;及

獨立核數師報告書

Key audit matters (Continued)

關鍵審計事項(續)

Recognition of supplier income (Continued) 供應商收入確認(續)	
The Key Audit Matter 關鍵審計事項	How the matter was addressed in our audit 我們的審計如何處理該事項
	 comparing, on a sample basis, the amount of supplier income received by the Group for the year with that confirmed by the respective suppliers through the "invoice-tracking system", which is an on-line platform accessible by both the suppliers and the Group. 透過抽樣比較 貴集團於本年度收取供應商之收入金額,與相關供應商通過「發票追蹤系統」(供應商及 貴集團均可登錄的線上平台)所確認之收入金額。

Valuation of inventories

存貨估值

Refer to note 13 and the accounting policies set out in note 1(m) to the consolidated financial statements. 請參閱綜合財務報表附註13及附註1(m)所載的會計政策。

Inventories are carried at the lower of cost and net realisable value.

存貨乃按成本及可變現淨額兩者中之較低者列賬。

Management reviews the status of inventories on hand on a regular basis to identify slow moving items and may determine either to provide markdowns or to return certain items to suppliers at cost after deduction of unearned supplier income.

管理層定期檢查現有存貨的狀況,以識別滯銷貨品,並決 定是否需要撥備,或在扣除未賺取的供應商收入後按供應 商原始成本向其退回部分貨品。

The provision for inventories is calculated based on an inventory ageing analysis, actual sales and purchase data and management experience and judgement regarding estimated markdowns as well as the current inventory profile.

存貨之撥備,乃根據存貨庫齡分析、實際銷售與採購數據和管理層對估計降價以及當前存貨狀況的經驗和判斷而計 算的。

No provision is provided for inventories returnable to suppliers at their original cost based on the terms set out in certain purchase agreement.

對於根據特定採購協議所載條款按原始成本退回供應商的 存貨,不予計提撥備。 Our audit procedures to assess the valuation of inventories included the following:

我們於評估存貨估值時所執行的審計程序包括:

- understanding and evaluating the design, implementation and operating effectiveness of management's key internal controls over inventory management, including the purchase of inventories and review of inventory status;
- 了解和評估管理層於存貨管理(包括購買存貨和審閱存貨狀態)所採用的關鍵內部控制在設計、實施和操作上的有效性;
- assessing whether the provision for inventories at the year end date was consistent with the Group's inventory provision policy by recalculating the provision for inventories based on the percentages and other parameters in the Group's inventory provision policy and considering the Group's inventory provision policy with reference to the requirements of the prevailing accounting standards;
- 透過 貴集團存貨撥備政策下的各項百分比和其他 參數重新計算存貨撥備,以評估 貴集團於年末之 存貨撥備是否與存貨撥備政策一致;及考慮 貴集 團的存貨撥備政策是否符合現行會計準則的要求;

獨立核數師報告書

Key audit matters (Continued)

關鍵審計事項(續)

Valuation	of inventories	(Continued)
存貨估值(續)	

The Key Audit Matter 關鍵審計事項

We identified the valuation of inventories as a key audit matter because determining an appropriate provision for inventories involves significant management judgement in determining the markdowns necessary to sell slow moving inventories which cannot be returned to suppliers.

我們識別存貨估值為關鍵審計事項,因於釐定適當的存貨 撥備時,管理層需就銷售不能退回供應商的滯銷貨品之降 價金額,作出重大判斷。

How the matter was addressed in our audit 我們的審計如何處理該事項

- assessing, on a sample basis, whether items in the inventory ageing report were classified within the appropriate ageing bracket by comparing the details with the respective purchase records for the selected sample:
- 透過抽樣審核於存貨庫齡報告中所列項目是否被劃分在適當的庫齡區間內,並將該等貨品項目與相應的採購記錄作對比;
- evaluating the Group's inventory provision policy by comparing management's forecasts of markdowns for a sample of inventories in prior years to the historical sales amounts and markdown data for the current and prior years; and
- 透過將管理層對過往年度存貨降價預測的抽查樣本與歷史銷售額、現時及過往年度的降價數據作對比,評估 貴集團的存貨撥備政策;及
- assessing the enforceability of inventory return arrangements agreed with suppliers, on a sample basis, by inspecting the terms set in the respective purchase agreements, and evaluating the Group's inventory provision policy for returnable items by comparing the actual losses resulting from the return of inventories to suppliers, including additional transportation costs and the reduction in purchase related supplier income, with the total amount of inventory returns in prior years.
- 透過抽樣審核採購協議中載列的條款,對與供應商 訂立存貨退貨安排的可強制執行性進行評估,並透 過將存貨退回供應商所產生的實際損失(包括額外 運輸成本和相關供應商收入減少)與過往年度的存 貨回報總額作對比,評估 貴集團可退回貨品的存 貨撥備政策。



獨立核數師報告書

Information other than the consolidated financial statements and auditor's report thereon

The directors are responsible for the other information. The other information comprises all the information included in the annual report, other than the consolidated financial statements and our auditor's report thereon.

Our opinion on the consolidated financial statements does not cover the other information and we do not express any form of assurance conclusion thereon.

In connection with our audit of the consolidated financial statements, our responsibility is to read the other information and, in doing so, consider whether the other information is materially inconsistent with the consolidated financial statements or our knowledge obtained in the audit or otherwise appears to be materially misstated.

If, based on the work we have performed, we conclude that there is a material misstatement of this other information, we are required to report that fact. We have nothing to report in this regard.

Responsibilities of the directors for the consolidated financial statements

The directors are responsible for the preparation of the consolidated financial statements that give a true and fair view in accordance with HKFRSs issued by the HKICPA and the disclosure requirements of the Hong Kong Companies Ordinance and for such internal control as the directors determine is necessary to enable the preparation of consolidated financial statements that are free from material misstatement, whether due to fraud or error.

In preparing the consolidated financial statements, the directors are responsible for assessing the Group's ability to continue as a going concern, disclosing, as applicable, matters related to going concern and using the going concern basis of accounting unless the directors either intend to liquidate the Group or to cease operations, or have no realistic alternative but to do so.

The directors are assisted by the Audit Committee in discharging their responsibilities for overseeing the Group's financial reporting process.

綜合財務報表及其核數師報告以 外之信息

董事需對其他信息負責。其他信息包括刊載於 年報內的全部信息,但不包括綜合財務報表及 我們的核數師報告。

我們對綜合財務報表的意見並不涵蓋其他信息,我們亦不對該等其他信息發表任何形式的 鑒證結論。

結合我們對綜合財務報表的審計,我們的責任 是閱讀其他信息,在此過程中,考慮其他信息 是否與綜合財務報表或我們在審計過程中所了 解的情況存在重大抵觸或者似乎存在重大錯誤 陳述的情況。


基於我們已執行的工作,如果我們認為其他信息存在重大錯誤陳述,我們需要報告該事實。 在這方面,我們沒有任何報告。

董 事 就 綜 合 財 務 報 表 須 承 擔 之 責 任

董事須負責根據香港會計師公會頒佈之香港財務報告準則及香港公司條例之披露要求擬備真實而中肯的綜合財務報表,並對其認為為使綜合財務報表的擬備不存在由於欺詐或錯誤而導致之重大錯誤陳述所需的內部監控負責。

在編製綜合財務報表時,董事負責評估 貴集團持續經營的能力,並在適用情況下披露與持續經營有關之事項,以及使用持續經營為會計基礎,除非董事有意將 貴集團清盤或停止經營,或別無其他實際的替代方案。

審計委員會協助董事履行監督 貴集團的財務 報表過程的責任。



獨立核數師報告書

Auditor's responsibilities for the audit of the consolidated financial statements

Our objectives are to obtain reasonable assurance about whether the consolidated financial statements as a whole are free from material misstatement, whether due to fraud or error, and to issue an auditor's report that includes our opinion. This report is made solely to you, as a body, and for no other purpose. We do not assume responsibility towards or accept liability to any other person for the contents of this report.

Reasonable assurance is a high level of assurance but is not a guarantee that an audit conducted in accordance with HKSAs will always detect a material misstatement when it exists. Misstatements can arise from fraud or error and are considered material if, individually or in the aggregate, they could reasonably be expected to influence the economic decisions of users taken on the basis of these consolidated financial statements.

As part of an audit in accordance with HKSAs, we exercise professional judgement and maintain professional scepticism throughout the audit. We also:

- Identify and assess the risks of material misstatement of the consolidated financial statements, whether due to fraud or error, design and perform audit procedures responsive to those risks, and obtain audit evidence that is sufficient and appropriate to provide a basis for our opinion. The risk of not detecting a material misstatement resulting from fraud is higher than for one resulting from error, as fraud may involve collusion, forgery, intentional omissions, misrepresentations or the override of internal control.
- Obtain an understanding of internal control relevant to the audit in order to design audit procedures that are appropriate in the circumstances but not for the purpose of expressing an opinion on the effectiveness of the Group's internal control.
- Evaluate the appropriateness of accounting policies used and the reasonableness of accounting estimates and related disclosures made by the directors.
- Conclude on the appropriateness of the directors' use of the going concern basis of accounting and, based on the audit evidence obtained, whether a material uncertainty exists related to events or conditions that may cast significant doubt on the Group's ability to continue as a going concern. If we conclude that a material uncertainty exists, we are required to draw attention in our auditor's report to the related disclosures in the consolidated financial statements or, if such disclosures are inadequate, to modify our opinion. Our conclusions are based on the audit evidence obtained up to the date of our auditor's report. However, future events or conditions may cause the Group to cease to continue as a going concern.

核數師就審計綜合財務報表承擔 之責任

我們的目標,是對綜合財務報表整體是否不存在由於舞弊或錯誤而導致的重大錯誤陳述取得合理保證,並出具包括我們意見的核數師報告。我們僅向整體股東報告。除此以外,我們的報告不可用作其他用途。我們概不就本報告的內容,對任何其他人士負責或承擔法律責任。

合理保證是高水平的保證,但不能保證按照香港審計準則進行的審計,在某一重大錯誤陳述存在時總能發現。錯誤陳述可以由舞弊或錯誤引起,如果合理預期它們單獨或滙總起來可能影響綜合財務報表使用者依賴財務報表所作出的經濟決定,則有關的錯誤陳述可被視作重大。

在根據香港審計準則進行審計的過程中,我們運用了專業判斷,保持了專業懷疑態度。我們亦:

- 了解與審計相關的內部監控,以設計適當的審計程序,但目的並非對貴集團內部監控的有效性發表意見。
- 評價董事所採用會計政策的恰當性及作 出會計估計和相關披露的合理性。

獨立核數師報告書

Auditor's responsibilities for the audit of the consolidated financial statements (Continued)

- Evaluate the overall presentation, structure and content of the consolidated financial statements, including the disclosures, and whether the consolidated financial statements represent the underlying transactions and events in a manner that achieves fair presentation.
- Obtain sufficient appropriate audit evidence regarding the financial information of the entities or business activities within the Group to express an opinion on the consolidated financial statements. We are responsible for the direction, supervision and performance of the group audit. We remain solely responsible for our audit opinion.

We communicate with the Audit Committee regarding, among other matters, the planned scope and timing of the audit and significant audit findings, including any significant deficiencies in internal control that we identify during our audit.

We also provide the Audit Committee with a statement that we have complied with relevant ethical requirements regarding independence and communicate with them all relationships and other matters that may reasonably be thought to bear on our independence and, where applicable, related safeguards.

From the matters communicated with the Audit Committee, we determine those matters that were of most significance in the audit of the consolidated financial statements of the current period and are therefore the key audit matters. We describe these matters in our auditor's report unless law or regulation precludes public disclosure about the matter or when, in extremely rare circumstances, we determine that a matter should not be communicated in our report because the adverse consequences of doing so would reasonably be expected to outweigh the public interest benefits of such communication.

The engagement partner on the audit resulting in this independent auditor's report is Wai Ka Lun.

核數師就審計綜合財務報表承擔 之責任(續)

- 評價綜合財務報表的整體列報方式、結構和內容,包括披露,以及綜合財務報表是否中肯反映交易和事項。
- 就 貴集團內實體或業務活動的財務信息獲取充足、適當的審計憑證,以便對綜合財務報表發表意見。我們負責 貴集團審計的方向、監督和執行。我們為審計意見承擔全部責任。

除其他事項外,我們與審計委員會溝通了計劃 的審計範圍、時間安排、重大審計發現等,包 括我們在審計中識別出內部監控的任何重大缺 陷。

我們還向審計委員會提交聲明,說明我們已符合有關獨立性的相關專業道德要求,並與他們 溝通有可能合理地被認為會影響我們獨立性的 所有關係和其他事項,以及在適用的情況下, 相關的防範措施。

從與審計委員會溝通的事項中,我們確定哪些事項對本期綜合財務報表的審計最為重要,因而構成關鍵審計事項。我們在核數師報告事項,除非法律法規不允許公開披露追些事項,或在極端罕見的情況下,如果合理預期在我們報告中溝通某事項造成的負面後果超過產生的公眾利益,我們決定不應在報告中溝通該事項。

出具本獨立核數師報告的審計項目合夥人是 韋家倫。

KPMG

Certified Public Accountants 8th Floor, Prince's Building 10 Chater Road Central, Hong Kong

23 February 2018

畢馬威會計師事務所 *執業會計師* 香港中環 遮打道十號 太子大廈八樓

二零一八年二月二十三日



Consolidated Statement of Profit or Loss

綜合損益表

For the year ended 31 December 2017 (Expressed in Renminbi Yuan) 截至二零一七年十二月三十一日止年度(以人民幣元為單位)

		Note 附註	2017 二零一七年 RMB'000 人民幣千元	2016 二零一六年 RMB'000 人民幣千元
Revenue	收入	2	9,655,191	10,085,679
Cost of sales	銷售成本	13	(7,918,689)	(8,347,148)
Gross profit	毛利		1,736,502	1,738,531
Other revenue Other net loss Distribution and store operating costs Administrative expenses	其他收益 其他虧損淨額 商店配送及營運成本 行政費用	3 3	605,349 (41,531) (1,707,119) (266,395)	539,608 (415,507) (1,892,055) (402,505)
Profit/(loss) from operations	經營溢利/(虧損)		326,806	(431,928)
Finance costs	融資成本	4(a)	(101,554)	(82,783)
Profit/(loss) before taxation	除税前溢利/(虧損)	4	225,252	(514,711)
Income tax	所得税	5	(46,212)	(22,889)
Profit/(loss) for the year	年度溢利/(虧損)		179,040	(537,600)
Attributable to: Equity shareholders of the Company Non-controlling interests	以下人士應佔: 本公司股東 非控股權益		179,040 -	(537,587) (13)
Profit/(loss) for the year	年度溢利/(虧損)		179,040	(537,600)
Earnings/(loss) per share Basic (RMB cents)	每股溢利/(虧損) 基本(人民幣分)	8	0.80	(2.41)
Diluted (RMB cents)	攤薄(人民幣分)		0.80	(2.41)



Consolidated Statement of Profit or Loss and Other Comprehensive Income 綜合損益及其他全面收益報表

For the year ended 31 December 2017 (Expressed in Renminbi Yuan) 截至二零一七年十二月三十一日止年度(以人民幣元為單位)

こ零一七年 RMB'000 人民幣千元 RMB'			166,642	(525,482)
Topolity (loss) for the year 年度溢利/(虧損) 179,040 人民幣千元 人民幣千元	Equity shareholders of the Company	本公司股東	166,642	(525,469) (13)
こ零一七年 RMB'000 人民幣千元 二零一六年 RMB'000 人民幣千元 八民幣千元 八民幣千元 八民幣千元 八民幣千元 八民幣千元 八民幣千元 八民幣千元 八民幣千元 八民幣千元 八日本	Total comprehensive income for the year	年度全面收益總額	166,642	(525,482)
二零一七年 二零一七年 二零一六年 RMB'000 人民幣千元 人民幣千元 人民幣千元 人民幣千元 Other comprehensive income for the 年度其他全面收益	Item that may be reclassified subsequently to profit or loss: Exchange differences on translation of financial statements of entities outside	之項目: 換算中華人民共和國 (「中國」)以外公司財	(12,398)	12,118
二零一七年 二零一六: RMB'000 RMB'000	Other comprehensive income for the	年度其他全面收益	179,040	(537,600)
			二零一七年 RMB'000	2016 二零一六年 RMB'000 人民幣千元

Consolidated Statement of Financial Position

綜合財務狀況報表

As at 31 December 2017 (Expressed in Renminbi Yuan) 於二零一七年十二月三十一日(以人民幣元為單位)

			31 December 2017	31 December 2016
			二零一七年十二月	二零一六年 十二月
			三十一日	三十一目
		Note 附註	RMB'000 人民幣千元	RMB'000 人民幣千元
Non-current assets	非流動資產			
Property, plant and equipment Interests in leasehold land held for	物業、房產及設備營運租賃之自用土地	9	1,690,445	1,560,671
own use under operating leases	租賃權益	9	122,771	129,064
			1,813,216	1,689,735
Intangible assets Goodwill	無形資產 商譽	10 11	137,455 2,654,252	145,568 2,654,252
Prepaid lease payments for premises	預付物業租賃費	11	10,303	10,851
Other long-term prepayments Deferred tax assets	其他長期預付費用 遞延税項資產	23(b)	34,972	9,461 35,647
			4,650,198	4,545,514
Current assets Prepaid lease payments for premises Inventories Trade and other receivables Pledged bank deposits Cash and cash equivalents	流動資產 預付物業租賃費 存貨 營運及其他應收款項 已抵押銀行存款 現金及現金等額	13 14 15 16	4,099 1,144,710 849,084 59,865 166,115	5,388 1,240,544 830,302 59,545 204,920
			2,223,873	2,340,699
Current liabilities Trade and other payables Bank loans and overdrafts Loans from controlling shareholder Other loans Obligations under finance leases Current taxation Provisions	流動負債 營運及其他應付款項 銀行貸款及透支 應付控股股東貸款 其他貸款 融資租賃責任 即期税項 撥備	17 18 19 20 21 23(a) 22	3,786,001 229,946 913,009 43,402 12,909 27,237 7,978	3,885,544 222,900 - - 11,345 17,823 28,069
			5,020,482	4,165,681
Net current liabilities	流動負債淨額		(2,796,609)	(1,824,982)
Total assets less current liabilities	總資產減流動負債		1,853,589	2,720,532



Consolidated Statement of Financial Position

綜合財務狀況報表

As at 31 December 2017 (Expressed in Renminbi Yuan) 於二零一七年十二月三十一日(以人民幣元為單位)

		Note 附註	31 December 2017 二零一七年 十二月 三十一日 RMB'000 人民幣千元	31 December 2016 二零一六年 十二月 三十一日 RMB'000 人民幣千元
Non-current liabilities Loans from controlling shareholder Other loans Obligations under finance leases Deferred tax liabilities	非流動負債 應付控股股東貸款 其他貸款 融資租賃責任 遞延税項負債	19 20 21 23(b)	- 129,530 34,489	971,877 46,446 142,439 36,842
			164,019	1,197,604
NET ASSETS	資產淨額		1,689,570	1,522,928
CAPITAL AND RESERVES Share capital Reserves	資本及儲備 股本 儲備	24(c)	405,726 1,283,844	405,726 1,117,202
TOTAL EQUITY	權益總額		1,689,570	1,522,928

Approved and authorised for issue by the board of directors on 23 February 2018.

於二零一八年二月二十三日獲董事會批准及授 權刊發。

Soopakij Chearavanont 謝吉人 Director 董事 Umroong Sanphasitvong

Director

董事



67

Consolidated Statement of Changes in Equity

綜合權益變動報表

For the year ended 31 December 2017 (Expressed in Renminbi Yuan) 截至二零一七年十二月三十一日止年度(以人民幣元為單位)

Attributable to equity shareholders of the Company 本公司股東應佔

		Share capital 股本 (note 24(c)) (附註24(c)) RMB'000 人民幣千元	Share premium 股份溢價 (note 24(d)) (附註24(d)) RMB'000 人民幣千元	Revaluation reserve 重估儲備 (note 24(d)) (附註24(d)) RMB'000 人民幣千元	Exchange reserve 匯兑儲備 (note 24(d)) (附註24(d)) RMB' 000 人民幣千元	Accumulated losses 累計虧損 RMB'000 人民幣千元	Total 總額 RMB'000 人民幣千元	Non- controlling interests 非控股權益 RMB'000 人民幣千元	Total 總額 RMB'000 人民幣千元
At 1 January 2016	於二零一六年一月一日	405,726	1,933,161	(9,166)	240,885	(522,209)	2,048,397	1,624	2,050,021
Loss for the year Other comprehensive income	年度虧損 其他全面收益	-	-	-	- 12,118	(537,587)	(537,587) 12,118	(13)	(537,600) 12,118
Total comprehensive income for the year	年度全面收益總額	_	_	-	12,118	(537,587)	(525,469)	(13)	(525,482)
Disposal of two subsidiaries	出售兩家附屬公司							(1,611)	(1,611)
At 31 December 2016	於二零一六年 十二月三十一日	405,726	1,933,161	(9,166)	253,003	(1,059,796)	1,522,928	-	1,522,928
At 1 January 2017	於二零一七年一月一日	405,726	1,933,161	(9,166)	253,003	(1,059,796)	1,522,928	-	1,522,928
Profit for the year	年度溢利	-	-	-	-	179,040	179,040	-	179,040
Other comprehensive income	其他全面收益	-	-	-	(12,398)	-	(12,398)	-	(12,398)
Total comprehensive income for the year	年度全面收益總額	<u>-</u>	<u></u>	<u>-</u>	(12,398)	179,040	166,642	<u>-</u>	166,642
At 31 December 2017	於二零一七年 十二月三十一日	405,726	1,933,161	(9,166)	240,605	(880,756)	1,689,570	-	1,689,570

Consolidated Cash Flow Statement

綜合現金流量報表

For the year ended 31 December 2017 (Expressed in Renminbi Yuan) 截至二零一七年十二月三十一日止年度(以人民幣元為單位)

		Note 附註	2017 二零一七年 RMB'000 人民幣千元	2016 二零一六年 RMB'000 人民幣千元
Operating activities Profit/(loss) before taxation Adjustments for:	營運業務 除税前溢利/(虧損) 經以下調整:		225,252	(514,711)
Depreciation of property, plant and equipment Amortisation of land lease premium Amortisation of intangible assets Impairment losses	物業、房產及設備之折舊 土地租賃價款之攤銷 無形資產之攤銷 減值虧損	4(c) 4(c) 4(c)	187,614 6,293 8,113	185,656 6,294 10,250 351,206
Net loss on disposal of property, plant and equipment Gain on disposal of two subsidiaries Finance costs	出售物業、房產及設備之 淨虧損 出售兩家附屬公司之溢利 融資成本	3 4(a)	10,902 - 101,554	26,437 (148) 82,783
Interest income Net foreign exchange (gain)/loss Loss/(gain) on the forward foreign	利息收入 外幣匯兑淨(溢利)/ 虧損 遠期外匯期貨合約之	3	(2,273)	(2,633) 75,861
Operating profit before changes in working capital	虧損/(溢利) 營運資金變動前之營運溢利	3	103,678 568,084	(37,849)
Decrease in prepaid lease payments for premises Decrease/(increase) in inventories Increase in bank deposits pledged for	預付物業租賃費減少 存貨減少/(增加) 存貨採購及向業主擔保之銀		1,837 95,834	17,462 (21,222)
inventory purchases and guarantees to landlords Increase in trade and other receivables (Decrease)/increase in trade and other payables	行存款抵押增加 營運及其他應收款項增加 營運及其他應付款項 (減少)/增加		(320) (58,601) (264,573)	(109) (83,337) 150,887
Cash generated from operations PRC income tax paid	營運產生之現金 已付中國税項	23(a)	342,261 (38,476)	246,827 (35,236)
Net cash generated from operating activities	營運業務產生之現金淨額		303,785	211,591

The notes on pages 70 to 137 form part of these financial 第70至137頁之附註乃本財務報表之部份。statements.

Consolidated Cash Flow Statement

綜合現金流量報表

For the year ended 31 December 2017 (Expressed in Renminbi Yuan) 截至二零一七年十二月三十一日止年度(以人民幣元為單位)

		Note 附註	2017 二零一七年 RMB'000 人民幣千元	2016 二零一六年 RMB'000 人民幣千元
Investing activities Payment for purchases of property, plant and equipment Interest received Proceeds from disposal of property, plant and equipment Net cash inflows from disposal of seven stores to WSL Net cash inflows from disposal of two subsidiaries	投資業務 購買物業、房產及設備之 付款 已收利息 出售物業、房產及設備之 計學項 出售工家店舖予WSL之 現生主 現中 出售兩家 計學 出 出 明 明 出 明 明 明 明 明 明 明 明 明 明 明 明 明 明		(225,768) 2,273 2,135 –	(198,197) 2,633 4,336 26,657 4,738
Net cash used in investing activities	投資業務使用之現金淨額		(221,360)	(159,833)
Financing activities Proceeds from bank loans Proceeds from loans from	融資業務 銀行貸款之款項 控股股東貸款之款項	16(b)	329,549	204,900
controlling shareholder Repayment of bank loans Capital element of finance leases paid Interest element of finance leases paid Interest on bank loans paid Interest on other loans and loans	銀行貸款之還款 支付融資租賃之本金部份 支付融資租賃之利息部份 銀行貸款之利息 其他貸款及控股股東貸款之	16(b) 16(b) 16(b) 16(b)	(304,503) (11,345) (14,690) (10,268)	971,877 (1,102,386) (9,895) (15,725) (48,848)
from controlling shareholder paid Interest on issuance of bank accepted bills	利息銀行發出之承兑匯票利息	16(b) 16(b)	(66,084) (495)	(1,083) (8,869)
Loan arrangement and guarantee fees paid	支付貸款安排及擔保費用	16(b)	(1,889)	(21,723)
Cash paid on settlement of the forward foreign exchange contracts	遠期外匯期貨合約結算時 所支付之現金	16(b)	(22,355)	
Net cash used in financing activities	融資業務使用之現金淨額		(102,080)	(31,752)
Net (decrease)/increase in cash and cash equivalents	現金及現金等額 (減少)/增加淨額		(19,655)	20,006
Effect of foreign exchange rate changes	外幣匯率轉變之影響		(1,150)	1,072
Cash and cash equivalents at 1 January	於一月一日之現金及 現金等額		186,920	165,842
Cash and cash equivalents at 31 December	於十二月三十一日之 現金及現金等額	16(a)	166,115	186,920

The notes on pages 70 to 137 form part of these financial \$%70\$ \$%137

第70至137頁之附註乃本財務報表之部份。



財務報表附註

For the year ended 31 December 2017 (Expressed in Renminbi Yuan unless otherwise indicated) 截至二零一七年十二月三十一日止年度 (除另有説明外,以人民幣元為單位)

1 SIGNIFICANT ACCOUNTING POLICIES

(a) Statement of compliance

These financial statements have been prepared in accordance with all applicable Hong Kong Financial Reporting Standards ("HKFRSs"), which collective term includes all applicable individual Hong Kong Financial Reporting Standards, Hong Kong Accounting Standards ("HKASs") and Interpretations issued by the Hong Kong Institute of Certified Public Accountants ("HKICPA"), accounting principles generally accepted in Hong Kong and the disclosure requirements of the Hong Kong Companies Ordinance. These financial statements also comply with the applicable disclosure provisions of the Rules Governing the Listing of Securities on The Stock Exchange of Hong Kong Limited ("the Listing Rules"). Significant accounting policies adopted by the Group are disclosed below.

The HKICPA has issued certain new and revised HKFRSs that are first effective or available for early adoption for the current accounting period of the Group and the Company. Note 1(e) provides information on any changes in accounting policies resulting from initial application of these developments to the extent that they are relevant to the Group for the current and prior accounting periods reflected in these financial statements.

(b) Basis of preparation of the financial statements

The consolidated financial statements for the year ended 31 December 2017 comprise the Company and its subsidiaries (together referred to as the "Group").

As the Group's hypermarket stores are all located in the PRC and most of the Group's transactions are conducted and denominated in Renminbi ("RMB"), which is the functional currency of the Company's operating subsidiaries, the financial statements are presented in RMB, rounded to the nearest thousand, unless otherwise stated. The functional currency of the Company is Hong Kong Dollars ("HK\$").

As at 31 December 2017, the Group had net current liabilities of approximately RMB2,796.6 million (2016: RMB1,825.0 million).

In view of this circumstance, the directors have given careful consideration to the future liquidity and performance of the Group and its available sources of finance in assessing whether the Group will have sufficient financial resources to continue as a going concern.

1 主要會計政策

(a) 合規聲明

香港會計師公會已頒佈若干首次生效或可供本集團及本公司於即期會計期間提早採納之新訂及經修訂香港財務報告準則。附註1(e)提供有關於首次應用此等發展導致與本集團即期及過往會計期間有關,並反映於本財務報表會計政策之任何變動資料。

(b) 財務報表編製基準

截至二零一七年十二月三十一日止年 度之綜合財務報表包括本公司及其附 屬公司(統稱「本集團」)。

由於本集團之大型超市全部位於中國 及本集團大部份交易均以人民幣(「人 民幣」)(本公司營運附屬公司之功能 貨幣)進行及結算,本財務報表以人 民幣呈列,除另有說明外,計算至最 接近千位。本公司之功能貨幣為港元 (「港元」)。

於二零一七年十二月三十一日,本 集團之流動負債淨額約為人民幣 2,796,600,000元(二零一六年:人民 幣1,825,000,000元)。

鑑於此情況,本公司董事對本集團之 未來流動資金與業績及其可能之資金 來源以評估本集團是否將有充足財務 資源繼續持續經營已作出仔細考慮。

財務報表附註

. For the year ended 31 December 2017 (Expressed in Renminbi Yuan unless otherwise indicated) 截至二零一七年十二月三十一日止年度(除另有説明外,以人民幣元為單位)

1 SIGNIFICANT ACCOUNTING POLICIES (Continued)

(b) Basis of preparation of the financial statements (Continued)

The directors note that the Group generated net cash from operating activities of approximately RMB303.8 million during the year (2016: RMB211.6 million). With the continuing efforts taken to streamline the Group's organisation structure and to reduce operating costs. The Group made net profit of RMB179.0 million during the year (2016: net loss of RMB537.6 million).

As disclosed in note 19, as at 31 December 2017, the Group has loans from its controlling shareholder, C.P. Holding (BVI) Investment Company Limited ("CPH"), amounting to approximately USD139.8 million (equivalent to RMB913.0 million), which are repayable in December 2018.

The Company has received a letter of support from CPH, which confirmed that it will continue to provide adequate support to the Group so as to enable it to continue its operations for the foreseeable future. The Directors consider that CPH will continue, and be able, to do so.

Based on the Group's 2018 business plan and cash flow forecast and unused bank facilities on hand, the directors believe the Group will generate sufficient cash flows to meet its liabilities as and when they fall due in the next twelve months. In preparing the cash flow forecast, the directors also consider the Group's ultimate holding company will continue to support the Group to the extent necessary.

In view of the above, the directors consider that the Group will generate sufficient financial resources for its working capital and capital expenditure requirements and that it will be able to meet its financial obligations as when they fall due. Accordingly, the consolidated financial statements have been prepared on a going concern basis.

(c) Basis of measurement

The measurement basis used in the preparation of the financial statements is the historical cost basis except that the derivative financial instruments are stated at their fair value as explained in note 1(h).

1 主要會計政策(續)

(b) 財務報表編製基準(續)

董事注意到,本集團於年內產生經營活動所得現金淨額約為人民幣303,800,000元(二零一六年:人民幣211,600,000元)。隨著不斷努力精簡本集團組織架構及降低經營成本,本集團年內產生淨溢利人民幣179,000,000元(二零一六年:淨虧損人民幣537,600,000元)。

如附註19所披露,本集團於二零一七年十二月三十一日取得由控股股東,C.P. Holding(BVI) Investment Company Limited (「CPH」) 借出於二零一八年十二月到期的貸款,金額約為139,800,000美元 (相等於人民幣913,000,000元)。

本公司已從CPH收到一份支持函件確認將繼續向本集團提供充足支持,以使其於可預見將來繼續其運作。董事認為CPH將繼續及有能力作出支持。

根據本集團二零一八年之業務計劃及 現金流量預報及現有未用銀行信貸 額,董事相信本集團將會產生充足現 金流以應付其於未來十二個月內到期 之債務。於編製現金流量預報時,董 事亦已考慮本集團之最終控股公司在 所需程度上將繼續支持本集團。

鑑於上文所述,董事認為本集團將擁有充足財務資源以應付其營運資金及資本開支要求,並能應付其到期之財務責任。據此,本綜合財務報告以持續經營基準而編製。

(c) 計量基準

除已於附註1(h)解釋之衍生金融工具 乃按公允值列賬外,編製此等財務報 表所採用之計量基準為歷史成本法。



財務報表附註

For the year ended 31 December 2017 (Expressed in Renminbi Yuan unless otherwise indicated) 截至二零一七年十二月三十一日止年度 (除另有説明外,以人民幣元為單位)

1 SIGNIFICANT ACCOUNTING POLICIES (Continued)

(d) Use of estimation and judgement

The preparation of financial statements in conformity with HKFRSs requires management to make judgements, estimates and assumptions that affect the application of policies and reported amounts of assets, liabilities, income and expenses. The estimates and associated assumptions are based on historical experience and various other factors that are believed to be reasonable under the circumstances, the results of which form the basis of making the judgements about carrying values of assets and liabilities that are not readily apparent from other sources. Actual results may differ from these estimates.

The estimates and underlying assumptions are reviewed on an ongoing basis. Revisions to accounting estimates are recognised in the period in which the estimate is revised if the revision affects only that period, or in the period of the revision and future periods if the revision affects both current and future periods.

Judgements made by management in the application of HKFRSs that have significant effect on the financial statements and major sources of estimation uncertainty are discussed in note 32.

(e) Change in accounting policies

The HKICPA has issued several of amendments to HKFRSs that are first effective for the current accounting period of the Group. None of these impact on the accounting policies of the Group.

The Group has not applied any new standard or interpretation that is not yet effective for the current accounting period.

主要會計政策(續)

(d) 使用估計及判斷

編製符合香港財務報告準則之財務報表需要管理層作出影響採納政策金額以及開支之報告,以及開支之報告,以過往經驗及在若干情況下屬的。該等估計及假設以過往經驗及在若干情況下屬合理之不同其他因素作依據,所得產及轉成未能從其他來源得出之資產果或會情販面值之判斷基準。實際結果或會有別於該等估計。

本集團會持續檢討該等估計及相關假設。倘會計估計之修訂僅影響當期, 將於該段期間確認有關修訂;或倘修 訂影響當期及未來期間,將於修訂當 期及未來期間確認有關修訂。

有關管理層在應用香港財務報告準則 時所作出對財務報表有重大影響之判 斷,及不明確估計之主要來源,已於 附註32詳述。

(e) 會計政策之變動

香港會計師公會已頒佈幾項香港財務 報告準則之修訂本,於本集團即期會 計期間首次生效。採納有關準則對本 集團之會計政策並無重大影響。

本集團於即期會計期間並未採納任何尚未生效之新準則或詮釋。



財務報表附註

。 For the year ended 31 December 2017 (Expressed in Renminbi Yuan unless otherwise indicated) 截至二零一七年十二月三十一日止年度(除另有説明外,以人民幣元為單位)

1 SIGNIFICANT ACCOUNTING POLICIES (Continued)

(f) Subsidiaries and non-controlling interests

Subsidiaries are entities controlled by the Group. The Group controls an entity when it is exposed, or has rights, to variable returns from its involvement with the entity and has the ability to affect those returns through its power over the entity. When assessing whether the Group has power, only substantive rights (held by the Group and other parties) are considered.

An investment in a subsidiary is consolidated into the consolidated financial statements from the date that control commences until the date that control ceases. Intra-group balances, transactions and cashflows and any unrealised profits arising from intra-group transactions are eliminated in full in preparing the consolidated financial statements. Unrealised losses resulting from intra-group transactions are eliminated in the same way as unrealised gains but only to the extent that there is no evidence of impairment.

Non-controlling interests represent the equity in a subsidiary not attributable directly or indirectly to the Company, and in respect of which the Group has not agreed any additional terms with the holders of those interests which would result in the Group as a whole having a contractual obligation in respect of those interests that meets the definition of a financial liability. For each business combination, the Group can elect to measure any non-controlling interests either at fair value or at the non-controlling interests' proportionate share of the subsidiary's net identifiable assets. Non-controlling interests are presented in the consolidated statement of financial position within equity, separately from equity attributable to the equity shareholders of the Company. Non-controlling interests in the results of the Group are presented on the face of the consolidated statement of profit or loss and the consolidated statement of profit or loss and other comprehensive income as an allocation of the total profit or loss and the total comprehensive income for the year between non-controlling interests and the equity shareholders of the Company.

Changes in the Group's interests in a subsidiary that do not result in a loss of control are accounted for as equity transactions, whereby adjustments are made to the amounts of controlling and non-controlling interests within consolidated equity to reflect the change in relative interests, but no adjustments are made to goodwill and no gain or loss is recognised.

1 主要會計政策(續)

(f) 附屬公司及非控股權益

附屬公司乃本集團控制之企業。當本 集團通過參與一家企業之經營以承 可變動回報的風險或取得相應權利, 以及有運用權力影響該等回報金額的 能力,均視有控制權。於評估本集團 是否有權力時,惟由本集團及其他人 士持有的實質性權力才被考慮。

本集團於附屬公司之權益變動,如不 會導致喪失控制權,便會按權益交易 列賬,並在綜合權益項目中調整控股 及非控股權益之數額,以反映相關權 益之變動,惟不會調整商譽及不會確 認損益。

財務報表附註

For the year ended 31 December 2017 (Expressed in Renminbi Yuan unless otherwise indicated) 截至二零一七年十二月三十一日止年度 (除另有説明外,以人民幣元為單位)

1 SIGNIFICANT ACCOUNTING POLICIES (Continued)

(f) Subsidiaries and non-controlling interests (Continued)

When the Group loses control of a subsidiary, it is accounted for as a disposal of the entire interest in that subsidiary, with a resulting gain or loss being recognised in profit or loss. Any interest retained in that former subsidiary at the date when control is lost is recognised at fair value and this amount is regarded as the fair value on initial recognition of a financial asset or, when appropriate, the cost on initial recognition of an investment in an associate or joint venture.

In the Company's statement of financial position, an investment in a subsidiary is stated at cost less impairment losses (see note 1(I)), unless the investment is classified as held for sale (or included in a disposal group that is classified as held for sale).

(g) Goodwill

Goodwill arising on the acquisition of subsidiaries represents the excess of (i) the aggregate of the fair value of the consideration transferred, the amount of any non-controlling interest in the acquiree and the fair value of the Group's previously held equity interest in the acquiree; over (ii) the net fair value of the acquiree's identifiable assets and liabilities measured as at the acquisition date.

When (ii) is greater than (i), then the excess is recognised immediately in profit or loss as a gain on a bargain purchase.

Goodwill is stated at cost less accumulated impairment losses. Goodwill arising on a business combination is allocated to each cash-generating unit ("CGU"), or groups of CGUs, that is expected to benefit from the synergies of the combination and is tested annually for impairment (see note 1(I)).

On disposal of a CGU during the year, any attributable amount of purchased goodwill is included in the calculation of the profit or loss on disposal.

(h) Derivative financial instruments

Derivative financial instruments are recognised initially at fair value. At the end of each reporting period the fair value is remeasured. The gain or loss on remeasurement to fair value is recognised immediately in profit or loss.

1 主要會計政策(續)

(f) 附屬公司及非控股權益(續)

當本集團失去於附屬公司之控制權時,按出售有關附屬公司之全部權益列賬,由此產生溢利或虧損在捐關於屬公司之權益,接公允值確認於屬公司之權益,接公允值確認於產資性其公允值,或(如適用)在資始時當認於聯營公司或合營企業之投資時當作成本。

於本公司之財務狀況報表內,於一家 附屬公司之投資按成本扣除減值虧損 列示(見附註1(I)),惟有關投資被分 類為待出售(或計入分類為待出售之 出售組合)除外。

(g) 商譽

收購附屬公司所產生之商譽乃(i)轉讓代價之公允值,被收購方之任何非控股權益額及本集團先前持有被收購方之股本權益公允值之總和,超逾(ii)被收購方於收購日之可辨別資產及負債之公允值淨額。

當(ii)大於(i),此超出額將即時在損益中確認為議價收購之溢利。

商譽按成本扣減累計減值虧損列賬。 業務合併產生之商譽會分配至預期於 合併中獲益的每個現金產生單位(「現 金產生單位」)或現金產生單位組,並 每年進行減值測試(見附註1(I))。

於年內出售之現金產生單位,應佔之 已收購商譽之任何相關金額均於出售 時計入損益內。

(h) 衍生金融工具

衍生金融工具初始時按公允值確認, 並於每個報告期間時重新計量公允 值。重新計量公允值所產生之溢利或 虧損將即時在損益內確認。



財務報表附註

75

。 For the year ended 31 December 2017 (Expressed in Renminbi Yuan unless otherwise indicated) 截至二零一七年十二月三十一日止年度(除另有説明外,以人民幣元為單位)

1 SIGNIFICANT ACCOUNTING POLICIES (Continued)

(i) Property, plant and equipment

The following items of property, plant and equipment are stated at cost less accumulated depreciation and impairment losses (see note 1(I)):

- buildings held for own use which are situated on leasehold land, where the fair value of the building could be measured separately from the fair value of the leasehold land at the inception of the lease (see note 1(k)); and
- other items of plant and equipment.

Gains or losses arising from the retirement or disposal of an item of property, plant and equipment are determined as the difference between the net disposal proceeds and the carrying amount of the item and are recognised in profit or loss on the date of retirement or disposal.

Depreciation is calculated to write off the cost of items of property, plant and equipment, less their estimated residual value, if any, using the straight line method over their estimated useful lives as follows:

- Buildings situated on leasehold land are depreciated over the shorter of the unexpired term of the lease and their estimated useful lives, being no more than 30 years after the date of completion.
- Leasehold improvements

13 - 20 years or over the remaining term of the lease, whichever is shorter

Furniture, fixtures and equipment

3 - 8 years

Motor vehicles

3 - 8 years

Where parts of an item of property, plant and equipment have different useful lives, the cost of the item is allocated on a reasonable basis between the parts and each part is depreciated separately. Both the useful life of an asset and its residual value, if any, are reviewed annually.

Stores under fit out represent the cost of leasehold improvements and other fit out costs incurred to date. Stores under fit out are transferred to leasehold improvements and the relevant other asset categories when the stores are substantially ready for their intended use. No depreciation is provided in respect of stores under fit out.

1 主要會計政策(續)

(i) 物業、房產及設備

以下物業、房產及設備之項目按成本扣減累計折舊及減值虧損(見附註 1(I))列賬:

- 位於租賃土地之持有作自用之樓 宇,於建立租賃時,樓宇之公允 值可與租賃土地之公允值分開計 算(見附註1(k));及
- 其他房產及設備項目。

報廢或出售物業、房產及設備項目所 產生之損益以出售所得款項淨額與項 目賬面值之差額釐定,並於報廢或出 售日確認於損益內。

物業、房產及設備之項目之折舊以直 線法在以下其各自估計使用年期內冲 銷其成本(已扣除估計餘值(如有)) 計算如下:

- 位於租賃土地之樓宇按未屆滿租 賃期及其估計使用年期(即完成 日起計不超過30年)之較短者計 算折舊。
- 租賃裝修

13-20年 或租賃 剩餘年期 之較短者

- 傢俬、裝置及設備

- 汽車

3-8年

3-8年

如物業、房產及設備項目之組成部份 有不同使用年期,有關項目之成本會 按照合理基準分配至各個部份,而每 個部份會獨立計算折舊。一項資產之 使用年期及其餘值(如有)每年均予 以檢討。

裝修中之店舖乃截至現時之租賃裝修 成本及其他裝修成本。如店舖已預備 投入其預計用途,裝修中之店舖將轉 移至租賃裝修及相關之其他資產類 別。裝修中之店舖概無計算折舊。

財務報表附註

For the year ended 31 December 2017 (Expressed in Renminbi Yuan unless otherwise indicated) 截至二零一七年十二月三十一日止年度 (除另有説明外,以人民幣元為單位)

1 SIGNIFICANT ACCOUNTING POLICIES (Continued)

(j) Intangible assets (other than goodwill)

Intangible assets represent the favourable aspect of operating leases relative to market terms acquired in business combinations, where the acquiree is the lessee. These intangible assets are recognised and measured at fair value upon acquisition. The fair value is determined based on a comparison of the market and contractual rental rates at the date of acquisition.

Intangible assets associated with favourable aspects of operating leases acquired in a business combination are stated at cost less accumulated amortisation and impairment losses (see note 1(I)). Amortisation is charged to profit or loss on a straight-line basis over the remaining lease term.

(k) Leased assets

An arrangement, comprising a transaction or a series of transactions, is or contains a lease if the Group determines that the arrangement conveys a right to use a specific asset or assets for an agreed period of time in return for a payment or a series of payments. Such a determination is made based on an evaluation of the substance of the arrangement and is regardless of whether the arrangement takes the legal form of a lease.

(i) Classification of assets leased to the Group

Assets that are held by the Group under leases which transfer to the Group substantially all the risks and rewards of ownership are classified as being held under finance leases. Leases which do not transfer substantially all the risks and rewards of ownership to the Group are classified as operating leases.

1 主要會計政策(續)

(i) 無形資產(商譽除外)

無形資產乃當業務合併時,被收購方 為承租人,所得之營運租賃較市場條 款有利。此等無形資產於收購時被確 認並以公允值計量。公允值按收購日 之市場及合約租金比較而釐定。

於業務合併中所收購之有利營運租賃 之無形資產,以成本扣除累計攤銷及 減值虧損(見附註1(I))列示。攤銷以 直線法於餘下租賃期於損益中列支。

(k) 租賃資產

倘本集團決定於協定時期內通過一項 交易或一連串交易以一筆或一連串付 款為代價取得一項或多項特定資產之 使用權之安排,則該項安排屬於或包 含租賃。該項決定乃按安排之實質而 評估,而不論該項安排是否採取租賃 之法律形式。

(i) 本集團租賃資產之分類

本集團以租賃方式持有之資產, 而租賃使與所有權相關之絕大 例風險及回報已轉移至本集團, 有關之資產便會分類為以相 賃持有;如租賃不會使與相關 所有權之絕大部份風險和回報轉 移至本集團,便會分類為營運租 賃。



財務報表附註

77

。 For the year ended 31 December 2017 (Expressed in Renminbi Yuan unless otherwise indicated) 截至二零一七年十二月三十一日止年度(除另有説明外,以人民幣元為單位)

1 SIGNIFICANT ACCOUNTING POLICIES (Continued)

(k) Leased assets (Continued)

(ii) Assets acquired under finance leases

Where the Group acquires the use of assets under finance leases, the amounts representing the fair value of the leased asset, or, if lower, the present value of the minimum lease payments, of such assets are recognised as property, plant and equipment and the corresponding liabilities, net of finance charges, are recorded as obligations under finance leases. Depreciation is provided at rates which write off the cost or valuation of the assets over the term of the relevant lease or, where it is likely the Group will obtain ownership of the asset, the life of the asset, as set out in note 1(i). Impairment losses are accounted for in accordance with the accounting policy as set out in note 1(I). Finance charges implicit in the lease payments are charged to profit or loss over the period of the leases so as to produce an approximately constant periodic rate of charge on the remaining balance of the obligations for each accounting period. Contingent rentals are charged to profit or loss in the accounting period in which they are incurred.

(iii) Operating lease charges

Where the Group has the use of assets held under operating leases, payments made under the leases are charged to profit or loss in equal instalments over the accounting periods covered by the lease term, except where an alternative basis is more representative of the pattern of benefits to be derived from the leased asset. Lease incentives received are recognised in profit or loss as an integral part of the aggregate net lease payments made. Contingent rentals are charged to profit or loss in the accounting period in which they are incurred.

The cost of acquiring land held under an operating lease is amortised on a straight-line basis over the period of the lease term.

1 主要會計政策(續)

(k) 租賃資產(續)

(ii) 以融資租賃收購之資產

若本集團以融資租賃收購資產 之使用權,以租賃資產之公允值 數額或最低租賃付款之現值之 較低者,包括於物業、房產及設 備,同時,相關負債(扣除融資 費用),列作融資租賃責任。折 舊乃於相關和賃期間或資產使用 期間(若本集團將取得資產所有 權),按撇銷資產成本或估值之 比率計算(見附註1(i))。減值虧 損按附註1(I)所載之會計政策計 算。租賃付款所包含之融資費用 將於租賃期間於損益中列支,使 各會計期間對責任結餘以相若 之固定期間比率扣減。或然租金 將於產生之會計期間於損益中列 支。

(iii) 營運租賃費用

以營運租賃收購土地之成本按直 線法在租期內攤銷。

Ani

財務報表附註

For the year ended 31 December 2017 (Expressed in Renminbi Yuan unless otherwise indicated) 截至二零一七年十二月三十一日止年度 (除另有説明外,以人民幣元為單位)

1 SIGNIFICANT ACCOUNTING POLICIES (Continued)

1 主要會計政策(續)

(I) Impairment of assets

(i) Impairment of receivables

Current and non-current receivables that are stated at cost or amortised cost are reviewed at the end of each reporting period to determine whether there is objective evidence of impairment. Objective evidence of impairment includes observable data that comes to the attention of the Group about one or more of the following loss events:

- significant financial difficulty of the debtor;
- a breach of contract, such as a default or delinquency in interest or principal repayments;
- it becoming probable that the debtor will enter bankruptcy or other financial reorganisation; and
- significant changes in the market, economic or legal environment that have an adverse effect on the debtor.

If any such evidence exists, the impairment loss is measured as the difference between the asset's carrying amount and the present value of estimated future cash flows, discounted at the financial asset's original effective interest rate (i.e. the effective interest rate computed at initial recognition of the assets), where the effect of discounting is material. This assessment is made collectively where these financial assets share similar risk characteristics, such as similar past due status, and have not been individually assessed as impaired. Future cash flows for financial assets which are assessed for impairment collectively are based on historical loss experience for assets with credit risk characteristics similar to the collective group.

(I) 資產減值

(i) 應收款項之減值

本集團在每個報告日審閱已按成本或攤餘成本入賬之流動與非流動應收款項,以確定是否有客觀之減值憑證。減值之客觀憑證包括可見之數據,為以下一項或多項本集團注意之虧損事件:

- 債務人之重大財務困難;
- 違反合約,如未履行或延 遲利息或本金之還款;
- 債務人可能將會破產或進 行其他財務重組;及
- 市場、經濟或法律上之重 大變更致使對債務人有不 利影響。



財務報表附註

79

。 For the year ended 31 December 2017 (Expressed in Renminbi Yuan unless otherwise indicated) 截至二零一七年十二月三十一日止年度(除另有説明外,以人民幣元為單位)

1 SIGNIFICANT ACCOUNTING POLICIES (Continued)

(I) Impairment of assets (Continued)

(i) Impairment of receivables (Continued)

If in a subsequent period the amount of an impairment loss decreases and the decrease can be linked objectively to an event occurring after the impairment loss was recognised, the impairment loss is reversed through profit or loss. A reversal of an impairment loss shall not result in the asset's carrying amount exceeding that which would have been determined had no impairment loss been recognised in prior years.

(ii) Impairment of other assets

Internal and external sources of information are reviewed at the end of each reporting period to identify indications that the following assets may be impaired or, except in the case of goodwill, an impairment loss previously recognised no longer exists or may have decreased:

- property, plant and equipment;
- interests in leasehold land held for own use under operating leases;
- intangible assets;
- goodwill;
- prepaid lease payments for premises; and
- investments in subsidiaries in the Company's statement of financial position

If any such indication exists, the asset's recoverable amount is estimated. In addition, for goodwill, the recoverable amount is estimated annually whether or not there is any indication of impairment.

1 主要會計政策(續)

(1) 資產減值(續)

(i) 應收款項之減值(續)

如一項減值虧損在其後之期間減少,而減少客觀上與減值虧損確認後發生之事件有關,應通過損益回撥減值虧損。減值虧損之回撥不應使資產之賬面值超逾其在以往年度沒有確認任何減值虧損而應已釐定之數額。

(ii) 其他資產之減值

本集團於每個報告期末審閱內部 及外來之信息來源,以確定以下 資產是否出現減值迹象(惟商譽 除外),或是以往確認之減值虧 損已不再存在或可能已經減少:

- 物業、房產及設備;
- 營運租賃之自用土地租賃 權益;
- 無形資產;
- 商譽;
- 預付物業租賃費;及
- 一 於本公司財務狀況報表附屬公司之投資

如出現任何此類迹象,便需估計 資產之可收回數額。此外,就商 譽而言,不論是否有任何減值迹 象存在,亦於每年估計其可收回 數額。

財務報表附註

For the year ended 31 December 2017 (Expressed in Renminbi Yuan unless otherwise indicated) 截至二零一七年十二月三十一日止年度(除另有説明外,以人民幣元為單位)

1 SIGNIFICANT ACCOUNTING POLICIES (Continued)

1 主要會計政策(續)

(I) Impairment of assets (Continued)

(I) 資產減值(續)

(ii) Impairment of other assets (Continued)

(ii) 其他資產之減值(續)

- Calculation of recoverable amount

- 計算可收回數額

The recoverable amount of an asset is the greater of its fair value less costs of disposal and value in use. In assessing value in use, the estimated future cash flows are discounted to their present value using a pre-tax discount rate that reflects current market assessments of the time value of money and the risks specific to the asset. Where an asset does not generate cash inflows largely independent of those from other assets, the recoverable amount is determined for the smallest group of assets that generates cash inflows independently (i.e. a CGU).

Recognition of impairment losses

- 確認減值虧損

An impairment loss is recognised in profit or loss if the carrying amount of an asset, or the CGU to which it belongs, exceeds its recoverable amount. Impairment losses recognised in respect of CGU are allocated first to reduce the carrying amount of any goodwill allocated to the CGU (or group of units) and then, to reduce the carrying amount of the other assets in the unit (or group of units) on a pro rata basis, except that the carrying value of an asset will not be reduced below its individual fair value less costs of disposal (if measurable), or value in use (if determinable).

- Reversals of impairment losses

- 撥回減值虧損

In respect of assets other than goodwill, an impairment loss is reversed if there has been a favourable change in the estimates used to determine the recoverable amount. An impairment loss in respect of goodwill is not reversed.

就商譽以外之資產而言, 如用以釐定可收回數額之 估計出現正面之變化,有 關之減值虧損便會撥回;惟 商譽之減值虧損不可回撥。

A reversal of an impairment loss is limited to the asset's carrying amount that would have been determined had no impairment loss been recognised in prior years. Reversals of impairment losses are credited to profit or loss in the year in which the reversals are recognised. 所回撥之減值虧損以假設 在以往年度沒有確認任何 減值虧損而釐定之減值虧 面值為限。回撥之減值虧 損在確認回撥之年度內計 入損益。

財務報表附註

。 For the year ended 31 December 2017 (Expressed in Renminbi Yuan unless otherwise indicated) 截至二零一七年十二月三十一日止年度(除另有説明外,以人民幣元為單位)

1 SIGNIFICANT ACCOUNTING POLICIES (Continued)

(I) Impairment of assets (Continued)

(iii) Interim financial reporting and impairment

Under the Listing Rules, the Group is required to prepare an interim financial report in compliance with HKAS 34, *Interim financial reporting*, in respect of the first six months of the financial year. At the end of the interim period, the Group applies the same impairment testing, recognition, and reversal criteria as it would at the end of the financial year (see notes 1(I)(i) and (ii)).

Impairment losses recognised in an interim period in respect of goodwill are not reversed in a subsequent period. This is the case even if no loss, or a smaller loss, would have been recognised had the impairment been assessed only at the end of the financial year to which the interim period relates.

(m) Inventories

Inventories are carried at the lower of cost and net realisable value.

Cost is calculated using the moving weighted average cost formula and comprises all costs of purchase, costs of conversion and other costs incurred in bringing the inventories to their present location and condition, after deducting discounts and payments from suppliers, except where such payments represent an reimbursement of identifiable expenditures incurred by the Group which provide identifiable benefits to the suppliers separate from the Group's purchase of the supplier's goods. Supplier payments include cash or its equivalent in form (e.g, free goods, credits applied to future purchase).

Net realisable value is the estimated selling price in the ordinary course of business less the estimated costs of completion and the estimated costs necessary to make the sale.

When inventories are sold, the carrying amount of those inventories is recognised as an expense in the period in which the related revenue is recognised. The amount of any write-down of inventories to net realisable value and all losses of inventories are recognised as an expense in the period the write-down or loss occurs. The amount of any reversal of any write-down of inventories, arising from an increase in net realisable value, is recognised as a reduction in the amount of inventories recognised as an expense in the period in which the reversal occurs.

1 主要會計政策(續)

(1) 資產減值(續)

(iii) 中期財務報告及減值

根據上市規則,本集團須根據香港會計準則第34號,中期財務 報告就財政年度首六個月編製中期財務報告。於中期完結時,本 集團採用於財務年度完結時採用 之同一減值測試、確認及回撥條 件(見附註1(I)(i)及1(ii))。

於中期內就商譽所確認之減值虧損不可在往後期間回撥。假設在中期相關之財政年度完結時才評估減值,此時即使沒確認虧損或確認較少虧損,亦不會回撥減值虧損。

(m) 存貨

存貨以成本及可變現淨額兩者中之較 低者入賬。

成本以移動加權平均成本法計算,並包括所有採購成本、變換成本產資與與其現時地點及狀況折扣配為其他成本,扣除供應商之折扣和供應商提供與本集團購買供應商之可識別收益而產生之或其物也,供應商付款包括現金或其等購之的,一、免費商品、用於未來採購之抵免)。

可變現淨額以日常業務過程中之估計 售價扣減估計完成成本及銷售所需之 估計成本後所得數額。

出售存貨後,該等存貨之賬面值於相關收入獲確認之期間確認為支出。存貨數額之任何撇減至可變現淨額與存貨之所有虧損均於出現撇減或虧損之期間內確認為支出。可變現淨額增加產生之任何存貨撇減值回撥,將餘減減值,以,與問確認為支出之存貨額減少。

財務報表附註

For the year ended 31 December 2017 (Expressed in Renminbi Yuan unless otherwise indicated) 截至二零一七年十二月三十一日止年度 (除另有説明外,以人民幣元為單位)

1 SIGNIFICANT ACCOUNTING POLICIES (Continued)

(n) Trade and other receivables

Trade and other receivables are initially recognised at fair value and thereafter stated at amortised cost using the effective interest method, less allowance for impairment of doubtful debts (see note 1(I)), except where the receivables are interest-free loans made to related parties without any fixed repayment terms or the effect of discounting would be immaterial. In such cases, the receivables are stated at cost less allowance for impairment of doubtful debts.

(o) Interest-bearing borrowings

Interest-bearing borrowings are recognised initially at fair value less attributable transaction costs. Subsequent to initial recognition, interest-bearing borrowings are stated at amortised cost with any difference between the amount initially recognised and redemption value being recognised in profit or loss over the period of the borrowings, together with any interest and fees payable, using the effective interest method.

(p) Preference share capital

Preference share capital is classified as equity if it is non-redeemable, or redeemable only at the Company's option, and any dividends are discretionary. Dividends on preference share capital classified as equity are recognised as distributions within equity.

(q) Trade and other payables

Trade and other payables are initially recognised at fair value. Except for financial guarantee liabilities measured in accordance with note 1(u)(i), trade and other payables are subsequently stated at amortised cost unless the effect of discounting would be immaterial, in which case they are stated at cost.

(r) Cash and cash equivalents

Cash and cash equivalents comprise cash at bank and on hand, demand deposits with banks and other financial institutions, and short-term, highly liquid investments that are readily convertible into known amounts of cash and which are subject to an insignificant risk of changes in value, having been within three months of maturity at acquisition. Bank overdrafts that are repayable on demand and form an integral part of the Group's cash management are also included as a component of cash and cash equivalents for the purpose of the consolidated cash flow statement.

1 主要會計政策(續)

(n) 營運及其他應收款項

營運及其他應收款項按公允值初始確認,其後按攤餘成本扣減呆壞賬減值虧損(見附註1(I))列賬;惟若應收款項為提供予相關人士不設固定還款期之免息貸款或其貼現影響並不重大除外。在此等情況下,應收款項會按成本扣減呆壞賬減值耗損列賬。

(o) 附息借貸

附息借貸按公允值扣減應佔交易成本 初始確認。初始確認後,附息借貸以 攤餘成本列賬,而初始確認金額與贖 回價值之任何差額,均以實際利率法 於借貸期內連同任何應付利息及費用 在損益中確認。

(p) 優先股本

優先股本如不能贖回,或惟根據本公司意願贖回,及任何股息均隨意,將 被分類為權益。分類為權益之優先股 本之股息確認為權益內可分派部份。

(a) 營運及其他應付款項

營運及其他應付款項按公允值初始確認。除根據附註1(u)(i)計算之財務擔保負債外,營運及其他應付款項其後按攤餘成本入賬,惟若貼現影響並不重大,則按成本入賬。

(r) 現金及現金等額

財務報表附註

。 For the year ended 31 December 2017 (Expressed in Renminbi Yuan unless otherwise indicated) 截至二零一七年十二月三十一日止年度(除另有説明外,以人民幣元為單位)

1 SIGNIFICANT ACCOUNTING POLICIES (Continued)

(s) Employee benefits

(i) Short-term employee benefits and contributions to defined contribution retirement plans

Salaries, annual bonuses, paid annual leave, contributions to defined contribution retirement plans and the cost of non-monetary benefits are accrued in the year in which the associated services are rendered by employees. Where payment or settlement is deferred and the effect would be material, these amounts are stated at their present values.

(ii) Share-based payments

The fair value of share options granted to employees is recognised as an employee cost with a corresponding increase in share option reserve within equity. The fair value is measured at grant date using the binomial lattice model, taking into account the terms and conditions upon which the options were granted. Where the employees have to meet vesting conditions before becoming unconditionally entitled to the options, the total estimated fair value of the options is spread over the vesting period, taking into account the probability that the options will vest.

During the vesting period, the number of share options that is expected to vest is reviewed. Any resulting adjustment to the cumulative fair value recognised in prior years is charged/credited to the profit or loss for the year of the review, unless the original employee expenses qualify for recognition as an asset, with a corresponding adjustment to the share option reserve. On vesting date, the amount recognised as an expense is adjusted to reflect the actual number of options that vest (with a corresponding adjustment to the share option reserve) except where forfeiture is only due to not achieving vesting conditions that relate to the market price of the Company's shares. The equity amount is recognised in the share option reserve until either the option is exercised (when it is transferred to the share premium account) or the option expires (when it is released directly to retained profits/accumulated losses).

(iii) Termination benefits

Termination benefits are recognised at the earlier of when the Group can no longer withdraw the offer of those benefits and when it recognises restructuring costs involving the payment of termination benefits.

1 主要會計政策(續)

(s) 僱員福利

(i) 短期僱員福利及定額供款退休計 劃之供款

薪金、年度花紅、有薪年假、定額供款退休計劃之供款及非貨幣福利成本於僱員提供相關服務之年度內列為開支。如延遲付款或結算會造成重大之影響,此等數額會以現值列賬。

(ii) 以股份為基礎支付

於歸屬期內,將檢討預期歸屬之 購股權數目。任何對過往年度確 認的累計公允值所作之任何最終 調整將於檢討年度在損益中列 支/抵扣,相應之調整於購股權 儲備反映,惟初始僱員開支符合 資格於一項資產中確認除外。在 歸屬日,確認為支出之數額將作 出調整,以反映歸屬的實際購股 權數目(於購股權儲備作出相應 之調整),惟因本公司之股份市 價致使歸屬情況未能達到而引致 作廢除外。權益金額確認於購股 權儲備,直至購股權獲行使(在 此情況下將轉至股份溢價帳)或 購股權到期屆滿(在此情況下將 直接回撥保留溢利/累計虧損 內)。

(iii) 合約終止補償

合約終止補償會於當本集團不能 再撤回該等補償提議時,或於其 確認重組成本涉及支付合約終止 補償時,之較早者時候受確認。

財務報表附註

For the year ended 31 December 2017 (Expressed in Renminbi Yuan unless otherwise indicated) 截至二零一七年十二月三十一日止年度 (除另有説明外,以人民幣元為單位)

1 SIGNIFICANT ACCOUNTING POLICIES (Continued)

1 主要會計政策(續)

(t) Income tax

Income tax for the year comprises current tax and movements in deferred tax assets and liabilities. Current tax and movements in deferred tax assets and liabilities are recognised in profit or loss except to the extent that they relate to items recognised in other comprehensive income or directly in equity, in which case the relevant amounts of tax are recognised in other comprehensive income or directly in equity, respectively.

Current tax is the expected tax payable on the taxable income for the year, using tax rates enacted or substantively enacted at the end of reporting period, and any adjustment to tax payable in respect of previous years.

Deferred tax assets and liabilities arise from deductible and taxable temporary differences respectively, being the differences between the carrying amounts of assets and liabilities for financial reporting purposes and their tax bases. Deferred tax assets also arise from unused tax losses and unused tax credits.

Apart from certain limited exceptions, all deferred tax liabilities, and all deferred tax assets to the extent that it is probable that future taxable profits will be available against which the asset can be utilised, are recognised. Future taxable profits that may support the recognition of deferred tax assets arising from deductible temporary differences include those that will arise from the reversal of existing taxable temporary differences, provided those differences relate to the same taxation authority and the same taxable entity, and are expected to reverse either in the same period as the expected reversal of the deductible temporary difference or in periods into which a tax loss arising from the deferred tax asset can be carried back or forward. The same criteria are adopted when determining whether existing taxable temporary differences support the recognition of deferred tax assets arising from unused tax losses and credits, that is, those differences are taken into account if they relate to the same taxation authority and the same taxable entity, and are expected to reverse in a period, or periods, in which the tax loss or credit can be utilised.

The limited exceptions to recognition of deferred tax assets and liabilities are those temporary differences arising from goodwill not deductible for tax purposes, the initial recognition of assets or liabilities that affect neither accounting nor taxable profit (provided they are not part of a business combination), and temporary differences relating to investments in subsidiaries to the extent that, in the case of taxable differences, the Group controls the timing of the reversal and it is probable that the differences will not reverse in the foreseeable future, or in the case of deductible differences, unless it is probable that they will reverse in the future.

(t) 所得税

本年度所得税包括即期所得税及遞延 税項資產及負債之變動。即期所得税 及遞延税項資產及負債之變動均在損 益內確認,惟其他全面收益或直接於 權益確認之項目除外,此等相關税項 數額分別於其他全面收益或直接於權 益中確認。

即期所得税乃年度應課税收入,根據 在報告期末已執行或實質上已執行之 税率計算之預期應付税項,及過往年 度應付税項之任何調整。

遞延税項資產及負債分別由可抵扣及 應課税暫時差額產生。暫時差額指資 產及負債就財務報表而言之賬面值與 此等資產及負債之稅基之差額。遞延 稅項資產亦可由未動用之可抵扣稅務 虧損及未動用之稅務抵免產生。

除了若干有限之例外情況,所有遞延 税項負債和遞延税項資產(只以未來 可能有應課税溢利予以抵銷之資產為 限) 均予以確認。支持確認由可抵扣 暫時差額所產生之遞延税項資產之未 來應課税溢利(包括因回撥目前之應 課税暫時差額而產生之數額;但此等 回撥之差額必須與同一税務機關及同 一應課税實體有關,並預期在可抵扣 暫時差額預計回撥之同一期間或遞延 税項資產所產生可抵扣税務虧損可向 後期或向前期之期間內回撥)。在決 定目前存在之應課税暫時差額是否足 以支持確認由未動用税務虧損與税務 抵免所產生之遞延税項資產時,亦會 採用同一準則,即差額是否與同一税 務機關及同一應課税實體有關,及是 否預期在能夠使用未動用税務虧損與 税務抵免回撥之同一期間內回撥。

財務報表附註

。 For the year ended 31 December 2017 (Expressed in Renminbi Yuan unless otherwise indicated) 截至二零一七年十二月三十一日止年度(除另有説明外,以人民幣元為單位)

1 SIGNIFICANT ACCOUNTING POLICIES (Continued)

(t) Income tax (Continued)

The amount of deferred tax recognised is measured based on the expected manner of realisation or settlement of the carrying amount of the assets and liabilities, using tax rates enacted or substantively enacted at the reporting date. Deferred tax assets and liabilities are not discounted.

The carrying amount of a deferred tax asset is reviewed at each reporting date and is reduced to the extent that it is no longer probable that sufficient taxable profits will be available to allow the related tax benefit to be utilised. Any such reduction is reversed to the extent that it becomes probable that sufficient taxable profits will be available.

Additional income taxes that arise from the distribution of dividends are recognised when the liability to pay the related dividends is recognised.

Current tax balances and deferred tax balances, and movements therein, are presented separately from each other and are not offset. Current tax assets are offset against current tax liabilities, and deferred tax assets against deferred tax liabilities if the Company or the Group has the legally enforceable right to set off current tax assets against current tax liabilities and the following additional conditions are met:

- in the case of current tax assets and liabilities, the Company or the Group intends either to settle on a net basis, or to realise the asset and settle the liability simultaneously; or
- in the case of deferred tax assets and liabilities, if they relate to income taxes levied by the same taxation authority on either:
 - the same taxable entity; or
 - different taxable entities, which, in each future period in which significant amounts of deferred tax liabilities or assets are expected to be settled or recovered, intend to realise the current tax assets and settle the current tax liabilities on a net basis or realise and settle simultaneously.

1 主要會計政策(續)

(t) 所得税(續)

遞延税項乃按照資產及負債賬面值之 預期實現或清償方式,根據在報告日 已執行或實質上已執行之税率確認。 遞延税項資產及負債均不予貼現。

遞延稅項資產之賬面值於每個報告日評估。預期不再可能獲得足夠之應課稅溢利以抵扣相關之稅務利益時,該遞延稅項資產之賬面值便會調低;但如日後有可能獲得足夠之應課稅溢利,有關減額便會回撥。

股息分派產生之額外所得稅於確認支 付相關股息負債時確認。

即期與遞延稅項結餘及其變更將各自列示且不予抵銷。即期及遞延稅項資產只會在本公司或本集團有合法可強制執行權利,並且符合以下附帶條件之情況下,方可分別以即期稅項資產抵扣即期稅項負債、以遞延稅項資產抵扣遞延稅項負債:

- 即期税項資產及負債:本公司或本集團計劃按淨額基準結算,或同時變現該資產及償還該負債;或
- 遞延税項資產及負債:此等資產 及負債必須與同一税務機關就以 下其中一項徵收之所得稅有關:
 - 同一應課税實體;或
 - 一 不同之應課税實體:此等實 體預期在未來實個個還明在未來 應延稅項負資產可以 大遞延稅項資資產可收 期間內,按淨額基準 即期稅項負債,或負 資產及清價該負債。



財務報表附註

For the year ended 31 December 2017 (Expressed in Renminbi Yuan unless otherwise indicated) 截至二零一七年十二月三十一日止年度 (除另有説明外,以人民幣元為單位)

1 SIGNIFICANT ACCOUNTING POLICIES (Continued)

1 主要會計政策(續)

- (u) Financial guarantees issued, provisions and contingent liabilities
- (u) 發出之財務擔保、撥備及或然負債

(i) Financial guarantees issued


(i) 發出之財務擔保

Financial guarantees are contracts that require the issuer (i.e. the guarantor) to make specified payments to reimburse the beneficiary of the guarantee (the "holder") for a loss the holder incurs because a specified debtor fails to make payment when due in accordance with the terms of a debt instrument.

財務擔保乃由簽發者(即擔保人)預備特別款項以補償擔保受益人(「持有人」)因特定債務人未能根據債務文據之條款於到期日償還貸款之損失之契約。

Where the Group issues a financial guarantee, the fair value of the guarantee is initially recognised as deferred income within trade and other payables. The fair value of financial guarantees issued at the time of issuance is determined by reference to fees charged in an arm's length transaction for similar services, when such information is obtainable, or is otherwise estimated by reference to interest rate differentials, by comparing the actual rates charged by lenders when the guarantee is made available with the estimated rates that lenders would have charged, had the guarantees not been available, where reliable estimates of such information can be made. Where consideration is received or receivable for the issuance of the guarantee, the consideration is recognised in accordance with the Group's policies applicable to that category of asset. Where no such consideration is received or receivable, an immediate expense is recognised in profit or loss on initial recognition of any deferred income.

The amount of the guarantee initially recognised as deferred income is amortised in profit or loss over the term of the guarantee as income from financial guarantees issued. In addition, provisions are recognised in accordance with note 1(u)(ii) if and when (i) it becomes probable that the holder of the guarantee will call upon the Group under the guarantee, and (ii) the amount of that claim on the Group is expected to exceed the amount currently carried in trade and other payables in respect of that guarantee, i.e. the amount initially recognised, less accumulated amortisation.



財務報表附註

。 For the year ended 31 December 2017 (Expressed in Renminbi Yuan unless otherwise indicated) 截至二零一七年十二月三十一日止年度(除另有説明外,以人民幣元為單位)

1 SIGNIFICANT ACCOUNTING POLICIES (Continued)

(u) Financial guarantees issued, provisions and contingent liabilities (Continued)

(ii) Other provisions and contingent liabilities

Provisions are recognised for other liabilities of uncertain timing or amount when the Group or the Company has a legal or constructive obligation arising as a result of a past event, it is probable that an outflow of economic benefits will be required to settle the obligation and a reliable estimate can be made. Where the time value of money is material, provisions are stated at the present value of the expenditure expected to settle the obligation.

Where it is not probable that an outflow of economic benefits will be required, or the amount cannot be estimated reliably, the obligation is disclosed as a contingent liability, unless the probability of outflow of economic benefits is remote. Possible obligations, whose existence will only be confirmed by the occurrence or non-occurrence of one or more future events, are also disclosed as contingent liabilities unless the probability of outflow of economic benefits is remote.

(v) Revenue recognition

Revenue is measured at the fair value of the consideration received or receivable. Provided it is probable that the economic benefits will flow to the Group and the revenue and costs, if applicable, can be measured reliably, revenue is recognised in profit or loss as follows:

(i) Sale of goods

Revenue is recognised when the significant risks and rewards of ownership have been transferred to the customers. Revenue excludes value added tax or other sales taxes and is after deduction of any trade discounts.

(ii) Rental income from operating leases

Rental income receivable under operating leases is recognised in profit or loss in equal instalments over the periods covered by the lease term, except where an alternative basis is more representative of the pattern of benefits to be derived from the use of the leased asset. Lease incentives granted are recognised in profit or loss as an integral part of the aggregate net lease payments receivable. Contingent rentals are recognised as income in the accounting period in which they are learned.

1 主要會計政策(續)

(u) 發出之財務擔保、撥備及或然負債 (續)

(ii) 其他撥備及或然負債

撥備乃本集團或本公司因過往事項而產生之法定或推定責任之時間或金額不明確之其他責任,並將需以經濟利益流出以完成責任及作出可靠估計。若貨幣時間值屬重大,撥備需按預期完成責任之支出現值入賬。

若流出經濟利益之可能性較低, 或數額未能作出可靠估計時候, 責任將披露為或然負債,惟流外 經濟利益之可能性極低者除外。 僅由於一項或多項未來事項之之 僅由於一項或多項表來存在之 生或不發生而確認是否存在之,惟 意任亦需披露為或然負債者 能出經濟利益之可能性極低者 外。

(v) 收入確認

收入按已收及應收代價之公允值計量。如經濟效益很可能流入本集團, 而收入及成本(如適用)能可靠地計 量時,收入將按下列基準在損益中確 認:

(i) 銷售貨品

收入於擁有權之重大風險及收益 轉移予顧客時確認。收入並不包 括增值税或其他銷售税,亦經扣 除任何貿易折扣。

(ii) 營運租賃之租賃收入

營運租賃之應收租賃收入在租賃期所涵蓋之會計期間內以等額在額差之會計期間內以等額在額在損益中確認;惟其他基準能產生之收益模式除力。租賃賃賃工。 對在損益中確認為累計應收租租赁資額之主要部份。或然租金收益,與對關之主要部份。確認為與實金

財務報表附註

For the year ended 31 December 2017 (Expressed in Renminbi Yuan unless otherwise indicated) 截至二零一七年十二月三十一日止年度(除另有説明外,以人民幣元為單位)

1 SIGNIFICANT ACCOUNTING POLICIES (Continued)

1 主要會計政策(續)

(v) Revenue recognition (Continued)

(iii) Promotion and service income

Promotion and service income not related to the purchase of goods are recognised when the services are rendered.

(iv) Dividends

Dividend income from unlisted investments is recognised when the shareholder's right to receive payment is established.

(v) Interest income

Interest income is recognised as it accrues using the effective interest method.

(vi) Government grants

Government grants are recognised in the statement of financial position initially when there is reasonable assurance that they will be received and that the Group will comply with the conditions attaching to them. Grants that compensate the Group for expenses incurred are recognised as income in profit or loss on a systematic basis in the same periods in which the expenses are incurred. Grants that compensate the Group for the cost of an asset are deducted from the carrying amount of the asset and consequently are effectively recognised in profit or loss over the useful life of the asset by way of reduced depreciation expense.

(v) 收入確認(續)

(iii) 推廣及服務收入

推廣及服務收入(與購買貨品無關)於提供服務時確認。


(iv) 股息

非上市投資之股息收入於股東收 取款項之權利確立時確認。

(v) 利息收入

利息收入按實際利率法於應計時 確認。

(vi) 政府補助



財務報表附註

。 For the year ended 31 December 2017 (Expressed in Renminbi Yuan unless otherwise indicated) 截至二零一七年十二月三十一日止年度(除另有説明外,以人民幣元為單位)

1 SIGNIFICANT ACCOUNTING POLICIES (Continued)

(w) Translation of foreign currencies

Foreign currency transactions during the year are translated at the foreign exchange rates ruling at the transaction dates. Monetary assets and liabilities denominated in foreign currencies are translated at the foreign exchange rates ruling at the end of the reporting period. Except as noted below, exchange gains and losses are recognised in profit or loss.

Non-monetary assets and liabilities that are measured in terms of historical cost in a foreign currency are translated using the foreign exchange rates ruling at the transaction dates. Non-monetary assets and liabilities denominated in foreign currencies that are stated at fair value are translated using the foreign exchange rates ruling at the dates the fair value was measured.

The results of entities outside the PRC are translated into RMB at the exchange rates approximating the foreign exchange rates ruling at the dates of the transactions. The assets and liabilities of entities outside the PRC are translated into RMB at the closing foreign exchange rates at the end of reporting period. The resulting exchange differences are recognised in other comprehensive income and accumulated separately in equity in the exchange reserve.

Exchange differences arising from monetary items that in substance form part of the net investment in foreign operations are recognised in other comprehensive income in the consolidated financial statements.

On disposal of a foreign operation, the cumulative amount of the exchange differences relating to that foreign operation is reclassified from equity to profit or loss when the profit or loss on disposal is recognised.

1 主要會計政策(續)

(w) 外幣換算

年內之外幣交易按交易日之外幣匯率 換算。以期末外幣計值之貨幣資產及 負債按報告日之外幣匯率換算。除以 下所示,匯兑盈虧在損益中確認。

以歷史成本計量之外幣非貨幣資產及 負債按交易日之外幣匯率換算。以外 幣為計值並以公允值列賬之非貨幣資 產及負債按釐定公允值當日之外幣匯 率換算。

中國以外公司之業績按與交易日之外幣匯率相若之匯率換算為人民幣。中國以外公司之資產及負債則按報告期末之外幣匯率換算為人民幣。產生之匯兑差額確認於其他全面收益,並獨立累計於匯兑儲備之權益中。

實質上構成海外業務投資淨額的貨幣 項目產生之匯兑差額,計入綜合財務 報表之其他全面收益。

出售海外業務時,如出售之溢利或虧 損被確認,與海外業務有關之累計匯 兑差額之數額由權益重新分類至損 益。



財務報表附註

For the year ended 31 December 2017 (Expressed in Renminbi Yuan unless otherwise indicated) 截至二零一七年十二月三十一日止年度 (除另有説明外,以人民幣元為單位)

1 SIGNIFICANT ACCOUNTING POLICIES (Continued)

(x) Borrowing costs

Borrowing costs that are directly attributable to the acquisition, construction or production of an asset, which necessarily takes a substantial period of time to get ready for its intended use or sale are capitalised as part of the cost of that asset. Other borrowing costs are expensed in the period in which they are incurred.

The capitalisation of borrowing costs as part of the cost of a qualifying asset commences when expenditure for the asset is being incurred, borrowing costs are being incurred and activities that are necessary to prepare the asset for its intended use or sale are in progress. Capitalisation of borrowing costs is suspended or ceases when substantially all the activities necessary to prepare the qualifying asset for its intended use or sale are interrupted or complete.

(y) Related parties

- (a) A person, or a close member of that person's family, is related to the Group if that person:
 - (i) has control or joint control over the Group;
 - (ii) has significant influence over the Group; or
 - (iii) is a member of the key management personnel of the Group or the Group's parent.
- (b) An entity is related to the Group if any of the following conditions applies:
 - (i) The entity and the Group are members of the same group (which means that each parent, subsidiary and fellow subsidiary is related to the others).
 - (ii) One entity is an associate or joint venture of the other entity (or an associate or joint venture of a member of a group of which the other entity is a member).
 - (iii) Both entities are joint ventures of the same third party.
 - (iv) One entity is a joint venture of a third entity and the other entity is an associate of the third entity.

1 主要會計政策(續)

(x) 借貸成本

借貸成本若與收購、建造或生產資產 直接相關,並需長時間投入擬定用途 或銷售,將予以資本化作為該資產之 成本。其他借貸成本於產生期間列 支。

於資產的開支產生、借貸成本產生及 預備資產投入擬定用途或銷售所必須 的準備工作進行時,借貸成本將開始 資本化為合資格資產之成本部份。當 預備資產投入擬定用途或銷售所必須 的準備工作終止或完成時,借貸成本 資本化將停止或完結。

(v) 相關人士

- (a) 一名人士,或該人士之一名近親,被視為與本集團相關:
 - (i) 該人士對本集團有控制權 或共同控制權;
 - (ii) 該人士重大影響本集團;或
 - (iii) 該人士為本集團或本集團 母公司之主要管理層成員。
- (b) 一家企業被視為與本集團相關, 倘以下任何條件相符:
 - (i) 該企業與本集團為同一集 團之成員(即指母公司、附 屬公司及同系附屬公司與 對方相關)。
 - (ii) 一家企業乃另一家企業之 聯營公司或合資企業(或集 團成員之聯營公司或合資 企業,而另一家企業為成 員)。
 - (iii) 兩家企業均為同一第三方 之合資企業。
 - (iv) 一家企業為一家第三方企 業之合資企業,而另一家 企業為該第三方業之聯營 公司。

財務報表附註

。 For the year ended 31 December 2017 (Expressed in Renminbi Yuan unless otherwise indicated) 截至二零一七年十二月三十一日止年度(除另有説明外,以人民幣元為單位)

1 SIGNIFICANT ACCOUNTING POLICIES (Continued)

(v) Related parties (Continued)

(b) (Continued)

- (v) The entity is a post-employment benefit plan for the benefit of employees of either the Group or an entity related to the Group.
- (vi) The entity is controlled or jointly controlled by a person identified in (a).
- (vii) A person identified in (a)(i) has significant influence over the entity or is a member of the key management personnel of the entity (or of a parent of the entity).
- (viii) The entity, or any member of a group of which it is a part, provides key management personnel services to the group or to the group's parent.

Close members of the family of a person are those family members who may be expected to influence, or be influenced by, that person in their dealings with the entity.

(z) Segment reporting

Operating segments, and the amounts of each segment item reported in the financial statements, are identified from the financial information provided regularly to the Group's most senior executive management for the purposes of allocating resources to, and assessing the performance of, the Group's various operations.

Individually material operating segments are not aggregated for financial reporting purposes unless the segments have similar economic characteristics and are similar in respect of the nature of products and services, the type or class of customers, the methods used to distribute the products or provide the services, and the nature of the regulatory environment. Operating segments which are not individually material may be aggregated if they share a majority of these criteria.

1 主要會計政策(續)

(v) 相關人士(續)

(b) (續)

- (v) 該企業為本集團或一家與 本集團相關之企業之僱員 受益退休福利計劃。
- (vi) 該企業由上文(a)所述之一 名人士控制或共同控制。
- (vii) 上文(a)(i)所述之一名人士對 該企業有重大影響或為該 企業(或該企業之母公司) 之主要管理層成員。
- (viii) 該企業(或任何該企業所屬 集團之企業成員)向本集團 或本集團母公司提供主要 管理層成員服務。

一名人士之近親乃於處理該企業之事 務時預期可影響該人士或受該人士影 響之家庭成員。

(z) 分部報告

營運分部及財務報表內報告各分部項 目之金額,乃取自向本集團最高資深 行政管理層定期提供用作向本集團若 干業務分配資源及評估表現之財務資 料。

個別重大之營運分部不會為財務報告 目的而合計,惟有關分部具有類似經濟特性,並且具有類似之產品及服務 性質、客戶類型或類別、分銷產品或 提供服務方法,以及監管環境性質除 外。個別非重大之營運分部倘符合上 述大多數準則可予合計。



92

Notes to the Financial Statements

財務報表附註

For the year ended 31 December 2017 (Expressed in Renminbi Yuan unless otherwise indicated) 截至二零一七年十二月三十一日止年度(除另有説明外,以人民幣元為單位)

2 REVENUE AND SEGMENT INFORMATION 2 收入及分部資料

The principal activity of the Group is the operation of hypermarket stores in the PRC. Revenue represents the net amounts received and receivable for goods sold by the Group to external customers, less returns, discounts and value added taxes.

本集團之主要業務乃於中國經營大型超市。 收入乃本集團向外來顧客銷售貨品收取或應 收之淨額扣除退貨、折扣及增值税。

The Group's customer base is diversified and there is no customer with whom transactions have exceeded 10% of the Group's revenue.

本集團之顧客基礎多樣化,概無顧客之交易 佔本集團收入超過10%。

All revenue from external customers are generated in the PRC and all significant operating assets of the Group are located in the PRC. Accordingly, the Group has a single operating and reportable segment – operation of hypermarket stores in the PRC.

所有外來顧客之收入來自於中國及本集團所 有重大營運資產位於中國。因此,本集團僅 有一個業務及報告分部-於中國經營大型超 市。

3 OTHER REVENUE AND OTHER NET LOSS 3 其他收益及其他虧損淨額

		2017 二零一七年 RMB'000 人民幣千元	2016 二零一六年 RMB'000 人民幣千元
Other revenue Leasing of store premises Other promotion and service income Interest income Government grants (note (i))	其他收益 店舗物業租賃收入 其他推廣及服務收入 利息收入 政府補助(附註(i))	522,828 68,131 2,273 12,117	481,154 51,829 2,633 3,992
		605,349	539,608
Other net loss Net foreign exchange gain/(loss) (Loss)/gain on the forward foreign exchange contracts (notes 16(b) and 17)	其他虧損淨額 匯兑溢利/(虧損)淨額 遠期外匯期貨合約之(虧損)/ 溢利(附註16(b)及17)	73,049 (103,678)	(75,861) 37,849
Net gain on disposal of two subsidiaries Impairment losses	出售兩家附屬公司之溢利淨額 減值虧損	(100,070)	148
property, plant and equipmentintangible assetsgoodwill	-物業、房產及設備 -無形資產 -商譽	- - -	(83,017) (10,663) (257,526)
Net loss on disposal of property, plant and equipment	出售物業、房產及設備之 虧損淨額	(10,902)	(26,437)
		(41,531)	(415,507)

Note:

附註:

 Government grants represent subsidies received from local authorities. 面府補助為地方政府提供之津貼。



財務報表附註

For the year ended 31 December 2017 (Expressed in Renminbi Yuan unless otherwise indicated) 截至二零一七年十二月三十一日止年度(除另有説明外,以人民幣元為單位)

4 PROFIT/(LOSS) BEFORE TAXATION

4 除税前溢利/(虧損)

Profit/(loss) before taxation is arrived at after charging:

除税前溢利/(虧損)自列支後產生:

				2017 二零一七年 RMB'000 人民幣千元	2016 二零一六年 RMB'000 人民幣千元
(a)	Finance costs: Interest on borrowings - Bank loans (note 16(b)) - Other loans and loans from controlling shareholder	(a)	融資成本: 貸款利息: 一銀行貸款(附註16(b)) 一其他貸款及 應付控股股東	10,268	48,848
	(note 16(b)) Finance charges on obligations under finance leases		貸款(附註16(b)) 融資租賃責任之融資費用 (附註16(b)及21)	66,084	1,083
	(note 16(b) and 21) Interest on issuance of bank accepted bills (note 16(b))		銀行發出之承兑匯票利息 (附註16(b))	14,690 495	15,725 8,869
	Total interest expense on financial liabilities not at fair value through		非按公允值計入損益之 金融負債之總利息		
	profit or loss Loan arrangement and guarantee fees		貸款安排及擔保費用	91,537	74,525
	(note 16(b))		(附註16(b))	10,017	8,258
				101,554	82,783
(b)	Staff costs: Salaries, wages and other benefits Contributions to defined contribution	(b)	僱員成本: 薪金、工資及其他福利 定額供款退休計劃之	775,155	896,247
	retirement plans (note 28) Termination benefits (note 22)		供款(附註28)合約終止補償(附註22)	84,385 7,086	92,898 44,640
				866,626	1,033,785
(c)	Other items: Depreciation (note 9(a)) Amortisation - land lease premium (note 9(a))	(c)	其他項目: 折舊(附註9(a)) 攤銷 一土地租賃價款	187,614	185,656
	- intangible assets (note 10)		(附註9(a)) -無形資產(附註10)	6,293 8,113	6,294 10,250
	Auditors' remuneration		核數師酬金		
	audit servicesOperating lease charges		一審計服務 營運租賃費用	3,450	3,450
	property rentalsDonations		-物業租賃 捐款	491,227 11	498,387 3
	Cost of inventories (note 13)		存貨成本(附註13)	7,918,689	8,347,148



財務報表附註

For the year ended 31 December 2017 (Expressed in Renminbi Yuan unless otherwise indicated) 截至二零一七年十二月三十一日止年度(除另有説明外,以人民幣元為單位)

5 INCOME TAX IN THE CONSOLIDATED STATEMENT OF PROFIT OR LOSS

5 於綜合損益表之所得稅

- (a) Taxation in the consolidated statement of profit or loss represents:
- (a) 於綜合損益表之稅項乃:

		2017 二零一七年 RMB'000 人民幣千元	2016 二零一六年 RMB'000 人民幣千元
Current tax - PRC Provision for the year (Over)/under-provision in respect of	即期税項-中國 年度撥備 往年度(超額)/未足額 撥備	53,657	28,097
prior years	按伸	(5,767) 47,890	4,560 32,657
Deferred tax Origination and reversal of temporary differences (note 23(b))	遞延税項 產生及回撥暫時差額 (附註23(b))	(1,678)	(9,768)
		46,212	22,889

Income tax is calculated at the rates prevailing in the relevant jurisdictions.

No provision for Hong Kong Profits Tax has been made as the Company and its subsidiaries did not generate any assessable profits in Hong Kong during the year.

Pursuant to the rules and regulations of the Cayman Islands and the British Virgin Islands, the Group is not subject to any income tax in the Cayman Islands and the British Virgin Islands.

Pursuant to the Corporate Income Tax Law ("CIT law") of the PRC, subsidiaries of the Group established in the PRC are subject to PRC income tax at 25% (2016: 25%) on their assessable profits as determined in accordance with the CIT law.

Further, under the CIT law, 10% withholding tax is levied on the foreign investor in respect of dividend distributions arising from a foreign invested enterprise's profit earned after 1 January 2008. As at 31 December 2017, the PRC subsidiaries of the Group had accumulated losses and therefore no deferred tax liabilities were recognised in this regard.

所得税按相關司法權區之現行税率計 算。

由於本公司及其附屬公司概無於香港 產生任何應課税溢利,故於本年度內 未就香港利得税作出撥備。

根據開曼群島及英屬維爾京群島之法 例及法規,本集團概無於開曼群島及 英屬維爾京群島產生任何所得稅。

根據中國企業所得税法(「企業所得税法」),本集團於中國成立之附屬公司之應評稅溢利稅率按企業所得稅法為25%(二零一六年:25%)。

此外,於企業所得稅法下,就外商投資企業就其於二零零八年一月一日後所賺取之溢利向其海外投資者分派股息,徵收10%有關股息分派之預扣稅。於二零一七年十二月三十一日,本集團之中國附屬公司產生累計虧損,因此,概無對此確認遞延稅項負債。



財務報表附註

95

For the year ended 31 December 2017 (Expressed in Renminbi Yuan unless otherwise indicated) 截至二零一七年十二月三十一日止年度(除另有説明外,以人民幣元為單位)

5 INCOME TAX IN THE CONSOLIDATED STATEMENT OF PROFIT OR LOSS (Continued)

5 於綜合損益表之所得稅(續)

- (b) Reconciliation between tax expense and accounting profit/(loss) at applicable tax rates:
- (b) 税項費用與會計溢利/(虧損)按適 用税率計算之對賬如下:

		2017 二零一七年 RMB'000 人民幣千元	2016 二零一六年 RMB'000 人民幣千元
Profit/(loss) before taxation	除税前溢利/(虧損)	225,252	(514,711)
Notional tax on profit/(loss) before taxation, calculated at 25% (2016: 25%) (note)	以25%計算之除税前溢利/ (虧損)假設税項 (二零一六年:25%)		
(Over)/wader previous is prior veers	(附註)	56,313	(128,678)
(Over)/under-provision in prior years	往年度(超額)/未足額 撥備	(5,767)	4,560
Tax effect of non-deductible impairment loss for goodwill	不可扣除商譽減值虧損之 税務影響	_	64,382
Tax effect of other non-deductible expenses	其他不可扣除開支之 税務影響	32,276	11,297
Tax effect of non-taxable income	非課税收入之税務影響	(2,644)	(9,462)
Tax effect of tax losses not recognised Tax effect of temporary differences from impairment losses for property, plant and equipment and intangible	未確認税務虧損之税務影響 未確認物業、房產及設備及 無形資產減值虧損暫時差 額之税務影響	22,312	46,389
assets not recognised	土液塑甘加重吐羊麵之	-	23,420
Tax effect of other temporary differences not recognised Tax effect of prior year's unrecognised	未確認其他暫時差額之 税務影響 使用往年未確認之其他暫時	_	15,957
temporary differences utilised	差額之税務影響	(13,784)	_
Tax effect of prior year's unrecognised tax losses utilised	使用往年未確認税務虧損之 税務影響	(28,135)	(4,976)
Tax effect of prior year's unrecognised tax losses recognised	確認往年未確認税務虧損之 税務影響	(14,359)	_
Actual tax expense	實際税項費用	46,212	22,889

Note: The PRC Corporate Income Tax rate of 25% (2016: 25%) is used as the operations of the Group are substantially based in the PRC.

附註: 由於本集團主要於中國營運,故以25%(二零一六年:25%)之中國企業所得稅稅率計算。

Annual Report 2017年報

96

Notes to the Financial Statements

財務報表附註

For the year ended 31 December 2017 (Expressed in Renminbi Yuan unless otherwise indicated) 截至二零一七年十二月三十一日止年度 (除另有説明外,以人民幣元為單位)

6 DIRECTORS' REMUNERATION

6 董事酬金

Directors' emoluments disclosed pursuant to section 383(1) of the Hong Kong Companies Ordinance and Part 2 of the Companies (Disclosure of Information about Benefits of Directors) Regulation are as follows:

根據香港公司條例第383(1)條及《公司(披露董事利益資料)規例》第2部披露之董事酬金如下:

For the year ended 31 December 2017:

截至二零一七年十二月三十一日止年度:

			Salaries,		Detiroment			
			allowances and		Retirement benefit		Share-	
		Directors'	benefits	Discretionary			based	
		fees	in kind 薪金、津貼	bonus	contributions	Sub-total	payments 以股份	Total
		董事袍金 RMB'000	及非現金利益 RMB'000	酌定之花紅 RMB'000	退休金供款 RMB'000	小計 RMB'000	為基礎支付 RMB'000	總額 RMB'000
		人民幣千元	人民幣千元	人民幣千元	人民幣千元	人民幣千元	人民幣千元	人民幣千元
Executive directors	執行董事							
Mr. Soopakij Chearavanont	親古人先生 部吉人先生	_	5,053	_	16	5,069	_	5,069
Mr. Li Wen Hai	李聞海先生	_	6,003	-	16	6,019	_	6,019
Mr. Narong Chearavanont	謝明欣先生	-	3,598	_	_	3,598	_	3,598
Mr. Chan Yiu-Cheong, Ed	陳耀昌先生	-	2,146	-	1	2,147	-	2,147
Mr. Michael Ross	羅家順先生	-	-	-	-	-	-	-
Mr. Yang Xiaoping	楊小平先生	-	-	-	-	-	-	-
Mr. Meth Jiaravanont	謝克俊先生	-	809	-	-	809	-	809
Mr. Suphachai Chearavanont	謝鎔仁先生	-	-	-	-	-	-	-
Mr. Umroong Sanphasitvong	Umroong Sanphasitvong先生	-	-	-	-	-	-	-
Independent non-executive directors	獨立非執行董事							
Mr. Viroj Sangsnit	Viroj Sangsnit先生	208	_	_	_	208	_	208
Mr. Songkitti Jaggabatara	Songkitti Jaggabatara先生	208	_	_	_	208	_	208
Mr. Itthaporn Subhawong	Itthaporn Subhawong先生	208	-	-	-	208	-	208
Mr. Prasobsook Boondech	Prasobsook Boondech先生	208	-	-	-	208	-	208
Mr. Cheng Yuk Wo	鄭毓和先生	208	-	-	-	208	-	208
Total	總額	1,040	17,609	-	33	18,682	-	18,682



07

Notes to the Financial Statements

財務報表附註

For the year ended 31 December 2017 (Expressed in Renminbi Yuan unless otherwise indicated) 截至二零一七年十二月三十一日止年度(除另有説明外,以人民幣元為單位)

6 DIRECTORS' REMUNERATION (Continued)

6 董事酬金(續)

For the year ended 31 December 2016:

截至二零一六年十二月三十一日止年度:

		Directors' fees 董事袍金 RMB'000 人民幣千元	Salaries, allowances and benefits in kind 薪金津貼及 非現金利益 RMB'000 人民幣千元	Discretionary bonus 酌定之花紅 RMB'000 人民幣千元	Retirement benefit scheme contributions 退休金供款 RMB'000 人民幣千元	Sub-total 小計 RMB'000 人民幣千元	Share- based payments 以股份 為基礎支付 RMB'000 人民幣千元	Total 總額 RMB'000 人民幣千元
Executive directors Mr. Soopakij Chearavanont Mr. Li Wen Hai Mr. Narong Chearavanont Mr. Chan Yiu-Cheong, Ed Mr. Michael Ross Mr. Yang Xiaoping Mr. Meth Jiaravanont Mr. Suphachai Chearavanont Mr. Umroong Sanphasitvong Mr. Piyawat Titasattavorakul (resigned on 10 November 2016)	執 報	- - - - - - -	5,003 6,153 3,525 4,640 - - 802 - -	- - - - - - -	15 15 - 15 - - - -	5,018 6,168 3,525 4,655 - - 802 - -	- - - - - - -	5,018 6,168 3,525 4,655 - - 802 - -
Independent non-executive directors Mr. Viroj Sangsnit Mr. Songkitti Jaggabatara Mr. Itthaporn Subhawong Mr. Prasobsook Boondech Mr. Cheng Yuk Wo	獨立非執行董事 Viroj Sangsnit先生 Songkitti Jaggabatara先生 Itthaporn Subhawong先生 Prasobsook Boondech先生 鄭毓和先生	206 206 206 206 206	- - - -	- - - -	- - - -	206 206 206 206 206	- - - -	206 206 206 206 206
Total	總額	1,030	20,123	_	45	21,198	_	21,198

During the years ended 31 December 2017 and 2016, there were no amounts paid or payable by the Group to the directors as an inducement to join or upon joining the Group or as compensation for loss of office. In addition, no director waived any emoluments for the years ended 31 December 2017 and 2016

截至二零一七年及二零一六年十二月 三十一日止之年度內,本集團概無向董事 支付或應付金額作為邀請加入本集團或於 加入時之報酬或離職之賠償。此外,於截 至二零一七年及二零一六年十二月三十一 日止之年度內,概無董事放棄任何酬金。

7 INDIVIDUALS WITH HIGHEST EMOLUMENTS

Of the five individuals with the highest emoluments, four (2016: four) are directors whose emoluments are disclosed in note 6. The emoluments in respect of the other one (2016: one) individual is as follows:

7 最高薪酬僱員

在五位最高薪酬僱員中,四位(二零一六年:四位)為董事,其酬金已於附註6披露。餘下之一位(二零一六年:一位)僱員之累計酬金詳情如下:

		2017 二零一七年 RMB'000 人民幣千元	2016 二零一六年 RMB'000 人民幣千元
Discretionary bonuses	金及其他酬金 定之花紅 股份為基礎支付	4,985 - -	4,925
Retirement scheme contributions 退	休金供款	4.985	4.925

財務報表附註

For the year ended 31 December 2017 (Expressed in Renminbi Yuan unless otherwise indicated) 截至二零一七年十二月三十一日止年度(除另有說明外,以人民幣元為單位)

8 EARNINGS/(LOSS) PER SHARE

8 每股溢利/(虧損)

(a) Basic earnings/(loss) per share

The calculation of the basic earnings/(loss) per share is based on the following data:

(a) 每股基本溢利/(虧損)

每股基本溢利/(虧損)按下列資料計算:

		2017 二零一七年 RMB'000 人民幣千元	2016 二零一六年 RMB'000 人民幣千元
Profit/(loss) for the year attributable to equity shareholders of the Company	本公司股東應佔之年度 溢利/(虧損)	179,040	(537,587)

The weighted average number of shares is calculated based on the following data:

加權平均股份數目以下列資料計算:

At 1 January and 31 December

於一月一日及十二月三十一日

		2017 二零一七年	2016 二零一六年
Number of ordinary shares in issue	已發行之		
Number of Series A convertible	普通股股數 已發行之A系列可換股	11,019,072,390	11,019,072,390
preference shares in issue Number of Series B convertible	優先股股數 已發行之B系列可換股	1,518,807,075	1,518,807,075
preference shares in issue Number of Series C convertible	優先股股數 已發行之C系列可換股	3,897,110,334	3,897,110,334
preference shares in issue	優先股股數	3,671,509,764	3,671,509,764
Number of Series D convertible preference shares in issue	已發行之D系列可換股 優先股股數	2,211,382,609	2,211,382,609
Total	總額	22,317,882,172	22,317,882,172

As set out in note 24(c), the holders of the convertible preference shares are entitled to receive the same dividends as the holders of ordinary shares.

根據附註24(c),可換股優先股持有人可享有與普通股持有人收取相同股息之權利。

(b) Diluted earnings/(loss) per share

The diluted earnings per share for the year ended 31 December 2017 is the same as the basic earnings per share as there were no dilutive potential ordinary shares or convertible preference shares outstanding during the year.

The diluted loss per share for the year ended 31 December 2016 is the same as the basic loss per share as there were no dilutive potential ordinary shares or convertible preference shares outstanding during the year.

(b) 每股攤薄溢利/(虧損)

於截至二零一七年十二月三十一日之年度,由於本公司於年度內並無任何 具潛在攤薄效應之普通或可換股優先 股,因此每股攤薄溢利與每股基本溢 利相同。

於截至二零一六年十二月三十一日之年度,由於本公司於年度內並無任何 具潛在攤薄效應之普通或可換股優先 股,因此每股攤薄虧損與每股基本虧 損相同。

財務報表附註

For the year ended 31 December 2017 (Expressed in Renminbi Yuan unless otherwise indicated) 截至二零一七年十二月三十一日止年度(除另有説明外,以人民幣元為單位)

9 PROPERTY, PLANT AND EQUIPMENT AND LEASEHOLD LAND

9 物業、房產及設備及租賃土地

(a) Reconciliation of carrying amount

(a) 賬面值之對賬

		Buildings	Leasehold improvements	Furniture, fixtures and equipment	Motor vehicles	Stores under fit out	Sub-total	Interests in leasehold land held for own use under operating leases 營連租賃之	Total
		樓宇 RMB'000 人民幣千元	租賃裝修 RMB'000 人民幣千元	傢俬、裝置 及設備 RMB'000 人民幣千元	汽車 RMB'000 人民幣千元	裝修中之店舗 RMB'000 人民幣千元	小計 RMB'000 人民幣千元	自用土地 租賃權益 RMB'000 人民幣千元	總額 RMB'000 人民幣千元
Cost: At 1 January 2016 Exchange adjustments Additions Transfer Disposals Disposal of two subsidiaries	成本: 於二零一六年一月一日 匯兑置 落置 轉移 出售 兩家附屬公司	234,324 - - - - -	1,746,934 - 1,646 23,158 (28,355)	653,224 168 29,206 72,523 (45,928) (81)	31,256 365 1,427 725 (7,019)	18,391 - 165,918 (96,406) - -	2,684,129 533 198,197 - (81,302) (81)	201,042 - - - - -	2,885,171 533 198,197 - (81,302) (81)
At 31 December 2016	於二零一六年十二月三十一日	234,324	1,743,383	709,112	26,754	87,903	2,801,476	201,042	3,002,518
At 1 January 2017 Exchange adjustments Additions Transfer Disposals	於二二二十二十二十二十二十二十二十二十二十二十二十二十二十二十二十二十二十二十	234,324 - - - -	1,743,383 - 51,640 98,039 (48,080)	709,112 (174) 15,649 145,394 (56,416)	26,754 (348) 4,603 1,453 (4,132)	87,903 - 258,576 (244,886) -	2,801,476 (522) 330,468 - (108,628)	201,042 - - - -	3,002,518 (522) 330,468 - (108,628)
At 31 December 2017	於二零一七年十二月三十一日	234,324	1,844,982	813,565	28,330	101,593	3,022,794	201,042	3,223,836
Accumulated depreciation and impairment losses: At 1 January 2016 Exchange adjustments Charge for the year Impairment losses (note 3) Written back on disposal	累計折舊及減值虧損: 於二等一方年一月一日 匯克 整 年度內確認 (附註3) 出售內家附屬公司之回撥	111,606 - 11,405 -	681,177 - 95,501 63,940 (17,002)	214,870 168 75,455 19,077 (27,704)	14,589 302 3,295 - (5,823)	- - - -	1,022,242 470 185,656 83,017 (50,529)	65,684 - 6,294 -	1,087,926 470 191,950 83,017 (50,529)
Written back on disposal of two subsidiaries	山台州郊門屬公司之四按	-	-	(51)	-	-	(51)	-	(51)
At 31 December 2016	於二零一六年十二月三十一日	123,011	823,616	281,815	12,363	_	1,240,805	71,978	1,312,783
At 1 January 2017 Exchange adjustments Charge for the year Written back on disposal	於二零一七年一月一日 匯兑調整 年度內確認 出售之回撥	123,011 - 11,405 -	823,616 - 90,504 (39,837)	281,815 (172) 82,647 (52,522)	12,363 (307) 3,058 (3,232)	- - - -	1,240,805 (479) 187,614 (95,591)	71,978 - 6,293	1,312,783 (479) 193,907 (95,591)
At 31 December 2017	於二零一七年十二月三十一日	134,416	874,283	311,768	11,882		1,332,349	78,271	1,410,620
Net book value: At 31 December 2017	賬面值: 於二零一七年十二月三十一日	99,908	970,699	501,797	16,448	101,593	1,690,445	122,771	1,813,216
At 31 December 2016	於二零一六年十二月三十一日	111,313	919,767	427,297	14,391	87,903	1,560,671	129,064	1,689,735

100

Notes to the Financial Statements

財務報表附註

For the year ended 31 December 2017 (Expressed in Renminbi Yuan unless otherwise indicated) 截至二零一七年十二月三十一日止年度(除另有說明外,以人民幣元為單位)

9 PROPERTY, PLANT AND EQUIPMENT AND LEASEHOLD LAND (Continued)

(a) Reconciliation of carrying amount (Continued)

Impairment losses

No impairment losses of property, plant and equipment were recognised for the year ended 31 December 2017.

As at 31 December 2016, due to a significant increase in loss of certain stores, provision of impairment loss amounting to RMB83,009,000 was recognised in other net loss. In calculating these losses, the recoverable amounts of the relevant assets were determined on the basis of their value in use. The pre-tax discount rate of 13.5% used reflects the current market assessment of the time value of money and the risks specific to the CGUs.

As at 31 December 2016, as certain stores were closed due to the redevelopment plan initiated by the landlords for the sites where the stores were located, provision of impairment loss amounting to RMB10,671,000 was recognised in other net loss to write down the carrying value to these assets to their net recoverable amounts, which was determined based on their fair value less costs of disposal.

(b) The analysis of net book value of properties is as follows:

9 物業、房產及設備及租賃土地(續)

(a) 賬面值之對賬(續)

減值虧損

截至二零一七年十二月三十一日止年度,本集團並無確認任何物業、房產及設備之減值虧損。

於二零一六年十二月三十一日,因若干店舖之虧損顯著增加,人民幣83,009,000元之減值虧損之撥備,已 確認於其他虧損淨額內。於計算此的虧損,相關資產的可收回數額按其使用價值而釐定。稅前貼現率為13.5% 反映現在市場評估現金產生單位特有之風險。

於二零一六年十二月三十一日,若干店舖因業主選擇重建店舖所在之物業而關閉。相關店舖資產之賬面值減值至收回數額,並於其他虧損淨額內確認人民幣10.671.000元之減值虧損。

(b) 物業之賬面值分析如下:

		2017 二零一七年 RMB'000 人民幣千元	2016 二零一六年 RMB'000 人民幣千元
In the PRC - medium-term leases	於中國內 一中期租賃	222,679	240,377
Representing: Buildings Interests in leasehold land held for	分別為: 樓宇 營運租賃之自用土地	99,908	111,313
own use under operating leases	租賃權益	122,771	129,064 240,377

財務報表附註

101

. For the year ended 31 December 2017 (Expressed in Renminbi Yuan unless otherwise indicated) 截至二零一七年十二月三十一日止年度(除另有説明外,以人民幣元為單位)

9 PROPERTY, PLANT AND EQUIPMENT AND LEASEHOLD LAND (Continued)

(c) Assets held under finance leases

At 31 December 2017, the net book value of buildings held under finance leases of the Group was RMB86,098,000 (2016: RMB94,945,000). The leases do not include contingent rentals. The buildings are situated in the PRC and held under medium-term land use rights.

9 物業、房產及設備及租賃土地(續)

(c) 融資租賃持有之資產

於二零一七年十二月三十一日,本集團融資租賃樓宇之賬面值為人民幣86,098,000元(二零一六年:人民幣94,945,000元)。此租賃並不包括或然租金。樓宇位於中國,並以中期土地使用權持有。

10 INTANGIBLE ASSETS

10 無形資產

		2017 二零一七年 RMB'000 人民幣千元	2016 二零一六年 RMB'000 人民幣千元
Cost: At 1 January and 31 December	成本: 於一月一日及十二月三十一日 	237,250	237,250
Accumulated amortisation/and impairment losses:	累計攤銷/及減值虧損:		
At 1 January	於一月一日	91,682	70,769
Charge for the year Impairment losses (note 9(a))	年度內確認 減值虧損(附註9(a))	8,113	10,250 10,663
At 31 December	於十二月三十一日	99,795	91,682
Net book value:	賬面值:	137,455	145,568

Intangible assets relate to operating lease agreements acquired in the acquisition of subsidiaries in 2008 and 2012. The fair value on the favourable lease interest was determined based on a valuation report prepared by independent third party valuers and comparison of the market rental rates at the dates of acquisition and the estimated present value of payments due under the lease contracts entered into by the acquired subsidiaries. The intangible assets are amortised using the straight-line method over the remaining lease terms which vary from 10 to 30 years.

The amortisation charge for the year is included in "Distribution and store operating costs" in the consolidated statement of profit or loss.

無形資產與於二零零八年及二零一二年收購附屬公司所收購之營運租賃協議相關。有利的租賃權益之公允值按獨立第三方估值師編製之估價報告與收購日之市值租金比較及所收購附屬公司簽訂租賃合同應付款項之估計現值而釐定。無形資產以直線法按餘下租賃期(由10至30年不等)攤銷。

於年內之攤銷費用包括於綜合損益表內之 「商店配送及營運成本」。



102

Notes to the Financial Statements

財務報表附註

For the year ended 31 December 2017 (Expressed in Renminbi Yuan unless otherwise indicated) 截至二零一七年十二月三十一日止年度 (除另有説明外,以人民幣元為單位)

11 GOODWILL

11 商譽

		2017 二零一七年 RMB'000 人民幣千元	2016 二零一六年 RMB'000 人民幣千元
Cost: At 1 January and 31 December	成本: 於一月一日及十二月三十一日	2,962,782	2,962,782
Accumulated impairment losses: At 1 January Impairment losses	累計減值虧損: 於一月一日 減值虧損	(308,530)	(51,004) (257,526)
At 31 December	於十二月三十一日	(308,530)	(308,530)
Carrying amount: At 31 December	賬面值 : 於十二月三十一日	2,654,252	2,654,252

Impairment tests for CGUs containing goodwill

包含商譽之現金產生單位減值測試

Goodwill is allocated to the following three groups of CGUs, identified according to region of operation of the Group:

商譽之分配乃根據本集團營運區域分類為 以下三個組別現金產生單位:

		2017 二零一七年 RMB'000 人民幣千元	2016 二零一六年 RMB'000 人民幣千元
East China Region South China Region North China Region	華東地區 華南地區 華北地區	2,526,847 124,007 3,398	2,526,847 124,007 3,398
		2,654,252	2,654,252

103

Notes to the Financial Statements

財務報表附註

. For the year ended 31 December 2017 (Expressed in Renminbi Yuan unless otherwise indicated) 截至二零一七年十二月三十一日止年度(除另有説明外,以人民幣元為單位)

11 GOODWILL (Continued)

The recoverable amount of each of the above CGUs is determined based on value in use calculations. The key assumptions for the value in use calculations are those relating to the discount rate, long-term growth rates, and the expected changes to gross margin and store operating and administrative expenses. These calculations use cash flow projections based on financial budgets approved by management covering a one-year period, which are extrapolated up to the following ten years by using estimated growth rates of -0.1% to 3% per annum (2016: -3.8% to 2.3% per annum) for the East China Region and 4.0% to 5.0% per annum (2016: 4.7% to 5.0% per annum) for the South China Region, respectively. The forecasts are extrapolated beyond ten years based on estimated longterm growth rates of 2.0% (2016: 2.0%) per annum. The growth rates used do not exceed the long-term growth rates for the business in which the CGU operates. The pre-tax discount rate of 13.5% (2016: 13.5%) used reflects the current market assessment of the time value of money and the risks specific to the CGUs. Changes in gross margin and store operating and administrative expenses are based on past practices and expectations of future changes in the market.

No impairment losses of goodwill were recognised for the year ended 31 December 2017 as the recoverable amounts of the respective CGUs so determined were higher than their carrying amounts.

Impairment loss recognised during the year ended 31 December 2016 relates to the Group's operations located in the East China Region. As at 31 December 2016, the group of CGUs in respect of the East China Region was reduced to its recoverable amount of RMB2,526,847,000.

11 商譽(續)

上述每個個別現金產生單位可收回數額之 計算基於使用價值。計算使用價值之主要 假設乃有關之貼現率、長期增長率、毛利 及商店經營與管理費用之預期改變。此等 計算所用之預期現金流量基於已獲管理層 批准之一年期財務預算,華東地區及華南 地區並分別以每年-0.1%至3%(二零一六 年:每年-3.8%至2.3%)及4.0%至5.0% (二零一六年:每年4.7%至5.0%)之估計 增長率而推展至未來十年。超過十年的 預測乃基於估計每年2.0%(二零一六年: 2.0%)的長期增長率而推斷。所採用的增 長率為不超出現金產生單位所在行業的 長期增長率。税前貼現率為13.5%(二零 一六年:13.5%) 反映現在市場評估現金產 生單位之金額時間值及現金產生單位特有 之風險。毛利、商店經營與管理費用之變 更基於過往慣例及預期將來之市場改變。

截至二零一七年十二月三十一日止之年度 內,由於個別現金產生單位所釐定之可收 回數額較其賬面值高,概無商譽減值虧損 之確認。

截至二零一六年十二月三十一日止之年度 內,減值虧損確認與本集團位於華東地區 之業務有關。於二零一六年十二月三十一 日,華東地區組別現金產生單位之可收回 數額減至人民幣2,526,847,000元。



104

Notes to the Financial Statements

財務報表附註

For the year ended 31 December 2017 (Expressed in Renminbi Yuan unless otherwise indicated) 截至二零一七年十二月三十一日止年度(除另有說明外,以人民幣元為單位)

12 INTERESTS IN SUBSIDIARIES

12 附屬公司權益

The following list contains only the particulars of the Group's subsidiaries which principally affected the results, assets or liabilities of the Group. The Group's effective interest in the entities below are all held by subsidiaries of the Company. The entities below are all companies established in the PRC with limited liability.

以下列表僅包含主要影響本集團業績,資 產或負債之本集團附屬公司資料。本集團 於以下企業之有效權益全部由本公司之附 屬公司持有。以下企業均為於中國成立之 有限責任公司。

Name of companies 公司名稱	Registered and 註冊及i	Registered and paid up capital 註冊及已繳股本		ɪp's interest 有效權益
	2017 二零一七年	2016 二零一六年	2017 二零一七年 %	2016 二零一六年 %
北京易初蓮花連鎖超市有限公司 Beijing Lotus Supermarket Chain Store Co., Ltd.	USD25,000,000美元 (note 1) (附註1)	USD25,000,000美元	100	100
西安易初蓮花連鎖超市有限公司 Xian Lotus Supermarket Chain Store Co., Ltd.	RMB人民幣19,000,000元 (note 1)(附註1)	RMB人民幣19,000,000元	100	100
鄭州易初蓮花連鎖超市有限公司 Zhengzhou Lotus Supermarket Chain Store Co., Ltd.	USD5,000,000美元/ USD4,922,924美元 (note 1) (附註1)	USD5,000,000美元/ USD4,922,924美元	100	100
青島易初蓮花連鎖超市有限公司 Qingdao Lotus Supermarket Chain Store Co., Ltd.	USD6,500,000美元 (note 1)(附註1)	USD6,500,000美元	100	100
廣州易初蓮花連鎖超市有限公司 Guangzhou Lotus Supermarket Chain Store Co., Ltd.	USD48,000,000美元 (note 1)(附註1)	USD48,000,000美元	100	100
汕頭易初蓮花連鎖超市有限公司 Shantou Lotus Supermarket Chain Store Co., Ltd.	USD12,000,000美元 (note 3)(附註3)	USD12,000,000美元	100	100
佛山市南海區華南通商貿發展有限公司 Foshan Nanhai Hua Nan Tong Trading Development Co., Ltd.	RMB人民幣3,000,000元 (note 1) (附註1)	RMB人民幣3,000,000元	100	100
廣東華南通商貿發展有限公司 Guangdong Hua Nan Tong Trading Development Co., Ltd.	RMB人民幣29,500,000元 (note 1) (附註1)	RMB人民幣29,500,000元	100	100
上海易初蓮花連鎖超市有限公司 Shanghai Lotus Supermarket Chain Store Co., Ltd.	USD180,000,000美元/ USD137,200,000美元 (note 1) (附註1)	USD180,000,000美元/ USD137,200,000美元	100	100
上海長發購物中心有限公司 Shanghai Changfa Shopping Centre Co., Ltd.	RMB人民幣25,000,000元 (note 1)(附註1)	RMB人民幣25,000,000元	100	100
上海怡蓮超市有限公司 Shanghai Yilian Supermarket Co., Ltd.	RMB人民幣10,000,000元 (note 4)(附註4)	RMB人民幣10,000,000元	100	100
上海采蓮超市有限公司 Shanghai Cailian Supermarket Co., Ltd.	RMB人民幣60,000,000元 (note 4)(附註4)	RMB人民幣60,000,000元	100	100
南通通蓮超市有限公司 Nantong Tonglian Supermarket Co., Ltd.	RMB人民幣500,000元 (note 4) (附註4)	RMB人民幣500,000元	100	100
昆山泰蓮超市有限公司 Kunshan Tailian Supermarket Co., Ltd.	RMB人民幣10,000,000元 (note-4) (附註4)	RMB人民幣10,000,000元	7 100	100

財務報表附註

For the year ended 31 December 2017 (Expressed in Renminbi Yuan unless otherwise indicated) 截至二零一七年十二月三十一日止年度(除另有説明外,以人民幣元為單位)

12 INTERESTS IN SUBSIDIARIES (Continued)

12 附屬公司權益(續)

Name of companies Capital And Paid up capital		d paid up capital 已繳股本	Grou effective 本集團之	interest
	2017 二零一七年	2016 二零一六年	2017 二零一七年 %	2016 二零一六年 %
上海雅蓮超市有限公司 Shanghai Yalian Supermarket Co., Ltd.	RMB人民幣13,500,000元 (note 1) (附註1)	RMB人民幣13,500,000元	100	100
上海佳蓮超市有限公司 Shanghai Jialian Supermarket Co., Ltd.	RMB人民幣13,500,000元 (note 1)(附註1)	RMB人民幣13,500,000元	100	100
佛山市卜蜂蓮花管理諮詢有限公司 Foshan C.P. Lotus Management Consulting Co., Ltd.	RMB人民幣8,949,000元 (note 4,5) (附註4、5)	RMB人民幣8,949,000元	100	100
卜蜂蓮花企業管理有限公司 C. P. Lotus Corporate Management Co., Ltd.	USD16,800,000美元 (note 1,5) (附註1、5)	USD16,800,000美元	100	100
上海蓮源物流有限公司 Shanghai Lianyuan Logistics Co., Ltd.	RMB人民幣1,000,000元 (note 2,5) (附註2、5)	RMB人民幣1,000,000元	100	100
無錫愛蓮連鎖超市有限公司 Wuxi Ailian Supermarket Chain Store Co., Ltd.	RMB人民幣14,500,000元 (note 1) (附註1)	RMB人民幣14,500,000元	100	100
合肥愛蓮超市有限公司 Hefei Ailian Supermarket Co., Ltd.	RMB人民幣14,500,000元 (note 1) (附註1)	RMB人民幣14,500,000元	100	100
長沙初蓮超市有限公司 Changsha Chulian Supermarket Co., Ltd.	RMB人民幣14,500,000元 (note 1)(附註1)	RMB人民幣14,500,000元	100	100
徐州雅蓮連鎖超市有限公司 Xuzhou Yalian Supermarket Chain Store Co., Ltd.	RMB人民幣6,000,000元 (note 4)(附註4)	RMB人民幣6,000,000元	100	100
湛江卜蜂蓮花超市有限公司 Zhanjiang Lotus Supermarket Co., Ltd.	RMB人民幣10,000,000元 (note 4) (附註4)	RMB人民幣10,000,000元	100	100
廣州卜蜂蓮花超市有限公司 Guangzhou C.P. Lotus Supermarket Co., Ltd.	RMB人民幣3,000,000元/ RMB人民幣0元 (note 4)(附註4)	RMB人民幣3,000,000元/ RMB人民幣0元	100	100
汕頭金平東廈卜蜂蓮花超市有限公司 Shantou Jinping Dongxia C.P. Lotus Supermarket Co., Ltd.	RMB人民幣20,000,00元/ RMB人民幣0元 (note 4)(附註4)	RMB人民幣20,000,000元/ RMB人民幣0元	100	100
汕頭潮陽棉北卜蜂蓮花超市有限公司 Shantou Chaoyang Mianbei C.P. Lotus Supermarket Co Ltd	RMB人民幣3,000,000元/ RMB人民幣0元 (note 4)(附註4)	RMB人民幣3,000,000元/ RMB人民幣0元	100	100
陽江卜蜂蓮花超市有限公司 Yangjiang C.P. Lotus Supermarket Co., Ltd	RMB人民幣10,000,000元/ RMB人民幣0元 (note 4)(附註4)	RMB人民幣10,000,000元/ RMB人民幣0元	100	100
汕頭市卜蜂蓮花管理諮詢有限公司 Shantou C.P. Lotus Management Consulting Co., Ltd.	RMB人民幣3,500,000元/ RMB人民幣0元 (note 4,5) (附註4、5)	-	100	-

105

財務報表附註

CHALLE

For the year ended 31 December 2017 (Expressed in Renminbi Yuan unless otherwise indicated) 截至二零一七年十二月三十一日止年度 (除另有説明外,以人民幣元為單位)

12 INTERESTS IN SUBSIDIARIES (Continued)

12 附屬公司權益(續)

Name of companies 公司名稱		Registered and p 註冊及已	effective interest 本集團之有效權益		
		2017 二零一七年	2016 二零一六年	2017 二零一七年 %	2016 二零一六年 %
	長沙卜蜂超市有限公司 Changsha C.P. Supermarket Co., Ltd.	RMB人民幣3,000,000元/ RMB人民幣0元 (note 4)(附註4)	-	100	-
	永州卜蜂超市有限公司 Yongzhou C.P. Supermarket Co., Ltd.	RMB人民幣3,000,000元/ RMB人民幣0元 (note 4)(附註4)	-	100	-
	佛山市順德卜蜂蓮花超市有限公司 Foshan Shunde C.P. Lotus Supermarket Co., Ltd.	RMB人民幣10,000,00元/ RMB人民幣0元 (note 4)(附註4)	-	100	-
	長沙市卜蜂蓮花管理諮詢有限公司 Changsha C.P. Lotus Management Consulting Co., Ltd.	RMB人民幣700,000元/ RMB人民幣0元 (note 4,5) (附註4、5)	-	100	-
	西安卜蜂蓮花超市有限責任公司 Xian C.P. Lotus Supermarket Co., Ltd.	RMB人民幣10,000,000元/ RMB人民幣0元 (note 4)(附註4)	-	100	-

Notes:

- (1) These are wholly-foreign-owned enterprises.
- (2) The equity interests of this company are held by individual nominees on behalf of the Company. This company is domestic enterprise in the PRC legally owned by PRC nationals. Pursuant to the various agreements in place between the Group and the nominees, the Group operates the business owned by this nominee company and in return is entitled to all the profit or loss from the operation of this nominee company. As the Group bears the risks and rewards of its operation of this nominee company, the directors of the Company, after taking legal advice, consider that the Group has effective control over this enterprise. Therefore the financial results and positions of the enterprise have been consolidated into the Group since its dates of establishment.
- (3) This is a Sino-foreign joint venture established in the PRC.
- (4) These are domestic enterprises in the PRC. Shantou C.P. Lotus Management Consulting Co., Ltd., Changsha C.P. Supermarket Co., Ltd., Yongzhou C.P. Supermarket Co., Ltd., Foshan Shunde C.P. Lotus Supermarket Co., Ltd., Changsha C.P. Lotus Management Consulting Co., Ltd. and Xian C.P. Lotus Supermarket Co., Ltd. are newly established in the PRC in 2017.
- (5) C.P. Lotus Corporate Management Co., Ltd. is engaged in the provision of management services to subsidiaries within the Group. Shanghai Lianyuan Logistics Co., Ltd., Foshan C.P. Lotus Management Consulting Co., Ltd., Shantou C.P. Lotus Management Consulting Co., Ltd. and Changsha C.P. Lotus Management Consulting Co., Ltd. are engaged in the provision of logistic services. All other companies listed above are involved in the operation of hypermarket stores in the PRC.

附註:

- (1) 此等為外商獨資企業。
- (3) 此為於中國成立之中外合資企業。
- (4) 此等為於中國之本地企業。汕頭市卜蜂蓮花管理咨詢有限公司、長沙卜蜂超市有限公司、佛山市順德卜蜂蓮花超市有限公司、長沙市卜蜂蓮花管理咨詢有限公司及西安卜蜂蓮花超市有限責任公司為二零一七年於中國成立之新公司。
- (5) 卜蜂蓮花企業管理有限公司,為本集團旗下之附屬公司提供管理服務。上海蓮源物流有限公司、佛山市卜蜂蓮花管理諮詢有限公司、汕頭市卜蜂蓮花管理諮詢有限公司及長沙市卜蜂蓮花管理諮詢有限公司從事物流服務。所有其他上列之公司均於中國經營大型超市業務。

財務報表附註

107

For the year ended 31 December 2017 (Expressed in Renminbi Yuan unless otherwise indicated) 截至二零一七年十二月三十一日止年度(除另有説明外,以人民幣元為單位)

13 INVENTORIES

13 存貨

All inventories as at 31 December 2017 and 2016 are trading merchandise. The analysis of the amount of inventories recognised as an expense is as follows:

所有於二零一七年及二零一六年十二月 三十一日之存貨均為貿易商品。確認為支 出之存貨數額分析如下:

		2017 二零一七年 RMB'000 人民幣千元	2016 二零一六年 RMB'000 人民幣千元
Carrying amount of inventories sold Write-down of inventories	售出存貨之賬面值 存貨之減值	7,903,494 15,195	8,323,946 23,202
		7,918,689	8,347,148

14 TRADE AND OTHER RECEIVABLES

14 營運及其他應收款項

		2017 二零一七年 RMB'000 人民幣千元	2016 二零一六年 RMB'000 人民幣千元
Trade receivables Rental deposit Value-added tax recoverable Other debtors Amounts due from related companies	營運應收款項 租賃按金 增值税待抵扣款項 其他應收款項 應收相關企業款項	80,333 125,547 114,908 62,514	86,498 117,602 137,940 59,817
(note 29(b)) Derivative financial assets	(附註29(b)) 衍生金融資產	465,782	387,206 41,239
		849,084	830,302

All of the trade and other receivables apart from rental deposits of the Group amounting to RMB125,547,000 (2016: RMB117,602,000) are expected to be recovered within one year.

Sales to retail customers are mainly made by cash or credit cards. Credit terms of 30 to 90 days are offered to related companies and corporate customers with ongoing relationship.

除租賃按金人民幣125,547,000元 (二零一六年:人民幣117,602,000元)外,所有本集團之營運及其他應收款項預期於一年內收回。

零售顧客之銷售主要以現金或信用咭交 易。三十至九十日之付款期提供予有持續 關係之相關企業及公司客戶。

財務報表附註

For the year ended 31 December 2017 (Expressed in Renminbi Yuan unless otherwise indicated) 截至二零一七年十二月三十一日止年度 (除另有説明外,以人民幣元為單位)

14 TRADE AND OTHER RECEIVABLES (Continued)

14 營運及其他應收款項(續)

At the end of the reporting period, the ageing analysis of trade receivables due from third parties and related companies, based on the invoice date (or date of revenue recognition, if earlier) and net of allowance for doubtful debts, is as follows:

來自第三者及相關企業之營運應收款項扣除呆壞賬之撥備,按發票日期(或以收入確認日期,若較早),於報告期末之賬齡分析如下:

		2017 二零一七年 RMB'000 人民幣千元	2016 二零一六年 RMB'000 人民幣千元
Within 30 days 31 to 60 days 61 to 90 days Over 90 days (note)	三十日內 三十一日至六十日 六十一日至九十日 超過九十日(附註)	177,742 59,646 58,942 148,059	174,641 54,597 50,928 110,948
		444,389	391,114

Note: Subsequent to 31 December 2017, the Group has received RMB158,850,000 (2016: RMB89,300,000) trade receivables due from related companies, of which RMB12,305,000 was included in 61 to 90 days category and RMB146,545,000 was included in over 90 days category in the above ageing analysis.

附註:於二零一七年十二月三十一日後,本集 團已收取相關企業之營運應收款項為人 民幣158,850,000元(二零一六年:人民 幣89,300,000元),當中包括在以上賬 齡分析中六十一至九十日之賬齡類別款 項為人民幣12,305,000元及超過九十日 之賬齡類別款項為人民幣146,545,000 元。

Included in the Group's above trade receivables are debtors with aggregate carrying amount of RMB149,665,000 (2016: RMB163,843,000) which are past due at the reporting date with ageing analysis as follows:

本集團上述之營運應收款項包括已逾期 應收款額合共人民幣149,665,000元(二零 一六年:人民幣163,843,000元),於報告 日之賬齡分析如下:

		2017 二零一七年 RMB'000 人民幣千元	2016 二零一六年 RMB'000 人民幣千元
Overdue Within 30 days 31 to 60 days 61 to 90 days Over 90 days	<i>逾期</i> 三十日內 三十一日至六十日 六十一日至九十日 超過九十日	69,783 57,381 21,689 812	52,250 76,691 34,229 673
		149,665	163,843

The directors consider no impairment provision is required in respect of the above trade receivables as they are due from either related companies controlled by the ultimate controlling shareholder or counterparties that have a good track record with the Group.

董事認為無需對上述營運應收款項計提減 值撥備,因此等數額乃自最終控股股東控 制之相關企業或與本集團有良好往績紀錄 之交易方之應收款項。



財務報表附註

109

For the year ended 31 December 2017 (Expressed in Renminbi Yuan unless otherwise indicated) 截至二零一七年十二月三十一日止年度(除另有説明外,以人民幣元為單位)

15 PLEDGED BANK DEPOSITS

At 31 December 2017, RMB32,852,000 (2016: RMB46,174,000) of the Group's bank deposits were pledged to banks as guarantees for the issuance of bank accepted bills for payments to suppliers.

In addition, at 31 December 2017, RMB27,013,000 (2016: RMB13,371,000) of the Group's bank deposits were pledged to banks for the issuance of letters of guarantee to landlords of certain subsidiaries.

16 CASH AND CASH EQUIVALENTS

(a) Cash and cash equivalents comprise:

15 已抵押銀行存款

於二零一七年十二月三十一日,本集團 之銀行存款為人民幣32,852,000元(二零 一六年:人民幣46,174,000元)已抵押予 銀行作為向供應商付款而發出銀行承兑匯 票之擔保。

此外,於二零一七年十二月三十一日,人民幣27,013,000元(二零一六年:人民幣13,371,000元)之本集團銀行存款已抵押予銀行以向若干附屬公司之房東發出擔保函件。

16 現金及現金等額

(a) 現金及現金等額包括:

		2017 二零一七年 RMB'000 人民幣千元	2016 二零一六年 RMB'000 人民幣千元
Cash at bank and in hand and cash and cash equivalents in the consolidated statement of financial position Bank overdrafts (note 18)	於綜合財務狀況報表之 銀行結存及現金與 現金及現金等額 銀行透支(附註18)	166,115	204,920 (18,000)
Cash and cash equivalents in the consolidated cash flow statement	於綜合現金流量報表之 現金及現金等額	166,115	186,920

Cash and cash equivalents of the Group amounting to RMB13,722,000 (2016: RMB12,543,000) are non-interest bearing.

本集團無附息之現金及現金等額為人民幣13,722,000元(二零一六年:人民幣12,543,000元)。



110

Notes to the Financial Statements

財務報表附註

For the year ended 31 December 2017 (Expressed in Renminbi Yuan unless otherwise indicated) 截至二零一七年十二月三十一日止年度 (除另有説明外,以人民幣元為單位)

16 CASH AND CASH EQUIVALENTS (Continued)

16 現金及現金等額(續)

(b) Reconciliation of liabilities arising from financing activities

(b) 融資業務產生的負債對賬

		Bank loans 銀行貸款 RMB'000 人民幣千元	Other loans 其他貸款 RMB'000 人民幣千元	Loans from controlling shareholder 控股股東貸款 RMB'000 人民幣千元	Finance leases 融資租賃 RMB'000 人民幣千元	Derivative financial instrument 衍生金融工具 RMB'000 人民幣千元	Total 總額 RMB'000 人民幣千元
At 1 January 2017	於二零一七年一月一日	204,900	46,446	971,877	153,784	(41,239)	1,335,768
Changes from financing cash flows	融資現金流量值變動						
Proceeds from new bank loans Repayment of bank loans Capital element of finance lease	新增銀行貸款之款項 銀行貸款之還款 支付融資租賃租金	329,549 (304,503)	-	-	-	-	329,549 (304,503)
rentals paid Interest element of finance lease	之本金部份 支付融資租賃租金	-	-	-	(11,345)	-	(11,345)
rentals paid Other borrowing costs paid Loan arrangement fees amortised Cash paid on settlement of the	之利息部份 支付其他借款費用 貸款安排費用之攤銷 遠期外匯期貨合約結算時	(12,652) -	(1,268) -	(64,816) (8,128)	(14,690) - -	- - -	(14,690) (78,736) (8,128)
forward foreign exchange contracts	所支付之現金 	-	-	-	-	(22,355)	(22,355)
Total changes from financing cash flows	融資現金流量 之變動總額	12,394	(1,268)	(72,944)	(26,035)	(22,355)	(110,208)
Exchange adjustments	匯兑調整	-	(3,044)	(58,868)	-	_	(61,912)
Other changes: Finance charges on obligations	其他變動: 融資租賃責任之融資費用						
under finance leases (note 4(a)) Interest expenses (note 4(a))	(附註4(a)) 利息 (附註4(a)) (卷執京批及療得弗里	10,268	1,268	64,816	14,690	-	14,690 76,352
Loan arrangement and guarantee fees (note 4(a)) Interest on issuance of bank	貸款安排及擔保費用 (附註4(a)) 銀行發出之承兑匯票利息	1,889	-	8,128	-	-	10,017
accepted bills (note 4(a)) Loss on the forward foreign	(附註4(a)) 遠期外匯期貨合約之虧損	495	-	-	-	-	495
exchange contracts		-	-	-	-	103,678	103,678
Total other changes	其他變動總額	12,652	1,268	72,944	14,690	103,678	205,232
At 31 December 2017	於二零一七年十二月三十一日	229,946	43,402	913,009	142,439	40,084	1,368,880

111

Notes to the Financial Statements

財務報表附註

-For the year ended 31 December 2017 (Expressed in Renminbi Yuan unless otherwise indicated) 截至二零一七年十二月三十一日止年度(除另有説明外,以人民幣元為單位)

17 TRADE AND OTHER PAYABLES

17 營運及其他應付款項

		2017 二零一七年 RMB'000 人民幣千元	2016 二零一六年 RMB'000 人民幣千元
Notes payable Trade creditors Advance receipts from customers Construction costs payable Other creditors and accrued charges Amounts due to related companies (note 29(b))	應付票據 營運應付款項 預收顧客之款項 工程應付款項 其他應付款項及應付費用 應付相關企業款項 (附註29(b))	97,668 2,209,069 396,141 266,881 604,255	128,369 2,374,897 458,165 162,181 621,513
Derivative financial liabilities	衍生金融負債	40,084	_
		3,786,001	3,885,544

All of the trade and other payables are expected to be settled within one year.

Advance receipts from customers represent the unutilised balance of prepaid card sold by the Group.

The above balances with related parties are unsecured, noninterest bearing and repayable on demand.

Included in the Group's trade and other payables are trade creditors and notes payable of RMB2,306,737,000 (2016: RMB2,503,266,000) with the following ageing analysis, based on the invoice date as at the end of the reporting period:

所有營運及其他應付款項預期於一年內償 還。

預收顧客之款項為本集團銷售預付咭之未 使用餘額。

以上所有與相關人士有關之數額均為無抵 押、不附息及按要求償還。

本集團之營運及其他應付款項包括營運應付款項及應付票據人民幣2,306,737,000元(二零一六年:人民幣2,503,266,000元),於報告結束期之賬齡根據發票日期分析如下:

		2017 二零一七年 RMB'000 人民幣千元	2016 二零一六年 RMB'000 人民幣千元
Uninvoiced purchases Within 30 days 31 to 60 days 61 to 90 days More than 90 days	未開具發票之採購 三十日內 三十一至六十日 六十一至九十日 超過九十日	877,391 1,073,575 180,619 32,394 142,758	1,008,634 1,149,138 98,280 52,861 194,353
		2,306,737	2,503,266

At 31 December 2017, the Group had a USD non-delivered forward foreign exchange contract with a notional amount of USD139,770,000 (2016: USD139,770,000). At 31 December 2017, the fair value of the derivative financial liabilities in respect of this forward exchange contract was RMB40,084,000 (2016: derivative financial assets of RMB41,239,000). The forward foreign exchange contract has a maturity of less than one year after the end of the reporting period, and the amount is expected to be recovered within one year. The fair value of the derivative financial instruments at the end of the reporting period is determined based on the valuation techniques disclosed in note 25(e).

於二零一七年十二月三十一日,本集團之美元無本金交割遠期外匯期貨合零一六年:139,770,000美元)。於二零一七年十二月三十一日,此遠期外匯期貨合約分6位為人民幣40,084,000元(二零一六年:衍生金融資產的公允值為人民幣41,239,000元)。此遠期外區與資產的公允匯期末結束後少的人民幣41,239,000元)。此歲一年內收回。6的於報告期末結束後少回。截至與股此數額預期於一年內收回。值了,衍生金融工具之公允允會,所披露之估值技術而釐定。

財務報表附註

For the year ended 31 December 2017 (Expressed in Renminbi Yuan unless otherwise indicated) 截至二零一七年十二月三十一日止年度(除另有說明外,以人民幣元為單位)

18 BANK LOANS AND OVERDRAFTS

18 銀行貸款及透支

At 31 December 2017, all the bank loans and overdrafts are unsecured and are repayable within one year:

於二零一七年十二月三十一日,所有銀行貸款及透支為無抵押及於一年內償還:

		2017 二零一七年 RMB'000 人民幣千元	2016 二零一六年 RMB'000 人民幣千元
Bank loans Bank overdrafts	銀行貸款 銀行透支	229,946	204,900 18,000
		229,946	222,900

As at 31 December 2017, the Group has drawn down bank loans of RMB229,946,000 (2016: RMB204,900,000), bearing interest at six-month rate of People's Bank of China ("PBOC Rate") multiplied by 1.20, being 5.22% per annum (2016: bearing interest at six to twelve-month PBOC Rate multiplied by 1.10 to 1.13, being 4.35% to 4.92% per annum) or bearing fixed interest at 4.70% to 5.22% per annum (2016: nil).

於二零一七年十二月三十一日,本集團已提取銀行貸款人民幣 229,946,000 元(二零一六年:人民幣 204,900,000 元),年利率為六個月中國人民銀行利率(「中國人民銀行」利率)乘以 1.20,即年利率 5.22%(二零一六年: 年利率為六至 1.13,即年利率 4.35% 至 4.92%)或固定年利率介乎 4.70% 至 5.22%(二零一六年: 無)。

19 LOANS FROM CONTROLLING SHAREHOLDER

At 31 December 2017, the Group has borrowed floating rate loans of USD139,770,000 (equivalent to RMB913,009,000) (2016: USD139,770,000 (equivalent to RMB971,877,000)) from its controlling shareholder, CPH, bearing interest at three-month LIBOR plus 4.50% to 5.65% per annum. The loans from the controlling shareholder are unsecured and repayable in December 2018.

19 應付控股股東貸款

於二零一七年十二月三十一日,本集團已取得由控股股東CPH提供的浮動利率貸款為139,770,000美元(相等於人民幣913,009,000元)(二零一六年:139,770,000美元,(相等於人民幣971,877,000元)),按三個月倫敦銀行同業拆息加年利率4.50%至5.65%計息。此控股股東貸款為無抵押及於二零一八年十二月到期。



財務報表附註

113

For the year ended 31 December 2017 (Expressed in Renminbi Yuan unless otherwise indicated) 截至二零一七年十二月三十一日止年度(除另有説明外,以人民幣元為單位)

20 OTHER LOANS

20 其他貸款

At 31 December 2017, other loans were repayable as follows:

於二零一七年十二月三十一日,其他貸款 之還款期如下:

		2017 二零一七年 RMB'000 人民幣千元	2016 二零一六年 RMB'000 人民幣千元
Within 1 year After 1 year but within 2 years	一年內 一年後但兩年內	43,402	- 46,446
		43,402	46,446

At 31 December 2017, third-party loans of USD6,656,000 (equivalent to RMB43,402,000) (2016: USD6,656,000 (equivalent to RMB46,446,000)) are unsecured and bear interest at three-month LIBOR plus 1.5% per annum (2016: 1.50%). The other loans are repayable in December 2018.

於二零一七年十二月三十一日,獨立第三方之貸款6,656,000美元(相等於人民幣43,402,000元)(二零一六年:6,656,000美元)(相等於人民幣46,446,000元)並無抵押,按三個月倫敦銀行同業拆息加年利率1.50%(二零一六年:1.50%)。此等第三方貸款於二零一八年十二月到期。

21 OBLIGATIONS UNDER FINANCE LEASES 2

21 融資租賃責任

At 31 December 2017, the Group had obligations under finance leases repayable as follows:

於二零一七年十二月三十一日,本集團之 應付融資租賃責任如下:

		2017 二零一七年		20 二零-	
		— 令 [—] Present	7.4	—令⁻ Present	-/-
		value of the	Total	value of the	Total
		minimum	minimum	minimum	minimum
		lease	lease	lease	lease
		payments	payments	payments	payments
		最低租賃	最低租賃	最低租賃	最低租賃
		付款現值	付款總額	付款現值	付款總額
		RMB'000	RMB'000	RMB'000	RMB'000
		人民幣千元	人民幣千元	人民幣千元	人民幣千元
Within 1 year	一年內	12,909	26,405	11,345	26,035
After 1 year but within 2 years	一年後但兩年內	14,243	26,405	12,909	26,405
After 2 years but within 5 years	兩年後但五年內	54,495	81,258	48,626	80,450
After 5 years	五年後	60,792	68,945	80,904	96,158
		129,530	176,608	142,439	203,013
		142,439	203,013	153,784	229,048
Less: Total future interest expenses	減:未來利息開支總額		(60,574)		(75,264)
	_				PYO
Present value of lease obligations	租賃責任之現值	Q	142,439	400	153,784

114

Notes to the Financial Statements

財務報表附註

For the year ended 31 December 2017 (Expressed in Renminbi Yuan unless otherwise indicated) 截至二零一七年十二月三十一日止年度 (除另有説明外,以人民幣元為單位)

22 PROVISIONS

22 撥備

Provisions have been made for the directors' best estimate of the expected costs associated with terminations benefits, disputes with certain suppliers, cancellation of certain store opening projects and store closures. Provisions are summarised as follows:

撥備乃董事對有關合約終止補償與若干供 應商訴訟、撤銷若干開店項目及店舖關閉 之預期成本作出最適當之評估。撥備之總 結如下:

		Termination benefits 合約終止補償 RMB'000 人民幣千元	Supplier claims 供應商索賠 RMB'000 人民幣千元	Others 其他 RMB'000 人民幣千元	Total 總額 RMB'000 人民幣千元
At 1 January 2016 Provision incurred Provision utilised	於二零一六年一月一日 撥備之產生 撥備之使用	44,640 (30,177)	1,101 6,148 –	7,933 (1,576)	1,101 58,721 (31,753)
At 31 December 2016	於二零一六年 十二月三十一日	14,463	7,249	6,357	28,069
At 1 January 2017 Provision incurred/(reversed) Provision utilised	於二零一七年一月一日 撥備之產生/(回撥) 撥備之使用	14,463 7,086 (20,999)	7,249 2,393 (2,214)	6,357 (4,520) (1,837)	28,069 4,959 (25,050)
At 31 December 2017	於二零一七年 十二月三十一日	550	7,428	_	7,978

The provision balance at 31 December 2017 is expected to be utilised within one year.

於二零一七年十二月三十一日之撥備餘額 預期將於一年內使用。

23 INCOME TAX IN THE CONSOLIDATED STATEMENT OF FINANCIAL POSITION

23 綜合財務狀況報表內之 所得稅

(a) Current taxation in the consolidated statement of financial position represents:

(a) 綜合財務狀況報表內之即期稅項乃:

		2017 二零一七年 RMB'000 人民幣千元	2016 二零一六年 RMB'000 人民幣千元
Balance at the beginning of the year (Over)/under-provision in respect of prior years Provision for PRC income tax for the year PRC income tax paid	年度期初結餘 往年度(超額)/ 未足額撥備 年度內中國所得税撥備 已付中國税項	17,823 (5,767) 53,657 (38,476)	20,402 4,560 28,097 (35,236)
		27,237	17,823

財務報表附註

115

For the year ended 31 December 2017 (Expressed in Renminbi Yuan unless otherwise indicated) 截至二零一七年十二月三十一日止年度(除另有説明外,以人民幣元為單位)

23 INCOME TAX IN THE CONSOLIDATED STATEMENT OF FINANCIAL POSITION (Continued)

23 綜合財務狀況報表內之 所得税(續)

Interests in

(b) Deferred tax assets and liabilities recognised

The components of deferred tax assets/(liabilities) recognised in the consolidated statement of financial position and the movements during the year are as follows:

(b) 已確認之遞延税項資產及負債

於年內已確認於綜合財務狀況報表之 遞延税項資產/(負債)之構成部份 及其轉變如下:

		Tax losses	Property, plant and equipment	leasehold land held for own use under operating leases 營運租賃之	Intangible assets	Others	Total
		税項虧損 RMB'000 人民幣千元	物業、房產 及設備 RMB'000 人民幣千元	自用土地 租賃權益 RMB'000 人民幣千元	無形資產 RMB'000 人民幣千元	其他 RMB'000 人民幣千元	總額 RMB'000 人民幣千元
Deferred tax arising from:	遞延税項產生自:						
At 1 January 2016 (Charged)/credited to profit or	於二零一六年一月一日 (列支)/計入至損益	16,469	5,115	(9,359)	(41,620)	18,432	(10,963)
loss (note 5(a))	(附註5(a))	(840)	(407)	942	5,228	4,845	9,768
At 31 December 2016	於二零一六年 十二月三十一日	15,629	4,708	(8,417)	(36,392)	23,277	(1,195)
At 1 January 2017 (Charged)/credited to profit or	於二零一七年一月一日 (列支)/計入至損益	15,629	4,708	(8,417)	(36,392)	23,277	(1,195)
loss (note 5(a))	(附註5(a))	(1,270)	(382)	942	2,030	358	1,678
At 31 December 2017	於二零一七年 十二月三十一日	14,359	4,326	(7,475)	(34,362)	23,635	483

An analysis of the net deferred tax assets and liabilities is set out as follows:

遞延税項資產及負債淨額之分析如下:

		2017 二零一七年 RMB'000 人民幣千元	2016 二零一六年 RMB'000 人民幣千元
Net deferred tax assets Net deferred tax liabilities	遞延税項資產淨額 遞延税項負債淨額	34,972 (34,489)	35,647 (36,842)
		483	(1,195)

財務報表附註

For the year ended 31 December 2017 (Expressed in Renminbi Yuan unless otherwise indicated) 截至二零一七年十二月三十一日止年度(除另有説明外,以人民幣元為單位)

23 INCOME TAX IN THE CONSOLIDATED STATEMENT OF FINANCIAL POSITION (Continued)

23 綜合財務狀況報表內之 所得税(續)

(c) Deferred tax assets not recognised

Deferred tax assets have not been recognised in respect of the items below as it is not probable that future taxable profits against which these items can be utilised will be available in the relevant tax jurisdictions and entities.

(c) 未確認之遞延税項資產

上述項目相關之遞延税項資產項目尚 未確認,因不太可能獲得有關税務司 法權區及企業可用於抵銷上述項目未 來應課税之溢利。

		2017 二零一七年 RMB'000 人民幣千元	2016 二零一六年 RMB'000 人民幣千元
Tax losses Deductible temporary differences	税項虧損 可抵扣之暫時差額	625,582 222,488	751,692 277,623
		848,070	1,029,315

Excluding the tax losses of the Company which do not expire, the tax losses of its subsidiaries established in the mainland China can be carried forward up to five years from the year in which the loss originated, and will expire in the following years:

除本公司之税項虧損沒有到期日外,税項 虧損可於虧損產生年度起之以後五年內使 用,並於下列年期到期:

		2017 二零一七年 RMB'000 人民幣千元	2016 二零一六年 RMB'000 人民幣千元
2017	二零一七年	_	160,147
2018	二零一八年	180,456	97,052
2019	二零一九年	123,700	161,184
2020	二零二零年	116,677	116,677
2021	二零二一年	63,646	185,555
2022	二零二二年	89,246	_
		573,725	720,615

財務報表附註

117

For the year ended 31 December 2017 (Expressed in Renminbi Yuan unless otherwise indicated) 截至二零一七年十二月三十一日止年度(除另有説明外,以人民幣元為單位)

24 CAPITAL, RESERVES AND DIVIDENDS

24 股本、儲備及股息

(a) Movement in components of equity

The reconciliation between the opening and closing balances of each component of the Group's consolidated equity is set out in the consolidated statement of changes in equity. Details of the changes in the Company's individual components of equity between the beginning and the end of the year are set out below:

(a) 權益構成部份之變動

本集團之綜合權益的每個組成部分的 期初與期末結餘之間的調節,截於綜 合權益變動報表。本公司之權益的各 個組成部分年初與年末之變動詳情載 列如下:

		Share premium 股份溢價 (Note (d)) (附註(d)) RMB'000 人民幣千元	Exchange reserve 匯兑儲備 (Note (d)) (附註(d)) RMB'000 人民幣千元	Retained earnings 保留溢利 (Note (b)) (附註(b)) RMB'000 人民幣千元	Total 總額 RMB'000 人民幣千元
At 1 January 2016	於二零一六年一月一日	1,933,161	(146,109)	88,797	1,875,849
Profit for the year Other comprehensive income	年度溢利 其他全面收益	-	- 154,160	73,151 -	73,151 154,160
Total comprehensive income for the year	年度全面收益總額	-	154,160	73,151	227,311
At 31 December 2016	於二零一六年十二月三十一日	1,933,161	8,051	161,948	2,103,160
At 1 January 2017	於二零一七年一月一日	1,933,161	8,051	161,948	2,103,160
Loss for the year Other comprehensive income	年度虧損 其他全面收益	-	- (160,638)	(113,946) -	(113,946) (160,638)
Total comprehensive income for the year	年度全面收益總額	_	(160,638)	(113,946)	(274,584)
At 31 December 2017	於二零一七年十二月三十一日	1,933,161	(152,587)	48,002	1,828,576

(b) Dividends

(b) 股息

No dividend was paid or proposed during the years ended 31 December 2017 and 2016, nor has any dividend been proposed since the reporting date.

截至二零一七年及二零一六年十二月 三十一日止之年度內,概無派發或建 議派發股息,並自報告日起無建議派 發任何股息。



財務報表附註

For the year ended 31 December 2017 (Expressed in Renminbi Yuan unless otherwise indicated) 截至二零一七年十二月三十一日止年度(除另有説明外,以人民幣元為單位)

24 CAPITAL, RESERVES AND DIVIDENDS (Continued)

24 股本、儲備及股息(續)

(c) Authorised and issued share capital

(c) 法定及已發行股本

2017 and 2016 二零一七年及二零一六年 No. of shares

股數

('000)

HK\$'000

	(千)	千港元
Authorised: 法定: Ordinary shares at par value of 每股面值0.02港元之普通股		
HK\$0.02 each	34,000,000	680,000
Series A convertible preference 每股面值0.02港元之 shares at par value of HK\$0.02 each A系列可換股優先股	2,000,000	40,000
Series B convertible preference 每股面值0.02港元之 shares at par value of HK\$0.02 each B系列可換股優先股	4,000,000	80,000
Series C convertible preference 每股面值0.02港元之 shares at par value of HK\$0.02 each C系列可換股優先股	4,500,000	90,000
Series D convertible preference 每股面值0.02港元之 shares at par value of HK\$0.02 each D系列可換股優先股	2,500,000	50,000
	2017 and	2016

二零一七年及二零一六年

No. of shares

股數 ('000)

(千)

RMB'000 人民幣千元

已發行及繳足: Issued and fully paid:

普通股 Ordinary shares Convertible preference shares 可換股優先股 11,019,072 11,298,810 215,159 190,567

22,317,882

405,726

The holders of ordinary shares are entitled to receive dividends as declared from time to time and are entitled to one vote per share at general meetings of the Company. All ordinary shares rank equally with regard to the Company's residual assets.

普通股持有人享有收取不時宣派股息 之權利及於本公司股東大會享有每股 一投票權。所有普通股對本公司之剩 餘資產享有同等地位。

At 31 December 2017 and 2016, the total convertible preference shares in issue include 1,518,807,075 Series A convertible preference shares, 3,897,110,334 Series B convertible preference shares, 3,671,509,764 Series C convertible preference shares and 2,211,382,609 Series D convertible preference shares, respectively.

於二零一七年及二零一六年 十二月三十一日,本公司之已發 行可換股優先股總數分別包括 1,518,807,075股A系列可換股優先 股 3,897,110,334股B系列可換股優 先股 > 3,671,509,764股C系列可換 股優先股及2,211,382,609股D系列 可換股優先股。

C.P. Lotus Corporation 卜蜂蓮花有限公司

財務報表附註

119

。 For the year ended 31 December 2017 (Expressed in Renminbi Yuan unless otherwise indicated) 截至二零一七年十二月三十一日止年度(除另有説明外,以人民幣元為單位)

24 CAPITAL, RESERVES AND DIVIDENDS (Continued)

(c) Authorised and issued share capital (Continued)

All the convertible preference shares are non-voting shares. The holders of these shares are entitled to receive the same dividends as the holders of ordinary shares. In addition, the holders of these shares have the right to convert any preference share into the Company's ordinary shares at any time at the conversion price at the rate of 1 to 1 each subject to the minimum public float requirement as set out under the Listing Rules being maintained. Adjustments to the conversion price are only made upon dilutive and other events which are related to the Company issuing new shares or convertible debts.

(d) Nature and purpose of reserves

(i) Share premium

The application of the share premium account is governed by the Companies Law of the Cayman Islands.

Under the Companies Law of the Cayman Islands, share premium is distributable to the shareholders of the Company provided that immediately following the date on which the dividend is proposed to be distributed, the Company will be in a position to pay off its debts as and when they fall due in the ordinary course of business.

(ii) Revaluation reserve

The revaluation reserve represents the difference between the Group's share of the fair value of the associate's net assets and the Group's interest in associate at the date the associate became a subsidiary of the Group.

(iii) Exchange reserve

The exchange reserve comprises all foreign exchange differences arising from the translation of the financial statements of entities outside the PRC. The reserve is dealt with in accordance with the accounting policy set out in note 1(w).

24 股本、儲備及股息(續)

(c) 法定及已發行股本(續)

所有可換股優先股乃不享有投票權之股份。此等股份之持有人之權利之權利, 所有人收取相同股息之權利任例 外,此等股份之持有人可享有利任何 時間以為有人可享有於人可等 可優先股為本公司普通股之權利, 但須符合上市規則維持最低公眾持 與價之期整只限於攤薄及 其他與本公司發行新股或可換股債務 之事項。

(d) 儲備之性質及目的

(i) 股份溢價

股份溢價賬之應用需參照開曼群 島之公司法。

根據開曼群島之公司法,股份溢 價可分派予本公司之股東,惟於 緊隨建議分派股息後,本公司將 有能力償還因正常業務而產生之 到期債項。

(ii) 重估儲備

重估儲備乃於聯營公司成為本集 團之一家附屬公司當日,本集團 於聯營公司所佔之資產淨額公允 值與本集團於該聯營公司之權益 差額。

(iii) 匯兑儲備

匯兑儲備包含所有因換算中國以外地區企業業務之財務報表而產生之匯兑差額。儲備根據載列於附註1(w)之會計政策處理。



財務報表附註

For the year ended 31 December 2017 (Expressed in Renminbi Yuan unless otherwise indicated) 截至二零一七年十二月三十一日止年度 (除另有説明外,以人民幣元為單位)

24 CAPITAL, RESERVES AND DIVIDENDS (Continued)

(e) Distributability of reserves

At 31 December 2017, the aggregate amount of reserves available for distribution to equity shareholders of the Company was HK\$2,226,537,000 (equivalent to RMB1,828,576,000) (2016: HK\$2,358,326,000 (equivalent to RMB2,103,160,000)) as computed in accordance with the Company Law of the Cayman Islands.

(f) Capital management

The Group's objectives when managing capital are to safeguard the Group's ability to continue as a going concern so that it can provide returns for equity holders and benefits for other stakeholders and secure access to finance at a reasonable cost.

The Group actively and regularly reviews and manages its capital structure to maintain a balance between the higher equity holder's return that might be possible with higher levels of borrowings and the advantages and security afforded by a sound capital position, and makes adjustments to the capital structure in light of changes in economic conditions. The Group also monitors capital on the basis of the gearing ratio which is calculated by dividing loans from controlling shareholder, bank loans, overdraft and other loans by total equity.

25 FINANCIAL RISK MANAGEMENT AND FAIR VALUES

Exposure to credit, liquidity, interest rate and currency risks arises in the normal course of the Group's business.

The Group's exposure to these risks and the financial risk management policies and practices used by the Group to manage these risks are described below.

(a) Credit risk

The Group's credit risk is primarily attributable to trade and other receivables. Management monitors the exposures to these credit risks on an ongoing basis.

Credit risk in respect of trade receivables is limited as the balances mainly arise from credit card sales. Credit terms of 30 to 90 days are offered to corporate customers with ongoing relationship. The Group grants 90 days to WSL and its related entities for store merchandise sales to them.

24 股本、儲備及股息(續)

(e) 儲備之分派性

於二零一七年十二月三十一日,根據開曼群島之公司法計算,累計之可供分派予本公司股東之儲備為2,226,537,000港元(相等於人民幣1,828,576,000元)(二零一六年:2,358,326,000港元(相等於人民幣2,103,160,000元))。

(f) 資本管理

本集團於管理資本之目的乃保證本集 團繼續以持續經營基準營運之能力, 致使為其股東提供回報及為其他有利 益關係之人士帶來益處,並確保以一 個合理成本融資。

本集團積極及定期對資本結構進行檢討和管理,以在較高股東回報情況可能伴隨之較高借貸水平與穩健的可能伴隨之較高借貸水平與穩健的學人對處和保障之間取得不衡,並因應經濟環境的變化對資本為負款。本集團亦以資本負債、大率(以控股股東貸款、銀行貨款等以總權益計算)作為監控資本之基準。

25 金融風險管理及公允值

本集團正常業務過程中涉及信貸、流動資 金、利率及外匯風險。

本集團承擔之此等風險及本集團採納之財 務風險管理政策及慣例以管理此等風險詳 情載列如下。

(a) 信貸風險

本集團之信貸風險主要來自營運及其 他應收款項。管理層持續監察此等信 貸風險。

營運應收款項之信用風險主要限於信用時銷售應收款。三十至九十日付款期提供予有持續關係之公司客戶。本集團就其店舖商品之銷售給予WSL及其相關企業九十日付款期。

財務報表附註

. For the year ended 31 December 2017 (Expressed in Renminbi Yuan unless otherwise indicated) 截至二零一七年十二月三十一日止年度(除另有説明外,以人民幣元為單位)

25 FINANCIAL RISK MANAGEMENT AND FAIR VALUES (Continued)

(a) Credit risk (Continued)

As set out in note 29(b), the Group had receivables due from WSL and its related entities and other subsidiaries and associates of Charoen Pokphand Group Company Limited ("CPG"), the ultimate holding company, amounting to approximately RMB465.8 million (2016: RMB387.2 million) as at 31 December 2017, which represents approximately 54.9% (2016: 46.6%) of the Group's total trade and other receivables. Given CPG is the Company's ultimate holding company, the directors consider that these amounts are fully recoverable.

Except for the above, the Group has no other significant concentration of credit risk on trade and other receivables. Cash and deposits are placed with banks which the directors consider have sound credit ratings.

The maximum exposure to credit risk is represented by the carrying amount of each financial asset in the statement of financial position. The Group does not provide any guarantees which would expose the Group to credit risk.

(b) Liquidity risk

The liquidity of the Group is primarily dependent on its ability to maintain adequate cash inflow from operations and obtain adequate finance from external parties or its ultimate holding company to meet its debt obligations and committed future capital expenditures as and when they fall due.

As at 31 December 2017, the Group had net current liabilities of approximately RMB2,796.6 million (2016: RMB1,825.0 million).

In preparing the financial statements, the directors have considered the cash flow forecast of the Group for the twelve months ending 31 December 2018, which was prepared based on historical cash requirements of the Group which may impact the operations of the Group during the next twelve-month period. The directors are of the opinion that the assumptions which are included in the cash flow forecast are reasonable. However, as with all assumptions in regard to future events, these are subject to inherent limitations and uncertainties and some or all of these assumptions may not be realised.

Based on the cash flow forecast prepared and the letter of support provided by the controlling shareholder (note 1(b)) the directors have determined that adequate liquidity exists to finance the working capital and capital expenditure requirements of the Group for the forthcoming year.

25 金融風險管理及公允值(續)

(a) 信貸風險(續)

根據附註29(b)所載,於二零一七年十二月三十一日,本集團向WSL及其相關企業及Charoen Pokphand Group Company Limited(「CPG」)(最終控股公司)之其他附屬公司及聯營公司應收之款項約為人民幣465,800,000元(二零一六年:人民幣387,200,000元),此等數額佔本集團之營運及其他應收款項總額約54.9%(二零一六年:46.6%)。由於CPG乃本公司之最終控股公司,董事認為此等款項將可全數收回。

除以上者外,本集團之營運及其他應 收款項概無其他信貸過度集中之風 險。現金及存款存放於董事認為擁有 高信貸評級之銀行。

承擔之最高信貸風險乃財務狀況報表內各金融資產之賬面值。本集團概無 提供任何擔保而使本集團承擔信貸風 險。

(b) 流動資金風險

本集團之流動資金狀況主要取決於其 業務能維持足夠營運現金流入及取得 外方或其最終控股公司之足夠融資以 應付到期之債務及未來已承擔之資本 開支之能力。

於二零一七年十二月三十一日,本集團之流動負債淨額約為人民幣2,796,600,000元(二零一六年:人民幣1,825,000,000元)。

於編製財務報表時,董事已考慮本集 團截至二零一八年十二月三十一日 十二個月之現金流量預報,此乃根本 集團過往現金需求而可能影響兩 惠未來十二個月期間之營運而編製 董事認為包括於現金流量預報之假 屬合理。然而,所有有關未來項目之 假設(根據現存之限制及未知之數), 若干或全部此等假設或不會實現。

根據已編製之現金流量預報及由控股股東提供之支持函(附註1(b)),董事認為本集團之流動資金足以應付來年之營運資金及資本開支要求。

財務報表附註

For the year ended 31 December 2017 (Expressed in Renminbi Yuan unless otherwise indicated) 截至二零一七年十二月三十一日止年度(除另有説明外,以人民幣元為單位)

25 FINANCIAL RISK MANAGEMENT AND FAIR VALUES (Continued)

25 金融風險管理及公允值(續)

(b) Liquidity risk (Continued)

(b) 流動資金風險(續)

The following are the contractual maturities of financial liabilities, including estimated interest payments and excluding the impact of netting agreements:

以下乃金融負債之契約期限,包括估計利息付款及撇除結算協議之影響:

Contractual undiscounted cash outflow 型約非財現最流出

			类	《剂非助現現金》	îД		
		Within 1 year or on demand 一年內或 已到期	More than 1 year but less than 2 years 一年後但 兩年內	More than 2 years but less than 5 years 兩年後但 五年內	More than 5 years 五年後	Total	Carrying amount 賬面值
		RMB'000 人民幣千元	M 千 / / RMB'000 人民幣千元	エキバ RMB'000 人民幣千元	五年後 RMB'000 人民幣千元	総額 RMB'000 人民幣千元	版回证 RMB'000 人民幣千元
31 December 2017 Non-derivative financial liabilities	二零一七年十二月三十一日 非衍生工具之金融負債						
Bank loans and overdrafts Loans from controlling shareholder Other loans Notes payable, creditors and	銀行貸款及透支 應付控股股東貸款 其他貸款 應付票據、應付款項及應付	(238,502) (976,064) (44,582)	-	-	-	(238,502) (976,064) (44,582)	229,946 913,009 43,402
accrued charges Amounts due to related companies Obligations under finance leases	未付費用 應付相關企業款項 融資租賃責任	(3,574,014) (171,903) (26,405)	- - (26,405)	- - (81,258)	- - (68,945)	(3,574,014) (171,903) (203,013)	3,574,014 171,903 142,439
		(5,031,470)	(26,405)	(81,258)	(68,945)	(5,208,078)	5,074,713
Derivative financial liabilities Derivative financial liabilities	衍生工具之金融負債 衍生工具之金融負債	(40,084)	-	-	-	(40,084)	40,084
		(5,071,554)	(26,405)	(81,258)	(68,945)	(5,248,162)	5,114,797
31 December 2016 Non-derivative financial liabilities	二零一六年十二月三十一日 非衍生工具之金融負債						
Bank loans and overdrafts Loans from controlling shareholder Other loans	銀行貸款及透支 應付控股股東貸款 其他貸款	(230,550) (58,575) (1,153)	- (1,036,233) (47,331)	-	-	(230,550) (1,094,808) (48,484)	222,900 971,877 46,446
Notes payable, creditors and accrued charges	應付票據、應付款項及應付 未付費用	(3,745,125)	(+1,001)	-	-	(3,745,125)	3,745,125
Amounts due to related companies Obligations under finance leases	應付相關企業款項 融資租賃責任	(140,419) (26,035)	(26,405)	(80,450)	(96,158)	(140,419) (229,048)	140,419 153,784
		(4,201,857)	(1,109,969)	(80,450)	(96,158)	(5,488,434)	5,280,551

財務報表附註

123

For the year ended 31 December 2017 (Expressed in Renminbi Yuan unless otherwise indicated) 截至二零一七年十二月三十一日止年度(除另有説明外,以人民幣元為單位)

25 FINANCIAL RISK MANAGEMENT AND FAIR VALUES (Continued)

25 金融風險管理及公允值(續)

(c) Interest rate risk

(i) Interest rate profile

The Group's exposure to changes in interest rates relates primarily to the Group's cash and cash equivalents, pledged bank deposits, bank loans and overdrafts, loans from controlling shareholder, other loans, and obligations under finance leases.

The following table details the interest rate profile of the Group's net borrowings (interest-bearing liabilities less interest-bearing financial investments excluding cash held for short-term working capital purposes) at the end of the reporting period.

(c) 利率風險

(i) 利率概況

本集團承擔之利率波動風險,主 要關乎本集團之現金及現金等額、已抵押之銀行存款、銀行貸 款及透支、應付控股股東貸款、 其他貸款及融資租賃責任。

下表詳列本集團於報告期末之借貸淨額(附息負債扣減附息財務投資(撇除作為短期營運資金目的所持有之現金))之利率概況。

		201 二零一	-		16 -六年
		Effective interest rate 有效利率	Carrying value 賬面值 RMB'000 人民幣千元	Effective interest rate 有效利率	Carrying value 賬面值 RMB'000 人民幣千元
Variable rate instruments: Pledged bank deposits Cash and cash equivalents Bank loans and overdrafts Loans from controlling shareholder Other loans	浮動利率工具: 已抵押之銀行存款 現金及現金等額 銀行貸款及透支 應付控股股東貸款 其他貸款	0.50% 0.28% 5.22% 6.02% 2.50%	59,865 152,393	0.42% 0.23% 4.35% - 4.92% 6.02% 2.50%	59,545 192,377 (222,900) (971,877) (46,446)
			(814,099)		(989,301)
Fixed rate instruments: Bank loans and overdrafts Obligations under finance leases	固定利率工具: 銀行貸款及透支 融資租賃責任	4.70% - 5.22% 9.8% - 10.03%	(160,000) (142,439)	9.8% – 10.03%	(153,784)
			(302,439)		(153,784)



財務報表附許

For the year ended 31 December 2017 (Expressed in Renminbi Yuan unless otherwise indicated) 截至二零一七年十二月三十一日止年度(除另有説明外,以人民幣元為單位)

25 FINANCIAL RISK MANAGEMENT AND **FAIR VALUES (Continued)**

25 金融風險管理及公允值(續)

(c) Interest rate risk (Continued)

(ii) Sensitivity analysis

At 31 December 2017, it is estimated that a change of 100 basis points in interest rates, with all other variables held constant, would increase/decrease the Group's net loss and retained profits by the amounts shown below:

(c) 利率風險(續)

(ii) 敏感度分析

於二零一七年十二月三十一日, 估計息率之100個基點變更(其 他所有可變因素維持不變)將增 加/減少本集團之虧損淨額及保 留溢利數額如下:

		2017 二零一七年 RMB'000 人民幣千元	2016 二零一六年 RMB'000 人民幣千元
Variable rate instrument: 100 basis point increase	浮動利率工具: 增加100個基點	6,106	9,893
100 basis point decrease	減少100個基點	(6,106)	(9,893)

The sensitivity analysis above has been determined assuming that the change in interest rates had occurred at the reporting date and had been applied to the exposure to interest rate risk for financial instruments in existence at that date. The analysis is performed on the same basis for 2016.

以上之敏感度分析假設利率於報 告日變更及於當日已存在之金融 工具應用利率風險。分析與二零 一六年之基準相同。

(d) Currency risk

The directors consider that as the Group's retail operations are all based in the PRC, the Group is not exposed to significant currency risk in its retail operations.

The Group is exposed to foreign currency risk from bank loans and loans from controlling shareholder held by certain PRC subsidiaries, which are denominated in USD. At 31 December 2017, the relevant loans amounted to USD120,170,000 (2016: USD120,170,000). The Group used a forward exchange contract to economically hedge the currency risk of the above loans. Changes in the fair value of the forward exchange contract are recognised in profit or loss. At 31 December 2017, the fair value of the derivative financial liabilities in respect of the forward exchange contract was RMB40,084,000 (2016: derivative financial assets of RMB41,239,000). The forward exchange contract has maturity of less than one year after the end of the reporting period.

(d) 外匯風險

董事認為本集團之零售業務全部位於 中國,本集團於其零售業務概無重大 外匯風險。

本集團之外匯風險主要源自若干中 國附屬公司以美元為結算單位之銀 行貸款及應付控股股東貸款。於二 零一七年十二月三十一日,相關之 貸款為120,170,000美元(二零一六 年:120,170,000美元)。本集團使用 一項外匯遠期合約經濟地對冲上述 貸款之外匯風險。外匯遠期合約公允 值之變動確認於損益內。於二零一七 年十二月三十一日,外匯遠期合約的 衍生金融負債的公允淨值為人民幣 40,084,000元(二零一六年:衍生金 融資產為人民幣41,239,000元)。此 外匯遠期合約於報告期末結束後少於 一年內到期。



財務報表附註

125

. For the year ended 31 December 2017 (Expressed in Renminbi Yuan unless otherwise indicated) 截至二零一七年十二月三十一日止年度(除另有説明外,以人民幣元為單位)

25 FINANCIAL RISK MANAGEMENT AND FAIR VALUES (Continued)

(d) Currency risk (Continued)

RMB is not a freely convertible currency and the PRC government may at its discretion restrict access to foreign currencies for current account transactions in the future. Changes in the foreign exchange control system may prevent the Group from satisfying sufficient foreign currency demand and the Group may not be able to pay dividends in foreign currencies to its shareholders.

(e) Fair value measurement

(i) Financial assets and liabilities measured at fair value

At 31 December 2017, the Group has certain derivative financial instruments – exchange forward contract, which is measured at fair value. When measuring the fair value of an asset or a liability, the Group uses market observable data as far as possible. Fair values are categorised into different levels in a fair value hierarchy based on the inputs used in the valuation technique as follows:

- Level 1: unadjusted quoted prices in active markets for identical assets or liabilities at the measurement date
- Level 2: inputs other than quoted prices included in level 1 that are observable for the assets or liabilities, either directly (i.e. as prices) or indirectly (i.e. derived from prices)
- Level 3: significant unobservable inputs. Unobservable inputs are inputs for which market data are not available.

The fair value measurement of the forward exchange contract as at 31 December 2017 is categorised into Level 2 fair value measurement and is determined by discounting the contractual forward price and deducting the forward rate as at 31 December 2017 offered by issuance bank. The Group did not hold any other financial assets and liabilities carried at fair value as at 31 December 2017 and 2016.

(ii) Fair value of financial assets and liabilities carried at other than fair value

The carrying amount of the Group's financial assets and liabilities carried at cost or amortised cost are not materially different from their fair value as at 31 December 2017 and 2016.

During the years ended 31 December 2017 and 2016, there were no transfers between level 1 and level 2, or transfer into or out of level 3.

25 金融風險管理及公允值(續)

(d) 外匯風險(續)

人民幣並非自由滙兑貨幣及中國政府 於未來或考慮限制現時會計交易以外 幣進行。外幣滙兑控制系統之改變或 妨礙本集團滿足足夠外匯需求及本集 團或未能向其股東以外幣派發股息。

(e) 公允值之計量

(i) 按公允值計量之金融資產及負債

於二零一七年十二月三十一日, 本集團之若干衍生金融工具一日,外 匯遠期合約,以公允值計量。公允 計量一項資產或一項負債的公允 值時,本集團盡可能採用市場可 觀察的數據。公允值是根據以下 估值方法的資料運用被劃分為不 同等級:

第一級: 在計量日有相同資產或負債於活躍市場上

未經調整的報價。

第二級: 除包含於第一級報價

外,其他直接(即價格)或間接(即源自價格者)可觀察的有關資產或債務的資料。

第三級: 重大不可觀察的資料。

不可觀察的資料為無法 獲得的市場數據。

於二零一七年十二月三十一日,外 匯遠期合約之公允值計量被劃分局 第二級公允值計量,及由貼現合同 遠期外匯價格,並扣除發行銀行提 供於二零一七年十二月三十一時 遠期外匯價格而確定。於二零一日 年及二零一六年十二月三十一十 年及二零一六年十二月三十一十 本集團並無其他按公允值列賬之 融資產及負債。

(ii) 按非公允值計量之金融資產及負 債的公允值

於二零一七年及二零一六年十二 月三十一日,本集團之金融資產 及負債按成本或攤餘成本入賬之 賬面值與其公允值並無重大差異。

截至二零一七年及二零一六年 十二月三十一日止之年度內,概 無第一級與第二級之間的轉移, 或轉入或轉出第三級。

126

Notes to the Financial Statements

財務報表附註

For the year ended 31 December 2017 (Expressed in Renminbi Yuan unless otherwise indicated) 截至二零一七年十二月三十一日止年度 (除另有説明外,以人民幣元為單位)

26 OPERATING LEASE COMMITMENTS

26 營運租賃之承擔

As lessee

At 31 December 2017, total future minimum lease payments under non-cancellable operating leases are payable as follows:

為承租人

於二零一七年十二月三十一日,不可取消 之營運租賃之未來最低租賃應付款項總額 如下:

		2017 二零一七年 RMB'000 人民幣千元	2016 二零一六年 RMB'000 人民幣千元
Within 1 year After 1 year but within 5 years After 5 years	一年內 一年後但五年內 五年後	632,684 514,617 6,020	592,203 459,875 9,637
		1,153,321	1,061,715

The Group is the lessee in respect of a number of office and store premises held under operating leases. The leases typically run for an initial period up to 20 years, with an option to renew the lease when all terms are renegotiated. Lease payments are usually increased every 1 to 7 years to reflect market rentals. None of the leases includes contingent rentals. The store leases typically provide the Group with the ability to cancel the leases within the lease period on payment of a penalty and/or after a minimum period of leasing.

為出租人

As lessor

Property rental income earned net of negligible outgoings from subletting of the Group's leased properties during the year amounted to approximately RMB522,828,000 (2016: RMB481,154,000).

At 31 December 2017, the total future minimum lease payments under non-cancellable operating leases are receivable as follows:

於年內,本集團之租賃物業租金收入 於扣減分租輕微開支後約為人民幣 522,828,000元(二零一六年:人民幣 481,154,000元)。

本集團乃若干辦公室及店舗物業之營運租

賃承租人。租賃一般之初始期可達至二十

年,並於再商議所有條款時有權選擇續

租。租賃付款通常每一至七年增加以反映

市場租務狀況。此等租賃概無包括或然租

賃。店舖租賃通常讓本集團於租賃期內以

支付罰款及/或於最低租賃期後可取消租

於二零一七年十二月三十一日,不可取消 之營運租賃之未來最低應收租賃款項總額 如下:

		2017 二零一七年 RMB'000 人民幣千元	2016 二零一六年 RMB'000 人民幣千元
Within 1 year After 1 year but within 5 years After 5 years	一年內 一年後但五年內 五年後	257,874 288,991 58,716	183,760 216,267 51,026
		605,581	451,053

財務報表附註

. For the year ended 31 December 2017 (Expressed in Renminbi Yuan unless otherwise indicated) 截至二零一七年十二月三十一日止年度(除另有説明外,以人民幣元為單位)

26 OPERATING LEASE COMMITMENTS (Continued)

As lessor (Continued)

The leases typically run for an initial period of 3 months to 2 years, with an option to renew the lease when all terms are renegotiated. In addition to the minimum rental payments disclosed above, the tenants have commitments to pay additional rent of a proportion of turnover for certain subleased properties if the turnover generated from those subleased properties exceeds the predetermined levels. Contingent rentals are not included in the above commitments as it is not possible to estimate the amounts which may be payable.

27 CAPITAL COMMITMENTS

Capital commitments outstanding at 31 December 2017 not provided for in the consolidated financial statements were as follows:

26 營運和賃之承擔(續)

為出租人(續)

租賃一般之初始期為三個月至兩年,並於再商議所有條款時有權選擇續租。除上述披露之最低租賃付款外,若干分租物業當其產生之營業額超過預定之水平時,租戶承諾按營業額之若干部份繳付額外之租金。由於未能評估承租人應付金額,以上之承擔並未包括或然租金。

27 資本承擔

於二零一七年十二月三十一日,於綜合財 務報表尚未撥備之資本承擔如下:

		2017 二零一七年 RMB'000 人民幣千元	2016 二零一六年 RMB'000 人民幣千元
Contracted for Authorised but not contracted for	已訂約 已批准但未訂約	17,581 740,304	8,766 832,632
		757,885	841,398

All of the above capital commitments were made in respect of the establishment of new hypermarket stores and renovation work on existing stores.

28 EMPLOYEE RETIREMENT BENEFITS

The Group has arranged for its Hong Kong employees to join a Mandatory Provident Fund (the "MPF scheme"), a defined contribution scheme managed by an independent trustee. Under the rules of the MPF scheme, each of the Group and the employee make monthly contributions to the scheme at 5% of the employees' gross earnings, subject to a maximum of HK\$1,500 per month per employee. The only obligation of the Group with respect to the MPF scheme is to make the required contributions under the scheme.

Employees of the Group in the PRC participate in several defined contribution retirement schemes organised separately by PRC municipal governments in regions where the major operations of the Group are located. The Group is required to contribute to these schemes at rates ranging from 13% to 20% (2016: 13% to 20%) of salary costs including certain allowances. A member of the retirement schemes is entitled to retirement benefits equal to a fixed proportion of the salary at the retirement date. The retirement benefit obligations of all existing and future retired staff of the Group are assumed by these schemes.

上述所有資本承擔均為成立新大型超市及 為現有店舗之翻新工程而設。

28 僱員退休福利

本集團安排香港之僱員參與強制性公積金(「強積金計劃」),一個由獨立信託人管理之供款計劃。根據強積金計劃規例,本集團及僱員每月各按僱員總收入之5%對計劃供款,最高供款額為每僱員每月1,500港元。本集團對強積金計劃之唯一責任乃按計劃繳付所需供款。

本集團在中國之僱員參與於集團主要經營地區,由中國地區政府分別管理之若干退休供款計劃。本集團需為此等計劃按薪金成本(包括若干津貼)繳付13%至20%(二零一六年:13%至20%)之供款。退休計劃成員享有於退休日以其薪金之固定部份作為退休福利。本集團透過此等計劃履行其對所有現在及未來退休僱員之退休福利責任。

128

Notes to the Financial Statements

財務報表附註

For the year ended 31 December 2017 (Expressed in Renminbi Yuan unless otherwise indicated) 截至二零一七年十二月三十一日止年度 (除另有説明外,以人民幣元為單位)

29 MATERIAL RELATED PARTY TRANSACTIONS

29 重大相關人士之交易

- (a) In addition to obtaining loans from controlling shareholder in 2016 as disclosed in note 19, the Group entered into the following material transactions with entities controlled by, or related to, the ultimate holding company, CPG, during the year.
- (a) 除附註19所披露於二零一六年取得控股股東之貸款外,本集團於年內與由最終控股公司CPG控制/相關之企業之重大交易如下。

		2017 二零一七年 RMB'000 人民幣千元	2016 二零一六年 RMB'000 人民幣千元
Continuing related party transactions (note (i))	持續相關人士之交易(附註(i))		
Store merchandise sold to WSL and its related entities	銷售店舖商品予WSL及其相關 企業	653,577	749,107
Store merchandise purchased from High Orient Enterprises Limited ("HOEL") and its related entities	採購店舖商品自High Orient Enterprises Limited (「HOEL」) 及其相關企業	81,637	69,995
Rental income from Chia Tai Commercial Real Estate Management Co., Ltd. ("CTCREM") and its subsidiary	租賃收入自正大商業房地產 管理有限公司(「正大商房」) 及其附屬公司	7,195	7,337
Rental expenses to - Shanghai Kinghill Limited ("SKL")	租賃支出支付予 一上海帝泰發展有限公司		,
- Anhui Zhengtong Enterprise Co., Ltd.	(「上海帝泰」) -安徽正桐實業有限公司	18,000	18,000 2,096
Kunshan Xinmin Property Co., Ltd.Shantou Xinping Investment Consultation	-昆山莘閔房地產有限公司 -汕頭市信平投資諮詢	7,808	7,938
Co., Ltd.	有限公司	14,999	14,880
Master trademark fee paid to CPG Logistic services income from CPG and	主商標費用支付予CPG 物流服務收入自CPG及	1,119	962
its related entities	其相關企業	1,773	999
Other related party transactions (note (ii)) Interest expenses charged by CPH Reimbursement of staff costs (note (iii)) Allocation of administrative expenses at cost to WSL and its related entities	其他相關人士之交易(附註(ii)) CPH收取之利息費用 僱員成本退還(附註(iii)) 行政費用以成本分配予WSL及	64,816 15,207	- 13,671
(note (iii))	其相關企業(附註(iii))	2,893	6,138
Guarantee fee payable to Zheng Xin Bank Co., Ltd.	擔保費用支付予正信銀行 有限公司	600	625



財務報表附註

129

. For the year ended 31 December 2017 (Expressed in Renminbi Yuan unless otherwise indicated) 截至二零一七年十二月三十一日止年度(除另有説明外,以人民幣元為單位)

29 MATERIAL RELATED PARTY TRANSACTIONS (Continued)

(a) (Continued)

Notes:

- (i) These related party transactions constitute continuing connected transactions as defined in Chapter 14A of the Listing Rules and the Company has complied with the disclosure requirements in accordance with Chapter 14A of the Listing Rules. In addition, master trademark fee paid to CPG and logistic services income from CPG and its related entities are exempt from the disclosure requirements in Chapter 14A of the listing rules. Since 27 January 2016, the store merchandise sold to WSL and its related entities is no longer continuing connected transactions, as the shareholding structure of CPG changed on 26 January 2016. The store merchandise sold to WSL and its related entities during the period from 1 January 2016 to 26 January 2016 (inclusive) was RMB130,955,824.
- (ii) These related party transactions constitute connected transactions as defined in Chapter 14A of the Listing Rules, however, they are exempt from the disclosure requirements in Chapter 14A of the Listing Rules.
- (iii) The employment contracts of certain individuals who previously worked for the Group but now work for WSL and its related entities on a full-time basis remained with the Group. The employment costs of such individuals were reimbursed by WSL and its related entities to the Group. Total staff costs disclosed in note 4(b) are stated net of such reimbursement.

Further, following the organisation restructuring in 2013, the Group shares certain administrative services with WSL and its related entities. The Group charges the costs applicable to WSL and its related entities on a cost basis.

29 重大相關人士之交易(續)

(a) (續)

附註:

- (ii) 此等相關人士之交易構成上市規則 第14A章定義下之關連交易,然而, 於上市規則第14A章下獲豁免披露。
- (iii) 若干曾於本集團工作但現為WSL及 其相關企業全職工作之人士之僱傭 合約仍保留於本集團。每位員工之 僱傭成本由WSL及其相關企業退還 予本集團。於附註4(b)披露之僱員成 本總額已撇除該退還。

此外,緊隨於二零一三年之架構重 組,本集團與WSL及其相關企業分享 若干行政服務。本集團以成本價格收 取應用於WSL及其相關企業之費用。



400

Notes to the Financial Statements

財務報表附註

For the year ended 31 December 2017 (Expressed in Renminbi Yuan unless otherwise indicated) 截至二零一七年十二月三十一日止年度(除另有說明外,以人民幣元為單位)

29 MATERIAL RELATED PARTY TRANSACTIONS (Continued)

29 重大相關人士之交易(續)

(b) The Group had the following balances with related companies:

In addition to the loans from controlling shareholder disclosed in note 19, the Group had other balances due with related companies as follows.

(b) 本集團與相關企業之結餘如下:

除附註19所披露之應付控股股東貸款 外,本集團與其他相關企業之結餘如 下:

		2017 二零一七年 RMB'000 人民幣千元	2016 二零一六年 RMB'000 人民幣千元
Due from related companies - WSL and its related entities - HOEL and its related entities - CTCREM and its subsidiary	應收相關企業款項 -WSL及其相關企業 -HOEL及其相關企業 -正大商房及其附屬公司	463,165 345 2,272	384,788 208 2,210
		465,782	387,206
Due to related companies - CPG - WSL and its related entities - HOEL and its related entities - SKL and its subsidiaries - Other related companies	應付相關企業款項 - CPG - WSL及其相關企業 - HOEL及其相關企業 - 上海帝泰及其附屬公司 - 其他相關企業	1,082 99,109 13,157 58,434 121	1,005 80,172 16,482 42,571 189
		171,903	140,419

(c) Key management personnel remuneration

Remuneration of key management personnel of the Group, including amounts paid to the Company's directors as disclosed in note 6, is as follows:

(c) 主要管理人員酬金

本集團主要管理人員之酬金,包括附註6披露之支付予本公司董事之金額如下:

		2017 二零一七年 RMB'000 人民幣千元	2016 二零一六年 RMB'000 人民幣千元
Short-term employee benefits Post-employment benefits Termination benefits Equity compensation benefits	短期僱員福利 受僱期後福利 合約終止補償 權益代價福利	23,606 32 - -	26,077 46 –
		23,638	26,123

Total remuneration is included in "staff costs" (see note 4(b)).

酬金總額包括於「僱員成本」(見附註 4(b))內。

財務報表附註

131

For the year ended 31 December 2017 (Expressed in Renminbi Yuan unless otherwise indicated) 截至二零一七年十二月三十一日止年度(除另有説明外,以人民幣元為單位)

30 COMPANY-LEVEL STATEMENT OF FINANCIAL POSITION

30 本公司財務狀況報表

			31 December 2017 二零一七年 十二月 三十一日 RMB'000 人民幣千元	31 December 2016 二零一六年 十二月 三十一日 RMB'000 人民幣千元
Non-current assets Property, plant and equipment Interests in subsidiaries Other long-term prepayments	非流動資產 物業、房產及設備 附屬公司權益 其他長期預付費用		530 2,278,770 –	694 2,416,371 1,333
Current assets Trade and other receivables Cash and cash equivalents	流動資產 營運及其他應收款項 現金及現金等額		2,279,300 207,088 16,500	2,418,398 321,324 12,764
			223,588	334,088
Current liabilities Trade and other payables Other loans Loans from controlling shareholder	流動負債 營運及其他應付款項 其他貸款 應付控股股東貸款		124,565 16,227 127,794	89,479 17,365 –
			268,586	106,844
Net current (liabilities)/assets	流動(負債)/資產剂	爭額	(44,998)	227,244
Total assets less current liabilities	總資產減流動負債		2,234,302	2,645,642
Non-current liability Loans from controlling shareholder	非流動負債 應付控股股東貸款		_	136,756
			_	136,756
NET ASSETS	資產淨額		2,234,302	2,508,886
CAPITAL AND RESERVES Share capital Reserves	資本及儲備 股本 儲備	24(c) 24(a)	405,726 1,828,576	405,726 2,103,160
TOTAL EQUITY	權益總額		2,234,302	2,508,886

Approved and authorised for issue by the board of directors on 23 February 2018.

於二零一八年二月二十三日獲董事會批准 及授權刊發。

Soopakij Chearavanont

謝吉人 Director **Umroong Sanphasitvong** Director

財務報表附註

For the year ended 31 December 2017 (Expressed in Renminbi Yuan unless otherwise indicated) 截至二零一七年十二月三十一日止年度(除另有說明外,以人民幣元為單位)

31 IMMEDIATE AND ULTIMATE HOLDING COMPANIES

At 31 December 2017, the directors consider the immediate holding company to be C.P. Holding (BVI) Investment Company Limited, which is incorporated in the British Virgin Islands, and the ultimate holding company to be Charoen Pokphand Group Company Limited, which is incorporated in the Kingdom of Thailand. None of these entities produces financial statements available for public use.

32 ACCOUNTING ESTIMATES AND JUDGEMENTS

Estimates and judgements are continually evaluated and are based on historical experience and other factors, including expectations of future events that are believed to be reasonable under the circumstances. The selection of critical accounting policies, the judgements and other uncertainties affecting application of those policies and the sensitivity of reported results to changes in conditions and assumptions are factors to be considered when reviewing the consolidated financial statements. Notes 9, 10 and 11 contain information about the assumptions and their risk factors relating to impairment assessment of property, plant and equipment, intangible assets and goodwill. Other key sources of estimation uncertainty are as follows:

(a) Going concern

The directors of the Company have given careful consideration to the future liquidity of the Group in light of the Group's net current liabilities of approximately RMB2,796.6 million. The directors consider that it is appropriate to prepare the financial statements using a going concern basis. Further details are set out in notes 1(b) and 25(b). Should the Group be unable to continue as a going concern, all of the Group's assets and liabilities would have to be stated at net realisable value. In particular, the non-current assets and the non-current liabilities would have to be reclassified as current assets and current liabilities respectively and provision for contingent liabilities may be required as a result.

(b) Depreciation of property, plant and equipment

Property, plant and equipment are depreciated on a straight-line basis over the estimated useful lives, after taking into account the estimated residual value. The Group reviews annually the estimated useful lives of the assets and their residual values, if any. The useful lives are based on the Group's historical experience with similar assets. The depreciation expense for future periods is adjusted if there are significant changes from previous estimates.

31 直接及最終控股公司

於二零一七年十二月三十一日,董事認為本公司之直接控股公司為於英屬維爾京群島註冊成立之C.P. Holding (BVI) Investment Company Limited,及最終控股公司為於泰國註冊成立之Charoen Pokphand Group Company Limited。此等公司概無為公眾人士而編製之財務報表。

32 會計估計及判斷

(a) 持續經營

本公司之董事對本集團之未來流動資金 (有關本集團之流動負債淨額納納 (有關本集團之流動負債淨額納納 (有關本集團之流動負債淨額納納 (有關本集團之流動負債淨額,也,以持續經營基準編於計劃,以持續經營,本集團之所有資產及負債需要。 (本集團之所有資產及負債數額,並可能需因此撥備或然負債。

(b) 物業、房產及設備折舊

物業、房產及設備經計及估計餘值後,按估計使用年期以直線法折舊。本集團每年審閱資產之估計使用年期乃根據的人其餘值(如有)。使用年期乃根據本集團對類似資產之過往經驗釐定。倘過往估計出現重大變更時,未來期間之折舊開支會予以調整。

財務報表附註

。 For the year ended 31 December 2017 (Expressed in Renminbi Yuan unless otherwise indicated) 截至二零一七年十二月三十一日止年度(除另有説明外,以人民幣元為單位)

32 ACCOUNTING ESTIMATES AND JUDGEMENTS (Continued)

(c) Impairment

If circumstances indicate that the carrying value of property, plant and equipment, leasehold land, goodwill and other non-current assets may not be recoverable, these assets may be considered "impaired", and an impairment loss may be recognised in accordance with HKAS 36, "Impairment of assets". The carrying amounts of these assets are reviewed periodically in order to assess whether the recoverable amounts have declined below the carrying amounts. These assets are tested for impairment whenever events or changes in circumstances indicate that their recorded carrying amounts may not be recoverable, except for goodwill which is tested annually for impairment. When such a decline has occurred, the carrying amount is reduced to the recoverable amount. Determining whether goodwill is impaired requires an estimation of the value in use of the CGUs to which goodwill has been allocated. The recoverable amount is the greater of the net selling price and the value in use. It is difficult to precisely estimate selling prices because quoted market prices for the Group's assets are not readily available. In determining the value in use, expected cash flows generated by the asset are discounted to their present value, which requires significant judgement relating to revenue and amount of operating costs. The Group uses all readily available information in determining an amount that is a reasonable approximation of recoverable amount, including estimates based on reasonable and supportable assumptions and projections of revenue and amount of operating costs.

(d) Deferred tax

At 31 December 2017, the Group has recognised a deferred tax asset in relation to tax losses carried forward of certain PRC subsidiaries, as set out in note 23(b). The realisability of the deferred tax asset mainly depends on whether it is probable that future taxable profits will be available against which the asset can be utilised. In assessing the need to recognise a deferred tax asset, management considers all available evidence, including projected future taxable income, tax planning strategies, historical taxable income, and the expiration period of the losses carried forward. In cases where the actual future taxable profits are less than expected, a reversal of a deferred tax asset may arise, which will be recognised in profit or loss in the period in which such a reversal takes place.

32 會計估計及判斷(續)

(c) 減值

倘情況顯示於物業、房產及設備、租 賃土地、商譽及其他非流動資產之賬 面值可能無法收回時,此等資產或會 被視為「減值」,而減值虧損可按香港 會計準則第36號,「資產減值」而確 認。此等資產之賬面值會定期審閱, 以評估可收回數額是否已跌至低於賬 面值。當有事件或變動顯示此等資產 之記錄賬面值可能無法收回時,此等 資產會進行減值測試,惟每年進行減 值測試之商譽除外。在出現減值時, 賬面值會減至可收回數額。釐定商譽 有否減值須估計商譽分配予之現金產 生單位之使用價值。可收回數額為售 價淨額或使用價值之較高者。由於並 未取得本集團資產之市場報價,因此 難於準確估計銷售價。於釐定使用價 值時,資產產生之預期現金流按其現 值貼現,而此需要就收益及營運成本 金額作出重大判斷。本集團利用所有 現有資料釐定可收回數額之合理概約 金額,包括基於收益及營運成本金額 之合理及有支持之假設與預測而作出 估計。

(d) 遞延税項



財務報表附註

For the year ended 31 December 2017 (Expressed in Renminbi Yuan unless otherwise indicated) 截至二零一七年十二月三十一日止年度(除另有說明外,以人民幣元為單位)

33 POSSIBLE IMPACT OF AMENDMENTS, NEW STANDARDS AND INTERPRETATIONS ISSUED BUT NOT YET EFFECTIVE FOR THE YEAR ENDED 31 DECEMBER 2017

Up to the date of issue of these financial statements, the HKICPA has issued a number of amendments, new standards and interpretations which are not yet effective for the year ended 31 December 2017 and have not been adopted in these financial statements. These include the following which may be relevant to the Group.

33 已頒佈惟尚未於截至二零 一七年十二月三十一日止年 度生效之修訂、新準則及詮 釋之可能影響

> 直至刊發本財務報表之日期為止,香港 會計師公會已頒佈多項修訂、新準則及 詮釋,惟尚未於截至二零一七年十二月 三十一日止年度生效及並未於本財務報表 內採納。其中包括可能與本集團相關之以 下內容。

Effective for accounting periods beginning on or after 於會計期間開始或以後生效

HKFRS 9, Financial instruments	香港財務報告準則第9號, <i>金融工具</i>	1 January 2018	二零一八年一月一日
HKFRS 15, Revenue from contracts with customers	香港財務報告準則第15號, <i>客戶合約之收益</i>	1 January 2018	二零一八年一月一日
Amendments to HKFRS 2, Share-based payment: Classification and measurement of share-based payment transactions	香港財務報告準則第2號, <i>股份支付:股份支付交易的分類和計量</i>	1 January 2018	二零一八年一月一日
HK(IFRIC) 22, Foreign currency transactions and advance consideration	香港(國際財務報告詮釋委員會)詮 釋第22號, <i>外幣交易及墊付代價</i>	1 January 2018	二零一八年一月一日
HKFRS 16, <i>Leases</i>	香港財務報告準則第16號, <i>租賃</i>	1 January 2019	二零一九年一月一日
HK(IFRIC) 23, <i>Uncertainty over income tax treatments</i>	香港(國際財務報告詮釋委員會)詮 釋第23號,所得税處理的不確定 性	1 January 2019	二零一九年一月一日

The Group is in the process of making an assessment of what the impact of these amendments, new standards and interpretations is expected to be in the period of initial application. So far the Group has identified some aspects of the new standards which may have a significant impact on the consolidated financial statements. Further details of the expected impacts are discussed below. While the assessment has been substantially completed for HKFRS 9 and HKFRS 15, the actual impacts upon the initial adoption of the standards may differ as the assessment completed to date is based on the information currently available to the Group, and further impacts may be identified before the standards are initially applied in the Group's interim financial report for the six months ended 30 June 2018. The Group may also change its accounting policy elections, including the transition options, until the standards are initially applied in that financial report.



財務報表附註

135

。 For the year ended 31 December 2017 (Expressed in Renminbi Yuan unless otherwise indicated) 截至二零一七年十二月三十一日止年度(除另有説明外,以人民幣元為單位)

33 POSSIBLE IMPACT OF AMENDMENTS, NEW STANDARDS AND INTERPRETATIONS ISSUED BUT NOT YET EFFECTIVE FOR THE YEAR ENDED 31 DECEMBER 2017 (Continued)

HKFRS 15, Revenue from contracts with customers

HKFRS 15 establishes a comprehensive framework for recognising revenue from contracts with customers. HKFRS 15 will replace the existing revenue standards, HKAS 18, *Revenue*, which covers revenue arising from sale of goods and rendering of services, and HKAS 11, *Construction contracts*, which specifies the accounting for revenue from construction contracts.

The Group plans to adopt HKFRS 15 initially on 1 January, 2018 by using the cumulative effect transition method. Based on the assessment completed to date, the Group has identified the following areas which could potentially be affected:

- revenue from services the application of HKFRS 15 may result in the identification of separate performance obligations which could affect the timing of the recognition of revenue;
- ii. rights of return HKFRS 15 requires separate presentation on the statement of financial position of an estimate of the amount of revenue that the entity expects to refund (the refund liability) and an asset that represents the right to recover the goods from the customer on settling the refund liability; and
- iii. revenue from goods HKFRS 15 requires the Group to determine whether it is a principal or an agent based on whether it controls the specific goods before transferring them to the end customer, rather than whether it has exposure to significant risks and rewards associated with the sale of goods. This may require revenue earned under certain arrangements in cooperation with suppliers to be recognised on a net basis but will have no impact on the statement of financial position or net profit of the respective reporting periods.

Based on the transaction entered by the Group to date, the Group does not expect the application of HKFRS 15 to result in any significant impact on the consolidated financial statement of the Group.

33 已頒佈惟尚未於截至二零 一七年十二月三十一日止年 度生效之修訂、新準則及詮 釋之可能影響(續)

> 香港財務報告準則第**15**號,來自顧客合約 之收益

香港財務報告準則第15號建立了一個確認 與顧客合約收入的綜合框架。香港財務報 告準則第15號將取代現行收入標準,香 港會計準則第18號,收入(包括銷售貨品 及提供服務產生的收入)以及香港會計準 則第11號,建築合約,該合約詳列建築合 約收入的會計處理。

本集團計劃於二零一八年一月一日起採用 香港財務報告準則第15號累計影響轉移 法。根據迄今完成的評估,本集團已確定 下列可能受到影響的範疇:

- i. 服務收入 採用香港財務報告準則 第15號可能導致識別可以影響確認收 入時點的不同履約責任;
- ii. 退貨權 香港財務報告準則第15號 要求在財務狀況表中單獨呈列實體預 期的估計退款收入金額(退款負債), 以及於清償退款負債時自顧客收回貨 品的權利之資產;及
- iii. 商品收入 香港財務報告準則第15 號要求本集團根據其在特定商品轉移 予最終顧客前,是否具有控制權根 定其為主事人或代理人,而並非根根 其是否面臨與貨物銷售有關的應 強和回報。這可能需要在與供應額 險和可報些安排下獲得之收及淨 準確認,但不會影響相關報告期間的 財務狀況表或淨利潤。

根據本集團迄今為止所進行的交易,本集 團並不預期採用香港財務報告準則第15號 對本集團綜合財務報表構成重大影響。

財務報表附註

For the year ended 31 December 2017 (Expressed in Renminbi Yuan unless otherwise indicated) 截至二零一七年十二月三十一日止年度 (除另有説明外,以人民幣元為單位)

33 POSSIBLE IMPACT OF AMENDMENTS, NEW STANDARDS AND INTERPRETATIONS ISSUED BUT NOT YET EFFECTIVE FOR THE YEAR ENDED 31 DECEMBER 2017 (Continued)

HKFRS 16, Leases

As disclosed in note 1(k), currently the Group classifies leases into finance leases and operating leases and accounts for the lease arrangements differently, depending on the classification of the lease. The Group enters into some leases as the lessor and others as the lessee.

HKFRS 16 is not expected to impact significantly on the way that lessors account for their rights and obligations under a lease. However, once HKFRS 16 is adopted, lessees will no longer distinguish between finance leases and operating leases. Instead, subject to practical expedients, lessees will account for all leases in a similar way to current finance lease accounting, i.e. at the commencement date of the lease the lessee will recognise and measure a lease liability at the present value of the minimum future lease payments and will recognise a corresponding "right-of-use" asset. After initial recognition of this asset and liability, the lessee will recognise interest expense accrued on the outstanding balance of the lease liability, and the depreciation of the right-of-use asset, instead of the current policy of recognising rental expenses incurred under operating leases on a systematic basis over the lease term. As a practical expedient, the lessee can elect not to apply this accounting model to short-term leases (i.e. where the lease term is 12 months or less) and to leases of low-value assets, in which case the rental expenses would continue to be recognised on a systematic basis over the lease term.

33 已頒佈惟尚未於截至二零 一七年十二月三十一日止年 度生效之修訂、新準則及詮 釋之可能影響(續)

香港財務報告準則第16號,租賃

誠如附註1(k)所披露,本集團目前將租賃 分類為融資租賃和營運租賃,並根據租賃 的分類對租賃安排作出不同的會計處理。 本集團作為出租人訂立若干租賃,而其他 則作為承租人。

預期香港財務報告準則第16號將不會對 出租人於租賃下的權利和責任的會計模式 產生重大影響。然而,一旦採用香港財務 報告準則第16號,承租人將不再區分融資 租賃與營運租賃。相反,受實際權益方法 的規限,承租人將以現有融資租賃之會計 模式處理所有租賃,即於租賃生效日期開 始,承租人將按未來最低租賃付款之現值 確認和計量租賃負債,同時,將確認相關 「使用權 |資產。於初始確認該資產和負債 後,承租人將根據尚未償還結餘確認應付 之利息費用,及確認使用權資產之折舊, 而非以現有營運租賃會計模式按系統基準 確認租賃期內的租賃費用。作為實際的權 益方法,承租人可選擇不將此會計模式應 用於短期租賃(即租賃期為12個月或以下) 及低價值資產的租賃,而繼續按系統基準 於租賃期內確認租賃費用。



財務報表附註

137

. For the year ended 31 December 2017 (Expressed in Renminbi Yuan unless otherwise indicated) 截至二零一七年十二月三十一日止年度(除另有説明外,以人民幣元為單位)

33 POSSIBLE IMPACT OF AMENDMENTS, NEW STANDARDS AND INTERPRETATIONS ISSUED BUT NOT YET EFFECTIVE FOR THE YEAR ENDED 31 DECEMBER 2017 (Continued)

HKFRS 16, Leases (Continued)

The Group is the lessee in respect of a number of store premises and warehouses to operate supermarket stores in the PRC. HKFRS 16 will primarily affect the Group's accounting as a lessee of leases. which are currently classified as operating leases. The application of the new accounting model is expected to lead to an increase in both assets and liabilities and to impact on the timing of the expense recognition in the statement of profit or loss over the period of the lease. As disclosed in note 26, at 31 December 2017 the Group's future minimum lease payments under non-cancellable operating leases amount to RMB1,153 million for properties and other assets respectively the majority of which is payable either between 1 and 5 years after the reporting date or in more than 5 years. Some of these amounts may need to be recognised as lease liabilities, with corresponding right-of-use assets, once HKFRS 16 is adopted. The Group will need to perform a more detailed analysis to determine the amounts of new assets and liabilities arising from operating lease commitments on adoption of HKFRS 16, after taking into account the applicability of the practical expedient and adjusting for any leases entered into or terminated between now and the adoption of HKFRS 16 and the effects of discounting.

HKFRS 16 is mandatory for financial years commencing on or after 1 January 2019. At this stage, the Group does not intend to adopt the standard before its effective date.

33 已頒佈惟尚未於截至二零 一七年十二月三十一日止年 度生效之修訂、新準則及詮 釋之可能影響(續)

香港財務報告準則第16號,和賃(續)

本集團作為若干店舖物業及倉庫之承租 人經營其於中國之大型超市。香港財務報 告準則第16號將主要影響本集團作為租 賃之承租人以現有營運租賃模式的會計 模式。預期採用新會計模式將導致資產和 負債均有所增加,並影響在租賃期內損益 表中費用確認的時間。如附註26所披露, 於二零一七年十二月三十一日,本集團 分別於物業和其他資產之不可撤銷營運 租賃之未來最低租賃付款額約為人民幣 1,153,000,000元,大部分在報告日期後 一年至五年或在五年以上支付。因此,一 旦採納香港財務報告準則第16號,若干該 等款項可能須確認為租賃負債,同時,確 認相關「使用權」資產。本集團將進行更詳 細分析,經考慮實際權益方法和調整於目 前與採納香港財務報告準則第16號之間訂 立或終止的任何租約及貼現之影響,以釐 定在採納香港財務報告準則第16號後,對 營運租賃之承擔所產生的新資產及負債之 金額。

香港財務報告準則第16號於二零一九年一月一日或之後開始之財政年度強制生效。 在現階段,本集團並無意於生效日期前採納該準則。



4.00

Summary of Financial Information

財務資料概要

(Expressed in Renminbi Yuan) (以人民幣元為單位)

A summary of results, assets and liabilities of the Group for the last five financial years is as follows:

本集團過去五個財政年度之業績、資產及負債 概要如下:

		2013 二零一三年 RMB'000 人民幣千元	2014 二零一四年 RMB'000 人民幣千元	2015 二零一五年 RMB'000 人民幣千元	2016 二零一六年 RMB'000 人民幣千元	2017 二零一七年 RMB'000 人民幣千元
RESULTS Revenue	業績	10,881,553	10,911,966	10,660,452	10,085,679	9,655,191
(Loss)/profit before taxation Income tax	除税前(虧損)/溢利 所得税	(21,121) (75,801)	(23,472) (34,972)	153 (18,224)	(514,711) (22,889)	225,252 (46,212)
(Loss)/profit for the year	年度(虧損)/溢利	(96,922)	(58,444)	(18,071)	(537,600)	179,040
Attributable to:	以下人士應佔:					
Equity shareholders of the Company Non-controlling interests	本公司股東非控股權益	(96,837) (85)	(58,428) (16)	(17,958) (113)	(537,587) (13)	179,040
(Loss)/profit for the year	年度(虧損)/溢利	(96,922)	(58,444)	(18,071)	(537,600)	179,040
ASSETS AND LIABILITIES	資產及負債					
Total assets Total liabilities	總資產 總負債	7,631,416 (5,561,900)	6,945,156 (4,935,041)	7,127,637 (5,077,616)	6,886,213 (5,363,285)	6,874,071 (5,184,501)
NET ASSETS	資產淨額	2,069,516	2,010,115	2,050,021	1,522,928	1,689,570
CAPITAL AND RESERVES	資本及儲備					
Total equity attributable to equity shareholders of the	本公司股東應佔權益總 額					
Company Non-controlling interests	非控股權益	2,067,763 1,753	2,008,378 1,737	2,048,397 1,624	1,522,928	1,689,570
TOTAL EQUITY	權益總額	2,069,516	2,010,115	2,050,021	1,522,928	1,689,570

Corporate Information

公司資料

Executive Directors

Mr. Soopakij Chearavanont (Chairman)

Mr. Li Wen Hai (Executive Chairman)

Mr. Narong Chearavanont (Vice Chairman)

Mr. Chan Yiu-Cheong, Ed (Vice Chairman)

(Resigned on 28 February 2018)

Mr. Michael Ross (Vice Chairman)

Mr. Yang Xiaoping (Vice Chairman)

Mr. Meth Jiaravanont

Mr. Suphachai Chearavanont

Mr. Umroong Sanphasitvong

Independent Non-Executive Directors

Mr. Viroi Sangsnit

Mr. Songkitti Jaggabatara

Mr. Itthaporn Subhawong

Mr. Prasobsook Boondech

Mr. Cheng Yuk Wo

Audit Committee

Mr. Cheng Yuk Wo (Chairman)

Mr. Viroj Sangsnit

Mr. Songkitti Jaggabatara

Remuneration Committee

Mr. Cheng Yuk Wo (Chairman)

Mr. Soopakij Chearavanont

Mr. Viroj Sangsnit

Mr. Songkitti Jaggabatara

Mr. Umroong Sanphasitvong

Nomination Committee

Mr. Soopakij Chearavanont (Chairman)

Mr. Viroj Sangsnit

Mr. Cheng Yuk Wo

Corporate Governance Committee

Mr. Prasobsook Boondech (Chairman)

Mr. Viroj Sangsnit

Mr. Umroong Sanphasitvong

Company Secretary

Ms. Chung Wing Man

Authorized Representatives

Mr. Umroong Sanphasitvong

Ms. Chung Wing Man

Registered Office

Cricket Square,

Hutchins Drive,

P.O. Box 2681,

Grand Cayman KY1-1111,

Cayman Islands

執行董事

謝吉人先生(主席)

李聞海先生(執行董事長)

謝明欣先生(副董事長)

陳耀昌先生(副董事長)

(於二零一八年二月二十八日辭任)

羅家順先生(副董事長)

楊小平先生(副董事長)

謝克俊先生

謝鎔仁先生

Umroong Sanphasitvong先生

獨立非執行董事

Viroi Sangsnit先生

Songkitti Jaggabatara先生

Itthaporn Subhawong先生

Prasobsook Boondech先生

鄭毓和先生

審核委員會

鄭毓和先生(主席)

Viroj Sangsnit先生

Songkitti Jaggabatara先生

薪酬委員會

鄭毓和先生(主席)

謝吉人先生

Viroj Sangsnit先生

Songkitti Jaggabatara先生

Umroong Sanphasitvong先生

提名委員會

謝吉人先生(主席)

Viroj Sangsnit先生

鄭毓和先生

企業管治委員會

Prasobsook Boondech先生(主席)

Viroj Sangsnit先生

Umroong Sanphasitvong先生

公司秘書

鍾詠文小姐

授權代表

Umroong Sanphasitvong先生

鍾詠文小姐

註冊辦事處

Cricket Square,

Hutchins Drive,

P.O. Box 2681,

Grand Cayman KY1-1111,

Cayman Islands

1.40

Corporate Information

公司資料

Principal Place of Business

21st Floor Far East Finance Centre 16 Harcourt Road Hong Kong

Auditors

Messrs. KPMG 8th Floor, Prince's Building 10 Chater Road Central Hong Kong

Principal Bankers

Standard Chartered Bank (Hong Kong) Limited The Siam Commercial Bank Public Company Limited

Share Registrars

Hong Kong Tricor Progressive Limited Level 22 Hopewell Centre 183 Queen's Road East Hong Kong

Cayman Islands

Maples Corporate Services Limited P.O. Box 309 Ugland House Grand Cayman KY1-1104 Cayman Islands

Share Listing

The Stock Exchange of Hong Kong Limited Stock Code: 00121

Company Website

http://www.cplotuscorp.com

主要營業地點 香港夏慤道十六號 遠東金融中心二十一樓

核數師

畢馬威會計師事務所 香港中環 遮打道十號 太子大廈八樓

主要往來銀行

渣打銀行(香港)有限公司 The Siam Commercial Bank Public Company Limited

股份過戶登記處

香港 卓佳廣進有限公司 香港皇后大道東一百八十三號 合和中心二十二樓

開曼群島

Maples Corporate Services Limited P.O. Box 309 Ugland House Grand Cayman KY1-1104 Cayman Islands

股份上市地點

香港聯合交易所有限公司 股份代號:00121

公司網站

http://www.cplotuscorp.com



Financial Calendar and Shareholder Information

財務曆程及股東資料

FINANCIAL CALENDAR 2018 二零一八年財務曆程

Annual Results announced	23 February 2018
已公佈之年度業績	二零一八年二月二十三日
Annual General Meeting	June 2018
股東週年大會	二零一八年六月
2018 Interim Results	August 2018
二零一八年中期業績	二零一八年八月
Financial year end	31 December
財務年度終結日	十二月三十一日

SHAREHOLDER INFORMATION 股東資料

Share Capital 股本		Nominal valu 面值	e Number of	
As at 31 December 2017 於二零一七年十二月三十一日		HK\$ 港元	shares 股數	HK\$'000 千港元
Ordinary Shares 普通股				
Authorised 法定		0.02	34,000,000,000	680,000
Issued and Fully Paid-up 已發行及繳足		0.02	11,019,072,390	220,381
Series A Convertible Preference Shares	A系列可換股優先股	i.		
Authorised 法定		0.02	2,000,000,000	40,000
Issued and Fully Paid-up* 已發行及繳足*		0.02	1,518,807,075	30,376
Series B Convertible Preference Shares	B系列可換股優先的	ζ		
Authorised 法定		0.02	4,000,000,000	80,000
Issued and Fully Paid-up* 已發行及繳足*		0.02	3,897,110,334	77,942
Series C Convertible Preference Shares	C系列可換股優先的	- Z		
Authorised 法定		0.02	4,500,000,000	90,000
Issued and Fully Paid-up** 已發行及繳足**		0.02	3,671,509,764	73,430
Series D Convertible Preference Shares	D系列可換股優先的	ī.		
Authorised 法定		0.02	2,500,000,000	50,000
Issued and Fully Paid-up* 已發行及繳足*		0.02	2,211,382,609	44,228
* Held by C.P. Holding (BVI) Investment Com	npany Limited	* a	C.P. Holding (BVI) Investm	nent Company

% of issued

Shareholding 持股量

As at 31 December 2017 於二零一七年十二月三十一日	Number of shares 股數	share capital 已發行股本 之百分比
C.P. Holding (BVI) Investment Company Limited Public & Others 公眾及其他	6,788,319,021 4,230,753,369	61.61% 38.39%
TOTAL 總數	11,019,072,390	100%

Stock Code 股份代號

Hong Kong Stock Exchange	香港聯交所	00121
riong Rong Grook Exchange		00121
Reuters	Reuters	0121 HK
11001010	11001010	
Bloomberg	Bloomberg	121 HK
3	3	

Request for Feedback

Please email to contact@cplotuscorp.com for any comments on our public announcements and disclosures.

請求意見

如對本公司之公告及披露有任何意見,請電郵至contact@cplotuscorp.com。

^{*} Held by C.P. Holding (BVI) Investment Company Limited & Public

由C.P. Holding (BVI) Investment Company Limited持有

^{**} 由C.P. Holding (BVI) Investment Company Limited及公眾持有



C.P. Lotus Corporation ▶ 蜂 蓮 花 有 限 公 司

(Incorporated in the Cayman Islands with limited liability)
(於開曼群島註冊成立之有限公司)
Stock Code 股份代號: 00121

