# SHUN HO HOLDINGS LIMITED

(Stock Code: 253)

# ENVIRONMENTAL, SOCIAL AND GOVERNANCE REPORT

For the Year Ended 31 December 2018

# **Table of Contents**

1.	Environmental Policies.	1
2.	Environmental Area	2
	2.1 Name of the reporting entity	2
	2.2 Description of the reporting entity	2
	2.3 Reporting period.	2
	2.4 Scope of physical boundary	3
	2.5 Scope of operational boundary	3
	2.6 Methodologies for quantifying GHG emissions	4
	2.7 Reference	6
3.	Air Emissions Data	7
	3.1 Type of emissions and respective emissions data	7
	3.2 Information on GHG emissions and removals.	7
	3.3 Total and breakdown of the GHG emissions	8
	3.4 Data collection	10
	3.5 Date analysis	11
4.	Use of Resources.	13
5.	Improvement	14
	5.1 Operational Improvement	14
	5.2 Communication and Engagement	15
6.	Social Area.	16
Ap	ppendix 1: Summary of Activity Data	20
Ap	ppendix 2: Conversion Factors	21
Αp	ppendix 3: Detailed Calculation Worksheets for GHG Emissions	22

This is the third Environmental, Social, and Governance (the "ESG") report Shun Ho Holdings Limited ("Shun Ho Holdings") and its subsidiaries (the "Group") by the Group, highlighting its ESG performance, with disclosure reference made to the ESG Reporting Guide as described in Appendix 27 of the Listing Rules and Guidance set out by The Stock Exchange of Hong Kong Limited.

This ESG report covers the Group's overall performance in two subject areas, namely, Environmental and Social of the business operations which including hotels in Hong Kong and headquarter for the year ended 31 December, 2018, unless otherwise stated.

#### 1. ENVIRONMENTAL POLICIES

With regard to the environmental policies, the Group aims to minimise the Group's environmental impact. The Group have adopted various environmental protection measures for energy efficiency, carbon reduction and to improve efficiency of water usage. They are regularly reviewed and results are closely monitored.

#### ESG STRATEGY AND REPORTING

The board of the Company (the "Board") has overall responsibility for the Group's ESG strategy and reporting. In line with the Corporate Governance Code, the Board is responsible for evaluating and determining the Group's ESG-related risks and ensuring that appropriate and effective ESG risk management and internal control systems are in place. Management should provide a confirmation to the Board on the effectiveness of these systems.

# **ESG COMMITTEE**

The members of the ESG Committee include Mr. Albert HUI Wing Ho (Chairman of ESG Committee), Madam Robecca CHAN Yuk Lin (Quantity Surveyor) and Madam Eva CHOI Yin Yin (Group Accountant). Mr. Hui is responsible for financial area. Madam Chan is responsible for management area. Madam Choi is responsible for ground execution. Madam Chan is responsible for bottom up hotel report and expenditure on each property. Mr. Hui is responsible for financial analysis and recommend the recommendation plan to property expert of the ESG Committee and to ensure execution make of the Committee to execute the energy efficiency and effective plan so as to improve energy efficiency for action.

#### STAKEHOLDER ENGAGEMENT AND MATERIALITY

In order to identify the most significant aspects for the Group to report for this ESG report, key stakeholders including investors, shareholders and employees have been involved in regular engagement sessions to discuss and to review areas of attention which will help the business meets its potential growth and be prepared for future challenges.

#### **OUR COMMITMENTS**

Our commitments are:

- 1. To do business in environmentally-friendly way to conserve resources;
- 2. To create a positive impact and contribute to our communities; and
- 3. To be an effective organization that enhances integrity and high operational standards.

#### 2. ENVIRONMENTAL AREA

Type of emissions the Group has involved in the reporting period was mainly from the use of fuel, electricity, water, paper usage and general waste. The business of the Group only involves in slightly production-related air, water, and land pollutions. Neither the Company nor any of its subsidiaries was engaged in any litigation in relation to the environmental matters.

#### 2.1 Name of the reporting entity

Shun Ho Holdings and is subsidiaries.

#### 2.2 Description of the reporting entity

Shun Ho Holdings is a company incorporated in Hong Kong with limited liability, the issued shares of which are listed and traded on the Main Board of The Stock Exchange of Hong Kong Limited. The Group's principal activities include investment holdings, property investments and property leasing, hotel investments and operations. The Group presently owns two commercial building and night hotels, seven hotels in Hong Kong, one hotel in London, UK and one hotel in Shanghai, the PRC.

#### 2.3 Reporting period

The reporting period is from 1 January 2018 to 31 December 2018.

## 2.4 Scope of physical boundary

#### (a) Location of the building

The buildings include (1) Best Western Plus Hotel Kowloon, (2) Best Western Plus Hotel Hong Kong, (3) Best Western Hotel Causeway Bay, (4) Ramada Hong Kong Harbour View (Formerly known as Best Western Hotel Harbour View), (5) Best Western Grand Hotel, (6) Grand City Hotel, (7) Ramada Hong Kong Grand View (Formerly known as Grand View Hotel) (together "the Hotels") and (8) headquarter of the Group.

#### (b) Description of the purpose of the building

The Hotels were built for hotel investments and operations purpose.

#### (c) Description of physical boundary with detailed information

The Greenhouse Gas (the "GHG") accounting is compiled from an assessment of facilities under operational control as qualified by the Group. The construction floor area of the Hotels is 683,600 sq. ft in the reporting period.

#### (d) Description of areas excluded from the scope of this ESG report

Magnificent International Hotel, Shanghai is located in Shanghai, the PRC and Royal Scot Hotel is located in London, UK and the two commercial buildings in Hong Kong were leased out, therefore, the above-mentioned hotels and commercial buildings were excluded from this ESG report.

#### 2.5 Scope of operational boundary

#### (a) Scope 1 - Direct GHG and Air emissions from:

- Combustion of fuels in stationary sources Towngas used in boilers for supply hot water to hotel rooms
- Combustion of fuels in mobile sources petrol used in owned vehicles

#### (b) Scope 2 - Energy indirect GHG emissions from:

- Electricity purchased from The Hongkong Electric Company Limited and CLP Power Hong Kong Limited
- Towngas purchased from The Hong Kong and China Gas Company Limited

# (c) Scope 3 - Other indirect GHG emissions from:

- Methane gas generation at landfill in Hong Kong due to disposal of paper waste
- GHG emissions due to electricity for fresh water processing by Water Supplies Department (WSD) and Drainage Services Department (DSD)
- Methane gas generation at landfill in Hong Kong due to general waste disposal
- GHG emissions generation from business travel by employees

## 2.6 Methodologies for quantifying GHG emissions

The accounting process follows the "Guidelines to Account for and Report on Greenhouse Gas Emissions and Removals for Buildings (Commercial, Residential or Institutional Purposes) in Hong Kong (2010)" (EPD-EMSD Guidelines) in data collection, classification of emission source, quantification methods and the reporting format. The GHG emissions are quantified in terms of CO<sub>2</sub>-e, and the types of GHG covered in this report are: carbon dioxide (CO<sub>2</sub>), methane (CH<sub>4</sub>), nitrous oxide (N<sub>2</sub>O). The Group changed one centralized chiller plants in 2018 and the contractor replaced it in a recycle method, so no data for hydrofluoro-carbons (HFCs), perfluoro-carbons (PFCs) and sulphur hexafluoride (SF<sub>6</sub>).

# (a) List of activities where simplified methodologies and conversion factors in the Guidelines are used for quantification:

• Direct emissions from stationary combustion (Scope 1)

Emission (CO<sub>2</sub>) =  $\Sigma$  Amount of fuel consumed × Emission factor of CO<sub>2</sub> Emission (CH<sub>4</sub> / N<sub>2</sub>O) = $\Sigma$  Amount of fuel consumed × Emission factor of (CH<sub>4</sub> / N<sub>2</sub>O) × Relative Global Warming Potential (GWP) where

Emission is summed over all types of fuel used by all generators and Towngas consuming devices; and

Amount of diesel consumed is in terms of litre and amount of Towngas consumed is in terms of unit.

• Direct emissions from mobile combustion (Scope 1)

Emission (CO<sub>2</sub>) =  $\Sigma$  Amount of fuel consumed × Emission factor of CO<sub>2</sub> Emission (CH<sub>4</sub> / N<sub>2</sub>O) = $\Sigma$  Amount of fuel consumed × Emission factor of (CH<sub>4</sub> / N<sub>2</sub>O) × GWP

where

Emission is summed over petrol used by all vehicles owned by the Group; and Amount of fuel consumed is in terms of litre. • Indirect emissions from electricity / Towngas purchased (Scope 2)

Emission ( $CO_2$ -e) = Quantity of purchased electricity / Towngas  $\times$  Emission factor

where

Purchased electricity is measured in kilowatt-hours (kWh); and

Purchased Towngas is measured in unit.

• Other indirect emissions from paper disposal at landfills (Scope 3)

In order to simplify the calculations, the default emission factor assumes that the total raw amount of CH<sub>4</sub> emitted throughout the entire decomposition process of the paper waste disposed at landfills will go into the atmosphere within the same reporting period as the paper waste is collected.

Emission (CO<sub>2</sub>-e) =  $(P_s + P_i - P_r - P_e) \times$  Emission factor (estimated at 4.8 kg CO<sub>2</sub>-e/kg)

where

 $P_s$  = Paper inventory at the beginning of the reporting period (in storage) (kg)

 $P_i$  = Paper added to the inventory during the reporting period (kg)

 $P_r$  = Paper collected for recycling purpose (kg)

 $P_e$  = Paper inventory at the end of the reporting period (in storage) (kg)

 Other indirect emissions due to electricity used for processing fresh water by WSD (Scope 3)

Emission ( $CO_2$ -e) = Quantity of fresh water consumed × Emission factor where

Water consumed is measured in cubic metre (m<sup>3</sup>).

• Other indirect emissions due to electricity used for processing sewage water by DSD (Scope 3)

Emission (CO<sub>2</sub>-e) = Quantity of sewage discharged  $\times$  Emission factor where

Sewage discharged is measured in cubic metre (m<sup>3</sup>).

• Other indirect GHG emissions from general waste disposal (Scope 3)

"The Guidelines of Carbon Audit Toolkit for Small and Medium Enterprises in Hong Kong" is referred, as below:

The general waste sent to landfill will be decomposed through anaerobic digestion and  $CH_4$  will be emitted. Estimating that anaerobic digestion of one kg of the general waste is equivalent to 1.5 kg  $CO_2$ -e, then

Emission (CO<sub>2</sub>-e) =Amount of general waste disposal  $\times$  Emission factor (estimated at 1.5 kg CO<sub>2</sub>-e/kg).

- Business Travel by Employees (Scope 3)
  The International Civil Aviation Organization ("ICAO"), a United Nations agency, has developed a methodology to calculate the CO<sub>2</sub> emissions from air travel and provides a carbon emission calculator on its website ("ICAO")
  Carbon Emissions Calculator")
- (c) None of detail of any changes in methodologies and conversion factors, this GHG accounting is the second GHG accounting of the Group.

### 2.7 References

The following guidelines are taken as references in this *Report*:

- "Guidelines to Account for and Report on Greenhouse Gas Emissions and Removals for Buildings (Commercial, Residential or Institutional Purposes) in Hong Kong (2010)". Environmental Protection Department and Electrical and Mechanical Services Department of the Government of the Hong Kong Special Administrative Region.
- "Carbon Audit Toolkit for Small and Medium Enterprises in Hong Kong (2010)", published in February 2010 by The University of Hong Kong
- Other references, where appropriate (e.g. emission factors), have also been taken into consideration and are quoted in corresponding sections of this report.
- A carbon emissions calculator provided by the International Civil Aviation Organization ("ICAO") website

## 3. AIR EMISSIONS DATA

# 3.1 Types of emissions and respective emissions data

NO<sub>x</sub>, SO<sub>x</sub> and particulate matter were derived from gas used in the Hotels and motor vehicle used by employees for travelling. The calculation method is based on Appendix 2: Reporting Guidance on Environmental KPIs under How to prepare an ESG Report issued by the HKEx. The types of emissions and respective emissions data are disclosed in below table:-

Type of emissions	NOx	SO <sub>x</sub>	Particulate Matter
Car - Fuel	12.40 kg / km	0.28  kg / L	0.91 kg / km
Gas	60.88 kg / MJ	0.30 kg / MJ	Nil
Total	73.28 kg	0.58 kg	0.91 kg

## 3.2 Information on GHG emissions and removals

Summary of Results		
Scope 1 Emissions:	857.61	tonnes of CO <sub>2</sub> -e
Scope 1 Removals:	Nil	tonnes of CO <sub>2</sub> -e
Scope 1 Emissions Intensity:	0.001	tonnes of CO <sub>2</sub> -e/visitor night
Scope 2 Emissions:	11,985.36	tonnes of CO <sub>2</sub> -e
Scope 2 Emissions Intensity:	0.015	tonnes of CO <sub>2</sub> -e/visitor night
Scope 3 Emissions:	1,274.24	tonnes of CO <sub>2</sub> -e
Scope 3 Emissions Intensity:	0.002	tonnes of CO <sub>2</sub> -e/visitor night
Other GHG Offsets /	Nil	tonnes of CO <sub>2</sub> -e
Removals:		
Accounted GHG Emissions in	14,117.22	tonnes of CO <sub>2</sub> -e
total:		
Accounted GHG Emission	0.018	tonnes of CO <sub>2</sub> -e/visitor night
Intensity in total:		

## 3.3 Total and breakdown of the GHG emissions

The GHG emissions of the Group accounted for the reporting period from 1 January 2018 to 31 December 2018 are 14,117.22 tonnes CO<sub>2</sub>-e. Table 1 summarizes the GHG emissions of the Group from different emission sources. The summary of activity data and calculation details are shown in APPENDIX 1 and APPENDIX 3 respectively.

Table 1: Summary of GHG emissions accounted for the Group during the reporting period

Emission		in tonnes of CO <sub>2</sub> -e									
source	CO <sub>2</sub>	CH <sub>4</sub>	N <sub>2</sub> O	HFCs	PFCs	SF <sub>6</sub>	Sub-total				
Scope 1 Direct E	Scope 1 Direct Emissions										
Combustion of	804.23	0.296	0.968	N/A	N/A	N/A	805.49				
fuels in stationary											
sources –											
Towngas											
consumption											
Combustion of	45.43	0.102	6.59	N/A	N/A	N/A	52.12				
fuels in mobile	.05	0.102	0.03	1 1/1 1	1 1/1 1	1 (/11	02.12				
sources – petrol											
used in the Group											
owned vehicles											
Scope 2 Energy	Indirect E	missions (	To be repor	rted in gen	eral witho	ut being cl	assified				
into specific gas	type)										
Electricity							11,807.41				
purchased from							11,007.11				
The Hongkong											
Electric Company											
Limited and CLP											
Power Hong											
Kong Limited											
Towngas							177.95				
purchased from											
The Hong Kong											
and China Gas											
Company Limited											

Scope 3 Other Ir	Scope 3 Other Indirect Emissions ( GHG emission from fresh water processing and								
sewage discharge disposal to be reported in general without being classified into specific									
gas type)									
Methane gas	107.88	N/A	N/A	N/A	N/A	N/A	107.88		
generation at									
landfill in									
Hong Kong									
due to disposal									
of paper waste									
GHG							70.89		
emissions due									
to electricity									
for fresh water									
processing by									
WSD (Note)									
GHG							38.43		
emissions due									
to electricity									
for sewage									
processing by									
DSD									
?Methane gas	1,042.01	N/A	N/A	N/A	N/A	N/A	1,042.01		
generation at									
landfill in									
Hong Kong									
due to general									
waste disposal									
GHG	15.03	N/A	N/A	N/A	N/A	N/A	15.03		
emissions due									
to business									
travel by									
employees									

Note: The fresh water usage includes plants watering, floor washing, fountain, kitchen, pantry operation and toilets.

#### 3.4 Data collection

# i. Scope 1 - Stationary fuel combustion

Towngas consumption is based on the bills issued by The Hong Kong and China Gas Company Limited.

#### ii. Scope 1 - Mobile fuel combustion

The vehicle type of the cars owned by the Group has been specified as "Private Car" on their licenses. Fuel consumption records are summarised from the invoices issued by the suppliers. The type of fuel used is petrol, and the quantities for each of these vehicles are listed.

#### iii. Scope 2 - Electricity

The electricity used by the Group is measured by the meters in the Hotels. The meter records the electricity consumption of the building services installation solely controlled by the Group, such as the lighting system and the fresh water pumping system. The meter also records the electricity consumption of the shared facilities in the Group, including central chiller plant (CCP). The electricity consumed by the Group in air conditioning is calculated by measuring the water consumption of the CCP.

#### iv. Scope 2 - Gas

Towngas consumption is based on the bills issued by The Hong Kong and China Gas Company Limited.

#### iv. Scope 3 - Paper

The paper consumption data for the Group operation includes the paper procured by the Hotel's offices. The paper consumption data of the Group is determined by making reference to the monthly inventory and the procurement records.

As the current practice of paper collection and recycling in the Group covers both newspaper and office paper, the quantity of paper recycling of the Group during the reporting period is recorded by the Hotels.

### vi. Scope 3 - Water

The fresh water consumption of the Group is based on the readings from the freshwater meters in the Hotels as recorded by the Group and the Water Supplies Department (WSD) on a monthly basis. During the reporting period, the fresh water consumption of the Group was recorded by WSD by referring to the water consumption data of the said meters.

#### vii. Scope 3 - General waste

The Group maintain weight measurement records of general waste disposals.

## viii. Scope 3 – Business travel by employees

The Group recorded the business travel by its employees. It includes the airports of origin and destination of its employee's air travel and the cabin class in which they travelled.

### 3.5 Data analysis

#### i. GHG emissions breakdown

# GHG emissions breakdown by scope

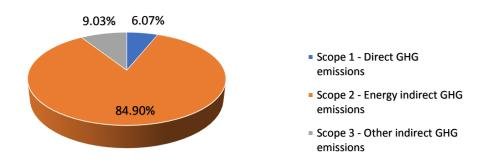


Figure 1. 2018 GHG emissions profile by scope

Figure 1 summarizes the 2018 GHG emissions profile of the Group. Scope 2, being the indirect GHG emissions from purchased energy, constitutes 84.90% (11,985.36 tonnes) of the total GHG emissions (14,117.22 tonnes). Scope 1 and Scope 3, being the direct GHG emissions and indirect GHG emissions, account for 6.07% (857.61 tonnes) and 9.03% (1,274.24 tonnes) of the total GHG emissions respectively.

## GHG emissions breakdown by emission source

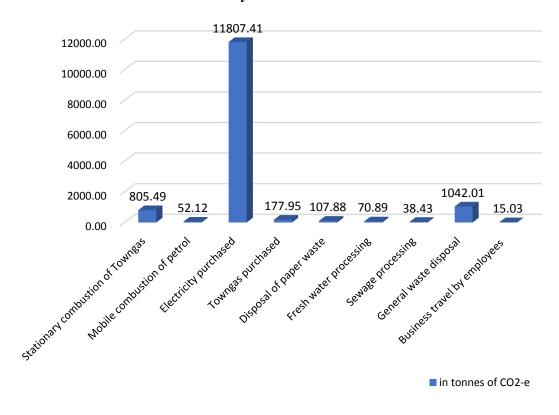


Figure 2. 2018 GHG emissions profile by emission source

Figure 2 presents the distribution of the GHG emissions from different emission sources. Electricity consumption is the dominant carbon emissions source of the Group, accounting for 11,807.41 tonnes CO<sub>2</sub>-e (83.64% of the reported emissions), followed by general waste disposal (1,042.01 tonnes), stationary combustion of towngas (805.49 tonnes) and disposal of paper waste (107.88 tonnes). The rest represents less than 2.51% of the total emissions profile. Electricity and towngas are mainly consumed by the hotel guests. The management cannot control our hotel guests to use electricity and towngas. However, the management is considering the appropriate measures to have energy saving efficient in hotel rooms and the management have adopted the energy saving light bulbs in the public area so as to reduce electricity consumption.

#### 4. USE OF RESOURCES

#### Fuel - Gasoline

A total of 19,252 litres (2017: 11,583 litres) of gasoline was used for motor vehicles in the reporting period, increased by 66.21%. The Group puts our best effort to minimise the impact on the environment by using unleaded gasoline to improve engine efficiency. It can help reduce gasoline usage in long term, which reduce air and greenhouse gas emissions.

### Fuel - Towngas

A total of 15,144,336 MJ (2017: 13,748,208 MJ) of Towngas was used by hotel of the Group in the reporting period, increased by 10.15%. The Group puts our best effort on the efficient use of energy by adjusting temperature of the boiler of the hotels with reference to weather report from Hong Kong Observatory to ensure efficient use of fuel.

#### **Electricity**

The electricity consumption by hotels of the Group was 16,128,102 kWh (2017: 14,455,894 kWh), increased by 11.57%. The Group continues its commitment in installing and switching to energy-saving lighting fixtures and sourcing energy efficient equipment to ensure functioning in optimal conditions and efficiency. The Group also puts our best effort on the efficient use of energy by adjusting temperature of chiller with reference to weather report from Hong Kong Observatory to avoid unnecessary wastage of electricity.

In additional, the Group focus on raising awareness on light nuisance and energy wastage. The Group implemented to daily switch off our hotel's external wall light from 11 p.m. to 5 p.m.

### Water

Water consumption by hotels of the Group was 175,479 m<sup>3</sup> (2017: 159,899 m<sup>3</sup>), increased in 9.74%. The Group actively promotes water efficient practices, such as linen and towel will be changed for hotel guests who stay more than one night only under request, which reduces water usage incurred in laundry. Our policy help encourage our hotel guests contribute to a green environment.

#### Non-Hazardous Waste

The Group' general waster was 694,675 kg (2017: 574,232 kg), increased by 20.97%. Non-hazardous waste from the Group's operation includes packaging materials of hotel guest supplies, paper for office use and kitchen waste from restaurants of hotels. The Group made our best effort to minimising the impact on the environment by using biodegradable material for packaging materials of hotel guest supplies. Non-hazardous wastes from the Group's operation were disposed to landfills.

#### **Bottle**

The Group made our best effort to minimising the impact on the environment by arranging recycling company to collect plastic bottle for recycle purpose. The Group recorded 1,991 kg (2017: 1,933 kg) of bottles collected by recycling company, increased by 3.00%.

None of Hazardous waste was produced by the Group during the year.

#### Paper

The Group continues to practice paper saving initiatives, such as encourage our staff to use recycle paper for printing, reminder for staff to have environmentally friendly photocopying habit, and separated collection of waste paper for effective recycling. A total of 5,195,127 pieces (2017: 5,094,773 pieces), of paper has been used for daily office and hotel operations, increased by 1.97%. The waste paper collected by recycling company was 3,500 kg (2017: 2,375 kg), increased by 47.37%.

The businesses operation of the Group did not have significant impact on environmental. The Group will consistently to monitor and assess environmental risks and will formulate correspondence mitigation for the risks. The Group commit to making the most efficient use of natural resources and reducing waste.

#### 5. IMPOROVEMENT

#### **5.1 Operational Improvement**

#### Air Conditioning System

The operation of the air conditioning system dominates the overall electricity consumption of The Group although no breakdown of electricity use for different areas of the building or specific equipment has been provided for the study. As the cooling water produced from the centralized chiller plants, the Group would evaluate regularly the

operation practice and settings of the air conditioning system and the energy efficiency performance of the centralized chiller plants by taking into account the cooling water requirements in the Group. In addition, proper maintenance is kept in order to ensure good energy efficiency.

## **Lighting System**

The Group would continue to explore the feasibility of replacing the existing lighting system with energy efficient energy saving light bulbs, and regularly review the illumination requirements of different offices and venues in the Group.

## Fresh Water Meters

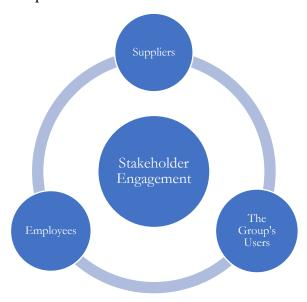
As the water consumption measurement may affect the GHG accounting, The Group would closely monitor the operation and maintenance of the water meters.

#### Maintenance of Refrigeration and Air Conditioning System

In accordance with Hong Kong recognised standards, a checklist or manual for maintenance of refrigeration and air-conditioning systems has been used for operation practice.

#### **5.2 Communication and Engagement**

Programs for engaging internal and external stakeholders to support and implement GHG reduction actions would be considered to implement to promote sustainability awareness and support carbon care practices.



• Engaging Suppliers: The Group would also encourage and influence its service providers to care for the environment. More engagement with the suppliers would mean stronger support to the Group for introducing more innovative and effective carbon reduction measures.

• Engaging the Group's Employees and Users: The Group can explore further engagement programmes. Incentive programmes, for example, are new ways to encourage participation in energy efficiency and waste reduction projects. Competitions can also be organized to encourage green office practices amongst the Group's users. The Group would consider to set up an internal communications platform to encourage the sharing of innovative ideas on sustainability and carbon reduction.

#### 6. SOCIAL AREA

### Compliance

As a listed and hotel operations company, the Group is exposed to and subject to extensive government policies and regulations of mainland China and Hong Kong. These include the Hong Kong Companies Ordinance, Hong Kong Financial Reporting Standards, the Rules Governing the Listing of Securities on The Stock Exchange of Hong Kong Limited, Hotel and Guesthouse Accommodation Ordinance and Business Registration Ordinance. All the Group's operating hotels have already obtained the valid hotel licences.

The Group is committed to complying with the relevant policies, regulations and guidelines applicable to its operations by experienced and professional staff as well as by consultancy with external experts. The Company have staff handbook and the company will provide a staff handbook to each new permanent hotel staff to comply with.

#### EMPLOYMENT AND LABOUR PRACTICES

### **Employment**

The Group had a total number of 682 employees (2017: 701 employees, excluding 70 Shanghai employees), decreased by 2.71% due to the difficulty to employ hotel staff and then employ more causal workers as of 31 December, 2018.

The Company has complied with the Hong Kong Employment Ordinance. Remuneration and benefit of employees of the Group were set with reference to the market. Salaries are reviewed and adjusted on a yearly basis based on performance appraisals and the market trend. Employees are entitled to year-end bonus, mandatory provident fund, medical insurance, various types of paid leave including annual leave, sick leave and maternity leave and meals provided during working hours.

Due to the industry business nature, recruitment and staff retention has continued to be a challenge in the reporting period. The Group commits to ensure safe and healthy working environment for employees and to inspire and strengthens workforce regardless of their age, gender and ethnical backgrounds. With the aging population being a long-term demographic trend in Hong Kong, the Group has a sustainable workforce in this perspective.

## Other Employee Benefit

The Group organised an event named "Star of the Quarter" for employees in each hotel vote for the best employee depends on his/her performance every quarter. The winning staff could receive a cash prize to appreciate their contribution to the hotels.

### Employee Health and Safety

The Group commits to ensure safe and healthy working environment for employees and to inspire and strengthens workforce regardless of their age, gender and ethnical backgrounds. The Group regularly reviews the employees' health and safety procedure to safeguard employees' well-being. We recognize that a safe and appropriate work environment is an important factor to enhance staff occupational health and work efficiency. The Company has complied with the Fire Service Ordinance. The provision of suitable office furniture and equipment to them is of prime concern to the management. Office workstations and furniture are of ergonomic design to ensure the provision of sufficient workspace and adequate knee clearances. Regular inspections on fire prevention systems and fire drills are arranged. Refresher briefings are arranged to update them of the prevailing safety measures whenever necessary.

#### Development and Training

Trainings are provided to employees to deliver best services to our customers. All newly hired employees are led by their supervisor to familiarize with the hotel's environment, facilities, responsibility and how employee plays a vital role in the operations.

#### Labour Standard

Neither child nor forced labour in the Group's operations in the reporting period. It is in compliance with the Hong Kong Employment Ordinance in terms of employment management.

The recruitment process is strictly abided by the guidelines of the Group's Human Resource Department. Every job applicant is required to fill in their information in a recruitment questionnaire, which is checked by Human Resource Department to ensure information's accuracy. This also allows the Group to hire suitable candidate in accordance with the job requirements and candidates' expectations.

# Equal Opportunity

Equal opportunities are given to employees in respect of recruitment, training and development, job advancement, and compensation and benefits. The employees are not discriminated against or deprived of such opportunities on the basis of gender, ethnic background, religion, colour, sexual orientation, age, marital status, family status, retirement, disability, pregnancy or any other discrimination prohibited by applicable law. The Group also appreciates the importance of cultural diversity in the development of the Group, and employs employees in a wide range of ages, genders, and ethnicities.

#### **OPERATING PRACTICES**

#### Supply Chain Management

A strict process is in place to provide a fair and transparent platform for securing the best supplier for procurement of all equipment, products, foods and services. The summary of quotation is prepared by purchasing departments which will be review by management of the Group.

#### Service Responsibility

The Hotels obtained hotel licences, food licences and liquor licences. To provide best quality services to hotel guests, the Group closely monitoring the environment and hygiene level of our hotel guest rooms to maintain provision of comfortable environment for our hotel guests. Regular inspections on fire prevention systems and fire drills are arranged to ensure safety.

Platforms have been provided by travelling agents for hotel guests to provide opinion and comments of our hotels. Employees of the Group review and response promptly with follow up action when necessary.

#### Consumer Data Protection and Privacy Policy

The Group's Information Technology Department has devised a comprehensive data protection policy to provide adequate protection and confidentiality of all corporate data and proprietary information. To comply with the Personal Data (Privacy) Ordinance, Chapter 486 of the Laws of Hong Kong and to protect the rights of employees, hotel guests and business partners, access control protocol is clearly defined to limiting the access to a system or to physical or virtual resources. The Group employs a comprehensive enterprise resources planning system for its finance-related operations to ensure privacy and maintain information confidentiality. The Group strictly abides with the regulation in the collection, usage, handling, and storage of data to ensure data integrity and safety. Besides, the data

protection policy clearly states the responsibility of different employees in their job duties for data protection to minimise risks.

Anti-corruption

The Group commits to manage all business without undue influence and has regarded honesty, integrity and fairness as its core values. All directors and employees are required to strictly follow the Group's policy to prevent potential bribery, extortion, fraud and money laundering.

**COMMUNITY** 

Community Investment

Food Donation

One of our hotel begin to corporate with Foodlink Foundation, a Charity Organisation in Hong Kong, to donate food to people in needed during the reporting period. The Group recorded food donation of 966 Kg (2017: 1,736 Kg) in the current year, decreased by 44.35% due to the improvement of the food management and less leftover of food. The donation event will extend to other hotels in our Group from 2019 onward.

**Medecins Sans Frontieres** 

Managements of the Group also support Medecins Sans Frontieres, A Donation Box was placed in Best Western Causeway Bay Hotel in 2018.

FUTURE DIRECTIONS FROM THE GROUP

The Group will continue actively sourcing energy-saving appliances, equipment and materials with careful selection and review of suppliers. Opportunities to work with other charity partners and more training and development in terms of raising staff's awareness on environmental and social impacts from the business will also be considered.

// End of Text //

# **APPENDIX 1: SUMMARY OF ACTIVITY DATA**

Activity	Emission source	Activity data	Unit	Scope
		•		(1, 2, 3)
Stationary fuel	Towngas	15,144,336	unit	1
combustion				
Towngas intensity		19.14	MJ/visitor night	
Mobile fuel combustion	Unleaded petrol	19,252	litre	1
	(ULP)			
Mobile fuel intensity		28.23	litre/employee	
Electricity purchased	GHG emissions	16,128,102	kWh	2
The state of the s	from the utility	-, -, -		
Electricity intensity		20.38	kWh/visitor night	
Towngas purchased	GHG emissions	15,144,336	unit	2
Towngus purchuseu	from the utility	13,111,330	unit	2
Paper waste disposal	Methane gas	25.98	tonnes	3
Tuper waste disposar	generation at	23.90	tomes	
	landfill			
Paper waste intensity		0.038	tonnes/employee	
- 4			· · · · · · · · · · · · · · · · · · ·	
Fresh water processing	Electricity used	175,479	$m^3$	3
	for processing	ŕ		
	by WSD			
Water intensity		0.222	m <sup>3/</sup> visitor night	
j				
Sewage processing	Electricity used	175,479	m <sup>3</sup>	3
	for processing			
	by DSD			
General waste disposal	Methane gas	694.68	tonnes	3
	generation at			
	landfill			
General waste intensity		0.001	tonnes/ visitor night	
Business travel by	CO <sub>2</sub> generation	16	Round trip	3
employees	during air	- 0	r r	
- F7	flighting			
	11151111115			<u> </u>

# Notes:

- 1. The visitor night was 791,282 in 2018.
- 2. The total number employees of the Group were 682 in 2018.

# **APPENDIX 2: CONVERSION FACTORS**

# A. Emission factors used

Scope	Emission	Туре	Unit	CO <sub>2</sub>	CH <sub>4</sub>	N <sub>2</sub> O	Data source
	source			(kg/unit)	(g/unit)	(g/unit)	
Scope 1	Stationary	Towngas	unit	2.549	0.0446	0.0099	EPD-EMSD
	combustion						Guidelines
	Mobile	ULP –	litre	2.360	0.253	1.105	EPD-EMSD
	combustion	Passenger					Guidelines
		car					

Scope	Emission source	Unit	kg CO <sub>2</sub> -e /unit	Data source
Scope 2	Electricity purchased	kWh	0.80	The Hongkong Electric
	from The Hongkong			Company Limited
	Electric Company			Sustainability Report 2018
	Limited			
	Electricity purchased	kWh	0.51	CLP Power Hong Kong
	from CLP Power Hong			Limited Sustainability
	Kong Limited			Report 2018
	Towngas purchased	unit	0.564	Towngas Sustainability
	from The Hong Kong			Report 2018
	and China Gas			
	Company Limited			
Scope 3	Methane generation at	kg	4.8	EPD-EMSD Guidelines
	landfill in Hong Kong			(2010)
	due to Disposal of			
	Paper Waste			
	Electricity used for	$m^3$	0.404	WSD Annual Report
	fresh water processing			2017-2018
	by WSD			
	Electricity used for	$m^3$	0.219	DSD Sustainability Report
	sewage processing by			2017-2018
	DSD			
	General waste disposal	kg	1.5	Carbon Audit Toolkit for
				Small and Medium
				Enterprises in Hong Kong
	Business travel by	Trip	ICAO Carbon	ICAO website
	employees		Emissions	
			Calculator	

# APPENDIX 3: DETAILED CALCULATION WORKSHEETS FOR GHG EMISSIONS

A. GHG emissions from stationary combustions

A	В	С	D	Е	F	G	Н	Ι
Sour	Amount	Fuel	$CO_2$	CO <sub>2</sub>	CH <sub>4</sub>	CH <sub>4</sub>	N <sub>2</sub> O	N <sub>2</sub> O
ce	of fuel	Type	emissi	emission	emissi	emissions	emission	emissions
descr	used		on	s in	on	in tonnes	factor	in tonnes of
iptio	(litre		factor	tonnes	factor	of CO <sub>2</sub> -e		CO <sub>2</sub> -e ((B
n	/unit)			of CO <sub>2</sub> -e		((B × F) /		× H)/(1000
				((B×D)/		(1000 ×		× 1000) ×
				1000)		1000) ×		GWP Note)
						GWP		
						Note)		
Tow	315,507	Tow	2.549	804.23	0.0446	0.296	0.0099	0.968
ngas		ngas						
cons								
umpt								
ion								
Total				804.23		0.296		0.968

Note: GWP of CH<sub>4</sub> is 21 while it is 310 for N<sub>2</sub>O.

## B. GHG emissions from mobile combustions

A	В	С	D	Е	F	G	Н	Ι
Source	Amount	Fuel	CO <sub>2</sub>	$CO_2$	CH <sub>4</sub>	CH <sub>4</sub>	N <sub>2</sub> O	N <sub>2</sub> O
descriptio	of fuel	Type	emis	emissi	emissi	emissio	emission	emissions
n	used		sion	ons in	on	ns in	factor	in tonnes of
	(litre/uni		facto	tonnes	factor	tonnes		CO <sub>2</sub> -e ((B
	t)		r	of		of		× H)/(1000
				CO <sub>2</sub> -e		CO <sub>2</sub> -e		× 1000) ×
				((B ×		((B ×		GWP Note)
				D)/100		F)/(100		
				0)		0 ×		
						1000) ×		
						GWP		
						Note)		
Private	19,252	ULP	2.36	45.43	0.253	0.102	1.105	6.59
Cars								
Total				45.43		0.102		6.59

Note: GWP of CH<sub>4</sub> is 21 while it is 310 for N<sub>2</sub>O.

# C. GHG emissions from purchased energy

# a) Electricity

A	В	С	D
Facility / source	Amount of	Emission factor (kg	Indirect GHG
description	electricity purchased	CO <sub>2</sub> -e/kWh)	emissions in tonnes of
	(kWh)		CO <sub>2</sub> -e (B × C/1000)
Hotels located in	12,352,002	0.80	9,881.60
Hong Kong Islands			
and used the			
electricity of The			
Hongkong Electric			
Company Limited			
Hotels located in	3,776,100	0.51	1,925.81
Kowloon and used			
the electricity of			
CLP Power Hong			
Kong Limited			
		Total	11,807.41

# b) Towngas

A	В	С	D				
Facility / source	Amount of Towngas	Emission factor (kg	Indirect GHG				
description	purchased (unit)	CO <sub>2</sub> -e/unit)	emissions in tonnes of				
			CO <sub>2</sub> -e (B × C/1000)				
Towngas	315,507	0.564	177.95				
consumption							
	Total						

# D. GHG Emissions from paper waste disposal sent to landfill

A	В	С	D	Е	F	G
Source	Amount of	Amount of	Amount of	Amount of	Emission	Indirect
description	paper in	paper	paper	paper in	factor (kg	emissions in
	storage at	purchased	collected	storage at	CO <sub>2</sub> -e/kg)	tonnes of
	the	during the	for	the end of		CO <sub>2</sub> -e
	beginning	reporting	recycling	the		((B+C-D-E)
	of the	period	during the	reporting		× F/1000)
	reporting	(kg)	reporting	period		
	period		period	(kg)		
	(kg)		(kg)			
Paper	Nil	25,976	3,500	Nil	4.8	107.88
					Total	107.88

# E. GHG emissions due to electricity used for fresh water processing by WSD

A	В	С	D
Source description	Amount of water Emission factor		Emissions in tonnes of
	consumed (m <sup>3</sup> )	$(kg CO_2-e/m^3)$	$CO_2$ -e (B × C/1000)
Fresh water usage	175,479	0.404	70.89
	70.89		

# F. GHG emissions due to electricity used for sewage processing by DSD

A	В	С	D
Source description	Amount of water	Default emission	Emissions in tonnes of
	consumed (m <sup>3</sup> )	factor (kg CO <sub>2</sub> -e/m <sup>3</sup> )	CO <sub>2</sub> -e (B × C/1000)
Sewage generation -	175,479	0.219	38.43
General			
	38.43		

# G. GHG emissions from general waste disposal

A	В	С	D
Source description	Amount of general	Emission factor (kg	Emissions in tonnes of
	waste sent to landfill	CO <sub>2</sub> -e/kg)	$CO_2$ -e (B × C /1000)
	(kg)		
General waste	694,675	1.5	1,042.01
disposal			
	1,042.01		

# H. GHG emissions from Business travel by employees

A	В	С	D
Source description	Times of round trip	Emission factor	Emissions in tonnes of
		(Total passengers'	$CO_2$ -e (B × C /1000)
		CO <sub>2</sub> / journey)	
Business travel by	16	ICAO Carbon	15.03
employees		Emissions Calculator	
Total			15.03