

☆☆ 華潤萬象生活有限公司

China Resources Mixc Lifestyle Services Limited

(Incorporated in the Cayman Islands with limited liability) (於開曼群島註冊成立的有限公司) (Stock Code 股份代號: 1209)





目錄 Contents

公司資料	Corporate Information	2
集團架構	Group Structure	5
公司簡介	Company Profile	6
公司榮譽	Company Honor	7
全國佈局	Nationwide Presence	8
表現摘要	Performance Highlights	10
主席報告	Chairman's Statement	11
管理層討論與分析	Management Discussion and Analysis	16
董事及高層管理 人員簡歷	Biographical Details of Directors and Senior Management	33
企業管治報告	Corporate Governance Report	46
董事會報告	Report of the Directors	62
獨立核數師報告書	Independent Auditor's Report	101
綜合損益及其他 全面收益表	Consolidated Statement of Profit or Loss and Other Comprehensive Income	110
綜合財務狀況表	Consolidated Statement of Financial Position	111
綜合權益變動表	Consolidated Statement of Changes in Equity	113
綜合現金流量表	Consolidated Statement of Cash Flows	114
綜合財務報表附註	Notes to the Consolidated Financial Statements	116
財務概要	Financial Summary	224

公司資料

CORPORATE INFORMATION

董事

非執行董事

李 欣先生(主席) 郭世清先生

執行董事

喻霖康先生(總裁) 王海民先生 魏小華女士 陽紅霞女士

獨立非執行董事

劉炳章先生 張國正先生 陳宗彝先生 秦 虹女士

審核委員會

陳宗彝先生(主席) 張國正先生 秦 虹女士 郭世清先生

提名委員會

李 欣先生(主席) 劉炳章先生 秦 虹女士

薪酬委員會

劉炳章先生(主席) 張國正先生 陳宗彝先生 李 欣先生

公司秘書

羅志力先生

授權代表

李 欣先生 喻霖康先生

DIRECTORS

NON-EXECUTIVE DIRECTORS

Mr. LI Xin (Chairman) Mr. GUO Shiqing

EXECUTIVE DIRECTORS

Mr. YU Linkang (President) Mr. WANG Haimin Ms. WEI Xiaohua Ms. YANG Hongxia

INDEPENDENT NON-EXECUTIVE DIRECTORS

Mr. LAU Ping Cheung Kaizer Mr. CHEUNG Kwok Ching Mr. CHAN Chung Yee Alan Ms. QIN Hong

AUDIT COMMITTEE

Mr. CHAN Chung Yee Alan (Chairman) Mr. CHEUNG Kwok Ching Ms. QIN Hong Mr. GUO Shiqing

NOMINATION COMMITTEE

Mr. LI Xin (Chairman) Mr. LAU Ping Cheung Kaizer Ms. QIN Hong

REMUNERATION COMMITTEE

Mr. LAU Ping Cheung Kaizer (Chairman) Mr. CHEUNG Kwok Ching Mr. CHAN Chung Yee Alan Mr. LI Xin

COMPANY SECRETARY

Mr. LO Chi Lik Peter

AUTHORIZED REPRESENTATIVES

Mr. LI Xin Mr. YU Linkang

註冊辦事處

PO Box 309, Ugland House, Grand Cayman, KY1-1104, Cayman Islands

總部及中國主要營業地點

中國深圳市南山區深南大道9668號華潤置地大廈B座30樓

香港主要營業地點

香港 灣仔 港灣道26號 華潤大廈46樓

股份過戶登記處

卓佳證券登記有限公司 香港 皇后大道東183號 合和中心54樓

主要往來銀行

珠海華潤銀行股份有限公司 招商銀行股份有限公司

核數師

安永會計師事務所 香港 中環 添美道1號 中信大廈22樓

REGISTERED OFFICE

PO Box 309, Ugland House, Grand Cayman, KY1-1104, Cayman Islands

HEADQUARTERS AND PRINCIPAL PLACE OF BUSINESS IN THE PRC

30/F., China Resources Land Building, Tower B No. 9668 Shennan Avenue, Nanshan District Shenzhen PRC

PRINCIPAL PLACE OF BUSINESS IN HONG KONG

46/F., China Resources Building 26 Harbour Road Wanchai Hong Kong

SHARE REGISTRAR

Tricor Investor Services Limited 54/F., Hopewell Centre 183 Queen's Road East Hong Kong

PRINCIPAL BANKERS

China Resources Bank of Zhuhai Co., Ltd. China Merchants Bank Co., Ltd.

INDEPENDENT AUDITOR

Ernst & Young 22/F., CITIC Tower 1 Tim Mei Avenue Central Hong Kong

公司資料 CORPORATE INFORMATION

合規顧問

大華繼顯(香港)有限公司 香港 告士打道39號 夏慤大廈6樓

公司法律顧問

高偉紳律師事務所

網址

www.crmixclifestyle.com.cn

COMPLIANCE ADVISOR

UOB Kay Hian (Hong Kong) Limited 6/F., Harcourt House 39 Gloucester Road Hong Kong

LEGAL ADVISORS TO THE COMPANY

Clifford Chance

WEBSITE

www.crmixclifestyle.com.cn

集團架構 **GROUP STRUCTURE**



住宅物業管理服務 **Residential Property Management Services**

商業營運及物業管理服務 **Commercial Operational and Property Management Services**

55 3	在管項目 Projects under management

854	合同項目 Contracted projects	

106.6 百萬平方米 sq.m. in million	在管面積 GFA under management

合同面積 Contracted GFA

商業運營服務購物中心合同項目數

99	Number of Contracted Shopping Mall under commercial operational services
	商業運營服務購物中心已開業項目數

5/	Number of Opened Shopping Mall under commercial operational services

商業分租購物中心已開業項目數 Number of Opened Subleasing Shopping Mall

商業運營服務寫字樓合同項目數 Number of Contracted Office under commercial operational services

商業運營服務寫字樓已開業項目數 Number of Opened Office under commercial operational services

截至二零二零年十二月三十一日 As of 31 December 2020

公司簡介

COMPANY PROFILE

華潤萬象生活有限公司(以下簡稱:華潤萬象生活,股票代碼1209.HK)是世界500強企業華潤(集團)有限公司(「華潤集團」旗下戰略業務單元華潤置地有限公司(「華潤置地」)的成員公司。憑藉卓越的全業態運營能力、廣泛的的合資源及強大的會員體系,以「城市品質生活服務平台」為定位,攜手華潤集團、華潤置地及其他合作夥伴,圍繞「空間、客戶、服務」構建全業態、全客戶、全產品、全服務一體化生態體系。

截至二零二零年十二月三十一日,華潤萬象生活提供物業管理服務的住宅及商業物業建築面積已達約1.186億平方米,提供商業運營服務的購物中心建築面積約6.1百萬平方米。

其中,「萬象城」、「萬象天地」、「萬象匯」三大商業產品線以及公司強大的商業運營管理能力享譽全國,同時,公司還擁有廣泛的、多元化的國內外品牌合作資源,與近5,000個國內外知名品牌達成戰略合作。商業、物業、寫字樓會員體系擁有逾1,400萬名會員。

未來,公司將加大對科技能力的投入,將科技 創新作為公司最核心的優勢,持續打造一體化 生態體系,為客戶創造更大的價值。



China Resources Mixc Lifestyle Services Limited ("CR Mixc Lifestyle")(stock code: 1209.HK) is a member of China Resources Land Limited ("CR Land"), a strategic business unit of China Resources (Holdings) Company Limited ("CR Group"), a Fortune Global 500 company. Capitalizing on our superior operational capabilities in multiple property types, extensive platform resources and powerful membership programs, positioned as "urban high-quality lifestyle service platform", together with CR Group, CR Land and other partners, we are committed to create an integrated ecosystem that is centered around "space, customers and service", and covers multiple property types, all customers and full spectrum of service offerings.

As of 31 December 2020, the GFA of the residential and commercial properties under our property management services was approximately 118.6 million sq.m. and the GFA of the shopping malls under our commercial operational services was approximately 6.1 million sq.m.

Among which, the three major commercial brands of "MIXC", "MIXC World" and "MIXONE", and our excellent capabilities on commercial operation and management are well-known all around China. Meanwhile, the Company has extensive and diversified resources on cooperating with famous domestic and foreign brands, and has established strategic cooperation with nearly 5,000 such brands. The Company has a membership system of over 14 million members in mall, residential property and office businesses.

In the future, the Company will further increase investment in technology and take technological innovation as the core competitive edge to continually strengthen our integrated ecosystem and create more value for our customers.

公司榮譽 COMPANY HONOR

2020

中國商業地產TOP100榜單第一名 一 觀點地產網 First among Top 100 China Commercial Real Estate — Guandian Property Institute

2020

中國物業服務年度社會責任感企 業 — 中國指數研究院 Enterprise with Corporate Social Responsibility in the PRC Property Management Service industry — China Index Academy

2020

物業服務企業潛力獨角獸 — 中國物業管理協會
Potential Unicorn of Property
Management Service — China
Property Management Research
Institution

2020

中國物業優質服務品牌 — 易居 企業集團 — 克而瑞 China Property Quality Service Brand — CRIC China

2018-2020

中國物業管理百強企業第11名 一中國指數研究院 11th among Top 100 Property Management Companies in China — China Index Academy

2018-2019

中國商業地產企業品牌價值10強 第一名 — 中國房地產業協會 First among Best 10 of China Commercial Real Estate Developers Brand Value — China Real Estate Association

2019

中國物業服務特色運營領先品牌 企業 — 中國指數研究院 China Leading Property Management Companies in terms of Characteristic Service — China Index Academy

2016-2018

中國商業地產TOP100榜單第一名 一 觀點地產網 First among Top 100 China Commercial Real Estate — Guandian Property Institute



2018

商業地產影響力TOP10第一名
— 中國商業房地產TOP100研究組
First among Top 10 Commercial
Property Companies in terms of
Industry Influence — China
Commercial Property Top 100
Research Group

2018

中國房地產開發企業商業地產運營10強第一名 — 中國房地產業協會

First among Best 10 of Operations of China Commercial Real Estate Developers — China Real Estate Association

2017

中國商業地產百強企業第一名 一 中國指數研究院 First among Top 100 Commercial Property Companies in China — China Index Academy

全國佈局

NATIONWIDE PRESENCE

118.6

Million Square Meters

百萬平方米 **Million Square Meters**


一點萬象會員數 E-MIXC membership

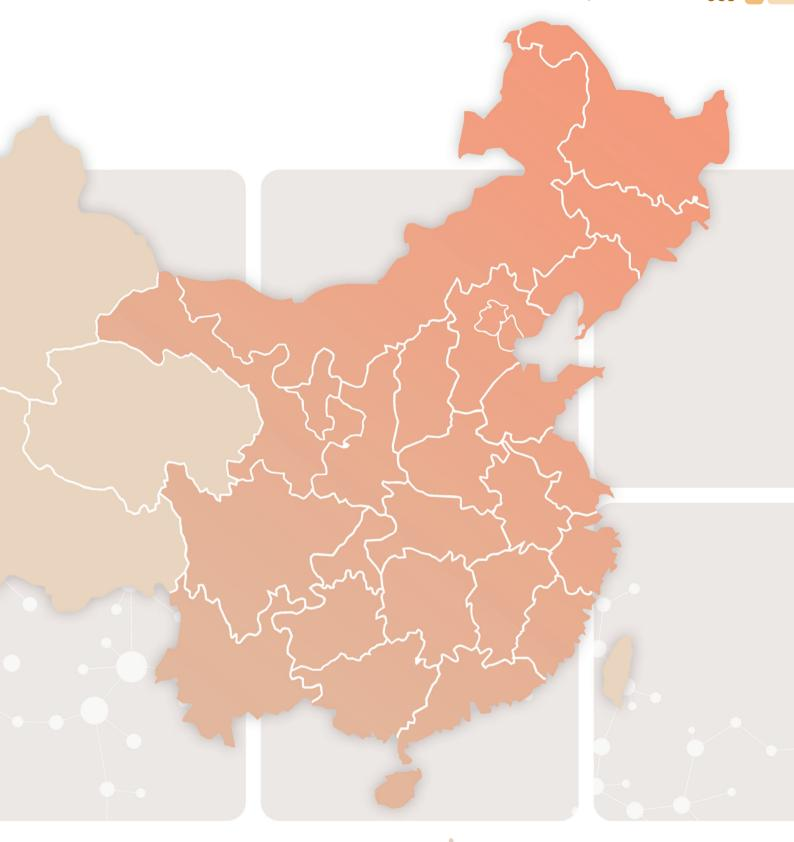
13.40

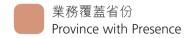
Million

百萬 Million

寫字樓高品質租戶數 Number of high quality office tenants







表現摘要

PERFORMANCE HIGHLIGHTS

按年增長

				按年增長
		2020	2019	Year-on-Year Growth
住宅物業管理服務	Residential Property Management Services			
合同建築面積(千平方米)	Contracted GFA (sq.m. in thousands)	142,922	118,089	21.0%
合同建築面積的項目數目	Number of projects for contracted GFA	854	713	19.8%
在管建築面積(千平方米)	GFA under management (sq.m. in thousands)	106,563	92,085	15.7%
在管建築面積的項目數目	Number of projects for GFA under management	553	470	17.7%
在日本本面很的公司数日	Number of projects for GFA under management	333	470	17.770
購物中心商業運營服務及	Commercial Operational Services and Property			
物業管理服務	Management Services for Shopping Malls		2.054	455 40/
合同建築面積(千平方米)	Contracted GFA (sq.m. in thousands)	10,099	3,954	155.4%
合同建築面積的項目數目	Number of projects for contracted GFA	99	31	219.4%
已開業項目建築面積(千平方米)	GFA of projects opened (sq.m. in thousands)	6,126	5,483	11.7%
已開業項目數目	Number of projects opened	57	50	14.0%
寫字樓商業運營服務	Commercial Operational Services for Office buildings			
合同建築面積(千平方米)	Contracted GFA (sq.m. in thousands)	1.771	N/A	N/A
合同建築面積的項目數目	Number of projects for contracted GFA	29	N/A	N/A
		29	IVA	IVA
商業運營服務的建築面積	GFA under commercial operational services	4 404	N1/A	A1/A
(千平方米)	(sq.m. in thousands)	1,481	N/A	N/A
商業運營服務的項目數目	Number of projects under commercial			
	operational services	23	N/A	N/A
寫字樓物業管理服務	Property Management Services for Office buildings			
合同建築面積(千平方米)	Contracted GFA (sq.m. in thousands)	7.341	5,862	25.2%
合同建築面積的項目數目	Number of projects for contracted GFA	94	76	23.7%
物業管理服務的建築面積	GFA under property management services		, 0	2517,0
(千平方米)	(sq.m. in thousands)	5,690	5,155	10.4%
物業管理服務的項目數目	Number of projects under property	3,030	3,133	10.470
彻未自垤胍伤的块目数目		00	72	11 10/
	management services	80	72	11.1%
主要財務資料(人民幣百萬元)	SELECTED FINANCIAL INFORMATION (RMB million)			
收益	Revenue	6,779	5,868	15.5%
毛利	Gross Profit	1,827	942	93.9%
母公司擁有人應佔年內溢利	Profit for the year attributable to owners of the parent	818	365	124.1%
母公司擁有人應佔年內核心淨溢利	Core net profit attributable to owners of the parent	816	329	148.0%
主要資產負債表數據(人民幣百萬元)	SELECTED BALANCE SHEET DATA (RMB million)			
總資產	Total assets	19,076	7,101	168.6%
總負債	Total liabilities		6,070	8.9%
		6,613	,	
權益總額	Total equity	12,463	1,032	1,107.7%
主要財務比率	SELECTED FINANCIAL RATIOS			
毛利率	Gross profit margin	27.0%	16.1%	+10.9pt
淨利潤率	Net profit margin	12.1%	6.2%	+5.9pt
核心淨利潤率	Core net profit margin	12.0%	5.6%	+6.4pt
每股基本盈利,(人民幣元)	Basic earnings per share, (RMB)	0.485	0.221	119.5%

- 1 二零一九年及以前,本集團為購物中心提供的商業運營服務作為跨部門服務,是華潤置地綜合商業物業開發及投資業務的一部分,並無另行收取費用。
- 2 二零二零年<mark>六月</mark>及以前,本集團為寫字樓提供的商業 運營服務作為跨部門服務,是華潤置地綜合商業物業 開發及投資業務的一部分,並無另行收取費用。
- In and before 2019, the Group's commercial operational services to shopping malls, as inter-departmental services, formed part of the CR Land's integrated commercial property development and investment business, thus there were no additional charges on such services.
- In and before June 2020, the Group's commercial operational services to offices, as inter-departmental services, formed part of the CR Land's integrated commercial property development and investment business, thus there were no additional charges on such services.

主席報告

CHAIRMAN'S STATEMENT

二零二零年十二月九日,華潤萬象生活有限公司(「本公司」,連同其附屬公司統稱「本集團」)於香港聯合交易所有限公司(「聯交所」)主板成功上市,成為當年聯交所第三大首次公開發售(「首次公開發售」)。上市以來,本集團市盈率保持行業領先,並於二零二一年二月二十六日晉升為恒生綜合指數成份股和恒生滬港通大灣區綜合指數成份股。在此,本人欣然向各位股東提呈本集團截至二零年十二月三十一日止年度的年度業務回顧與展望。

二零二零年,面對突如其來的新冠疫情,舉國上下每一個平凡人將自己的涓滴之力匯聚成磅礴偉力,眾志成城打贏疫情防控狙擊戰,共同書寫了歷史上極不平凡的一卷。中國成為全球唯一實現經濟正增長的主要經濟體,全年經濟總量邁上100萬億元新台階,為「十三五」收官畫上圓滿句號。過去五年,隨著中國房地產行業價值鏈重上由前端開發逐漸向後端運營轉移,伴隨城鎮化進程和城市發展、消費升級和技術迭代的潮流,中國物業管理及商業運營服務市場快速增長。

二零二零年,本集團全面落實「抗疫情、保業績」和「降本、提質、增效」兩大管理主題。一手抓「防疫抗疫」,一手抓「復工復產」,各項核心業績指標穩健增長。全年實現綜合收入人民幣67.8億元,按年增長15.5%,實現淨利潤人民幣817.7百萬元,按年增長124.1%。實現每股股東應佔盈利人民幣0.485元,其中每股核心股東應佔溢利人民幣0.484元。本公司董事會(「董事會」)決議宣派末期股息每股人民幣0.132元(折合每股港幣0.158元),全年派息率為37%。

On 9 December 2020, China Resources Mixc Lifestyle Services Limited (the "Company", and together with its subsidiaries referred to as the "Group") was successfully listed on the Main Board of The Stock Exchange of Hong Kong Limited (the "Stock Exchange"), being the third largest initial public offering (the "IPO") on the Stock Exchange in the year. The Group has maintained a leading P/E ratio in the industry since its listing, and was included as a constituent of Hang Seng Composite Index and Hang Seng Shanghai-Hong Kong Stock Connect Greater Bay Area Composite Index on 26 February 2021. I am pleased to present the annual business review and outlook of the Group for the year ended 31 December 2020 to the shareholders.

2020 was an extraordinary year. The outbreak of COVID-19 drew every effort together to fight the battle, and we won. China was the only major economy in the world recording a positive economic growth, with GDP hitting RMB100 trillion for the first time, a satisfied performance for the last year of the "13th Five-Year Plan". During the past five years, the real estate industry in China has gradually shifted its focus in the industrial value chain from development to operation. Along with the progress in urbanization and city development as well as upgrade of consumption and technology, China's property management and commercial operation service market experienced rapid growth.

In 2020, the Group arranged its works under the principle of "fighting against epidemic and ensuring to achieve performance targets" and implemented management measures of "cost reduction, service quality improvement and efficiency enhancement". The Group focused on both "fighting epidemic" and "production resumption" to realize stable growth in each core performance target. In 2020, the Group realized a consolidated revenue of RMB6.78 billion, an increase of 15.5% YoY and a net profit of RMB817.7 million, an increase of 124.1% YoY. The Group's earnings per share was RMB0.485, and core profit per share was RMB0.484. The board of directors (the "Board") of the Company has resolved to declare a final dividend of RMB0.132 (equivalent to HK\$0.158) per share, with an annual distribution rate of 37%.



主席報告 CHAIRMAN'S STATEMENT

This year, we witnessed the enormous strike caused by the epidemic to traditional commerce, as well as the strong resilience and momentum of traditional commerce after the epidemic condition stabilised. The Group further strengthened its position as a commercial operation leader with its solid comprehensive operation capability and anti-risk capability to turn crisis into opportunities. Our "MIXC" and "MIXONE" took the lead in resuming operations and guest visits, resulted a rapid rebounce from the second quarter with the annual retail sales exceeded RMB80 billion, with all performance indicators forerunning the market. In addition, the office building projects under operation have steadily improved their operating efficiency and rapidly enhanced the core indicators, which further strengthened our leading position in the commercial operation field. Affected by the epidemic, the number of shopping malls opened nationwide in 2020 hit a record low in the past three years. Nevertheless, the Group has newly opened five shopping malls against adversity, namely Chengdu MIXC Phase II, Ningbo MIXONE, Shenyang Changbai MIXONE, Hangzhou East Railway Station MIXONE and Chongzuo MIXONE. The opening rate, guest visits and retail sales on the opening day were all at the leading level in the respective local market. As of the end of 2020, the Group's shopping mall operation and property management services business covered 56 cities, of which 59 projects have been opened. Besides, office building operation and property management business covered 37 cities, of which 23 projects have been opened.

疫情中,本集團各地物業管理公司全面動員、迎 難而上,逾1.5萬名物業基層員工奮力堅守「防疫 最後一道防線」,積極配合政府防控疫情、保障復 工復產。抗擊疫情、守護業主的同時,本集團住 宅物業管理業務亦實現有質量的規模增長,第三 方客戶滿意度提升至88分,位列行業第一梯隊; 全年收入按年提升11.9%至人民幣38.8億元,其 中基礎物業管理服務毛利率大幅提升至12.3%, 社區增值服務收入同比大幅增長30.5%,佔住宅 物業管理服務業務收入比提升至10.0%。年內本 集團積極佈局城市空間運營、嘗試政企合作、進 軍產業園綜合服務領域,在深圳率先落地河道運 維管養項目,成為大灣區首家進入河道管理的物 業企業。此外,本集團亦與福州市鼓樓區成立合 資平台共同參與市政服務;成功競得西安、成都 等地高新企業產業園項目。截至二零二零年底, 本集團住宅及其他物業管理業務佈局79個城市, 合同面積142.9百萬平方米,在管面積突破106.6 百萬平方米。

本集團秉承央企責任擔當,始終踐行華潤集團「務實、專業、協同、奉獻」的企業精神。疫情期間協同母公司華潤置地,推動落實經營困難小微企業和個體工商戶租金減免,與租戶共克時艱;積極參與脱貧攻堅,利用數字化平台「一點萬象」嫁接內外部資源,助力貧困地區農產品銷售;不斷推進ESG系統化管理、推動能耗管理精細化、推行綠色空間,改進對客服務體驗。年內本集團在第三屆「北京責任展」中榮獲「責任新秀獎」。

Confronted with the epidemic, local property management companies of the Group have mobilized all staff to stand up and tackle the difficulties. Over 15,000 property management employees strived to be the "last line of defence against epidemics", actively cooperating with the government in preventing and controlling the epidemic, and ensuring work and production resumption. While fighting against the epidemic and guarding the property owners, the Group achieved quality and scale growth in residential property management business, achieving the satisfaction rate by third-party customers of 88 points, ranking top in the industry. The annual revenue increased by 11.9% to RMB3.88 billion, of which the gross profit margin of basic property management services significantly increased to 12.3%, and the revenue from community value-added services significantly increased by 30.5% year on year, contributed to 10.0% of the business revenue of the residential property management services segment. During the Year, the Group actively arranged for urban space operation, explored government-enterprise cooperation, entered into the comprehensive service field for industrial park, and took the lead in implementing the river operation and maintenance project in Shenzhen, becoming the first property management enterprise engaging in river management in the Greater Bay Area. In addition, the Group established a joint venture platform with the Gulou District in Fuzhou to jointly participate in municipal services, and successfully won contracts from the high-tech industrial parks in Xi'an and Chengdu. As of the end of 2020, the Group's residential and other non-commercial property management business covered 79 cities, with a contracted area of 142.9 million sq.m. and areas under management amounting to 106.6 million sq.m..

The Group adheres to the responsibility of central enterprises and always practices the corporate spirit of "pragmatism, professionalism, collaboration and dedication" of CR Group. During the epidemic period, we worked with the parent company CR Land to reduce or exempt the rent of small and micro businesses and individual businesses with operating difficulties and overcome difficulties with the tenants. We actively participated in poverty alleviation, and facilitated the sales of agricultural products from poverty-stricken areas by integrating internal and external resources on the digital platform "E-MIXC". Moreover, we promoted the systematic ESG management, refined energy management and green space, and continuously improved customer service experience. During the Year, the Group was authorized the "Award of New Responsible Enterprise" by the 3rd "Beijing Responsibility Exhibition".

主席報告 CHAIRMAN'S STATEMENT

展望「十四五」,本集團將緊扣國家發展戰略、捕 捉大消費和服務升級趨勢、把握行業整合機遇, 堅持「城市品質生活服務平台」的戰略定位,圍繞 「空間、客戶、資源 | 的自身禀賦,著力構建物業 管理、商業運營服務兩大主營業務與大會員生態 體系一體化發展的「2+1」業務模式。堅持物業管 理多業態佈局、商業運營服務賽道聚焦的規模拓 展策略;通過推行業務標準化、優化激勵機制、 數智科技賦能等舉措,大力提升公司運營及管理 效率;物業管理發力社區增值服務、商業運營服 務探索諮詢服務和消費投資等新業務機會,實現 創新增收;就會員管理而言,我們將經營建立一 體化跨業態大會員體系,整合會員信息、會員權 益及會員價值; 聚力塑造投資、運營、科技、組 織、品牌五大關鍵能力,打造輕資產輸出第一品 牌,成為城市生態服務和人們美好生活的締造者, 實現物業管理進入行業第一梯隊、商業運營服務 保持行業第一的發展目標。

Looking forward to the "14th Five-Year Plan", the Group will, by closely following the national development strategy, capturing the trend of consumer product and service upgrade and seizing the opportunity of industry integration, adhere to the strategic positioning of "urban quality-life service platform", and endeavor to build the "2+1" business model that integrates two major businesses, i.e. property management and commercial operation services, with the major membership ecosystem based on the Group's own endowment and differentiated business model of "space, customer and resource". The Group will adhere to the scale expansion strategy of diversified business planning of property management and focusing on the commercial operation services sector. It will adopt measures such as business standardization, optimization of incentive mechanism and empowerment of digital intelligence to make great efforts to improve its operation and management efficiency. As for property management, it will vigorously expand community value-added services. In terms of commercial operation services, it will explore new business opportunities for consulting services and consumption investment to increase income through innovation. For membership management, we will establish a one-stop membership system through cross-business model, which integrates member information, rights and member value. We will also focus on building the five key capabilities in investment, operation, science and technology. organization and brand, building a first-class brand in asset-light output model, and become the creator of urban ecological services and people's happy life. In this way, it will realize the development goal in becoming the first echelon of the property management industry, and maintaining our first position in the commercial operation service industry.

2021 marks the start of the 14th Five-Year Plan period, a crucial starting year for China to embark on a new journey toward the goal of building a modern socialist country in all round way after finishing the building of a moderately prosperous society in all respects and achieving the first Centenary Goal, and also the first complete financial year of the Group after listing. The new starting point means new challenges, which also brings new opportunities. The property management industry is in the primary stage of market-oriented development, and the next decade marks a golden period for development. At the same time, the asset-light output model market for commercial operation services is still in the development window period. The Group will firmly grasp this important strategic opportunity by actively identifying policy benefits and seizing market opportunities. The Group will expand commercial projects through multiple channels and improve our business location planning. It will also break-through the dependence on the traditional expansion paths, and take multiple measures to expand the property management scale. It will implement classification of commercial projects and implement different management policies to improve overall operational efficiency and consolidate our leading position in the industry. The Group will take a number of measures, such as improving the gross profit margin of basic property management service, providing value-added services for property owners, to achieve higher returns for shareholders and create more value for employees in return for their trust and commitment.

最後,本人謹代表董事會,向一直以來關注支持 本集團發展的股東、客戶及社會各界致以衷心感 謝! Last but not least, on behalf of the Board, I would like to extend my heartfelt thanks to the shareholders, customers and all sectors of the society who have been paying close attention to and supporting the development of the Group.



業務回顧

本集團分為兩大業務板塊:(i)住宅物業管理服務; (ii)商業運營及物業管理服務。

住宅物業管理服務:本集團為住宅物業以及公用 設施(如體育館、公園和工業園)等若干其他非商 業物業提供管理服務,為生活在社區內的家庭和 住戶引入滿足他們生活場景所需要的各種服務。 本集團的住宅物業管理服務內容可劃分為以下各 項:

- 物業管理服務:包括為(i)物業的物業開發商 在交付物業前及(ii)已售及已交付物業的業 主、業主委員會或住戶提供的秩序維護、清 潔及綠化、維修及養護等服務;
- 針對物業開發商的增值服務:包括顧問、前期等備及交付前營銷配合服務;及
- 社區增值服務:包括小區生活服務及經紀及 資產服務。

商業運營及物業管理服務:本集團管理的商業物業包括購物中心以及寫字樓物業。

購物中心方面,本集團提供:

- 商業運營服務,包括開業前管理及運營管理 服務;
- 物業管理及其他服務,主要包括秩序維護、 清潔及綠化、維修及養護及其他增值服務; 及
- 商業分租服務,本集團從業主承接若干優質 購物中心,分租予零售店及超市等租戶。

BUSINESS REVIEW

The Group's business is divided into two main segments: (i) residential property management services; (ii) commercial operational and property management services.

Residential property management services: The Group provides management services for residential properties and other non-commercial properties comprising public facilities such as stadiums, parks and industrial parks, and brings various services to families and residents in the communities to meet their living needs. Our residential property management services can be categorized as follows:

- Property management services, including security, cleaning and greening, as well as repair and maintenance services to (i) property developers for properties prior to their delivery, and (ii) property owners, property owners' associations or residents for properties sold and delivered;
- Value-added services to property developers, including consultancy, preliminary preparation, and pre-delivery marketing services; and
- Community value-added services, including community living services, and brokerage and asset services.

Commercial operational and property management services: commercial properties under our management include shopping malls and office buildings.

For shopping malls, the Group provide:

- Commercial operational services, including pre-opening management and operation management services;
- Property management and other services, principally including security, cleaning and greening, repair and maintenance, as well as other value-added services; and
- Commercial subleasing services, where the Group lease certain quality shopping malls from their owners and sublease to tenants such as retail stores and supermarkets.

寫字樓方面,本集團提供:

- 商業運營服務,包括招商服務、資產管理與 運營服務及開業籌備服務;及
- 物業管理及其他服務,主要包括秩序維護、 清潔及綠化、維修及養護及其他增值服務。

下表載列所示日期按照業務分部及服務類別劃分的收入詳情:

For office buildings, the Group provide:

- Commercial operational services, including tenant sourcing, asset management and operational services, and opening preparation services; and
- Property management and other services, principally including security, cleaning and greening, repair and maintenance, as well as other value-added services.

The table below sets forth details of revenue by business segment and type of services as of the dates indicated:

於十二月三十一日 As of 31 December.

		AS OF 3 F December,			
		2020 (人民幣千元) (RMB'000)	%	2019 (人民幣千元) (RMB'000)	%
住宅物業管理服務	Residential property management services				
物業管理服務	Property management services	2,922,639	43.1	2,667,177	45.5
針對開發商的增值服務	Value-added services to property developers	573,322	8.5	507,234	8.6
社區增值服務	Community value-added services	387,858	5.7	297,157	5.1
小計	Subtotal	3,883,819	57.3	3,471,568	59.2
商業運營及物業管理服務	Commercial operational and property management services				
購物中心	Shopping malls	1,811,699	26.7	1,558,307	26.6
寫字樓	Office buildings	1,083,393	16.0	838,228	14.2
/ \ 青十	Subtotal	2,895,092	42.7	2,396,535	40.8
合計	Total	6,778,911	100.0	5,868,103	100.0



住宅物業管理服務

物業管理服務

截至二零二零年十二月三十一日止年度內,本集團來自物業管理服務的收入為人民幣2,922.6百萬元,較去年同期增長9.6%,佔總收入43.1%。截至二零二零年十二月三十一日止,在管住宅及其他非商業物業項目數553個,較上年新增83個,在管總建築面積為106.6百萬平方米,較上年增加14.5百萬平方米。年內,本集團住宅物業管理費整體收繳率為93.1%,較上年提高0.6個百分點。

下表載列所示日期住宅及其他非商業物業的合同 建築面積及在管建築面積的詳情:

RESIDENTIAL PROPERTY MANAGEMENT SERVICES

PROPERTY MANAGEMENT SERVICES

During the year ended 31 December 2020, the Group's revenue from property management services amounted to RMB2,922.6 million, representing an increase of 9.6% as compared with the corresponding period of last year, and accounting for 43.1% of our total revenue. As of 31 December 2020, there were 553 managed residential and other non-commercial properties, an increase of 83 over the last year, with an aggregate GFA under management of 106.6 million sq.m., representing an increase of 14.5 million sq.m. over the previous year. During the Year, the Group's overall property management fee collection rate was 93.1%, an increase of 0.6 percentage points over the previous year.

The table below sets forth details of our contracted GFA and GFA under management of residential and other non-commercial properties as of the dates indicated:

於十二月三十一日 As of 31 December,

		2020	2019
合同建築面積(千平方米)	Contracted GFA (sq.m. in thousands)	142,922	118,089
合同建築面積的項目數目	Number of projects for contracted GFA	854	713
在管建築面積(千平方米)	GFA under management (sq.m. in thousands)	106,563	92,085
在管建築面積的項目數目	Number of projects for GFA under management	553	470

下表載列以物業開發商類別劃分的於所示日期在 管住宅物業數目、在管總建築面積明細,以及於 所示期間來自物業管理服務的收益明細: The table below sets forth a breakdown of the number of residential properties under management, the aggregate GFA under management as of the dates indicated, and revenue generated from property management services by type of property developer for the periods indicated:

於十二月三十一日 As of 31 December

		2020			2019	
	在管建築面積 GFA under	項目數目 Number of	收益	在管建築面積 GFA under	項目數目 Number of	收益
	management (千平方米) (sq.m.in	projects	Revenue (人民幣千元)	management (千平方米) (sq.m.in	projects	Revenue (人民幣千元)
	thousands)		(RMB'000)	thousands)		(RMB'000)
華潤置地 CR Land	81,355	416	2,383,495	72,948	369	2,223,124
華潤集團與 CR Group and third-party 第三方開發商 developers	25,208	137	539,144	19,137	101	444,053
總計 Total	106,563	553	2,922,639	92,085	470	2,667,177

針對物業開發商的增值服務

截至二零二零年十二月三十一日止年度內,本集 團來自物業開發商的增值服務收入為人民幣573.3 百萬元,較去年同期增長13.0%,佔總收入 8.5%。收入增長主要由於本集團提供營銷配合服 務和前期籌備服務的交付前住宅項目數量增加。

社區增值服務

截至二零二零年十二月三十一日止年度內,本集 團來自社區的增值服務收入為人民幣387.9百萬 元,較去年同期增長30.5%,佔總收入5.7%。收 入增長主要由於住宅及其他非商業物業的在管物 業項目數量和在管建築面積增加,以及本集團開 展的住宅社區業務規模增加,線上團購平台數量 增加,客戶需求進一步得到滿足。

VALUE-ADDED SERVICES TO PROPERTY DEVELOPERS

During the year ended 31 December 2020, the Group recorded revenue generated from value-added services to property developers of RMB573.3 million, increased by 13.0% as compared with the corresponding period of last year, representing 8.5% of the total revenue. Such increase was mainly due to an increase in the number of pre-delivery residential projects for which marketing services and preliminary preparation services were provided by us.

COMMUNITY VALUE-ADDED SERVICES

During the year ended 31 December 2020, the Group recorded revenue generated from community value-added services of RMB387.9 million, increased by 30.5% as compared with the corresponding period of last year, representing 5.7% of the total revenue. Such increase was primarily driven by the growth in the number of our property projects under management and GFA under management of residential and other non-commercial properties, and meeting of evolving customer demand as a result of the increase in scale of the Group's residential communities business and the number of online group buying platforms.

商業運營及物業管理服務

購物中心

該分部84.3%的收益來自為購物中心提供商業運營服務及物業管理服務,其餘收益來自所提供的的商業分租服務。

下表載列所示日期購物中心商業運營服務及物業 管理服務的合同建築面積及開業項目建築面積詳 情:

COMMERCIAL OPERATIONAL AND PROPERTY MANAGEMENT SERVICES

SHOPPING MALLS

For the year ended 31 December 2020, the Group's revenue from the commercial operational and property management services to shopping malls amounted to RMB1,811.7 million, representing an increase of 16.3% as compared with the corresponding period of last year, and accounting for 26.7% of the total revenue. Historically, the Group's commercial operational services to shopping malls formed part of the CR Land's integrated commercial property development and investment business, and we provide commercial operational services to shopping malls as inter-departmental services, thus there were no additional charges on such services. From January 2020, the Group gradually separated the commercial operational services as an independent business segment and a profit driver, and began to recognize revenue from this business. As of 31 December 2020, the Group provided commercial operational services to 57 opened shopping mall projects with an aggregate GFA of 6.1 million sq.m., a vast majority of which were also using our property management services. In addition, we have two opened shopping mall subleasing projects as of 31 December 2020.

84.3% of the segment revenue was generated from the provision of commercial operational services and property management services to shopping malls, with the remaining revenue from the provision of commercial subleasing services.

The table below sets forth details of the contracted GFA and GFA of projects opened under commercial operational services and property management services for shopping malls as of the dates indicated:

於十二月	∃三十·	一日
As of 31	Decen	nber,

		2020	2019(1)
合同建築面積(千平方米)	Contracted GFA (sq.m. in thousands)	10,099	3,954
合同建築面積的項目數目	Number of projects for contracted GFA	99	31
已開業項目建築面積(千平方米)	GFA of projects opened (sq.m. in thousands)	6,126	5,483
已開業項目數目	Number of projects opened	57	50

- 1 二零一九年及以前,本集團為購物中心提供的商業運 營服務作為跨部門服務,是華潤置地綜合商業物業開 發及投資業務的一部分,並無另行收取費用。
- In and before 2019, the Group's commercial operational services to shopping malls, as inter-departmental services, formed part of the CR Land's integrated commercial property development and investment business, thus there were no additional charges on such services.

下表載列以物業開發商類別劃分的於所示日期提供商業運營服務的已開業購物中心數目、總建築面積明細,以及於所示期間來自商業運營服務及物業管理服務的收益明細:

The table below sets forth a breakdown of the number of opened shopping malls receiving commercial operational services and the aggregate GFA as of the dates indicated, and revenue generated from commercial operational services and property management services by type of property developer for the periods indicated:

於十二月三十一日 As of 31 December

		2020			2019(1)		
		在管建築面積 GFA under	項目數目 Number of	收益	在管建築面積 GFA under	項目數目 Number of	收益
		management (千平方米) (sq.m.in	projects	Revenue (人民幣千元)	management (千平方米) (sq.m.in	projects	Revenue (人民幣千元)
		thousands)		(RMB'000)	thousands)		(RMB'000)
華潤置地	CR Land	5,375	43	1,462,090	4,979	40	1,242,956
華潤集團與 第三方開發商	CR Group and third-party developers	751	14	65,080	504	10	13,579
/ / / / / / / / / / / / / / / / / / /	Total	6,126	57	1,527,170	5,483	50	1,256,535

寫字樓

截至二零二零年十二月三十一日止年度內,本集團來自寫字樓的商業運營及物業管理服務收入為人民幣1,083.4百萬元,較去年同期增長29.3%,佔總收入16.0%。從二零二零年七月起,本集團開始提供寫字樓的商業運營服務。截至二零二零年十二月三十一日止,本集團為23個寫字樓提供商業運營服務,總建築面積為1.5百萬平方米;為80個寫字樓提供物業管理服務,總建築面積為5.7百萬平方米。年內,本集團寫字樓物業管理費收繳率為97.6%,較上年提高3.3個百分點。

該分部94.8%的收益來自為寫字樓提供物業管理服務,其餘收益來自所提供的商業運營服務。

OFFICE BUILDINGS

During the year ended 31 December 2020, the Group's revenue from the commercial operation and property management services to office buildings was RMB1,083.4 million, representing an increase of 29.3% as compared with the corresponding period of last year, accounted for 16.0% of the total revenue. Since July 2020, the Group started to provide commercial operation services for office buildings. As of 31 December 2020, the Group provided commercial operation services for 23 offices with a total GFA of 1.5 million sq.m. and property management services for 80 offices with a total GFA of 5.7 million sq.m.. During the Year, our collection rate of property management fee from office building clients was 97.6%, representing an increase of 3.3 percentage points over the last year.

94.8% of the segment revenue was generated from the provision of property management services to office buildings, with the remaining revenue from the provision of commercial operational services.

¹ 二零一九年及以前,本集團為購物中心提供的商業運營服務作為跨部門服務,是華潤置地綜合商業物業開發及投資業務的一部分,並無另行收取費用。

In and before 2019, the Group's commercial operational services to shopping malls, as inter-departmental services, formed part of the CR Land's integrated commercial property development and investment business, thus there were no additional charges on such services.

下表載列於所示日期寫字樓項目的合同建築面積及在管建築面積詳情:

The table below sets forth the details of our contracted GFA and GFA under management of office building projects as of the dates indicated:

於十二月三十一日 As of 31 December,

		2020	2019 ⁽²⁾
商業運營服務	Commercial operational services		
合同建築面積(千平方米)	Contracted GFA (sq.m. in thousands)	1,771	不適用 N/A
合同建築面積的項目數目	Number of projects for contracted GFA	29	不適用 N/A
商業運營服務的建築面積 (千平方米)	GFA under commercial operational services (sq.m. in thousands)	1,481	不適用 N/A
商業運營服務的項目數目	Number of projects under commercial operational services	23	不適用 N/A
物業管理服務	Property management services		
合同建築面積(千平方米)	Contracted GFA (sq.m. in thousands)	7,341	5,862
合同建築面積的項目數目	Number of projects for contracted GFA	94	76
物業管理服務的建築面積 (千平方米)	GFA under property management services (sq.m. in thousands)	5,690	5,155
物業管理服務的項目數目	Number of projects under property management services	80	72

2

² 二零二零年六月及以前,本集團為寫字樓提供的商業 運營服務作為跨部門服務,是華潤置地綜合商業物業 開發及投資業務的一部分,並無另行收取費用。

In and before June 2020, the Group's commercial operational services to offices, as inter-departmental services, formed part of the CR Land's integrated commercial property development and investment business, thus there were no additional charges on such services.

下表載列以物業開發商類別劃分的於所示日期在 管寫字樓數目及在管總建築面積明細,以及於所 示期間來自商業運營服務及物業管理服務的收益 明細: The table below sets forth a breakdown of the number of office buildings under management, the aggregate GFA under management as of the dates indicated, and revenue generated from commercial operational services and property management services by type of property developer for the periods indicated:

於十二月三十一日 As of 31 December

		2020			2019(2)			
		在管建築面積 GFA under management (千平方米) (sq.m.in thousands)	項目數目 Number of projects	收益 Revenue (人民幣千元) (RMB'000)	在管建築面積 GFA under management (千平方米) (sq.m.in thousands)	項目數目 Number of projects	收益 Revenue (人民幣千元) (RMB'000)	
商業運營服務	Commercial operational services							
華潤置地	CR Land	1,150	19	48,309	不適用 N/A	不適用 N/A	不適用 N/A	
華潤集團與 第三方開發商	CR Group and third-party developers	331	4	8,568	不適用 N/A	不適用 N/A	不適用 N/A	
總計	Total	1,481	23	56,877	不適用 N/A	不適用 N/A	不適用 N/A	
物業管理服務	Property management service							
華潤置地	CR Land	4,957	65	834,672	4,450	60	681,802	
華潤集團與 第三方開發商	CR Group and third-party developers	733	15	191,844	705	12	156,426	
總計	Total	5,690	80	1,026,516	5,155	72	838,228	

² 二零二零年六月及以前,本集團為寫字樓提供的商業 運營服務作為跨部門服務,是華潤置地綜合商業物業 開發及投資業務的一部分,並無另行收取費用。

In and before June 2020, the Group's commercial operational services to offices, as inter-departmental services, formed part of the CR Land's integrated commercial property development and investment business, thus there were no additional charges on such services.

未來展望

加速擴大公司的規模,鞏固公司的領先市 場地位

本集團計劃通過選擇性收購具有互補優勢或是目標運營規模、盈利能力的物業管理及商業運營服務提供者,或與之建立股權合作。本集團亦計劃確定及選擇性收購運營中或在建優質購物中心的經營權,及通過與獨立第三方合作及加強推廣有策略地拓展業務。

本集團將繼續與華潤置地合作,贏得華潤置地開發或擁有的住宅物業及商業物業的新物業管理及商業運營服務合同,以穩定業務擴張。此外,本集團亦計劃承接華潤集團所擁有的其他類型物業(例如工業園及工廠)的管理服務委聘。

對公司的生態體系進行戰略投資

本集團計劃戰略投資於與集團業務具有協同效應 且經營專門業務(例如經紀、資產管理及新零售) 的全國型或區域型服務供應商,以建立服務提供 生態體系,提高客戶忠誠度。同時,本集團計劃 戰略投資於公司上下游產業鏈上的業務夥伴,提 高公司的盈利能力及拓寬客戶基礎。

OUTLOOK

ACCELERATE THE EXPANSION OF THE COMPANY AND STRENGTHEN ITS LEADING MARKET POSITION

The Group plans to selectively acquire, or establish joint ventures with, property management and commercial operational service providers with complementary strengths or with targeted operation scale and profitability. The Group also plans to identify and selectively acquire the rights to operate high-quality shopping malls, either in operation or under construction, and intends to strategically expand our business through collaboration with independent third parties and increasing our marketing efforts.

The Group will continue to work with CR Land to win new engagements of property management and commercial operational services for residential properties and commercial properties developed or owned by CR Land for a stable expansion of our business. In addition, the Group also plans to undertake management service engagements relating to other types of properties owned by CR Group, such as industrial parks and factories.

PURSUE STRATEGIC INVESTMENTS IN THE COMPANY'S ECOSYSTEM

The Group plans to pursue strategic investments in national or regional service providers with specialized businesses that are synergistic with our business, such as brokerage, asset management and new retail, to build an ecosystem of service offerings that promotes customer loyalty. Meanwhile, the Group plans to pursue strategic investments in business partners located upstream and downstream in the Company's industry chain to enhance the Company's profitability and broaden our customer base.

進一步強化會員體系

繼續投資科技能力

本集團計劃推進「產品+、客戶+、員工+、運營+」的數字化舉措,實現全業態的即時線上運營與協同效應,從而提高運營效率;集團將繼續研發智能技術解決方案,支持業務運營管理及提高客戶體驗;對商業運營、物業管理及城市管理相關的科技公司進行戰略投資,該等公司主要位於一二線城市、大灣區、長三角及京津冀城市群;持續升級「一點萬象」、「悦家」及「Officeasy」應用程序等數字化服務平台的功能及能力,為用戶創造獨特體驗。

加強公司與華潤集團及華潤置地的協同效應

本集團將繼續擴大與華潤集團及華潤置地的合作,將彼等現有及新增的業務與企業引入成為公司所管理商業物業的主力租戶。本集團計劃把握來自華潤集團及華潤置地的新業務機會,幫助公司拓寬至新的物業領域,鞏固公司的平台。本集團致力將華潤集團及華潤置地旗下更多服務及資源引入公司所管理的物業,借此為客戶帶來價值,同時幫助華潤集團及華潤置地發展。

FURTHER STRENGTHEN OUR MEMBERSHIP PROGRAMS

The Group intends to further integrate residential communities, shopping malls and office buildings under our management to create more business opportunities. We plan to promote the membership system to attract third-party merchants and further develop our platform and ecosystem through creating value and growth opportunities, and continue to enhance the functionality of our membership programs to capture members' interest in our products and services offered under the membership programs, enhance their loyalty and further attract new users to our ecosystem in an efficient manner. We will also consolidate our membership programs, which allows the Company to fully understand the needs of users, optimize interaction among different property types, enhance joint marketing initiatives and improve customers' cross-platform experience, and actively promote corporate brand, enhance our brand image and customer loyalty through the Company's membership programs.

CONTINUE TO INVEST IN TECHNOLOGY CAPABILITIES

The Group will promote our digitization initiatives of "Product+, Customer+, Employee+, Operation+" for real-time online operations and synergies among all property types to enhance operational efficiency. The Group continues our research and development of smart technology solutions to support business operation and management and improve customer experience, pursue strategic investments in technology companies relating to commercial operation, property management and urban management, with a geographic focus on first and second tier cities, the Greater Bay Area, the Yangtze River Delta and the Beijing-Tianjin-Hebei Region, and continues to upgrade the functionality and capability of our digitized service platforms, such as "E-MIXC," "JOY LIFE" and "Officeasy" apps, to create a unique experience for our users.

STRENGTHEN THE COMPANY'S SYNERGIES WITH CR GROUP AND CR LAND

The Group will continue to increase the cooperation with CR Group and CR Land and attract their existing and new businesses and enterprises to be anchor tenants of our managed commercial properties. The Group plans to seize new business opportunities from CR Group and CR Land to help it expand into new property segments and strengthen its platform. The Group strives to introduce more of CR Group and CR Land's services and resources to its managed properties, which will bring value to its customers and support the growth of CR Group and CR Land.

通過招募、培訓及獎勵,增強人力資源

本集團計劃以具市場競爭力的薪酬待遇及良好的公司文化與聲譽吸引人才,定期組織由資深員工及外聘顧問舉辦的培訓。本集團亦繼續加強薪酬計劃及制定員工激勵機制,以挽留和激勵優秀員工。此外,本集團計劃通過宣傳企業文化,提升員工的職業自豪感、使命感及專業精神。

財務回顧

收益

本集團收入主要來自兩大業務板塊:(i)住宅物業管理服務及(ii)商業運營及物業管理服務。

截至二零二零年十二月三十一日止年度內,本集團收入為人民幣6,778.9百萬元,較去年同期增長15.5%,主要由於本集團管理的住宅物業建築面積增加,以及本集團自二零二零年一月起就向購物中心提供的商業運營服務進行收費,以及自二零二零年七月起就向寫字樓提供的商業運營服務進行收費。

銷售成本

本集團銷售成本主要包括:(i)員工成本;(ii)分包成本;(iii)能源費;(iv)公用區域設施成本;及(v)辦公室及相關開支。

截至二零二零年十二月三十一日止年度,本集團銷售成本為人民幣4,951.9百萬元,較去年同期增長0.5%,主要由於二零二零年COVID-19疫情的緣故,集團獲得了來自地方政府的社保費用減免,從而部分抵銷了員工成本的上升,以及集團有效的成本費用控制,使得整體銷售成本增加幅度較小。

ENHANCE THE HUMAN RESOURCES THROUGH RECRUITMENT, TRAINING AND MOTIVATION

The Group plans to attract talents with its competitive remuneration packages and excellent corporate culture and reputation, and organizes regular training provided by senior employees and external consultants. The Group also continues to refine its remuneration scheme and formulate employee incentive mechanism to retain and motivate outstanding employees. In addition, the Group plans to enhance the sense of pride, mission and professionalism of its employees through the promotion of corporate culture.

FINANCIAL REVIEW

REVENUE

The Group's revenue is mainly generated from two business segments: (i) residential property management services and (ii) commercial operational and property management services.

During the year ended 31 December 2020, the Group's revenue amounted to RMB6,778.9 million, representing an increase of 15.5% as compared with the corresponding period of last year. Such increase was primarily due to the increase in the GFA of residential property under our management, and that the Group began to charge for the commercial operational services provided to shopping malls since January 2020, as well as commencement of commercial operational services provided to office buildings since July 2020.

COST OF SALES

The Group's cost of sales mainly comprises (i) staff costs, (ii) subcontracting costs, (iii) utilities costs, (iv) common area facility costs, and (v) office and related expenses.

During the year ended 31 December 2020, the Group's cost of sales amounted to RMB4,951.9 million, representing an increase of 0.5% as compared with the corresponding period of last year. Such increase was primarily due to the fact that we received relief of social insurance fees relating to the COVID-19 pandemic in 2020 from local governments, which partially offset the increase in staff costs. Besides, the Group's effective cost control mitigated the increase in cost of sales as a whole.

毛利及毛利率

截至二零二零年十二月三十一日止年度,本集團毛利為人民幣1,827.0百萬元,較去年同期增長93.9%;毛利率為27.0%,較去年同期增長10.9個百分點。

下表載列所示日期按業務分部劃分的毛利及毛利率詳情:

GROSS PROFIT AND GROSS PROFIT MARGIN

During the year ended 31 December 2020, the gross profit of the Group amounted to RMB1,827.0 million and the gross profit margin was 27.0%, representing a YoY increase of 93.9% and 10.9 percentage points respectively.

The table below sets forth details of the gross profit and gross profit margin by segment as of the dates indicated:

截至十二月三十日止年度 For the year ended 31 December,

	_	- Tor the year chaca 51 becomber,			
	_	2020		2019	
		毛利	毛利率 Gross profit	毛利	毛利率 Gross profit
		Gross profit 人民幣千元	margin	Gross profit 人民幣千元	margin
住宅物業管理服務	Residential property management services	RMB'000	%	RMB'000	%
物業管理服務	Property management services	359,408	12.3	219,250	8.2
針對物業開發商的增值服務	Value-added services to property developers	134,465	23.5	102,247	20.2
社區增值服務	Community value-added services	123,506	31.8	98,702	33.2
/ \	Subtotal	617,379	15.9	420,199	12.1
商業運營及物業管理服務	Commercial operational and property management services				
購物中心	Shopping malls	884,975	48.8	316,332	20.3
寫字樓	Office buildings	324,679	30.0	205,775	24.5
小計	Subtotal	1,209,654	41.8	522,107	21.8
合計	Total	1,827,033	27.0	942,306	16.1

管理層討論與分析

MANAGEMENT DISCUSSION AND ANALYSIS

截至二零二零年十二月三十一日止年度,住宅物業管理服務毛利率為15.9%,較去年同期增長3.8個百分點,主要由於二零二零年高物業費率項目數目增加、獲得疫情期間社保費用減免以及有效的成本控制。

截至二零二零年十二月三十一日止年度,商業運營及物業管理服務毛利率為41.8%,較去年同期增長20個百分點,主要由於本集團自二零二零年一月起開始就所提供的購物中心商業運營服務進行收費,自二零二零年七月起就所提供的寫字樓商業運營服務進行收費,商業運營服務毛利率相對較高,以及自二零二零年下半年開始,購物中心物業管理服務的收入模式由包幹制改為酬金制。

其他收入及收益

截至二零二零年十二月三十一日止年度,本集團其他收入及收益為人民幣180.4百萬元,較去年同期增長133.7%,主要由於本年匯兑收益以及收到的一次性拆遷補償款所致。

市場推廣開支

截至二零二零年十二月三十一日止年度,本集團市場推廣開支為人民幣50.3百萬元,較去年同期下降29.5%,主要由於受二零二零年COVID-19疫情影響,分租項目於二零二零年上半年部分月份暫停,因而開展的市場推廣活動有所減少。

行政開支

截至二零二零年十二月三十一日止年度,本集團 行政開支為人民幣747.1百萬元,較去年同期增長 72.9%,主要由於行政人員數量隨著業務開展而 同步增加,導致行政人員員工成本以及其他行政 辦公費用增加。 During the year ended 31 December 2020, the gross profit margin of residential property management services was 15.9%, with YoY growth of 3.8 percentage points. The increase was mainly due to the increase in the number of projects with higher property management fee, the relief of social insurance fees during the epidemic period, and the effective cost control in 2020.

During the year ended 31 December 2020, the gross profit margin of commercial operational and property management services was 41.8%, with YoY growth of 20 percentage points. The increase was mainly due to commencement by the Group to charge for the shopping mall commercial operational services provided since January 2020, and also for the office building commercial operational services provided since July 2020, recording a relatively high gross profit margin of commercial operation services. Meanwhile, we switched from a lump sum basis revenue model to a commission basis revenue model for property management services to shopping malls from the second half 2020.

OTHER INCOME AND GAINS

For the year ended 31 December 2020, the Group recorded other income and gains of RMB180.4 million, representing an increase of 133.7% as compared with the corresponding period of last year, which was mainly attributable to exchange gains and one-off compensation for the demolition during the year.

MARKETING EXPENSES

For the year ended 31 December 2020, our marketing expenses was RMB50.3 million, representing a decrease of 29.5% as compared with the corresponding period of last year, which was mainly due to the suspension of subleasing projects for certain months in the first half of 2020 due to the COVID-19 pandemic in 2020, and hence we carried out fewer marketing activities.

ADMINISTRATIVE EXPENSES

For the year ended 31 December 2020, our administrative expenses was RMB747.1 million, representing an increase of 72.9% as compared with the corresponding period of last year, which was primarily attributable to increased administrative staff costs and other office and equipment related expenses, mainly as a result of the increased number of administrative personnel in line with our business expansion.

所得税

截至二零二零年十二月三十一日止年度,本集團 實際所得税率為27.9%,較去年同期增長1.4個百 分點,主要由於向境外分紅預提所得税導致所得 税費用增加所致。

年內溢利

截至二零二零年十二月三十一日止年度,本集團的淨利潤為人民幣817.7百萬元,較去年同期增長124.1%。

流動資金及資本資源

截至二零二零年十二月三十一日止,本集團銀行存款和現金總額(包括受限制銀行存款)主要以人民幣持有及為人民幣10,679.4百萬元,較去年同期人民幣1,329.8百萬元大幅增加,主要由於首次公開發售募集所得款項及經營活動現金流增加。

截至二零二零年十二月三十一日止,本集團借貸 為港幣620.0百萬元(折合人民幣521.8百萬元), 而定息借貸為零。該等借貸主要用於支付上市前 收購歡樂頌香港的收購對價。

資產負債率

截至二零二零年十二月三十一日止,本集團資產 負債率為34.7%,較去年同期85.5%降低50.8個 百分點,主要由於首次公開發售募集現金增加導 致資產總額增加。資產負債率乃按總負債除以總 資產計算。

重大投資、重大收購及出售

截至二零二零年十二月三十一日止年度內,除本 集團成員公司上市前所執行之改組及重組外,本 集團並無重大收購、出售、重要投資及重大投資 之未來計劃。

INCOME TAX

For the year ended 31 December 2020, the Group's effective income tax rate was 27.9%, increased by 1.4 percentage points as compared with the corresponding period of last year, mainly due to the increase of income tax expense resulting from withholding income tax for offshore dividends.

PROFIT FOR THE YEAR

For the year ended 31 December 2020, the Group's net profit was RMB817.7 million, increased by 124.1% as compared with the corresponding period of last year.

LIQUIDITY AND CAPITAL RESOURCES

As of 31 December 2020, the Group's total bank deposits and cash (including restricted bank deposits) are mainly held in RMB and amounted to RMB10,679.4 million, a significant increase as compared with RMB1,329.8 million of the corresponding period of last year, mainly due to the proceeds raised from IPO and the increase of cash flow from operating activities.

As of 31 December 2020, the Group's borrowings were HK\$620.0 million (equivalent to RMB521.8 million) and fixed interest rate borrowings amounted to nil. The borrowings were mainly used for the payment of the consideration of acquisition of Huan Le Song (Hong Kong) prior to the Listing.

DEBT-TO-ASSET RATIO

As of 31 December 2020, the Group's debt to asset ratio was 34.7%, representing a decrease of 50.8 percentage points. as compared with that of 85.5% as of the corresponding period of last year, mainly due to the increase in total assets as a result of the increase in cash raised from the IPO. The debt to asset ratio was calculated by total liabilities divided by total assets.

SIGNIFICANT INVESTMENTS, MATERIAL ACQUISITIONS AND DISPOSALS

For the year ended 31 December 2020, apart from the restructuring and reorganization of Group members performed prior to the Listing, the Group had no material acquisitions, disposals, significant investments and future plans of material investments.

上市所得款項

本集團股份於二零二零年十二月九日於聯交所成功上市,經扣除承銷費用及相關開支,上市所得款項總額約為人民幣11,600.4百萬元。

誠如本集團日期為二零二零年十一月二十五日的 招股章程(「招股章程」)所述,本集團擬將所得款 項的下述金額用作下述用途:

- 約60%用於擴大物業管理和商業運營業務 的戰略投資和收購。
- 約15%用於提供增值服務和本行業上下游 產業鏈的戰略性投資。
- 約15%用於投資信息技術系統和智能化社區。
- 約10%用於運營資金及一般公司用途。

截至二零二零年十二月三十一日止,所有上市所得款項未獲使用,現時以銀行存款方式持有人民幣7,753.7百萬元,以結構性銀行存款方式持有人民幣3,846.7百萬元,並擬以招股章程內所載之分配方式使用。

PROCEEDS OF THE LISTING

The shares of the Group were successfully listed on the Stock Exchange on 9 December 2020, while total proceeds of the listing amounted to approximately RMB11,600.4 million after deducting the underwriting fees and relevant expenses.

As set out in the prospectus of the Group dated 25 November 2020 (the "Prospectus"), the Group intends to use the proceeds for the purposes and in the amounts set forth below:

- approximately 60% will be used to make strategic investments and acquisitions to expand our property management and commercial operational businesses.
- approximately 15% will be used to pursue strategic investment in providers of value-added services and across the upstream and downstream supply chain of our industry.
- approximately 15% will be used to invest in information technology systems and smart communities.
- approximately 10% will be used as working capital and for general corporate uses.

As at 31 December 2020, all of the proceeds of the Listing remained unutilized and are currently held in the form of bank deposits of RMB7,753.7 million and structured bank deposits of RMB3,846.7 million and are intended to be used in the manner set out in the Prospectus.

持作投資物業

截至二零二零年十二月三十一日止年度,我們的 其中一處物業深圳布吉萬象匯根據香港財務報告 準則第16號於合併財務狀況表確認為投資物業, 而根據聯交所證券上市規則(「上市規則」) 14.04(9)條,該投資物業的相關百分比率超 5%。深圳布吉萬象匯位於中華人民共和國廣東 深圳市龍崗區布吉街道翔鴿路2號。其現時用作 商業分租服務並以長期租賃持有。在租賃合局 效期內,除發生不可抗力事件及本集團拖欠租金、 違規經營、破壞建築物等極端情形,出租方無權 單方終止合同。

或然負債

截至二零二零年十二月三十一日止,本集團無重 大或然負債(二零一九年十二月三十一日:無)。

資產抵押

截至二零二零年十二月三十一日止,本集團無抵押資產(二零一九年十二月三十一日:無)。

外匯風險

由於本集團業務主要於中國進行,我們主要採用人民幣作為結算貨幣。截至二零二零年十二月三十一日止,非人民幣資產及負債主要為現金港幣374.0百萬元、20,400美元及銀行借款港幣620.0百萬元。管理層認為這便存在自然對沖機制,人民幣匯率波動不會對本集團財務狀況帶來顯著影響。同時,本集團對外匯風險敞口實施動態監控並將根據市場環境的變化進行必要調整。

PROPERTY HELD FOR INVESTMENT

For the year ended 31 December 2020, one of our properties, Shenzhen Buji MIXONE was recognized as an investment property in our consolidated statements of financial position under HKFRS 16, and the percentage ratio of such investment property exceeds 5% pursuant to Rule 14.04(9) of the Rules Governing the Listing of Securities on the Stock Exchange (the "Listing Rules"). Shenzhen Buji MIXONE is investment property located at No. 2 Xiangge Road, Buji Area, Longgang District, Shenzhen, Guangdong Province, The People's Republic of China. It is currently used for commercial subleasing services and is held on long-term lease. During the effective term of the lease contract, the lessor has no right to unilaterally terminate the contract except for force majeure events and extreme conditions such as the Group's rental payments are in arrears, non-compliance with regulations and damage to the buildings.

CONTINGENT LIABILITIES

As of 31 December 2020, the Group has no material contingent liabilities (as of 31 December 2019: nil).

PLEDGE OF ASSETS

As of 31 December 2020, the Group had no pledge of assets (as of 31 December 2019: nil).

FOREIGN CURRENCY RISK

As the Group's business is mainly conducted in the PRC, we mainly take RMB as the settlement currency. As of 31 December 2020, non-RMB assets and liabilities mainly included the cash of HK\$374.0 million, US\$20,400, and the bank borrowings of HK\$620.0 million. The management believed that no significant impact was caused by the fluctuation of RMB exchange rate on the Group's financial position as there is a natural hedging mechanism. Meanwhile, the Group dynamically monitored the foreign exchange exposure and made necessary adjustments in accordance with the change in market environment.

期後事項

截至二零二零年十二月三十一日止年度後至本報告日,本集團並無對集團表現及價值產生重大影響的重大期後事項發生。

顧員及薪酬政策

截至二零二零年十二月三十一日止,本集團在中國內地和香港僱用了27,077名全職員工。本集團根據員工的業績表現、工作經驗和市場工資水平來決定員工的薪酬。此外,酌情給予績效獎金,其他員工福利包括公積金、保險與醫療計劃。

SUBSEQUENT EVENT

After the year ended 31 December 2020 and up to the date of this report, the Group had no significant subsequent events occurred which have material impact on the performance and the value of the Group.

EMPLOYEE AND COMPENSATION POLICY

As of 31 December 2020, the Group had 27,077 full time employees in Mainland China and Hong Kong. The Group remunerates its employees based on their performance, working experience and market salary levels. In addition, performance bonus is granted on a discretionary basis. Other employee benefits include provident fund, insurance and medical coverage.

董事及高層管理人員簡歷 BIOGRAPHICAL DETAILS OF DIRECTORS AND SENIOR MANAGEMENT

董事

執行董事

喻霖康先生,49歳

自二零二零年七月起擔任本公司董事並於二零二零年八月獲委任為本公司執行董事兼總裁。喻先生擁有約28年地產投資、商業運營及企業管理經驗。

喻先生於一九九二年八月至一九九六年九月任職 北京華潤飯店,並先後擔任餐飲部副經理及經理。 彼其後於一九九六年九月至二零零零年十二月任 職隆地企業有限公司,並先後擔任投資管理部主任、副經理及經理。於二零零年十二月至二零零三年六月,喻先生擔任深圳對外貿易中心助理總經理,並於二零零二年一月至二零零三年六月同時擔任深圳市木棉花酒店有限公司董事長、總經理。於二零零三年六月至二零零四年十一月,彼為木棉花酒店有限公司副總經理。

DIRECTORS

EXECUTIVE DIRECTORS

Mr. YU Linkang, aged 49

has been our Director since July 2020 and was appointed as an executive Director and the president of the Company in August 2020. Mr. Yu has approximately 28 years of experience in real estate investment, commercial operation and corporate management.

Mr. Yu worked in China Resources Hotel in Beijing (北京華潤飯店) from August 1992 to September 1996, where he successively served as the deputy manager and manager of the food and beverage department. He worked in Longdation Enterprises Limited (隆地企業有限公司) from September 1996 to December 2000, where he successively served as the supervisor, deputy manager and manager of the investment management department. Mr. Yu served as the assistant general manager of Shenzhen Foreign Trade Center (深圳對外貿易中心) from December 2000 to June 2003, the chairman and general manager of Shenzhen Hotel Kapok Co., Ltd. (深圳市木棉花酒店有限公司) from January 2002 to June 2003, and the deputy general manager of Hotel Kapok Co., Ltd. (木棉花酒店有限公司) from June 2003 to November 2004.



董事及高層管理人員簡歷

BIOGRAPHICAL DETAILS OF DIRECTORS AND SENIOR MANAGEMENT

喻先生於二零零四年十一月至二零一一年五月擔 任華潤深圳(由二零零五年十月起成為華潤置地的 附屬公司)副總經理,期間自二零零八年十二月至 二零一一年五月同時擔任華潤深圳灣發展有限公 司總經理。彼於二零一一年五月至二零一三年八 月擔任深圳區域副總經理。由二零一三年八月至 二零一六年七月,彼曾擔任商業地產總監、武漢 區域總經理以及華潤置地助理總裁。二零一六年 七月,彼獲委任為華潤置地副總裁,負責本集團 相關之業務,尤其是我們的商業運營服務業務。 喻先生自二零一八年十一月起,獲委任為華潤置 地高級副總裁,而彼並自二零二零年三月起兼任 物業總公司董事長,持續管理本集團整體營運及 業務。為重組之目的,喻先生於二零二零年八月 獲委任為本集團總裁,繼續領導及管理本集團業 務,並不再於華潤置地擔任職務。喻先生獲中國 商業地產行業年度獎項評委會頒發的二零一八年 及二零二零年商業地產領軍人物獎。

喻先生於一九九二年取得中國北京第二外國語學院酒店管理專業學士學位,及於二零零六年取得 美國俄亥俄州萊特州立大學工商管理碩士學位。 From November 2004 to May 2011, Mr. Yu served as the deputy general manager of China Resources Shenzhen (which has been a subsidiary of CR Land since October 2005), during which he concurrently served as the general manager of China Resources Shenzhen Bay Development Co., Ltd. (華潤深圳灣發展有限公司) from December 2008 to May 2011. He was the deputy general manager of Shenzhen region from May 2011 to August 2013. From August 2013 to July 2016, he served as the director for commercial real estate, general manager of Wuhan region as well as the assistant president of CR Land. In July 2016, he was appointed as the vice president of CR Land, managing our Group's business, in particular our commercial operational services business. Since November 2018 and March 2020, he has been respectively appointed as the senior vice president of CR Land and the chairman of its property management business, managing the overall operation and business of the Group. For the purpose of the Reorganization, Mr. Yu was appointed as the Group's president in August 2020 to continue leading the management of the Group and ceased his appointment at CR Land. He received the Commercial Real Estate Leader Award (商業地產領軍人物獎) granted by the China Commercial Real Estate Industry Annual Award Panel (中 國商業地產行業年度獎項評委會) for the year 2018 and 2020.

Mr. Yu obtained a bachelor's degree in hotel management from Beijing International Studies University in the PRC in 1992 and an MBA degree from Wright State University in Ohio, the United States in 2006.

王海民先生,51歳

於二零二零年八月獲委任為本公司執行董事兼副 總裁,富有地產及企業管理等方面的經驗。

王先生於一九九三年七月至二零零三年五月任職中國北方航空公司,歷任其大連分公司修建處預算員、大連航空賓館總經理、瀋陽北方航空場場實業有限公司董事及副總經理。彼於二零三年八月至二零一零年四月擔任南京衛子。 團旅遊發展公司副總經理。期間,王先生亦航空零實業有限公司副總經理。期間,王先生亦航空場上, 事後上述, 事後展公司副總經理。期間,王先生亦就是 事後展公司副總經理。期間,王先生亦就是 事後展公司,期間曾擔任副董事長、 電響業有限公司,期間曾擔任副董事為理 副總經理。由二零一二年一月至十月,彼曾經理 副總經理。由二零一二年十月至十月,彼曾經理。 以外,王先生也於二零一二年十月擔任審 除此以外,王先生也於二零一二年十月擔任審 同之司副總經理。

Mr. WANG Haimin, aged 51

was appointed as an executive Director and the vice president of the Company in August 2020. He has extensive experience in real estate and corporate management.

Mr. Wang worked in China Northern Airlines (中國北方航空公司) from July 1993 to May 2003, where he successively served as the budgeting officer of the construction department of the airline's Dalian branch, general manager of Dalian Aviation Hotel (大連航空賓 館), director and deputy general manager of Shenyang Northern Airlines Yangzi Industrial Co., Ltd. (瀋陽北方航空揚子實業有限公司). He joined the preparation group of China Southern Airlines Tourist Hotel (中國南方航空集團旅遊酒店) in May 2003 and served as the deputy general manager of China Southern Airlines Tourism Development Co., Ltd. (南航集團旅遊發展公司) from August 2003 to April 2010. In addition, Mr. Wang also worked in Northern Airlines Yangzi Industrial Co., Ltd. (北方航空楊子實業有限公司) from February 2007 to January 2012, during which he served as the vice chairman, director and deputy general manager. From January to October 2012, he served as the manager of the corporate management department of Northern branch of China Southern Airlines Company Limited (中國南方航空股份有限公司). In addition, Mr. Wang also served as the deputy general manager of Yuexiu Property Shenyang Co., Ltd. (瀋陽越秀地產有限公司) from October 2012 to October 2013.

Mr. Wang has joined CR Land since October 2013, which he has successively served as the deputy general manager of China Resources Land (Shenyang) Co., Ltd. (華潤置地(瀋陽)有限公司) of the Shenyang region from October 2013 to May 2015, and the general manager of the marketing management department of the Shenyang region from May 2015 to December 2016. From December 2016 onwards, Mr. Wang has been responsible for overseeing the Group's business and is in charge of primarily the property management business of our Group. He has assumed various roles including the general manager of the Dalian company of Northeast China Region from December 2016 to August 2019 as well as the assistant general manager of Northeast China Region from August 2017 to August 2019. He was the general manager of the operation management department of CR Land from August 2019 to August 2020. For the purpose of the Reorganization, Mr. Wang was appointed as the Group's vice president in August 2020 to continue managing the Group's business and ceased his appointment at CR Land.

董事及高層管理人員簡歷

BIOGRAPHICAL DETAILS OF DIRECTORS AND SENIOR MANAGEMENT

王先生分別於一九九三年及二零一零年取得中國 東北財經大學投資經濟管理專業經濟學學士學位 及國民經濟學博士學位。

魏小華女士,52歲

於二零二零年八月獲委任為本公司執行董事兼副 總裁,擁有地產及企業管理等方面的經驗。

魏女士於一九九八年五月至二零零三年九月任職愛立信(中國)有限公司市場經理。

魏女士於二零零三年九月至二零零五年六月任職 華潤深圳,擔任市場部副經理。魏女士其後於二 零零七年十月起曾在華潤置地擔任多個職位,包 括由二零零七年十月至二零一一年一月為華潤(瀋 陽)地產有限公司市場部總監、由二零一一年一月 至二零一三年二月擔任華潤(瀋陽)地產有限公司 助理總經理並兼任瀋陽華潤中心總經理、由二零 一三年二月至二零一五年二月擔任華潤(瀋陽)地 產有限公司副總經理,並兼任瀋陽區域商業地產 管理部總經理,及由二零一五年二月至二零一六 年十二月擔任北京區域商業地產管理部總經理。 魏女士自二零一六年十二月起,負責本集團商業 運營服務業務之管理等工作,其中包括由二零 一六年十二月至二零一七年九月為華北大區助理 總經理,由二零一七年九月至二零二零年三月擔 任商業地產事業部華北大區總經理。魏女士於二 零二零年三月至二零二零年八月擔任華潤置地商 業地產事業部總經理。為重組之目的,魏女士於 二零二零年八月獲委任為本集團副總裁,繼續領 導本集團之業務,並不再於華潤置地擔任職務。

魏女士於一九九一年年取得中國北京郵電大學科技英語專業工學學士學位,及於二零零一年取得中國清華大學工商管理專業碩士學位。

Mr. Wang obtained a bachelor's degree in economics (investment and economic management) and a doctoral degree in national economics from Dongbei University of Finance and Economics in the PRC in 1993 and 2010, respectively.

Ms. WEI Xiaohua, aged 52

was appointed as an executive Director and the vice president of the Company in August 2020. She has experience in real estate and corporate management.

Ms. Wei served as the marketing manager of Ericsson (China) Co., Ltd. (愛立信(中國)有限公司) from May 1998 to September 2003.

Ms. Wei joined China Resources Shenzhen in September 2003 and served as the deputy manager of the marketing department until June 2005. Since October 2007, Ms. Wei has held various positions in CR Land, including the marketing director of China Resources (Shenyang) Property Co., Ltd. (華潤(瀋陽)地產有限公司) from October 2007 to January 2011, assistant general manager of China Resources (Shenyang) Property Co., Ltd. (華潤(瀋陽)地產有限公司) and general manager of Shenyang China Resources Centre from January 2011 to February 2013, deputy general manager of China Resources (Shenyang) Property Co., Ltd. (華潤(瀋陽)地產有限公司), the general manager of the commercial real estate management department of Shenyang region from February 2013 to February 2015, as well as general manager of the commercial real estate management department of Beijing region from February 2015 to December 2016. From December 2016 onwards, Ms. Wei has been responsible for the management of the commercial operational services business of the Group where she has successively served as the assistant general manager of the North China Region from December 2016 to September 2017 as well as the general manager of the commercial real estate business division in North China Region from September 2017 to March 2020. In March 2020, Ms. Wei was appointed as the general manager of the commercial real estate business division of CR Land until August 2020. For the purpose of the Reorganization, Ms. Wei was appointed as the Group's vice president in August 2020 to continue managing the Group's business and ceased her appointment at CR Land.

Ms. Wei obtained a bachelor of engineering degree in technological English from the Beijing University of Posts and Telecommunications in the PRC in 1991. She obtained a Master of Business Administration from Tsinghua University in the PRC in 2001.

陽紅霞女士,42歳

於二零二零年八月獲委任為本公司執行董事、首 席財務官及財務部總經理,擁有財務、人力資源 以及運營管理的經驗。

陽女士自二零零四年十月碩士畢業後加入華潤置 地至今,由二零零四年七月至二零一零年七月歷 任華潤深圳財務部主任、助理經理、副經理,由 二零一零年七月至二零一六年十一月為深圳區域 財務部副經理、經理、副總經理。自二零一六年 十一月起,陽女士持續管理本集團,亦負責本集 團財務管理,其中她由二零一六年十一月至二零 一七年七月擔任華南大區財務部副總經理,負責 管理本集團在華南大區業務之財務管理等工作, 以及於二零一七年七月至二零二零年三月擔任華 南大區人事行政部總經理,包括負責本集團在華 南大區相關人事行政工作,其間由二零一八年六 月起至二零二零年八月亦擔任為華潤置地華南大 區助理總經理,管理本集團華南大區開發業務運 營工作。為重組之目的,陽女士於二零二零年八 月獲委任為本集團首席財務官,繼續領導本集團 之業務。

陽女士於二零零一年及二零零四年分別取得中國 廈門大學管理學院會計學學士及碩士學位,彼於 二零零三年獲得註冊會計師資格及自二零零六年 起獲得中級會計師職稱。

Ms. YANG Hongxia, aged 42

was appointed as an executive Director, the chief financial officer and the general manager of the finance department of the Company in August 2020. She has experience in finance, human resources and operation management.

Ms. Yang has joined CR Land since July 2004 after her master's graduation, where she has successively served as the supervisor, assistant manager and deputy manager of the finance department of China Resources Shenzhen from July 2004 to July 2010, deputy manager, manager and deputy general manager of the finance department of Shenzhen region from July 2010 to November 2016. From November 2016 onwards, Ms. Yang has been responsible for the management of the Group, and is in charge of the financial management of the Group, where she served as the deputy general manager of the finance department of South China Region from November 2016 to July 2017, as well as the general manager of the human resources administration department of South China region from July 2017 to March 2020, responsible for human resources and administration of our Group in South China Region, and she has also been the assistant general manager of South China Region of CR Land from June 2018 to August 2020, managing the operation of development property business of the Group in South China Region. For the purpose of the Reorganization, Ms. Yang was appointed as the Group's chief financial officer in August 2020 to continue managing the Group's business.

Ms. Yang obtained a bachelor's degree and a master's degree in accounting from School of Management, Xiamen University in the PRC in 2001 and 2004, respectively. She is qualified as a certified accountant in 2003 with the title of intermediate accountant from 2006.



董事及高層管理人員簡歷

BIOGRAPHICAL DETAILS OF DIRECTORS AND SENIOR MANAGEMENT

非執行董事

李欣先生,49歳

自二零二零年七月起為我們的董事,並於二零二零年八月獲委任非執行董事,擁有企業管理、地產開發管理等方面的經驗。彼是本公司提名委員會主席及薪酬委員會成員。

李先生於一九九四年八月加入華潤(集團)有限公 司(「華潤(集團)」),曾擔任當時的中國華潤總公 司(現稱中國華潤有限公司)人事部員工、重慶奎 星實業股份有限公司董事、重慶潤隆實業有限公 司董事總經理、隆地企業有限公司經理、高級經 理職務,並於二零零一年七月加入華潤置地,二 零零一年七月至二零一三年六月歷任華潤置地企 業發展部總經理、華潤(大連)有限公司總經理、 華潤置地副總裁及瀋陽區域總經理等職位。彼於 二零一三年六月獲委任為華潤置地高級副總裁, 同時兼任瀋陽區域總經理,負責東北地區業務發 展。於二零一六年七月獲委任為華潤置地聯席總 裁,並兼任華東大區董事長(二零一六年十一月前 為上海區域),負責華潤置地華東地區業務發展。 自二零一七年四月起,李先生被委任為華潤置地 執行董事,他目前為提名委員會、企業管治委員 會、執行委員會和企業社會責任委員會成員。及 後,李先生於二零一八年十二月獲委任華潤置地 總裁, 並兼任華東大區董事長。

李先生於一九九四年及二零零五年分別取得中國 東北財經大學投資經濟管理專業經濟學學士學位 及香港理工大學項目管理專業理學碩士學位。

NON-EXECUTIVE DIRECTORS

Mr. LI Xin, aged 49

has been our Director since July 2020 and was appointed as a non-executive Director in August 2020. He has experience in corporate management and real estate development management. He is the Chairman of nomination committee and a member of remuneration committee of the Company.

Mr. Li joined China Resources (Holdings) Company Limited ("CR Holdings") in August 1994, where he successively served at the personnel department of the then China Resources National Corporation (currently known as China Resources Company Limited). as director of Chongqing Kuixing Industrial Co., Ltd. (重慶奎星實業股 份有限公司), as managing director of Chongging Runlong Industrial Co., Ltd. (重慶潤隆實業有限公司), and as manager and senior manager of Longdation Enterprises Limited (隆地企業有限公司). He joined CR Land in July 2001, where he successively served from July 2001 to June 2013 as the general manager of the corporate development department of CR Land, general manager of China Resources (Dalian) Co., Ltd. (華潤(大連)有限公司), vice president of CR Land, and general manager of the Shenyang region and other positions. He was appointed as the senior vice president of CR Land in June 2013 and concurrently served as the general manager of Shenyang region, responsible for business development of Northeast China region. He was appointed as the co-president of CR Land and chairman of East China Region in July 2016, responsible for the business development of East China region (known as Shanghai region prior to November 2016) of CR Land. Since April 2017, Mr. Li has been appointed as an executive director of CR Land, where he is currently a member of the nomination committee, the corporate governance committee, the executive committee and the CSR Committee. Subsequently, Mr. Li was appointed as the president of CR Land in December 2018 and concurrently serve as the chairman of East China Region.

Mr. Li obtained a bachelor of economics degree in investment economics management from Dongbei University of Finance and Economics in the PRC and a master of engineering degree in project management from The Hong Kong Polytechnic University in 1994 and 2005, respectively.

郭世清先生,51歳

自二零一八年十二月起一直為我們的董事,並於 二零二零年八月獲委任為非執行董事。彼是本公 司審核委員會成員。

郭先生於一九九四年七月至二零零一年十月擔任 廣東省電力工業局第一工程局會計師,後於二零 零一年十月加入華潤置地,於二零零一年十月至 二零零六年九月擔任深圳華潤物業管理有限公司 財務管理部經理。其後於二零零六年九月至二零 --年-月擔任華潤(大連)有限公司財務總監、 於二零一一年一月至二零一二年八月擔任華潤(大 連)有限公司助理總經理、於二零一二年八月至二 零一四年十一月擔任瀋陽區域(二零一三年十月前 為遼寧區域)財務部總經理。同時於該時段先後擔 任華潤(瀋陽)地產有限公司助理總經理及副總經 理、郭先生於二零一四年十一月至二零一六年 十一月為瀋陽區域助理總經理及財務總監,於二 零一六年十一月至二零一七年八月為東北大區助 理總經理及財務總監,於二零一七年八月至二零 一八年十月為東北大區副總經理,主要負責華潤 置地在東北大區的財務管理。二零一八年十月起 擔任華潤置地財務部總經理。彼於二零二零年六 月獲委任華潤置地助理總裁及首席財務官。

郭先生於一九九四年本科畢業於中國廈門大學會 計學專業。

Mr. GUO Shiqing, aged 51

has been our Director since December 2018 and was appointed as a non-executive Director in August 2020. He is a member of audit committee of the Company.

Mr. Guo served as the accountant of Guangdong Electric Power First Engineering Bureau (廣東省電力工業局第一工程局) from July 1994 to October 2001. Subsequently, he joined CR Land in October 2001 and served as the manager of the finance management department of Shenzhen CR Property Management Co. Ltd. (深圳華潤物業管理有 限公司) from October 2001 to September 2006. He subsequently served as finance director of China Resources (Dalian) Co., Ltd. (華潤 (大連)有限公司) from September 2006 to January 2011, assistant general manager of China Resources (Dalian) Co., Ltd. (華潤(大連)有 限公司) from January 2011 to August 2012, and general manager of the finance department of Shenyang region (known as Liaoning region prior to October 2013) from August 2012 to November 2014. At the same time, he also served as the assistant general manager and deputy general manager of China Resources (Shenyang) Property Co., Ltd. (華潤(瀋陽)地產有限公司). Mr. Guo was the assistant general manager and finance director of Shenyang region between November 2014 to November 2016, assistant general manager and finance director of Northeast China Region from November 2016 to August 2017 and deputy general manager of Northeast China Region from August 2017 to October 2018, mainly responsible for financial management of CR Land in the Northeast China Region. He has been the general manager of the finance department of CR Land since October 2018. He was appointed as the assistant president and chief financial officer of CR Land in June 2020.

Mr. Guo completed an undergraduate program in accounting from Xiamen University in the PRC in 1994.



董事及高層管理人員簡歷 BIOGRAPHICAL DETAILS OF DIRECTORS AND SENIOR MANAGEMENT

獨立非執行董事

劉炳章先生

金紫荊星章、銀紫荊星章、太平紳士,69歲 於二零二零年十一月二十五日獲委任為獨立非執 行董事。彼是本公司薪酬委員會主席及提名委員 會成員。

劉先生現時亦擔任建滔積層板控股有限公司(於香港聯交所上市的公司,股份代號:1888)及澳達控股有限公司(於香港聯交所上市的公司,股份代號:9929)的獨立非執行董事。此前,劉先生於二零一五年八月至二零一九年五月擔任香港鐵路有限公司(於香港聯交所上市的公司,股份代號:0066)獨立非執行董事。劉先生有逾30年房地產行業經驗。

劉先生為香港專業聯盟創辦人之一,並自二零 一二年六月起出任主席。彼亦擔任團結香港基金 理事會成員、基本法推廣督導委員會委員。此前, 彼曾由二零一二年九月至二零一三年十二月擔任 長遠房屋策略督導委員會委員及一九九六年至 一九九七年擔任香港專業測量師註冊管理局主席。

劉先生亦自二零一八年三月起擔任中國人民政治協商會議全國委員會委員及於二零零零年十月至 二零零四年九月期間曾為香港特別行政區立法會 議員。

劉先生於一九七四年取得香港理工學院(現稱香港理工大學)工科測量學高級文憑。

INDEPENDENT NON-EXECUTIVE DIRECTORS

Mr. LAU Ping Cheung Kaizer

GBS, SBS, J.P., aged 69

was appointed as an independent non-executive Director on 25 November 2020. He is the Chairman of remuneration committee and a member of nomination committee of the Company.

Mr. Lau also currently serves as an independent non-executive director of Kingboard Laminates Holdings Limited (a company listed on the Hong Kong Stock Exchange, stock code: 1888) and SEM Holdings Limited (a company listed on the Hong Kong Stock Exchange, stock code: 9929). Previously, Mr. Lau served as an independent non-executive director of MTR Corporation Limited (a company listed on the Hong Kong Stock Exchange, stock code: 0066) from August 2015 to May 2019. Mr. Lau has more than 30 years of experience in the real estate industry.

Mr. Lau is one of the founders of Hong Kong Coalition of Professional Services and has been its chairman since June 2012. He is also a member of the Board of Governors of Our Hong Kong Foundation, member of the Basic Law Promotion Steering Committee. Previously, he was a member of the Long Term Housing Strategy Steering Committee from September 2012 to December 2013, chairman of the Surveyors Registration Board from 1996 to 1997.

Mr. Lau is also currently a member of the National Committee of the Chinese People's Political Consultative Conference since March 2018 and served as a member of the HKSAR Legislative Council between October 2000 to September 2004.

Mr. Lau obtained a higher diploma in quantity surveying from Hong Kong Polytechnic (currently known as the Hong Kong Polytechnic University) in 1974.

張國正先生,60歳

於二零二零年十一月二十五日獲委任為獨立非執 行董事。彼是本公司審核委員會成員及薪酬委員 會成員。

張先生於一九八五年取得英國安格利亞魯斯金大 學城市環境規劃理學學士學位。彼亦自二零一八 年起為英國皇家特許測量師學會資深會員。

Mr. CHEUNG Kwok Ching, aged 60

was appointed as an independent non-executive Director on 25 November 2020. He is a member of audit committee and a member of remuneration committee of the Company.

Mr. Cheung has over 30 years of experience in the real estate industry and is the founder and chairman of ACR Asset Management founded in March 2019. Prior to the establishment of ACR Asset Management, Mr. Cheung joined C.Y. Leung & Co., in September 1995 as a director of the PRC business. In 1997, he was appointed as the General Manager of the Shanghai office of C.Y. Leung & Co., which became part of DTZ Debenham Tie Leung Limited in 2000. In 2007, he was appointed as DTZ mainland China CEO and in 2010, he was appointed as DTZ Greater China CEO. After DTZ merged with Cushman & Wakefield (a company listed on the New York Stock Exchange, stock code: CWK) in 2015, he was Greater China CEO and chairman of Asia Pacific Board of Cushman & Wakefield until April 2019. Mr. Cheung is the honorary chairman of the Hong Kong Chamber of Commerce in Shanghai, the chairman of Shanghai — Hong Kong Association and a Shanghai representative in the Chinese People's Political Consultative Conference.

Mr. Cheung obtained a bachelor of Science degree in urban and environmental planning from Anglia Ruskin University of the United Kingdom in 1985. He is also a fellow member of the Royal Institution of Chartered Surveyors since 2018.



董事及高層管理人員簡歷

BIOGRAPHICAL DETAILS OF DIRECTORS AND SENIOR MANAGEMENT

陳宗彝先生,54歲

於二零二零年十一月二十五日獲委任為獨立非執行董事。彼是審核委員會主席及薪酬委員會成員。

陳先生現在同時為美建集團有限公司(於香港聯交所上市,股份代號:0335)及開明投資有限公司(於香港聯交所上市,股份代號:0768)之獨立非執行董事及審核委員會主席。

陳先生自二零零三年起為中港通集團有限公司(冠忠巴士集團有限公司(於香港聯交所上市,股份代號:306)的全資附屬公司)之董事總經理。之前,彼由二零零二年十月至二零零三年四月為恆基中國集團有限公司副總裁(企業支援部)。

陳先生自二零一一年起為廣東雲浮市政治協商會議常務委員及香港委員召集人,自二零零九年惠為廣東省粵港澳合作促進會常務理事,自二零一九年起為中華海外聯誼會理事及香港友好協盟中會員,自二零二零年起為香港再出發大聯盟共同發起人及自二零零四年起為中港澳直通巴土聯會秘書長。之前,陳先生於二零零九年至二零一一年間獲委任為香港特別行政區税務上訴委員會委員。

陳先生於一九八九年取得香港理工學院(現稱香港 理工大學)商業學專業文憑(銀行學),及分別於二 零零零年及二零零六年取得澳洲蒙納士大學實務 會計碩士學位及商業法律碩士學位。

Mr. CHAN Chung Yee Alan, aged 54

was appointed as an independent non-executive Director on 25 November 2020. He is the Chairman of audit committee and a member of remuneration committee.

Mr. Chan is also an independent non-executive director and chairman of the audit committee of Upbest Group Limited (a company listed on the Hong Kong Stock Exchange, Stock code: 0335) and UBA Investments Limited (a company listed on the Hong Kong Stock Exchange, Stock code: 0768).

Mr. Chan is currently the managing director of Chinalink Express Holdings Limited, a wholly-owned subsidiary of Kwoon Chung Bus Holdings Limited (a company listed on the Hong Kong Stock Exchange, Stock code: 306), a role he has assumed since 2003. Previously, he was the Vice President (Corporate Operation) of Henderson China Holdings Limited form October 2002 to April 2003.

Mr. Chan is a standing member and convenor of Hong Kong members of the Political Consultative Conference of Yunfu City, Guangdong since 2011, a standing member of the Guangdong's Association for Promotion of Cooperation between Guangdong, Hong Kong & Macao since 2009, a member of the China Overseas Friendship Association since 2019, a member of Friends of Hong Kong Association 2019, a joint convenor of Hong Kong Coalition since 2020 and the secretary general of the China Hong Kong and Macao Boundary Crossing Bus Association since 2004. Previously, Mr. Chan was appointed as a member of the Board of Review (Inland Revenue Ordinance) of the HKSAR from 2009 to 2011.

Mr. Chan graduated from the Hong Kong Polytechnic (currently known as the Hong Kong Polytechnic University) in 1989 with a professional diploma in Business Studies (Banking) and graduated from Monash University in Australia with master degrees in Practising Accounting and Business Law, in 2000 and 2006 respectively.

He is a member and fellow of the Hong Kong Institute of Certified Public Accountants since 2002 and 2014, respectively; a member and fellow of CPA Australia since 2001 and 2014, respectively, the certified membership of the Institute of Certified Management Accountants (Australia) since 2003, a fellow of The Chartered Governance Institute since 2001 (and has subsequently received the designations of "Chartered Secretary" and "Chartered Governance Professional in 2018), a fellow of The Hong Kong Institute of Chartered Secretaries since 2001, a fellow of The Hong Kong Institute of Directors since 2002, an ordinary member of the Hong Kong Securities and Investment Institute since 2015, a member of Chartered Institute of Logistics and Transport in Hong Kong since 2000. Mr. Chan is also a member of the Chartered Bankers Institute, the United Kingdom since 2014 with a designation of "Chartered Banker" and a "Certified Banker" of the Hong Kong Institute of Bankers, since 2003 and 2018 respectively.

秦虹女士,58歳

於二零二零年十一月二十五日獲委任為獨立非執 行董事。秦女士擁有豐富的房地產研究經驗。彼 是本公司審核委員會成員及提名委員會成員。

秦女士為紅星美凱龍家居集團股份有限公司(香港聯交所上市公司,股份代號:1528)的獨立非執行董事兼戰略及投資委員會成員,北京首都開發股份有限公司(上海証券交易所上市公司,股份代號:600376)的獨立董事,以及自二零一九年五月起於中國人民大學擔任研究員。在二零一九年十一月至二零二零年六月期間,她曾於房天下(於紐約證券交易所上市,股份代號:SFUN)擔任獨立非執行董事、提名及企業管治委員會主席,以及為審核委員會及薪酬委員會的成員。

秦女士於一九九四年十一月至二零一九年四月於住房和城鄉建設部政策研究中心任副研究員、研究員、副主任、主任;其中,二零一二年九月至二零一九年四月兼任中國城鄉建設經濟研究所所長。秦女士於二零一四年取得全國傑出專業技術人才之榮譽證書。

秦女士於二零零零年八月至二零零四年六月亦擔 任中國社會科學院研究生院城鄉建設經濟系主任。

秦女士於一九八五年取得中國山東經濟學院(現稱山東財經大學)工商經濟學士學位,並於一九八八年取得中國社會科學院研究生院經濟碩士學位。

Ms. QIN Hong, aged 58

was appointed as an independent non-executive Director on 25 November 2020. She has extensive real estate research experience. She is a member of audit committee and a member of nomination committee of the Company.

Ms. Qin is also an independent non-executive director and a member of the Strategy and Investment Committee of Red Star Macalline Group Corporation Ltd. (a company listed on the Hong Kong Stock Exchange, stock code: 1528), an independent director of Beijing Capital Development Co., Ltd. (a company listed on the Shanghai Stock Exchange, stock code: 600376), as well as a research fellow at the Renmin University of China, a role she has assumed since May 2019. She was an independent non-executive director, the chair of the nominating and corporate governance committee and a member of the audit committee and compensation committee of Fang Holdings Limited (a company listed on the New York Stock Exchange, stock code: SFUN) from November 2019 to June 2020.

Ms. Qin successively worked as a deputy researcher, researcher, deputy head researcher and head of Policy Research Center under MOHURD from November 1994 to April 2019, and head of the China Urban-Rural Development Economics Institute from September 2012 to April 2019. Ms. Qin was granted the honorary certificate of National Outstanding Professional Talent in 2014.

Ms. Qin was also the director of department of Urban-Rural Development Economics of the Graduate School of the Chinese Academy of Social Science from August 2000 to June 2004.

Ms. Qin obtained a bachelor's degree in business administration and economics from Shandong Economics Institute in the PRC (currently known as Shandong University of Finance and Economics) in 1985, and a master's degree in economics from The Graduate School of Chinese Academy of Social Sciences in the PRC in 1988.



董事及高層管理人員簡歷

BIOGRAPHICAL DETAILS OF DIRECTORS AND SENIOR MANAGEMENT

高級管理人員

郭瑞鋒先生,43歲

於二零二零年八月獲委任為本公司助理總裁兼首 席人力資源官,擁有房地產開發管理、商業地產 運營管理、人力資源管理方面的經驗。

郭先生自二零零三年十月碩士畢業後加入華潤置 地至今,先後擔任華潤置地企業發展部主管,以 及由二零零五年二月到二零零八年十一月為華潤 置地(合肥)有限公司合同管理部副經理及經理, 由二零零八年十一月至二零一二年九月為營銷管 理部經理、副總監及總監。郭先生於二零一二年 九月至二零一六年十一月為武漢區域營銷管理部 總經理, 並由二零一五年至二零一六年十一月兼 任武漢區域光谷長動項目總經理。自二零一六年 十一月起,郭先生主要負責本集團商業運營服務 業務,其中在二零一六年十一月至二零一九年二 月間,郭先生任職商業地產事業部杭州萬象城的 總經理,亦兼任華東大區華潤新鴻基房地產(杭州) 有限公司副總經理,其間亦在二零一八年八月至 二零一九年二月間出仟商業地產事業部華東大區 副總經理。郭先生於二零一九年二月獲委任為商 業地產事業部深圳萬象城的總經理。為重組之目 的,郭先生於二零二零年八月獲委任為本集團助 理總裁兼首席人力資源官,繼續管理本集團之業

郭先生分別於二零零零年七月及二零零三年七月 取得中國清華大學土木工程專業工學學士學位及 管理科學與工程專業工學碩士學位。

SENIOR MANAGEMENT

Mr. GUO Ruifeng, aged 43

was appointed as an assistant president and the chief human resources officer of the Company in August 2020. He has experience in real estate development management, commercial real estate operation management and human resources management.

Mr. Guo has joined CR Land since July 2003 after obtaining his master's degree, where he successively served as the manager of the corporate development department of CR Land, as well as the deputy manager and manager of the contract management department from February 2005 to November 2008, and the manager, deputy director and director of the sales management department of China Resources Land (Hefei) Co., Ltd. (華潤置地(合肥)有限公司) from November 2008 to September 2012. Mr. Guo served as the general manager of sales management in Wuhan region from September 2012 to November 2016 and from 2015 to November 2016, he was also the general manager of the Guanggu Changdong project in Wuhan region. Since November 2016, Mr. Guo specialized in the commercial operational services business of the Group and served as the general manager of Hangzhou MIXC under the commercial real estate business division, and subsequently also served as the deputy general manager of China Resources Sun Hung Kai Properties (Hangzhou) Co., Ltd. (華潤新鴻基 房地產(杭州)有限公司) of East China Region from November 2016 to February 2019, during which he was also the deputy general manager of the commercial real estate business division in East China Region from August 2018 to February 2019. He was appointed as the general manager of Shenzhen MIXC under the commercial property business unit in February 2019. For the purpose of the Reorganization, Mr. Guo was appointed as the assistant president and chief human resources officer of the Group in August 2020 to continue managing the Group's business.

Mr. Guo obtained a bachelor's degree in civil engineering and a master's degree in engineering (management science and engineering) from Tsinghua University in the PRC in July 2000 and July 2003, respectively.

羅冰先生,43歳

於二零二零年八月獲委任為本公司助理總裁兼首 席戰略官,擁有地產、金融及企業管理等方面的 經驗。

羅先生於二零零四年六月至二零一二年四月任職華潤深圳,曾擔任冰場管理部主任、投資部助理經理、副經理、經理,深圳華潤中心副總經理以及冰場總經理及推廣總監。由二零一二年四月至二零一三年四月,羅先生修讀華潤(集團)首屆產融結合高級實戰班,及後自二零一三年四月至二零一六年十月任職珠海華潤銀行有限公司(「珠、華潤銀行」)總行,擔任行業金融部行業專家、住建中心總經理及地產金融業務拓展部助理總經理等職位。

羅先生於二零一六年十月調入華潤置地,自此主要負責本集團物業管理業務。羅先生於二零一六年十月至二零一八年一月期間先後擔任本集團總部物業管理部及物業總公司助理總經理,並由二零一八年一月起獲委任為本集團物業總公司副總經理。為重組之目的,羅先生亦於二零二零年八月獲委任為本集團助理總裁及首席戰略官,繼續領導本集團之業務。

羅先生分別於二零零一年及二零零四年取得中國 廈門大學國際經濟與貿易專業學士學位及經濟思 想史專業碩士學位。

Mr. LUO Bing, aged 43

was appointed as an assistant president and the chief strategy officer of the Company in August 2020. He has experience in real estate, finance and corporate management.

Mr. Luo worked in China Resources Shenzhen from June 2004 to April 2012, where he served as the supervisor of the ice rink management department; assistant manager, deputy manager and manager of the investment department; deputy general manager of the Shenzhen China Resources Centre; as well as the general manager and marketing director of the ice rink. From April 2012 to April 2013, Mr. Luo attended the first industry-finance integration senior practical course organized by CR Holdings. Subsequently, he worked in the head office of China Resources Bank of Zhuhai Co., Ltd. ("Zhuhai CR Bank") from April 2013 to October 2016, where he served as the industry expert of the industry finance department, general manager of the housing and construction department, assistant general manager of the real estate financial business development department.

Mr. Luo transferred to CR Land in October 2016, and since then has been mainly responsible for the management of the Group's property management business. Mr. Luo successively served as the assistant general manager of the property management business division and the property management arm of the Group from October 2016 to January 2018. He has been appointed as the deputy general manager of property management arm of the Group since January 2018. For the purpose of the Reorganization, Mr. Luo was appointed as the assistant president and chief strategy officer of the Group in August 2020 to continue managing the Group's business.

Mr. Luo obtained a bachelor's degree in international economics and trade and a master's degree in history of economic thoughts from Xiamen University in the PRC in 2001 and 2004, respectively.



企業管治報告

CORPORATE GOVERNANCE REPORT

董事會欣然提呈本公司截至二零二零年十二月 三十一日14年度之企業管治報告。 The Board of Directors is pleased to present the corporate governance report for the Company for the year ended 31 December 2020.

企業管治常規

本公司深知在本集團管理架構及內部控制程序引入優良的企業管治元素的重要性,藉以達致有效的問責性。

本公司已應用上市規則附錄十四《企業管治守則》 (「企業管治守則」)所載的原則並採納當中所述的 的守則條文。本公司堅信,董事會中執行董事與 獨立非執行董事的組合應保持平衡,以使董事會 有強大的獨立性,能夠有效作出獨立判斷。

本公司於二零二零年十二月九日(「上市日期」)起 直至二零二零年十二月三十一日期間一直遵守企 業管治守則列載之所有適用守則條文。

董事進行證券交易的標準守則

本公司已採納上市規則附錄十所載之《上市發行人董事進行證券交易的標準守則》(「標準守則」)作為 其證券交易之守則,以規管本公司董事及相關僱 員的所有證券交易及標準守則涵蓋之其他事項。

本公司已向本公司全體董事及相關僱員作出特定 查詢,彼等確認於上市日期起直至二零二零年 十二月三十一日期間一直遵守標準守則。

CORPORATE GOVERNANCE PRACTICES

The Company recognizes the importance of incorporating elements of good corporate governance in the management structures and internal control procedures of the Group so as to achieve effective accountability.

The Company has applied the principles and adopted the code provisions stated in the Corporate Governance Code (the "CG Code") contained in Appendix 14 to the Listing Rules. The Company is committed to the view that the Board should include a balanced composition of executive directors and independent non-executive directors so that there is a strong independent element on the Board, which can effectively exercise independent judgment.

The Company has complied with all applicable code provisions set out in the CG Code throughout the period from 9 December 2020 ("the Listing Date") up to 31 December 2020.

MODEL CODE FOR SECURITIES TRANSACTIONS BY DIRECTORS

The Company has adopted the Model Code for Securities Transactions by Directors of Listed Issuers (the "Model Code") as set out in Appendix 10 to the Listing Rules as its own securities dealing code to regulate all dealings by Directors and relevant employees of securities in the Company and other matters covered by the Model Code.

Specific enquiry has been made by the Company to all the directors of the Company and the relevant employees and they have confirmed that they have complied with the Model Code from the Listing Date up to 31 December 2020.

董事會

自上市日期起直至本年報日期期間,董事會包括 四名執行董事、兩名非執行董事及四名獨立非執 行董事。

董事會的組成如下:

執行董事

喻霖康先生(總裁) 王海民先生(副總裁) 魏小華女士(副總裁) 陽紅霞女士(首席財務官)

非執行董事

李欣先生(主席) 郭世清先生

獨立非執行董事

劉炳章先生 張國正先生 陳宗彝先生 秦虹女士

董事簡歷載於本年報第33頁至第45頁「董事及高級管理人員」一節。

主席與總裁或董事會成員及高級管理人員之間沒 有任何關係,包括財務、業務、家庭或其他重 大/相關的關係。

BOARD OF DIRECTORS

During the period from the Listing Date up to the date of this annual report, the Board comprises four executive Directors, two non-executive Directors and four independent non-executive Directors.

The composition of the Board is as follows:

EXECUTIVE DIRECTORS

Mr. YU Linkang (President)

Mr. WANG Haimin (Vice president)
Ms. WEI Xiaohua (Vice president)

Ms. YANG Hongxia (Chief financial officer)

NON-EXECUTIVE DIRECTORS

Mr. LI Xin (Chairman) Mr. GUO Shiging

INDEPENDENT NON-EXECUTIVE DIRECTORS

Mr. LAU Ping Cheung Kaizer Mr. CHEUNG Kwok Ching Mr. CHAN Chung Yee Alan

Ms. QIN Hong

The biographical details of the Directors are set out in the section headed "Directors and Senior Management" on pages 33 to 45 of this annual report.

There is no relationship (including financial, business, family or other material/relevant relationship(s)) between the chairman and the president or among the Board of directors and senior management.



企業管治報告 CORPORATE GOVERNANCE REPORT

董事及高級管理層的責任保險及彌償

本公司已為本公司董事及高級管理層安排適當的 責任保險,以彌償其因從事企業活動而產生的責 任。保險的保障範圍將於每年予以檢討。

董事會會議、委員會會議及股東大會

企業管治守則之守則條文第A.1.1條訂明,董事會每年最少應召開四次會議,大約每季度一次,須由大部分董事親身或透過電子通訊方式積極參與。

截至二零二零年十二月三十一日止年度,董事會舉行了五次會議。董事會預計將根據企業管治守則之守則條文第A.1.1條於每個財政年度至少召開四次定期董事會會議,大約每季度一次。

董事於董事會會議及委員會會議的出席記錄概要 載列如下:

DIRECTORS' AND SENIOR MANAGEMENT'S LIABILITY INSURANCE AND INDEMNITY

The Company has arranged appropriate liability insurance to indemnify the Directors and senior management of the Company for their liabilities arising out of corporate activities. The insurance coverage will be reviewed on an annual basis.

BOARD MEETINGS, COMMITTEE MEETINGS AND GENERAL MEETINGS

Code provision A.1.1 of the CG Code stipulates that board meetings should be held at least four times a year at approximately quarterly intervals with active participation of the majority of the Directors, either in person or through electronic means of communications.

The Board held five meetings during the year ended 31 December 2020. The Directors expect to convene at least four regular Board meetings in each financial year at approximately quarterly intervals in accordance with code provision A.1.1 of the CG Code.

A summary of the attendance record of the Directors at Board meetings and committee meetings is set out below:

截至二零二零年 十二月三十一日 止年度出席會議 次數/舉行的會議次數 Number of meeting(s) attended/ number of board meeting(s) held during the year ended

董事姓名	Name of Director	31 December 2020
執行董事:	Executive Directors:	
喻霖康先生(1)	Mr. YU Linkang ⁽¹⁾	3/4
王海民先生(1)	Mr. WANG Haimin ⁽¹⁾	2/4
魏小華女士(1)	Ms. WEI Xiaohua ⁽¹⁾	2/4
陽紅霞女士(1)	Ms. YANG Hongxia ⁽¹⁾	3/4
非執行董事:	Non-executive Directors:	
李欣先生(1)	Mr. LI Xin ⁽¹⁾	2/4
郭世清先生	Mr. GUO Shiqing	3/5
獨立非執行董事⑵:	Independent non-executive Directors(2):	
劉炳章先生	Mr. LAU Ping Cheung Kaizer	2/2
張國正先生	Mr. CHEUNG Kwok Ching	2/2
陳宗彝先生	Mr. CHAN Chung Yee Alan	2/2
秦虹女士	Ms. QIN Hong	2/2

附註:

- 喻霖康先生及李欣先生於二零二零年七月九日獲委任 為董事,而王海民先生、魏小華女士及楊紅霞女士於 二零二零年八月三日獲委任為董事。自彼等獲委任起 及直至二零二零年十二月三十一日,舉行了四次董事 會會議。
- 2. 劉炳章先生、張國正先生、陳宗彝先生及秦虹女士獲委任為本公司獨立非執行董事,自二零二零年十一月二十五日(即招股章程日期)生效。自彼等獲委任起及直至二零二零年十二月三十一日,並未舉行董事會會議,惟彼等於獲確認為擬任獨立非執行董事後而於彼等委任生效日期前,作為擬任獨立非執行董事於截至二零二零二零年十二月三十一日止年度內出席了兩次會議。

本公司審核委員會(「審核委員會」)、薪酬委員會(「薪酬委員會」)及提名委員會(「提名委員會」)均於上市後成立,因此自上市日期起直至二零二零年十二月三十一日並未舉行會議。於截至二零二零年十二月三十一日止年度,本公司亦毋須舉行股東週年大會。

獨立非執行董事

於上市日期起直至二零二零年十二月三十一日止期間,董事會已遵守上市規則第3.10(1)條、3.10(2)條及3.10(A)條有關委任至少三名獨立非執行董事,其中最少一名獨立非執行董事須具備合適專業資格或會計或相關財務管理知識的規定,而獨立非執行董事人數至少佔董事會成員人數的三分之一。董事會亦已接獲各獨立非執行董事根據上市規則第3.13條就其獨立身份發出之年度確認函,並認為彼等均具獨立性。

Notes:

- Mr. YU Linkang and Mr. LI Xin were appointed as Directors on 9 July 2020 while Mr. WANG Haimin, Ms. WEI Xiaohua and Ms. YANG Hongxia were appointed as Directors on 3 August 2020. Four board meetings were held since their appointment and up to 31 December 2020.
- 2. The appointment of Mr. LAU Ping Cheung Kaizer, Mr. CHEUNG Kwok Ching, Mr. CHAN Chung Yee Alan and Ms. QIN Hong as the independent non-executive Directors of the Company was effective from 25 November 2020, being the date of the Prospectus. No board meeting has been held since their appointment and up to 31 December 2020 but they attended two board meetings since they were identified as proposed independent non-executive Directors and prior to the effective date of their appointment during the year ended 31 December 2020 as proposed independent non-executive Directors.

Each of the audit committee (the "Audit Committee"), remuneration committee (the "Remuneration Committee") and nomination committee (the "Nomination Committee") of the Company was established upon the listing, hence no meeting has been held since the Listing Date and up to 31 December 2020. The Company was also not required to hold annual general meeting during the year ended 31 December 2020.

INDEPENDENT NON-EXECUTIVE DIRECTORS

During the period from the Listing Date up to 31 December 2020, the Board has complied with the requirements of Rules 3.10(1), 3.10(2) and 3.10(A) of the Listing Rules relating to the appointment of at least three independent non-executive Directors with at least one independent non-executive Director possessing appropriate professional qualifications or accounting or related financial management expertise and the number of independent non-executive Directors represents at least one-third of the Board. The Board has also received from each of the independent non-executive Directors a written annual confirmation of his/her independence pursuant to Rule 3.13 of the Listing Rules and considers each of them to be independent.



企業管治報告 CORPORATE GOVERNANCE REPORT

委任及重選董事

各董事已與本公司訂立服務合同或委任函,自上 市日期起計初步為期3年。

所有董事均須於本公司股東週年大會輪席退任及 重選。根據組織章程細則,當時三分之一董事 (或,倘若彼等的數目並非三或三的倍數,則最接 近但不少於三分之一的數目)須於本公司各股東週 年大會輪流退任並有資格重新當選連任,惟每名 董事須至少每三年輪流退任一次。此外,任何為 填補臨時空缺或出任新增的董事職位而由董事會 委任的新董事,任期將於本公司下屆股東大會舉 行時屆滿,屆時可於會上重選連任。

董事會及管理層之職責、問責及貢獻

董事會為本公司主要的決策組織,負責監督本集團業務、策略決策及表現,並共同負責透過指引及監督本公司事務以促使其成功。董事會作出客觀決策以保障本公司及其股東的利益。董事會授予本集團高級管理層有關本集團日常管理及營運的權限及職責。

全體董事(包括獨立非執行董事)均為董事會提供 多種領域的寶貴業務經驗、知識及專長,使其高 效及有效地運作。

APPOINTMENT AND RE-ELECTION OF DIRECTORS

Each of the Directors has entered into a service contract or letter of appointment with the Company for an initial term of 3 years with effect from the Listing Date.

All the Directors are subject to retirement by rotation and re-election at annual general meeting of the Company. Pursuant to the Articles of Association, one-third of the Directors for the time being (or, if their number is not three or a multiple of three, then the number nearest to, but not less than, one- third) shall retire from office by rotation and be eligible for re-election at each annual general meeting of the Company, provided that every Director is subject to retirement by rotation at least once every three years. In addition, any new Director appointed by the Board to fill a casual vacancy or as an addition to the Board shall hold office only until the next following general meeting of the Company and shall then be eligible for reelection at that meeting.

RESPONSIBILITIES, ACCOUNTABILITIES AND CONTRIBUTIONS OF THE BOARD AND MANAGEMENT

The Board is the primary decision making body of the Company and is responsible for overseeing the Group's businesses, strategic decisions and performance and is collectively responsible for promoting the success of the Company by directing and supervising its affairs. The Board makes decisions objectively to safeguard in the interests of the Company and its shareholders. The Board has delegated the authority and responsibility for day-to-day management and operation of the Group to the senior management of the Group.

All Directors, including independent non-executive Directors, have brought a wide spectrum of valuable business experience, knowledge and professionalism to the Board for its efficient and effective functioning.

主席及與總裁的職責分工

根據企業管治守則的守則條文第A.2.1條及本公司 所採納之董事會職權範圍(自二零二零年十二月九 日起生效)的規定,本集團主席及總裁分設,各自 有明確職責區分。主席李欣先生負責監管本公司 的長期策略、目標和方向,確保董事會有效運作 並履行其應盡的職責,確保董事及時接獲充足 完整及可靠的資料等。總裁喻霖康先生負責 管理層實施本公司策略並向董事會報告,為 會提供彼等就監管管理層表現、制定管理層的發 展及繼任計劃的所需資料等。

董事委員會

董事會已成立三個委員會(即審核委員會、薪酬委員會及提名委員會)以監督本公司事務的特定方面。各委員會均制定書面職權範圍。各委員會的職權範圍刊登於本公司網站及聯交所網站。

審核委員會

本公司已根據上市規則第3.21條及企業管治守則成立審核委員會。審核委員會的主要職責包括但不限於(i)審閱及監督本集團的財務監控、內部監控及風險管理系統:(ii)向董事會提供建議和意見;及(iii)履行董事會可能指派的其他職責及責任。

審核委員會由一名非執行董事(即郭世清先生)及 三名獨立非執行董事(即張國正先生、陳宗彝先生 及秦虹女士)組成。陳宗彝先生為審核委員會主席。

DIVISION OF RESPONSIBILITIES BETWEEN THE CHAIRMAN AND THE PRESIDENT

Pursuant to code provision A.2.1 of the CG Code and the terms of reference of the Board adopted by the Company with effect from 9 December 2020, the roles of chairman and president of the Group are separate with clear division of responsibilities. The chairman, Mr. Li Xin is responsible for monitoring the long-term strategies, goals and directions of the Company, ensuring the Board operates effectively and performs its due duties, ensuring the Directors receive sufficient, complete and reliable information in a timely manner, etc.. The president, Mr. Yu Linkang is responsible for leading the management to implement the strategies of the Company and reporting to the Board, providing the Board with the required information to enable the Board to monitor the performance of the management, formulating plans for the development and succession of management, etc.

BOARD COMMITTEES

The Board has established three committees, namely, the audit committee, the remuneration committee and the nomination committee, for overseeing particular aspects of the Company's affairs. Each of these committees is established with defined written terms of reference. The terms of reference of each of these committees are available on the websites of the Company and the Stock Exchange.

AUDIT COMMITTEE

The Company has established the Audit Committee in compliance with Rule 3.21 of the Listing Rules and the CG Code. The primary duties of the Audit Committee include, but not limited to (i) review and supervise the financial controls, internal controls and risk management system of the Group; (ii) provide advice and comments to the Board; and (iii) perform other duties and responsibilities as may be assigned by the Board.

The Audit Committee comprises one non-executive Director, namely Mr. Guo Shiqing and three independent non-executive Directors, namely Mr. Cheung Kwok Ching, Mr. Chan Chung Yee Alan and Ms. Qin Hong. Mr. Chan Chung Yee Alan is the chairman of the Audit Committee.

企業管治報告

CORPORATE GOVERNANCE REPORT

本公司於二零二零年十二月九日於聯交所主板上 市。審核委員會自上市日期起直至二零二零年 十二月三十一日並無舉行任何會議。

於二零二一年三月二十四日,審核委員會舉行了一次會議審閱本公司截至二零二零年十二月三十一日止年度的年度業績、財務報告系統、內部控制系統及風險評估結果、持續關連交易及投資物業的物業估值報告並商討重新委任外部核數師。

審核委員會成員的出席記錄載列於下文:

The Company was listed on the Main Board of the Stock Exchange on 9 December 2020. The Audit Committee did not hold any meeting since the Listing Date up to 31 December 2020.

On 24 March 2021, the Audit Committee held a meeting to review the Company's annual results for the year ended 31 December 2020, financial reporting system, internal control system and risk assessment results, continuing connected transactions and property valuation reports for investment properties and discussed the reappointment of the external auditor.

The attendance record of the Audit Committee members is set out below:

已出席/

		有資格出席 Attended/ Eligible
董事	Directors	to attend
陳宗彝先生(主席)	Mr. Chan Chung Yee Alan (Chairman)	1/1
郭世清先生	Mr. Guo Shiqing	1/1
張國正先生	Mr. Cheung Kwok Ching	1/1
秦虹女士	Ms. Qin Hong	1/1

自上市日期起直至本年報日期期間,董事會並無 偏離審核委員會在外聘核數師遴選、委任、辭任 或罷免方面所給予的任何推薦意見。

已為僱員作出適當安排,使彼等可以保密方式就 財務申報、內部控制及其他事宜可能出現的不當 行為提出疑問。 During the period from the Listing Date up to the date of this annual report, the Board had not deviated from any recommendation given by the Audit Committee on the selection, appointment, resignation or dismissal of external auditor.

There are proper arrangements for employees, in confidence, to raise concerns about possible improprieties in financial reporting, internal control and other matters

薪酬委員會

本公司根據上市規則第3.25條及企業管治守則成立薪酬委員會。薪酬委員會的主要職責包括但不限於(i)就本公司全體董事及高級管理層的薪酬政策及架構以及設立正式且透明的程序來制定有關新酬政策向董事會提供建議:(ii)根據董事會授權釐定各董事及高級管理層的薪酬待遇;及(iii)批准向執行董事及高級管理人員支付與喪失或終合同執行董事及高級管理人員支付與喪失或終合同執行董事及高級管理人員支付與喪失或終合同執行董事及高級管理人員支付與喪失或終合同執行董事及高級管理人員支付與喪失或終合同執行董定,若未能按有關合同條款釐定,賠償亦須公平合理,不致過多。

薪酬委員會由一名非執行董事(即李欣先生)及三 名獨立非執行董事(即劉炳章先生、張國正先生及 陳宗彝先生)組成。劉炳章先生為薪酬委員會主席。

本公司於二零二零年十二月九日於聯交所主板上 市。薪酬委員會自上市日期起直至二零二零年 十二月三十一日並無舉行任何會議。

截至二零二零年十二月三十一日止年度應付本公司各董事薪酬之詳情載於綜合財務報表附註9。

截至二零二零年十二月三十一日止年度高級管理 層成員之薪酬按範圍載列如下:

REMUNERATION COMMITTEE

The Company established the Remuneration Committee in compliance with Rule 3.25 of the Listing Rules and the CG Code. The primary duties of the Remuneration Committee include, but not limited to (i) making recommendations to the Board in relation to remuneration policy and structure for all Directors and senior management of the Company, and the establishment of a formal and transparent procedure for developing such remuneration policy; (ii) determining remuneration package of each Director and senior management according to the authorization of the Board; and (iii) approving compensation payable to the executive Directors and senior management for any loss or termination of office or appointment to ensure that it is consistent with contractual terms and is otherwise fair and reasonable and not excessive.

The Remuneration Committee comprises one non-executive Director, namely Mr. Li Xin, and three independent non-executive Directors, namely Mr. Lau Ping Cheung Kaizer, Mr. Cheung Kwok Ching and Mr. Chan Chung Yee Alan. Mr. Lau Ping Cheung Kaizer is the chairman of the Remuneration Committee.

The Company was listed on the Main Board of the Stock Exchange on 9 December 2020. The Remuneration Committee did not hold any meeting since the Listing Date up to 31 December 2020.

Details of the remuneration payable to each Director of the Company for the year ended 31 December 2020 are set out in Note 9 to the Consolidated Financial Statements.

The remuneration of the members of senior management by band for the year ended 31 December 2020 is set out below:

		人數 Number
薪酬範圍(港幣元)	Remuneration bands (HK\$)	of persons
0至1,000,000	Nil to 1,000,000	2
1,000,001至1,500,000	1,000,001 to 1,500,000	2
1,500,001至2,000,000	1,500,001 to 2,000,000	1
2,000,001至2,500,000	2,000,001 to 2,500,000	0
2,500,001至3,000,000	2,500,001 to 3,000,000	0
3,000,001至3,500,000	3,000,001 to 3,500,000	1
總計	Total	6

企業管治報告 CORPORATE GOVERNANCE REPORT

提名委員會

本公司已根據企業管治守則成立提名委員會。提名委員會的主要職責包括但不限於(i)至少每年檢討一次董事會的架構、規模和組成,並就本公司的企業策略的任何建議變動向董事會作出推薦建議:(ii)物色、挑選提名董事人選或就有關事項向董事會作出推薦建議:(iii)評估獨立非執行董事的獨立性:及(iv)就委任或重新委任董事以及董事繼任計劃的相關事宜向董事會作出推薦建議。

提名委員會由一名非執行董事(即李欣先生)及兩名獨立非執行董事(即劉炳章先生及秦虹女士)組成。李欣先生為提名委員會主席。

本公司於二零二零年十二月九日於聯交所主板上 市。提名委員會自上市日期起直至二零二零年 十二月三十一日並無舉行任何會議。

董事提名

本公司在為董事會提名新董事時遵循公平及透明的程序,實現技能、經驗與成員多元化方面的平衡,以切合本公司戰略目標的要求及具體業務需求。本公司深知成員多元化可為董事會注入活力,故已採納董事會成員多元化政策,詳情載於下文「董事會多元化政策」一節。

提名委員會每年至少一次檢討董事會的架構、人數及組成,並向董事會提出建議,以完善本公司的企業策略。委任新董事為董事會的集體決策,須考慮股東推選任何人士擔任本公司董事的程序以及本公司採納的董事會成員多元化政策。董事會組成的變動不應對本公司帶來過度干擾,並繼續確保執行董事與非執行董事(包括獨立非執行董事)之間的人員均衡,令董事會具備較強的獨立性,從而能夠有效作出獨立判斷。

NOMINATION COMMITTEE

The Company has established the Nomination Committee in compliance with the CG Code. The primary duties of the Nomination Committee include, but not limited to (i) review the structure, size and composition of the Board at least once a year and make recommendations to the Board regarding any proposed changes to the corporate strategy of the Company; (ii) identify individuals qualified to become Board members and select or make recommendations to the Board on the selection of individuals nominated for directorships; (iii) assess the independence of the independent non-executive Directors; and (iv) make recommendations to the Board on appointment or re-appointment of our Directors and succession plan for Directors.

The Nomination Committee comprises one non-executive Director, namely Mr. Li Xin, and two independent non-executive Directors, namely Mr. Lau Ping Cheung Kaizer and Ms. Qin Hong. Mr. Li Xin is the chairman of the Nomination Committee.

The Company was listed on the Main Board of the Stock Exchange on 9 December 2020. The Nomination Committee did not hold any meeting since the Listing Date up to 31 December 2020.

NOMINATION OF DIRECTORS

The Company follows a fair and transparent procedure for the appointment of new Directors for the Board to achieve a balance of skills and experience and diversity to achieve the Company's strategic focus and specific business needs. Recognising the vitality of diversity for the Board, the Company has adopted a board diversity policy, details of which are set out in the below section headed "Board Diversity Policy".

The Nomination Committee reviews the structure, size and composition of the Board at least once a year and makes recommendation to the Board to complement the corporate strategy of the Company. The appointment of a new Director is a collective decision of the Board, taking into consideration the procedures for Shareholders to propose a person for election as a Director of the Company and the Board Diversity Policy adopted by the Company. The Board believes that changes to the Board composition shall be managed without undue disruption, and shall continue to provide a balanced composition of the executive Directors, the non-executive Directors (including independent non-executive Directors) so that there is a strong independent element in the Board, which can effectively exercise independent judgement.

股息政策

本公司於二零二一年三月二十九日採納了股息政策,旨在符合下述條件的情況下,為本公司股東提供在任何財務年度不少於可供分配之年度核心溢利35%的年度股息支付率。該等股息的宣派及派付應由董事會全權酌情決定,且必須符合開曼群島公司法及本公司組織章程細則所有適用的規定(包括但不限於股息宣派及派付的限制)。

在提議任何股息派付時,董事會亦應當考慮以下條件,包括:(1)本集團的實際及預期財務業績;(2)股東的利益:(3)整體商業戰略:(4)本公司以及本集團下屬每個其他成員公司的留存收益及分配儲備金:(5)本集團之債務狀況,主要財務以及主要財務以及本集團須遵守的任何財務契諾;(6)本集團宣資本需求以及未來擴張計劃:(7)於考慮財營運資本需求以及未來擴張計劃:(7)於考慮時之流動資金狀況及未來承諾;(8)稅務考慮別稅務考慮對本集團信用可靠程度之潛在影響:(10)總體經濟狀況、本集團業務的商狀況及未來,以及可能對本公司業務或財務表現和狀況有影響的其他內部或外部因素;及(11)董事會認為適當的其他因素。

在符合開曼群島公司法及本公司組織章程細則的情況下,董事會可以不時向股東派付中期股息情況外,本公司宣派的任何股息必免,是不得超過董事會所建議的股息數額。在任何股息可法及本公司組織章程組制,且不得超過董事會所建議的股息數額。在任何時處更群島公司法及本公司組織章程組則公司。 將會定期審閱股息政策以及保留其絕對酌情況下,股息可以現金或股份形式派發。本權則公司以及保留其絕對酌情況不權的司以及保留其絕對酌情況不不權的可以及保留其絕對酌情,任何時候更新、修訂及/或修改股息政策任何時候更新、修訂及/或公司有義務隨時或不時宣佈派發股息。

DIVIDEND POLICY

The Company adopted the Dividend Policy on 29 March 2021, aiming to provide shareholders of the Company with an annual dividend payout of not less than 35% of the annual core net profit available for distribution generated in any financial year, subject to the criteria set out below. Such declaration and payment of dividends shall remain to be determined at the absolute discretion of the Board and subject to all applicable requirements (including without limitation restrictions on dividend declaration and payment) under the Companies Law of the Cayman Islands and the Articles of Association of the Company.

In proposing any dividend payout, the Board shall also take into account the following criteria, including: (1) the Group's actual and expected financial performance; (2) shareholders' interests; (3) general business strategies; (4) retained earnings and distributable reserves of the Company and each of the other members of the Group; (5) the Group's indebtedness level, key financial ratios (such as the Group's debt to equity ratio and return on equity) and any financial covenants to which the Group is subject; (6) the Group's expected working capital requirements and future expansion plans; (7) liquidity position and future commitments at the time of declaration of dividend; (8) taxation considerations, and legal and regulatory restrictions; (9) possible effects on the Group's creditworthiness; (10) general economic conditions, business cycle of the Group's business and other internal or external factors that may have an impact on the business or financial performance and position of the Company; and (11) other factors that the Board deems appropriate.

The Board may from time to time pay to the shareholders such interim dividends subject to the Companies Law of the Cayman Islands and the Articles of Association of the Company. Except in the case of interim dividend, any dividends declared by the Company must be approved by an ordinary resolution of shareholders at an annual general meeting and must not exceed the amount recommended by the Board. Dividends may be distributed in the form of cash or shares subject to and in accordance with the Companies Law of the Cayman Islands and the Articles of Association of the Company. The Company will regularly review the Dividend Policy and reserve the right in its sole and absolute discretion to update, amend and/or modify the Dividend Policy at any time, and the Dividend Policy shall in no way constitute a legally binding commitment by the Company that dividends will be paid in any particular amount and/or in no way obligate the Company to declare a dividend at any time or from time to time.

企業管治報告 CORPORATE GOVERNANCE REPORT

董事會多元化政策

董事會已採納董事會多元化政策(「多元化政策」), 其中載列實現董事會多元化的方法。本集團深知 董事會多元化帶來的益處並視董事會層面日益多 元化為支持本集團達到戰略目標及維持可持續發 展的關鍵元素。

本集團將通過考慮多種因素來實現董事會多元化,包括但不限於專業經驗、才能、技能、知識、文化及教育背景、性別、年齡、種族及服務年期。我們董事組合具備均衡的經驗,包括全面管理、品牌提升、業務發展及財務經驗。此外,董事的年齡範圍為42至69歲,學位涵蓋會計、工程及經濟等多個專業。

提名委員會將不時檢討多元化政策及其實施,以 確保其實施並監控其持續效力。

企業管治職能

董事會負責履行企業管治守則之守則條文第D.3.1 條所載的企業管治責任。

董事會將檢討本公司的企業管治政策及常規、董事及高級管理人員培訓及持續專業發展、本公司 遵守法律及監管規定的政策及常規以及本公司遵守企業管治守則與其企業管治報告的披露事項。

董事獲鼓勵持續參與專業發展,以發展及更新其 知識及技能。本公司的公司秘書可不時按情況所 需提供有關聯交所上市公司董事角色、職能及職 責的最新書面培訓材料。

BOARD DIVERSITY POLICY

The Company has adopted a board diversity policy (the "Diversity Policy") which sets out the approach to achieve diversity of the Board. The Group recognizes the benefits of having a diversified Board and sees increasing diversity at the Board level as an essential element in supporting the attainment of the Group's strategic objectives and sustainable development.

The Group seeks to achieve diversity of our Board through the consideration of a number of factors, including but not limited to professional experience, talents, skills, knowledge, cultural and education background, gender, age, ethnicity and length of service. Our Directors have a balanced mix of experiences, including overall management, brand improvement, business development and finance experiences. Furthermore, the ages of our Directors range from 42 years old to 69 years old. The degrees of our Directors covers various majors including accounting, engineering and economics.

The Nomination Committee will review the Diversity Policy and its implementation from time to time to ensure its implementation and monitor its continued effectiveness.

CORPORATE GOVERNANCE FUNCTION

The Board is responsible for the corporate governance duties set out in code provision D.3.1 of the CG Code.

The Board would review the Company's corporate governance policies and practices, training and continuous professional development of the Directors and senior management, the Company's policies and practices on compliance with legal and regulatory requirements, and the Company's compliance with the CG Code and disclosure in its Corporate Governance Report.

The Directors are encouraged to participate in continuous professional development to develop and refresh their knowledge and skills. The company secretary of the Company may from time to time and as the circumstances require provide updated written training materials relating to the roles, functions and duties of a director of a company listed on the Stock Exchange.

董事對財務報表的責任

董事承擔編製本公司截至二零二零年十二月 三十一日止年度財務報表的責任。

董事並不知悉任何可能會對本公司持續經營能力造成重大疑慮的事件或情況的重大不確定因素。

董事持續專業發展

董事須及時了解身為本公司董事的職責以及本公司的經營方式、業務活動及發展。

本公司知悉董事參與合適的持續專業發展,以發展及更新其知識及技能的重要性,確保彼等對董事會的貢獻於知情下作出,並於適當時安排董事參與相關內部簡介及向董事派發有關主題的閱讀材料。董事獲鼓勵參與相關培訓課程,費用由本公司承擔。

截至二零二零年十二月三十一日止年度及於上市前,全體董事參與由本公司有關香港法律的法律顧問舉辦的培訓課程,內容有關上市規則及證券及期貨條例項下董事職務、職責及責任。

本公司將安排定期講座,為董事提供上市規則及 其他相關法律及監管規定不時的最新發展及變動。 董事亦獲提供本公司表現、狀況及前景的定期更 新,讓董事會整體及各董事履行職責。

DIRECTORS' RESPONSIBILITY IN RESPECT OF THE FINANCIAL STATEMENTS

The Directors acknowledge their responsibility for preparing the financial statements of the Company for the year ended 31 December 2020.

The Directors are not aware of any material uncertainties relating to events or conditions that may cast significant doubt upon the Company's ability to continue as a going concern.

CONTINUOUS PROFESSIONAL DEVELOPMENT OF DIRECTORS

Directors shall keep abreast of the responsibilities as a director of the Company and of the conduct, business activities and development of the Company.

The Company acknowledges the importance of directors participating in appropriate continuous professional development to develop and refresh their knowledge and skills to ensure that their contribution to the Board remains informed and relevant internally-facilitated briefings for the Directors have been arranged and reading material on relevant topics would be issued to the Directors where appropriate. They are encouraged to attend relevant training course at the Company's expenses.

During the year ended 31 December 2020 and prior to the Listing, all of the Directors participated in a training session conducted by the legal adviser of the Company as to Hong Kong law, on directors' duties, responsibilities and obligations under the Listing Rules and the SFO.

The Company will arrange regular seminars to provide Directors with updates on latest development and changes in the Listing Rules and other relevant legal and regulatory requirements from time to time. The Directors are also provided with regular updates on the Company's performance, position and prospects to enable the Board as a whole and each Director to discharge their duties.

企業管治報告 CORPORATE GOVERNANCE REPORT

核數師的職責及薪酬

本公司委任香港執業會計師安永會計師事務所(「安永」)擔任截至二零二零年十二月三十一日止年度的外部核數師。安永就於財務報表的報告責任發出的聲明載於本年報「獨立核數師報告書」一節。

下表載列截至二零二零年十二月三十一日止年度 就安永提供的審核及非審核服務已付/應付的費 用詳情:

AUDITOR'S RESPONSIBILITY AND REMUNERATION

The Company appointed Ernst & Young, Certified Public Accountants, Hong Kong ("EY") as the external auditor for the year ended 31 December 2020. A statement by EY about their reporting responsibilities for the financial statements is included in the section headed "Independent Auditor's Report" of this annual report.

Details of the fees paid/payable in respect of the audit and non-audit services provided by EY for the year ended 31 December 2020 are set out in the table below:

(人民幣百萬元)

	Services rendered	(RMB'million)
審核服務:	Audit services:	
年度審核	Annual audit	2.18
上市審核	IPO audit	6.85
非審核服務:	Non-audit services:	
上市內控諮詢服務	IPO internal control advisory service	1.18

風險管理及內部監控

董事會負責本公司的風險管理及內部監控系統及 持續檢討其成效。本集團內部審核團隊及高級管 理層則檢討本集團風險管理及內部監控系統的成 效。審核委員會每年至少開會兩次,以檢討內部 審核團隊及高級管理層的調查結果及推薦建議, 並向董事會匯報有關檢討結果。

風險管理及內部監控系統的設計旨在管理(而非消除)業務風險、防止本集團資產受到欺詐或其他違規情況的損害,以及提供合理(但非絕對)保證以防止出現重大財務錯誤陳述或虧損。此外,該系統可為妥善保存公平會計記錄提供基礎,並協助本公司遵守相關規則及法規。

RISK MANAGEMENT AND INTERNAL CONTROLS

The Board is responsible for the Company's risk management and internal control systems and for reviewing its effectiveness on an ongoing basis. The Group's internal audit team and senior management conduct reviews of the effectiveness of the risk management and internal control systems of the Group. The Audit Committee reviews the findings and recommendations of the internal audit team and the senior management in their meetings at least twice a year and reports to the Board on such review.

The risk management and internal control systems are designed to manage, rather than eliminate business risk; to help safeguard the Group's assets against fraud and other irregularities; and to give reasonable, but not absolute, assurance against material financial misstatement or loss. In addition, it should provide a basis for the maintenance of proper and fair accounting records and assist in the compliance with relevant rules and regulations.

自上市日期至本年報刊發日期,董事會已通過審 核委員會檢討本集團風險管理及內部監控系統的 整體有效性,涵蓋財務、營運以及合規監控及風 險管理職能以及風險評估結果。

董事會相信,概無存在可能影響本公司股東的重 大內部監控缺陷,並已落實有效、充分的風險管 理及內部控制系統以保障本集團的資產。審核委 員會及高級管理層持續共同監控風險管理政策的 實施,以確保政策及實施有效及充分。

披露內幕消息

本集團已參考證券及期貨事務監察委員會頒佈的 內幕消息披露指引,設置有關披露內幕消息的框 架。此框架列出合適及時地處理及發放內幕消息 的程序及內部控制,例如下列步驟:確定充足 情、對事宜及其對本公司可能產生的影響進行內 部評估,在需要時尋求專業意見,並核實事實。 向公眾全面披露資料前,知悉有關消息的任何證券。 士必須確定嚴守保密,不得買賣本公司任何證券。

公司秘書

本公司公司秘書(「公司秘書」)羅志力先生為一位 香港執業律師。儘管公司秘書並非本公司全職僱 員,惟彼向董事會匯報,並以其作為公司秘書的 身份就監管事項向董事會提出意見。本公司與公 司秘書之間的聯絡,主要由本公司執行董事陽紅 霞女士負責。於二零二零年內,公司秘書確認已 投放不少於15小時接受相關專業培訓。 From the Listing Date to the date of this annual report, the Board, through the Audit Committee, reviewed the overall effectiveness of the Group's risk management and internal control systems, covering financial, operational and compliance controls and risk management functions and results of risk assessment.

The Board believes that there are no material internal control deficiencies that may affect the shareholders of the Company and an effective and adequate risk management and internal control system is in place to safeguard the assets of the Group. The Audit Committee and senior management together monitor the implementation of risk management policies on an ongoing basis to ensure the policies and implementation are effective and sufficient.

DISCLOSURE OF INSIDE INFORMATION

The Group has in place a framework for the disclosure of inside information by reference to the Guidelines on Disclosure of Inside Information issued by the Securities and Futures Commission. The framework sets out the procedures and internal controls for the handling and dissemination of inside information in an appropriate and timely manner, such as steps to ascertain sufficient details, conduct internal assessment of the matter and its likely impact on the Company, seek professional advice where required and verification of the facts. Before the information is fully disclosed to the public, any persons who possess the knowledge of such information must ensure strict confidentiality and must not deal in any of the Company's securities.

COMPANY SECRETARY

The Company's company secretary ("Company Secretary"), Mr. Lo Chi Lik, Peter, is a practicing solicitor in Hong Kong. Although the Company Secretary is not a full time employee of the Company, he reports to the Board and in his capacity as Company Secretary advises the Board on governance matters. The primary contact person of the Company with the Company Secretary was Ms. Yang Hongxia, executive Director of the Company. The Company Secretary has confirmed that he has attended at least 15 hours of professional development in 2020.

企業管治報告 CORPORATE GOVERNANCE REPORT

股東權利

股東召開股東特別大會(「股東特別大會」)

根據組織章程細則第12.3條,董事會可在任何其認為適當的時候召開股東特別大會。股東大會亦可應一名或以上股東的書面要求而召開,該等股東須於作出要求之日持有附帶可於本公司股東大會投票權利的本公司繳足股本的股份不少於十分之一。有關書面要求須送達本公司於香港的主要辦事處(倘本公司不再設置上述主要辦事處,則為本公司的註冊辦事處),列明大會的主要商議事項並由請求人簽署。

倘董事會並未於提交要求當日起計21日內正式召開將於額外21日內舉行之會議,要求者本身或當中佔彼等所享有全部投票權過半數者,可按相同方式(盡可能接近董事會召開會議之方式)召開股東大會,惟如此召開之任何會議不得在提交要求當日起計三個月屆滿後舉行,而所有因董事會未能履行要求而令要求者產生之合理費用由本公司向要求者作出補償。

在股東大會提呈建議

組織章程細則並無供股東在股東大會上提呈建議的條文。有意提呈建議的股東可按照上一段「股東召開股東特別大會」所載程序要求本公司召開股東特別大會。股東提名人選參選董事的程序已上載至本公司網站。

SHARFHOLDERS' RIGHTS

CONVENING OF EXTRAORDINARY GENERAL MEETINGS ("EGM") BY SHAREHOLDERS

Pursuant to article 12.3 of the Articles of Association, the Board may, whenever it thinks fit, convene an extraordinary general meeting. General meetings shall also be convened on the written requisition of any one or more members holding together, as at the date of deposit of the requisition, shares representing not less than one-tenth of the paid up capital of the Company which carry the right of voting at general meetings of the Company. The written requisition shall be deposited at the principal office of the Company in Hong Kong or, in the event the Company ceases to have such a principal office, the registered office of the Company, specifying the objects of the meeting and signed by the requisitionist(s).

If the Board does not within 21 days from the date of deposit of the requisition proceed duly to convene the meeting to be held within a further 21 days, the requisitionist(s) themselves or any of them representing more than one-half of the total voting rights of all of them, may convene the general meeting in the same manner, as nearly as possible, as that in which meetings may be convened by the Board provided that any meeting so convened shall not be held after the expiration of three months from the date of deposit of the requisition, and all reasonable expenses incurred by the requisitionist(s) as a result of the failure of the Board shall be reimbursed to them by the Company.

PUTTING FORWARD PROPOSALS AT SHAREHOLDERS' MEETINGS

There are no provisions in the Articles of Association for the Shareholders to put forward proposals at general meetings. Shareholders who wish to put forward proposals may request the Company to convene an EGM in accordance with the procedures set out in the above paragraph headed "Convening of EGM by Shareholders". Procedures for shareholders to propose a person for election as a director have been uploaded to the Company's website.

向董事會查詢及聯絡詳情

本公司股東如對名下持股有任何問題,應向本公司的香港股份過戶登記分處卓佳證券登記有限公司(地址為香港皇后大道東183號合和中心54樓)提出。

此外,股東及投資人士可於任何時間聯絡本公司 投資關係部門查詢有關本公司刊發的資料。聯絡 詳情如下:

投資者關係

華潤萬象生活有限公司

廣東省深圳市南山區 深南大道9668號 華潤置地大廈B座30樓

電郵:ir_mixc@crland.com.cn

電話: 852-2877 2330/86-755 28681268 8700

傳真: 852-2877 9068

章程文件變動

本公司組織章程細則已經修訂及重列,自上市日期起生效並可於聯交所及本公司各自的網站查閱。除上文所披露者外,截至二零二零年十二月三十一日止年度,本公司並無對其章程文件作出任何重大變動。

PUTTING FORWARD ENQUIRIES TO THE BOARD AND CONTACT DETAILS

The shareholders of the Company shall direct their questions about their shareholdings to the Company's Hong Kong Branch Share Registrar, Tricor Investor Services Limited at Level 54, Hopewell Centre, 183 Queen's Road East, Hong Kong.

In addition, the shareholders and the investment community may at any time contact the Company's Investor Relations Department to enquire about the information published by the Company. The contact details are as follows:

Investor Relations

China Resources Mixc Lifestyle Services Limited

30/F., China Resources Land Building Tower B No. 9668 Shennan Avenue

Nanshan District, Shenzhen, China

Email: ir_mixc@crland.com.cn

Tel: 852-2877 2330/86-755 28681268 8700

Fax: 852-2877 9068

CHANGES IN CONSTITUTIONAL DOCUMENTS

The Company's Articles of Association has been amended and restated with effect from the Listing Date, and are available on the respective website of the Stock Exchange and the Company. Save as disclosed above, during the year ended 31 December 2020, the Company did not make any significant changes to its constitutional documents.



董事會報告 RFPORT OF THE DIRECTORS

本公司董事會欣然呈列本董事會報告連同本集團 截至二零二零年十二月三十一日止年度之綜合財 務報表。 The Board of the Company is pleased to present this report of Directors together with the consolidated financial statements of the Group for the year ended 31 December 2020.

董事

於截至二零二零年十二月三十一日止年度及直至 本年報日期任職的董事如下:

執行董事

喻霖康先生(總裁) (於二零二零年七月九日獲委任) 王海民先生(副總裁)

(於二零二零年八月三日獲委任)

魏小華女士(副總裁)

(於二零二零年八月三日獲委任)

陽紅霞女士(首席財務官)

(於二零二零年八月三日獲委任)

非執行董事

李欣先生(主席) (於二零二零年七月九日獲委任) 郭世清先生

獨立非執行董事

劉炳章先生

(於二零二零年十一月二十五日獲委任)

張國正先生

(於二零二零年十一月二十五日獲委任)

陳宗彝先生

(於二零二零年十一月二十五日獲委任)

秦虹女士

(於二零二零年十一月二十五日獲委任)

有關本公司董事及高級管理層的履歷詳情載於本 年報第33頁至第45頁「董事及高級管理層」一節。

DIRECTORS

The Directors who held office during the year ended 31 December 2020 and up to the date of this annual report are:

EXECUTIVE DIRECTORS

Mr. YU Linkang (President) (appointed on 9 July 2020) Mr. WANG Haimin (Vice president)

ivii. vvAnd Hairiiri (vice president,

(appointed on 3 August 2020)

Ms. WEI Xiaohua (Vice president)

(appointed on 3 August 2020)

Ms. YANG Hongxia (Chief financial officer)

(appointed on 3 August 2020)

NON-EXECUTIVE DIRECTORS

Mr. LI Xin (Chairman) (appointed on 9 July 2020)

Mr. GUO Shiqing

INDEPENDENT NON-EXECUTIVE DIRECTORS

Mr. LAU Ping Cheung Kaizer

(appointed on 25 November 2020)

Mr. CHEUNG Kwok Ching

(appointed on 25 November 2020)

Mr. CHAN Chung Yee Alan

(appointed on 25 November 2020)

Ms. QIN Hong

(appointed on 25 November 2020)

Biographical details of the Directors and senior management of the Company are set out in the section headed "Directors and Senior Management" on pages 33 to 45 of this annual report.

全球發售

本公司為於二零一七年五月十八日根據開曼群島 法例第22章公司法(一九六一年第3號法例,經綜 合及修訂)在開曼群島註冊成立的有限公司。本公 司的股份於二零二零年十二月九日在聯交所主板 上市。

主要業務

我們是中國領先的物業管理及商業運營服務供應 商。本集團為最大的住宅物業組合之一提供物業 管理及增值服務,亦管理及運營購物中心和寫字 樓等多種不斷擴大的商業物業組合。

有關本集團截至二零二零年十二月三十一日止年 度主要業務的分析載於本年報「管理層討論與分析」 一節。

業務回顧

本集團業務的中肯回顧包括本集團財務表現的分析及本集團業務未來可能發展的説明,內容載於本年報「管理層討論與分析」一節。相關討論構成董事會報告的一部分。本集團與對本集團具有重大影響及本集團成功發展所倚賴的利益相關方(包括僱員、客戶及供應商)的主要關係載於本報告。自截至二零二零年十二月三十一日止年度結束以來發生的影響本集團的事件載於本年報「資產負債表日期後的重大事項」一節。

GLOBAL OFFERING

The Company was incorporated in the Cayman Islands on 18 May 2017 as a limited liability company under the Companies Law, Cap 22 (Law 3 of 1961, as consolidated and revised) of the Cayman Islands. The Company's shares were listed on the Main Board of the Stock Exchange on 9 December 2020.

PRINCIPAL ACTIVITIES

The Group is a leading property management and commercial operational service provider in China. The Group provides property management and value-added services to one of the largest portfolios of residential properties, and also manages and operates a diversified and growing portfolio of commercial properties comprising shopping malls and office buildings.

Analysis of the principal activities of the Group during the year ended 31 December 2020 is set out in the section headed "Management Discussion and Analysis" of this annual report.

BUSINESS REVIEW

A fair review of the business of the Group including an analysis of the Group's financial performance and an indication of likely future developments in the Group's business is set out in the section headed "Management Discussion and Analysis" of this annual report. These discussions form part of the Report of the Directors. The Group's key relationship with its stakeholders (including employees, customers and suppliers) who have a significant impact on the Group and on which the Group's success depends, is set out in this report. Events affecting the Group that have occurred since the end of the financial year ended 31 December 2020 is set out in the section headed "Important Events After The Balance Sheet Date" in this annual report.



董事會報告 RFPORT OF THE DIRECTORS

主要風險及不確定性

本集團的財務狀況、經營業績、業務及前景受到 諸多風險及不確定性的影響。本集團已識別的風 險及不確定性如下:

物業管理及商業運營服務市場的增長 視乎整體經濟及市場狀況

整體經濟及市場狀況的變動(包括國際、國內、地區及當地經濟狀況的變動、市場波動、住宅及商業地產的需求下降、房地產估值下降、全球資本或信貸市場波動)亦可能對中國物業管理及商業運營服務市場產生消極影響,進而對中國物業管理及商業運營服務市場產生重大不利影響,進而對本集團產生重大不利影響。

本集團物業管理及商業運營服務的一 大部分乃提供予華潤集團及華潤置地 開發及/或擁有的物業

由於本集團對華潤集團及華潤置地的業務策略或可能影響彼等業務經營的任何因素並無控制權,華潤集團及華潤置地業務經營或彼等開發新物業能力的任何不利變動或會影響本集團取得新服務合同的能力。此外,概不能保證本集團與華潤集團及華潤置地的全部服務合同將能在屆滿時重續。

本集團有意在策略上透過與獨立第三方合作 拓展其業務。然而,概不能保證其在未來自 獨立第三方發展商承接更多項目或與之簽署 更多服務合同的情況下將能維持現有的收益 水平及盈利能力。

PRINCIPAL RISKS AND UNCERTAINTIES

The Group's financial condition, results of operations, businesses and prospects may be affected by a number of risks and uncertainties. The key risks and uncertainties identified by the Group are set out as follows:

 THE GROWTH OF PROPERTY MANAGEMENT AND COMMERCIAL OPERATION SERVICE MARKETS DEPENDS ON GENERAL ECONOMIC AND MARKET CONDITIONS

Changes in the general economic and market conditions including changes in international, national, regional and local economic conditions, market volatility, declining demand for residential or commercial real estate, falling real estate values, disruption to the global capital or credit markets may also negatively affect the PRC property management and commercial operational service markets which could, in turn, have a material adverse effect on the PRC property management and commercial operational service markets which could, in turn, have a material adverse effect on the Group.

A SIGNIFICANT PORTION OF THE GROUP'S
 PROPERTY MANAGEMENT AND COMMERCIAL
 OPERATIONAL SERVICES WAS PROVIDED IN
 RELATION TO PROPERTIES DEVELOPED AND/OR
 OWNED BY CR GROUP AND CR LAND

As the Group does not have control over the business strategies of CR Group and CR Land, nor any factor that may affect their business operations, any adverse development in the operations of CR Group and CR Land or their ability to develop new properties may affect the Group's ability to procure new service contracts. In addition, there can be no assurance that all of the Group's service contracts with CR Group and CR Land will be renewed successfully upon their expiration.

The Group intends to strategically expand its business through collaboration with independent third parties. However, there can be no assurance that it will maintain its current revenue levels and profitability if it takes on more projects from, or sign more service contracts with, independent third-party developers in the future.

本集團的持續成功取決於其保持、提 升及利用其品牌價值的能力

本集團以「華潤」的字號提供物業管理服務 及主要以「萬象城」及「萬象匯」的品牌提供 商業運營及分租服務。有關本集團品牌的任 何重大負面宣傳及其品牌名稱或相關商標的 任何未授權使用均能損害其品牌價值、市場 聲譽及競爭優勢。

保護本集團品牌(包括相關商標)或會消耗大量的財務及運營資源。此外,本集團所採納的保護品牌的措施未必能充分保障其權利或避免第三方侵犯或盜用其商標。即使能夠發現侵犯或盜用商標的行為,本集團未必能對所有相關商標採取強制行動。第三方未經授權使用本集團品牌或會影響其品牌。再會面內方,本集團不斷拓展業務,本集團或會產權,這或會限制我們按照其業務目標使用品牌。

有關本集團所面臨上述及其他風險及不確定性的 詳情,請參閱招股章程「風險因素」一節。此外, 本集團已採納完備的風險管理及內部控制系統, 有關詳情載於本年報企業管治報告一節。

THE GROUP'S CONTINUED SUCCESS DEPENDS ON ITS ABILITY TO PRESERVE, GROW AND LEVERAGE THE VALUE OF ITS BRANDS

The Group provides property management services under the trade name of "華潤" (China Resources) and commercial operational and subleasing services mainly under brands of "萬象城" (MIXC) and "萬象匯" (MIXONE). Any material negative publicity associated with the Group's brands and any unauthorized use of its brand names or related trademarks could diminish the value of its brands, market reputation and competitive advantages.

The protection of the Group's brands, including related trademarks, may require the expenditure of significant financial and operational resources. Moreover, the steps the Group takes to protect its brands may not adequately protect its rights or prevent third parties from infringing or misappropriating its trademarks. Even when infringement or misappropriation of its trademarks is detected, the Group may not be able to enforce all such trademarks. Any unauthorized use by third parties of the Group's brands may adversely affect its brands. Furthermore, as the Group continues to expand its business, there is a risk that the Group may face claims of infringement or other alleged violations of third-party intellectual property rights, which may restrict us from leveraging its brands in a manner consistent with its business goals.

For details of the above and other risks and uncertainties faced by the Group, please refer to the section headed "Risk Factors" in the Prospectus. In addition, the Group has adopted a sound risk management and internal control systems, details of which are set out in the section headed Corporate Governance Report of this annual report.



董事會報告 REPORT OF THE DIRECTORS

環境政策及表現

本集團致力遵守適用環境保護法律法規經營業務,並已根據適用中國法律法規的規定標準實施相關環境保護措施。

有關本集團環境政策及表現的進一步詳情,將於本公司適當時候刊發的截至二零二零年十二月 三十一日止年度的環境、社會及管治報告中披露。

遵守有關法律及法規

如董事會及管理層所知,本集團在所有重大方面 全面遵守對本集團業務及運營造成重大影響的相 關法律法規。於截至二零二零年十二月三十一日 止年度,本集團並無嚴重違反或不遵守適用法律 法規。

人力資源

ENVIRONMENTAL POLICIES AND PERFORMANCE

The Group is committed to operate its business in compliance with applicable environmental protection laws and regulations and has implemented relevant environmental protection measures in compliance with the required standards under applicable PRC laws and regulations.

Further details of the Group's environmental policies and performance will be disclosed in the environmental, social and governance report of the Company for the year ended 31 December 2020 to be published in due course.

COMPLIANCE WITH THE RELEVANT LAWS AND REGULATIONS

As far as the Board and management are aware, the Group has complied in all material aspects with the relevant laws and regulations that have a significant impact on the business and operation of the Group. During the year ended 31 December 2020, there was no material breach of, or non-compliance, with applicable laws and regulations by the Group.

HUMAN RESOURCES

The Group believes that the expertise, experience and professional development of the employees contribute to the growth of the Group. The human resources department of the Group manages, trains and hires employees. As at 31 December 2020, the Group had 27,077 (As at 30 June 2020: 26,427) employees. The Group believes in the importance of attraction, recruitment and retention of quality employees in achieving the Group's success. The Group's success depends on our ability to attract, retain and motivate qualified personnel. Compensation for the Group's employees typically consists of basic salary, allowances and subsidies (transportation, communication, housing subsidies and allowances for staff relocated from other places), welfare (lunch subsidies, cold and heat prevention subsidies), performance-based bonus and year-end bonus. The Group provides the employees with basic pension scheme, basic medical insurance, workplace injury insurance, unemployment insurance, maternity insurance and housing providence funds in accordance with relevant PRC laws and regulations. For the remuneration expenses for the year ended 31 December 2020, please refer to Note 10 to the consolidated financial statements in this annual report.

退休福利計劃

中國附屬公司的僱員均為中國政府經營的國家管理退休福利計劃成員。中國附屬公司的僱員須按彼等薪金的若干百分比向退休福利計劃供款。本集團於該退休福利計劃之唯一責任為作出計劃規定的供款。

有關本集團退休金責任之詳情載於本年報綜合財 務報表附註2.4。

持續關連交易

以下交易構成本集團截至二零二零年十二月 三十一日止年度的持續關連交易:

非豁免持續關連交易(須遵守申報、年度審閱及公告規定)

1. 物業租賃

背景

本公司與華潤置地於二零二零年十一月二十日訂立物業租賃框架協議(「華潤置地物業租賃框架協議),據此,(1)本集團可不時自華潤置地及其聯營公司(「華潤置地關連人士」)租賃若干物業自用作辦公室及/或員工宿舍;(2)華潤置地關連人士可不時自本集團租賃若干物業自用作辦公室;及(3)華潤置地關連人士可作為租戶按商業分租模式租賃若干由本集團管理的零售空間。

RETIREMENT BENEFITS SCHEME

The employees of the PRC subsidiaries are members of the state-managed retirement benefits scheme operated by the PRC government. The employees of the PRC subsidiaries are required to contribute a certain percentage of their payroll to the retirement benefits scheme to fund the benefits. The only obligation of the Group with respect to this retirement benefits scheme is to make the required contributions under the scheme.

Details of the pension obligations of the Group are set out in Note 2.4 to the consolidated financial statements in this annual report.

CONTINUING CONNECTED TRANSACTIONS

The following transactions constituted continuing connected transactions of the Group for the year ended 31 December 2020:

NON-EXEMPT CONTINUING CONNECTED TRANSACTIONS (SUBJECT TO REPORTING, ANNUAL REVIEW AND ANNOUNCEMENT REQUIREMENTS)

1. PROPERTY LEASING

Background

The Company entered into the property leasing framework agreement with CR Land on 20 November 2020 (the "CR Land Property Leasing Framework Agreement"), pursuant to which (1) the Group may, from time to time, lease certain properties from CR Land and its associates (the "CR Land Connected Persons") as office and/or employee quarter(s) for our own use, (2) the CR Land Connected Persons may, from time to time, lease certain properties from our Group as office for its own use, and (3) the CR Land connected persons may lease certain retail spaces managed by the Group as tenants under the commercial subleasing model.

董事會報告 REPORT OF THE DIRECTORS

華潤置地物業租賃框架協議的初步年期為自 上市日期起至二零二二年十二月三十一日, 可經雙方同意後重續。

截至二零二零年十二月三十一日止年度,華 潤置地物業租賃框架協議項下之已付/已收 款項載列如下: The initial term of the CR Land Property Leasing Framework Agreement commenced on the Listing Date until 31 December 2022, subject to renewal by mutual consent.

The amount paid/received in respect of the CR Land Property Leasing Framework Agreement for the year ended 31 December 2020 is set out below:

(人民幣千元)

(RMB'000)

(1)	本集團自華潤置地關連人士租用物業	(1)	The Group leasing from the CR Land Connected	
			Persons	58,857
(2)	華潤置地關連人士自本集團租用物業	(2)	CR Land Connected Persons leasing from the Group	-
(3)	華潤置地關連人士根據商業分租模式自本 集團租用物業	(3)	CR Land Connected Persons leasing from the Group under the commercial subleasing mode	1,567

截至二零二零年十二月三十一日止年度及截至二零二二年十二月三十一日止兩個年度各年,華潤置地物業租賃框架協議的年度上限載列如下:

The annual cap in respect of the CR Land Property Leasing Framework Agreement for the year ended 31 December 2020 and each of the two years ending 31 December 2022 is set out below:

截至十二月三十一日止年度之建議年度上限 (人民幣千元)

Proposed annual caps (RMB'000) for the year ending 31 December

			2020	2021	2022
(1)	本集團自華潤置地關 (1)	The Group leasing from the CR			
	連人士租用物業(附註1)	Land Connected Persons (Note 1)	86,396	96,459	108,357
(2)	華潤置地關連人士自 (2)	CR Land Connected Persons			
	本集團租用物業	leasing from the Group	_	5,175	13,662
(3)	華潤置地關連人士根 (3)	CR Land Connected Persons			
	據商業分租模式自本	leasing from the Group under			
	集團租用物業	the commercial subleasing model	4,167	20,072	24,087

附註1: 年度上限指估計租金及若干物業租賃所確認的使用權資產。截至二零二零年、二零二一年及二零二二年十二月三十一日止三個年度,年度上限分別為人民幣86.396百萬元(其中約人民幣83.435百萬元將確認為若干物業租賃的使用權資產及約人民幣96.459百萬元(其中約人民幣91.778百萬元將確認為若干物業租賃的使用權資產及約人民幣4.681百萬元將確認為租金)及人民幣108.357百萬元(其中約民幣100.956百萬元將確認為若干物業租賃的使用權資產及約人民幣7.400百萬元將確認為租金)。

Note 1: The annual caps refer to both estimated rental payment and recognition of right-of-use assets from certain property leases. For the three years ending 31 December 2020, 2021 and 2022, the annual caps are RMB86,396 thousands (among which approximately RMB83,435 thousands will be recognized as right-of-use assets from the certain property leases, and approximately RMB2,961 thousands will be rental payment), RMB96,459 thousands (among which approximately RMB91,778 thousands will be recognized as right-of-use assets from certain property leases, and approximately RMB4,681 thousands will be rental payment) and RMB108,357 thousands (among which approximately RMB100,956 thousands will be recognized as right-of-use assets from certain property leases, and approximately RMB100,956 thousands will be recognized as right-of-use assets from certain property leases, and approximately RMB7,400 thousands will be rental payment).

2. 物業租賃

背景

本公司與華潤(集團)於二零二零年十一月二十日訂立物業租賃框架協議(「華潤(集團)物業租賃框架協議」),據此,(1)本集團可不時自華潤集團及其聯營公司(不包括華潤置地關連人士)(「華潤(集團)關連人士」)租賃若干物業自用作辦公室:(2)華潤(集團)關連人士可不時自本集團租賃若干物業用於運營:及(3)華潤(集團)關連人士可作為租戶按商業分租模式租賃若干由本集團管理的零售空間。

華潤(集團)物業租賃框架協議的初步年期為 自上市日期起至二零二二年十二月三十一 日,可經雙方同意後續期。

2. PROPERTY LEASING

Background

The Company entered into the property leasing framework agreement with CR Holdings on 20 November 2020 (the "CRH Property Leasing Framework Agreement"), pursuant to which (1) the Group may, from time to time, lease certain properties from the CR Group and its associates (excluding the CR Land Connected Persons) ("CRH Connected Persons") as office for its own use, (2) the CRH Connected Persons may, from time to time, lease certain properties from the Group for its operation, and (3) the CRH Connected Persons may lease certain retail spaces managed by the Group as tenants under the commercial subleasing model.

The initial term of the CRH Property Leasing Framework Agreement commenced on the Listing Date until 31 December 2022, subject to renewal by mutual consent.



董事會報告 REPORT OF THE DIRECTORS

截至二零二零年十二月三十一日止年度,本 集團根據華潤(集團)物業租賃框架協議支 付/收取的金額載列如下: The amount paid/received in respect of the CRH Property Leasing Framework Agreement for the year ended 31 December 2020 is set out below:

(人民幣千元)

(RMB'000)

(1)	本集團自華潤(集團)關連人士租用物業	(1)	The Group leasing from the CRH Connected	
			Persons	_
(2)	華潤(集團)關連人士自本集團租用物業	(2)	CRH Connected Persons leasing from the Group	_
(3)	華潤(集團)關連人士按商業分租模式	(3)	CRH Connected Persons leasing from the Group	
	自本集團租用物業		under the commercial subleasing model	7,923

截至二零二零年十二月三十一日止年度及截至二零二二年十二月三十一日止兩個年度各年,華潤(集團)物業租賃框架協議的年度上限載列如下:

The annual cap in respect of CRH Property Leasing Framework Agreement for the year ended 31 December 2020 and each of the two years ending 31 December 2022 is set out below:

截至十二月三十一日止年度建議年度上限 (人民幣千元)

Proposed annual caps (RMB'000) for the year ending 31 December

			2020	2021	2022
(1)	本集團自華潤(集團) (1)	· · · · · · · · · · · · · · · · · · ·	12.051	16.256	20.564
(2)	關連人士租用物業 ⁽¹⁾ 華潤(集團)關連人士 (2)	Connected Persons ⁽¹⁾ CRH Connected Persons leasing	12,851	16,256	20,564
	自本集團租用物業	from the Group	25	51	55
(3)	華潤(集團)關連人士 (3) 按商業分租模式自本	CRH Connected Persons leasing from the Group under the			
	集團租用物業	commercial subleasing model	11,963	21,534	34,454

- (1) 截至二零二零年、二零二一年及二零二二年 十二月三十一日止三個年度,因租賃預期將為 長期租賃,故所有年度上限均指使用權資產確 認。
- (1) For the three years ending 31 December 2020, 2021 and 2022, all the annual caps refer to recognition of right-of-use assets as the leases are expected to be long term leases.

3. 購買停車位

背景

本公司與華潤置地於二零二零年十一月二十日訂立停車位購買框架協議(「停車位購買框架協議」),據此,本集團可不時訂立交易以購買由華潤置地關連人士所擁有的若干未售停車位的擁有權及/或使用權。

停車位購買框架協議的初步年期為自上市日 期起至二零二二年十二月三十一日,可經雙 方同意後續期。

截至二零二零年十二月三十一日止年度,本集團根據停車位購買框架協議支付的購買金額為人民幣117.218百萬元。截至二零二零年十二月三十一日止年度,停車位購買框架協議的年度購買金額之年度上限為人民幣232.068百萬元及截至二零二一年十二月三十一日及二零二二年十二月三十一日止兩個年度各年分別為人民幣350.000百萬元及人民幣350.000百萬元。

3. PURCHASE OF PARKING SPACES

Background

The Company entered into the parking spaces purchase framework agreement with CR Land on 20 November 2020 (the "Parking Spaces Purchase Framework Agreement"), pursuant to which the Group may, from time to time, enter into transactions to purchase the ownership of and/or the right to use certain unsold parking spaces which are owned by the CR Land Connected Persons.

The initial term of the Parking Spaces Purchase Framework Agreement commenced on the Listing Date until 31 December 2022, subject to renewal by mutual consent.

The purchase amount paid under the Parking Spaces Purchase Framework Agreement for the year ended 31 December 2020 is RMB117,218 thousands. The annual cap of the annual purchase amounts in respect of the Parking Spaces Purchase Framework Agreement for the year ended 31 December 2020 is RMB232,068 thousands and for each of the two years ending 31 December 2021 and 31 December 2022 is RMB350,000 thousands and RMB350,000 thousands respectively.



4. 採購貨品與服務

背景

本公司與華潤(集團)於二零二零年十一月二十日訂立採購及提供貨品與服務框架協議(「華潤(集團)採購框架協議」),據此,(1)本集團可不時自華潤(集團)關連人士採購若干種類的貨品及服務,包括員工制服、食品及公用資源(燃氣及電力)(為方便管理,本公司已將該等交易整合);(2)華潤(集團)關連人士可不時通過積分兑換的方式為華潤通相關用戶自本集團採購營銷服務。

華潤(集團)採購框架協議的初步年期為自上 市日期起至二零二二年十二月三十一日,可 經雙方同意後續期。

截至二零二零年十二月三十一日止年度,本 集團根據華潤(集團)採購框架協議支付/收 取的年度金額載列如下:

4. PROCUREMENT OF GOODS AND SERVICES

Background

The Company entered into the procurement of and provision of goods and services framework agreement with CR Holdings on 20 November 2020 (the "CRH Procurement Framework Agreement"), pursuant to which (1) the Group may, from time to time, procure from the CRH Connected Persons certain types of goods and services which include staff uniforms, food items and utilities (gas and electricity) which are aggregated by the Company to streamline the management of these transactions; (2) the CRH Connected Persons may, from time to time, procure from the Group marketing services for the respective users in the CR Life Club (華潤通) through points conversion.

The initial term of the CRH Procurement Framework Agreement commenced on the Listing Date until 31 December 2022, subject to renewal by mutual consent.

The annual amounts paid/received under the CRH Procurement Framework Agreement for the year ended 31 December 2020 is set out below:

(人民幣千元) (RMB'000)

本集團的購買金額	Purchase amount by the Group	34.641
華潤(集團)關連人士的購買金額	Purchase amount by the CRH Connected Persons	19

截至二零二零年十二月三十一日及截至二零 二二年十二月三十一日止兩個年度各年,華 潤(集團)採購框架協議的年度上限載列如 下: The annual cap in respect of CRH Procurement Framework Agreement for the year ended 31 December 2020 and each of the two years ending 31 December 2022 is set out below:

截至十二月三十一日止年度建議年度上限 (人民幣千元)

Proposed annual caps (RMB'000) for the year ending 31 December

		2020	2021	2022
本集團的購買金額	Purchase amount by the Group	68,550	101,662	151,476
華潤(集團)關連人士的	Purchase amount by the CRH			
購買金額	Connected Persons	115	253	278

5. 提供商業運營服務

背景

本公司與華潤(集團)於二零二零年十一月二十日訂立提供商業運營服務(商業物業)框架協議(「華潤(集團)商業運營服務框架協議」),據此,本集團可不時向華潤(集團)關連人士的商業物業(包括購物中心及寫字樓)提供商業運營服務。商業運營服務包括(i)開業前管理服務,例如定位及設計管理服務,例如開業前管理服務及(ii)運營管理服務,例如開業籌備服務、租戶指導、消費者管理及市場推廣及宣傳。

華潤(集團)商業運營服務框架協議的初步年期為自上市日期起至二零二二年十二月三十一日,可經雙方同意後續期。

截至二零二零年十二月三十一日止年度,本集團根據華潤(集團)商業運營服務框架協議收取的服務費為人民幣6.521百萬元。截至二零二零年十二月三十一日止年度,華潤(集團)商業運營服務框架協議的年度服務費之年度上限為人民幣11.160百萬元及截至二零二一年十二月三十一日及二零二二年十二月三十一日止兩個年度各年分別為人民幣142.984百萬元及人民幣147.612百萬元。

5. PROVISION OF COMMERCIAL OPERATIONAL SERVICES

Background

The Company have entered into the provision of commercial operational services (commercial properties) framework agreement with CR Holdings on 20 November 2020 (the "CRH Commercial Operational Services Framework Agreement"), pursuant to which the Group may, from time to time, provide commercial operational services to the CRH Connected Persons for their commercial properties (including shopping malls and office buildings). The commercial operational services include (i) pre-opening management services (such as positioning and design management services, and tenant sourcing and management services) and (ii) operation management services (such as opening preparation services, tenant coaching, consumer management, and marketing and promotion).

The initial term of the CRH Commercial Operational Services Framework Agreement commenced on the Listing Date until 31 December 2022, subject to renewal by mutual consent.

The service fee received by the Group under the CRH Commercial Operational Services Framework Agreement for the year ended 31 December 2020 is RMB6,521 thousands. The annual cap of the annual service fee amounts in respect of the CRH Commercial Operational Services Framework Agreement for the year ended 31 December 2020 is RMB11,160 thousands and for each of the two years ending 31 December 2021 and 31 December 2022 is RMB142,984 thousands and RMB147,612 thousands respectively.



6. 提供增值服務(社區增值服務及針對 物業開發商的增值服務)

6. PROVISION OF VALUE-ADDED SERVICES (COMMUNITY VALUE-ADDED SERVICES AND VALUE-ADDED SERVICES TO PROPERTY DEVELOPERS)

背景

本公司與華潤(集團)於二零二零年十一月二十日訂立增值服務框架協議(「華潤(集團)增值服務框架協議」),據此,本集團可不時就華潤(集團)關連人士開發及/或擁有的住宅物業及其他非商業物業向彼等提供增值服務。所提供的增值服務包括社區增值服務(例如社區生活服務及經紀及資產服務)及針對物業開發商的增值服務(例如顧問服務、前期籌備服務及交付前營銷配合服務)。

華潤(集團)增值服務框架協議的初步年期為 自上市日期起至二零二二年十二月三十一 日,可經雙方同意後續期。

截至二零二零年十二月三十一日止年度,本 集團根據華潤(集團)增值服務框架協議收取 的服務費載列如下:

Background

The Company entered into the value-added services framework agreement with CR Holdings on 20 November 2020 (the "CRH Value-added Services Framework Agreement"), pursuant to which the Group may from time to time, provide value-added services to the CRH Connected Persons for the residential properties and other non-commercial properties developed and/ or owned by them. The value-added services to be provided include community value-added services (such as community living services and brokerage and assets services) and value-added services to property developers (such as consultancy services, preliminary preparation services and pre-delivery marketing services).

The initial term of the CRH Value-added Services Framework Agreement commenced on the Listing Date until 31 December 2022, subject to renewal by mutual consent.

The fees received by the Group under the CRH Value-added Services Framework Agreement for the year ended 31 December 2020 is set out below:

(人民幣千元) (RMB'000)

本集團就社區增值服務收取的費用	Fees received by the Group for the community	
	value-added services	509
本集團就針對物業開發商的	Fees received by the Group for the value-added	
增值服務收取的費用	services to property developers	9,263
總計	Total	9,772

截至二零二零年十二月三十一日止年度及截至二零二二年十二月三十一日止兩個年度各年,華潤(集團)增值服務框架協議的年度上限載列如下:

The annual cap in respect of the CRH Value-added Services Framework Agreement for the year ended 31 December 2020 and each of the two years ending 31 December 2022 is set out below:

截至十二月三十一日止年度建議年度上限 (人民幣千元)

Proposed annual caps (RMB'000) for the year ending 31 December

	2020	2021	2022
本集團就社區增值服務將 Fees to be received by the Group for			
收取的費用 the community value-added services	1,392	6,124	13,851
本集團就針對物業開發商的 Fees to be received by the Group for			
增值服務將收取的費用 the value-added services to property			
developers	21,240	27,790	29,463
總計 Total	22,632	33,914	43,314

非豁免持續關連交易(須遵守申報、年度審閱、公告及獨立股東批准規定)

NON-EXEMPT CONTINUING CONNECTED TRANSACTIONS (SUBJECT TO REPORTING, ANNUAL REVIEW, ANNOUNCEMENT AND INDEPENDENT SHAREHOLDERS' APPROVAL REQUIREMENTS)

7. 提供物業管理服務

背景

本公司與華潤置地於二零二零年十一月二十日訂立提供物業管理服務框架協議(「華潤置地物業管理服務框架協議」),據此,本集團可不時就華潤置地關連人士開發及/或擁有的住宅及/或商業物業及其他物業向彼等提供物業管理服務。

華潤置地物業管理服務框架協議的初步年期 為自上市日期起至二零二二年十二月三十一 日,可經雙方同意後續期。

7. PROVISION OF PROPERTY MANAGEMENT SERVICES

Background

The Company entered into the provision of property management services framework agreement with CR Land on 20 November 2020 (the "CR Land Property Management Services Framework Agreement"), pursuant to which the Group may, from time to time, provide property management services to the CR Land Connected Persons for the residential and/or commercial properties and other properties developed and/or owned by them.

The initial term of the CR Land Property Management Services
Framework Agreement commenced on the Listing Date until 31
December 2022, subject to renewal by mutual consent.

截至二零二零年十二月三十一日止年度,本 集團根據華潤置地物業管理服務框架協議收 取的物業管理費載列如下: The property management fees received by our Group under the CR Land Property Management Services Framework Agreement for the year ended 31 December 2020 is set out below:

(人民幣千元)

(RMB'000)

本集團收取的物業管理費(商業物業)	Property management fees received by the Group (for commercial properties)	662,824
本集團收取的物業管理費 (住宅物業及其他非商業物業)	Property management fees received by the Group (for residential properties and other non-commercial	,
	properties)	239,138
總計	Total	901,962

截至二零二零年十二月三十一日止年度及截至二零二二年十二月三十一日止兩個年度各年,華潤置地物業管理服務框架協議的年度上限載列如下:

The annual cap in respect of CR Land Property Management Services Framework Agreement for the year ended 31 December 2020 and each of the two years ending 31 December 2022 is set out below:

截至十二月三十一日止年度建議年度上限 (人民幣千元)

Proposed annual caps (RMB'000) for the year ending 31 December

	2020	2021	2022
本集團將收取的物業管理費 Property management fees to be			
(商業物業) received by the Group (for			
commercial properties)	971,489	662,057	845,405
本集團將收取的物業管理費 Property management fees to be			
(住宅物業及其他非商業 received by the Group (for			
物業) residential properties and other			
non-commercial properties)	378,475	531,894	735,832
總計 Total	1,349,964	1,193,951	1,581,237

8. 提供商業運營服務

背景

本公司與華潤置地於二零二零年十一月二十日訂立提供商業運營服務(商業物業)框架協議(「華潤置地商業運營服務框架協議」),據此,本集團可不時向華潤置地關連人士提供商業物業(包括購物中心及寫字樓)商業運營服務。商業運營服務包括(i)開業前管理服務(例如定位及設計管理服務與招商及管理服務)及(ii)運營管理服務(例如開業籌備服務、租戶指導、消費者管理及市場推廣及宣傳)。

華潤置地商業運營服務框架協議的初步年期 為自上市日期起至二零二二年十二月三十一 日,可經雙方同意後續期。

截至二零二零年十二月三十一日止年度,本集團根據華潤置地商業運營服務框架協議收取的服務費為人民幣819.190百萬元。截至二零二零年十二月三十一日止年度,華潤置地商業運營服務框架協議的年度購買金額之年度上限為人民幣904.638百萬元及截至二零二一年十二月三十一日止兩個年度各年分別為人民幣1,581.347百萬元及人民幣1,807.973百萬元。

8. PROVISION OF COMMERCIAL OPERATIONAL SERVICES

Background

The Company entered into the provision of commercial operational services (commercial properties) framework agreement with CR Land on 20 November 2020 (the "CR Land Commercial Operational Services Framework Agreement"), pursuant to which the Group may, from time to time, provide commercial operational services to the CR Land Connected Persons for their commercial properties (including shopping malls and office buildings). The commercial operational services include (i) pre-opening management services (such as positioning and design management services, and tenant sourcing and management services) and (ii) operation management services (such as opening preparation services, tenant coaching, consumer management and marketing and publicity).

The initial term of the CR Land Commercial Operational Services Framework Agreement commenced on the Listing Date until 31 December 2022, subject to renewal by mutual consent.

The service fees received by the Group under the CR Land Commercial Operational Services Framework Agreement for the year ended 31 December 2020 is RMB819,190 thousands. The annual cap of the annual purchase amounts in respect of the CR Land Commercial Operational Services Framework Agreement for the year ended 31 December 2020 is RMB904,638 thousands and for each of the two years ending 31 December 2021 and 31 December 2022 is RMB1,581,347 thousands and RMB1,807,973 thousands respectively.



提供增值服務(社區增值服務及針對 物業開發商的增值服務)

9. PROVISION OF VALUE-ADDED SERVICES (COMMUNITY VALUE-ADDED SERVICES AND VALUE-ADDED SERVICES TO PROPERTY DEVELOPERS)

背景

本公司與華潤置地於二零二零年十一月二十日訂立增值服務框架協議(「華潤置地增值服務框架協議(「華潤置地增值服務框架協議」),據此,本集團可不時就華潤置地關連人士開發及/或擁有的住宅物業及其他非商業物業向彼等提供增值服務。所提供的增值服務包括社區增值服務(例如社區生活服務及經紀及資產服務)及針對物業開發商的增值服務(例如顧問服務、前期籌備服務及交付前營銷配合服務)。

華潤置地增值服務框架協議的初步年期為自 上市日期起至二零二二年十二月三十一日, 可經雙方同意後續期。

截至二零二零年十二月三十一日止年度,本 集團根據華潤置地增值服務框架協議收取的 服務費載列如下:

Background

The Company entered into the value-added services framework agreement with CR Land on 20 November 2020 (the "CR Land Value-added Services Framework Agreement"), pursuant to which the Group may, from time to time, provide value-added services to the CR Land Connected Persons for the residential properties and other non-commercial properties developed and/ or owned by them. The value-added services to be provided include community value-added services (such as community living services and brokerage and assets services) and value-added services to property developers (such as consultancy services, preliminary preparation services and pre-delivery marketing services).

The initial term of the CR Land Value-added Services Framework Agreement commenced on the Listing Date until 31 December 2022, subject to renewal by mutual consent.

The service fees received by our Group under the CR Land Value-added Services Framework Agreement for the year ended 31 December 2020 is set out below:

(人民幣千元) (RMB'000)

本集團就社區增值服務收取的費用	Fees received by the Group for the community	
	value-added services	24,614
本集團就針對物業開發商的	Fees received by the Group for the value-added	
增值服務收取的費用	services to property developers	532,350
總計	Total	556,964

截至二零二零年十二月三十一日止年度及截至二零二二年十二月三十一日止兩個年度各年,華潤置地增值服務框架協議的年度上限載列如下:

The annual cap in respect of the CR Land Value-added Services Framework Agreement for the year ended 31 December 2020 each of the two years ending 31 December 2022 is set out below:

截至十二月三十一日止年度建議年度上限 (人民幣千元)

Proposed annual caps (RMB'000) for the year ending 31 December

	2020	2021	2022
本集團就社區增值服務將 Fees to be received by the Group for			
收取的費用 the community value-added services	51,880	91,700	110,604
本集團就針對物業開發商的 Fees to be received by the Group for			
增值服務將收取的費用 the value-added services to property			
developers	660,289	863,897	915,919
總計 Total	712,169	955,597	1,026,523

10. 採購貨品與服務

背景

本公司與華潤置地於二零二零年十一月二十日訂立採購貨品與服務框架協議(「華潤置地採購框架協議」),據此,本集團可不時自華潤置地關連人士採購若干種類的貨品及服務,包括室內設計與施工、購買傢俱及固定裝置和公用資源(水電)。

華潤置地採購框架協議初步年期為自上市日期起至二零二二年十二月三十一日,可經雙方同意後續期。

截至二零二零年十二月三十一日止年度,本集團根據華潤置地採購框架協議支付的購買金額為人民幣141.033百萬元。截至二零二零年十二月三十一日止年度,華潤置地採購框架協議的年度購買金額之年度上限為人民幣299.111百萬元及截至二零二一年十二月三十一日及二零二二年十二月三十一日止兩個年度各年分別為人民幣590.954百萬元及人民幣860.366百萬元。

10. PROCUREMENT OF GOODS AND SERVICES

Background

The Company entered into the procurement of goods and services framework agreement with CR Land on 20 November 2020 (the "CR Land Procurement Framework Agreement"), pursuant to which the Group may, from time to time, procure from the CR Land Connected Persons certain types of goods and services which include interior design and construction, purchase of furniture and fixtures, and utilities (water and electricity).

The initial term of the CR Land Procurement Framework Agreement commenced on the Listing Date until 31 December 2022, subject to renewal by mutual consent.

The purchase amount paid by the Group under the CR Land Procurement Framework Agreement for the year ended 31 December 2020 is RMB141,033 thousands. The annual cap of the annual purchase amounts in respect of the CR Land Procurement Framework Agreement for the year ended 31 December 2020 is RMB299,111 thousands and for each of the two years ending 31 December 2021 and 31 December 2022 is RMB590,954 thousands and RMB860,366 thousands respectively.

11. 提供物業管理服務

背景

本公司與華潤(集團)於二零二零年十一月二十日訂立提供物業管理服務框架協議(「華潤(集團)物業管理服務框架協議」),據此,本集團可不時就華潤(集團)關連人士開發及/或擁有的住宅及/或商業物業及其他物業向彼等提供物業管理服務。

華潤(集團)物業管理服務框架協議的初步年期為自上市日期起至二零二二年十二月三十一日,可經雙方同意後續期。

截至二零二零年十二月三十一日止年度,本 集團根據華潤(集團)物業管理服務框架協議 收取的的物業管理費載列如下:

11. PROVISION OF PROPERTY MANAGEMENT SERVICES

Background

The Company entered into the provision of property management services framework agreement with CR Holdings on 20 November 2020 (the "CRH Property Management Services Framework Agreement"), pursuant to which the Group may, from time to time, provide property management services to the CRH Connected Persons for the residential and/or commercial properties and other properties developed and/or owned by them.

The initial term of the CRH Property Management Services Framework Agreement commenced on the Listing Date until 31 December 2022, subject to renewal by mutual consent.

The property management fees received by the Group under the CRH Property Management Services Framework Agreement for the year ended 31 December 2020 is set out below:

> (人民幣千元) (RMB'000)

本集團收取的物業管理費	Property management fees received by the Group	
(商業物業)	(for commercial properties)	201,928
本集團收取的物業管理費	Property management fees received by the Group	
(住宅物業及其他公共設施)	(for residential properties and other public facilities)	31,894
總計	Total	233,822

截至二零二零年十二月三十一日止年度及截至二零二二年十二月三十一日止兩個年度各年,華潤(集團)物業管理服務框架協議的年度上限載列如下:

The annual cap in respect of the CRH Property Management Services Framework Agreement for the year ended 31 December 2020 and each of the two years ending 31 December 2022 is set out below:

截至十二月三十一日止年度建議年度上限 (人民幣千元)

Proposed annual caps (RMB'000) for the year ending 31 December

		2020	2021	2022
本集團將收取的物業管理費 (商業物業)	Property management fees to be received by the Group (for commercial properties)	426.013	376,173	498,685
本集團將收取的物業管理費 (住宅物業及其他公共 設施)	Property management fees to be received by the Group (for residential properties and other public facilities)	34,421	48.449	66,951
總計	Total	460,434	424,622	565,636

12. 存款及其他金融服務

主要條款

本公司與珠海華潤銀行於二零二零年十一月二二次之一, 二十日訂立存款及金融服務框架協議(「存款及金融服務框架協議」),據此,本集團服務框架協議」),據此,本集團海門銀行將向本集團提供存款服務並就有關報行將向本集團支付存款利息;(2)使用珠海南南本集團支付存款利息;(2)使用珠海南部,擔保函、授出附有抵押品的貸款、擔保函、授出附有抵押品的貸款、抵稅政抵押、理財及現金管理服務,及抵稅政抵押、理財及現金管理服務,財務顧問服務及訂約方協定之其他金融服務框架協議(包括協議條款)的方法。 存款及金融服務框架協議(包括協議條款)符合珠海華潤銀行與華潤置地於二零一九年華潤銀行戰略合作協議」。

12. DEPOSIT AND OTHER FINANCIAL SERVICES

Principal terms

The Company entered into the deposit and financial service framework agreement with Zhuhai CR Bank on 20 November 2020 (the "Deposit and Financial Services Framework Agreement"), pursuant to which the Group may, from time to time, (1) deposit cash into Zhuhai CR Bank while Zhuhai CR Bank will provide deposit services and pay deposit interest to the Group on such deposits; (2) use the commercial banking services of Zhuhai CR Bank including, but not limited to, letter of credit, letter of guarantee, granting of loans with collaterals, bill acceptance and discount services, account receivable factoring services, provision of loans and security, wealth and cash management services, financial consulting service and other financial services as agreed by the parties. The Deposit and Financial Services Framework Agreement (including the term of the agreement) is in line with the "CR Bank Strategic Cooperation Agreement 2019" dated 9 December 2019 entered into by Zhuhai CR Bank and CR Land.

存款及金融服務框架協議的初步年期為自上 市日期起至二零二二年十二月三十一日,可 經雙方同意後續期。

截至二零二零年十二月三十一日止年度,本 集團根據存款及金融服務框架協議存放於珠 海華潤銀行的最高每日存款額以及珠海華潤 銀行提供金融服務及產品單日最高金額載列 如下: The initial term of the Deposit and Financial Services Framework Agreement commenced on the Listing Date until 31 December 2022, subject to renewal by mutual consent.

The maximum daily balance of deposits placed by the Group with Zhuhai CR Bank and maximum daily amount of financial services and products provided by Zhuhai CR Bank under the Deposit and Financial Services Framework Agreement for the year ended 31 December 2020 are set out below:

(人民幣千元)

(RMB'000)

本集團存放於珠海華潤銀行的	Maximum daily balance of deposits placed by	
最高每日存款額	the Group with Zhuhai CR Bank	411,700
珠海華潤銀行提供金融服務及	Maximum daily amount of financial services and	
產品單日最高金額	products provided by Zhuhai CR Bank	-

截至二零二零年十二月三十一日止年度及截至二零二二年十二月三十一日止兩個年度各年,存款及金融服務框架協議的年度上限載列如下:

The annual cap in respect of the Deposit and Financial Services Framework Agreement for the year ended 31 December 2020 and each of the years ended 31 December 2022 is set out below:

截至十二月三十一日止年度建議年度上限 (人民幣千元)

Proposed annual caps (RMB'000) for the year ending 31 December

		2020	2021	2022
本集團存放於珠海華潤 銀行的最高每日存款額	Maximum daily balance of deposits to be placed by the Group with			
	Zhuhai CR Bank	525,000	525,000	525,000
珠海華潤銀行提供金融 服務及產品單日最高金額	Maximum daily amount of financial services and products to be			
	provided by Zhuhai CR Bank	821,429	821,429	821,429

上市規則涵義及聯交所豁免

Listing Rules Implications and Waivers from the Stock Exchange

根據上市規則,下列實體為本公司關連人士:

The following entities are connected persons of the Company under the Listing Rules:

共和金中間本11	芸測墨址为太公司始控职职事。			
華潤置地關連人士	華潤置地為本公司的控股股東,直接持有本公司股本約72.29%。			
CR Land Connected Persons	CR Land is the controlling shareholder of the Company, which directly own			
	approximately 72.29% of the share capital of the Company.			
華潤(集團)關連人士	華潤置地由華潤(集團)間接持有約59.55%,而華潤(集團)由中國華潤有			
	限公司間接全資擁有。			
CRH Connected Persons	CR Land is indirectly held as to approximately 59.55% by CR Holdings, which			
	is in turn indirectly wholly-owned by China Resources Company Limited.			
珠海華潤銀行有限公司	珠海華潤銀行為受中國銀行保險監督管理委員會監管的持牌銀行,總部設			
(「珠海華潤銀行」)	於中國珠海。珠海華潤銀行的分行及支行遍佈中國不同地區,於該等地區			
	經營並提供金融及商業銀行服務。於本報告日期,珠海華潤銀行由華潤股			
	份有限公司(持有華潤(集團)100%權益)持有約70.28%,因此,根據上市			
	規則,珠海華潤銀行於上市後成為本公司的關連人士。			
China Resources Bank of Zhuhai Co., Ltd.	Zhuhai CR Bank is a licensed bank regulated by the China Banking and			
("Zhuhai CR Bank")	Insurance Regulatory Commission and headquartered in Zhuhai, the PRC. It			
	has branches and sub-branches in different locations in the PRC where it			
	operates and provides financial and commercial banking services. As of the			
	date of this report, Zhuhai CR Bank is held as to approximately 70.28% by			
	China Resources Inc., which holds 100% of CR Holdings, and therefore is the			
	connected person of the Company under the Listing Rules upon the listing.			

據此,上述(1)華潤置地物業租賃框架協議;(2)華潤(集團)物業租賃框架協議;(3)停車位購買框架協議;(4)華潤(集團)採購框架協議;(5)華潤(集團)增值服務框架協議;(6)華潤(集團)增值服務框架協議;(7)華潤置地物業管理服務框架協議;(8)華潤置地物業管理服務框架協議;(9)華潤置地增值服務框架協議;(10)華潤置地採購框架協議;(11)華潤(集團)物業管理服務框架協議;(11)華潤(集團)物業管理服務框架協議;(11)華潤(集團)物業管理服務框架協議;(11)華潤(集團)物業管理服務框架協議;(11)華潤(集團)物業管理服務框架協議;(11)華潤(集團)物業管理服務框架協議;及(12)上述存款及金融服務框架協議(統稱「持續關連交易協議」)項下擬進行之交易構成上市規則第14A章項下本集團之持續關連交易協議之更多詳情載於招股章程「關連交易」一節。

Accordingly, the transactions contemplated under each of (1) CR Land Property Leasing Framework Agreement; (2) CRH Property Leasing Framework Agreement; (3) Parking Spaces Purchase Framework Agreement; (4) CRH Procurement Framework Agreement; (5) CRH Commercial Operational Services Framework Agreement; (6) CRH Value-added Services Framework Agreement; (7) CR Land Property Management Services Framework Agreement; (8) CR Land Commercial Operational Services Framework Agreement; (9) CR Land Valueadded Services Framework Agreement; (10) CR Land Procurement Framework Agreement; (11) CRH Property Management Services Framework Agreement; and (12) Deposit and Financial Services Framework Agreement as mentioned above (collectively known as the "CCT Agreements") constitutes continuing connected transactions of the Group under Chapter 14A of the Listing Rules. Further details of the CCT Agreements are set out under the section headed "Connected Transactions" in the Prospectus.

就持續關連交易協議而言,本公司已申請並已獲香港聯交所豁免嚴格遵守(i)上市規則第14A章有關上文「持續關連交易一非豁免持續關連交易(須遵守申報、年度審閱及公告規定)」一節所披露持續關連交易的公告規定;及(ii)上市規則第14A章有關上文「持續關連交易一非豁免持續關連交易(須遵守申報、年度審閱、公告及獨立股東批准規定)一節所披露持續關連交易的公告及獨立股東批准規定。

獨立非執行董事的確認

根據上市條例規則第14A.55條,獨立非執 行董事審閱了持續關連交易協議,確認該等 協議:

- (a) 在本集團的日常及一般業務中訂立;
- (b) 按照一般商務條款或更佳條款訂立; 及
- (c) 根據有關協議的協定條款進行,而條 款公平合理,並且符合股東的整體利 益。

本公司獨立核數師的確認

根據上市規則第14.A.56條,本集團已委任 其核數師(「核數師」)根據香港會計師公會頒 佈的香港核證委聘準則第3000號(經修訂) 「審核或審閱過往財務數據以外之核證委 聘」,並參考實務説明第740號「核數師根據 香港上市規則就持續關連交易發出之函件」 就本集團之持續關連交易作出報告。核數師 已就上文所述本集團截至二零二零年十二月 三十一日止年度之持續關連交易發出載有其 結果及結論之無保留函件。本公司已向聯交 所遞交核數師函件副本。 In respect of the CCT Agreements, the Company has applied for, and the Hong Kong Stock Exchange has granted us, waivers from strict compliance with (i) the announcement requirements under Chapter 14A of the Listing Rules in respect of the continuing connected transaction as disclosed in the section headed "Continuing Connected Transactions — Non-Exempt Continuing Connected Transactions (subject to reporting, annual review and announcement requirements)" above; and (ii) the announcement and independent Shareholders' approval requirements under Chapter 14A of the Listing Rules in respect of the continuing connected transactions as disclosed in the section headed "Continuing Connected Transactions — Non-Exempt Continuing Connected Transactions (subject to reporting, annual review, announcement and independent Shareholders' approval requirements)" above.

Confirmation from Independent Non-executive Directors

Pursuant to Rule 14A.55 of the Listing Rules, the independent non-executive Directors have reviewed the CCT Agreements, and confirmed the Agreements have been entered into:

- (a) in the ordinary and usual course of business of the Group;
- (b) on normal commercial terms or better; and
- (c) according to the agreements governing them on terms that are fair and reasonable and in the interests of the Shareholders as a whole.

Confirmations from the Company's Independent Auditor

In accordance with Rule 14A.56 of the Listing Rules, the Group has engaged its auditor (the "Auditor") to report on the Group's continuing connected transactions in accordance with Hong Kong Standard on Assurance Engagements 3000 (Revised) "Assurance Engagements Other Than Audits or Reviews of Historical Financial Information" and with reference to Practice Note 740 "Auditor's Letter on Continuing Connected Transactions under the Hong Kong Listing Rules" issued by the Hong Kong Institute of Certified Public Accountants. The Auditor has issued his unqualified letter containing his findings and conclusions in respect of the aforesaid continuing connected transactions conducted by the Group for the year ended 31 December 2020. A copy of the auditor's letter has been delivered by the Company to the Stock Exchange.

關聯方交易

本集團截至二零二零年十二月三十一日止年度的 關聯方交易詳情載於綜合財務報表附註31。

載於綜合財務報表附註31之關聯方交易包括根據會計準則披露之關聯方交易及根據上市規則第14A章亦構成本公司的持續關連交易之關聯方交易。關於本公司董事及高級行政人員之薪酬的關聯方交易已構成上市規則第14A章,財務與主,規則第14A章,財務與主,以為國際,以告及獨立股東批准規定。董事認為,綜合財務報表附註31所載的關聯方交易可豁免遵守申報、公告及獨立股東批准規定。董事認為,綜合財務報表附註31所載的關聯方人,以表述不屬於上市規則第14A章下「關連交易」或「持續關連交易」(視情況而定)的定義。本公司確認,於截至二零年十二月三十一日止年度已遵守上市規則第14A章的披露規定或已獲聯交所批准豁免遵守有關條文。

購買股份或債權證之安排

除本年報所披露者外,本公司、其控股公司或其 任何附屬公司於截至二零二零年十二月三十一日 止年度內任何時候概無訂立任何安排,致使董事 藉收購本公司或任何其他法人團體的股份或包括 債權證在內的債務證券而獲益。

RELATED PARTY TRANSACTIONS

Details of the related party transactions of the Group for the year ended 31 December 2020 are set out in Note 31 to the consolidated financial statements

The related party transactions set out in Note 31 to the consolidated financial statements include related party transactions disclosed under accounting standards and related party transactions which also constitute continuing connected transactions of the Company under Chapter 14A of the Listing Rules. The related party transactions in respect of the remuneration of directors and chief executives of the Company constitute continuing connected transactions as defined in Chapter 14A of the Listing Rules. However, these transactions are exempt from reporting, announcement and independent shareholders' approval requirements under Chapter 14A of the Listing Rules. The Directors believe the related party transactions set out in Note 31 to the consolidated financial statements do not fall within the definition of "connected transactions" or "continuing connected transactions" under Chapter 14A of the Listing Rules (as the case may be). The Company confirmed that it was in compliance with the disclosure requirements in Chapter 14A of the Listing Rules for the year ended 31 December 2020 or a waiver from such provisions has been obtained from the Stock Exchange.

ARRANGEMENTS TO PURCHASE SHARES OR DEBENTURES

Save as disclosed on this annual report, at no time during the year ended 31 December 2020 was the Company, its holding company, or any of its subsidiaries, a party to any arrangement to enable the Directors to acquire benefits by means of the acquisition of shares in, or debt securities including debentures of, the Company or any other body corporate.



主要客戶及供應商

我們的客戶主要包括物業開發商、業主及租戶、 業主委員會及住戶。

二零二零年,我們大部分物業管理及商業運營服務與華潤集團及華潤置地開發的物業有關。截至二零二零年十二月三十一日止年度,來自本集團五大客戶的收入額佔本集團總收入的39.6%(二零一九年:34.0%),而來自本集團單一最大客戶華潤置地的收入額佔本集團總收入的33.9%(二零一九年:28.8%)。

截至二零二零年十二月三十一日止年度,本集團的客戶(除華潤集團及華潤置地外)均為獨立第三方。

除上文所披露者外,概無董事、股東、高層管理 人員、前述人士的緊密聯繫人或持有本公司已發 行股本超過5%的本集團任何其他成員公司擁有 本集團任何五大客戶(華潤集團及華潤置地除外) 任何權益。截至二零二零年十二月三十一日止年 度,除華潤集團及華潤置地外,本集團的主要供 應商均非本集團的客戶。

本集團的供應商主要包括提供清潔、綠化及維修 養護服務的分包商、公用服務供應商、提供裝修 服務、廣告及社區生活服務的第三方商家及業主。

截至二零二零年十二月三十一日止年度,向本集 團五大供應商作出的採購額佔本集團採購總額的 21.3%(二零一九年:19.7%),而向本集團單一 最大客戶華潤置地作出的採購額佔本集團採購總 額的12.7%(二零一九年:11.3%)。

截至二零二零年十二月三十一日止年度,除華潤集團及華潤置地外,本集團的主要供應商均非本集團的客戶,而本集團所有主要供應商均為獨立第三方。華潤集團及華潤置地於截至二零二零年十二月三十一日止年度亦為本集團單一最大客戶。

MAJOR CUSTOMERS AND SUPPLIERS

Our customers primarily consist of property developers, property owners and tenants, property owners' associations and residents.

For the year ended 31 December 2020, a significant portion of our property management and commercial operational services was related to properties developed by CR Group and CR Land. For the year ended 31 December 2020, the revenue amounts from the Group's five largest customers accounted for 39.6% (2019: 34.0%) of the Group's total revenue and the revenue amount from the Group's single largest customer, CR Land, accounted for 33.9% (2019: 28.8%) of the Group's total revenue.

Other than CR Group and CR Land, the Group's customers during the year ended 31 December 2020 were all independent third parties.

Saved as disclosed above, none of the Directors, Shareholders, members of senior management, the close associates of the aforementioned or any other member of the Group who owned more than 5% of the Company's issued share capital held any interest in any of the Group's five largest customers other than CR Group and CR Land. During the year ended 31 December 2020, other than CR Group and CR Land, none of the Group's major suppliers was the Group's customer.

The Group's suppliers primarily consist of subcontractors providing cleaning, greening services, and repair and maintenance services, services providers of utilities, third-party merchants providing renovation services, advertising and community living services and property owners.

For the year ended 31 December 2020, the purchases amount from the Group's five largest suppliers accounted for 21.3% (2019: 19.7%) of the Group's total purchases and the purchases amount from the Group's single largest customer, CR Land, accounted for 12.7% (2019: 11.3%) of the Group's total purchases.

During the year ended 31 December 2020, other than CR Group and CR Land, none of the Group's major suppliers was also the Group's customer and all of the Group's major suppliers were independent third parties. CR Group and CR Land was also the Group's single largest customer during the year ended 31 December 2020.

截至二零二零年十二月三十一日止年度,本集團 之供應商(華潤集團及華潤置地除外)均為獨立第 三方。 Other than CR Group and CR Land, the Group's suppliers during the year ended 31 December 2020 were all independent third parties.

除上文所披露者外,據董事所知,概無董事、監事、其緊密聯繫人或持有本公司已發行股本超過5%的任何股東擁有本集團任何五大供應商(華潤集團及華潤置地除外)任何權益。

Saved as disclosed above, none of the Directors, supervisors, their close associates or any Shareholders who, to the knowledge of the Directors, owned more than 5% of the Company's issued share capital, had any interest in any of the Group's five largest suppliers other than CR Group and CR Land.

財務概要

FINANCIAL SUMMARY

本集團最近四個財政年度的經審計綜合業績及資產和負債概要(摘錄自經審計綜合財務報表)載於本年報第224頁。該摘要不構成經審計綜合財務報表的一部分。

A summary of the audited consolidated results and the assets and liabilities of the Group for the last four financial years, as extracted from the audited consolidated financial statements, is set out on page 224 of this annual report. This summary does not form part of the audited consolidated financial statements.

優先購買權

PRE-EMPTIVE RIGHTS

組織章程細則或開曼群島法例並無優先購買權條文規定本公司須按比例向現有股東發售新股份。

There are no provisions for pre-emptive rights under the Articles of Association or the laws of the Cayman Islands which would oblige the Company to offer new shares on a pro-rata basis to the existing Shareholders.

上市證券持有人的稅務寬減及豁免

TAX RELIEF AND EXEMPTION OF HOLDERS OF LISTED SECURITIES

本公司並不知悉本公司股東可因各自持有本公司 證券而獲任何税務寬減或豁免。 The Company is not aware of any tax relief or exemption available to the Shareholders of the Company by reason of their respective holding of the Company's securities.

附屬公司、合營公司與聯營公司

SUBSIDIARIES, JOINT VENTURES AND ASSOCIATES

本公司附屬公司、合營公司與聯營公司的詳情載 於綜合財務報表附註1。 Particulars of the Company's subsidiaries, joint ventures and associates are set out in Note 1 to the consolidated financial statements.

物業、廠房及設備

於二零二零年十二月三十一日,招股章程所載之本集團的其中一處物業深圳布吉萬象匯因禁止轉讓,故估值並無錄得商業價值。本集團於截至二零二零年十二月三十一日止年度的物業、廠房及設備變動之詳情載於綜合財務報表附註14。

股本及已發行股份

本公司於截至二零二零年十二月三十一日止年度的股本變動之詳情以及截至二零二零年十二月三十一日止年度的已發行股份之詳情載於綜合財務報表附註27。

充足的公眾持股量

根據本公司可公開取得之資料及就董事會所知, 於本年報日期,本公司已維持上市規則規定(經聯 交所就上市授出的豁免修訂)的公眾持股量。

已發行債權證

截至二零二零年十二月三十一日止年度,本集團 並無發行任何債權證。

慈善損款

截至二零二零年十二月三十一日止年度,本集團的慈善捐款約為人民幣9,515元。

股權掛鈎協議

截至二零二零年十二月三十一日止年度,本集團 並無訂立或存續任何股權掛鈎協議。

PROPERTY, PLANT AND EQUIPMENT

The valuation of one of the properties of the Group, Shenzhen Buji MIXONE as at 31 December 2020 as set out in the Prospectus has no commercial value due to prohibition against assignment. Details of movements in the property, plant and equipment of the Group during the year ended 31 December 2020 are set out in Note 14 to the consolidated financial statements.

SHARE CAPITAL AND SHARES ISSUED

Details of movements in the share capital of the Company for the year ended 31 December 2020 and details of the Shares issued during the year ended 31 December 2020 are set out in Note 27 to the consolidated financial statements.

SUFFICIENCY OF PUBLIC FLOAT

According to the information that is publicly available to the Company and within the knowledge of the Board, as at the date of this annual report, the Company has maintained the public float as required under the Listing Rules as modified by the waiver granted by the Stock Exchange upon the Listing.

DEBENTURE ISSUED

The Group did not issue any debenture during the year ended 31 December 2020.

CHARITABLE DONATION

For the year ended 31 December 2020, the Group's charitable donation amounted to approximately RMB9,515.

EQUITY-LINKED AGREEMENTS

No equity-linked agreements were entered into by the Group, or existed during the year ended 31 December 2020.

業績及股息

本集團截至二零二零年十二月三十一日止年度之 綜合業績載於綜合損益及其他全面收益表第110 頁。

董事會建議派付末期股息每股普通股人民幣0.132元(折合港幣0.158元,按二零二一年三月二十九日(即董事會會議建議派發末期股息日期)前五個營業日之平均匯率計算)。按於二零二零年十二月三十一日已發行普通股計算,末期股息合計人民幣302.1百萬元(折合約港幣359.8百萬元,按二零二一年三月二十九日(即董事會會議建議派發末期股息日期)前五個營業日之平均匯率計算)。有關股息須於二零二一年六月八日舉行的股東週年大會上獲股東批准,該等綜合財務報表並不反映此應付股息。

並無有關本公司股東已放棄或同意放棄任何股息 的安排。

獲准許彌償

根據組織章程細則,在不違反適用法律法規的情況下,各董事將獲本公司以資產及溢利作彌償保證,確保不會因彼等或彼等任何一方於履職過程中引致或蒙受的所有訴訟、費用、收費、損失、損害及開支而受損。

有關獲准許彌償的條文已於截至二零二零年十二 月三十一日止年度生效。本公司已投購責任險, 為董事提供適當保障。

儲備

截至二零二零年十二月三十一日止年度,本集團 及本公司儲備之變動詳情載於綜合權益變動表及 綜合財務報表附註28。

RESULTS AND DIVIDENDS

The consolidation results of the Group for the year ended 31 December 2020 are set out on page 110 of consolidated statement of profit of loss and other comprehensive income.

The Board recommended the payment of a final dividend of RMB0.132 (equivalent to HK\$0.158 based on the average exchange rate of the five business days preceding 29 March 2021, being the date of the Board meeting recommending the final dividend) per ordinary share. Total amount of final dividend would be RMB302.1 million (equivalent to approximately HK\$359.8 million based on the average exchange rate of the five business days preceding 29 March 2021, being the date of the Board meeting recommending the final dividend) which is calculated according to the ordinary shares in issue as at 31 December 2020. Such dividend is subject to approval by the Shareholders at the annual general meeting to be held on 8 June 2021. These consolidated financial statements do not reflect this dividend payable.

There is no arrangement that a shareholder of the Company has waived or agreed to waive any dividend.

PERMITTED INDEMNITY

Pursuant to the Articles of Association and subject to the applicable laws and regulations, every Director shall be indemnified and secured harmless out of the assets and profits of the Company against all actions, costs, charges, losses, damages and expenses which they or any of them may incur or sustain in or about the execution of their duty in their offices.

Such permitted indemnity provision has been in force for the year ended 31 December 2020. The Company has taken out liability insurance to provide appropriate coverage for the Directors.

RESERVES

Details of the movements in the reserves of the Group and of the Company during the year ended 31 December 2020 are set out in the consolidated statement of changes in equity and Note 28 to the consolidated financial statements.

可供分配儲備

於二零二零年十二月三十一日,本公司之可供分配儲備乃根據開曼群島公司法之條文計算,約為 人民幣116億元。

銀行貸款及其他借款

本集團於二零二零年十二月三十一日之銀行貸款 及其他借款之詳情載於本年報及綜合財務報表附 註26。

董事服務合同

各董事已與本公司訂立服務合同或委任函,初步 為期3年,自上市日期起生效。

董事概無與本集團成員公司訂立本集團不可於一年內免付賠償(法定賠償除外)而終止的服務合同。

董事於重大交易、安排或合同的權益

於截至二零二零年十二月三十一日止年度內或結束時,概無董事或與董事有關連的任何實體於任何本公司、其控股公司、或其任何附屬公司或同系附屬公司為其中一方的重大交易、安排或合同中直接或間接擁有重大權益。

董事於競爭業務的權益

截至二零二零年十二月三十一日止年度,概無董事或彼等各自緊密聯繫人(定義見上市規則)於直接或間接與本集團業務構成或可能構成競爭關係的業務中擁有任何權益,惟作為本公司及/或其附屬公司董事除外。

DISTRIBUTABLE RESERVES

As at 31 December 2020, the Company's reserves available for distribution, calculated in accordance with the provisions of the Companies Law of the Cayman Islands, amounted to approximately RMB11.6 billion.

BANK LOANS AND OTHER BORROWINGS

Particulars of bank loans and other borrowings of the Group as at 31 December 2020 are in this annual report and Note 26 to the consolidated financial statements.

DIRECTORS' SERVICE CONTRACTS

Each of the Directors has entered into a service contract or letter of appointment with the Company for an initial term of 3 years with effect from the Listing Date.

None of the Directors has a service contract with members of the Group that is not terminable by the Group within one year without payment of compensation, other than statutory compensation.

DIRECTORS' INTERESTS IN TRANSACTIONS, ARRANGEMENTS OR CONTRACTS OF SIGNIFICANCE

None of the Directors nor any entity connected with the Directors had a material interest, either directly or indirectly, in any transactions, arrangements or contracts of significance to which the Company, its holding company, or any of its subsidiaries or fellow subsidiaries was a party subsisting during or at the end of the year ended 31 December 2020.

DIRECTORS' INTERESTS IN COMPETING BUSINESS

During the year ended 31 December 2020, none of the Directors or their respective close associates (as defined in the Listing Rules) had any interest in a business that competed or was likely to compete, either directly or indirectly, with the business of the Group, other than being a director of the Company and/or its subsidiaries.

董事及高級管理人員薪酬

本集團董事及高級管理人員的酬金由董事會經參 考薪酬委員會所提供的推薦建議並計及個人表現 及可資比較市場統計數據後而決定。

有關本集團董事酬金及五名最高薪酬人士(包括一名董事)的酬金詳情載於綜合財務報表附註附註9及附註10。

截至二零二零年十二月三十一日止年度,本集團 概無向任何董事或任何五名最高薪酬人士支付任 何酬金,作為加入本集團或於加入本集團時的獎 勵或作為離職補償。截至二零二零年十二月三十一日止年度,概無董事放棄或同意放棄任何酬金。

除上文所披露者外,截至二零二零年十二月 三十一日止年度,本集團並無向或代表任何董事 支付其他款項,亦無應付任何董事的其他款項。

與控股股東的合同

除本年報所載「持續關連交易」、「關聯方交易」及「管理層討論與分析」各節以及綜合財務報表附註 31所披露者外,本公司或其任何附屬公司與控股 股東或其任何附屬公司概無於截至二零二零年 十二月三十一日止年度訂立重大合同及概無訂立 於年末存續的重大合同,亦無就控股股東或其任 何附屬公司向本公司或其任何附屬公司提供服務 於截至二零二零年十二月三十一日止日止年度訂 立重大合同或訂立於年末存續的重大合同。

COMPENSATION OF DIRECTORS AND SENIOR MANAGEMENT

The emoluments of the Directors and senior management of the Group are decided by the Board with reference to the recommendation given by the Remuneration Committee, having regard to the individual performance and comparable market statistics.

Details of the Directors' emoluments and emoluments of the five highest paid individuals (included one Director) in the Group are set out in Note 9 and Note 10 to the consolidated financial statements.

For the year ended 31 December 2020, no emoluments were paid by the Group to any Director or any of the five highest paid individuals as an inducement to join or upon joining the Group or as compensation for loss of office. None of the Directors has waived or agreed to waive any emoluments for the year ended 31 December 2020.

Except as disclosed above, no other payments have been made or are payable, for the year ended 31 December 2020, by the Group to or on behalf of any of the Directors.

CONTRACTS WITH CONTROLLING SHAREHOLDERS

Other than disclosed in the sections headed "Continuing Connected Transactions", "Related Party Transactions" and "Management Discussion and Analysis" and Note 31 to the consolidated financial statements contained in this annual report, no contract of significance was entered into between the Company or any of its subsidiaries and the Controlling Shareholders or any of its subsidiaries during the year ended 31 December 2020 or subsisted at the end of the year and no contract of significance for the provision of services to the Company or any of its subsidiaries by a Controlling Shareholder or any of its subsidiaries was entered into during the year ended 31 December 2020 or subsisted at the end of the year.

不競爭承諾

於二零二零年十二月十日,華潤置地以本公司為 受益人訂立不競爭承諾,據此(其中包括),華潤 置地已向本公司作出若干不競爭承諾。有關不競 爭承諾的詳情載於本招股章程「與控股股東的關 係 — 華潤置地不競爭承諾」一節。

華潤置地確認其及其緊密聯繫人於截至二零二零年十二月三十一日止年度已遵守不競爭承諾。截至二零二零年十二月三十一日止年度,獨立非執行董事已開展有關審閱,亦已審閱有關承諾,並信納不競爭承諾已獲全面遵守。

與利益相關方的關係

本集團深明與客戶保持良好關係的重要性,為客戶提供滿足彼等需要及要求的產品。本集團透過 與客戶持續互動以洞悉不同產品日益轉變的市場 需求,使本集團能夠積極回應市場需要,藉此增 強彼此關係。本集團亦設立程序處理客戶投訴, 確保及時迅速解決客戶投訴。

本集團亦致力與供應商及承包商等長期業務夥伴 建立良好關係,確保本集團業務穩定發展。本集 團持續透過積極有效的方式溝通,加強與供應商 及承包商的業務夥伴關係。

NON-COMPETITION UNDERTAKING

On 10 December 2020, CR Land entered into a non-competition undertaking in favor of the Company, pursuant to which, among other things, CR Land has given certain non-competition undertakings to the Company. Details of the non-competition undertaking are set out in the section headed "Relationship with Controlling Shareholders — CR Land Non-competition Undertaking" in the Prospectus.

CR Land confirmed that it and its close associates have complied with the non-competition undertaking for the year ended 31 December 2020. The independent non-executive Directors have conducted such review for the year ended 31 December 2020 and also reviewed the relevant undertakings and are satisfied that the non-competition undertaking has been fully complied with.

RELATIONSHIP WITH STAKEHOLDERS

The Group recognizes that employees, customers and business partners are keys to its sustainable development. The Group is committed to establishing a close and caring relationship with its employees, providing quality services to its customers and enhancing cooperation with its business partners. The Company provides a fair and safe workplace, promotes diversity to its staff, provides competitive remuneration and benefits and career development opportunities based on their merits and performance. The Group also puts ongoing efforts to provide adequate trainings and development resources to the employees so that they can keep abreast of the latest development of the market and the industry and, at the same time, improve their performance and self-fulfillment in their positions. Further details in relation to the Group's employees are set out in the paragraph headed "Human Resources" in this report.

The Group understands that it is important to maintain good relationship with customers and provide the products in a way that satisfies needs and requirements of the customers. The Group enhances the relationship by continuous interaction with customers to gain insight on the changing market demand for the products so that the Group can respond proactively. The Group has also established procedures in place for handling customers' complaints to ensure customers' complaints are dealt with in a prompt and timely manner.

The Group is also dedicated to developing good relationship with suppliers and contractors as long-term business partners to ensure stability of the Group's business. The Group reinforces business partnerships with suppliers and contractors by ongoing communication in a proactive manner.

管理合同

截至二零二零年十二月三十一日止年度,概無訂 立或存在有關本公司全部業務或任何重大部分業 務之管理及行政之合同。

核數師

本公司股份於二零二零年十二月九日於聯交所上市,自上市日期起核數師概無變動。截至二零二零年十二月三十一日止年度的綜合財務報表已由執業會計師安永會計師事務所審核,並擬於本公司應屆股東週年大會上重新委任該核數師。

控股股東之特定履約責任

本集團若干貸款協議及債券條款包括一項條件, 對本公司的控股股東施加一項或以上下列的特定 履約責任:

- (i) 華潤置地維持為本公司合共不少於51%已 發行股本之實益擁有人(直接或間接)及唯一 最大股東;
- (ii) 華潤(集團)維持為華潤置地合共不少於 35%已發行股本之實益擁有人(直接或間接) 及唯一最大股東;
- (iii) 中國中央政府維持為華潤(集團)合共不少於 50%已發行股本之實益擁有人(直接或間接) 及唯一最大股東,並保持控制華潤(集團)。

於二零二零年十二月三十一日,須受制於上述條件之備用總額為港幣620,000,000元(折合人民幣521,815,244元),該等備用額最遲將於二零二一年十月二十八日屆滿。

MANAGEMENT CONTRACTS

No contract, concerning the management and administration of the whole or any substantial part of the business of the Company was entered into or existed during the year ended 31 December 2020.

AUDITOR

The Company's shares were listed on the Stock Exchange on 9 December 2020, and there has been no change in auditors since the Listing Date. The consolidated financial statements for the year ended 31 December 2020 have been audited by Ernst & Young, Certified Public Accountants, who are proposed for reappointment at the forthcoming annual general meeting of the Company.

SPECIFIC PERFORMANCE OBLIGATIONS ON CONTROLLING SHAREHOLDER

Certain loan agreements and bond terms of the Group include a condition that imposes one or more of the following specific performance obligations on the Company's controlling Shareholder:

- (i) CR Land remains the single largest Shareholder of the Company which has an aggregate beneficial ownership (directly or indirectly) of not less than 51%;
- (ii) CR Holdings remains the single largest Shareholder of CR Land which has an aggregate beneficial ownership (directly or indirectly) of not less than 35%;
- (iii) the central government of the PRC remains the single largest Shareholder of CR Holdings which has an aggregate beneficial ownership (directly or indirectly) of not less than 50% and retains control over CR Holdings.

As at 31 December 2020, the aggregate reserved facility subject to the above conditions were HK\$620,000,000 (equivalent to RMB521,815,244). Such reserved facility will expire on no later than 28 October 2021.

根據上市規則須持續披露之責任

除本年報所披露者外,本公司並無任何其他根據 上市規則第13.20條、第13.21條及第13.22條須 披露的責任。

股東调年大會

二零二一年股東週年大會(「二零二一年股東週年大會」)將於二零二一年六月八日舉行。二零二一年股東週年大會通告及所有其他相關文件將於適當時候刊發並寄發予本公司股東。

暫停辦理股份過戶登記手續

本公司將於以下期間暫停辦理股份過戶登記手續:

- i. 二零二一年六月二日至二零二一年六月八日 (包括首尾兩天)期間概不會辦理股份過戶登 記手續,以確定股東出席本公司將於二零 二一年六月八日舉行的股東週年大會(「二零 二一年股東週年大會」)並於會上投票的資 格。為符合資格出席二零二一年股東週年大 會並於會上投票,所有過戶文件連同有關股 票須於二零二一年六月一日下午四時三十分 前送抵本公司香港股份過戶登記處卓佳證券 登記有限公司(地址為香港皇后大道東183 號合和中心54樓),以辦理登記手續;及
- ii. 待股東於大會上通過後,所建議之末期股息將派予於二零二一年六月二十二日下午四時三十分本公司營業時間結束後名列本公司股東名冊內之股東,並且,本公司將於二零二一年六月二十二日暫停辦理股份過戶登記 手續,此期間將不會辦理本公司股份過戶登記 手續。為符合享有建議之末期股息之資格,所有股份過戶文件連同有關股票,最遲 須於二零二一年六月二十一日下午四時三十分前送達本公司之香港股份過戶登記處卓佳證券登記有限公司,地址同上。

CONTINUING DISCLOSURE OBLIGATIONS PURSUANT TO THE LISTING RULES

Save as disclosed in this annual report, the Company does not have any other disclosure obligations under Rules 13.20, 13.21 and 13.22 of the Listing Rules.

ANNUAL GENERAL MEETING

The 2021 annual general meeting (the "2021 AGM") will be held on 8 June 2021. Notice of the 2021 AGM and all other relevant documents will be published and despatched to shareholders of the Company in due course.

CLOSURE OF REGISTER OF MEMBERS

The register of members of the Company will be closed during the following periods:

- i. From 2 June 2021 to 8 June 2021, both days inclusive and during which period no share transfer will be effected, for the purpose of ascertaining shareholders' entitlement to attend and vote at the annual general meeting of the Company to be held on 8 June 2021 ("2021 AGM"). In order to be eligible to attend and vote at the 2021 AGM, all transfer documents accompanied by the relevant share certificates must be lodged for registration with the Company's Hong Kong share registrar, Tricor Investor Services Limited, at Level 54, Hopewell Center, 183 Queen's Road East, Hong Kong, not later than 4:30 p.m. on 1 June 2021; and
- ii. Subject to the approval of Shareholders at the meeting, the proposed final dividend will be payable to Shareholders whose names appear on the register of members of the Company after the close of business of the Company at 4:30 p.m. on 22 June 2021 and the register of members of the Company will be closed on 22 June 2021, during which no transfer of shares of the Company will be registered. In order to qualify for the proposed final dividend, all share transfer documents accompanied by the relevant share certificates must be lodged with the Company's Hong Kong share registrar, Tricor Investor Services Limited, at the above address not later than 4:30 p.m. on 21 June 2021.

董事於本公司及其任何相聯法團的股份、相關股份及債權證的權益及淡倉

截至二零二零年十二月三十一日,董事或本公司 最高行政人員於本公司或其相聯法團(定義見證券 及期貨條例第XV部)的股份、相關股份及債權證 中擁有載入本公司根據證券及期貨條例第352條 須存置的登記冊內,或根據上市規則附錄十所載 之標準守則須知會本公司及聯交所的權益及淡倉 如下:

本公司權益

DIRECTORS' INTERESTS AND SHORT POSITIONS IN SHARES AND UNDERLYING SHARES AND DEBENTURES OF THE COMPANY OR ANY OF ITS ASSOCIATED CORPORATIONS

As at 31 December 2020, the interests and short positions of our Directors or chief executives of our Company in the shares, underlying shares and debentures of our Company or its associated corporation (within the meaning of Part XV of the SFO), as recorded in the register required to be kept by the Company pursuant to Section 352 of the SFO, or as otherwise notified to the Company and the Stock Exchange pursuant to the Model Code as contained in Appendix 10 to the Listing Rules were as follows:

INTEREST IN THE COMPANY

董事姓名 Name of Director	權益性質 Nature of interest	普通股數目 ⁽¹⁾ 概約持股百分比 Number of Approximate ordinary percentage shares ⁽¹⁾ of holding
喻霖康先生	其他 ⁽²⁾	358,304 (L) 0.02%
Mr. Yu Linkang	Others ⁽²⁾	
王海民先生	其他 ⁽²⁾	52,955 (L) 0.00%
Mr. Wang Haimin	Others ⁽²⁾	
魏小華女士	其他(2)	263,459 (L) 0.01%
Ms. Wei Xiaohua	Others ⁽²⁾	
陽紅霞女士	其他(2)	358,304 (L) 0.02%
Ms. Yang Hongxia	Others ⁽²⁾	

附註:

- 1. 字母「L」指該人士所持股份好倉。
- 至期限先生、魏小華女士、陽紅霞女士及喻霖康先生透過CICC Financial Trading Limited 設立的資產管理計劃根據僱員優先發售認購並持有權益。有關僱員優先發售的進一步資料,請參閱招股章程。

Notes:

- 1. The letter "L" denotes the person's long position in our Shares.
- Mr. Wang Haimin, Ms. Wei Xiaohua, Ms. Yang Hongxia and Mr. Yu Linkang subscribed and hold interests under the Employee Preferential Offering through the asset management schemes established by CICC Financial Trading Limited. For further information on the Employee Preferential Offering, please refer to the Prospectus.



華潤置地權益

INTEREST IN CR LAND

董事姓名	權益性質	普通股數目 ⁽¹⁾ 概約持股百分比 Number Approximate of ordinary percentage
Name of Director	Nature of interest	shares ⁽¹⁾ of holding
李欣先生	實益擁有人	40,000 (L) 0.00%
Mr. Li Xin	Beneficial owner	

附註:

1. 字母「L」指該人士所持股份好倉。

除上文所披露者,於二零二零年十二月三十一日,概無任何本公司董事或最高行政人員於本公司或其相關法團(定義見證券及期貨條例第XV部)的股份、相關股份或債權證中擁有或被視為擁有任何(a)記入本公司根據證券及期貨條例第352條須存置之登記冊內的權益或淡倉;或(b)根據標準守則須通知本公司及聯交所的權益或淡倉。

主要股東於股份及相關股份的權益及淡倉

於二零二零年十二月三十一日,據董事所知,以下人士(董事或本公司主要行政人員除外)及公司 於本公司股份或相關股份中擁有記錄於本公司根 據證券及期貨條例第336條須予存置的登記冊的 權益或淡倉:

Note:

1. The letter "L" denotes the person's long position in our Shares.

Save as disclosed above, as at 31 December 2020, none of the Directors or the chief executives of the Company had, or were deemed to have, any interests or short positions in the shares, underlying shares or debentures of the Company or its associated corporations (within the meaning of Part XV of the SFO) which (a) were recorded in the register required to be kept by the Company pursuant to section 352 of the SFO; or (b) were required to be notified to the Company and the Stock Exchange pursuant to the Model Code.

SUBSTANTIAL SHAREHOLDERS' INTERESTS AND SHORT POSITIONS IN SHARES AND UNDERLYING SHARES

As at 31 December 2020, so far as the Directors are aware, the following persons (other than the Directors or chief executives of the Company) and companies had interests or short positions in the shares or underlying shares of the Company as recorded in the register required to be kept by the Company pursuant to section 336 of the SFO:

(i) 於本公司股份中的好倉

(I) LONG POSITION IN SHARES OF THE COMPANY

股東名稱 Shareholder	身份/權益性質 Capacity/Nature of interest	普通股數目 Number of ordinary shares	持股概約百分比 ¹ Approximate percentage of holding ¹
中國華潤有限公司2,3	受控制公司權益	1,682,666,000 (L)	73.72%
China Resources Company Limited ^{2, 3}	Interest in controlled corporation		
華潤股份有限公司2,3	受控制公司權益	1,682,666,000 (L)	73.72%
China Resources Inc. ^{2, 3}	Interest in controlled corporation		
CRC Bluesky Limited ^{2, 3}	受控制公司權益	1,682,666,000 (L)	73.72%
CRC Bluesky Limited ^{2, 3}	Interest in controlled corporation		
華潤(集團) ^{2,3}	受控制公司權益	1,682,666,000 (L)	73.72%
CR Holdings ^{2, 3}	Interest in controlled corporation		
CRH (Land) Limited ^{2, 3}	受控制公司權益	1,650,000,000 (L)	73.72%
CRH (Land) Limited ^{2, 3}	Interest in controlled corporation		
	實益持有人	32,644,400 (L)	
	Beneficial owner		
華潤置地2	實益持有人	1,650,000,000 (L)	72.29%
CR Land ²	Beneficial owner		

附註:

- 1. 按於二零二零年十二月三十一日已發行股份總 數2,282,500,000股為基準計算。
- 2. 華潤置地、Commotra Company Limited及CRH (Land) Limited分 別 直 接 持 有 本 公 司 1,650,000,000股、21,600股 以 及32,644,400 股股份,華潤置地由CRH (Land) Limited持有 59.51%權益,華潤(集團)為Commotra Company Limited及CRH (Land) Limited之唯一股東,而華潤(集團)是CRC Bluesky Limited的全資附屬公司,CRC Bluesky Limited由華潤股份有限公司全資擁有,而華潤股份有限公司則由中國華潤有限公司全資擁有,因此,CRH (Land) Limited、華潤(集團)、CRC Bluesky Limited、華潤股份有限公司以及中國華潤有限公司均被視為擁有本公司1,682,666,000股股份的權益。

除上文所披露外,於二零二零年十二月三十一日,概無任何其他人士於本公司的股份及相關股份中擁有根據《證券及期貨條例》第XV部第2及第3部分規定須向本公司披露的權益和淡倉,或記錄於本公司遵照《證券及期貨條例》第336條存置的登記冊的權益或淡倉。

Notes:

- The calculation is based on the total number of 2,282,500,000 shares in issue as at 31 December 2020.
- 2. CR Land, Commotra Company Limited and CRH (Land) Limited directly held 1,650,000,000 shares, 21,600 shares and 32,644,400 shares of the Company, respectively. CR Land is owned as to 59.51% by CRH (Land) Limited. CR Holdings is the sole shareholder of Commotra Company Limited and CRH (Land) Limited. Moreover, CR Holdings is a wholly-owned subsidiary of CRC Bluesky Limited, which is in turn wholly-owned by China Resources Inc. China Resources Inc. is wholly-owned by China Resources Company Limited. Thus, CRH (Land) Limited, CR Holdings, CRC Bluesky Limited, China Resources Inc. and China Resources Company Limited are deemed to be interested in an aggregate of 1,682,666,00 shares in the Company.

Save as aforesaid, as at 31 December 2020, no other person had any interest or short positions in the shares or underlying shares of the Company which would fall to be disclosed to the Company under the provision of Division 2 and 3 of Part XV of the SFO or which were recorded in the register kept by the Company under section 336 of the SFO.

購買、出售或贖回上市證券

本公司股份自上市日期於聯交所上市。除於二零二零年十二月二十三日宣佈之悉數行使超額配股權外,於上市日期起及直至二零二零年十二月三十一日期間,本公司或其任何附屬公司概無購買、出售或贖回本公司任何上市證券。

首次公開發售所得款項淨額用途

上市所得款項淨額(經計及悉數行使超額配股權) 約為人民幣11,600.4百萬元。

誠如招股章程所載,本公司擬將該等所得款項作以下用途:(i)所得款項淨額的約60%用於擴大物業管理和商業運營業務的戰略投資和收購:(ii)所得款項淨額的約15%用於提供增值服務和本行業上下游供應鏈的戰略性投資:(iii)所得款項淨額的約15%用於投資信息技術系統和智能化社區:(iv)所得款項淨額的約10%用於營運資金及一般公司用途。

於二零二零年十二月三十一日,本公司並無動用 上市募集的所得款項淨額。於二零二零年十二月 三十一日,據董事所知,招股章程「未來計劃及所 得款項用途」一節所載的所得款項計劃用途並無 任何重大變化。於二零二零年,本公司將根據其 發展戰略、市場情況及該等所得款項的預定用途 使用首次公開發售募集的所得款項。

PURCHASE, SALE OR REDEMPTION OF LISTED SECURITIES

The shares of the Company have been listed on the Stock Exchange since the Listing Date. Apart from the full exercise of the overallotment option as announced on 23 December 2020, from the Listing Date and up to 31 December 2020, neither the Company nor any of its subsidiaries purchased, sold or redeemed any listed securities of the Company.

USE OF NET PROCEEDS FROM INITIAL PUBLIC OFFERING

The net proceeds from the Listing (taking into account the exercise of the Over-Allotment Option in full) was approximately RMB11,600.4 million.

As set out in the Prospectus, the Company intended to use such proceeds for the purposes as follows: (i) approximately 60% of the net proceeds for making strategic investments and acquisitions to expand our property management and commercial operational businesses; (ii) approximately 15% of the net proceeds for pursuing strategic investment in providers of value-added services and across the upstream and downstream supply chain of our industry; (iii) approximately 15% of the net proceeds for investing in information technology systems and smart communities; (iv) approximately 10% of the net proceeds for working capital and general corporate uses.

None of the net proceeds raised from the Listing were applied by the Company as at 31 December 2020. As at 31 December 2020, the Directors are not aware of any material change to the planned use of the proceeds as set out in the section headed "Future Plans and Use of Proceeds" in the Prospectus. In 2020, the Company will use the proceeds raised from the initial public offering in accordance with its development strategies, market conditions and intended use of such proceeds.

下表為截至二零二零年十二月三十一日本公司首次公開發售募集的所得款項淨額使用情況連同預計使用時間表:

The following table sets forth the status of use of net proceeds from the Company's initial public offering as of 31 December 2020 together with the expected timeline of use:

Busi	ness objective as stated in the Prospectus	Planned use of net proceeds 所得款項	Actual use of net proceeds during the period from the Listing Date to 31 December 2020 自上市日期至二零二零年十二月三十一日期間所得款項	Proceeds unused	Expected timeline for fully utilizing the net proceeds from the Listing
招股	章程所述的業務目標	淨額計劃用途 RMB million 人民幣百萬元	淨額的實際用途 RMB million 人民幣百萬元	未動用所得款項 RMB million 人民幣百萬元	項淨額的預期時間表
(i)	擴大物業管理和商業運營業務的戰略投資 和收購	6,960.3	-	6,960.3	於二零二五年 十二月前
(i)	Making strategic investments and acquisitions to expand our property management and commercial operational businesses				By December 2025
(ii)	提供增值服務和本行業上下游供應鏈的戰 略性投資	1,740.1	-	1,740.1	於二零二五年 十二月前
(ii)	Pursuing strategic investment in providers of value-added services and across the upstream and downstream supply chain of our industry				By December 2025
(iii)	投資信息技術系統和智能化社區	1,740.1	-	1,740.1	於二零二五年 十二月前
(iii)	Investing in information technology systems and smart communities				By December 2025
(iv)	營運資金及一般公司用途	1,160.0	_	1,160.0	於二零二五年 十二月前
(iv)	Working capital and general corporate uses	11.000.4		11 (00 4	By December 2025
		11,600.4	_	11,600.4	

附註:

Notes:

1. 由於四捨五入,數據總和未必等於總和。

. The sum of the data may not add up to the total due to rounding.

審核委員會及對財務報表之審閱

本公司已遵照上市規則第3.21條及企業管治守則成立審核委員會。審核委員會擔當的角色及履行的職責詳情載於本年報內的企業管治報告。審核委員會已與本公司管理層審閱本集團截至二零二零年十二月三十一日止年度的經審核綜合財務報表,認為編製該等報表時已遵守適用會計準則及規定,並已作出足夠披露。

資產負債表日期後的重大事項

自上市日期起直至本年報日期,概無發生任何影響本公司的重大事項。

代表董事會

李欣

主席

香港,二零二一年三月二十九日

AUDIT COMMITTEE AND REVIEW OF FINANCIAL STATEMENTS

The Company has established the Audit Committee in compliance with Rule 3.21 of the Listing Rules and the CG Code. Details of the role and work performed by the Audit Committee are set out in the Corporate Governance Report contained in this annual report. The Audit Committee have reviewed the audited consolidated financial statements of the Group for the year ended 31 December 2020 with the Company's management and considered that such statements have been prepared in accordance with applicable accounting standards and requirements with sufficient disclosure.

IMPORTANT EVENTS AFTER THE BALANCE SHEET DATE

No important events affecting the Company occurred since the Listing Date and up to the date of this annual report.

On behalf of the Board

LI Xin

Chairman

Hong Kong, 29 March 2021

獨立核數師報告書 INDEPENDENT AUDITOR'S REPORT



Ernst & Young 22/F, CITIC Tower 1 Tim Mei Avenue Central, Hong Kong 安永會計師事務所 香港中環 添美道1號 中信大廈22樓

Tel 電話: +852 2846 9888 Fax 傳真:+852 2868 4432 ev.com

致華潤萬象生活有限公司股東

(於開曼群島註冊成立的有限公司)

意見

本核數師(以下簡稱「我們」)已審核列載於第110 頁至第223頁華潤萬象生活有限公司(「貴公司」) 及其附屬公司(以下統稱「貴集團」)的綜合財務報 表,此綜合財務報表包括於二零二零年十二月 三十一日的綜合財務狀況表,以及截至該日止年 度的綜合損益及其他全面收益表、綜合權益變動 表及綜合現金流量表,以及綜合財務報表附註, 包括主要會計政策概要。

我們認為,該等綜合財務報表已根據香港會計師公會(「香港會計師公會」)頒佈的香港財務報告準則(「香港財務報告準則」)真實而中肯地反映 貴集團於二零二零年十二月三十一日的綜合財務狀況以及截至該日止年度的綜合財務表現及綜合現金流量,並已遵照香港公司條例的披露規定妥為編製。

意見的基準

我們已根據香港會計師公會頒佈的香港審計準則 (「香港審計準則」)進行審核。我們於該等準則項 下的責任已於本報告「核數師就審核綜合財務報 表須承擔的責任」一節中作進一步闡述。根據香港 會計師公會頒佈的「專業會計師職業道德守則」(「守 則」),我們獨立於 貴集團,並已履行守則中的 其他專業道德責任。我們相信,我們所獲得的審 核憑證能充足及適當地為我們的審核意見提供基 準。

TO THE SHAREHOLDERS OF CHINA RESOURCES MIXC LIFESTYLE SERVICES LIMITED

(Incorporated in the Cayman Islands with limited liability)

OPINION

We have audited the consolidated financial statements of China Resources Mixc Lifestyle Services Limited (the "Company") and its subsidiaries (the "Group") set out on pages 110 to 223, which comprise the consolidated statement of financial position as at 31 December 2020, and the consolidated statement of profit or loss and other comprehensive income, the consolidated statement of changes in equity and the consolidated statement of cash flows for the year then ended, and notes to the consolidated financial statements, including a summary of significant accounting policies.

In our opinion, the consolidated financial statements give a true and fair view of the consolidated financial position of the Group as at 31 December 2020, and of its consolidated financial performance and its consolidated cash flows for the year then ended in accordance with Hong Kong Financial Reporting Standards ("HKFRSs") issued by the Hong Kong Institute of Certified Public Accountants ("HKICPA") and have been properly prepared in compliance with the disclosure requirements of the Hong Kong Companies Ordinance.

BASIS FOR OPINION

We conducted our audit in accordance with Hong Kong Standards on Auditing ("HKSAs") issued by the HKICPA. Our responsibilities under those standards are further described in the *Auditor's responsibilities* for the audit of the consolidated financial statements section of our report. We are independent of the Group in accordance with the HKICPA's Code of Ethics for Professional Accountants (the "Code"), and we have fulfilled our other ethical responsibilities in accordance with the Code. We believe that the audit evidence we have obtained is sufficient and appropriate to provide a basis for our opinion.

獨立核數師報告書 INDEPENDENT AUDITOR'S REPORT

關鍵審核事項

關鍵審核事項是根據我們的專業判斷,認為對本期間綜合財務報表的審核最為重要的事項。該等事項於我們審核整體綜合財務報表及出具意見時進行處理,而我們不會對該等事項提供單獨的意見。就下文各事項而言,我們的審計如何處理關鍵審計事項的描述於該項內容中提供。

我們已履行本報告「核數師就審核綜合財務報表 須承擔的責任」一節所述的責任,包括與此等事項 相關之責任。相應地,我們的審計工作包括執行 為應對評估的綜合財務報表重大錯誤陳述風險而 設計的審計程序。我們執行審計程序的結果,包 括應對下述事項所執行的程序,為隨附之綜合財 務報表發表審計意見提供基準。

KEY AUDIT MATTERS

Key audit matters are those matters that, in our professional judgement, were of most significance in our audit of the consolidated financial statements of the current period. These matters were addressed in the context of our audit of the consolidated financial statements as a whole, and in forming our opinion thereon, and we do not provide a separate opinion on these matters. For each matter below, our description of how our audit addressed the matter is provided in that context.

We have fulfilled the responsibilities described in the *Auditor's responsibilities for the audit of the consolidated financial statements* section of our report, including in relation to these matters. Accordingly, our audit included the performance of procedures designed to respond to our assessment of the risks of material misstatement of the consolidated financial statements. The results of our audit procedures, including the procedures performed to address the matters below, provide the basis for our audit opinion on the accompanying consolidated financial statements.

關鍵審核事項

Key audit matter

我們之審核如何處理關鍵審核事項

How our audit addressed the key audit matter

投資物業的估值

Valuation of investment properties

於二零二零年十二月三十一日, 貴集團之投資物業位於中國內地,計值為人民幣2,234百萬元, 佔 貴集團總資產約12%。

As at 31 December 2020, the investment properties of the Group were located in the Mainland China and carried at RMB2,234 million, which represented approximately 12% of the Group's total assets.

我們有關投資物業估值的程序包括:

評估估值師的資歷、能力及客觀性;以及了解估值師 工作範圍;

Our procedures in relation to the valuation of the investment properties included:

 Assessed the competence, capabilities and objectivity of the Valuer; as well as obtained an understanding of the Valuer's scope of work;

關鍵審核事項(續)

KEY AUDIT MATTERS (continued)

關鍵審核事項

我們之審核如何處理關鍵審核事項

Key audit matter

How our audit addressed the key audit matter

投資物業的估值 (續)

Valuation of investment properties (continued)

貴集團的投資物業根據獨立專業合資格估值師(「估值師」)進行的估值按公允價值進行列賬。已落成投資物業的估值視乎若干重大不可觀察輸入數據而定,包括資本化利率及現行市場租金。管理層對投資物業公允價值之評估需作出重大判斷及估計。

我們將投資物業估值識別為關鍵審核事項,乃由於該餘額 對整體綜合財務報表而言屬重大,且釐定公允價值須作出 重大判斷。

有關披露載於綜合財務報表附註3「主要會計判斷及估計」及附註15「投資物業」。

The Group's investment properties were stated at fair values based on valuations carried out by independent and professionally qualified valuer (the "Valuer"). The valuations of the completed investment properties were dependent on certain significant unobservable inputs, including the capitalisation rate and prevailing market rents. Management's assessment on the fair values of investment properties requires significant judgements and estimates.

We identified the valuation of investment properties as a key audit matter due to the significance of the balance to the consolidated financial statements as a whole, and the significant judgements associated with determining the fair values.

Related disclosures are included in note 3 "Significant accounting judgements and estimates" and note 15 "Investment properties" to the consolidated financial statements.

- 我們的內部估值專家參與及協助我們評估估值方法以及 貴集團管理層及估值師所採納重大不可觀察輸入 數據之合理性及數據來源之準確性,方式為抽樣比較 有關數據及現有租約組合、相若可資比較物業之公開 資料以及我們對房地產行業之知識;及
- 評估管理層就重大不可觀察輸入數據編製的敏感度分析,以評估彼等對公允價值的影響程度。
- Involved our internal valuation specialists to assist us in evaluating the valuation methodology and the significant unobservable inputs and the accuracy of the source data adopted by management of the Group and the Valuer by comparing them, on a sample basis, to existing tenancy profiles, publicly available information of similar comparable properties and our knowledge of the real estate industry; and
- Examined the sensitivity analysis prepared by management on the significant unobservable inputs to evaluate the magnitude of their impacts on the fair values.

獨立核數師報告書 INDEPENDENT AUDITOR'S REPORT

關鍵審核事項(續)

KEY AUDIT MATTERS (continued)

關鍵審核事項

我們之審核如何處理關鍵審核事項

Key audit matter

How our audit addressed the key audit matter

貿易應收款項及其他應收款項可收回性 Recoverability of trade receivables and other receivables

於二零二零年十二月三十一日,貿易應收款項結餘總額及 其他應收款項金額為人民幣826,041,000元及人民幣 791,474,000元,其中已分別計提減值撥備人民幣 3.801,000元及人民幣5.301,000元。

管理層基於對違約風險、預期信貸虧損率的假設以及自初始確認以來其他應收款項信貸風險是否大幅增加,對應收款項之預期信貸虧損進行評估。根據 貴集團之歷史、應收款項之賬齡情況、當前市況以及各報告期末的前瞻性估計, 貴集團於作出假設及甄選減值計算之輸入數據時作出判斷。

As at 31 December 2020, the gross balance of trade receivables and other receivable was amounted to RMB826,041,000 and RMB791,474,000, of which the provision for impairment amounting to RMB3,801,000 and RMB5,301,000 were made, respectively.

Management assessed the expected credit losses of receivables based on assumptions about risk of default, expected credit loss rates and whether there has been any significant increase in credit risk since initial recognition for other receivables. The Group used judgement in making these assumptions and selecting the inputs to the impairment calculation, based on the Group's history, ageing profile of the receivables, existing market conditions as well as forward looking estimates at the end of each reporting period.

就應收款項可收回性而言,我們審核的程序包括:

- 了解、評估及檢測管理層有關估計應收款項之預期信貸虧損關鍵控制;
- 了解管理層採用之預期信貸虧損模型的關鍵數據及假設,包括基於信貸虧損特徵進行應收款項之信貸虧損劃分的基準、賬齡情況、歷史違約率、管理層估計虧損率所涉及的假設以及自初始確認以來其他應收款項信貸風險是否大幅增加;

Our audit procedures in relation to the recoverability of the receivables included:

- Understood, evaluated and tested management's key controls in relation to the assessment of the expected credit losses of receivables;
- Obtained an understanding on the key data and assumptions of the expected credit loss model adopted by management, including the basis of segmentation of receivables based on credit loss characteristics, the ageing profile, historical default data, assumptions involved in management's estimated loss rate and whether there has been any significant increase in credit risk since initial recognition for other receivables;

關鍵審核事項(續)

KEY AUDIT MATTERS (continued)

關鍵審核事項

我們之審核如何處理關鍵審核事項

Key audit matter

How our audit addressed the key audit matter

貿易應收款項及其他應收款項可收回性(續) Recoverability and trade receivables and other receivables (continued)

有關披露載於綜合財務報表附註3、20及21。

- 通過考慮歷史現金收回情況及應收款項賬齡的變動、 市場狀況及前瞻性因素,評估估計信貸虧損率;
- 抽樣檢測管理層編製的應收款項賬齡分析之準確性;及
- 我們已對應收款項的期後結付情況與現金收入及相關 佐證文件進行抽樣檢查。
- Relevant disclosures are included in notes 3, 20 and 21 to the consolidated financial statements.
- Assessed the estimated credit loss rates by considering historical cash collection and movements of the ageing of receivables, the market conditions and forwardlooking factors;
 - Tested, on a sample basis, the accuracy of ageing analysis of receivables prepared by management; and
 - We examined, on a sample basis, the subsequent settlement of the receivables to cash receipts and the related supporting documentation.

獨立核數師報告書 INDEPENDENT AUDITOR'S REPORT

年報內之其他信息

貴公司董事需對其他信息負責。其他信息包括載 入年報之資料,但不包括綜合財務報表及我們的 核數師報告。

我們有關綜合財務報表之意見並不涵蓋其他信息, 我們亦不會對該等其他信息發表任何形式之鑑證 結論。

就我們審核綜合財務報表而言,我們的責任為閱讀其他信息,於此過程中,考慮其他信息是否與綜合財務報表或我們在審核過程中所了解的情況有抵觸,或似乎存在重大錯誤陳述。倘若基於我們已進行的工作,我們認為此其他信息出現重大錯誤陳述,我們須報告有關事實。我們就此並無任何事項需要報告。

董事就綜合財務報表須承擔的責任

貴公司董事須負責根據香港會計師公會頒佈的香港財務報告準則及香港公司條例的披露規定編製真實而中肯的綜合財務報表,並對董事認為為使綜合財務報表的編製不存在由於欺詐或錯誤而導致的重大錯誤陳述所需的內部控制負責。

在編製綜合財務報表時, 貴公司董事負責評估 貴集團持續經營的能力,並在適用情況下披露與持續經營有關的事項,以及使用持續經營為會計基礎,除非 貴公司董事有意將 貴集團清盤或停止經營,或別無其他實際的替代方案。

貴公司董事在審核委員會協助下履行監督 貴集 團財務報告過程的職責。

OTHER INFORMATION INCLUDED IN THE ANNUAL REPORT

The directors of the Company are responsible for the other information. The other information comprises the information included in the Annual Report, other than the consolidated financial statements and our auditor's report thereon.

Our opinion on the consolidated financial statements does not cover the other information and we do not express any form of assurance conclusion thereon.

In connection with our audit of the consolidated financial statements, our responsibility is to read the other information and, in doing so, consider whether the other information is materially inconsistent with the consolidated financial statements or our knowledge obtained in the audit or otherwise appears to be materially misstated. If, based on the work we have performed, we conclude that there is a material misstatement of this other information, we are required to report that fact. We have nothing to report in this regard.

RESPONSIBILITIES OF THE DIRECTORS FOR THE CONSOLIDATED FINANCIAL STATEMENTS

The directors of the Company are responsible for the preparation of the consolidated financial statements that give a true and fair view in accordance with HKFRSs issued by the HKICPA and the disclosure requirements of the Hong Kong Companies Ordinance, and for such internal control as the directors determine is necessary to enable the preparation of consolidated financial statements that are free from material misstatement, whether due to fraud or error.

In preparing the consolidated financial statements, the directors of the Company are responsible for assessing the Group's ability to continue as a going concern, disclosing, as applicable, matters related to going concern and using the going concern basis of accounting unless the directors of the Company either intend to liquidate the Group or to cease operations or have no realistic alternative but to do so.

The directors of the Company are assisted by the Audit Committee in discharging their responsibilities for overseeing the Group's financial reporting process.

核數師就審核綜合財務報表須承擔的 責任

我們的目標乃對綜合財務報表整體是否不存在由 於欺詐或錯誤而導致的重大錯誤陳述取得合理保 證,並出具包括我們意見的核數師報告。我們的 報告僅向 閣下(作為整體)呈報,除此之外別無 其他目的。我們概不就本報告的內容對任何其他 人士負責或承擔責任。

合理保證為高水平的保證,但不能保證按照香港審計準則進行的審核總能發現所存在的重大錯誤陳述。錯誤陳述可以由欺詐或錯誤引起,如果合理預期其單獨或匯總起來可能影響使用者依賴綜合財務報表所作出的經濟決定,則有關的錯誤陳述可被視作重大。

作為根據香港審計準則進行審核其中一環,我們 在審核過程中運用專業判斷,保持專業懷疑態度。 我們亦:

- 識別及評估由於欺詐或錯誤而導致綜合財務 報表存在重大錯誤陳述的風險,設計及執行 審核程序以應對該等風險,以及獲取充足及 適當的審核憑證,為我們的意見提供基礎。 由於欺詐可能涉及串謀、偽造、蓄意遺漏、 虚假陳述,或凌駕於內部控制之上,因此未 能發現因欺詐而導致出現重大錯誤陳述的風 險高於未能發現因錯誤而導致出現重大錯誤 陳述的風險。
- 了解與審核相關的內部控制,以設計在有關情況下屬適當的審核程序,但目的並非對 貴集團內部控制的有效性發表意見。

AUDITOR'S RESPONSIBILITIES FOR THE AUDIT OF THE CONSOLIDATED FINANCIAL STATEMENTS

Our objectives are to obtain reasonable assurance about whether the consolidated financial statements as a whole are free from material misstatement, whether due to fraud or error, and to issue an auditor's report that includes our opinion. Our report is made solely to you, as a body, and for no other purpose. We do not assume responsibility towards or accept liability to any other person for the contents of this report.

Reasonable assurance is a high level of assurance, but is not a guarantee that an audit conducted in accordance with HKSAs will always detect a material misstatement when it exists. Misstatements can arise from fraud or error and are considered material if, individually or in the aggregate, they could reasonably be expected to influence the economic decisions of users taken on the basis of these consolidated financial statements.

As part of an audit in accordance with HKSAs, we exercise professional judgement and maintain professional scepticism throughout the audit. We also:

- Identify and assess the risks of material misstatement of the consolidated financial statements, whether due to fraud or error, design and perform audit procedures responsive to those risks, and obtain audit evidence that is sufficient and appropriate to provide a basis for our opinion. The risk of not detecting a material misstatement resulting from fraud is higher than for one resulting from error, as fraud may involve collusion, forgery, intentional omissions, misrepresentations, or the override of internal control.
- Obtain an understanding of internal control relevant to the audit in order to design audit procedures that are appropriate in the circumstances, but not for the purpose of expressing an opinion on the effectiveness of the Group's internal control.

獨立核數師報告書 INDEPENDENT AUDITOR'S REPORT

核數師就審核綜合財務報表須承擔的 責任(續)

- 評估董事所採用會計政策的適當性以及作出 會計估計及相關披露的合理性。
- 對董事採用持續經營會計基礎的適當性作出結論,並根據所獲取的審核憑證,確定是否存在與事項或情況有關的重大不確定性,從而可能導致對 貴集團的持續經營能力產生重大疑慮。倘我們認為存在重大不確定性,則有必要在核數師報告中提請使用者注意。局財務報表中的相關披露。假若有關的波露不足,則修訂我們的意見。我們的結論乃基於直至核數師報告日止所取得的審核憑證。然而,未來事項或情況可能導致 貴集團不能持續經營業務。
- 評估綜合財務報表的整體列報方式、結構及 內容(包括披露)以及綜合財務報表是否中肯 反映相關交易及事項。
- 就 貴集團內實體或業務活動的財務資料獲取充足、適當的審核憑證,以對綜合財務報表發表意見。我們負責 貴集團審核的方向、監督及執行。我們為審核意見承擔全部責任。

除其他事項外,我們與審核委員會溝通審核的計 劃範圍及時間以及重大審核發現等,其中包括我 們在審核中識別出內部控制的任何重大不足之處。

我們亦向審核委員會提交聲明,表明我們已符合有關獨立性的相關職業道德要求,並與彼等溝通可能合理被認為會影響我們獨立性的所有關係及其他事項以及為消除威脅採取的行動及防範措施(倘適用)。

AUDITOR'S RESPONSIBILITIES FOR THE AUDIT OF THE CONSOLIDATED FINANCIAL STATEMENTS (continued)

- Evaluate the appropriateness of accounting policies used and the reasonableness of accounting estimates and related disclosures made by the directors.
- Conclude on the appropriateness of the directors' use of the going concern basis of accounting and, based on the audit evidence obtained, whether a material uncertainty exists related to events or conditions that may cast significant doubt on the Group's ability to continue as a going concern. If we conclude that a material uncertainty exists, we are required to draw attention in our auditor's report to the related disclosures in the consolidated financial statements or, if such disclosures are inadequate, to modify our opinion. Our conclusions are based on the audit evidence obtained up to the date of our auditor's report. However, future events or conditions may cause the Group to cease to continue as a going concern.
- Evaluate the overall presentation, structure and content of the consolidated financial statements, including the disclosures, and whether the consolidated financial statements represent the underlying transactions and events in a manner that achieves fair presentation.
- Obtain sufficient appropriate audit evidence regarding the financial information of the entities or business activities within the Group to express an opinion on the consolidated financial statements. We are responsible for the direction, supervision and performance of the group audit. We remain solely responsible for our audit opinion.

We communicate with the Audit Committee regarding, among other matters, the planned scope and timing of the audit and significant audit findings, including any significant deficiencies in internal control that we identify during our audit.

We also provide the Audit Committee with a statement that we have complied with relevant ethical requirements regarding independence and to communicate with them all relationships and other matters that may reasonably be thought to bear on our independence, and where applicable, actions taken to eliminate threats or safeguards applied.

核數師就審核綜合財務報表須承擔的 責任(續)

AUDITOR'S RESPONSIBILITIES FOR THE AUDIT OF THE CONSOLIDATED FINANCIAL STATEMENTS (continued)

從與審核委員會溝通的事項中,我們確定哪些事項對本期間綜合財務報表的審核最為重要,因而構成關鍵審核事項。我們在核數師報告中闡釋該等事項,除非法律或規例不允許公開披露該等事項,或在極端罕見的情況下,合理預期倘於我們之報告中註明某事項造成的負面後果超過產生的公眾利益,則我們決定不應在報告中註明該事項。

From the matters communicated with the Audit Committee, we determine those matters that were of most significance in the audit of the consolidated financial statements of the current period and are therefore the key audit matters. We describe these matters in our auditor's report unless law or regulation precludes public disclosure about the matter or when, in extremely rare circumstances, we determine that a matter should not be communicated in our report because the adverse consequences of doing so would reasonably be expected to outweigh the public interest benefits of such communication.

出具獨立核數師報告的審核項目合夥人為羅國基。

The engagement partner on the audit resulting in this independent auditor's report is Law Kwok Kee.

安永會計師事務所 執*業會計師* 香港

二零二一年三月二十九日

Ernst & Young

Certified Public Accountants Hong Kong

29 March 2021



綜合損益及其他全面收益表 CONSOLIDATED STATEMENT OF PROFIT OR LOSS AND OTHER COMPREHENSIVE INCOME

截至十二月三十一日止年度 Year ended 31 December

			2020	2019
		附註	人民幣千元	人民幣千元
		NOTES	RMB'000	RMB'000
내는 구수	DEVENUE	Г	6 770 044	F 000 100
收益 銷售成本	REVENUE Cost of sales	5	6,778,911	5,868,103
朝告风平	Cost of sales		(4,951,878)	(4,925,797)
毛利	Gross profit		1,827,033	942,306
投資物業公允價值變動的收益	Gain on changes in fair value of			
	investment properties	15	1,704	47,691
應佔於合營企業投資之虧損	Share of loss of investment			
	in a joint venture		(120)	_
其他收入及收益	Other income and gains	6	180,368	77,150
市場推廣開支	Marketing expenses		(50,287)	(71,325)
行政開支	Administrative expenses		(747,125)	(432,201)
其他費用	Other expenses	_	(4,518)	(2,872)
財務費用	Finance costs	7	(72,129)	(64,241)
除税前溢利	PROFIT BEFORE TAX	8	1,134,926	496,508
所得税開支	Income tax expenses	11	(317,216)	(131,580)
年內溢利	PROFIT FOR THE YEAR		817,710	364,928
以下人士應佔:	Attributable to:			
母公司擁有人	Owners of the parent		817,710	364,928
母公司普通權益持有人應佔	EARNINGS PER SHARE ATTRIBUTABLE			
每股盈利	TO ORDINARY EQUITY HOLDERS OF THE PARENT	12		
	THE PARENT	13		
年內基本及攤薄	Basic and diluted for the year		RMB48.5 cents	RMB22.1 cents
十四条个次两/8	basic and unitted for the year		人民幣48.5分	人民幣22.1分
			人以中中0.5 万	/(ル(m 22.1 /)
年內全面收入總額	TOTAL COMPREHENSIVE INCOME			
	FOR THE YEAR			
いて 1 1 廃化・	Attails stable to			
以下人士應佔:	Attributable to:		047 740	264.020
母公司擁有人	Owners of the parent		817,710	364,928

綜合財務狀況表

CONSOLIDATED STATEMENT OF FINANCIAL POSITION

於十二月三十一日 As at 31 December

			2020	2019
		附註	人民幣千元	人民幣千元
		NOTES	RMB'000	RMB'000
非流動資產	NON-CURRENT ASSETS			
物業、廠房及設備	Property, plant and equipment	14	259,928	202,867
投資物業	Investment properties	15	2,234,000	2,217,800
無形資產	Intangible assets	, 5	2,238	1,556
使用權資產	Right-of-use assets	16(a)	114,257	46,545
於合營企業之投資	Investment in a joint venture	17	2,330	_
遞延税項資產	Deferred tax assets	18	45,367	4,937
購買物業、廠房及設備支付	Deposits paid for purchase of			·
的按金	property, plant and equipment	21	86,065	4,416
非流動資產總值	Total non-current assets		2,744,185	2,478,121
流動資產	CURRENT ASSETS			
存貨	Inventories	19	196,132	105,761
貿易應收款項	Trade receivables	20	822,240	588,961
預付款項、其他應收款項及	Prepayments, other receivables and			
其他資產	other assets	21	786,173	2,598,678
按公允價值計量且其變動計入	Financial assets at fair value through			
當期損益的金融資產	profit or loss	22	3,847,810	_
受限制銀行存款	Restricted bank deposits	23	366,955	724,268
現金及現金等價物	Cash and cash equivalents	23	10,312,459	605,489
流動資產總值	Total current assets		16,331,769	4,623,157
流動負債	CURRENT LIABILITIES			
貿易應付款項	Trade payables	24	700,378	448,789
其他應付款項及應計費用	Other payables and accruals	25	2,665,222	3,289,767
合同負債	Contract liabilities	5	1,006,947	798,154
租賃負債	Lease liabilities	16(b)	63,041	82,048
應付税項	Tax payable		97,927	18,589
計息銀行借貸	Interest-bearing bank borrowings	26	521,815	
流動負債總額	Total current liabilities		5,055,330	4,637,347
流動資產淨值/(負債淨額)	NET CURRENT ASSETS/(LIABILITIES)		11,276,439	(14,190)
總資產減流動負債	TOTAL ASSETS LESS CURRENT LIABILITIES		14,020,624	2,463,931

綜合財務狀況表

CONSOLIDATED STATEMENT OF FINANCIAL POSITION

於十二月三十一日 As at 31 December

			2020	2019
		附註 NOTES	人民幣千元 RMB'000	人民幣千元 RMB'000
非流動負債	NON-CURRENT LIABILITIES			
租賃負債	Lease liabilities	16(b)	1,319,331	1,222,507
其他負債	Other liabilities		12,552	7,910
遞延税項負債	Deferred tax liabilities	18	225,709	201,930
非流動負債總額	Total non-current liabilities		1,557,592	1,432,347
資產淨值	NET ASSETS		12,463,032	1,031,584
權益	EQUITY			
母公司擁有人應佔權益	Equity attributable to owners of the parent			
股本	Share capital	27	152	88
儲備	Reserves	28	12,462,880	1,031,496
權益總額	Total equity		12,463,032	1,031,584

載於第110至223頁之綜合財務報表已於二零二一年三月二十九日由董事會批准及授權刊發,並由以下人士代表簽署:

The consolidated financial statements on pages 110 to 223 were approved and authorised for issue by the Board of Directors on 29 March 2021 and are signed on its behalf by:

李欣 董事 **LI XIN** *DIRECTOR*

喻霖康 董事 YU LINKANG DIRECTOR

綜合權益變動表

CONSOLIDATED STATEMENT OF CHANGES IN EQUITY

截至二零二零年十二月三十一日止年度

Year ended 31 December 2020

					法定盈餘		
		股本	股份溢價	合併儲備	儲備	留存收益	權益總額
					Statutory		
		Share	Share	Merger	surplus	Retained	Total
		capital	premium	reserve	reserve	profits	equity
		人民幣千元 RMB'000	人民幣千元	人民幣千元 RMB'000	人民幣千元 RMB'000	人民幣千元 RMB'000	人民幣千元
		(附註27)	RMB'000	(附註28)	(附註28)	KIVIB UUU	RMB'000
		(note 27)		(note 28)	(note 28)		
二零一九年一月一日	1 January 2019	88	-	(46,237)	30,573	682,232	666,656
	·						
年內溢利	Profit for the year			_		364,928	364,928
年內全面收入總額	Total comprehensive income						
	for the year	-	-	-	-	364,928	364,928
注銷附屬公司	Deregistration of a subsidiary	-	-	-	(1,013)	1,013	_
提取留存收益	Appropriation of retained profits	-	-	-	68,451	(68,451)	-
於二零一九年 十二月三十一日及	At 31 December 2019 and						
Tー月二十一日及二零二零年一月一日	1 January 2020	88	_	(46,237)	98,011	979,722	1,031,584
—安—安丁 /J H				(40,237)	30,011	313,122	1,051,504
年內溢利	Profit for the year	_	-	_	_	817,710	817,710
年內全面收入總額	Total comprehensive income						
	for the year	_	_	_	_	817,710	817,710
發行股份	Issue of shares	41	11,857,187	_	_	_	11,857,228
股份發行開支	Share issue expenses	-	(216,770)	-	_	-	(216,770)
資本化發行	Capitalisation issue	23	(23)	-	_	-	-
視作因進行集團重組	Deemed distribution						
作出分派	upon group reorganisation	-	-	(591,954)	-	-	(591,954)
附屬公司向當時	Dividends declared						
股東宣派的股息	by the subsidiaries to the then shareholders					(121 766)	(424.766)
提取留存收益	Appropriation of	_	_	_	_	(434,766)	(434,766)
水小田	retained profits	-	_	_	94,140	(94,140)	_
於二零二零年	At 31 December 2020						
十二月三十一日		152	11,640,394*	(638,191)*	* 192,151*	1,268,526*	12,463,032

^{*} 該等儲備賬包括綜合財務狀況表中的綜合儲備人民幣 12,462,880,000元(二 零 一 九 年: 人 民 幣 1,031,496,000元)。

These reserve accounts comprise the consolidated reserves of RMB12,462,880,000 (2019: RMB1,031,496,000) in the consolidated statement of financial position.

綜合現金流量表

CONSOLIDATED STATEMENT OF CASH FLOWS

截至十二月三十一日止年度 Year ended 31 December

			2020	2019
		附註 NOTES	人民幣千元 RMB'000	人民幣千元 RMB'000
經營活動現金流量	CASH FLOWS FROM OPERATING ACTIVITIES			
除稅前溢利	Profit before tax		1,134,926	496,508
調整:	Adjustments for:		, . ,	,
財務費用	Finance costs	7	72,129	64,241
匯兑收益淨額	Exchange gains, net	6	(48,004)	-
利息收入	Interest income	6	(15,085)	(8,124)
貿易應收款項(減值撥回)/減值	(Reversal of impairment)/impairment of			
	trade receivables	8	(1,363)	654
預付款項、其他應收款項及	Reversal of impairment for prepayments,			
其他資產減值撥回	other receivables and other assets	8	(505)	(657)
投資物業之公允價值變動收益	Gain on changes in fair value of	4.5	(4.704)	(47.604)
rice / L> 시 火火 시 光수 + 11 > 27 + 나 네트 + 모	investment properties	15	(1,704)	(47,691)
應佔於合營企業投資的虧損	Share of loss of investment in a joint venture Fair value gains from financial assets at		120	_
按公允價值計量且其變動計入當期 損益的金融資產公允價值收益	fair value gains from imancial assets at fair value through profit or loss	6	(1,090)	
物業、廠房及設備折舊	Depreciation of property,	O	(1,090)	_
70米	plant and equipment	8	49,601	40,812
使用權資產折舊	Depreciation of right-of-use assets	8	31,831	10,893
無形資產攤銷	Amortisation of intangible assets	8	1,557	1,052
出售物業、廠房及設備項目的收益	Gain on disposal of items of property,		•	,
	plant and equipment	6	(28,025)	(10,276)
來自出租人的Covid-19相關	Covid-19-related rent concessions			
租金減讓	from lessors	16(b)	(7,468)	_
			1,186,920	547,412
存貨(增加)/減少	(Increase)/decrease in inventories		(90,371)	203
貿易應收款項增加	Increase in trade receivables		(231,916)	(166,769)
預付款項、其他應收款項及	Increase in prepayments, other receivables			
其他資產增加	and other assets		(260,433)	(55,146)
貿易應付款項增加	Increase in trade payables		250,424	65,654
其他應付款項及應計費用增加	Increase in other payables and accruals		289,274	51,011
合同負債增加	Increase in contract liabilities		208,793	86,863
其他負債增加	Increase in other liabilities		4,642	8,280
經營所得現金	Cash generated from operations		1,357,333	537,508
已付税項	Taxes paid		(254,435)	(82,414)
經營活動所得現金流量淨額	Net cash flows from operating activities		1,102,898	455,094

截至十二月三十一日止年度 Year ended 31 December

			2020	2019
		附註 NOTES	人民幣千元 RMB'000	人民幣千元 RMB'000
經營活動所得現金流量淨額	Net cash flows from operating activities		1,102,898	455,094
投資活動現金流量	CASH FLOWS FROM INVESTING ACTIVITIES			
已收利息 購買物業、廠房及設備項目	Interest received Purchases of items of property,		7,767	8,445
	plant and equipment		(206,621)	(75,959)
購買無形資產項目	Purchases of items of intangible assets		(2,239)	(1,157)
向合營企業注資	Capital injection to a joint venture		(2,450)	-
償還自/(墊款予)華潤置地投資 有限公司	Repayment from/(advances to) China Resources Land Investment Limited	31	1,704,507	(1,062,435)
墊款予關聯方	Advances to related parties	31	(1,680,150)	(700,492)
關聯方還款	Repayment from related parties	31	2,056,402	729,396
出售物業、廠房及設備項目所得款項	Proceeds from disposal of items of			
	property, plant and equipment		36,172	17,858
購買按公允價值計量且其變動計入	Purchases of financial assets at fair value		(5.044.700)	
當期損益的金融資產	through profit or loss		(3,846,720)	
投資活動所用現金流量淨額	Net cash flows used in investing activities		(1,933,332)	(1,084,344)
融資活動現金流量	CASH FLOWS FROM FINANCING ACTIVITIES			
發行股份的所得款項	Proceeds from issue of shares		11,857,228	_
股份發行開支	Share issue expenses		(5,238)	-
銀行借貸所得款項	Proceeds from bank borrowings		739,019	-
償還銀行借貸	Repayment of bank borrowings		(196,674)	-
已付股息	Dividends paid	21	(667,597)	-
關聯方墊款 向關聯方還款	Advances from related parties Repayment to related parties	31 31	1,840,703 (2,275,799)	561,933 (371,076)
租賃付款的本金部分	Principal portion of lease payments	16(b)	(95,464)	(83,305)
因進行集團重組向華潤置地	Cash payment to China Resources Land Limited	70(2)	(33) 10 1)	(03,303)
有限公司支付現金	upon group reorganisation		(644,886)	(5,000)
已付利息	Interest paid		(7,147)	(4,050)
融資活動所得現金流量淨額	Net cash flows from financing activities		10,544,145	98,502
現金及現金等價物增加/(減少)	NET INCREASE/(DECREASE) IN CASH			
淨額	AND CASH EQUIVALENTS		9,713,711	(530,748)
年初現金及現金等價物	Cash and cash equivalents at beginning of year		605,489	1,136,237
外幣匯率變動影響淨額	Effect of foreign exchange rate changes, net		(6,741)	_
年末現金及現金等價物	CASH AND CASH EQUIVALENTS			
	AT END OF YEAR	23	10,312,459	605,489

1. 公司及集團資料

本公司為於二零一七年五月十八日在開曼群島註冊成立的有限公司。本公司的註冊辦事處地址為PO Box 309, Ugland House, Grand Cayman, KY1-1104, Cayman Islands。

年內,本集團主要在中華人民共和國(「中國」)從事提供住宅物業管理服務與商業運營及物業管理服務。

本公司股份於二零二零年十二月九日於香港 聯合交易所有限公司(「聯交所」)主板上市 (「上市」)。

本公司董事認為,本公司的直接控股公司為 華潤置地有限公司(「華潤置地」),該公司為 於開曼群島註冊成立的公眾有限公司,其股 份於聯交所上市。本公司的最終控股公司為 中國華潤有限公司(「中國華潤」),該公司為 於中國註冊成立的公司。

1. CORPORATE AND GROUP INFORMATION

The Company is a limited liability company incorporated in the Cayman Islands on 18 May 2017. The registered office address of the Company is PO Box 309, Ugland House, Grand Cayman, KY1-1104, Cayman Islands.

During the year, the Group was mainly engaged in the provision of residential property management services and commercial operational and property management services in the People's Republic of China (the "PRC").

The Company's shares became listed on the main board of The Stock Exchange of Hong Kong Limited (the "Stock Exchange") on 9 December 2020 (the "Listing").

In the opinion of the Company's directors, the immediate holding company of the Company is China Resources Land Limited ("CR Land"), a public limited company incorporated in the Cayman Islands and its shares are listed on the Stock Exchange. The ultimate holding company of the Company is China Resources Company Limited ("CRCL"), a company incorporated in the PRC.

1. 公司及集團資料(續)

有關附屬公司的相關資料

本公司附屬公司的詳情如下:

1. CORPORATE AND GROUP INFORMATION (continued) INFORMATION ABOUT SUBSIDIARIES

Particulars of the Company's subsidiaries are as follows:

名稱	註冊成立/成立地點	註冊股本	本公司應佔	權益百分比	主要業務
Name	Place of incorporation/ registration	Registered capital	_	e of equity the Company	Principal activities
			直接 Direct	間接 Indirect	
創潤發展有限公司 Super Honour Development Limited	香港 Hong Kong	港幣100,000元 HK\$100,000	100 100	-	投資控股 Investment holding
Golden Key Resources Limited ("Golden Key") Golden Key Resources Limited ("Golden Key")	英屬處女群島/香港 British Virgin Islands/ Hong Kong	美元10,000 US\$10,000	100	-	投資控股 Investment holding
潮洋企業有限公司 Cheer Ocean Enterprises Limited	香港 Hong Kong	港幣100,000元 HK\$100,000	- -	100 100	投資控股 Investment holding
華潤歡樂頌(香港)有限 公司 China Resources Huan Le	香港 Hong Kong	港幣100元 HK \$ 100	-	100	投資控股 Investment holding
Song (Hong Kong) Limited 瀘州華潤置地商業管理有限	中國/中國內地	人民幣10,000,000元	-	100	商業運營管理服務
公司 (i) Luzhou CR Land Commercial Management Co. Ltd. (i)	PRC/Mainland China	RMB10,000,000	-	100	Commercial operational management services
華潤萬象商業深圳有限公司 (「萬象商業」)(ii)	中國/中國內地	人民幣1,000,000,000元	-	100	商業運營管理服務
CR Mixc Commercial (Shenzhen) Co. Ltd. ("Mixc Commercial") (ii)	PRC/Mainland China	RMB1,000,000,000	-	100	Commercial operational management services
華潤物業科技服務 有限公司 (ii) CR Property Technology	中國/中國內地	人民幣 3,000,000,000元 RMB3,000,000,000	-	100	物業管理服務 Property management

綜合財務報表附註

NOTES TO THE CONSOLIDATED FINANCIAL STATEMENTS

1. 公司及集團資料(續)

有關附屬公司的相關資料(續)

1. CORPORATE AND GROUP INFORMATION (continued)

INFORMATION ABOUT SUBSIDIARIES (continued)

名稱	註冊成立/成立地點	註冊股本	本公司應佔權益百分比		主要業務
	Place of incorporation/		Percentage of equity		
Name	registration	Registered capital	attributable to t	he Company	Principal activities
			直接	間接	
			Direct	Indirect	
華潤物業經紀顧問 有限公司(i)	中國/中國內地	人民幣30,000,000元	-	100	熱能供應服務
CR Property Agents Consultancy Co. Ltd. (i)	PRC/Mainland China	RMB30,000,000	-	100	Thermal energy supply services
華潤置地(瀋陽)物業服務 有限公司(i)	中國/中國內地	人民幣20,000,000元	-	100	物業管理服務
CR Land (Shenyang) Property Management Co. Ltd. (i)	PRC/Mainland China	RMB20,000,000	-	100	Property management services
華潤置地(上海)物業管理 有限公司(i)	中國/中國內地	人民幣20,000,000元	-	100	物業管理服務
CR Land (Shanghai) Property Management Co. Ltd. (i)	PRC/Mainland China	RMB20,000,000	-	100	Property management services
華潤置地(成都)物業服務 有限公司(i)	中國/中國內地	人民幣20,000,000元	-	100	物業管理服務
CR Land (Chengdu) Property Management Co. Ltd. (i)	PRC/Mainland China	RMB20,000,000	-	100	Property management services
華潤置地(北京)物業管理 有限責任公司(i)	中國/中國內地	人民幣20,000,000元	-	100	物業管理服務
CR Land (Beijing) Property Management Co. Ltd. (i)	PRC/Mainland China	RMB20,000,000	-	100	Property management services
深圳華潤物業管理 有限公司(i)	中國/中國內地	人民幣20,000,000元	-	100	物業管理服務
Shenzhen CR Property Management Co. Ltd. (i)	PRC/Mainland China	RMB20,000,000	-	100	Property management services
華潤置地(武漢)物業管理 有限公司(i)	中國/中國內地	人民幣20,000,000元	-	100	物業管理服務
CR Land (Wuhan) Property Management Co. Ltd. (i)	PRC/Mainland China	RMB20,000,000	-	100	Property management services

1. 公司及集團資料(續)

有關附屬公司的相關資料(續)

1. CORPORATE AND GROUP INFORMATION (continued)

INFORMATION ABOUT SUBSIDIARIES (continued)

名稱	註冊成立/成立地點	註冊股本	本公司應佔權益百分比		主要業務
Name	Place of incorporation/ registration	Registered capital	Percentage of equity attributable to the Company		Principal activities
			直接 Direct	間接 Indirect	
華潤潤欣商業管理(深圳) 有限公司 (ii)	中國/中國內地	人民幣10,000,000元	-	100	商業運營管理服務
CR Run Xin Commercial Management (Shenzhen) Co. Ltd. (ii)	PRC/Mainland China	RMB10,000,000	-	100	Commercial operational management services
湖北潤聯物業管理 有限公司 (i)	中國/中國內地	人民幣3,000,000元	-	100	物業管理服務
Hubei Run Lian Property Management Co. Ltd. (i)	PRC/Mainland China	RMB3,000,000	_	100	Property management services
華潤物業工程科技 有限公司 (i)	中國/中國內地	人民幣10,000,000元	-	100	建築服務及裝修服務
CR Property Management Engineering Technology Co. Ltd. (i)	PRC/Mainland China	RMB10,000,000	-	100	Construction services and decoration services
華潤物業(大連) 有限公司 (i)	中國/中國內地	人民幣3,000,000元	-	100	物業管理服務
CR Property Management (Dalian) Co. Ltd. (i)	PRC/Mainland China	RMB3,000,000	_	100	Property management services

於中國註冊的所有集團公司的英文名稱為本公司董事對該等公司的中文名稱盡力進行的翻譯,原因是該等公司並無正式的英文名稱。

附註:

- (i) 該等實體為根據中國法律註冊成立之國內企 業。
- (ii) 該等實體為根據中國法律註冊成立之外商獨資

The English names of all group companies registered in the PRC represent the best efforts made by the directors of the Company to translate the Chinese names of these companies as they do not have official English names.

Notes:

- (i) These entities were registered as domestic enterprises under the laws of the PRC.
- (ii) These entities were registered as wholly-foreign-owned enterprises under the laws of PRC.

2.1 編製基準

該等財務報表乃根據香港會計師公會(「香港會計師公會」)頒佈的香港財務報告準則(「香港財務報告準則」)(包括所有香港財務報告準則、香港會計準則」)及香港公認會計原則以及香港公司條例的披露規定編製。該等財務報表乃按歷史成本法編製,除投資物業和按公允價值計量外。該等財務報表乃以人民幣(「人民幣」)呈列,除另有指明外,所有數值取整至最接近千位數。

綜合基準

綜合財務報表包括本公司及其附屬公司(統稱「本集團」)於截至二零二零年十二月三十一日止年度的財務報表。附屬公司指由本公司直接或間接控制的實體(包括結構性實體)。當本集團對參與投資對象業務的浮動回報承擔風險或享有權利以及能透過對投資對象的權力(即賦予本集團當前能力以主導投資對象相關活動的現有權利)影響該等回報時,即取得控制權。

當本公司直接或間接擁有投資對象不到大部分投票權或類似權利時,本集團於評估其是 否擁有對投資對象的權力時會考慮一切相關 事實及情況,包括:

- (a) 與投資對象其他投票持有人的合同安排;
- (b) 其他合同安排所產生的權利;及
- (c) 本集團的投票權及潛在投票權。

附屬公司的財務報表乃按與本公司相同的報告期間採用一致的會計政策編製。附屬公司的業績自本集團取得控制權的日期起綜合入賬,且於該項控制權終止日期前一直綜合入賬。

2.1 BASIS OF PREPARATION

These financial statements have been prepared in accordance with Hong Kong Financial Reporting Standards ("HKFRSs") (which include all Hong Kong Financial Reporting Standards, Hong Kong Accounting Standards ("HKASs") and Interpretations) issued by the Hong Kong Institute of Certified Public Accountants ("HKICPA"), accounting principles generally accepted in Hong Kong and the disclosure requirements of the Hong Kong Companies Ordinance. They have been prepared under the historical cost convention, except for investment properties, and financial assets at fair value through profit or loss which have been measured at fair value. These financial statements are presented in Renminbi ("RMB") and all values are rounded to the nearest thousand except when otherwise indicated.

BASIS OF CONSOLIDATION

The consolidated financial statements include the financial statements of the Company and its subsidiaries (collectively referred to as the "Group") for the year ended 31 December 2020. A subsidiary is an entity (including a structured entity), directly or indirectly, controlled by the Company. Control is achieved when the Group is exposed, or has rights, to variable returns from its involvement with the investee and has the ability to affect those returns through its power over the investee (i.e., existing rights that give the Group the current ability to direct the relevant activities of the investee).

When the Company has, directly or indirectly, less than a majority of the voting or similar rights of an investee, the Group considers all relevant facts and circumstances in assessing whether it has power over an investee, including:

- (a) the contractual arrangement with the other vote holders of the investee;
- (b) rights arising from other contractual arrangements; and
- (c) the Group's voting rights and potential voting rights.

The financial statements of the subsidiaries are prepared for the same reporting period as the Company, using consistent accounting policies. The results of subsidiaries are consolidated from the date on which the Group obtains control and continue to be consolidated until the date that such control ceases.

2.1 編製基準(續) 綜合基準(續)

損益及其他全面收入各組成部分歸屬於本集 團母公司擁有人及非控股權益,即使此舉導 致非控股權益出現虧絀結餘。有關本集團成 員公司之間交易的所有集團內公司間資產及 負債、權益、收入、開支及現金流量於綜合 入賬時全數對銷。

倘事實和情況顯示上文所述的三項控制因素 之一項或多項出現變動,本集團會重新評估 其是否控制投資對象。附屬公司所有權權益 的變動(未喪失控制權)按權益交易入賬。

倘本集團喪失對附屬公司的控制權,則終止確認(i)附屬公司的資產(包括商譽)及負債,(ii)任何非控股權益的賬面值及(iii)於權益內入賬的累計匯兑差額:並確認(i)已收代價的公允價值,(ii)任何保留投資的公允價值及(iii)計入損益的任何因而產生的盈餘或虧絀。本集團應佔先前於其他全面收入內確認的部分按假設本集團直接出售相關資產或負債所規定的相同基準重新分類為損益或留存收益(如適用)。

2.2 會計政策變動及披露

本公司已就本年度之財務報表首次採納二零 一八年財務報告概念框架及下列經修訂香港 財務報告準則。

香港財務報告準則 *業務的定義* 第3號修訂

香港財務報告準則第9號、 利率基準改革

會計準則第39號及香港 財務報告準則第7號修訂

 香港財務報告準則
 Covid-19相關租金

 第16號修訂
 減讓(提早採納)

 香港會計準則第1號及
 重大的定義

香港會計準則第8號修訂

2.1 BASIS OF PREPARATION (continued) BASIS OF CONSOLIDATION (continued)

Profit or loss and each component of other comprehensive income are attributed to the owners of the parent of the Group and to the non-controlling interests, even if this results in the non-controlling interests having a deficit balance. All intra-group assets and liabilities, equity, income, expenses and cash flows relating to transactions between members of the Group are eliminated in full on consolidation.

The Group reassesses whether or not it controls an investee if facts and circumstances indicate that there are changes to one or more of the three elements of control described above. A change in the ownership interest of a subsidiary, without a loss of control, is accounted for as an equity transaction.

If the Group loses control over a subsidiary, it derecognises (i) the assets (including goodwill) and liabilities of the subsidiary, (ii) the carrying amount of any non-controlling interest and (iii) the cumulative translation differences recorded in equity; and recognises (i) the fair value of the consideration received, (ii) the fair value of any investment retained and (iii) any resulting surplus or deficit in profit or loss. The Group's share of components previously recognised in other comprehensive income is reclassified to profit or loss or retained profits, as appropriate, on the same basis as would be required if the Group had directly disposed of the related assets or liabilities.

2.2 CHANGES IN ACCOUNTING POLICIES AND DISCLOSURES

The Group has adopted the *Conceptual Framework for Financial Reporting 2018* and the following revised HKFRSs for the first time for the current year's financial statements.

Amendments to HKFRS 3 Definition of a Business

Amendments to HKFRS 9, Interest Rate Benchmark Reform

HKAS 39 and HKFRS 7

and HKAS 8

Amendment to HKFRS 16 Covid-19-Related Rent

Concessions (early adopted)

Amendments to HKAS 1 Definition of Material

2.2 會計政策變動及披露(續)

二零一八年財務報告概念框架及經修訂香港 財務報告準則的性質及影響描述如下:

- 香港財務報告準則第3號修訂對業務 (b) 的定義作出澄清,並提供額外指引。 該等修訂説明,就被視為業務之一組 活動及資產組合而言,其必須至少包 含可共同對創造產出的能力做出重大 貢獻的輸入資源及實質性過程。業務 可以不包括創造產出所需之所有投入 及過程而存在。該等修訂取消對市場 參與者是否有能力收購業務並繼續創 造產出之評估,轉為重點關注獲得之 投入及實質性過程是否共同對創造產 出能力有顯著貢獻。該等修訂亦已收 窄產出的定義範圍,重點關注向客戶 提供之貨品或服務、投資收入或日常 活動產生的其他收入。此外,該等修 訂提供指引以評估收購過程是否具有 實質性,並引入公允價值集中度測試 選項,允許對所獲得的一組活動及資 產是否不屬於業務進行簡化評估。本 集團已將該等修訂預期應用於二零二 零年一月一日或之後發生之交易或其 他事件。該等修訂並無對本集團的財 務狀況及表現造成任何影響。

2.2 CHANGES IN ACCOUNTING POLICIES AND DISCLOSURES (continued)

The nature and the impact of the *Conceptual Framework for Financial Reporting 2018* and the revised HKFRSs are described below:

- (a) Conceptual Framework for Financial Reporting 2018 (the "Conceptual Framework") sets out a comprehensive set of concepts for financial reporting and standard setting, and provides guidance for preparers of financial statements in developing consistent accounting policies and assistance to all parties to understand and interpret the standards. The Conceptual Framework includes new chapters on measurement and reporting financial performance, new guidance on the derecognition of assets and liabilities, and updated definitions and recognition criteria for assets and liabilities. It also clarifies the roles of stewardship, prudence and measurement uncertainty in financial reporting. The Conceptual Framework is not a standard, and none of the concepts contained therein override the concepts or requirements in any standard. The Conceptual Framework did not have any significant impact on the financial position and performance of the Group.
- Amendments to HKFRS 3 clarify and provide additional guidance on the definition of a business. The amendments clarify that for an integrated set of activities and assets to be considered a business, it must include, at a minimum, an input and a substantive process that together significantly contribute to the ability to create output. A business can exist without including all of the inputs and processes needed to create outputs. The amendments remove the assessment of whether market participants are capable of acquiring the business and continue to produce outputs. Instead, the focus is on whether acquired inputs and acquired substantive processes together significantly contribute to the ability to create outputs. The amendments have also narrowed the definition of outputs to focus on goods or services provided to customers, investment income or other income from ordinary activities. Furthermore, the amendments provide guidance to assess whether an acquired process is substantive and introduce an optional fair value concentration test to permit a simplified assessment of whether an acquired set of activities and assets is not a business. The Group has applied the amendments prospectively to transactions or other events that occurred on or after 1 January 2020. The amendments did not have any impact on the financial position and performance of the Group.

2.2 會計政策變動及披露(續)

2.2 CHANGES IN ACCOUNTING POLICIES AND DISCLOSURES (continued)

- (c) Amendments to HKFRS 9, HKAS 39 and HKFRS 7 address issues affecting financial reporting in the period before the replacement of an existing interest rate benchmark with an alternative risk-free rate ("RFR"). The amendments provide temporary reliefs which enable hedge accounting to continue during the period of uncertainty before the introduction of the alternative RFR. In addition, the amendments require companies to provide additional information to investors about their hedging relationships which are directly affected by these uncertainties. The amendments did not have any impact on the financial position and performance of the Group as the Group does not have any interest rate hedging relationships.
- Amendment to HKFRS 16 provides a practical expedient for lessees to elect not to apply lease modification accounting for rent concessions arising as a direct consequence of the covid-19 pandemic. The practical expedient applies only to rent concessions occurring as a direct consequence of the pandemic and only if (i) the change in lease payments results in revised consideration for the lease that is substantially the same as, or less than, the consideration for the lease immediately preceding the change; (ii) any reduction in lease payments affects only payments originally due on or before 30 June 2021; and (iii) there is no substantive change to other terms and conditions of the lease. The amendment is effective for annual periods beginning on or after 1 June 2020 with earlier application permitted and shall be applied retrospectively.

During the year ended 31 December 2020, certain monthly lease payments for the leases of the Group's plant and machinery have been reduced or waived by the lessors upon reducing the scale of production as a result of the pandemic and there are no other changes to the terms of the leases. The Group has early adopted the amendment on 1 January 2020 and elected not to apply lease modification accounting for all rent concessions granted by the lessors as a result of the pandemic during the year ended 31 December 2020. Accordingly, a reduction in the lease payments arising from the rent concessions of RMB7,468,000 has been accounted for as a variable lease payment by derecognising part of the lease liabilities and crediting to profit or loss for the year ended 31 December 2020.

綜合財務報表附註

NOTES TO THE CONSOLIDATED FINANCIAL STATEMENTS

2.2 會計政策變動及披露(續)

香港會計準則第1號及香港會計準則 第8號修訂本為重大提供一個新定義。 新定義訂明,倘資料之遺漏、錯誤陳 述或模糊不清可合理預期影響一般用 涂財務報表之主要使用者按該等財務 報表作出之決定,則資料屬重大。該 等修訂本釐清,重要性將視乎資料之 性質或量級或兼顧兩者而定。該等修 訂本並無對本集團財務狀況及表現造 成任何重大影響。

2.3 已頒佈但尚未生效的香港財務報 告準則

本集團並無於該等財務報表內提早應用以下 已頒佈但尚未生效的新訂及經修訂香港財務 報告準則。

香港財務報告準則第3號 (修訂)

香港財務報告準則第9號、 香港會計準則第39號、

香港財務報告準則第7號、 香港財務報告準則第4號 及香港財務報告準則第16號

(修訂)

香港財務報告準則第10號及 香港會計準則第28號 (二零一一年)(修訂)

香港財務報告準則第17號 香港財務報告準則第17號 (修訂)

香港會計準則第1號(修訂)

香港會計準則第16號 (修訂)

香港會計準則第37號 (修訂)

香港財務報告準則 二零一八年至二零二零年 之年度改進

概念框架之提述2

利率基準改革 一 第二階段1

投資者及其聯營公司或 合營企業間之 資產出售或注資4

保險合同3 保險合同3.6

之成本2

將負債分類為流動或 非流動3、5

物業、廠房及設備:未作 擬定用途之所得款項 虧損性合同一履行合同

香港財務報告準則第1號、 香港財務報告準則第9號、 香港財務報告準則第16號 的隨附範例及香港會計 準則第41號(修訂)²

2.2 CHANGES IN ACCOUNTING POLICIES AND **DISCLOSURES** (continued)

Amendments to HKAS 1 and HKAS 8 provide a new definition of material. The new definition states that information is material if omitting, misstating or obscuring it could reasonably be expected to influence decisions that the primary users of general purpose financial statements make on the basis of those financial statements. The amendments clarify that materiality will depend on the nature or magnitude of information, or both. The amendments did not have any significant impact on the financial position and performance of the Group.

2.3 ISSUED BUT NOT YET EFFECTIVE HONG KONG FINANCIAL REPORTING STANDARDS

The Group has not applied the following new and revised HKFRSs, that have been issued but are not yet effective, in these financial statements.

Amendments to HKFRS 3

Reference to the Conceptual Framework² Interest Rate Benchmark Reform

Amendments to HKFRS 9, HKAS 39, HKFRS 7, HKFRS 4 and HKFRS 16

— Phase 21

Amendments to HKFRS 10 and HKAS 28 (2011)

Sale or Contribution of Assets between an Investor and its Associate or Joint Venture⁴

HKFRS 17

Amendments to HKFRS 17

Insurance Contracts³ Insurance Contracts^{3, 6}

Amendments to HKAS 1

Amendments to HKAS 16

Amendments to HKAS 37

Annual Improvements to HKFRSs 2018-2020

Classification of Liabilities as Current or Non-current3,5

Property, Plant and Equipment: Proceeds before Intended Use²

Onerous Contracts —

Cost of Fulfilling a Contract² Amendments to HKFRS 1,

HKFRS 9, Illustrative Examples accompanying HKFRS 16, and HKAS 412

2.3 已頒佈但尚未生效的香港財務報告準則(續)

- 1 於二零二一年一月一日或之後開始的年度期間 生效
- ² 於二零二二年一月一日或之後開始的年度期間 生效
- 3 於二零二三年一月一日或之後開始的年度期間 生效
- 4 並無確定強制生效日期,但可供採納
- 5 由於修訂香港會計準則第1號,香港詮釋第5 號財務報表的列報 — 借款人對包含按要求償 還條款之定期貸款之分類已於二零二零年十月 修訂以符合相應的文字修訂而不改變結論
- 6 由於修訂於二零二零年十月發佈的香港財務報 告準則第17號,香港財務報告準則第4號已進 行修訂以延長允許發行人於二零二三年一月一 日之前開始的年度期間應用香港會計準則第 39號而非香港財務報告準則第9號的暫時豁免

有關預期適用於本集團的香港財務報告準則 的進一步資料載於下文。

香港財務報告準則第3號(修訂本)旨在以二 零一八年六月頒佈的財務報告概念框架之提 *並*取代先前財務報表編製及呈列框架之提 述,而毋須大幅更改其規定。該等修訂亦對 香港財務報告準則第3號有關實體參考概念 框架以釐定資產或負債之構成之確認原則加 入一項例外情況。該例外情況規定,對於屬 香港會計準則第37號或香港(國際財務報告 詮釋委員會)-詮釋第21號範圍內的負債及 或然負債而言,倘該等負債屬單獨產生而非 於業務合併中產生,則應用香港財務報告準 則第3號的實體應分別參考香港會計準則第 37號或香港(國際財務報告詮釋委員會)-詮釋第21號而非概念框架。此外,該等修 訂澄清或然資產於收購日期不符合確認條 件。本集團預計自二零二二年一月一日起前 瞻性採納該等修訂。由於該等修訂前瞻性應 用於收購日期為首次應用日期或之後的業務 合併,本集團於過渡日期將不會受該等修訂 的影響。

2.3 ISSUED BUT NOT YET EFFECTIVE HONG KONG FINANCIAL REPORTING STANDARDS (continued)

- ¹ Effective for annual periods beginning on or after 1 January 2021
- ² Effective for annual periods beginning on or after 1 January 2022
- Effective for annual periods beginning on or after 1 January 2023
- No mandatory effective date yet determined but available for adoption
- As a consequence of the amendments to HKAS 1, Hong Kong Interpretation 5 Presentation of Financial Statements Classification by the Borrower of a Term Loan that Contains a Repayment on Demand Clause was revised in October 2020 to align the corresponding wording with no change in conclusion
- As a consequence of the amendments to HKFRS 17 issued in October 2020, HKFRS 4 was amended to extend the temporary exemption that permits insurers to apply HKAS 39 rather than HKFRS 9 for annual periods beginning before 1 January 2023

Further information about those HKFRSs that are expected to be applicable to the Group is described below.

Amendments to HKFRS 3 are intended to replace a reference to the previous Framework for the Preparation and Presentation of Financial Statements with a reference to the Conceptual Framework for Financial Reporting issued in June 2018 without significantly changing its requirements. The amendments also add to HKFRS 3 an exception to its recognition principle for an entity to refer to the Conceptual Framework to determine what constitutes an asset or a liability. The exception specifies that, for liabilities and contingent liabilities that would be within the scope of HKAS 37 or HK(IFRIC)-Int 21 if they were incurred separately rather than assumed in a business combination, an entity applying HKFRS 3 should refer to HKAS 37 or HK(IFRIC)-Int 21 respectively instead of the Conceptual Framework. Furthermore, the amendments clarify that contingent assets do not qualify for recognition at the acquisition date. The Group expects to adopt the amendments prospectively from 1 January 2022. Since the amendments apply prospectively to business combinations for which the acquisition date is on or after the date of first application, the Group will not be affected by these amendments on the date of transition.

2.3 已頒佈但尚未生效的香港財務報告準則(續)

香港財務報告準則第9號、香港會計準則第 39號、香港財務報告準則第7號、香港財務 報告準則第4號及香港財務報告準則第16號 (修訂本)於現有利率基準被替代無風險利率 替換時解決先前修訂中未處理但影響財務報 告之問題。第二階段之修訂提供一項可行權 宜方法,允許對釐定金融資產及負債之合同 現金流量之基準變動進行會計處理時更新實 際利率而無需調整賬面值,前提是有關變動 為利率基準改革之直接後果且釐定合同現金 流量的新基準於經濟上等同於緊接變動前的 先前基準。此外,該等修訂允許就對沖指定 項目及對沖文件作出利率基準改革所要求的 變動,而不會終止對沖關係。過渡期間可能 產生的任何收益或虧損均通過香港財務報告 準則第9號的正常規定進行處理,以衡量及 確認對沖無效性。該等修訂亦為實體提供暫 時寬免,於無風險利率被指定為風險成份時 毋須滿足可單獨識別之規定。該寬免允許實 體於指定對沖後假定已滿足可單獨識別之規 定,惟實體須合理預期無風險利率風險成份 於未來24個月內將可單獨識別。此外,該 等修訂要求實體須披露額外資料,以使財務 報表的使用者能夠了解利率基準改革對實體 的金融工具及風險管理策略的影響。該等修 訂於二零二一年一月一日或之後開始的年度 期間生效,並應追溯應用,但實體毋須重列 比較資料。該等修訂預期不會對本集團的財 務報表產生任何重大影響。

2.3 ISSUED BUT NOT YET EFFECTIVE HONG KONG FINANCIAL REPORTING STANDARDS (continued)

Amendments to HKFRS 9, HKAS 39, HKFRS 7, HKFRS 4 and HKFRS 16 address issues not dealt with in the previous amendments which affect financial reporting when an existing interest rate benchmark is replaced with an alternative RFR. The Phase 2 amendments provide a practical expedient to allow the effective interest rate to be updated without adjusting the carrying amount when accounting for changes in the basis for determining the contractual cash flows of financial assets and liabilities, if the change is a direct consequence of the interest rate benchmark reform and the new basis for determining the contractual cash flows is economically equivalent to the previous basis immediately preceding the change. In addition, the amendments permit changes required by the interest rate benchmark reform to be made to hedge designations and hedge documentation without the hedging relationship being discontinued. Any gains or losses that could arise on transition are dealt with through the normal requirements of HKFRS 9 to measure and recognise hedge ineffectiveness. The amendments also provide a temporary relief to entities from having to meet the separately identifiable requirement when an RFR is designated as a risk component. The relief allows an entity, upon designation of the hedge, to assume that the separately identifiable requirement is met, provided the entity reasonably expects the RFR risk component to become separately identifiable within the next 24 months. Furthermore, the amendments require an entity to disclose additional information to enable users of financial statements to understand the effect of interest rate benchmark reform on an entity's financial instruments and risk management strategy. The amendments are effective for annual periods beginning on or after 1 January 2021 and shall be applied retrospectively, but entities are not required to restate the comparative information. The amendments are not expected to have any significant impact on the Group's financial statements.

2.3 已頒佈但尚未生效的香港財務報告準則(續)

香港財務報告準則第10號及香港會計準則 第28號(二零一一年)(修訂本)解決香港財 務報告準則第10號與香港會計準則第28號 (二零一一年)之間有關處理投資者與其聯營 公司或合營企業之間的資產出售或注資的規 定的不一致情況。該等修訂規定,倘投資者 與其聯營公司或合營企業之間的資產出售或 注資構成一項業務,則須悉數確認收益或虧 損。倘交易涉及不構成一項業務的資產,則 該交易產生的收益或虧損於投資者的損益內 確認,惟以不相關投資者於該聯營公司或合 營企業的權益為限。該等修訂將予以前瞻性 應用。香港會計師公會於二零一六年一月剔 除香港財務報告準則第10號及香港會計準 則第28號(二零一一年)(修訂本)的以往強 制生效日期,而新的強制生效日期將於對聯 營公司及合營企業的會計處理完成更廣泛的 審閱後釐定。然而,該等修訂目前可供採納。

香港會計準則第1號(修訂本)澄清將負債分類為流動或非流動的規定。該等修訂指明,倘實體延遲償還負債的權利受限於該實體符合特定條件,則倘該實體符合當日之高,領條件,其有權於報告期末延遲償還負債。負債的分類不受該實體行使權利延遲償還負債的可能性所影響。該等修訂亦澄清被視為負債的情況。該等修訂於二零二三年一月可立之後開始的年度期間生效,並應與的財務報表產生任何重大影響。

2.3 ISSUED BUT NOT YET EFFECTIVE HONG KONG FINANCIAL REPORTING STANDARDS (continued)

Amendments to HKFRS 10 and HKAS 28 (2011) address an inconsistency between the requirements in HKFRS 10 and in HKAS 28 (2011) in dealing with the sale or contribution of assets between an investor and its associate or joint venture. The amendments require a full recognition of a gain or loss when the sale or contribution of assets between an investor and its associate or joint venture constitutes a business. For a transaction involving assets that do not constitute a business, a gain or loss resulting from the transaction is recognised in the investor's profit or loss only to the extent of the unrelated investor's interest in that associate or joint venture. The amendments are to be applied prospectively. The previous mandatory effective date of amendments to HKFRS 10 and HKAS 28 (2011) was removed by the HKICPA in January 2016 and a new mandatory effective date will be determined after the completion of a broader review of accounting for associates and joint ventures. However, the amendments are available for adoption now.

Amendments to HKAS 1 clarify the requirements for classifying liabilities as current or non-current. The amendments specify that if an entity's right to defer settlement of a liability is subject to the entity complying with specified conditions, the entity has a right to defer settlement of the liability at the end of the reporting period if it complies with those conditions at that date. Classification of a liability is unaffected by the likelihood that the entity will exercise its right to defer settlement of the liability. The amendments also clarify the situations that are considered a settlement of a liability. The amendments are effective for annual periods beginning on or after 1 January 2023 and shall be applied retrospectively. Earlier application is permitted. The amendments are not expected to have any significant impact on the Group's financial statements.

2.3 已頒佈但尚未生效的香港財務報告準則(續)

香港會計準則第16號(修訂本)禁止實體從物業、廠房及設備項目的成本中扣除使資產達到管理層擬定之營運狀態所需位置與條件過程中產生的項目銷售之任何所得款項及該等項目之成本。該等修期間之所得款項及該等項目之成本。該等修期間生效,並僅追溯應用於實體首次應用該等或計間,並僅追溯應用於實體首次應用的財務報表中所呈列的最早期間開始。之許後可供使用的物業、廠房及設備項目。允許提早應用。該等修訂預期不會對本集團的財務報表產生任何重大影響。

香港會計準則第37號(修訂本)澄清,就根 據香港會計準則第37號評估合同是否屬虧 損性而言,履行合同的成本包括與合同直接 相關的成本。與合同直接相關的成本包括履 行該合同的增量成本(例如直接勞工及材料) 及與履行合同直接相關的其他成本分配(例 如分配履行合同所用物業、廠房及設備項目 的折舊費用以及合同管理及監管成本)。一 般及行政成本與合同並無直接關聯,除非根 據合同明確向對手方收取,否則不包括在 內。該等修訂於二零二二年一月一日或之後 開始的年度期間生效,並將應用於實體於其 首次應用該等修訂的年度報告期間開始尚未 履行其所有責任的合同。允許提早應用。初 步應用該等修訂的任何累計影響將確認為對 首次應用日期之期初權益的調整,而毋須重 列比較資料。該等修訂預期不會對本集團的 財務報表產生任何重大影響。

2.3 ISSUED BUT NOT YET EFFECTIVE HONG KONG FINANCIAL REPORTING STANDARDS (continued)

Amendments to HKAS 16 prohibit an entity from deducting from the cost of an item of property, plant and equipment any proceeds from selling items produced while bringing that asset to the location and condition necessary for it to be capable of operating in the manner intended by management. Instead, an entity recognises the proceeds from selling any such items, and the cost of those items, in profit or loss. The amendments are effective for annual periods beginning on or after 1 January 2022 and shall be applied retrospectively only to items of property, plant and equipment made available for use on or after the beginning of the earliest period presented in the financial statements in which the entity first applies the amendments. Earlier application is permitted. The amendments are not expected to have any significant impact on the Group's financial statements.

Amendments to HKAS 37 clarify that for the purpose of assessing whether a contract is onerous under HKAS 37, the cost of fulfilling the contract comprises the costs that relate directly to the contract. Costs that relate directly to a contract include both the incremental costs of fulfilling that contract (e.g., direct labour and materials) and an allocation of other costs that relate directly to fulfilling that contract (e.g., an allocation of the depreciation charge for an item of property, plant and equipment used in fulfilling the contract as well as contract management and supervision costs). General and administrative costs do not relate directly to a contract and are excluded unless they are explicitly chargeable to the counterparty under the contract. The amendments are effective for annual periods beginning on or after 1 January 2022 and shall be applied to contracts for which an entity has not yet fulfilled all its obligations at the beginning of the annual reporting period in which it first applies the amendments. Earlier application is permitted. Any cumulative effect of initially applying the amendments shall be recognised as an adjustment to the opening equity at the date of initial application without restating the comparative information. The amendments are not expected to have any significant impact on the Group's financial statements.

2.3 已頒佈但尚未生效的香港財務報告準則(續)

香港財務報告準則二零一八年至二零二零年週期之年度改進載列香港財務報告準則第1號、香港財務報告準則第9號、香港財務報告準則第16號隨附之説明性示例及香港會計準則第41號(修訂本)。預期將適用於本集團之該等修訂詳情如下:

- 香港財務報告準則第16號租賃:於香港財務報告準則第16號隨附之第13項説明性示例中移除出租人就租賃物業裝修作出之付款説明。此舉消除了應用香港財務報告準則第16號時對租賃優惠進行處理之潛在混淆。

2.3 ISSUED BUT NOT YET EFFECTIVE HONG KONG FINANCIAL REPORTING STANDARDS (continued)

Annual Improvements to HKFRSs 2018–2020 sets out amendments to HKFRS 1, HKFRS 9, Illustrative Examples accompanying HKFRS 16, and HKAS 41. Details of the amendments that are expected to be applicable to the Group are as follows:

- HKFRS 9 Financial Instruments: clarifies the fees that an entity includes when assessing whether the terms of a new or modified financial liability are substantially different from the terms of the original financial liability. These fees include only those paid or received between the borrower and the lender, including fees paid or received by either the borrower or lender on the other's behalf. An entity applies the amendment to financial liabilities that are modified or exchanged on or after the beginning of the annual reporting period in which the entity first applies the amendment. The amendment is effective for annual periods beginning on or after 1 January 2022. Earlier application is permitted. The amendment is not expected to have a significant impact on the Group's financial statements.
- HKFRS 16 Leases: removes the illustration of payments from the lessor relating to leasehold improvements in Illustrative Example 13 accompanying HKFRS 16. This removes potential confusion regarding the treatment of lease incentives when applying HKFRS 16.



2.4 關鍵會計政策概要

於合營企業投資

合營企業為一項合營安排,據此擁有安排共同控制權的訂約方有權享有合營安企業排的資產淨值。共同控制權指按照合同協定對一項安排所共有的控制權,僅在相關活動必須獲得共同享有控制權的各方一致同意方能決定時存在。

本集團於合營企業的投資在綜合財務狀況表中,以按照權益法計算的本集團所佔淨資產份額減去任何減值損失後的餘額列示。會計政策存在不一致的,應當對其進行調整。

本集團所佔合營企業收購後的業績和其他綜合收益的份額分別計入綜合損益表及其他全面收益表。另外,當合營企業的權益發生之 化,如適用,本集團將在綜合權益變動表中確認變化的相應份額。本集團與合營企業中間因交易產生的未實現收益或損失,在本第團於合營企業中的投資的範圍內予以抵銷,除非有證據表明未實現的損失屬於所轉讓資產發生減值損失。本集團對合營企業的投資包含因收購合營企業所產生的商譽。

若對聯營公司的投資轉變為對合營企業的投資或者反之,剩餘權益不再重新計量。相反,該投資將繼續按權益法進行核算。在所有其他情況下,一旦失去對聯營公司的重大影響或對合營企業的共同控制,本集團按照公允價值計量或確認任何剩餘投資。當失去重大影響或共同控制時,聯營公司或合營企業的賬面價值與剩餘投資的公允價值之差以及處置收益被確認為損益。

當對聯營公司或合營企業的投資被歸類為持 有待售,該投資將根據香港財務報告準則第 5號持作出售非流動資產及終止經營業務進 行核算。

2.4 SUMMARY OF SIGNIFICANT ACCOUNTING POLICIES

INVESTMENTS IN JOINT VENTURES

A joint venture is a type of joint arrangement whereby the parties that have joint control of the arrangement have rights to the net assets of the joint venture. Joint control is the contractually agreed sharing of control of an arrangement, which exists only when decisions about the relevant activities require the unanimous consent of the parties sharing control.

The Group's investments in joint ventures are stated in the consolidated statement of financial position at the Group's share of net assets under the equity method of accounting, less any impairment losses. Adjustments are made to bring into line any dissimilar accounting policies that may exist.

The Group's share of the post-acquisition results and other comprehensive income of joint ventures is included in the consolidated statement of profit or loss and other comprehensive income. In addition, when there has been a change recognised directly in the equity of the joint venture, the Group recognises its share of any changes, when applicable, in the consolidated statement of changes in equity. Unrealised gains and losses resulting from transactions between the Group and its joint ventures are eliminated to the extent of the Group's investments in the joint ventures, except where unrealised losses provide evidence of an impairment of the assets transferred. Goodwill arising from the acquisition of joint ventures is included as part of the Group's investments in joint ventures.

If an investment in an associate becomes an investment in a joint venture or vice versa, the retained interest is not remeasured. Instead, the investment continues to be accounted for under the equity method. In all other cases, upon loss of significant influence over the associate or joint control over the joint venture, the Group measures and recognises any retained investment at its fair value. Any difference between the carrying amount of the associate or joint venture upon loss of significant influence or joint control and the fair value of the retained investment and proceeds from disposal is recognised in profit or loss.

When an investment in an associate or a joint venture is classified as held for sale, it is accounted for in accordance with HKFRS 5 Non-current Assets Held for Sale and Discontinued Operations.

2.4 關鍵會計政策概要(續)

共同控制下實體的業務合併

受共同控制實體的業務合併使用權益結合法 入賬。附屬公司的業績自年度期間初或附屬 公司首次受到控股股東共同控制之日(以較 遅者為準)起合併,並繼續合併,直至及負債 已反映於合併日期之現行賬面值。概無就商 已反映於合併日期之現行賬面值。概無就商 譽或收購方於被收購方之可識別資產、負債 及或然負債之淨公允價值之權益超出共同控制合併當時之成本之部分確認任何金額,有 關金額已另於權益項下列賬。

公允價值計量

非金融資產公允價值之計量則參考市場參與 者可從使用該資產得到之最高及最佳效用, 或把該資產售予另一可從使用該資產得到最 高及最佳效用之市場參與者所產生之經濟效 益。

2.4 SUMMARY OF SIGNIFICANT ACCOUNTING POLICIES (continued) BUSINESS COMBINATION OF ENTITIES UNDER COMMON CONTROL

Business combinations of entities under common control are accounted for using the pooling of interests method. The results of subsidiaries are combined from the beginning of the Annual Periods or the date on which a subsidiary first came under the common control of the controlling shareholders, whichever is later, and continue to be combined until the date that the Company's control ceases. The assets and liabilities of the combining entities are reflected at their existing carrying values at the date of combination. No amount is recognised in respect of goodwill or excess of the acquirer's interest in the net fair value of the acquiree's identifiable assets, liabilities and contingent liabilities over cost at the time of common control combination, which, instead, is recorded as part of equity.

FAIR VALUE MEASUREMENT

The Group measures its investment properties and financial assets at fair value through profit or loss at fair value at the end of each reporting period. Fair value is the price that would be received to sell an asset or paid to transfer a liability in an orderly transaction between market participants at the measurement date. The fair value measurement is based on the presumption that the transaction to sell the asset or transfer the liability takes place either in the principal market for the asset or liability, or in the absence of a principal market, in the most advantageous market for the asset or liability. The principal or the most advantageous market must be accessible by the Group. The fair value of an asset or a liability is measured using the assumptions that market participants would use when pricing the asset or liability, assuming that market participants act in their economic best interest.

A fair value measurement of a non-financial asset takes into account a market participant's ability to generate economic benefits by using the asset in its highest and best use or by selling it to another market participant that would use the asset in its highest and best use.

2.4 關鍵會計政策概要(續)

公允價值計量(續)

本集團採用在當前情況下適用並且有足夠可 利用數據支持的估值技術,並盡可能多地使 用相關可觀察輸入數據,盡可能少地使用不 可觀察輸入數據。

所有在財務報表中以公允價值計量或披露公 允價值的資產和負債均按公允價值層級歸 類。公允價值層級由對公允價值計量整體而 言具有重要意義的輸入數據所屬的最低層級 決定,如下所述:

- 第一層級 一根據同類資產或負債在活躍市場上(未經調整)的報價確定公允價值
- 第二層級 一根據估值技術確定公允價值, 該估值技術使用的對公允價值 計量具有重要意義的最低層級 的輸入數據是直接或間接可觀 察到的
- 第三層級 一根據估值技術確定公允價值, 該估值技術使用的對公允價值 計量具有重要意義的最低層級 的輸入數據是無法觀察到的

對於持續於財務報表確認的資產和負債,本 集團在每個報告期末通過重新評估分類(基 於對整體公允價值計量有重大影響的最低層 級輸入數據),判斷各層級之間是否存在轉 換。

2.4 SUMMARY OF SIGNIFICANT ACCOUNTING POLICIES (continued)

FAIR VALUE MEASUREMENT (continued)

The Group uses valuation techniques that are appropriate in the circumstances and for which sufficient data are available to measure fair value, maximising the use of relevant observable inputs and minimising the use of unobservable inputs.

All assets and liabilities for which fair value is measured or disclosed in the financial statements are categorised within the fair value hierarchy, described as follows, based on the lowest level input that is significant to the fair value measurement as a whole:

- Level 1 based on quoted prices (unadjusted) in active markets for identical assets or liabilities
- Level 2 based on valuation techniques for which the lowest level input that is significant to the fair value measurement is observable, either directly or indirectly
- Level 3 based on valuation techniques for which the lowest level input that is significant to the fair value measurement is unobservable

For assets and liabilities that are recognised in the financial statements on a recurring basis, the Group determines whether transfers have occurred between levels in the hierarchy by reassessing categorisation (based on the lowest level input that is significant to the fair value measurement as a whole) at the end of each reporting period.

2.4 關鍵會計政策概要(續)

非金融資產減值

如果一項資產(除存貨、遞延稅項資產、金融資產和投資性房地產以外)存在減值跡象,或需要進行年度減值測試,則需估計資產或可收回金額。資產可收回金額按該資產或現金產出單元的使用價值和公允價值減出售產用兩者中的較高者計算,並按單個資產確認,除非該資產不能產出基本上獨立於其種情況下,可確認該資產所屬的現金產出單元的可收回金額。

只有資產賬面金額超過其可收回金額時,才確認減值損失。評估使用價值時,採用反映當前市場對資金時間價值和資產特定風險估價的稅前折現率,將預計未來現金流量折成現值。減值損失於其產生期間自損益表中與該減值資產功能相符之開支類別中扣除。

於每個報告期末評估是否有跡象表明以前確認的減值損失可能已不存在或可能降低。如果存在上述跡象,則對可收回金額進行估計。對於一項除商譽以外的資產來說,只有在用於確認資產可收回金額的估計發生變動時,以前確認的減值損失的轉回而增加的資產的減值損失的轉回而增加的資產。 該等資產的減值損失的轉回而增加的資產,不應高於資產過往年度沒確認減值損失時的賬面金額(減去任何折舊/攤銷)。這種減值損失的轉回於其產生期間計入損益表。

2.4 SUMMARY OF SIGNIFICANT ACCOUNTING POLICIES (continued)

IMPAIRMENT OF NON-FINANCIAL ASSETS

Where an indication of impairment exists, or when annual impairment testing for an asset is required (other than inventories, deferred tax assets, financial assets and investment properties), the asset's recoverable amount is estimated. An asset's recoverable amount is the higher of the asset's or cashgenerating unit's value in use and its fair value less costs of disposal, and is determined for an individual asset, unless the asset does not generate cash inflows that are largely independent of those from other assets or groups of assets, in which case the recoverable amount is determined for the cashgenerating unit to which the asset belongs.

An impairment loss is recognised only if the carrying amount of an asset exceeds its recoverable amount. In assessing value in use, the estimated future cash flows are discounted to their present value using a pre-tax discount rate that reflects current market assessments of the time value of money and the risks specific to the asset. An impairment loss is charged to the statement of profit or loss in the period in which it arises in those expense categories consistent with the function of the impaired asset.

An assessment is made at the end of each reporting period as to whether there is an indication that previously recognised impairment losses may no longer exist or may have decreased. If such an indication exists, the recoverable amount is estimated. A previously recognised impairment loss of an asset other than goodwill is reversed only if there has been a change in the estimates used to determine the recoverable amount of that asset, but not to an amount higher than the carrying amount that would have been determined (net of any depreciation/amortisation) had no impairment loss been recognised for the asset in prior years. A reversal of such an impairment loss is credited to the statement of profit or loss in the period in which it arises.

綜合財務報表附註

NOTES TO THE CONSOLIDATED FINANCIAL STATEMENTS

2.4 關鍵會計政策概要(續)

關聯方

一方如符合以下條件,則被視為與本集團有 關連:

- (a) 該方為符合以下情況的人士或該人士 的家庭近親屬
 - (i) 控制或共同控制本集團;
 - (ii) 對本集團擁有重大影響力;或
 - (iii) 為本集團或本集團母公司的關鍵 管理人員;

或

- (b) 該方為符合以下任何條件的實體:
 - (i) 該實體與本集團為同一集團的成 員;
 - (ii) 一個實體為另一個實體(或另一個實體的母公司、附屬公司或同 系附屬公司)的聯營公司或合營 企業;
 - (iii) 該實體與本集團為同一第三方的 合營企業;
 - (iv) 一個實體為第三方實體的合營企業,而另一個實體為該第三方實體的聯營公司;
 - (v) 該實體為本集團或與本集團有關 連的實體為其僱員福利而設立的 離職後福利計劃;以及該離職後 福利計劃的贊助僱主;
 - (vi) 該實體受(a)項中所指明的人士控制或共同控制;
 - (vii) (a)(i)項中所指明的人士對該實體 具有重大影響力或為該實體(或 該實體的母公司)的關鍵管理人 員;及
 - (viii) 該實體或其所屬集團的任何成員 公司向本集團或本集團的母公司 提供關鍵管理人員服務。

2.4 SUMMARY OF SIGNIFICANT ACCOUNTING POLICIES (continued) RELATED PARTIES

A party is considered to be related to the Group if:

- (a) the party is a person or a close member of that person's family and that person
 - (i) has control or joint control over the Group;
 - (ii) has significant influence over the Group; or
 - (iii) is a member of the key management personnel of the Group or of a parent of the Group;

or

- (b) the party is an entity where any of the following conditions applies:
 - (i) the entity and the Group are members of the same group;
 - (ii) one entity is an associate or joint venture of the other entity (or of a parent, subsidiary or fellow subsidiary of the other entity);
 - the entity and the Group are joint ventures of the same third party;
 - (iv) one entity is a joint venture of a third entity and the other entity is an associate of the third entity;
 - (v) the entity is a post-employment benefit plan for the benefit of employees of either the Group or an entity related to the Group; and the sponsoring employers of the post-employment benefit plan;
 - (vi) the entity is controlled or jointly controlled by a person identified in (a);
 - (vii) a person identified in (a)(i) has significant influence over the entity or is a member of the key management personnel of the entity (or of a parent of the entity); and
 - (viii) the entity, or any member of a group of which it is a part, provides key management personnel services to the Group or to the parent of the Group.

2.4 關鍵會計政策概要(續)

物業、廠房及設備及折舊

物業、廠房及設備(在建工程除外)乃以成本減累計折舊及任何減值虧損列賬。物業、廠房及設備項目的成本包括其購買價及任何使資產達到預定可使用狀態及地點的直接相關成本。

物業、廠房及設備項目投入運作後所產生的 開支(如維修及養護),一般在產生期間於損益中扣除。在符合確認標準的情況下,重大 檢查的開支於該資產賬面值中資本化為替 換。如須定期替換物業、廠房及設備的重大 部分,則本集團將該等部分確認為有特定可 使用年期的個別資產並相應折舊。

折舊按直線法計算,以將每項物業、廠房及 設備的成本於其估計可使用年期內撇減至其 剩餘價值。就此採用的主要年度比率如下:

樓宇3.17%至5.00%機械設備5.00%至33.33%汽車10.00%至23.75%其他設備6.33%至33.33%租賃裝修相關租期與20.00%至50.00%中的較短者

2.4 SUMMARY OF SIGNIFICANT ACCOUNTING POLICIES (continued) PROPERTY, PLANT AND EQUIPMENT AND DEPRECIATION

Property, plant and equipment, other than construction in progress, are stated at cost less accumulated depreciation and any impairment losses. The cost of an item of property, plant and equipment comprises its purchase price and any directly attributable costs of bringing the asset to its working condition and location for its intended use.

Expenditure incurred after items of property, plant and equipment have been put into operation, such as repairs and maintenance, is normally charged to profit or loss in the period in which it is incurred. In situations where the recognition criteria are satisfied, the expenditure for a major inspection is capitalised in the carrying amount of the asset as a replacement. Where significant parts of property, plant and equipment are required to be replaced at intervals, the Group recognises such parts as individual assets with specific useful lives and depreciates them accordingly.

Depreciation is calculated on the straight-line basis to write off the cost of each item of property, plant and equipment to its residual value over its estimated useful life. The principal annual rates used for this purpose are as follows:

Buildings 3.17% to 5.00%

Machinery equipment 5.00% to 33.33%

Motor vehicles 10.00% to 23.75%

Other equipment 6.33% to 33.33%

Leasehold improvements Over the shorter of the lease term and 20.00% to 50.00%



2.4 關鍵會計政策概要(續)

物業、廠房及設備及折舊(續)

如物業、廠房及設備項目各部分的可使用年期不同,則該項目成本乃按合理基準分配至各部分,而各部分均個別計提折舊。剩餘價值、可使用年期及折舊方法乃於各財政年度末檢討並作出適當調整。

物業、廠房及設備項目(包括任何已確認的重大部分)於出售時或其使用或出售預計不能帶來任何未來經濟利益時終止確認。於資產終止確認年度的損益表中確認的出售或報廢收益或虧損,為出售所得款項淨額與相關資產的賬面值之間的差額。

在建工程指在建或安裝中的廠房及機械,按 成本減任何減值虧損列賬,不予折舊。成本 包括直接建設成本。在建工程於竣工且可供 使用時重新分類至適當的物業、廠房及設備 類別。

投資物業

投資物業是指以獲得租賃收入及/或資本增值為目的(而非用於生產或提供貨品或服務或管理用途或於日常業務過程中銷售)而持有的土地及樓宇的權益,包括作為使用權資產持有的租賃物業。該等物業初始按成本(包括交易成本)計量。初始確認後,投資物業按公允價值(反映報告期末的市況)列賬。

投資物業公允價值變動所產生的收益或虧 損,於其產生年度列入損益表。

投資物業報廢或出售的收益或虧損於報廢或 出售年度的損益表中確認。

2.4 SUMMARY OF SIGNIFICANT ACCOUNTING POLICIES (continued) PROPERTY, PLANT AND EQUIPMENT AND DEPRECIATION (continued)

Where parts of an item of property, plant and equipment have different useful lives, the cost of that item is allocated on a reasonable basis among the parts and each part is depreciated separately. Residual values, useful lives and the depreciation method are reviewed, and adjusted if appropriate, at least at each financial year end.

An item of property, plant and equipment including any significant part initially recognised is derecognised upon disposal or when no future economic benefits are expected from its use or disposal. Any gain or loss on disposal or retirement recognised in the statement of profit or loss in the year the asset is derecognised is the difference between the net sales proceeds and the carrying amount of the relevant asset.

Construction in progress represents plant and machinery under construction or installation, which are stated at cost less any impairment losses, and is not depreciated. Cost comprises the direct costs of construction. Construction in progress is reclassified to the appropriate category of property, plant and equipment when completed and ready for use.

INVESTMENT PROPERTIES

Investment properties are interests in land and buildings (including the leasehold property held as a right-of-use asset which would otherwise meet the definition of an investment property) held to earn rental income and/or for capital appreciation, rather than for use in the production or supply of goods or services or for administrative purposes; or for sale in the ordinary course of business. Such properties are measured initially at cost, including transaction costs. Subsequent to initial recognition, investment properties are stated at fair value, which reflects market conditions at the end of the reporting period.

Gains or losses arising from changes in the fair values of investment properties are included in the statement of profit or loss in the year in which they arise.

Any gains or losses on the retirement or disposal of an investment property are recognised in the statement of profit or loss in the year of the retirement or disposal.

2.4 關鍵會計政策概要(續)

無形資產(商譽除外)

單獨收購的無形資產於初始確認時按成本計量。於業務合併中收購的無形資產成本指於收購日期的公允價值。無形資產的可使用年期評估為有限或無限。可使用年期有限的無形資產隨後於可使用經濟壽命內攤銷,並在有跡象表明無形資產可能已減值時評估減值。可使用年期有限的無形資產的攤銷期及攤銷方法至少於各財政年度末檢討。

計算機軟件

計算機軟件按成本減去任何減值虧損入賬,並於估計可使用年期2年內按直線法攤銷。

租賃

本集團於合同開始時評估合同是否為一項租 賃或包含一項租賃。倘合同在一段時間內轉 移使用一項獲識別資產的控制權以換取代 價,則該合同為一項租賃或包含一項租賃。

本集團作為承租人

本集團就所有租賃(短期租賃及低價值資產租賃除外)應用單一確認及計量方法。本集團就租賃付款確認租賃負債,就使用相關資產的權利確認使用權資產。

2.4 SUMMARY OF SIGNIFICANT ACCOUNTING POLICIES (continued)

INTANGIBLE ASSETS (OTHER THAN GOODWILL)

Intangible assets acquired separately are measured on initial recognition at cost. The cost of intangible assets acquired in a business combination is the fair value at the date of acquisition. The useful lives of intangible assets are assessed to be either finite or indefinite. Intangible assets with finite lives are subsequently amortised over the useful economic life and assessed for impairment whenever there is an indication that the intangible asset may be impaired. The amortisation period and the amortisation method for an intangible asset with a finite useful life are reviewed at least at each financial year end.

Computer software

Computer software is stated at cost less any impairment losses and is amortised on the straight-line basis over its estimated useful life of 2 years.

LEASES

The Group assesses at contract inception whether a contract is, or contains, a lease. A contract is, or contains, a lease if the contract conveys the right to control the use of an identified asset for a period of time in exchange for consideration.

Group as a lessee

The Group applies a single recognition and measurement approach for all leases, except for short-term leases and leases of low-value assets. The Group recognises lease liabilities to make lease payments and right-of-use assets representing the right to use the underlying assets.



2.4 關鍵會計政策概要(續)

和賃(續)

本集團作為承租人(續)

(a) 使用權資產

使用權資產於租賃開始日期(即相關資產可供使用的日期)獲確認。使用權資產按成本減任何累計折舊及任何減值虧損計量,並就租賃負債的任何重新計量作出調整。使用權資產的成本可能可以及於開始日期或之前作出的租賃付款減任何已收取租賃優惠中期中的較短者以直線法計提折舊和攤銷,具體如下:

土地使用權20年樓宇2至8年汽車2至3年

倘於租期結束時租賃資產的擁有權轉 移至本集團或成本反映購買選擇權的 行使,折舊則以有關資產的估計可使 用年期計算。

2.4 SUMMARY OF SIGNIFICANT ACCOUNTING POLICIES (continued)

LEASES (continued)

Group as a lessee (continued)

(a) Right-of-use assets

Right-of-use assets are recognised at the commencement date of the lease (that is the date the underlying asset is available for use). Right-of-use assets are measured at cost, less any accumulated depreciation and any impairment losses, and adjusted for any remeasurement of lease liabilities. The cost of right-of-use assets includes the amount of lease liabilities recognised, initial direct costs incurred, and lease payments made at or before the commencement date less any lease incentives received. Right-of-use assets are depreciated on a straight-line basis over the shorter of the lease terms and the estimated useful lives of the assets as follows:

Land use rights20 yearsBuildings2 to 8 yearsMotor vehicles2 to 3 years

If ownership of the leased asset transfers to the Group by the end of the lease term or the cost reflects the exercise of a purchase option, depreciation is calculated using the estimated useful life of the asset.

2.4 關鍵會計政策概要(續)

租賃(續)

本集團作為承租人(續)

(b) 租賃負債

於計算租賃付款的現值時,本集團應用其租賃開始日期的增量借款和運用,原因為租賃內含利率無法確增別,原因為租賃內含利率無法確增別,原因為租赁人租賃負債金額關關。此外,倘有國際,與數學動之,以其變動,則重新計量租賃負債的賬面值。

2.4 SUMMARY OF SIGNIFICANT ACCOUNTING POLICIES (continued)

LEASES (continued)

Group as a lessee (continued)

(b) Lease liabilities

Lease liabilities are recognised at the commencement date of the lease at the present value of lease payments to be made over the lease term. The lease payments include fixed payments (including in-substance fixed payments) less any lease incentives receivable, variable lease payments that depend on an index or a rate, and amounts expected to be paid under residual value guarantees. The lease payments also include the exercise price of a purchase option reasonably certain to be exercised by the Group and payments of penalties for termination of a lease, if the lease term reflects the Group exercising the option to terminate the lease. The variable lease payments that do not depend on an index or a rate are recognised as an expense in the period in which the event or condition that triggers the payment occurs.

In calculating the present value of lease payments, the Group uses its incremental borrowing rate at the lease commencement date because the interest rate implicit in the lease is not readily determinable. After the commencement date, the amount of lease liabilities is increased to reflect the accretion of interest and reduced for the lease payments made. In addition, the carrying amount of lease liabilities is remeasured if there is a modification, a change in the lease term, a change in lease payments (e.g., a change to future lease payments resulting from a change in an index or rate) or a change in assessment of an option to purchase the underlying asset.



2.4 關鍵會計政策概要(續)

租賃(續)

本集團作為承租人(續)

(c) 短期租賃及低價值資產租賃

本集團對短期租賃(即該等自開始日期 起計租期為12個月或以下且不包含購 買選擇權的租賃)應用短期租賃確認豁 免。本集團亦應用確認豁免於低價值 資產租賃(逐項租賃選擇)。短期租賃 及低價值資產租賃的租賃付款於租期 內按直線法確認為開支。

本集團作為出租人

當本集團作為出租人,本集團於租賃開始時 (或租賃出現修改時)將其租賃各自分類為經 營租賃或融資租賃。

所有本集團並未轉讓資產所有權所附帶的絕 大部分風險及回報的租賃歸類為經營租賃。 倘合同包含租賃及非租賃部分,本集團按相 關單獨出售價格基準將合同代價分配至各相 好。租金收入於租期內按直線法列賬並根據 其經營性質計入損益內的收入。於磋商及安 排經營租賃時產生的初始直接成本乃計入租 賃資產的賬面值,並於租期內按與租金收入 相同的方法確認。或然租金乃於所賺取的期 間內確認為收入。

將相關資產擁有權附帶的絕大部分風險及回報轉讓予承租人的租賃,入賬列作融資租賃。

當本集團為中間出租人時,分租參考主租賃 產生的使用權資產分類為融資租賃或經營租 賃。如主租賃為本集團應用財務狀況確認豁 免表的短期租賃,則本集團將分租分類為經 營租賃。

2.4 SUMMARY OF SIGNIFICANT ACCOUNTING POLICIES (continued)

LEASES (continued)

Group as a lessee (continued)

(c) Short-term leases and leases of low-value assets

The Group applies the short-term lease recognition exemption to its short-term leases (that is those leases that have a lease term of 12 months or less from the commencement date and do not contain a purchase option, elected by class of underlying asset). It also applies the recognition exemption for leases of low-value assets (elected on a lease-by-lease basis). Lease payments on short-term leases and leases of low-value assets are recognised as an expense on a straight-line basis over the lease term.

Group as a lessor

When the Group acts as a lessor, it classifies at lease inception (or when there is a lease modification) each of its leases as either an operating lease or a finance lease.

Leases in which the Group does not transfer substantially all the risks and rewards incidental to ownership of an asset are classified as operating leases. When a contract contains lease and non-lease components, the Group allocates the consideration in the contract to each component on a relative stand-alone selling price basis. Rental income is accounted for on a straight-line basis over the lease terms and is included in revenue in the statement of profit or loss due to its operating nature. Initial direct costs incurred in negotiating and arranging an operating lease are added to the carrying amount of the leased asset and recognised over the lease term on the same basis as rental income. Contingent rents are recognised as revenue in the period in which they are earned.

Leases that transfer substantially all the risks and rewards incidental to ownership of an underlying asset to the lessee are accounted for as finance leases.

When the Group is an intermediate lessor, a sublease is classified as a finance lease or operating lease with reference to the right-of-use asset arising from the head lease. If the head lease is a short-term lease to which the Group applies the recognition exemption in the statement of financial position, the Group classifies the sublease as an operating lease.

2.4 關鍵會計政策概要(續)

投資及其他金融資產 初次確認及計量

金融資產於初始確認時分類為隨後按攤銷成本計量、按公允價值計量且其變動計入其他 全面收入及按公允價值計量且其變動計入當 期損益。

金融資產於初始確認時的分類視乎金融資產的合同現金流量特點及本集團管理該等資產的業務模式而定。除不包含重大融資部分本集團已對其應用不調整重大融資的等數的簡化方法的貿易應收款項外,本集團已對其應用不調整重大融資產初步按公允價值加上(就並非是數計量。不包含重大融資。不包含重大融資產而言)交易成本計量。不包含重大融資部收與所下文「收入確認」所載政策,以按照下文「收入確認」所載政策。 數項,以按照下文「收入確認」所載政根據香港財務報告準則第15號釐定的交易價計量。

為令金融資產按攤銷成本或按公允價值計量 且其變動計入其他全面收入分類及計量,其 需要產生有關未償還本金的僅為本金及利息 付款(「僅為本金及利息付款」)的現金流量。 現金流量並非僅為本金及利息付款的金融資 產,以按公允價值計量且其變動計入當期損 益分類及計量(不論業務模式)。

2.4 SUMMARY OF SIGNIFICANT ACCOUNTING POLICIES (continued)

INVESTMENTS AND OTHER FINANCIAL ASSETS

Initial recognition and measurement

Financial assets are classified, at initial recognition, as subsequently measured at amortised cost, fair value through other comprehensive income, and fair value through profit or loss.

The classification of financial assets at initial recognition depends on the financial asset's contractual cash flow characteristics and the Group's business model for managing them. With the exception of trade receivables that do not contain a significant financing component or for which the Group has applied the practical expedient of not adjusting the effect of a significant financing component, the Group initially measures a financial asset at its fair value plus in the case of a financial asset not at fair value through profit or loss, transaction costs. Trade receivables that do not contain a significant financing component or for which the Group has applied the practical expedient are measured at the transaction price determined under HKFRS 15 in accordance with the policies set out for "Revenue recognition" below.

In order for a financial asset to be classified and measured at amortised cost or fair value through other comprehensive income, it needs to give rise to cash flows that are solely payments of principal and interest ("SPPI") on the principal amount outstanding. Financial assets with cash flows that are not SPPI are classified and measured at fair value through profit or loss, irrespective of the business model.



2.4 關鍵會計政策概要(續)

投資及其他金融資產(續)

初次確認及計量(續)

本集團管理金融資產的業務模式反映其管理 金融資產,以產生現金流量的方式。業務模 式決定現金流量將因獲取合同現金流量、出 售金融資產或兩者同時產生。按攤銷成本分 類及計量的金融資產按目標為持有金融資 以獲取合同現金流量的業務模式持有,而公 價值計量且其變動計入其他全面收入合 現及計量的金融資產按目標為同時獲取 分類及計量的金融資產按目標為同時獲取 現金流量及出售的業務模式持有。並非按 过業務模式持有的金融資產按公允價值計量 且其變動計入當期損益分類及計量。

所有金融資產的常規買賣於交易日期(即本 集團承諾購買或出售資產之日)確認。常規 買賣指需要於市場規例或慣例一般規定的期 限內交付資產的金融資產買賣。

後續計量

金融資產的後續計量視乎其分類如下:

按攤銷成本計量的金融資產(債務工具)

按攤銷成本計量的金融資產隨後使用實際利率法計量,並可予減值。在資產終止確認、 修訂或減值時,收益及虧損於損益表確認。

按公允價值計量且其變動計入當期損益的金融資產

按公允價值計量且其變動計入當期損益的金融資產乃按於損益表內確認之公允價值之變動淨額於財務狀況表列賬。

2.4 SUMMARY OF SIGNIFICANT ACCOUNTING POLICIES (continued)

INVESTMENTS AND OTHER FINANCIAL ASSETS (continued)

Initial recognition and measurement (continued)

The Group's business model for managing financial assets refers to how it manages its financial assets in order to generate cash flows. The business model determines whether cash flows will result from collecting contractual cash flows, selling the financial assets, or both. Financial assets classified and measured at amortised cost are held within a business model with the objective to hold financial assets in order to collect contractual cash flows, while financial assets classified and measured at fair value through other comprehensive income are held within a business model with the objective of both holding to collect contractual cash flows and selling. Financial assets which are not held within the aforementioned business models are classified and measured at fair value through profit or loss.

All regular way purchases and sales of financial assets are recognised on the trade date, that is, the date that the Group commits to purchase or sell the asset. Regular way purchases or sales are purchases or sales of financial assets that require delivery of assets within the period generally established by regulation or convention in the marketplace.

Subsequent measurement

The subsequent measurement of financial assets depends on their classification as follows:

Financial assets at amortised cost (debt instruments)

Financial assets at amortised cost are subsequently measured using the effective interest method and are subject to impairment. Gains and losses are recognised in the statement of profit or loss when the asset is derecognised, modified or impaired.

Financial assets at fair value through profit or loss

Financial assets at fair value through profit or loss are carried in the statement of financial position at fair value with net changes in fair value recognised in the statement of profit or loss.

金融資產終止確認

金融資產(或(如適用)一項金融資產的一部 分或一組類似金融資產的一部分)主要在以 下情況下終止確認(即從本集團的綜合財務 狀況表中移除):

- 收取資產現金流量的權利已屆滿;或
- ◆ 本集團已將其收取資產現金流量的權利轉讓,或已承擔悉數支付所收到現金流量的義務,未對「轉手」安排下第三方造成重大延誤;且(a)本集團已將資產的絕大部分風險及回報轉讓,或(b)本集團既未轉讓亦未保留資產的絕大部分風險及回報,但已轉讓資產的控制權。

當本集團已將其收取資產現金流量的權利轉讓或已訂立轉手安排時,本集團評估其是否及在何種程度上保留資產所有權的風險及回報。如本集團既未轉讓亦未保留資產的絕大部分風險及回報,亦未轉讓資產的控制權時,本集團在本集團持續參與的範圍內繼續確認已轉讓資產。在此情況下,本集團亦確認相關負債。所轉讓資產及相關負債按反映本集團保留的權利及義務的基準計量。

所轉讓資產擔保形式的持續參與,按資產原 賬面值與本集團可能須支付的最高代價金額 的較低者計量。

2.4 SUMMARY OF SIGNIFICANT ACCOUNTING POLICIES (continued) DERECOGNITION OF FINANCIAL ASSETS

A financial asset (or, where applicable, a part of a financial asset or part of a group of similar financial assets) is primarily derecognised (i.e., removed from the Group's consolidated statement of financial position) when:

- the rights to receive cash flows from the asset have expired; or
- the Group has transferred its rights to receive cash flows from the asset or has assumed an obligation to pay the received cash flows in full without material delay to a third party under a "pass-through" arrangement; and either (a) the Group has transferred substantially all the risks and rewards of the asset, or (b) the Group has neither transferred nor retained substantially all the risks and rewards of the asset, but has transferred control of the asset.

When the Group has transferred its rights to receive cash flows from an asset or has entered into a pass-through arrangement, it evaluates if, and to what extent, it has retained the risk and rewards of ownership of the asset. When it has neither transferred nor retained substantially all the risks and rewards of the asset nor transferred control of the asset, the Group continues to recognise the transferred asset to the extent of the Group's continuing involvement. In that case, the Group also recognises an associated liability. The transferred asset and the associated liability are measured on a basis that reflects the rights and obligations that the Group has retained.

Continuing involvement that takes the form of a guarantee over the transferred asset is measured at the lower of the original carrying amount of the asset and the maximum amount of consideration that the Group could be required to repay.

2.4 關鍵會計政策概要(續)

金融資產減值

本集團就所有並非按公允價值計量且其變動計入當期損益而持有的債務工具確認預期信貸虧損(「預期信貸虧損」)撥備。預期信貸虧損基於按照合同到期的合同現金流量與本集團預計收到的所有現金流量之間的差額,按接近原始實際利率的利率貼現。預期現金流量將包括出售所持抵押品或為合同條款一部分的其他信用增強措施的現金流量。

一般法

預期信貸虧損分兩個階段確認。就自初始確認起信貸風險並未大幅增加的信貸風險而言,預期信貸虧損就可能於未來12個月內發生的違約事件導致的信貸虧損作出撥備(12個月預期信貸虧損)。就自初始確認起信貸風險已大幅增加的信貸風險而言,須於風險的餘下年期內就信貸虧損作出虧損撥備(不論違約時間)(整個存續期預期信貸虧損)。

於各報告日期,本集團評估金融工具的信貸 風險自初始確認起是否已大幅增加。在作出 評估時,本集團將金融工具於報告日期發生 違約的風險與金融工具於初始確認日期發生 違約的風險進行比較,考慮無需過多成本或 努力即可獲得的合理有支持資料(包括歷史 及前瞻性資料)。

當合同付款逾期90天時,本集團認為金融資產已違約。然而,在若干情況下,當內部或外部資料表明本集團不大可能收回全部未收回的合同款項(在考慮本集團持有的任何信貸增強措施前)時,本集團亦可能將金融資產視為違約。當合理預期無法收回合同現金流量時,金融資產予以撇銷。

2.4 SUMMARY OF SIGNIFICANT ACCOUNTING POLICIES (continued) IMPAIRMENT OF FINANCIAL ASSETS

The Group recognises an allowance for expected credit losses ("ECLs") for all debt instruments not held at fair value through profit or loss. ECLs are based on the difference between the contractual cash flows due in accordance with the contract and all the cash flows that the Group expects to receive, discounted at an approximation of the original effective interest rate. The expected cash flows will include cash flows from the sale of collateral held or other credit enhancements that are integral to the contractual terms.

General approach

ECLs are recognised in two stages. For credit exposures for which there has not been a significant increase in credit risk since initial recognition, ECLs are provided for credit losses that result from default events that are possible within the next 12 months (a 12-month ECL). For those credit exposures for which there has been a significant increase in credit risk since initial recognition, a loss allowance is required for credit losses expected over the remaining life of the exposure, irrespective of the timing of the default (a lifetime ECL).

At each reporting date, the Group assesses whether the credit risk on a financial instrument has increased significantly since initial recognition. When making the assessment, the Group compares the risk of a default occurring on the financial instrument as at the reporting date with the risk of a default occurring on the financial instrument as at the date of initial recognition and considers reasonable and supportable information that is available without undue cost or effort, including historical and forward-looking information.

The Group considers a financial asset in default when contractual payments are 90 days past due. However, in certain cases, the Group may also consider a financial asset to be in default when internal or external information indicates that the Group is unlikely to receive the outstanding contractual amounts in full before taking into account any credit enhancements held by the Group. A financial asset is written off when there is no reasonable expectation of recovering the contractual cash flows.

金融資產減值(續)

一般法(續)

按攤銷成本計量的金融資產須根據一般法進 行減值,並於以下預期信貸虧損計量階段內 分類,惟貿易應收款項應用簡易法,詳情如 下。

第一階段 一 自初始確認起信貸風險未大 幅增加,且虧損撥備按等於 12個月預期信貸虧損的金額

計量的金融工具

第一階段 — 自初始確認起信貸風險已大幅增加,但為未信貸減值的金融資產,且虧損撥備按等於整個存續期預期信貸虧損

的金額計量的金融工具

第三階段 一 於報告日期已信貸減值(但 並 非 購 買 或 原 生 信 貸 減 值),且虧損撥備按等於整 個存續期預期信貸虧損的金

額計量的金融資產。

簡易法

就不包含重大融資部分或本集團應用不調整重大融資部分的影響的簡化方法的貿易應收款項而言,本集團在計算預期信貸虧損時應用簡易法。根據簡易法,本集團不跟蹤信貸風險的變化,而是於各報告日期根據整個存續期預期信貸虧損確認虧損撥備。本集團已基於其過往信貸虧損經驗建立撥備矩陣,並就債務及經濟環境的特定前瞻性因素作出調整。

2.4 SUMMARY OF SIGNIFICANT ACCOUNTING POLICIES (continued)

IMPAIRMENT OF FINANCIAL ASSETS (continued)

General approach (continued)

Financial assets at amortised cost are subject to impairment under the general approach and they are classified within the following stages for measurement of ECLs except for trade receivables which apply the simplified approach as detailed below.

- Stage 1 Financial instruments for which credit risk has not increased significantly since initial recognition and for which the loss allowance is measured at an amount equal to 12-month ECLs
- Stage 2 Financial instruments for which credit risk has increased significantly since initial recognition but that are not credit-impaired financial assets and for which the loss allowance is measured at an amount equal to lifetime ECLs
- Stage 3 Financial assets that are credit-impaired at the reporting date (but that are not purchased or originated credit-impaired) and for which the loss allowance is measured at an amount equal to lifetime ECLs.

Simplified approach

For trade receivables that do not contain a significant financing component or when the Group applies the practical expedient of not adjusting the effect of a significant financing component, the Group applies the simplified approach in calculating ECLs. Under the simplified approach, the Group does not track changes in credit risk, but instead recognises a loss allowance based on lifetime ECLs at each reporting date. The Group has established a provision matrix that is based on its historical credit loss experience, adjusted for forward-looking factors specific to the debtors and the economic environment.

2.4 關鍵會計政策概要(續)

金融負債

初次確認及計量

金融負債於初始確認時分類為貸款及借貸及 應付款項(視情況而定)。

所有金融負債初始按公允價值確認,如為貸款及借款及應付款項,則扣除直接應佔的交易成本。

本集團的金融負債包括貿易應付款項、其他 應付款項及應計費用、租賃負債及有息銀行 借貸。

後續計量

金融負債的後續計量取決於其分類如下:

按攤銷成本列賬的金融負債

初始確認後,貿易應付款項及其他應付款項 及應計費用隨後使用實際利率法按攤銷成本 計量,除非貼現的影響並不重大,在此情況 下按成本計量。收益及虧損於負債終止確認 時透過實際利率攤銷程序於損益表確認。

攤銷成本經計及任何收購折讓或溢價以及屬 於實際利率一部分之費用或成本後計算。實 際利率攤銷計入損益中財務費用內。

2.4 SUMMARY OF SIGNIFICANT ACCOUNTING POLICIES (continued)

FINANCIAL LIABILITIES

Initial recognition and measurement

Financial liabilities are classified, at initial recognition, as loans and borrowings and payables, as appropriate.

All financial liabilities are recognised initially at fair value and, in the case of loans and borrowings and payables, net of directly attributable transaction costs.

The Group's financial liabilities include trade payables, other payables and accruals, lease liabilities and interest-bearing bank borrowings.

Subsequent measurement

The subsequent measurement of financial liabilities depends on their classification as follows:

Financial liabilities at amortised cost

After initial recognition, trade payables and other payables and accruals are subsequently measured at amortised cost, using the effective interest rate method unless the effect of discounting would be immaterial, in which case they are stated at cost. Gains and losses are recognised in the statement of profit or loss when the liabilities are derecognised as well as through the effective interest rate amortisation process.

Amortised cost is calculated by taking into account any discount or premium on acquisition and fees or costs that are an integral part of the effective interest rate. The effective interest rate amortisation is included in finance costs in profit or loss.

金融負債終止確認

金融負債在負債項下義務解除、取消或到期 時終止確認。

當現有金融負債被同一貸款人實質上不同條款的另一金融負債取代,或現有負債的條款 實質上修改時,該交換或修改被視為終止確 認原負債及確認新負債處理,各自賬面值之 間的差額於損益表確認。

抵銷金融工具

當有現時可依法強制執行的法定權利抵銷已 確認金額,且有意按淨額基準結算或同時變 現資產並清償負債時,金融資產與金融負債 相互抵銷,淨額於財務狀況表報告。

存貨

停車位

停車位按成本與可變現淨值兩者中的較低者 入賬。可變現淨值按估計售價減去完工及處 置估計所需的任何成本計算。

其他存貨

其他存貨(包括觀賞植物及其他材料)按成本 與可變現淨值兩者中的較低者入賬。成本按 先入先出法釐定。可變現淨值按估計售價減 去完工及處置估計所需的任何成本計算。

2.4 SUMMARY OF SIGNIFICANT ACCOUNTING POLICIES (continued)

DERECOGNITION OF FINANCIAL LIABILITIES

A financial liability is derecognised when the obligation under the liability is discharged or cancelled, or expires.

When an existing financial liability is replaced by another from the same lender on substantially different terms, or the terms of an existing liability are substantially modified, such an exchange or modification is treated as a derecognition of the original liability and a recognition of a new liability, and the difference between the respective carrying amounts is recognised in the statement of profit or loss.

OFFSETTING OF FINANCIAL INSTRUMENTS

Financial assets and financial liabilities are offset and the net amount is reported in the statement of financial position if there is a currently enforceable legal right to offset the recognised amounts and there is an intention to settle on a net basis, or to realise the assets and settle the liabilities simultaneously.

INVENTORIES

Parking spaces

Parking spaces are stated at the lower of cost and net realisable value. Net realisable value is based on estimated selling prices less any estimated costs to be incurred to completion and disposal.

Other inventories

Other inventories, comprising ornamental plants and other materials, are stated at the lower of cost and net realisable value. Cost is determined on the first-in, first-out basis. Net realisable value is based on estimated selling prices less any estimated costs to be incurred to completion and disposal.

2.4 關鍵會計政策概要(續)

現金及現金等值

就綜合現金流量表而言,現金及現金等價物包括手頭現金及活期存款,以及可隨時轉換為已知金額現金、無重大價值變動風險及一般於購入後三個月內到期的短期及高流動性投資,扣除須按要求償還且構成本集團現金管理整體的部分之銀行透支。

就綜合財務狀況表而言,現金及現金等價物包括手頭現金及銀行存款(包括定期存款)及並無限制用途且本質與現金類似的資產。

撥備

撥備在現有義務(法定或推定)因過往事件而 產生且未來很可能需要流出資源以清償義務 時確認,前提是義務金額能夠可靠估計。

當折現的影響重大時,就撥備確認的金額為 未來清償義務預計所需開支於報告期末的現 值。隨時間推移而產生的已貼現現值之增 加,計入損益表內的財務費用。

所得税

所得税包括即期及遞延税項。與於損益外確 認的項目有關的所得税在損益以外的其他全 面收入內確認或直接於權益內確認。

即期税項資產及負債根據截至報告期末已制定或實際上已制定的税率(及税法),經考慮本集團經營所在國家的現行解釋及慣例,按預期從稅務機關收回或支付予稅務機關的金額計量。

2.4 SUMMARY OF SIGNIFICANT ACCOUNTING POLICIES (continued) CASH AND CASH EQUIVALENTS

For the purpose of the consolidated statement of cash flows, cash and cash equivalents comprise cash on hand and demand deposits, and short term highly liquid investments that are readily convertible into known amounts of cash, are subject to an insignificant risk of changes in value, and have a short maturity of generally within three months when acquired, less bank overdrafts which are repayable on demand and form an integral part of the Group's cash management.

For the purpose of the consolidated statement of financial position, cash and cash equivalents comprise cash on hand and at banks, including term deposits, and assets similar in nature to cash, which are not restricted as to use.

PROVISIONS

A provision is recognised when a present obligation (legal or constructive) has arisen as a result of a past event and it is probable that a future outflow of resources will be required to settle the obligation, provided that a reliable estimate can be made of the amount of the obligation.

When the effect of discounting is material, the amount recognised for a provision is the present value at the end of the reporting period of the future expenditures expected to be required to settle the obligation. The increase in the discounted present value amount arising from the passage of time is included in finance costs in the statement of profit or loss.

INCOME TAX

Income tax comprises current and deferred tax. Income tax relating to items recognised outside profit or loss is recognised outside profit or loss, either in other comprehensive income or directly in equity.

Current tax assets and liabilities are measured at the amount expected to be recovered from or paid to the taxation authorities, based on tax rates (and tax laws) that have been enacted or substantively enacted by the end of the reporting period, taking into consideration interpretations and practices prevailing in the countries in which the Group operates.

所得税(續)

就財務申報而言,遞延税項乃就於報告期末 資產及負債的税基與其賬面值之間的所有暫 時性差額以負債法計提撥備。

遞延税項負債就所有應課税暫時性差額確認,以下情況除外:

- 遞延稅項負債因於並非業務合併且於 交易時不影響會計溢利或應課稅溢利 或虧損的交易中初始確認商譽或資產 或負債而產生;及
- 就與於附屬公司、聯營公司及合營企業的投資相關的應課稅暫時性差額而言,撥回暫時性差額之時間能夠控制, 且暫時性差額很可能不會在可見將來撥回。

遞延稅項資產就所有可扣減暫時性差額、未動用稅務抵免結轉及任何未動用稅務虧損確認。遞延稅項資產在很可能會有應課稅溢利可用於抵銷可扣減暫時性差額、未動用稅務抵免結轉及未動用稅務虧損時確認,惟以下情況除外:

- 與可扣減暫時性差額有關的遞延稅項 資產因於並非業務合併且於交易時不 影響會計溢利或應課稅溢利或虧損的 交易中初始確認資產或負債而產生;
 及
- 就與於附屬公司、聯營公司及合營企業的投資相關的可扣減暫時性差額而言,只有在暫時性差額很可能於可見將來撥回,且很可能會有應課稅溢利可用於抵銷該等暫時性差額時,才會確認遞延稅項資產。

2.4 SUMMARY OF SIGNIFICANT ACCOUNTING POLICIES (continued) INCOME TAX (continued)

Deferred tax is provided, using the liability method, on all temporary differences at the end of the reporting period between the tax bases of assets and liabilities and their carrying amounts for financial reporting purposes.

Deferred tax liabilities are recognised for all taxable temporary differences, except:

- when the deferred tax liability arises from the initial recognition of goodwill or an asset or liability in a transaction that is not a business combination and, at the time of the transaction, affects neither the accounting profit nor taxable profit or loss; and
- in respect of taxable temporary differences associated with investments in subsidiaries, associates and joint ventures, when the timing of the reversal of the temporary differences can be controlled and it is probable that the temporary differences will not reverse in the foreseeable future.

Deferred tax assets are recognised for all deductible temporary differences, and the carryforward of unused tax credits and any unused tax losses. Deferred tax assets are recognised to the extent that it is probable that taxable profit will be available against which the deductible temporary differences, and the carryforward of unused tax credits and unused tax losses can be utilised, except:

- when the deferred tax asset relating to the deductible temporary differences arises from the initial recognition of an asset or liability in a transaction that is not a business combination and, at the time of the transaction, affects neither the accounting profit nor taxable profit or loss; and
- in respect of deductible temporary differences associated with investments in subsidiaries, associates and joint ventures, deferred tax assets are only recognised to the extent that it is probable that the temporary differences will reverse in the foreseeable future and taxable profit will be available against which the temporary differences can be utilised.

2.4 關鍵會計政策概要(續)

所得税(續)

遞延税項資產的賬面值於各報告期末檢討, 如很可能不再有足夠應課税溢利可供動用所 有或部分遞延税項資產,則予以減少。未確 認的遞延税項資產於各報告期末重新評估, 並在很可能會有足夠應課税溢利收回全部或 部份遞延税項資產時予以確認。

遞延税項資產及負債乃根據截至報告期末已 制定或實際上已制定的税率(及税法),按變 現資產或清償負債的期間預期適用的税率計 量。

當且僅當本集團具有依法可強制執行的權利 抵銷即期税項資產及即期税項負債,且遞延 税項資產和遞延税項負債涉及同一稅務機關 對同一應課稅實體或對擬按淨額基準結算即 期稅項負債及資產或同時變現資產及清償負 債的不同應課稅實體徵收的所得稅時,才會 於預期清償或收回大額遞延稅項負債或資產 的各未來期間抵銷遞延稅項資產及遞延稅項 負債。

2.4 SUMMARY OF SIGNIFICANT ACCOUNTING POLICIES (continued) INCOME TAX (continued)

The carrying amount of deferred tax assets is reviewed at the end of each reporting period and reduced to the extent that it is no longer probable that sufficient taxable profit will be available to allow all or part of the deferred tax asset to be utilised. Unrecognised deferred tax assets are reassessed at the end of each reporting period and are recognised to the extent that it has become probable that sufficient taxable profit will be available to allow all or part of the deferred tax asset to be recovered.

Deferred tax assets and liabilities are measured at the tax rates that are expected to apply to the period when the asset is realised or the liability is settled, based on tax rates (and tax laws) that have been enacted or substantively enacted by the end of the reporting period.

Deferred tax assets and deferred tax liabilities are offset if and only if the Group has a legally enforceable right to set off current tax assets and current tax liabilities and the deferred tax assets and deferred tax liabilities relate to income taxes levied by the same taxation authority on either the same taxable entity or different taxable entities which intend either to settle current tax liabilities and assets on a net basis, or to realise the assets and settle the liabilities simultaneously, in each future period in which significant amounts of deferred tax liabilities or assets are expected to be settled or recovered.

政府補助

在合理保證將收到補助並將遵守所有附帶條件時,政府補助按公允價值確認。如補助涉及開支項目,則於補助擬補償的成本支出期間按系統法確認為收入。

如補助涉及資產,則公允價值計入遞延收入 賬戶,並按等額年度分期在相關資產的預計 可使用年期撥回損益,或透過降低折舊費用 而從資產的賬面值中扣除並撥回損益。

收入確認

來自客戶合同的收入

本集團提供住宅物業管理服務與商業運營及 物業管理服務。來自客戶合同的收入在服務 提供予客戶時,按反映本集團預期因交換該 等服務而有權獲得的代價之金額確認。

倘合同代價包括一項可變金額,則代價金額 按本集團有權就向客戶轉移貨品或服務換取 的金額確認。可變代價於合同開始時估計並 受規限,直至於與可變代價有關之不確定因 素其後解決而所確認累計收入金額很大可能 不會發生重大收入撥回。

2.4 SUMMARY OF SIGNIFICANT ACCOUNTING POLICIES (continued) GOVERNMENT GRANTS

Government grants are recognised at their fair value where there is reasonable assurance that the grant will be received and all attaching conditions will be complied with. When the grant relates to an expense item, it is recognised as income on a systematic basis over the periods that the costs, for which it is intended to compensate, are expensed.

Where the grant relates to an asset, the fair value is credited to a deferred income account and is released to the statement of profit or loss over the expected useful life of the relevant asset by equal annual instalments or deducted from the carrying amount of the asset and released to the statement of profit or loss by way of a reduced depreciation charge.

REVENUE RECOGNITION

Revenue from contracts with customers

The Group provides residential property management services and commercial operational and property management services. Revenue from contracts with customers is recognised when services are rendered to the customer at an amount that reflects the consideration to which the Group expects to be entitled in exchange of those services.

When the consideration in a contract includes a variable amount, the amount of consideration is estimated to which the Group will be entitled in exchange for transferring the goods or services to the customer. The variable consideration is estimated at contract inception and constrained until it is highly probable that a significant revenue reversal in the amount of cumulative revenue recognised will not occur when the associated uncertainty with the variable consideration is subsequently resolved.



2.4 關鍵會計政策概要(續)

收入確認(續) 來自客戶合同的收入(續) *住宅物業管理服務*

住宅物業管理服務包括:(i)物業管理服務; (ii)針對物業開發商的增值服務;及(iii)社區 增值服務。

物業管理服務主要包括給住宅物業及其他物業提供安保、清潔及綠化、維修養護服務以及客戶服務。就物業管理服務,本集團每月就提供的服務開出固定金額賬單,並將本集團有權開具發票且與已完成的履約價值直接匹配的金額確認為收入。住宅物業的物業管理服務收入按包幹制管理,本集團作為主事人。本集團有權按已收或應收物業管理服務的價值獲取收入。

針對物業開發商的增值服務主要包括交付前 營銷配合服務、前期規劃及籌備服務、前期 顧問服務及其他服務(包括房屋託管及空置 單位管理)。本集團與客戶預先協議每項服 務的價格,並向客戶發出月賬單,而月賬單 因應當月已完成服務的實際水平各有不同。 由於客戶同時收到及消耗本集團提供的利 益,故增值服務收入在一段時間內按本集團 有權開具發票的金額確認。

對社區增值服務(包括社區生活服務與經紀及資產服務)而言,收入於提供相關服務時確認。向客戶提供社區增值服務時,有關交易款項實時到期支付。貨品銷售計入資產服務。貨品銷售收入於貨品控制權轉移至客戶(通常為客戶接收貨品)時確認。經紀服務收入在提供服務且獲客戶接納時確認。

2.4 SUMMARY OF SIGNIFICANT ACCOUNTING POLICIES (continued)

REVENUE RECOGNITION (continued)

Revenue from contracts with customers (continued)
Residential property management services

Residential property management services comprise: (i) property management services; (ii) value-added services to property developers; and (iii) community value-added services.

Property management services mainly include security, cleaning and greening, repair and maintenance services and customer services to residential properties and other properties. For property management services, the Group bills a fixed amount for services provided on a monthly basis and recognises it as revenue in the amount to which the Group has a right to invoice and that corresponds directly with the value of performance completed. Property management service income from residential properties is managed on lump sum basis, where the Group acts as a principal. The Group entitles to revenue at the value of property management service fee received or receivable.

Value-added services to property developers mainly include predelivery marketing services, preliminary planning and preparation services, preliminary consultancy services and other services including housing trust and vacant unit management. The Group agrees the price for each service with the customers upfront and issues the monthly bill to the customers which varies based on the actual level of service completed in that month. Revenue from value-added services is recognised over time, in the amount to which the Group has a right to invoice, because the customer simultaneously receives and consumes the benefits provided by the Group.

For community value-added services including community living services and brokerage and asset services, revenue is recognised when the related services are rendered. Payment of the transaction is due immediately when the community value-added services are rendered to the customer. Sales of goods are included in asset services. Revenue from sales of goods is recognised at the point in time when control of the goods is transferred to the customer, generally on the acceptance of the goods by the customer. Revenue from brokerage services is recognised at the point in time when the services are rendered and accepted by the customers.

收入確認(續)

來自客戶合同的收入(續) 商業運營及物業管理服務

商業運營及物業管理服務提供予i)購物中心 及ii)寫字樓的物業開發商以及業主或租戶。

就購物中心而言,本集團提供:

物業管理及其他服務,主要包括購物中心的秩序維護、清潔及綠化、維修養護以及客戶服務。物業管理費按包幹制或酬金製收取。本集團每月就提供的服務開出固定金額賬單,並將本集團有權開具發票且與已完成的履約價值直接匹配的金額確認為收入。

自二零二零年十月一日起,本集團已 將購物中心物業管理服務收入模式改 為酬金制。對於以酬金制管理的物業 之物業管理服務收入,本集團認為其 責任僅限於以代理人的身份安排及監 察其他各方向業主提供的服務,因此 將酬金確認為其收入,酬金按每平方 米固定費用計算,作為其他供應商向 該等購物中心提供安排及監服務的收 入。就酬金制而言,本集團無權收取 客戶支付予該等購物中心的物業管理 費(經扣除本集團作為物業管理人的應 收費用)中任何超出提供服務有關的成 本及開支的部分。因此,本集團一般 不確認以酬金制收取的物業管理服務 合同項下的任何直接成本。該等成本 由業主承擔。

2.4 SUMMARY OF SIGNIFICANT ACCOUNTING POLICIES (continued)

REVENUE RECOGNITION (continued)

Revenue from contracts with customers (continued)

Commercial operational and property management services

Commercial operational and property management services are provided to property developers, and owners or tenants of i) shopping malls and ii) office buildings.

For shopping malls, the Group provides:

 Property management and other services, mainly including security, cleaning and greening, repair and maintenance and customer services for shopping malls. Property management fees are charged on a lump sum basis or commission basis. The Group bills a fixed amount for services provided on a monthly basis and recognises it as revenue in the amount to which the Group has a right to invoice and that corresponds directly with the value of performance completed.

Starting from the 1 July 2020, the Group has changed revenue model for property management services to shopping malls to commission basis. For property management services income from properties managed under commission basis, the Group considers its obligation is only limited to arranging and monitoring the services provided by other parties to the property owners as an agent and accordingly recognises the commission, which is calculated based on fixed fee on a per sq.m. basis, as its revenue. On a commission basis, the Group is not entitled to any excess of the property management fees paid by customers (after deducting the fees receivable by the Group as the property manager) over the costs and expenses associated with the provision of services to the shopping malls. Therefore, the Group does not recognise any direct cost under property management service contracts charged on a commission basis in general. Such costs are borne by the property owners.

2.4 關鍵會計政策概要(續)

收入確認(續)

來自客戶合同的收入(續) 商業運營及物業管理服務(續)

• 商業運營服務,包括開業前管理及開業後運營管理服務。本集團按每平方米固定費率或月租或定額年費收服務的性質。本集團就開業後運營管理服務費,取決於所提供管理服務的性質。本集團就開業後運營管中心,務收取費用,一般按相關購物中心利益收入及/或營業服務的租金收入大計算。來自商業運營服務的收入按本集團有權開具發票且與已完成的履約價值直接匹配的金額確認。

就寫字樓而言,本集團提供物業管理及其他 服務,主要包括秩序維護、清潔與維修養護 服務。物業管理費按包幹制收取。本集團每 月就提供的服務開出固定金額賬單,並將本 集團有權開具發票且與已完成的履約價值直 接匹配的金額確認為收入。

其他來源的收入

本集團就位於若干購物中心內的單位提供商業分租服務。本集團主要每月向租戶收取租金收入。租金收入在租賃期內按時間比例確認。不依賴於指數或利率的可變租賃付款在其產生的會計期間內確認為收入。

2.4 SUMMARY OF SIGNIFICANT ACCOUNTING POLICIES (continued)

REVENUE RECOGNITION (continued)

Revenue from contracts with customers (continued)Commercial operational and property management services (continued)

Commercial operational services, including pre-opening management and post-opening operation management services. The Group charges pre-opening management service fees at a fixed rate per square meter or per monthly rent, or an annual fixed fee depending on the nature of services rendered. The Group collects fees from providing post-opening operation management services typically as a percentage of the rental income, operating income and/or operating profit of the relevant shopping malls. Revenue from commercial operational services are recognised in the amount to which the Group has a right to invoice and that corresponds directly with the value of performance completed.

For office buildings, the Group provides property management and other services, mainly including security, cleaning and repair and maintenance services. Property management fees are charged on a lump sum basis. The Group bills a fixed amount for services provided on a monthly basis and recognises it as revenue in the amount to which the Group has a right to invoice and that corresponds directly with the value of performance completed.

Revenue from other sources

The Group provides commercial subleasing services with respect to units located within certain shopping malls. The Group receive rental income from tenants primarily on a monthly basis. Rental income is recognised on a time proportion basis over the lease terms. Variable lease payments that do not depend on an index or a rate are recognised as income in the accounting period in which they are incurred.

收入確認(續)

其他收入

利息收入應用將金融工具估計年期之估計未 來現金收款準確貼現至金融資產賬面淨值的 利率,以實際利率法按累計基準確認。

合同負債

於本集團轉移相關貨品或服務前,在收到客戶的付款或客戶應付款到期(以較早者為準)時,確認合同負債。當本集團根據合同履約時(即,將相關貨品或服務的控制權轉讓給客戶),合同負債確認為收入。

僱員退休福利

本集團在中國內地經營的附屬公司僱員須參 加當地市政府管理的中央退休金計劃。該等 附屬公司須向中央退休金計劃繳納一定比例 的工資成本。供款在按照中央退休金計劃規 定須支付時從損益扣除。

借貸成本

借貸成本在產生期間列作開支。借貸成本包括實體就借入資金產生的利息及其他成本。

2.4 SUMMARY OF SIGNIFICANT ACCOUNTING POLICIES (continued)

REVENUE RECOGNITION (continued)

Other income

Interest income is recognised on an accrual basis using the effective interest method by applying the rate that discounts the estimated future cash receipts over the expected life of the financial instrument of the net carrying amount of the financial asset.

CONTRACT LIABILITIES

A contract liability is recognised when a payment is received or a payment is due (whichever is earlier) from a customer before the Group transfers the related goods or services. Contract liabilities are recognised as revenue when the Group performs under the contract (i.e., transfers control of the related goods or services to the customer).

EMPLOYEE RETIREMENT BENEFITS

The employees of the Group's subsidiaries which operate in Mainland China are required to participate in a central pension scheme operated by the local municipal government. These subsidiaries are required to contribute a certain proportion of their payroll costs to the central pension scheme. The contributions are charged to profit or loss as they become payable in accordance with the rules of the central pension scheme.

BORROWING COSTS

Borrowing costs are expensed in the period in which they are incurred. Borrowing costs consist of interest and other costs that an entity incurs in connection with the borrowing of funds.



2.4 關鍵會計政策概要(續)

股息

當末期股息於股東大會上獲股東批准時,即 確認為負債。擬派末期股息於財務報表附註 披露。

中期股息同時建議派付及宣派,因為本公司 的大綱及組織章程細則授予董事宣派中期股 息的權利。因此,中期股息於建議派付及宣 派時即刻確認為負債。

外幣

該等財務報表以人民幣呈列,人民幣為本公司的功能貨幣。本集團各實體決定其自身的功能貨幣,各實體財務資料中的項目使用該功能貨幣計量。外幣交易由本集團內實體使用交易日期各自的現行功能貨幣匯率初始入賬。以外幣計值的貨幣資產及負債按報告期末的現行功能貨幣匯率換算。因結算或換算貨幣項目而產生的差額於損益確認。

以外幣按歷史成本計量的非貨幣項目,採用初步交易日期的匯率換算。以外幣按公允價值計量的非貨幣項目,採用計量公允價值當日的匯率換算。因換算按公允價值計量的非貨幣項目所產生的收益或虧損,按與該項目公允價值變動的收益或虧損的確認一致的方式處理(即公允價值收益或虧損於其他全面收入或損益確認的項目的換算差額,亦分別於其他全面收入或損益確認)。

2.4 SUMMARY OF SIGNIFICANT ACCOUNTING POLICIES (continued) DIVIDENDS

Final dividends are recognised as a liability when they are approved by the shareholders in a general meeting. Proposed final dividends are disclosed in the notes to the financial statements.

Interim dividends are simultaneously proposed and declared, because the Company's memorandum and articles of association grant the directors the authority to declare interim dividends. Consequently, interim dividends are recognised immediately as a liability when they are proposed and declared.

FOREIGN CURRENCIES

These financial statements are presented in RMB, which is the Company's functional currency. Each entity in the Group determines its own functional currency and items included in the financial information of each entity are measured using that functional currency. Foreign currency transactions recorded by the entities in the Group are initially recorded using their respective functional currency rates prevailing at the dates of the transactions. Monetary assets and liabilities denominated in foreign currencies are translated at the functional currency rates of exchange ruling at the end of the reporting period. Differences arising on settlement or translation of monetary items are recognised in profit or loss.

Non-monetary items that are measured in terms of historical cost in a foreign currency are translated using the exchange rates at the dates of the initial transactions. Non-monetary items measured at fair value in a foreign currency are translated using the exchange rates at the date when the fair value was measured. The gain or loss arising on translation of a non-monetary item measured at fair value is treated in line with the recognition of the gain or loss on change in fair value of the item (i.e., translation difference on the item whose fair value gain or loss is recognised in other comprehensive income or profit or loss is also recognised in other comprehensive income or profit or loss, respectively).

外幣(續)

就初次確認有關資產、終止確認預付代價相 關非貨幣資產或非貨幣負債的開支或收入釐 定匯率時,初始交易日期為本集團初次確認 預付代價所產生非貨幣資產或非貨幣負債當 日。倘有多項預先付款或預收款項,本集團 就預付代價之每項付款或收款釐定交易日期。

若干境外附屬公司的功能貨幣為人民幣以外 的貨幣。於報告期末,該等實體的資產及負 債按各報告期末的現行匯率換算為人民幣, 其損益表按年內加權平均匯率換算為人民幣。

因此產生的匯兑差額於其他全面收入確認, 並於匯兑波動儲備中累計。出售境外業務 時,其他全面收入中與該特定境外業務相關 的部分於損益確認。

就綜合現金流量表而言,若干境外附屬公司 的現金流量按現金流日期的現行匯率換算為 人民幣。整個年度若干境外附屬公司經常發 生的現金流量按年內加權平均匯率換算為人 民幣。

2.4 SUMMARY OF SIGNIFICANT ACCOUNTING POLICIES (continued) FOREIGN CURRENCIES (continued)

In determining the exchange rate on initial recognition of the related asset, expense or income on the derecognition of a non-monetary asset or non-monetary liability relating to an advance consideration, the date of initial transaction is the date on which the Group initially recognises the non-monetary asset or non-monetary liability arising from the advance consideration. If there are multiple payments or receipts in advance, the Group determines the transaction date for each payment or receipt of the advance consideration.

The functional currencies of certain overseas subsidiaries are currencies other than RMB. As at the end of the reporting period, the assets and liabilities of these entities are translated into RMB at the exchange rates prevailing at the end of each of the reporting period and their statements of profit or loss are translated into RMB at the weighted average exchange rates for the year.

The resulting exchange differences are recognised in other comprehensive income and accumulated in the exchange fluctuation reserve. On disposal of a foreign operation, the component of other comprehensive income relating to that particular foreign operation is recognised in profit or loss.

For the purpose of the consolidated statement of cash flows, the cash flows of certain overseas subsidiaries are translated into RMB at the exchange rates ruling at the dates of the cash flows. Frequently recurring cash flows of certain overseas subsidiaries which arise throughout the year are translated into RMB at the weighted average exchange rates for the year.



3. 主要會計判斷及估計

編製本集團的財務報表需要管理層作出影響收入、開支、資產及負債的呈報金額、其相應披露及或然負債披露的判斷、估計及假設。該等假設及估計的不確定性可能導致未來需要對受影響的資產或負債的賬面值作出重大調整。

判斷

在應用本集團的會計政策過程中,除涉及對 財務報表中已確認金額構成最大影響的估計 的會計政策外,管理層已作出以下判斷:

物業租賃分類 一本集團作為出租人

本集團已就其投資物業組合訂立商業物業租賃。根據對有關安排條款及條件之評估,如租期不構成商用物業之經濟壽命的主要部分且最低租賃款項現值不等於商用物業之絕大部分公允價值,本集團已釐定其保留該等物業所有權附帶的絕大部分風險及回報,並將有關合同以經營租賃入賬。

釐定有重續選擇權合同的租期時所用重大判 斷

本集團有多份包括延期及終止選擇權的租賃 合同。本集團在評估是否行使選擇權重續或 終止租賃時作出判斷。即,已考慮所有對其 進行重續或終止產生經濟動機的相關因素。 生效日期後,倘發生重大事件或環境變化在 其控制範圍內,並且影響其行使或不行使重 續或終止租賃選擇權的能力(例如,建造大 量租賃權改進或對租賃資產的重大定制), 本集團將重新評估租賃期限。

3. SIGNIFICANT ACCOUNTING JUDGEMENTS AND ESTIMATES

The preparation of the Group's financial statements requires management to make judgements, estimates and assumptions that affect the reported amounts of revenues, expenses, assets and liabilities, and their accompanying disclosures, and the disclosure of contingent liabilities. Uncertainty about these assumptions and estimates could result in outcomes that could require a material adjustment to the carrying amounts of the assets or liabilities affected in the future.

JUDGEMENTS

In the process of applying the Group's accounting policies, management has made the following judgement, apart from those involving estimations, which has the most significant effect on the amounts recognised in the financial statements:

Property lease classification — Group as lessor

The Group has entered into commercial property leases on its investment property portfolio. The Group has determined, based on an evaluation of the terms and conditions of the arrangements, such as the lease term not constituting a major part of the economic life of the commercial property and the present value of the minimum lease payments not amounting to substantially all the fair value of the commercial property, that it retains substantially all the significant risks and rewards incidental to ownership of these properties which are leased out and accounts for the contracts as operating leases.

Significant judgement in determining the lease term of contracts with renewal options

The Group has several lease contracts that include extension and termination options. The Group applies judgement in evaluating whether or not to exercise the option to renew or terminate the lease. That is, it considers all relevant factors that create an economic incentive for it to exercise either the renewal or termination. After the commencement date, the Group reassesses the lease term if there is a significant event or change in circumstances that is within its control and affects its ability to exercise or not to exercise the option to renew or to terminate the lease (e.g., construction of significant leasehold improvements or significant customisation to the leased asset).

3. 主要會計判斷及估計(續)

判斷(續)

釐定有重續選擇權合同的租期時所用重大判 斷(續)

由於該等資產對其營運的重要性,本集團將 重續期作為機械租賃的租賃期的一部分。該 等租賃的不可撤銷期較短(即三至五年),倘 如無可用替代品,則會對生產造成重大不利 影響。

物業管理服務合同中主事人與代理人的考慮 因素

釐定本集團是否擔當主事人或代理人需要考 慮所有相關事實及情況,以及物業管理服務 合同的合同條款。

本集團根據包幹制或酬金制管理物業。於包 幹制情況下,本集團擔當主事人,並主要負 責向業主提供物業管理服務,並將已收或應 收業主的物業管理費確認為其收益及將所根 相關物業管理成本確認為其服務成本。就 據酬金制管理的物業之物業管理服務收入, 本集團認為其責任僅限於以代理人的身份因 排及監察其他各方向業主提供的服務,因此 將酬金確認為其收入,酬金按每平方米固定 費用計算。

估計不確定因素

以下為報告期末有關未來及其他主要不確定 估計來源之主要假設,其很可能導致須對下 一個財政年度的資產及負債賬面值作出重大 調整的重大風險。

3. SIGNIFICANT ACCOUNTING JUDGEMENTS AND ESTIMATES (continued)

JUDGEMENTS (continued)

Significant judgement in determining the lease term of contracts with renewal options (continued)

The Group includes the renewal period as part of the lease term for leases of machinery due to the significance of these assets to its operations. These leases have a short non-cancellable period (i.e., three to five years) and there will be a significant negative effect on production if a replacement is not readily available.

Principal versus agent consideration for property management service contracts

Determining whether the Group is acting as a principal or as an agent requires consideration of all relevant facts and circumstances, and the contractual terms of property management service contracts.

The Group manages properties either under lump sum basis or commission basis. Under lump sum basis, the Group acts as a principal and is primarily responsible for providing property management services to the property owners, and recognises the property management fee received or receivable from property owners as its revenue and all related property management costs as its cost of services. For property management services income from properties managed under commission basis, the Group considers its obligation is only limited to arranging and monitoring the services provided by other parties to the property owners as an agent and accordingly recognises the commission, which is calculated based on fixed fee on a per sq.m. basis, as its revenue.

ESTIMATION UNCERTAINTY

The key assumptions concerning the future and other key sources of estimation uncertainty at the end of the reporting period, that have a significant risk of causing a material adjustment to the carrying amounts of assets and liabilities within the next financial year, are described below.

3. 主要會計判斷及估計(續)

估計不確定因素(續)

貿易應收款項及其他應收款項的預期信貸虧 損撥備

本集團使用撥備矩陣計算貿易應收款項及其 他應收款項的預期信貸虧損。撥備率乃基於 具有類似虧損模式的多個客戶分類組別(即 按地區、服務類型、客戶類型及評級劃分) 的逾期天數釐定。

撥備矩陣最初乃基於本集團的過往觀察違約率而作出。本集團將校正矩陣以按前瞻性資料調整過往信貸虧損經驗。例如,倘預期預測經濟狀況將於來年惡化,可能導致違約數目增加,則歷史違約率會予以調整。於各報告日期,本集團會更新過往觀察違約率,並分析前瞻性估計的變動。

過往觀察違約率、預測經濟狀況及預期信貸虧損之間的相關性評估屬重大估計。預期信貸虧損的金額對環境及預測經濟狀況的變動較為敏感。本集團的過往信貸虧損經驗及預測經濟狀況亦或不能代表客戶未來的實際違約情況。有關本集團的貿易應收款項及其他應收款項的預期信貸虧損的資料分別披露於財務報表附註20及附註21。

存貨的可變現淨值

存貨的可變現淨值為日常業務過程中的估計 售價減去估計銷售開支。停車位的可變現淨 值由董事根據現行市價估計。該等估計乃基 於現行市況及出售類似性質商品的過往經驗 作出。估計可能因客戶喜好變化或競爭對手 的行為而發生重大變化。本集團於報告期末 重新評估該等估計。

3. SIGNIFICANT ACCOUNTING JUDGEMENTS AND ESTIMATES (continued)

ESTIMATION UNCERTAINTY (continued)

Provision for expected credit losses on trade receivables and other receivables

The Group uses a provision matrix to calculate ECLs for trade receivables and other receivables. The provision rates are based on days past due for groupings of various customer segments that have similar loss patterns (i.e., by geography, service type, customer type and rating).

The provision matrix is initially based on the Group's historical observed default rates. The Group will calibrate the matrix to adjust the historical credit loss experience with forward-looking information. For instance, if forecast economic conditions are expected to deteriorate over the next year which can lead to an increased number of defaults, the historical default rates are adjusted. At each reporting date, the historical observed default rates are updated and changes in the forward-looking estimates are analysed.

The assessment of the correlation among historical observed default rates, forecast economic conditions and ECLs is a significant estimate. The amount of ECLs is sensitive to changes in circumstances and forecast economic conditions. The Group's historical credit loss experience and forecast of economic conditions may also not be representative of a customer's actual default in the future. The information about the ECLs on the Group's trade receivables and other receivables is disclosed in note 20 and note 21 to the financial statements, respectively.

Net realisable value of inventories

Net realisable value of inventories is the estimated selling price in the ordinary course of business, less estimated selling expenses. Net realisable value of parking spaces is estimated by the directors based on the prevailing market prices. These estimates are based on the current market conditions and the historical experience of selling merchandise of a similar nature. It could change significantly as a result of changes in customer taste or competitor actions. The Group reassesses these estimates at the end of the reporting period.

3. 主要會計判斷及估計(續)

估計不確定因素(續) 投資物業的公允價值

投資物業(包括作為使用權資產持有的租賃物業)於綜合財務狀況表中按公允價值入賬,詳情披露於附註15。投資物業的公允價值多考一名獨立專業合資格估值師採用涉及對稅行市況的若干假設的物業估值技術對該等物業進行的估值釐定。該等假設的有利或不剩變化可能導致列入綜合財務狀況表的本集團投資物業的公允價值變化,並相應調整綜分損益及其他全面收益表中報告的公允價值變付數。投資物業的公允價值詳情於財務報表附註15中披露。

遞延税項資產

如很可能會有應課税溢利用於抵銷虧損,則就所有可扣減暫時性差額及未動用税務虧損確認遞延税項資產。釐定可確認的遞延税項資產金額,需要管理層依據未來應課稅溢利可能的時間及水平連同未來稅務規劃策略作出重大判斷。於二零二零年十二月三十一日,有關已確認稅務虧損的遞延稅項資產賬面值為零(二零一九年:人民幣868,000元)。於二零二零年十二月三十一日,未確認稅務虧損金額為人民幣5,657,000元(二零一九年:人民幣6,473,000元)。進一步詳情載列於財務報表附註18。

3. SIGNIFICANT ACCOUNTING JUDGEMENTS AND ESTIMATES (continued)

ESTIMATION UNCERTAINTY (continued)

Fair value of investment properties

Investment properties, including the leasehold property held as a right-of-use asset, are carried in the consolidated statement of financial position at their fair value, details of which are disclosed in note 15. The fair value of the investment properties was determined by reference to valuations conducted on these properties by an independent and professionally qualified valuer using property valuation techniques which involve certain assumptions of prevailing market conditions. Favourable or unfavourable changes to these assumptions may result in changes in the fair value of the Group's investment properties included in the consolidated statement of financial position and the corresponding adjustments to the changes in fair value reported in the consolidated statement of profit or loss and other comprehensive income. Details of the fair value of investment properties are disclosed in note 15 to the financial statements.

Deferred tax assets

Deferred tax assets are recognised for all deductible temporary differences and unused tax losses to the extent that it is probable that taxable profit will be available against which the losses can be utilized. Significant management judgement is required to determine the amount of deferred tax assets that can be recognised, based upon the likely timing and level of future taxable profits together with future tax planning strategies. The carrying value of deferred tax assets relating to recognised tax losses at 31 December 2020 was nil (2019: RMB868,000). The amount of unrecognised tax losses at 31 December 2020 was RMB5,657,000 (2019: RMB6,473,000). Further details are contained in note 18 to the financial statements

3. 主要會計判斷及估計(續)

估計不確定因素(續) 就預扣稅確認遞延稅項負債

就於中國內地成立的外商投資企業向外國投資者宣派的股息徵收的預扣稅確認遞延稅項負債。釐定可確認的遞延稅項負債金額,需要管理層依據可能宣派的股息作出重大判斷。進一步詳情載列於財務報表附註18。

非金融資產(商譽除外)減值

物業、廠房及設備的可使用年期

本集團管理層釐定估計可使用年期。估計基於有關性質及功能類似的物業、廠房及設備的實際可使用年期的歷史經驗。如可使用年期低於早前估計的可使用年期,管理層會增加折舊費用,或會撇銷或撇減技術上已過時或已被拋棄或出售的非戰略資產。定期檢討可能導致折舊年限變化,從而影響未來期間的折舊費用。

3. SIGNIFICANT ACCOUNTING JUDGEMENTS AND ESTIMATES (continued)

ESTIMATION UNCERTAINTY (continued)

Recognition of deferred tax liabilities for withholding taxes

Deferred tax liabilities are recognised for withholding tax levied on dividends declared to foreign investors from the foreign investment enterprise established in Mainland China. Significant management judgement is required to determine the amount of deferred tax liabilities that can be recognised, based upon the likely dividends declared. Further details are contained in note 18 to the financial statements.

Impairment of non-financial assets (other than goodwill)

The Group assesses whether there are any indicators of impairment for all non-financial assets at the end of each reporting period. Non-financial assets are tested for impairment when there are indicators that the carrying amounts may not be recoverable. An impairment exists when the carrying value of an asset or a cash-generating unit exceeds its recoverable amount, which is the higher of its fair value less costs of disposal and its value in use. The calculation of the fair value less costs of disposal is based on available data from binding sales transactions in an arm's length transaction of similar assets or observable market prices less incremental costs for disposing of the asset. When value-in-use calculations are undertaken, management must estimate the expected future cash flows from the asset or cash-generating unit and choose a suitable discount rate in order to calculate the present value of those cash flows.

Useful lives of property, plant and equipment

The Group's management determines the estimated useful lives. This estimate is based on the historical experience of the actual useful lives of property, plant and equipment of similar nature and functions. Management will increase the depreciation charge where useful lives are less than previously estimated lives, or will write off or write down technically obsolete or non-strategic assets that have been abandoned or sold. Periodic review could result in a change in depreciable lives and, therefore, depreciation charge in the future periods.

3. 主要會計判斷及估計(續)

估計不確定因素(續) 租賃 一估計增量借款利率

4. 經營分部資料

向本公司執行董事(為本集團主要經營決策者(「主要經營決策者」))報告的資料特別專注於住宅物業管理服務與商業運營及物業管理服務分部。該等劃分為本集團根據香港財務報告準則第8號經營分部報告分部資料的依據。

住宅物業管理服務

本集團為住宅物業及其他物業提供住宅物業 管理服務。該等服務包括(i)物業管理服務; (ii)針對物業開發商的增值服務;及(iii)社區 增值服務。

3. SIGNIFICANT ACCOUNTING JUDGEMENTS AND ESTIMATES (continued)

ESTIMATION UNCERTAINTY (continued)

Leases — Estimating the incremental borrowing rate

The Group cannot readily determine the interest rate implicit in a lease, and therefore, it uses an incremental borrowing rate ("IBR") to measure lease liabilities. The IBR is the rate of interest that the Group would have to pay to borrow over a similar term, and with a similar security, the funds necessary to obtain an asset of a similar value to the right-of-use asset in a similar economic environment. The IBR therefore reflects what the Group "would have to pay", which requires estimation when no observable rates are available (such as for subsidiaries that do not enter into financing transactions) or when it needs to be adjusted to reflect the terms and conditions of the lease. (for example, when leases are not in the subsidiary's functional currency). The Group estimates the IBR using observable inputs (such as market interest rates) when available and is required to make certain entity-specific estimates (such as the subsidiary's stand-alone credit rating).

4. OPERATING SEGMENT INFORMATION

Information reported to the executive directors of the Company, being the chief operating decision makers ("CODM") of the Group, was specifically focused on the segments of the residential property management services and commercial operational and property management services. These divisions are the basis on which the Group reports its segment information under HKFRS 8 *Operating Segments*.

RESIDENTIAL PROPERTY MANAGEMENT SERVICES

The Group provides residential property management services of residential properties and other properties. Such services include (i) property management services; (ii) value-added services to property developers; and (iii) community value-added services.

4. 經營分部資料(續)

商業運營及物業管理服務

商業運營及物業管理服務提供予物業開發 商、購物中心及寫字樓的業主或租戶。就購 物中心而言,本集團提供物業管理及其他服 務、商業運營服務及商業分租服務。就寫字 樓而言,本集團提供物業管理及其他服務。

分部業績指各分部除税前賺取的溢利或產生的虧損,未分配非經常性或與主要經營決策者評估本集團經營表現無關的收入或開支,如其他收入及收益、分佔於合營企業之投資的虧損、投資物業公允價值變動的收益、行政開支、其他費用及財務費用。分部收入及業績為向主要經營決策者報告以分配資源及評估表現的衡量標準。

分部資產不包括未分配總部及公司資產,原 因是該等資產乃於集團層面管理。

分部負債不包括未分配總部及公司負債,原 因是該等負債乃於集團層面管理。

4. OPERATING SEGMENT INFORMATION (continued) COMMERCIAL OPERATIONAL AND PROPERTY MANAGEMENT SERVICES

Commercial operational and property management services are provided to property developers, owners or tenants of shopping malls and office buildings. For shopping malls, the Group provide property management and other services, commercial operational services and commercial subleasing services. For office buildings, the Group provides property management and other services.

Segment results represent the profit earned or loss incurred before taxation by each segment without allocation of income or expenses which are not recurring in nature or unrelated to the CODM's assessment of the Group's operating performance, e.g., other income and gains, share of loss of investment in a joint venture, a gain on changes in fair value of investment properties, administration expenses, other expenses, and finance costs. Segment revenues and results are the measures reported to the CODM for the purposes of resource allocation and performance assessment.

Segment assets exclude unallocated head office and corporate assets as these assets are managed on a group basis.

Segment liabilities exclude unallocated head office and corporate liabilities as these liabilities are managed on a group basis.

4. 經營分部資料(續)

4. OPERATING SEGMENT INFORMATION (continued)

以下為本集團收入及業績按經營及可報告分 部劃分的分析: The following is an analysis of the Group's revenue and results by operating and reportable segments:

截至二零二零年十二月三十一日止年度

Year ended 31 December 2020

		住宅物業 管理服務	商業運營及 物業管理服務	合併
			Commercial	
		Residential	operational and	
		property management	property management	
		services	services	Total
		人民幣千元 RMB'000	人民幣千元 RMB'000	人民幣千元 RMB'000
收益 來自客戶合同的收入	Revenue Revenue from contracts with customers			
在某一時點確認 在一段時間內確認	Recognised at a point in time Recognised over time	218,900 3,641,884	_ 2,687,744	218,900 6,329,628
來自其他來源的收入	Revenue from other sources			
租金收入	Rental income	23,035	207,348	230,383
來自外部客戶的收入	Revenue from external customers	3,883,819	2,895,092	6,778,911
業績 分部業績	Result Segment results	617,379	1,209,654	1,827,033
投資物業公允價值變動 的收益 分佔於合營企業之	Gain on changes in fair value of investment properties Share of loss of investment			1,704
投資的虧損 其他收入及收益	in a joint venture Other income and gains			(120) 180,368
未分配開支	Unallocated expenses			(801,930)
財務費用	Finance costs		_	(72,129)
除税前溢利	Profit before tax			1,134,926
分部資產	Segment assets Reconciliation	3,309,553	4,622,468	7,932,021
公司及其他未分配 資產	Corporate and other unallocated assets			11,143,933
總資產	Total assets		-	19,075,954
分部負債	Segment liabilities	3,498,673	2,643,070	6,141,743
<i>對賬</i>	Reconciliation			
公司及其他未分配 負債	Corporate and other unallocated liabilities			471,179
總負債	Total liabilities		-	6,612,922
資本開支*	Capital expenditure*	94,135	114,725	208,860

綜合財務報表附註

NOTES TO THE CONSOLIDATED FINANCIAL STATEMENTS

4. 經營分部資料(續)

4. OPERATING SEGMENT INFORMATION (continued)

截至二零一九年十二月三十一日止年度

Year ended 31 December 2019

		住宅物業 管理服務	商業運營及 物業管理服務	合併
		Residential property management services	Commercial operational and property management services	Total
		人民幣千元 RMB'000	人民幣千元 RMB'000	人民幣千元 RMB'000
收益 來自客戶合同的收入	Revenue Revenue from contracts with customers			
在某一時點確認 在一段時間內確認	Recognised at a point in time Recognised over time	145,011 3,293,828	_ 2,170,402	145,011 5,464,230
來自其他來源的收入 租金收入	Revenue from other sources Rental income	32,729	226,133	258,862
來自外部客戶的收入	Revenue from external customers	3,471,568	2,396,535	5,868,103
業績 分部業績	Result Segment results	420,199	522,107	942,306
投資物業公允價值變動 的收益 其他收入及收益 未分配開支 財務費用	Gain on changes in fair value of investment properties Other income and gains Unallocated expenses Finance costs			47,691 77,150 (506,398) (64,241)
除税前溢利	Profit before tax			496,508
分部資產 <i>對賬</i> 公司及其他未分配	Segment assets Reconciliation Corporate and other	926,465	2,517,813	3,444,278
資產	unallocated assets			3,657,000
總資產	Total assets			7,101,278
分部負債 <i>對賬</i> 公司及其他未分配	Segment liabilities Reconciliation Corporate and other	2,513,808	2,207,464	4,721,272
負債	unallocated liabilities			1,348,422
總負債	Total liabilities			6,069,694
資本開支*	Capital expenditure*	73,766	3,350	77,116

^{*} 資本開支包括添置物業、廠房及設備、投資物業、無形資產及使用權資產。

The capital expenditure consists of additions to property, plant and equipment, investment properties, intangible assets and right-of-use assets.

4. 經營分部資料(續)

由於本集團來自外部客戶的收入全部源自中國內地業務,且本集團非流動資產概無位於中國內地之外,因此並無呈列地區資料。

截至二零二零年十二月三十一日止年度,來自最終控股公司及同系附屬公司的收入佔本集團收入的38%(二零一九年:32%)。除來自最終控股公司及同系附屬公司的收入外,截至二零二零年十二月三十一日止年度,概無來自對單一客戶或受共同控制的一組客戶銷售的收入佔本集團收入的10%或以上(二零一九年:無)。

5. 收益

收益主要包括來自住宅物業管理服務與商業 運營及物業管理服務的收益。

收益分析如下:

4. OPERATING SEGMENT INFORMATION (continued)

No geographical information is presented as the Group's revenue from the external customers is derived solely from its operation in Mainland China and no non-current assets of the Group are located outside Mainland China.

For the year ended 31 December 2020, revenue from the ultimate holding company and the fellow subsidiaries contributed 38% (2019: 32%) of the Group's revenue. Other than the revenue from the ultimate holding company and the fellow subsidiaries, no revenue derived from sales to a single customer or a group of customers under common control accounted for 10% or more of the Group's revenue for the year ended 31 December 2020 (2019: Nil).

5. REVENUE

Revenue mainly comprises proceeds from residential property management services and commercial operational and property management services.

An analysis of revenue is as follows:

截至十二月三十一日止年度 Year ended 31 December

		2020	2019
		人民幣千元 RMB'000	人民幣千元 RMB'000
來自客戶合同的收入	Revenue from contracts with customers	6,548,528	5,609,241
來自其他來源的收入: 來自投資物業經營租賃之 租金收入總額: 一不取決於指數或利率的	Revenue from other sources: Gross rental income from investment property operating leases: — Variable lease payments that do not		
可變租賃付款 一 其他租賃付款,包括固定付款	depend on an index or rate — Other lease payments, including	57,751	47,285
	fixed payments	172,632	211,577
		230,383 6,778,911	258,862 5, <mark>86</mark> 8,103

綜合財務報表附註

NOTES TO THE CONSOLIDATED FINANCIAL STATEMENTS

5. 收益(續) 來自客戶合同的收益

5. REVENUE (continued) REVENUE FROM CONTRACTS WITH CUSTOMERS

截至十二月三十一日止年度 Year ended 31 December

		2020	2019
		人民幣千元 RMB'000	人民幣千元 RMB'000
貨品及服務類型	Types of goods and services		
住宅物業管理服務	Residential property management services		
物業管理服務	Property management services	2,922,639	2,667,177
社區增值服務	Community value-added services	364,823	264,428
針對物業開發商的增值服務	Value-added services to property developers	573,322	507,234
		3,860,784	3,438,839
商業運營及物業管理服務	Commercial operational and		
	property management services		
購物中心*	Shopping malls*	1,604,351	1,332,174
寫字樓**	Office buildings**	1,083,393	838,228
		2,687,744	2,170,402
來自客戶合同的收入總額	Total revenue from contracts with customers	6,548,528	5,609,241
收入確認的時間	Timing of revenue recognition		
在某一時點轉移的貨品	Goods transferred at a point in time	69,245	39,722
在某一時點轉移的服務	Services transferred at a point in time	149,655	105,289
在一段時間內轉移的服務	Services transferred over time	6,329,628	5,464,230
來自客戶合同的收入總額	Total revenue from contracts with customers	6,548,528	5,609,241

- * 本集團自二零二零年一月起開始向購物中心收 取商業運營費。同時自二零二零年七月起,本 集團已將購物中心物業管理服務收入模式改為 酬金制。就根據酬金制管理的物業之物業管理 服務收入,本集團認為其責任僅限於以代理人 的身份安排及監察其他各方向業主提供的服 務,因此將酬金確認為其收入。
- ** 自二零二零年下半年起,本集團開始向寫字樓 收取商業運營費。
- * The Group started to charge commercial operational fees on shopping malls since January 2020. Meanwhile, starting from July 2020, the Group had changed revenue model for property management services to shopping malls to commission basis. For property management services income from properties managed under commission basis, the Group considers its obligation is only limited to arranging and monitoring the services provided by other parties to the property owners as an agent and accordingly recognises the commission as its revenue.
- ** The Group started to charge commercial operational fees on office buildings in the second half of 2020.

5. 收益(續) 來自客戶合同的收益(續)

合同負債

本集團已確認以下收益相關合同負債:

5. REVENUE (continued) REVENUE FROM CONTRACTS WITH CUSTOMERS (continued) CONTRACT LIABILITIES

The Group recognised the following revenue-related contract liabilities:

於十二月三十一日 As at 31 December

		2020	2019
		人民幣千元 RMB′000	人民幣千元 RMB'000
合同負債 一關聯方(附註31) 一第三方	Contract liabilities — Related parties (note 31) — Third parties	11,213 995,734	826 797,328
		1,006,947	798,154

本集團的合同負債主要來自就尚未提供的相 關服務預收客戶款項。該等負債隨著本集團 業務增長而增加。

下表載列於本報告期間計入報告期初合同負債及自過往期間已達成履約義務確認的收益 金額:

Contract liabilities of the Group mainly arise from the advance payments received from customers while the underlying services are yet to be provided. Such liabilities increased as a result of the growth of the Group's business.

The following table shows the amounts of revenue recognised in the current reporting period that were included in the contract liabilities at the beginning of the reporting period and recognised from performance obligations satisfied in previous periods:

於十二月三十一日 As at 31 December

		2020	2019
		人民幣千元 RMB'000	人民幣千元 RMB'000
已計入年初合同負債的 已確認收益	Revenue recognised that was included in contract liabilities at the beginning of the year		
住宅物業管理服務 商業運營及物業管理服務	Residential property management services Commercial operational and property management services	661,174 63,431	637,764 68,722
	managament sa Mes	724.605	706.486

5. 收益(續) 來自客戶合同的收益(續)

履約義務

就住宅物業管理服務(經紀服務以及貨品銷售除外)與商業運營及物業管理服務而言,本集團每月按等於開具發票權的金額(直接對應本集團迄今履約對客戶的價值)確認收入。本集團每月就提供的服務開出金額賬單或每半年預先收取服務費,款項則於開票30日內到期。本集團已選擇香港財務報告準則15號第121(b)段所述的簡化方法,不披露該等類型合同的餘下履約義務。

經紀服務於較短期間(一般不到一年)提供, 於各期間末並無未履行的履約義務。款項於 向客戶提供服務時即時到期。

就貨品銷售而言,履約義務在客戶取得停車 位的實際佔有權或合法所有權,本集團有權 收取款項且很可能收取代價時履行。款項於 客戶取得停車位的實際佔有權或合法所有權 時即時到期。於二零二零年及二零一九年 十二月三十一日,並無未履行或部分履行的 餘下履約義務。

5. REVENUE (continued) REVENUE FROM CONTRACTS WITH CUSTOMERS (continued)

Performance obligations

For residential property management services (except for brokerage services and sales of goods) and commercial operational and property management services, the Group recognises revenue in the amount that equals the right to invoice which corresponds directly with the value to the customer of the Group's performance to date on a monthly basis. The Group bills the amount for services provided on a monthly basis or pre-charges service fee on a half year basis and payment is due within 30 days of invoice. The Group has elected the practical expedient as described in HKFRS 15.121(b) for not to disclose the remaining performance obligations for these types of contracts.

For brokerage services, the services are rendered in a short period of time which is generally less than a year and there is no satisfied performance obligation at the end of the respective periods. The payment is due immediately when the services are rendered to the customer.

For sales of goods, the performance obligation is satisfied when customers obtain the physical possession or the legal titles of the parking spaces and the Group has right to payment and the collection of the consideration is probable. The payment is due immediately when the customers obtain the physical possession or the legal title of the parking spaces. There were no remaining performance obligations unsatisfied or partially satisfied as at 31 December 2020 and 2019

6. 其他收入及收益

6. OTHER INCOME AND GAINS

截至十二月三十一日止年度 Year ended 31 December

		2020	2019
		人民幣千元 RMB'000	人民幣千元 RMB'000
利息收入 政府補助* 出售物業、廠房及設備項目的收益	Interest income Government grants* Gain on disposal of items of property, plant and equipment	15,085 72,148 28,025	8,124 41,367 10,276
營運補助** 匯兑收益淨額 按公允價值計量且其變動計入當期	Operating subsidies** Exchange gains, net Fair value gains from financial assets at	9,272 48,004	9,864 –
損益之金融資產的公允價值收益 貿易應收款項及其他應收款項 減值撥回 其他	fair value through profit or loss Reversal of impairment of trade receivables and other receivables Others	1,090 1,868 4,876	- 7,519
		180,368	77,150

- * 相關支出尚未支付而收到的政府補助列入綜合 財務狀況表的遞延收入。概無與該等補助有關 的未達成條件或或然事項。
- ** 營運補助指就根據國務院國有資產監督管理委員會(「國資委」)通知管理若干物業項目而收取的現金,該通知規定國有企業須將分開管理其業務與其職工住宅物業的水、電、熱暖管理及其他物業管理服務,並移交至專業的物業管理服務供應商進行管理(「國企改革項目」)。
- * Government grants received for which related expenditure has not yet been incurred are included in deferred income in the consolidated statements of financial position. There are no unfulfilled conditions or contingencies relating to these grants.
- ** Operating subsidies refer to cash received for managing certain property projects managed in accordance with the notice from the State-Owned Assets Supervision and Administration Commission of the State Council ("SASAC") that required state-owned enterprises to separate the management of water, electricity and heat supply and other property management services of their employees' residential properties from their own businesses and transfer them to specialised property management service providers for management ("SOE Reform Projects").

7. 財務費用

財務費用分析如下:

7. FINANCE COSTS

An analysis of finance costs is as follows:

截至十二月三十一日止年度 Year ended 31 December

			2020	2019
			人民幣千元 RMB'000	人民幣千元 RMB'000
其他利息開支 租賃負債利息	Other interest expense Interest on lease liabilities	•	5,419 66,710	656 63,585
			72,129	64,241

綜合財務報表附註

NOTES TO THE CONSOLIDATED FINANCIAL STATEMENTS

8. 除税前溢利

8. PROFIT BEFORE TAX

本集團的除稅前溢利乃經扣除/(計入)下列 各項後計算: The Group's profit before tax is arrived at after charging/ (crediting):

截至十二月三十一日止年度 Year ended 31 December

			2020	2019
		附註 Notes	人民幣千元 RMB′000	人民幣千元 RMB'000
已提供服務的成本	Cost of services provided		4,912,980	4,901,529
已售存貨的成本	Cost of inventories sold		38,898	24,268
物業、廠房及設備折舊	Depreciation of property,			
(cm	plant and equipment	14	49,601	40,812
使用權資產折舊	Depreciation of right-of-use assets	16(a)	31,831	10,893
無形資產攤銷	Amortisation of intangible assets		1,557	1,052
上市開支	Listing expenses		39,029	_
核數師酬金	Auditor's remuneration		2,180	80
僱員福利開支(不包括董事	Employee benefit expense (excluding			
及主要行政人員薪酬):	directors' and chief executive's remuneration):			
工資及薪金	Wages and salaries		2,939,681	2,601,187
退休金計劃供款*	Pension scheme contributions*		113,546	197,125
			3,053,227	2,798,312
貿易應收款項	(Reversal of impairment)/impairment of			
(減值撥回)/減值	trade receivables	20	(1,363)	654
預付款項、其他應收款項及	Reversal of impairment for prepayments,		()===/	
其他資產減值撥回	other receivables and other assets	21	(505)	(657)
租賃付款(未計入租賃負債	Lease payments not included in			
計量)	the measurement of lease liabilities	16(c)	25,591	44,672
出售物業、廠房及設備	Gain on disposal of property,			
的收益	plant and equipment	6	(28,025)	(10,276)
按公允價值計量且其變動	Fair value gains from financial assets			
計入當期損益之金融資產	at fair value through profit or loss			
的公允價值收益		6	(1,090)	_

^{*} 截至二零二零年十二月三十一日止年度,本集 團並無已沒收供款可減少未來幾年對退休金計 劃的供款。

During the year ended 31 December 2020, the Group had no forfeited contributions available to reduce its contributions to the pension schemes in future years.

9. 董事薪酬

根據上市規則、香港公司條例第383(1)(a)、(b)、(c)及(f)條及公司(披露董事利益資料)規例第2部所披露之年內董事薪酬如下:

9. DIRECTORS' REMUNERATION

Directors' remuneration for the year, disclosed pursuant to the Listing Rules, section 383(1)(a), (b), (c) and (f) of the Hong Kong Companies Ordinance and Part 2 of the Companies (Disclosure of Information about Benefits of Directors) Regulation, is as follows:

		2020	2019
		人民幣千元 RMB′000	人民幣千元 RMB'000
袍金	Fees	104	_
其他薪酬: 薪金、津貼及實物福利 表現相關花紅 退休金計劃供款	Other emoluments: Salaries, allowances and benefits in kind Performance-related bonuses Pension scheme contributions	1,855 4,930 211	- - -
		6,996	_
		7,100	_

執行董事及獨立非執行董事

Executive directors and independent non-executive directors

		袍金	薪金、津貼及 實物福利	表現相關 花紅	退休金 計劃供款	總計
			Salaries,			
			allowances	Performance-	Pension	
			and benefits	related	scheme	
		Fees	in kind	bonuses	contributions	Total
		人民幣千元	人民幣千元	人民幣千元	人民幣千元	人民幣千元
		RMB'000	RMB'000	RMB'000	RMB'000	RMB'000
二零二零年	2020					
執行董事:	Executive directors:					
喻霖康先生	Mr. YU Linkang	_	782	2,171	64	3,017
王海民先生	Mr. WANG Haimin	_	357	1,155	54	1,566
魏小華女士	Ms. WEI Xiaohua	-	419	878	45	1,342
陽紅霞女士	Ms. YANG Hongxia	_	297	726	48	1,071
		-	1,855	4,930	211	6,996
非執行董事:	Non-executive directors:					
李欣先生	Mr. Ll Xin	_	_	_	_	-
郭世清先生	Mr. GUO Shiqing	_	_	_	_	-
獨立非執行董事:	Independent Non-executive directors:					
張國正先生	Mr. CHEUNG Kwok Ching	26	_	_	_	26
劉炳章先生	Mr. LAU Ping Cheung Kaizer	26	_	_	_	26
秦虹女士	Ms. QIN Hong	26	-	-	-	26
陳宗彝先生	Mr. CHAN Chung Yee Alan	26	_	_	_	26
		104	-	-	-	104
		104	1,855	4,930	211	7,100

9. 董事薪酬(續)

喻霖康先生於二零二零年七月獲委任為本公司董事,八月獲委任為本公司執行董事。

王海民先生、魏小華女士及陽紅霞女士均於 二零二零年八月獲委任為本公司執行董事。

李欣先生於二零二零年七月獲委任為本公司 董事,八月獲委任為本公司非執行董事。

郭世清先生於二零一八年十二月獲委任為本公司董事,二零二零年八月獲委任為本公司 非執行董事。

張國正先生、劉炳章先生、秦虹女士及陳宗 彝先生均於二零二零年十一月獲委任為本公 司獨立非執行董事。

年內並無應付獨立非執行董事的其他薪酬 (2019年:無)。

年內並無董事或最高行政人員放棄或同意放棄任何薪酬的安排。

9. DIRECTORS' REMUNERATION (continued)

Mr. YU Linkang was appointed as a director of the Company in July 2020 and as an executive director of the Company in August.

Mr. WANG Haimin, Ms. WEI Xiaohua and Ms. YANG Hongxia were appointed as executive directors of the Company in August 2020.

Mr. LI Xin was appointed as a director of the Company in July 2020 and as a non-executive director of the Company in August.

Mr. GUO Shiqing was appointed as a director in December 2018 and as a non-executive director of the Company in August 2020.

Mr. CHEUNG Kwok Ching, Mr. LAU Ping Cheung Kaizer, Ms. QIN Hong and Mr. CHAN Chung Yee Alan were appointed as independent non-executive directors of the Company in November 2020.

There were no other emoluments payable to the independent non-executive directors during the year (2019:Nil).

There was no arrangement under which a director or the chief executive waived or agreed to waive any remuneration during the year.

10. 五名最高薪酬僱員

於本年度五名最高薪酬僱員包括一名董事(二零一九年:無),彼等之薪酬詳情載於上文附註9。餘下並非本公司董事亦非高級行政人員的四名(二零一九年:五名)最高薪酬僱員的薪酬詳情如下:

10. FIVE HIGHEST PAID EMPLOYEES

The five highest paid employees during the year included one director (2019: Nil), details of whose remuneration are set out in note 9 above. Details of the remuneration for the year of the remaining four (2019: five) highest paid employees who are neither a director nor chief executive of the Company are as follows:

截至十二月三十一日止年度 Year ended 31 December

		2020	2019
		人民幣千元 RMB′000	人民幣千元 RMB'000
薪金、津貼及實物福利 表現相關花紅 退休金計劃供款	Salaries, allowances and benefits in kind Performance related bonuses Pension scheme contributions	3,459 8,502 520	3,751 3,693 537
		12,481	7,981

薪酬處於以下區間的非董事及非高級行政人 員的最高薪酬僱員人數如下: The number of non-directors and non-chief executive highest paid employees whose remuneration fell within the following bands is as follows:

截至十二月三十一日止年度 Year ended 31 December

		2020	2019
		人民幣千元 RMB'000	人民幣千元 RMB'000
港幣1,500,001元至港幣2,000,000元 港幣2,000,001元至港幣2,500,000元 港幣2,500,001元至港幣3,000,000元	HK\$2,000,001 to HK\$2,500,000	- 3 1	4 - 1
		4	5

綜合財務報表附註

NOTES TO THE CONSOLIDATED FINANCIAL STATEMENTS

11. 所得税開支

本集團須按實體就產生自或源自本集團成員 公司所處及經營所在稅務管轄區的溢利繳納 所得稅。根據開曼群島及英屬處女群島的規 定及法規,本集團於開曼群島及英屬處女群 島計冊成立的實體無須繳納任何所得稅。

於本年度,本集團於香港產生的估計應評稅 溢利已按16.5%(二零一九年:16.5%)的稅 率繳納香港利得稅。由於本集團於截至二零 二零年十二月三十一日止年度並無於香港產 生應評稅溢利,故並無就香港利得稅作出撥 備(二零一九年:無)。

截至二零二零年十二月三十一日止年度,本集團於中國內地營運的附屬公司一般須按25%(二零一九年:25%)税率繳納中國企業所得税(「企業所得税」),惟本集團的若干中國附屬公司(位於西部城市或獲認定為小微企業者)可於截至二零二零年十二月三十一日止年度按15%或20%的優惠税率繳納企業所得税。

中國土地增值税(「土地增值税」) 撥備乃根據中國相關税務法律及法規的規定估計。土地增值税已就增值部分按累進税率作出撥備,並扣除若干可扣除項目。

年內所得税開支的主要組成部分如下:

11. INCOME TAX EXPENSES

The Group is subject to income tax on an entity basis on profits arising in or derived from the tax jurisdictions in which members of the Group are domiciled and operate. Pursuant to the rules and regulations of the Cayman Islands and British Virgin Islands, the entities within the Group incorporated in the Cayman Islands and British Virgin Islands are not subject to any income tax.

Hong Kong profits tax has been provided at the rate of 16.5% (2019:16.5%) on the estimated assessable profits arising in Hong Kong during the year. No provision for Hong Kong profits tax has been made as the Group had no assessable profits arising in Hong Kong for the year ended 31 December 2020 (2019: Nil).

Subsidiaries of the Group operating in Mainland China are generally subject to the PRC corporate income tax ("CIT") rate of 25% (2019: 25%) for the year ended 31 December 2020, excluding certain subsidiaries of the Group in the PRC which are either located in western cities or qualified as Small and Micro Enterprises and subject to a preferential income tax rate of 15% or 20% for the year ended 31 December 2020.

The provision for PRC Land Appreciation Tax ("LAT") is estimated according to the requirements set forth in the relevant PRC tax laws and regulations. LAT has been provided at ranges of progressive rates of the appreciation value, with certain allowable deductions.

The major components of income tax expenses for the year are as follows:

截至十二月三十一日止年度 Year ended 31 December

			2020	2019
		附註 Notes	人民幣千元 RMB'000	人民幣千元 RMB'000
即期所得税 土地增值税 遞延所得税	Current income tax LAT Deferred income tax	18	331,405 2,462 (16,651)	99,230 1,316 31,034
年內税項支出總額	Total t <mark>ax c</mark> harge for the year		317,216	131,580

11. 所得税開支(續)

適用於税前利潤的所得税費用(按本集團大部分公司所在司法權區之法定税率計算)與按實際税率計算的所得税費用的調節,以及適用税率(即法定税率)與實際税率的調節如下:

11. INCOME TAX EXPENSES (continued)

A reconciliation of the income tax expense applicable to profit before tax at the statutory rate for the jurisdictions in which the majority of the companies of the Group are domiciled to the tax expense at effective tax rates, and a reconciliation of the applicable rates (i.e., the statutory tax rates) to the effective tax rates, are as follows:

		2020		2019	
		人民幣千元	%	人民幣千元	%
		RMB'000	%	RMB'000	%
除税前溢利	Profit before tax	1,134,926		496,508	
按法定税率計算的税項 5%預扣税對本集團中國 附屬公司可分派溢利	Tax at the statutory tax rate Effect of withholding tax at 5% on the distributable profits of	283,732	25.0	124,127	25.0
的影響 當地税局批准的較低税率	the Group's PRC subsidiaries Lower tax rates enacted	36,711	3.2	11,530	2.3
由地忧闭批准的我似忧华	by local authority	(10,774)	(0.9)	(8,843)	(1.7)
不可扣税開支	Expenses not deductible for tax	7,176	0.6	2,001	0.4
動用的過往期間税務 虧損 未確認的税務虧損及	Tax losses utilised from previous periods Tax losses and temporary	(1,133)	(0.1)	(21)	-
暫時性差額 就過往年度即期税項	difference not recognised Adjustments in respect of	1,735	0.2	720	0.1
作出的調整	current tax of previous year	952	0.1	1,079	0.2
毋須繳税的收入	Income not subject to tax	(3,029)	(0.3)	-	_
土地增值税	LAT	2,462	0.2	1,316	0.3
土地增值税的税務影響	Tax effect of LAT	(616)	(0.1)	(329)	(0.1)
按本集團實際税率計算	Tax charge at the Group's				
的税項支出	effective rate	317,216	27.9	131,580	26.5

12. 股息

於二零二零年六月,本公司向當時唯一股東 華潤置地宣派股息人民幣434.8百萬元,已 於二零二零年十月二十三日支付。

於二零二一年三月二十九日董事會舉行的會議上,董事會建議派付截至二零二零年十二月三十一日止年度之末期股息每股普通股人民幣13.2分(折合港幣15.8元),合共人民幣302.1百萬元(折合港幣359.8百萬元)。

建議年度末期股息須待本公司股東於應屆股東週年大會上批准後方可作實。

12. DIVIDENDS

In June 2020, the Company declared a dividend in the amount of RMB434.8 million to the then sole shareholder, CR Land, which was paid on 23 October 2020.

At a meeting held by the board on 29 March 2021, the board of directors recommended a final dividend of RMB13.2 (equivalent to HK\$15.8) cents per ordinary share totalling RMB302.1 million (equivalent to HK\$359.8 million) for the year ended 31 December 2020.

The proposed final dividend for the year is subject to the approval of the Company's shareholders at the forthcoming annual general meeting.

綜合財務報表附註

NOTES TO THE CONSOLIDATED FINANCIAL STATEMENTS

13. 母公司普通權益持有人應佔每股 盈利

於釐定截至二零二零年及二零一九年十二月三十一日止年度已發行普通股的加權平均數時,於二零二零年七月十七日就向華潤置地換取 Golden Key 的全部權益而發行一股股份(附註27)、於二零二零年十月十九日之股份拆細(附註27)及於二零二零年十一月十九日之資本化發行(附註27)均被視為於二零一九年一月一日發行。

每股基本及攤薄盈利金額乃根據母公司普通權益持有人應佔年內溢利及年內已發行普通股的加權平均數1,686,691,781股(二零一九年:1,650,000,000股)計算。

本集團於截至二零二零年十二月三十一日止年度概無任何已發行潛在攤薄普通股(二零一九年:無)。

13. EARNINGS PER SHARE ATTRIBUTABLE TO ORDINARY EQUITY HOLDERS OF THE PARENT

In determining the weighted average number of ordinary shares in issue during the years ended 31 December 2020 and 2019, the one share issued in exchange for the 100% of the equity interest of Golden Key from CR Land on 17 July 2020 (Note 27), the Share Subdivision on 19 October 2020 (Note 27) and the Capitalisation Issue on 19 November 2020 (Note 27), were deemed to be issued on 1 January 2019.

The calculation of the basic and diluted earnings per share amount is based on the profit for the year attributable to ordinary equity holders of the parent and the weighted average number of ordinary shares of 1,686,691,781 (2019: 1,650,000,000) in issue during the year.

The Company has no potentially dilutive ordinary shares in issue during the year ended 31 December 2020 (2019: Nil).

		2020	2019
		人民幣千元 RMB′000	人民幣千元 RMB'000
盈利 母公司普通權益持有人應佔溢利	Earnings Profit attributable to ordinary equity holders of the parent	817,710	364,928

截至十二月三十一日止年度

Year ended 31 December

		2020	2019
股份年內已發行普通股的加權平均數	Shares Weighted average number of ordinary shares in issue during the year	1,686,691,781	1,650,000,000

14. 物業、廠房及設備

14. PROPERTY, PLANT AND EQUIPMENT

		樓宇	機械設備	汽車	其他設備	租賃物業裝修	在建工程	總計
			Machinery	Motor	Other	Leasehold	Construction	
		Buildings	equipment	vehicles	equipment	improvements	in process	Total
		人民幣千元	人民幣千元	人民幣千元	人民幣千元	人民幣千元	人民幣千元	人民幣千元
		RMB'000	RMB'000	RMB'000	RMB'000	RMB'000	RMB'000	RMB'000
於二零二零年一月一日	At 1 January 2020:							
成本	Cost	63,212	95,744	8,845	147,915	46,752	9,157	371,625
累計折舊	Accumulated depreciation	(16,241)	(32,892)	(4,638)	(92,495)	(22,492)	_	(168,758)
賬面淨值	Net carrying amount	46,971	62,852	4,207	55,420	24,260	9,157	202,867
於二零二零年一月一日,	At 1 January 2020 net of							
扣除累計折舊	accumulated depreciation	46,971	62,852	4,207	55,420	24,260	9,157	202,867
添置	Additions	3,188	20,801	3,676	34,706	28,547	23,891	114,809
轉撥	Transfer	- (4.000)	- (0-0)	-	- (2.0.0)	26,997	(26,997)	- (0.447)
出售 年內計提折舊	Disposals Depreciation provided	(4,252)	(850)	(62)	(2,949)	(34)	-	(8,147)
十八百年初皆	during the year	(4,580)	(10,059)	(1,765)	(24,129)	(9,068)	_	(49,601)
於二零二零年 十二月三十一日,	At 31 December 2020, net of accumulated depreciation							
扣除累計折舊		41,327	72,744	6,056	63,048	70,702	6,051	259,928
於二零一九年一月一日:	At 1 January 2019:							
成本	Cost	63,732	80,233	7,202	118,771	34,042	7,591	311,571
累計折舊	Accumulated depreciation	(10,418)	(25,349)	(3,686)	(74,688)	(17,886)	-	(132,027)
賬面淨值	Net carrying amount	53,314	54,884	3,516	44,083	16,156	7,591	179,544
於二零一九年一月一日,	At 1 January 2019 net of							
扣除累計折舊	accumulated depreciation	53,314	54,884	3,516	44,083	16,156	7,591	179,544
添置	Additions	-	9,760	1,985	38,394	13,536	8,184	71,859
轉撥	Transfer	-	6,618	-	-	-	(6,618)	-
出售	Disposals	-	(323)	(47)	(6,529)	(825)	-	(7,724)
年內計提折舊	Depreciation provided							
	during the year	(6,343)	(8,087)	(1,247)	(20,528)	(4,607)		(40,812)
於二零一九年	At 31 December 2019, net of							
十二月三十一日,	accumulated depreciation							
扣除累計折舊		46,971	62,852	4,207	55,420	24,260	9,157	202,867



綜合財務報表附註

NOTES TO THE CONSOLIDATED FINANCIAL STATEMENTS

15. 投資物業

15. INVESTMENT PROPERTIES

		根據租賃持有 Held under leases
		人民幣千元 RMB'000
於二零一九年一月一日 添置 投資物業公允價值變動的收益	At 1 January 2019 Additions Gain on changes in fair value of investment properties	2,168,200 1,909 47,691
於二零一九年十二月三十一日	At 31 December 2019	2,217,800
於二零二零年一月一日 添置 投資物業公允價值變動的收益	At 1 January 2020 Additions Gain on changes in fair value of investment properties	2,217,800 14,496 1,704
於二零二零年十二月三十一日	At 31 December 2020	2,234,000

附註:

(a) 本集團的估值程序

本集團投資物業位於中國內地。本集團按公允 價值計量其投資物業。本集團投資物業於二零 二零年十二月三十一日及二零一九年十二月 三十一日的公允價值乃分別基於獨立專業合資 格估值師世邦魏理仕有限公司及高力國際物業 顧問(香港)有限公司進行的估值釐定。

(b) 估值技術

估值中採用的估值方法為收入法。

收入法的運作考慮來自現有租賃的物業租賃收入(就潛在的租賃復歸收入作出適當撥備),然 後以適當的資本化率資本化為價值。

在估計物業公允價值時,物業的最高及最佳用 途為現有用途。

(c) 有關使用重大不可觀察輸入數據的公允價值計量的資料(第3級)

Notes:

(a) Valuation processes of the Group

The Group's investment properties are situated in Mainland China. The Group measures its investment properties at fair value. The fair values of the Group's investment properties as at 31 December 2020 and 31 December 2019 have been determined on the basis of valuation carried out by CBRE Limited and Colliers International (Hong Kong) Limited, independent and professionally qualified valuers, respectively.

(b) Valuation techniques

The valuation methodology adopted in valuation is the income approach.

The income approach operates by taking into account the rental income of the properties derived from the existing tenancy with due allowance for the reversionary income potential of the tenancy, which is then capitalised into the value at an appropriate capitalisation rate.

In estimating the fair value of the properties, the highest and best use of the properties is their current use.

(c) Information about fair value measurements using significant unobservable inputs (level 3)

於十二月三十一日 As at 31 December

		2020	2019
公允價值(人民幣千元) 資本化率(%) 經評估現行市場租金	Fair value (RMB'000) Capitalisation rate (%) Assessed prevailing market rents	2,234,000 6.3	2,217,800 5.4
(每月每平方米人民幣元)	(RMB per square meter per month)	125-400	122-324

不可觀察輸入數據與公允價值的關係:

- 資本化率越高,公允價值越低;
- 現行市場租金越高,公允價值越高。
- (d) 於年內,公允價值計量第1級與第2級之間並 無轉撥,亦並無轉入或轉出第3級(二零一九 年:無)。

Relationship of unobservable inputs to fair value:

- The higher the capitalisation rate, the lower the fair value;
- The higher the prevailing market rents, the higher the fair value.
- (d) During the year, there were no transfers of fair value measurements between Level 1 and Level 2 and no transfers into or out of Level 3 (2019: Nil).

16. 租賃

本集團作為承租人

本集團就其經營中使用的各種土地使用權、樓宇、汽車訂有租賃合同。已提前作出一次性付款以向業主收購租賃土地,租期為20年。樓宇的租期通常為2至8年,而汽車的租期通常介乎2至3年。其他設備的租期一般為12個月或以下及/或個別價值較低。

(a) 使用權資產:

於本年度,本集團使用權資產之賬面 值及其變動如下:

16. LEASES THE GROUP AS A LESSEE

The Group has lease contracts for various items of land use rights, buildings and motor vehicles used in its operations. Lump sum payments were made upfront to acquire the leased land from the owners with lease periods of 20 years. Leases of buildings generally have lease terms between 2 and 8 years, while motor vehicles generally have lease terms between 2 and 3 years. Other equipment generally has lease terms of 12 months or less and/or is individually of low value.

(a) Right-of-use assets:

The carrying amounts of the Group's right-of-use assets and the movements during the year are as follows:

		使用權資產			
			Right-of-ເ	ise assets	
		土地使用權	樓宇	汽車	總計
		Land use rights	Buildings	Motor vehicles	Total
		人民幣千元	人民幣千元	人民幣千元	人民幣千元
		RMB'000	RMB'000	RMB'000	RMB'000
於二零一九年一月一日	At 1 January 2019	2,176	19,663	193	22,032
添置	Additions	_	35,388	18	35,406
折舊費用	Depreciation charge	(152)	(10,636)	(105)	(10,893)
於二零一九年	At 31 December 2019				
十二月三十一日		2,024	44,415	106	46,545
於二零二零年一月一日	At 1 January 2020	2,024	44,415	106	46,545
添置	Additions	_	98,045	1,498	99,543
折舊費用	Depreciation charge	(152)	(31,050)	(629)	(31,831)
於二零二零年	At 31 December 2020				
十二月三十一日		1,872	111,410	975	114,257

綜合財務報表附註

NOTES TO THE CONSOLIDATED FINANCIAL STATEMENTS

16. 租賃(續)

本集團作為承租人(續)

(b) 和賃負債

於本年度,租賃負債之賬面值及其變動如下:

16. LEASES (continued) THE GROUP AS A LESSEE (continued)

(b) Lease liabilities

The carrying amounts of lease liabilities and the movements during the year are as follows:

		2020	2019
		人民幣千元	人民幣千元
		RMB'000	RMB'000
於一月一日的賬面值	Carrying amount at 1 January	1 204 FFF	1 200 060
次 万 日明級田臣	Carrying amount at 1 January	1,304,555	1,288,869
新租賃	New leases	114,039	35,406
於本年度確認的利息增加	Accretion of interest recognised		
	during the year	66,710	63,585
來自出租人的Covid-19相關	Covid-19-related rent concessions		
租金寬免	from lessors	(7,468)	_
付款	Payments	(95,464)	(83,305)
於十二月三十一日的賬面值	Carrying amount at 31 December	1,382,372	1,304,555
	, 5	.,00_,01_	.,55.,555
分析為:	Analysed into:		
流動部分	Current portion	63,041	82,048
非流動部分	Non-current portion	1,319,331	1,222,507

租賃負債的到期日分析於財務報表附 註34披露。

誠如財務報表附註2.2所披露,本集團 於年內已提早採納香港財務報告準則 第16號修訂本,並將實際權宜方法適 用於出租人就若干廠房及設備授出的 所有合資格租金寬免。 The maturity analysis of lease liabilities is disclosed in note 34 to the financial statements.

As disclosed in note 2.2 to the financial statements, the Group has early adopted the amendment to HKFRS 16 and applied the practical expedient to all eligible rent concessions granted by the lessors for leases of certain plant and equipment during the year.

16. 租賃(續)

本集團作為承租人(續)

(c) 於損益確認與租賃有關之金額如下:

16. LEASES (continued) THE GROUP AS A LESSEE (continued)

(c) The amounts recognised in profit or loss in relation to leases are as follows:

截至十二月三十一日止年度

Year ended 31 December

		2020	2019
		人民幣千元 RMB′000	人民幣千元 RMB'000
租賃負債利息 使用權資產折舊費用 與短期租賃及低價值資產租賃	Interest on lease liabilities Depreciation charge on right of assets Expense relating to short-term leases	66,710 31,831	63,585 10,893
有關的開支 來自出租人的Covid-19相關	and leases of low-value assets Covid-19-related rent concessions	5,391	6,942
租金寬免 未計入租賃負債計量之	from lessors Variable lease payments not included	(7,468)	_
可變租賃付款	in the measurement of lease liabilities	20,200	37,730
於損益確認的總金額	Total amount recognised in profit or loss	116,664	119,150

本集團作為出租人

本集團根據經營租賃安排出租投資物業(附註15)。租賃條款一般要求租戶支付保證金,並規定根據當時的現行市況定期調整租金。於本年度,不可撤銷經營租賃的分租收入為人民幣230,383,000元(二零一九年:人民幣258,862,000元)(附註5)。

於二零二零年十二月三十一日,本集團與承租人訂有合同,根據不可撤銷經營租賃於以下時間到期的未來未貼現租賃付款如下:

THE GROUP AS A LESSOR

The Group leases its investment properties (note 15) under operating lease arrangements. The terms of the leases generally require the tenants to pay security deposits and provide for periodic rent adjustments according to the then prevailing market conditions. The sublease revenue of non-cancellable operating leases during the year was RMB230,383,000 (2019: RMB258,862,000) (note 5).

At 31 December 2020, the Group had contracted with lessees for the following future undiscounted lease payments under non-cancellable operating leases which fall due as follows:

截至十二月三十一日止年度

	2020	2019
	人民幣千元 RMB'000	人民幣千元 RMB'000
一年內 Within one year 於第二年至第五年(包括首尾兩年) In the second to fifth year inclusive 五年後 After five years	205,927 268,516 201,705	173,034 257,589 192,920
	676,148	623,543

17. 於一間合營企業之投資

17. INVESTMENT IN A JOINT VENTURE

於十二月三十一日 As at 31 December

		2020	2019
		人民幣千元 RMB′000	人民幣千元 RMB'000
應佔資產淨值	Share of net assets	2,330	_

下表列示本集團之非個別重大合營企業的總體財務資料:

The following table illustrates the aggregate financial information of the Group's joint venture that is not individually material:

於十二月三十一日 As at 31 December

		2020	2019
		人民幣千元 RMB'000	人民幣千元 RMB'000
年內應佔合營企業虧損 本集團於一間合營企業之	Share of the joint venture' loss for the year Aggregate carrying amount of the Group's	(120)	_
投資的總賬面值	investment in a joint venture	2,330	_

18. 遞延税項

18. DEFERRED TAX

報告期間遞延税項資產的變動如下:

The movements in deferred tax assets during the reporting period are as follows:

		應收款項 減值撥備 Allowance for impairment of receivables	香港財務 報告準則 第16號的 影響 Impact of HKFRS 16	税項虧損 Tax losses	遞延收入 Deferred incomes	應計開支 Accrued expenses	總計
		人民幣千元 RMB'000	人民幣千元 RMB'000	人民幣千元 RMB'000	人民幣千元 RMB'000	人民幣千元 RMB'000	人民幣千元 RMB'000
於二零一九年一月一日	At 1 January 2019	2,744	2,826	4,551	-	-	10,121
年內(扣除自)/計入 損益的遞延税項	Deferred tax (charged to)/ credited to profit or loss during the year	(2)	(2,826)	(4,334)	1,978	-	(5,184)
於二零一九年 十二月三十一日及 二零二零年一月一日	At 31 December 2019 and 1 January 2020	2,742	-	217	1,978	-	4,937
年內(扣除自)/計入 損益的遞延税項	Deferred tax (charged to)/ credited to profit or loss during the year	(466)	-	(217)	787	40,326	40,430
於二零二零年 十二月三十一日	At 31 December 2020	2,276	-	-	2,765	40,326	45,367



18. 遞延税項(續)

18. DEFERRED TAX (continued)

報告期間遞延税項負債的變動如下:

The movements in deferred tax liabilities during the reporting period are as follows:

	香港財務報告 準則第 16 號 的影響	預扣税	投資物業 公允價值 收益	總計
	Impact of	Withholding	Fair value gains from investment	
	HKFRS 16	tax	properties	Total
	人民幣千元	人民幣千元	人民幣千元	人民幣千元
	RMB'000	RMB'000	RMB'000	RMB'000
於二零一九年一月一日 At 1 January 2019	_	11,934	164,146	176,080
年內扣除自損益的遞延税項 Deferred tax charged to profit or loss during the year	2,398	11,530	11,922	25,850
於二零一九年十二月三十一日 At 31 December 2019 and 及二零二零年一月一日 1 January 2020	2,398	23,464	176,068	201,930
年內扣除自損益的遞延税項 Deferred tax charged to profit or loss during the year	7,495	13,247	3,037	23,779
於二零二零年十二月三十一日 At 31 December 2020	9,893	36,711	179,105	225,709

於二零二零年十二月三十一日,本集團可用 於抵銷未來應課税溢利的未動用税務虧損為 人民幣5,657,000元(二零一九年:人民幣 7,341,000元),其中無(二零一九年:人民幣 幣868,000元)已確認為遞延税項資產。並 無就人民幣5,657,000元(二零一九年:人民 幣6,473,000元)的餘下稅務虧損確認遞延稅 項資產,原因是本公司董事認為,有關附屬 公司未來的溢利來源不確定。稅務虧損可結 轉最多五年。 As at 31 December 2020, the Group had unused tax losses of RMB5,657,000 (2019: RMB7,341,000) available to offset against future taxable profits, of which nil (2019: RMB868,000) tax losses have been recognised as deferred tax assets. No deferred tax asset has been recognised on the remaining tax losses of RMB5,657,000 (2019: RMB6,473,000), as in the opinion of the directors of the Company, the future profit streams of these subsidiaries are uncertain. The tax losses could be carried forward for a maximum of five years.

18. 遞延税項(續)

19. 存貨

18. DEFERRED TAX (continued)

Pursuant to the PRC Corporate Income Tax Law, a 10% withholding tax is levied on dividends declared to foreign investors from the foreign investment enterprises established in Mainland China. The requirement is effective from 1 January 2008 and applies to earnings after 31 December 2007. A lower withholding tax rate may be applied if there is a tax treaty between Mainland China and the jurisdiction of the foreign investors. For the Group, the applicable rate is 5%. The Group is therefore liable for withholding taxes on dividends distributed by those subsidiaries established in Mainland China in respect of earnings generated from 1 January 2008. The temporary differences associated with investments in subsidiaries in Mainland China for which deferred tax liabilities have not been recognised at 31 December 2020 was nil (2019: RMB5,493,000). There are no income tax consequences attaching to the payment of dividends by the Company to its shareholders.

19. INVENTORIES

於十二月三十一日 As at 31 December

		2020	2019
		人民幣千元 RMB′000	人民幣千元 RMB'000
停車位 其他存貨	Parking spaces Other Inventories	160,894 35,238	71,293 34,468
		196,132	105,761

20. 貿易應收款項

20. TRADE RECEIVABLES

於十二月三十一日 As at 31 December

		2020	2019
		人民幣千元 RMB'000	人民幣千元 RMB'000
貿易應收款項 一關聯方(附註31) 一第三方	Trade receivables — Related parties (note 31) — Third parties	600,912 225,129	431,603 162,522
		826,041	594,125
減值	Impairment	(3,801)	(5,164)
		822,240	588,961

貿易應收款項主要因按包幹制管理的物業管 理服務及增值服務而產生。

包幹制物業管理服務收入按照相關物業服務 合同的條款收取。物業管理服務的服務收入 須由業主在提供服務時支付。本集團力求嚴 格控制其未收回的應收款項。逾期結餘由管 理層定期審閱。鑒於上文所述,且本集團的 貿易應收款項涉及大量分散的客戶,故並無 信貸風險重大集中。本集團並無就其貿易應 收款項結餘持有任何抵押品或其他信用增 級。貿易應收款項不計息。 Trade receivables mainly arise from property management services managed on a lump sum basis and value-added services.

Property management services income on a lump sum basis are received in accordance with the term of the relevant property service agreements. Service income from property management services is due for payment by the property owners upon rendering of services. The Group seeks to maintain strict control over its outstanding receivables. Overdue balances are reviewed regularly by management. In view of the aforementioned and the fact that the Group's trade receivables relate to a large number of diversified customers, there is no significant concentration of credit risk. The Group does not hold any collateral or other credit enhancements over its trade receivable balances. Trade receivables are non-interest-bearing.

20. 貿易應收款項(續)

20. TRADE RECEIVABLES (continued)

貿易應收款項基於發票日期的賬齡分析如下:

The ageing analysis of the trade receivables based on invoice date is as follows:

於十二月三十一日 As at 31 December

		2020	2019
		人民幣千元 RMB'000	人民幣千元 RMB'000
1年內 1至2年 2至3年	Within 1 year 1 to 2 years 2 to 3 years	798,295 25,580 1,563	546,654 44,455 1,625
3 年以上 減值	Over 3 years Impairment	826,041 (3,801)	1,391 594,125 (5,164)
//·% IE	траннен	822,240	588,961

貿易應收款項減值虧損撥備變動如下:

The movements in the loss allowance for impairment of trade receivables are as follows:

於十二月三十一日

As at 31 December

		2020	2019
		人民幣千元 RMB'000	人民幣千元 RMB'000
於年初 (撥回減值虧損)/減值虧損	At beginning of year (Reversal of impairment losses)/	5,164	4,510
	impairment losses	(1,363)	654
於年末	At end of year	3,801	5,164

貿易應收款項以人民幣計值,貿易應收款項 的公允價值與其賬面值相若。 The trade receivables were denominated in RMB, and the fair values of trade receivables approximated to their carrying amounts.

20. 貿易應收款項(續)

於各報告日期使用撥備矩陣進行減值分析,以計量預期信貸虧損。撥備率乃基於具有類似虧損模式的多個客戶分類組別(即客戶類型及服務類型)的逾期天數釐定。計算反映概率加權結果、貨幣時間值及於報告日期有關過往事件、當前狀況及未來經濟狀況預測的合理及有支持的資料。關聯方的預期信貸虧損率計算為0.1%(二零一九年:0.1%),經考慮違約率,並就前瞻性宏觀經濟數據作出調整。

下文載列有關本集團貿易應收款項使用撥備 矩陣的信貸風險的資料:

20. TRADE RECEIVABLES (continued)

An impairment analysis is performed at each reporting date using a provision matrix to measure ECLs. The provision rates are based on days past due for groupings of various customer segments with similar loss patterns (i.e. customer type and service type). The calculation reflects the probability-weighted outcome, the time value of money and reasonable and supportable information that is available at the reporting date about past events, current conditions and forecasts of future economic conditions. The expected credit loss rate for related parties is calculated as 0.1% (2019: 0.1%) by considering the default rates and adjusting for forward-looking macroeconomic data.

Set out below is the information about the credit risk exposure on the Group's trade receivables using a provision matrix:

		第三方 關聯方 Related Third parties parties					
		————— 不到 1 年	 1至2年	2至3年			- 總計
		Less than	1 to 2	2 to 3	Over		Total
		1 year 人民幣千元	years 人民幣千元	years 人民幣千元	3 years 人民幣千元	人民幣千元	
		RMB'000	RMB'000	RMB'000	RMB'000	RMB'000	RMB'000
於二零二零年 十二月三十一日 預期信貸虧損率 賬面總值	At 31 December 2020 Expected credit loss rate Gross carrying amount	0.93% 221,495	13.17% 1,987	28.52% 1,052	100.00% 595	0.10% 600,912	826,041
預期信貸虧損	Expected credit losses	2,060	262	300	595	584	3,801
於二零一九年 十二月三十一日	At 31 December 2019						
預期信貸虧損率 賬面總值 預期信貸虧損	Expected credit loss rate Gross carrying amount Expected credit losses	1.09% 151,192 1,652	14.53% 8,327 1,210	30.32% 1,626 493	100.00% 1,377 1,377	0.10% 431,603 432	594,125 5,164

21. 預付款項、其他應收款項及其他 21. PREPAYMENTS, OTHER RECEIVABLES AND 資產 OTHER ASSETS

於十二月三十一日 As at 31 December

		2020	2019
		人民幣千元 RMB′000	人民幣千元 RMB'000
即期	Current		
預付款項	Prepayments	116,201	98,305
按金	Deposits	17,387	12,891
其他應收款項	Other receivables	137,613	133,655
應收關聯方款項(附註31)	Amounts due from related parties (note 31)	520,273	2,359,633
		791,474	2,604,484
減值	Impairment	(5,301)	(5,806)
		786,173	2,598,678
非流動	Non-current		
預付款項	Prepayments	86,065	4,416

其他應收款項以人民幣計值,其他應收款項 的公允價值與其賬面值相若。應收第三方的 其他應收款項為無抵押、免息及須按要求償 還。應收關聯方的其他應收款項免息,詳情 披露於附註31。

就按金及預付款項而言,本集團評估認為虧 損撥備極微。就應收關聯方款項及其他應收 款項而言,本集團評估認為,自初始確認起 該等應收款項的信貸風險並無大幅增加。於 各報告期末,該等應收款項分類為第1階 段,計算12個月預期虧損。於截至二零二 零年十二月三十一日止年度內,除於截至二 零一九年十二月三十一日止年度應收華潤置 地投資有限公司的款項(其預期虧損不大並 已於上市前悉數結清)外,本集團計算應收 關聯方的其他應收款項的預期信貸虧損率為 0.1%(二零一九年:0.1%),經考慮違約 率,並就前瞻性宏觀經濟數據作出調整。已 基於逾期天數、還款歷史、現況及對未來經 濟狀況的預測,使用撥備矩陣計量應收第三 方的其他應收款項的預期信貸虧損。

The other receivables were denominated in RMB, and the fair value of other receivables approximated to their carrying amounts. Other receivables from third parties are unsecured, non-interest-bearing and repayable on demand. Other receivables from related parties are interest-free, details of which are disclosed in note 31.

For deposits and prepayments, the Group has assessed that the loss allowance was minimal. For amounts due from related parties and other receivables, the Group has assessed that the credit risk of these receivables has not increased significantly since initial recognition. At the end of each reporting period, these receivables were categorised in stage 1 and 12-month expected losses are calculated. During the year ended 31 December 2020, the Group calculated the ECL rate for other receivables from related parties as 0.1% (2019: 0.1%) by considering the default rates and adjusting for forward-looking macroeconomic data, except for the receivables from China Resources Land Investment Limited for which the excepted loss was insignificant for the year ended 31 December 2019 which has been fully settled before the Listing. A provision matrix was used to measure expected credit losses for other receivables from third parties based on days past due, repayment history, current conditions and forecasts of future economic conditions.

綜合財務報表附註

NOTES TO THE CONSOLIDATED FINANCIAL STATEMENTS

21. 預付款項、其他應收款項及 其他資產(續)

下文載列有關本集團其他應收款項(除按金及預付款項外)使用撥備矩陣的信貸風險的資料:

21. PREPAYMENTS, OTHER RECEIVABLES AND OTHER ASSETS (continued)

Set out below is the information about the credit risk exposure on the Group's other receivables (except for deposits and prepayments) using a provision matrix:

		第三方 關聯方 Related Third parties parties					
		 不到 1 年	1至2年	2至3年	3年以上		總計
		Less than 1 year	1 to 2 years	2 to 3 years	Over 3 years		Total
		人民幣千元	•	•		人民幣千元	
		RMB'000	RMB'000	RMB'000	RMB'000	RMB'000	RMB'000
於二零二零年 十二月三十一日 預期信貸虧損率 賬面總值 預期信貸虧損	At 31 December 2020 Expected credit loss rate Gross carrying amount Expected credit losses	0.99% 120,809 1,196	6.87% 3,826 263	17.27% 2,653 458	100.00% 2,965 2,965	0.10% 419,152 419	549,405 5,301
於二零一九年 十二月三十一日 預期信貸虧損率 賬面總值 預期信貸虧損	At 31 December 2019 Expected credit loss rate Gross carrying amount Expected credit losses	1.09% 105,375 1,152	8.88% 17,047 1,514	17.69% 3,437 609	100.00% 2,290 2,290	0.10% 241,408 241	369,557 5,806

其他應收款項減值虧損撥備變動如下:

The movements in the loss allowance for impairment of other receivables are as follows:

於十二月三十一日 As at 31 December

		2020	2019
		人民幣千元 RMB'000	人民幣千元 RMB'000
於年初 撥回減值	At beginning of year Reversal of impairment	5,806 (505)	6,463 (657)
於年末	At end of year	5,301	5,806

22. 按公允價值計量且其變動計入當期損益之金融資產

22. FINANCIAL ASSETS AT FAIR VALUE THROUGH PROFIT OR LOSS

於十二月三十一日 As at 31 December

		2020	2019
		人民幣千元 RMB'000	人民幣千元 RMB'000
浮動利率的結構性銀行存款	Structured bank deposits with floating interest rates	3,847,810	_

結構性銀行存款產品主要為金融機構發行的 金融基金投資。該理財產品為保本投資,收 益率浮動且有到期日。結構性銀行存款產品 的合同條款於特定日期產生的現金流量並非 僅為對本金及未償還本金利息的付款。因 此,結構性銀行存款產品分類為按公允價值 計量且其變動計入當期損益。

Structured bank deposits products are mainly investments in financial funds issued by financial institutions. Such wealth management products are principal guaranteed investments with floating rate of return with a maturity period. The contractual terms of the structured bank deposits products give rise on specified dates to cash flows are not solely payments of principal and interest on the principal amount outstanding. Accordingly, the structured bank deposits products are classified as financial assets at fair value through profit or loss.

23. 現金及現金等價物

23. CASH AND CASH EQUIVALENTS

於十二月三十一日 As at 31 December

		2020	2019
		人民幣千元 RMB′000	人民幣千元 RMB'000
現金及銀行結餘 人民幣 港元 美元	Cash and bank balances RMB Hong Kong dollar United States dollar	10,679,414 10,364,563 314,718 133	1,329,757 1,329,757 - - (724,268)
減:受限制銀行存款 現金及現金等價物	Less: Restricted bank deposits Cash and cash equivalents	(366,955)	(724,268)

23. 現金及現金等價物(續)

於報告期末,本集團以人民幣計值的現金及銀行結餘金額為人民幣10,364,563,000元(二零一九年:人民幣1,329,757,000元)。人民幣不可自由兑換為其他貨幣,然而,根據中國內地的《外匯管理條例》及《結匯、售匯及付匯管理規定》,本集團獲准透過獲授權進行外匯業務的銀行將人民幣兑換為其他貨幣。

銀行現金基於每日銀行存款利率以浮動利率 計息。銀行結餘存放於近期並無違約歷史的 信譽良好的銀行。現金及現金等價物的賬面 值與其公允價值相若。

按照相關政府規定,本集團若干公司須將收到的有關國企改革項目(一般稱為「三供一業」)的款項存入相關物業建設的指定銀行賬戶。受限制現金只能在取得相關政府於二零年十二月三十一日,該等受限制現金。於二零年十二月三十一日金額為人民幣352,263,000元(二零一九年:人民幣702,226,000元)。受限制銀行存款,人民幣702,226,000元)。受限制銀行存款,人民幣702,226,000元)。受限制銀行存款,人民幣702,226,000元(二零一九年:人民幣4,713,000元(二零一九年:人民幣4,713,000元(二零一九年:人民幣21,742,000元)的僅限用於物業建設的已十一日金額為人民幣2,898,000元(二零一九年:無)的僅限用於按酬金制管理的項目的現金。

於二零二零年十二月三十一日,人民幣7,081,000元(二零一九年:人民幣300,000元)的銀行存款已就本集團一間附屬公司經營的經紀服務抵押作為擔保。

23. CASH AND CASH EQUIVALENTS (continued)

At the end of the reporting period, the cash and bank balances of the Group denominated in RMB amounted to RMB10,364,563,000 (2019: RMB1,329,757,000). The RMB is not freely convertible into other currencies, however, under Mainland China's Foreign Exchange Control Regulations and Administration of Settlement, Sale and Payment of Foreign Exchange Regulations, the Group is permitted to exchange RMB for other currencies through banks authorized to conduct foreign exchange business.

Cash at banks earns interest at floating rates based on daily bank deposit rates. The bank balances are deposited with creditworthy banks with no recent history of default. The carrying amounts of the cash and cash equivalents approximated to their fair values.

In accordance with relevant government requirements, certain companies of the Group are required to place the amounts received from the SOE Reform Projects, commonly known as the "Three Supplies and Property Management Projects", in designated bank accounts for the constructions of the related properties. The restricted cash can only be used for payments for construction costs of the relevant properties when approval from the related government authority has been obtained. As at 31 December 2020, such restricted cash amounted to RMB352,263,000 (2019: RMB702,226,000). The restricted bank deposits also included cash received from property owners that is restricted to use in construction of properties amounting to RMB4,713,000 as at 31 December 2020 (2019: RMB21,742,000) and included cash restricted to use for projects managed on commission basis amounting to RMB2,898,000 at 31 December 2020 (2019: Nil).

Bank deposits of RMB7,081,000 were pledged as security as at 31 December 2020 (2019: RMB300,000), for the brokerage service conducted by a subsidiary of the Group.

24. 貿易應付款項

24. TRADE PAYABLES

於十二月三十一日 As at 31 December

		2020	2019
		人民幣千元 RMB′000	人民幣千元 RMB'000
貿易應付款項 一 關聯方(附註31) 一 第三方	Trade payables — Related parties (note 31) — Third parties	119,104 581,274	44,011 404,778
		700,378	448,789

貿易應付款項基於發票日期的賬齡分析如 下: The ageing analysis of the trade payables based on the invoice date is as follows:

於十二月三十一日 As at 31 December

			2020	2019
		人民 ^幣 RM	8千元 B′000	人民幣千元 RMB'000
1年內 1至2年 2至3年	Within 1 year 1 to 2 years 2 to 3 years	2	9,255 0,248 9,948	407,088 40,419 1,128
3年以上	Over 3 years		927	154
		70	0,378	448,789

貿易應付款項為無抵押、免息及一般於90 天內結算。 The trade payables are unsecured, non-interest-bearing and are normally settled within 90 days.



25. 其他應付款項及應計費用

25. OTHER PAYABLES AND ACCRUALS

於十二月三十一日 As at 31 December

		2020	2019
		人民幣千元 RMB'000	人民幣千元 RMB'000
其他應付款項及應計費用 一關聯方(附註31) 一第三方	Other payables and accruals — Related parties (note 31) — Third parties	245,470 1,678,726	1,146,495 1,759,609
		1,924,196	2,906,104
應付薪金 即期所得税負債以外的應付税項	Salaries payable Tax payables other than	640,457	356,080
	current income tax liabilities	100,569	27,583
		2,665,222	3,289,767

應付第三方的其他應付款項及應計費用為無 抵押、免息及須按要求償還。應付關聯方的 所有其他應付款項為免息,詳情披露於附註 31。

於二零二零年十二月三十一日,應付關聯方 款項包括應付股息零(二零一九年:人民幣 232,831,000元)。

應付第三方款項包括於二零二零年十二月三十一日與「國企改革項目」(附註23)有關的應付款項人民幣352,263,000元(二零一九年:人民幣702,226,000元)及於二零二零年十二月三十一日與業主建設有關的應付款項人民幣4,713,000元(二零一九年:人民幣21,742,000元)。

Other payables and accruals with third parties are unsecured, non-interest-bearing and repayable on demand. All Other payables with related parties are interest-free, details of which are disclosed in note 31.

The amount due to related parties includes the dividends payable of nil as at 31 December 2020 (2019: RMB232,831,000).

The amount due to third parties includes the payable related to "SOE Reform Projects" (note 23) of RMB352,263,000 as at 31 December 2020 (2019: RMB702,226,000) and the payable related to construction of property owners of RMB4,713,000 as at 31 December 2020 (2019: RMB21,742,000).

26. 計息銀行借貸

26. INTEREST-BEARING BANK BORROWINGS

本集團銀行借貸的條款詳情載列如下:

Details of the terms of the Group's bank borrowings as set out below:

			2020		2019
		實際利率(%) Effective interest	到期日	人民幣千元	人民幣千元
		rate (%)	Maturity	RMB'000	RMB'000
銀行貸款 — 無抵押	Bank loans-unsecured	香港銀行 同業拆息 +1.65 HIBOR+1.65	2021	521,815	_

於二零二零年十二月三十一日,本集團銀行借貸金額為人民幣521,815,000元(二零一九年:無)以港元計值。按照相關貸款協議之條款,華潤置地及華潤(集團)有限公司(「華潤集團」)須於該貸款期內不時分別直接或間接持有不少於51%及35%的本公司已發行股本。本集團的透支額為港幣1,020,000,000元(二零一九年:無),其中港幣620,000,000元(二零一九年:無)已於報告期末獲動用。

As at 31 December 2020, the Group's bank borrowings amounting to RMB521,815,000 (2019: Nil) are denominated in Hong Kong dollars. CR Land and China Resources (Holdings) Company Limited ("CRH") are required to hold, directly or indirectly, not less than 51% and 35%, respectively, of the issued share capital of the Company at any time during the period of the loan in accordance with the terms of the respective loan agreements. The Group's overdraft facilities amounted to HK\$1,020,000,000 (2019: Nil), of which HK\$620,000,000 (2019: Nil) had been utilised as at the end of the reporting period.



綜合財務報表附註

NOTES TO THE CONSOLIDATED FINANCIAL STATEMENTS

27. 股本

27. SHARE CAPITAL

於十二月三十一日 As at 31 December

		2020	2019
		人民幣千元 RMB′000	人民幣千元 RMB'000
法定: 5,000,000,000股(二零一九年: 50,000股)每股面值 0.00001美元之普通股	Authorised: 5,000,000,000 (2019:50,000) ordinary shares of US\$0.00001 each	338	338
已發行及繳足: 2,282,500,000股(二零一九年: 13,000股)每股面值 0.00001美元之普通股	Issued and fully paid: 2,282,500,000 (2019:13,000) ordinary shares at US\$0.00001 each	152	88
0.00001天儿之自地似		132	
		已發行股份數目	股本
		Number of	
		shares in issue	Share capital
			人民幣千元 RMB'000
於二零一九年一月一日、 二零一九年十二月三十一日及	At 1 January 2019, 31 December 2019 and 1 January 2020 (a)		
二零二零年一月一日(a)	•	13,000	88
於二零二零年六月三十日發行	Issue of share at 30 June 2020 (b)		
之股份(b)		1	_
		13,001	88
股份拆細(c)	Subdivision of shares (c)	1,300,100,000	88
資本化發行(d)	Capitalisation issue (d)	349,900,000	23
首次公開發行(e)	Initial public offering (e)	550,000,000	36
超額配股(f)	Over-allotment (f)	82,500,000	5
於二零二零年十二月三十一日	At 31 December 2020	2,282,500,000	152

27. 股本(續)

- (a) 於二零一七年五月十八日,本公司根據公司法於開曼群島註冊成立為獲豁免有限公司,法定股本為50,000美元,分為50,000股每股面值1美元之股份。於註冊成立後,本公司已向華潤置地發行一股股份,該股份已於二零一七年六月三十日轉讓予華潤置地。於二零一七年六月三十日,本集團已按面值向華潤置地發行12,999股股份。
- (b) 於二零二零年七月十七日,本公司自 華潤置地收購Golden Key之全部股權, 代價為一股1美元之股份,有關代價於 二零二零年七月十七日以向華潤置地 配發及發行一股股份的方式支付。
- (c) 於二零二零年十月十九日,華潤置地議決(其中包括),將當時每股面值1美元的已發行及未發行普通股各自拆分為100,000股每股面值0.00001美元之股份(「股份拆細」),因此,華潤置地持有1,300,100,000股每股面值0.00001美元之股份。
- (d) 於二零二零年十一月十九日,華潤置 地亦議決,在本公司股份溢價賬因根 據上市發行股份而有所進賬後,本公 司董事獲授權於緊接上市日期前向華 潤置地配發及發行合共349,900,000股 於二零二零年十二月九日(「上市日期」) 入賬列作繳足股款的股份(「資本化發 行」)。

由於股份拆細及資本化發行,緊接發售完成前,本公司法定股本將為50,000美元,分為5,000,000,000股每股面值0.00001美元的普通股,其中1,650,000,000股為已發行及全部繳足。

27. SHARE CAPITAL (continued)

- (a) The Company was incorporated in the Cayman Islands under the Companies Law as an exempted company with limited liability on 18 May 2017 with authorised share capital of US\$50,000, divided into 50,000 shares of US\$1 each. Upon incorporation, the Company issued one share to CR Land, which was transferred to CR Land on 30 June 2017. On 30 June 2017, the Company issued 12,999 shares to CR Land, at par value.
- (b) On 17 July 2020, the Company acquired 100% of the equity interest of Golden Key from CR Land at a consideration of one share US\$1, which was satisfied by the allotment and issue of one share to CR Land on 17 July 2020.
- (c) On 19 October 2020, CR Land resolved, among other things, that each issued and unissued ordinary share then of US\$1 par value be subdivided into 100,000 shares of US\$0.00001 par value each ("Share Subdivision"), so that CR Land holds 1,300,100,000 shares of US\$0.00001 par value each.
- (d) On 19 November 2020, CR Land also resolved that, subject to the share premium account of the Company being credited as a result of the issue of shares pursuant to the Listing, the directors of the Company are authorised to allot and issue a total of 349,900,000 shares credited as fully paid at par on 9 December 2020 (the "Listing Date") to CR Land, as of the date immediately preceding the Listing Date (the "Capitalisation Issue").

As a consequence of the Share Subdivision and the Capitalisation Issue, and immediately before the completion of the offering, the authorised share capital of the Company shall be US\$50,000 divided into 5,000,000,000 ordinary shares of par value US\$0.00001 each, of which 1,650,000,000 shares were issued and fully paid-up.

綜合財務報表附註

NOTES TO THE CONSOLIDATED FINANCIAL STATEMENTS

27. 股本(續)

- (e) 於二零二零年十二月九日,於聯交所 上市後,本公司按每股港幣22.30元發 行550,000,000股每股面值0.00001美 元之新股,總現金代價為 12,265,000,000美元。相應股本金額 約為人民幣36,000元。
- (f) 於二零二零年十二月二十三日,於聯交所上市後,本公司按每股港幣22.30 元超額配發及發行82,500,000股每股面值0.00001美元之額外股份,總現金代價為港幣1,839,750,000元。相應股本金額約為人民幣5,000元。

28. 儲備

本集團於本年度及先前年度的儲備款額及其 變動於財務報表的綜合權益變動表呈列。

(A) 合併儲備

本集團的合併儲備指本集團現時旗下 的附屬公司繳足股本總額與本集團就 共同控制下的業務合併支付的代價之 間的差額。

(B) 法定盈餘儲備

根據中國公司法及集團公司各自之組織章程,於中國註冊的各公司須劃撥10%根據中國公認會計準則釐定的除稅後溢利至法定盈餘儲備,直至達到註冊資本的50%為止。轉撥至該儲備須於向股東作出股息分派前作出。

除清盤情況外,法定盈餘儲備為不可分配,並受有關中國法例所載若干限制的規限,可用作抵銷累計虧損或資本化為繳足股本。

27. SHARE CAPITAL (continued)

- (e) On 9 December 2020, upon its listing on the Stock Exchange, the Company issued 550,000,000 new shares with a par value U\$\$0.00001 at HK\$22.30 per share for a total cash consideration of HK\$12,265,000,000. The corresponding share capital amount was approximately RMB36,000.
- (f) On 23 December 2020, upon its listing on the Stock Exchange, 82,500,000 additional shares with a par value US\$0.00001 at HK\$22.30 per share were over allotted and issued for a total cash consideration of HK\$1,839,750,000. The corresponding share capital amount was approximately RMB5,000.

28. RESERVES

The amounts of the Group's reserves and the movements therein for the current and prior years are presented in the consolidated statement of changes in equity of the financial statements.

(A) MERGER RESERVE

The merger reserve of the Group represents the difference between the aggregate of the paid-up share capital of the subsidiaries now comprising the Group and the consideration paid by the Group for the business combination under common control.

(B) STATUTORY SURPLUS RESERVE

In accordance with the Company Law of the PRC and the respective articles of association of the group companies, each of the companies that is domiciled in the PRC is required to allocate 10% of its profit after tax, as determined in accordance with PRC GAAP, to the statutory surplus reserve until the reserve reaches 50% of the registered capital. The transfer to this reserve must be made before the distribution of a dividend to shareholders.

The statutory surplus reserve is non-distributable except that in the event of liquidation and, subject to certain restrictions set out in the relevant PRC regulations, can be used to offset accumulated losses or be capitalised as paid-up capital.

29. 合併現金流量表附註

(A) 融資活動產生的負債變動

29. NOTES TO THE CONSOLIDATED STATEMENTS OF CASH FLOWS

(A) CHANGES IN LIABILITIES ARISING FROM FINANCING ACTIVITIES

		其他應付款項	租賃負債	計息借貸
				Interest-
				bearing
		Other payables	Lease liabilities	borrowings
		人民幣千元	人民幣千元	人民幣千元
		RMB'000	RMB'000	RMB'000
於二零二零年一月一日	At 1 January 2020	761,833	1,304,555	_
融資現金流量變動	Changes from financing			
	cash flows	(748,384)	(95,464)	542,345
利息開支	Interest expense	5,419	66,710	_
來自出租人的與Covid-1	9 Covid-19-related rent			
相關的租金優惠	concessions from lessors	_	(7,468)	_
其他非現金變動	Other non-cash movements	206,205	114,039	_
匯率變動	Foreign exchange rate changes	_	_	(20,530)
於二零二零年	At 31 December 2020			
十二月三十一日		225,073	1,382,372	521,815
於二零一九年一月一日	At 1 January 2019	579,370	1,288,869	_
融資現金流量變動	Changes from financing			
	cash flows	181,807	(83,305)	_
利息開支	Interest expense	656	63,585	_
其他非現金變動	Other non-cash movements	_	35,406	_
於二零一九年	At 31 December 2019			
十二月三十一日		761,833	1,304,555	-

29. 合併現金流量表附註(續)

(B) 租賃現金流出總額

列入現金流量表的租賃現金流出總額 如下:

29. NOTES TO THE CONSOLIDATED STATEMENTS OF CASH FLOWS (continued)

(B) TOTAL CASH OUTFLOW FOR LEASES

The total cash outflow for leases included in the statement of cash flows is as follows:

截至十二月三十一日止年度

Year ended 31 December

		2020	2019
		人民幣千元 RMB'000	人民幣千元 RMB'000
經營活動內 融資活動內	Within operating activities Within financing activities	25,591 95,464	44,672 83,305
		121,055	127,977

(C) 截至二零二零年十二月三十一日止年度,本集團有關使用權資產及租賃負債非現金增加為人民幣114,039,000元(二零一九年:人民幣35,406,000元)。

(C) The Group had non-cash additions to right-of-use assets and lease liabilities of RMB114,039,000 for the year ended 31 December 2020 (2019: RMB35,406,000).



30. 承擔

本集團已訂約但未於合併財務報表中作出撥 備的重大承擔如下:

30. COMMITMENTS

The Group has following material commitments, which are contracted for but not provided in the consolidated financial statements as follows:

截至十二月三十一日止年度

Year ended 31 December

		2020	2019
		人民幣千元 RMB'000	人民幣千元 RMB'000
有關以下項目的資本開支: 一 在建工程 一 物業、廠房及設備*	Capital expenditure in respect of: — Construction in progress — Property, plant and equipment*	30,773 192,498	24,054 -
		223,271	24,054

* 於二零二零年八月二十日,本公司之附屬公司 萬象商業與本集團之關聯方華潤置地(深圳) 有限公司訂立辦公室購買合同,按代價上限 人民幣274,996,000元購買辦公室物業。於 二零二零年八月二十四日,萬象商業支付代價 人民幣82,498,000元(附註31(3))。人民幣 192,498,000元將於二零二一年八月二十日前 支付。

31. 關聯方交易及結餘

(1) 關聯方的名稱及關係

最終控股公司為中國華潤有限公司, 直接控股公司為華潤置地有限公司。

(2) 與關聯方的交易

除財務報表中其他地方詳述的交易外, 本集團於本年度已與關聯方進行以下 交易: * On 20 August 2020, Mixc Commercial, a subsidiary of the Company, entered into an office purchasing contract with China Resources Land Limited (Shenzhen), a related party of the Group, for the purchase of an office property at a consideration capped at RMB274,996,000. On 24 August 2020, Mixc Commercial paid an amount of RMB82,498,000 of the consideration (note 31(3)). An amount of RMB192,498,000 will be paid by 20 August 2021.

31. RELATED PARTY TRANSACTIONS AND BALANCES

(1) NAME AND RELATIONSHIP WITH A RELATED PARTY

The ultimate holding company is CRCL and the immediate holding company is CR Land.

(2) TRANSACTIONS WITH RELATED PARTIES

In addition to the transactions detailed elsewhere in the financial statements, the Group had the following transactions with related parties during the year:

綜合財務報表附註

NOTES TO THE CONSOLIDATED FINANCIAL STATEMENTS

31. 關聯方交易及結餘(續)

(2) 與關聯方的交易(續)

31. RELATED PARTY TRANSACTIONS AND **BALANCES** (continued)

(2) TRANSACTIONS WITH RELATED PARTIES (continued)

(a) (a)

截至十二月三十一日止年度

		2020	2019
		人民幣千元 RMB'000	人民幣千元 RMB'000
住宅物業管理及增值服務 物業管理服務 一最終控股公司及其附屬公司 (「華潤集團」)及其聯營公司 與合營企業(不包括華潤 置地集團)	and its associates and joint ventures (excluding the CR Land Group)	31,894	25,389
一直接控股公司及其附屬公司 (「華潤置地集團」)、 合營企業及聯營公司	 The immediate holding company and its subsidiaries (the "CR Land Group"), joint venture and associates 	244,458	280,194
		276,352	305,583
給非業主的增值服務 一華潤集團及其聯營公司 與合營企業(不包括	Value-added services to non-property owners — The CRH Group and its associates and joint ventures (excluding the		
華潤置地集團)	CR Land Group)	9,263	14,862
一 華潤置地集團及其聯營公司 與合營企業	 The CR Land Group and its associates and joint ventures 	547,918	471,558
		557,181	486,420
給業主的增值服務 一華潤集團及其聯營公司 與合營企業(不包括 華潤置地集團) 一華潤置地集團及其聯營公司	Value-added services for property owners — The CRH Group and its associates and joint ventures (excluding the CR Land Group) — The CR Land Group and its associates	509	311
與合營企業	and joint ventures	24,614	25,481
		25,123	25,792
商業物業的商業運營及 物業管理服務 一華潤集團及其聯營公司與 合營企業(不包括	Commercial operational and property management services for commercial properties — The CRH Group and its associates and joint ventures (excluding		
華潤置地集團)	the CR Land Group)	23,522	34,819
一 華潤置地集團及其聯營公司 與合營企業	The CR Land Group and its associates and joint ventures	1,215,554	687,910
		1,239,076	722,729

31. 關聯方交易及結餘(續)

(2) 與關聯方的交易(續)

(a) (續)

31. RELATED PARTY TRANSACTIONS AND BALANCES (continued)

(2) TRANSACTIONS WITH RELATED PARTIES (continued)

(a) (continued)

截至十二月三十一日止年度

		2020	2019
		人民幣千元 RMB'000	人民幣千元 RMB'000
辦公物業的物業管理服務 一華潤集團及其聯營公司與合營企業(不包括	Property management services for office properties — The CRH Group and its associates and joint ventures (excluding the	402.050	120.154
華潤置地集團) 一 華潤置地集團及其聯營公司	CR Land Group) — The CR Land Group and its associates	192,850	128,154
與合營企業	and joint ventures	268,429	226,427
		461,279	354,581
購買貨品及服務 一華潤集團及其聯營公司 與合營企業(不包括 華潤置地集團) 一華潤置地集團及其聯營公司 與合營企業	Purchase of goods and services — The CRH Group and its associates and joint ventures (excluding the CR Land Group) — The CR Land Group and its associates and joint ventures	64,949 260,903 325,852	85,704 270,798 356,502
利息開支 一華潤集團及其聯營公司 與合營企業(不包括 華潤置地集團) 一華潤置地集團及其聯營公司 與合營企業	Interest expense — The CRH Group and its associates and joint ventures (excluding the CR Land Group) — The CR Land Group and its associates and joint ventures	2,942	540 116
		2,942	656

31. 關聯方交易及結餘(續)

- (2) 與關聯方的交易(續)
 - (a) (續)

31. RELATED PARTY TRANSACTIONS AND BALANCES (continued)

- (2) TRANSACTIONS WITH RELATED PARTIES (continued)
 - (a) (continued)

截至十二月三十一日止年度

		2020	2019
		人民幣千元	人民幣千元
		RMB'000	RMB'000
利息收入 一華潤置地集團及其聯營公司	Interest income — The CR Land Group and its associates		
與合營企業	and joint ventures	_	705
(華潤置地投資有限公司 還款)/墊款予華潤置地	(Repayment from)/advances to China Resources Land Investment		
投資有限公司(附註(i))	Limited (Note (i))	(1,704,507)	1,062,435
墊款予關聯方(附註(ii)) 一 華潤集團及其聯營公司 與合營企業(不包括	Advances to related parties (Note (ii)) — The CRH Group and its associates and joint ventures (excluding the		
華潤置地集團) 一 華潤置地集團及其聯營公司	CR Land Group) — The CR Land Group and its associates	1,204,213	602,434
與合營企業	and joint ventures	475,937	98,058
		1,680,150	700,492
關聯方還款(附註(ii)) 一華潤集團及其聯營公司 與合營企業(不包括	Repayment from related parties (Note(ii)) — The CRH Group and its associates and joint ventures (excluding the		
華潤置地集團) 一 華潤置地集團及其聯營公司	CR Land Group) — The CR Land Group and its associates	1,561,999	639,197
— 華周直地朱闓及共聯當公司 與合營企業	and joint ventures	494,403	90,199
		2,056,402	729,396

31. 關聯方交易及結餘(續)

(2) 與關聯方的交易(續)

(a) (續)

31. RELATED PARTY TRANSACTIONS AND BALANCES (continued)

(2) TRANSACTIONS WITH RELATED PARTIES (continued)

(a) (continued)

截至十二月三十一日止年度

		2020	2019
		人民幣千元	人民幣千元
		RMB'000	RMB'000
關聯方墊款(附註(iii)) 一華潤集團及其聯營公司 與合營企業(不包括	Advances from related parties (Note (iii)) — The CRH Group and its associates and joint ventures (excluding the CR Land		
華潤置地集團) 一 華潤置地集團及其聯營公司	Group) — The CR Land Group and its associates	1,427,966	502,088
與合營企業 與合營企業	and joint ventures	412,737	59,845
		1,840,703	561,933
向關聯方還款(附註(iii)) 一華潤集團及其聯營公司 與合營企業(不包括 華潤置地集團) 一華潤置地集團及其聯營公司 與合營企業	Repayment to related parties (Note (iii)) — The CRH Group and its associates and joint ventures (excluding the CR Land Group) — The CR Land Group and its associates and joint ventures	1,688,666 587,133	307,987 63,089
		2,275,799	371,076
使用權資產添置 一華潤置地集團及其聯營公司	Additions of right-of-use assets — The CR Land Group and its		
與合營企業	associates and joint ventures	62,984	24,552



綜合財務報表附註

NOTES TO THE CONSOLIDATED FINANCIAL STATEMENTS

31. 關聯方交易及結餘(續)

(2) 與關聯方的交易(續)

(a) (續)

附註:

- (i) 於華潤置地投資有限公司(華潤 置地的集團內部現金池實體)的 存款乃無擔保、免息及須於要求 時償還。於二零一九年一月,存 款按年利率0.35%計息。自二零 一九年二月一日至二零二零年 十二月三十一日,存款不計息。
- (ii) 向關聯方貸款乃無擔保及須於要求時償還。於二零一九年一月,向關聯方貸款按年利率1.61%至3.05%計息。自二零一九年二月一日至二零二零年十二月三十一日,向關聯方貸款不計息。
- (iii) 自關聯方貸款乃無擔保及須於一年內或要求時償還。於二零一九年一月,自關聯方貸款按年利率2.80%至3.5%計息。自二零一九年二月一日至二零一九年十二月三十一日,自關聯方貸款不計息。於二零二零年度,本金額人民幣150,000,000元及人民幣74,681,000元分別按年利率4.35%及3.48%計息,而剩餘金額不計息。
- (b) 於珠海華潤銀行股份有限公司 (「華潤銀行」,為本集團的同系 附屬公司)的存款

於二零二零年十二月三十一日,現金及銀行結餘包括本集團存放於華潤銀行的存款人民幣244,435,000元(二零一九年:人民幣411,463,000元)。截至二零二零年十二月三十一日止年度,該等存款產生的總利息收入為人民幣59,000元(二零一九年:人民幣112,000元)。

31. RELATED PARTY TRANSACTIONS AND BALANCES (continued)

(2) TRANSACTIONS WITH RELATED PARTIES (continued)

(a) (continued)

Notes:

- (i) The deposits with China Resources Land Investment Limited, a cash pooling entity within CR Land, are unsecured, interest-bearing and due on demand. In January 2019, the deposits bore an interest rate of 0.35% per annum. From 1 February 2019 to 31 December 2020, the deposits bore no interest.
- (ii) The loans to related parties are unsecured and due on demand. In January 2019, the loans to related parties bore interests from 1.61% to 3.05% per annum. From 1 February 2019 to 31 December 2020, the loans to related parties bore no interest.
- (iii) The loans from related party are unsecured and due within one year or on demand. In January 2019, the loans from related parties bore interests from 2.80% to 3.50% per annum. From 1 February 2019 to 31 December 2019, the loans from related parties bore no interest. During the year of 2020, the principal amounts of RMB150,000,000 and RMB74,681,000 bear interest rates of 4.35% and 3.48% per annum, respectively, and the remaining amounts bore no interest.
- (b) Deposits with Zhuhai China Resources Bank Co., Ltd. ("CR Bank"), a fellow subsidiary of the Group

As at 31 December 2020, cash and bank balances included deposits of RMB244,435,000 (2019: RMB411,463,000) which were made by the Group to CR Bank. The aggregate interest income arising from such deposits amounted to RMB59,000 for the year ended 31 December 2020 (2019: RMB112,000).

31. 關聯方交易及結餘(續)

(2) 與關聯方的交易(續)

- (c) 截至二零二零年六月三十日止六 個月,華潤置地提供辦公空間 3,842平方米,供萬象商業免費 使用。
- (d) 截至二零二零年十二月三十一日 止年度,關聯方代為支付的萬象 商業僱員工資為人民幣 31,398,000元。
- (e) 截至二零二零年十二月三十一日 止年度,萬象商業有權免費使用 華潤置地的部分商標。
- (f) 截至二零二零年十二月三十一日 止年度,本集團有權免費使用華 潤置地開發的部分軟件。

上述服務費及其他交易的價格乃按照 訂約方共同商定的條款釐定。

上述關聯方交易(不包括租賃負債增加) 亦構成聯交所證券上市規則第14A章 界定的關連交易或持續關連交易。

31. RELATED PARTY TRANSACTIONS AND BALANCES (continued)

(2) TRANSACTIONS WITH RELATED PARTIES (continued)

- (c) During the six months ended 30 June 2020, CR Land offered office space of 3,842 square meters for the use by Mixc Commercial for free.
- (d) For the year ended 31 December 2020, the employee salaries of Mixc Commercial amounting to RMB31,398,000 were paid on behalf by related parties.
- (e) For the year ended 31 December 2020, Mixc Commercial was entitled to use some trademarks of CR Land for free.
- (f) For the year ended 31 December 2020, the Group was entitled to use some software developed by CR Land for free.

The prices for the above service fees and other transactions were determined in accordance with the terms mutually agreed by the contracted parties.

The related party transactions listed above excluding addition of lease liabilities also constitute connected transactions or continuing connected transactions as defined in Chapter 14A of the Rules Governing of the Listing of Securities on the Stock Exchange.



31. 關聯方交易及結餘(續)

(3) 與關聯方的結餘

31. RELATED PARTY TRANSACTIONS AND **BALANCES** (continued)

(3) BALANCES WITH RELATED PARTIES

截至十二月三十一日止年度

		2020	2019
		人民幣千元 RMB′000	人民幣千元 RMB'000
應收關聯方款項	Receivables from related parties		
貿易應收款項 一 華潤集團及其聯營公司 與合營企業(不包括	Trade receivables — The CRH Group and its associates and joint ventures (excluding the		
華潤置地集團) 一 華潤置地集團及其聯營公司	CR Land Group) — The CR Land Group and its associates	18,409	18,976
與合營企業	and joint ventures	582,503	412,627
		600,912	431,603
其他應收款項(附註(i)) 一華潤集團及其聯營公司 與合營企業(不包括	Other receivables (Note (i)) — The CRH Group and its associates and joint ventures (excluding the		
華潤置地集團) 一 華潤置地集團及其聯營公司 與合營企業(不包括華潤置	CR Land Group) — The CR Land Group and its associates and joint ventures (excluding China	23,663	367,903
地投資有限公司) 一 應收華潤置地投資有限公司	Resources Land Investment Limited) — Due from China Resources Land	395,489	250,030
款項	Investment Limited	_	1,704,507
		419,152	2,322,440
預付款項 一 華潤集團及其聯營公司 與合營企業(不包括	Prepayments — The CRH Group and its associates and joint ventures (excluding the		
華潤置地集團) - 華潤置地集團及其聯營公司	CR Land Group)	72	113
與合營企業	 The CR Land Group and its associates and joint ventures 	101,049	37,080
		101,121	37,193
就購買物業、廠房及 設備已付按金 一 華潤置地集團及其聯營公司	Deposits paid for purchase of property, plant and equipment — The CR Land Group and its associates		
與合營企業	and joint ventures	82,498	

31. 關聯方交易及結餘(續)

(3) 與關聯方的結餘(續)

31. RELATED PARTY TRANSACTIONS AND BALANCES (continued)

(3) BALANCES WITH RELATED PARTIES (continued)

截至十二月三十一日止年度

		2020	2019
		人民幣千元 RMB'000	人民幣千元 RMB'000
應付關聯方款項	Payables to related parties		
貿易應付款項 一華潤集團及其聯營公司 與合營企業(不包括	Trade payables — The CRH Group and its associates and joint ventures (excluding the CR Land		
華潤置地集團) - 華潤置地集團及其聯營公司	Group)	26,819	4,352
與合營企業	 The CR Land Group and its associates and joint ventures 	92,285	39,659
		119,104	44,011
其他應付款項(附註(ii)) 一華潤集團及其聯營公司 與合營企業(不包括	Other payables (Note (ii)) — The CRH Group and its associates and joint ventures (excluding the CR Land		
華潤置地集團) 華潤置地集團及其聯營公司	Group) — The CR Land Group and its associates	7,567	272,077
與合營企業	and joint ventures	237,903	641,587
一 應付華潤置地股息	— Dividend payable to CR Land Group	_	232,831
		245,470	1,146,495
合同負債 一華潤集團及其聯營公司	Contract liabilities — The CRH Group and its associates and		
與合營企業(不包括 華潤置地集團) 一華潤置地集團及其聯營公司	joint ventures (excluding the CR Land Group) — The CR Land Group and its associates	183	-
與合營企業	and joint ventures	11,030	826
		11,213	826
租賃負債(附註(iii))	Lease liabilities (Note (iii))		•
一 華潤置地集團及其聯營公司 與合營企業	The CR Land Group and its associates and joint ventures	73,875	25,213

綜合財務報表附註

NOTES TO THE CONSOLIDATED FINANCIAL STATEMENTS

31. 關聯方交易及結餘(續)

(3) 與關聯方的結餘(續)

- (i) 應收直接控股公司控制的實體的其他應收款項為無抵押及預期於一年內結算。 於二零二零年十二月三十一日,應收最終控股公司控制的實體的其他應收款項為免息。
- (ii) 應付直接控股公司控制的實體的其他應付款項為無抵押及預期於一年內結算。 於二零二零年十二月三十一日,應付最終控股公司控制的實體的其他應付款項為免息。
- (iii) 年內,租賃付款為人民幣18,308,000 元。於二零二零年十二月三十一日,本 集團與該等租賃合同相關之使用權資產 為人民幣68,045,000元(二零一九年: 人民幣22,478,000元)

32. 按類別劃分的金融工具

各類金融工具於二零二零年及二零一九年末 的賬面值如下:

31. RELATED PARTY TRANSACTIONS AND BALANCES (continued)

(3) BALANCES WITH RELATED PARTIES (continued)

- (i) Other receivables due from entities controlled by the immediate holding company are unsecured and expected to be settled within one year. As at 31 December 2020, the other receivables due from entities controlled by the ultimate holding company were interest-free.
- (ii) Other payables due to entities controlled by the immediate holding company are unsecured and expected to be settled within one year. As at 31 December 2020, the other payables due to entities controlled by the ultimate holding company were interest-free.
- (iii) The lease payment during the year was amount to RMB18,308,000. As at 31 December 2020, the Group's right-of-use assets relating to such rental contracts amounted to RMB68,045,000 (2019: RMB22,478,000).

32. FINANCIAL INSTRUMENTS BY CATEGORY

The carrying amounts of each of the categories of financial instruments as at the end of 2020 and 2019 are as follows:

金融資產 Financial Assets 按攤銷成本計量的金融資產

Financial assets at amortised cost

於十二月三十一日

As at 31 December

		2020	2019
		人民幣千元 RMB'000	人民幣千元 RMB'000
貿易應收款項 列入預付款項、其他應收款項及	Trade receivables Financial assets included in prepayments,	822,240	588,961
其他資產的金融資產	other receivables and other assets	669,972	2,463,180
受限制銀行存款	Restricted bank deposits	366,955	724,268
現金及現金等價物	Cash and cash equivalents	10,312,459	605,489
分類為金融資產的結構性	Fair value gains from structured bank deposits		
銀行存款公允價值收益	classified as financial assets	3,847,810	_
		16,019,436	4,381,898

32. 按類別劃分的金融工具(續)

32. FINANCIAL INSTRUMENTS BY CATEGORY (continued)

金融負債

Financial liabilities

按攤銷成本計量的金融負債

Financial liabilities at amortised cost

於十二月三十一日

As at 31 December

		2020	2019
		人民幣千元 RMB'000	人民幣千元 RMB'000
貿易應付款項 列入其他應付款項及應計費用的 金融負債	Trade payables Financial liabilities included in other payables and accruals	700,378 1,879,932	448,789 2,618,294
租賃負債 計息銀行借貸	Lease liabilities Interest-bearing bank borrowings	1,382,372 521,815	1,304,555 –
		4,484,497	4,371,638

33. 金融工具的公允價值及公允價值 層級

管理層評估認為,現金及現金等價物、列入 預付款項及其他應收款項的金融資產、貿易 應收款項、貿易應付款項與列入其他應付款 項及應計費用的金融負債的公允價值與其賬 面值相若,主要是由於該等工具的到期時間 較短。

本集團財務部(由首席財務官領導)負責釐定 金融工具公允價值計量的政策及程序。於各 報告日期,財務經理分析金融工具價值變 動,並釐定估值使用的主要輸入數據。估值 由首席財務官審閱及批准。

結構性銀行存款,即中國內地銀行發行的理 財產品,其公允價值乃於第2級內採用基於 具有類似條款及風險的工具的市場利率的現 金流量折現估值模式估算。

33. FAIR VALUE AND FAIR VALUE HIERARCHY OF FINANCIAL INSTRUMENTS

Management has assessed that the fair values of cash and cash equivalents, financial assets included in prepayments and other receivables, and trade receivables, trade payables and financial liabilities included in other payables and accruals approximate to their carrying amounts largely due to the short term maturities of these instruments.

The Group's finance department headed by the chief financial officer is responsible for determining the policies and procedures for the fair value measurement of financial instruments. At each reporting date, the finance manager analyses the movements in the values of financial instruments and determines the major inputs applied in the valuation. The valuation is reviewed and approved by the chief financial officer.

The fair values of structured bank deposits, which represent wealth management products issued by banks in Mainland China, have been estimated within Level 2 using a discounted cash flow valuation model based on the market interest rates of instruments with similar terms and risks.

33. 金融工具的公允價值及公允價值 層級(續)

租賃負債的公允價值乃使用條款、信貸風險 及餘下到期時間類似的工具現時可獲得的利 率貼現預期未來現金流量而計算。於二零二 零年及二零一九年十二月三十一日,因本集 團有關計息銀行及其他借款的不履約風險導 致的公允價值變動被評估為並不重大。

34. 金融風險管理目標及政策

本集團的主要金融工具主要包括與本集團業務直接相關的受限制銀行存款、現金及現金等價物、貿易及其他應收款項、貿易及其他應付款項。本集團亦擁有其他金融資產及負債,如租賃負債、應付關聯方款項及應收關聯方款項。該等金融工具的主要目的是為本集團的業務籌集資金。

本集團金融工具引致的主要風險為利率風險、外幣風險、信貸風險及流動資金風險。 通常,本集團於風險管理中採用保守策略。 為將本集團的該等風險降至最低,本集團並 無為對沖目的而使用任何衍生工具及其他工 具。本集團並無為交易目的持有或發行衍生 金融工具。董事會審閱及同意管理各項該等 風險的政策,相關政策概述如下:

33. FAIR VALUE AND FAIR VALUE HIERARCHY OF FINANCIAL INSTRUMENTS (continued)

The fair values of lease liabilities have been calculated by discounting the expected future cash flows using rates currently available for instruments with similar terms, credit risk and remaining maturities. The changes in fair value as a result of the Group's own non-performance risk for interest-bearing bank and other borrowings as at 31 December 2020 and 2019 were assessed to be insignificant.

34. FINANCIAL RISK MANAGEMENT OBJECTIVES AND POLICIES

The Group's principal financial instruments mainly include restricted bank deposits, cash and cash equivalents, trade and other receivables, trade and other payables, which arise directly from its operations. The Group has other financial assets and liabilities such as lease liabilities, amounts due to related parties and amounts due from related parties. The main purpose of these financial instruments is to raise finance for the Group's operations.

The main risks arising from the Group's financial instruments are interest rate risk, foreign currency risk, credit risk and liquidity risk. Generally, the Group introduces conservative strategies on its risk management. To keep the Group's exposure to these risks to a minimum, the Group has not used any derivatives and other instruments for hedging purposes. The Group does not hold or issue derivative financial instruments for trading purposes. The board of directors reviews and agrees policies for managing each of these risks and they are summarised below:

34. 金融風險管理目標及政策(續)

利率風險

本集團面臨的利率風險主要與本集團的借款 有關。本集團借款之利率及還款條款於財務 報表附註26披露。本集團的政策乃為其借 款取得最優惠的利率。

本集團持續評估其面臨的利率風險,以釐定 是否需要對沖可能出現的潛在利率風險。

於二零二零年十二月三十一日,倘所有其他變量不變,利率上調/下調50個基點,則本集團於截至二零二零年十二月三十一日止年度的除税前溢利將減少/增加人民幣2,609,000元(二零一九年:零)。

外幣風險

本集團面臨交易貨幣風險。該等風險來自營 運單位以功能貨幣以外的貨幣進行買賣。

下表列示在所有其他變量不變之情況下,於 各年末,本集團除稅前溢利對港元及美元匯 率可能出現之合理變動之敏感度。

34. FINANCIAL RISK MANAGEMENT OBJECTIVES AND POLICIES (continued) INTEREST RATE RISK

The Group's exposure to interest rate risk relates primarily to the Group's borrowings. The interest rates and terms of repayment of the Group's borrowings are disclosed in note 26 to the financial statements. The Group's policy is to obtain the most favourable interest rates available for its borrowings.

The Group constantly assesses the interest rate risk it encounters to decide whether it is required to hedge against the possible interest rate risk that may arise.

As at 31 December 2020, if interest rates had been 50 basis points higher/lower with all other variables held constant, the Group's profit before tax for the year ended 31 December 2020 would have been RMB2,609,000 lower/higher (2019: Nil).

FOREIGN CURRENCY RISK

The Group has transactional currency exposures. Such exposures arise from sales or purchases by operating units in currencies other than the units' functional currencies.

The following table demonstrates the Group's sensitivity at the end of each year to a reasonably possible change in the HK\$ and US\$ exchange rate, with all other variables held constant, of the Group's profit before tax.

		港元/美元匯率 上升/(下跌)	除税前溢利 增加/(減少)
		Increase/ (decrease) in HK\$/US\$ rate	
		% %	人民幣千元 RMB'000
二零二零年十二月三十一日 倘人民幣兑港元貶值 倘人民幣兑港元升值 倘人民幣兑美元貶值 倘人民幣兑美元升值	31 December 2020 If RMB weakens against HK\$ If RMB strengthens against HK\$ If RMB weakens against US\$ If RMB strengthens against US\$	5 (5) 5 (5)	7
二零一九年十二月三十一日 倘人民幣兑港元貶值 倘人民幣兑港元升值 倘人民幣兑美元貶值 倘人民幣兑美元升值	31 December 2019 If RMB weakens against HK\$ If RMB strengthens against HK\$ If RMB weakens against US\$ If RMB strengthens against US\$	-	

34. 金融風險管理目標及政策(續)

信貸風險

本集團就其貿易應收款項及其他應收款項、 現金及現金等價物及受限制銀行存款面臨信 貸風險。

本集團預期並無與現金及現金等價物以及受限制銀行存款相關的重大信貸風險,因為有關款項主要存放於國有銀行及其他大中型上市銀行。管理層預期將不會因該等交易對手不履約而蒙受任何重大損失。

本集團預期與貿易應收款項及應收關聯方的 其他應收款項有關的信貸風險較低,因為關 聯方有足夠的能力於短期內履行合同現金流 量義務。

本集團僅與公認且信譽良好的第三方進行交易。信貸風險集中根據按客戶/交易對手的分析進行管理。由於本集團的貿易應收款項及其他應收款項的客戶基礎廣泛分散,因此本集團內部的信貸集中風險並不重大。此外,本集團持續監控應收款項結餘。

34. FINANCIAL RISK MANAGEMENT OBJECTIVES AND POLICIES (continued) CREDIT RISK

The Group is exposed to credit risk in relation to its trade receivables and other receivables, cash and cash equivalents and restricted bank deposits.

The Group expects that there is no significant credit risk associated with cash and cash equivalents and restricted bank deposits since they are substantially deposited at state-owned banks and other medium or large-sized listed banks. Management does not expect that there will be any significant losses from non-performance by these counterparties.

The Group expects that the credit risk associated with trade receivables and other receivables due from related parties to be low, since the related parties have strong capacity to meet contractual cash flow obligations in the near term.

The Group trades only with recognised and credit worthy third parties. Concentrations of credit risk are managed by analysis by customer/counterparty. There are no significant concentrations of credit risk within the Group as the customer bases of the Group's trade receivables and other receivables are widely dispersed. In addition, receivable balances are monitored on an ongoing basis.

34. 金融風險管理目標及政策(續)

信貸風險(續)

於二零二零年及二零一九年十二月三十一日 的最高風險及年末所處階段

下表列示於二零二零年及二零一九年十二月 三十一日基於本集團信貸政策的信貸質素及 最高信貸風險(主要基於逾期資料,除非無 需過多成本或努力即可獲得其他資料)以及 年末所處階段分類。所呈列的金額為金融資 產的賬面總值。

34. FINANCIAL RISK MANAGEMENT OBJECTIVES AND POLICIES (continued)

CREDIT RISK (continued)

Maximum Exposure and Year-End Staging as at 31 December 2020 and 2019

The tables below show the credit quality and the maximum exposure to credit risk based on the Group's credit policy, which is mainly based on past due information unless other information is available without undue cost or effort, and year-end staging classification as at 31 December 2020 and 2019. The amounts presented are gross carrying amounts for financial assets.

	於二零二零年 十二月三十一日 As at 31 December 2020	十二個月預期 信貸虧損 12-month ECLs	整個存續期預期信貸虧損 Lifetime ECLs			
		第一階段	第二階段	第三階段	簡易法 Simplified	總計
		Stage 1	Stage 2	Stage 3	approach	Total
		人民幣千元	人民幣千元	人民幣千元	人民幣千元	人民幣千元
		RMB'000	RMB'000	RMB'000	RMB'000	RMB'000
貿易應收款項* 列入預付款項、 其他應收款項及 其他資產的 金融資產	Trade receivables* Financial assets included in prepayments, other receivables and other assets	-	-	-	822,240	822,240
一正常**	— Normal**	669,972	_	_	_	669,972
受限制銀行存款 一 尚未逾期 現金及現金 等價物	Restricted bank deposits — Not yet past due Cash and cash equivalents	366,955	-	-	-	366,955
一尚未逾期	— Not yet past due	10,312,459	_	_	_	10,312,459
		11,349,386	_	_	822,240	12,171,626

綜合財務報表附註

NOTES TO THE CONSOLIDATED FINANCIAL STATEMENTS

34. 金融風險管理目標及政策(續)

信貸風險(續)

於二零二零年及二零一九年十二月三十一日 的最高風險及年末所處階段(續)

34. FINANCIAL RISK MANAGEMENT OBJECTIVES AND POLICIES (continued)

CREDIT RISK (continued)

Maximum Exposure and Year-End Staging as at 31 December 2020 and 2019 (continued)

	於二零一九年 十二月三十一日 As at 31 December 2019	十二個月預期 信貸虧損 12-month ECLs	虧損 整個存續期預期信貸虧損 onth			
		第一階段	第二階段	第三階段	簡易法 Simplified	總計
		Stage 1	Stage 2	Stage 3	approach	Total
		人民幣千元	人民幣千元	人民幣千元	人民幣千元	人民幣千元
		RMB'000	RMB'000	RMB'000	RMB'000	RMB'000
貿易應收款項* 列入預付款項、 其他應收款項及 其他資產的 金融資產	Trade receivables* Financial assets included in prepayments, other receivables and other assets	-	-	-	588,961	588,961
一正常**	— Normal**	2,463,180	_	_	_	2,463,180
受限制銀行存款 現金及現金等價物	Restricted bank deposits Cash and cash equivalents	724,268	-	-	-	724,268
一尚未逾期	— Not yet past due	605,489	_	_	_	605,489
		3,792,937	-	-	588,961	4,381,898

- * 就本集團應用簡易法進行減值的貿易應收款項 而言·基於撥備矩陣的資料披露於財務報表附 註20。
- ** 列入預付款項、其他應收款項及其他資產的金融資產的信貸質素在並無逾期且並無資料顯示有關金融資產的信貸風險自初始確認起已大幅增加時被視為「正常」。否則,金融資產的信貸質素被視為「可疑」。
- For trade receivables to which the Group applies the simplified approach for impairment, information based on the provision matrix is disclosed in note 20 to the financial statements.
- ** The credit quality of the financial assets included in prepayments, other receivables and other assets is considered to be "normal" when they are not past due and there is no information indicating that the financial assets had a significant increase in credit risk since initial recognition. Otherwise, the credit quality of the financial assets is considered to be "doubtful".

34. 金融風險管理目標及政策(續)

流動資金風險

本集團內各經營實體負責自身現金管理,包括現金盈餘的短期投資及籌措貸款以應付預期現金需求;惟如借款超出預定授權金額,則須獲得管理層及董事批准後,方可進行。

本集團的政策是定期監察流動資金需要及其 是否已遵守借貸契諾的規定,確保其維持充 裕的現金儲備及從主要金融機構取得足夠的 承諾信貸融資,以應付其短期及較長期間的 流動資金需求。

下表列示於各年末本集團非衍生金融負債的 餘下合同到期時間,基於合同未貼現現金流量(包括使用合同利率或(如為浮動利率)基 於報告期末的現行利率計算的利息付款)及 本集團可能被要求支付的最早日期。

34. FINANCIAL RISK MANAGEMENT OBJECTIVES AND POLICIES (continued) LIQUIDITY RISK

Individual operating entities within the Group are responsible for their own cash management, including the short-term investment of cash surpluses and the raising of loans to cover expected cash demands, subject to approval by management and directors when the borrowings exceed certain predetermined levels of authority.

The Group's policy is to regularly monitor its liquidity requirements and its compliance with lending covenants to ensure that it maintains sufficient reserves of cash and adequate committed lines of funding from major financial institutions to meet its liquidity requirements in the short and longer terms.

The following tables show the remaining contractual maturities at the end of each year of the Group's non-derivative financial liabilities, based on contractual undiscounted cash flows (including interest payments computed using contractual rates or, if floating, based on rates current at the end of the reporting period) and the earliest date the Group can be required to pay.



34. 金融風險管理目標及政策(續)

34. FINANCIAL RISK MANAGEMENT OBJECTIVES AND POLICIES (continued)

流動資金風險(續)

LIQUIDITY RISK (continued)

		1 年內或				
		按要求	1至2年	2至5年	5年以上	總計
		Within				
		1 year or	1 to	2 to	Over	
		on demand	2 years	5 years	5 years	Total
		人民幣千元	人民幣千元	人民幣千元	人民幣千元	人民幣千元
		RMB'000	RMB'000	RMB'000	RMB'000	RMB'000
二零二零年	31 December 2020					
十二月三十一日	31 December 2020					
, ,,,						
計息銀行借款	Interest-bearing bank					
	borrowings	534,042	_	_	-	534,042
租賃負債	Lease liabilities	128,864	115,623	282,150	1,710,803	2,237,440
貿易應付款項 列入其他應付款項及	Trade payables Financial liabilities included in	700,378	_	_	_	700,378
例八兵他應刊 款 項 及 應計費用的金融負債	other payables and accruals	1,879,932	_	_	_	1,879,932
心们只用的业品只换	other payables and decidals		445.600		4 = 40 000	
		3,243,216	115,623	282,150	1,710,803	5,351,792
		1年內或				
		按要求	1至2年	2至5年	5年以上	總計
		Within	1 ± 2	2王3	31%1	/MCV H I
		1 Year or	1 to	2 to	Over	
		on demand	2 years	5 years	5 years	Total
		人民幣千元	人民幣千元	人民幣千元	人民幣千元	人民幣千元
		RMB'000	RMB'000	RMB'000	RMB'000	RMB'000
二零一九年	31 December 2019					
十二月三十一日						
租賃負債	Lease liabilities	86,068	86,693	267,659	1,791,152	2,231,572
貿易應付款項	Trade payables	448,789	_	_	_	448,789
列入其他應付款項及	Financial liabilities included in					
應計費用的金融負債	other payables and accruals	2,618,294	_	_		2,618,294
		3,153,151	86,693	267,659	1,791,152	5,298,655

34. 金融風險管理目標及政策(續)

資本管理

本集團管理其資本,以確保本集團內實體有能力進行持續經營,並透過優化債務與權益 平衡為股東帶來最大回報。

本公司董事持續檢討負債與資產比率(為總負債除以總資產),計及資本成本及與各類資本相關的風險。本集團將透過籌集新債務及贖回現有債務而平衡整體資本架構,並管理負債與資產比率。本集團的整體策略於年內維持不變。

於二零二零年及二零一九年末的負債與資產 比率如下:

34. FINANCIAL RISK MANAGEMENT OBJECTIVES AND POLICIES (continued) CAPITAL MANAGEMENT

The Group manages its capital to ensure that entities in the Group will be able to continue as a going concern while maximising the return to shareholders through the optimisation of the debt and equity balance.

The directors of the Company review the liability-to-asset ratio, which is total liabilities divided by total assets, on a continuous basis, taking into account the cost of capital and the risks associated with each class of capital. The Group will balance its overall capital structure through the raising of new debts as well as the redemption of the existing debts, and manage the liability to asset ratio. The Group's overall strategy remained unchanged during the year.

The liability-to-asset ratios at the end of 2020 and 2019 are as follows:

於十二月三十一日 As at 31 December

		2020	2019
		人民幣千元 RMB'000	
總資產	Total assets	19,075,954	7,101,278
總負債	Total liabilities	6,612,922	6,069,694
負債與資產比率	Liability-to-asset ratio	34.7%	85.5%



35. 本公司財務狀況表

35. STATEMENTS OF FINANCIAL POSITION OF THE COMPANY

有關本公司報告期末財務狀況表之資料如下:

Information about the statement of financial position of the Company at the end of the reporting period is as follows:

於十二月三十一日 As at 31 December

		2020	2019
		人民幣千元	人民幣千元
		RMB'000	RMB'000
非流動資產	NON-CURRENT ASSET		
於附屬公司的投資	Investment in a subsidiary	158	87
非流動資產總值	Total non-current asset	158	87
流動資產	CURRENT ASSETS		
現金及現金等價物	Cash and cash equivalents	7,881,538	-
預付款項、按金及	Prepayments, deposits and other		
其他應收款項	receivables	4,423,665	144,855
流動資產總值	Total current assets	12,305,203	144,855
流動負債	CURRENT LIABILITIES		
其他應付款項及應計費用	Other payables and accruals	161,138	144,884
短期貸款	Short-term loans	521,815	-
流動負債總額	Total current liabilities	682,953	144,884
流動資產/(負債)淨額	NET CURRENT ASSETS/(LIABILITIES)	11,622,250	(29)
		11,022,230	(23)
總資產減流動負債	TOTAL ASSETS LESS	44 522 400	F.0
	CURRENT LIABILITIES	11,622,408	58
淨資產	NET ASSETS	11,622,408	58
權益	EQUITY		
股本	Share capital	152	88
其他儲備(附註)	Other reserves (note)	11,622,256	(30)
權益總額	Total equity	11,622,408	58

35. 本公司財務狀況表(續)

35. STATEMENTS OF FINANCIAL POSITION OF THE COMPANY (continued)

附註:

Note:

本公司之儲備概要如下:

A summary of the Company's reserves is as follows:

		股份溢價 Share premium	留存收益 Retained profits	總計 Total
		人民幣千元 RMB'000	人民幣千元 RMB'000	人民幣千元 RMB'000
於二零一九年一月一日	At 1 January 2019	-	(30)	(30)
年內溢利	Profit for the year	-	-	-
於二零一九年 十二月三十一日及	At 31 December 2019 and 1 January 2020		(20)	(20)
二零二零年一月一日			(30)	(30)
年內溢利	Profit for the year		416,658	416,658
年內全面收入總額 發行股份	Total comprehensive income for the year Issuance of shares	- 11,857,187	416,658	416,658 11,857,187
股份發行成本	Share issuance costs	(216,770)	-	(216,770)
資本化發行股份 附屬公司向當時 股東宣派的股息	Capitalisation issue of shares Dividends declared by the subsidiaries to the then	(23)	-	(23)
	shareholders		(434,766)	(434,766)
於二零二零年 十二月三十一日	At 31 December 2020	11,640,394	(18,138)	11,622,256

36. 批准財務報表

36. APPROVAL OF THE FINANCIAL STATEMENTS

財務報表已於二零二一年三月二十九日獲董 事會批准及授權刊發。 The financial statements were approved and authorised for issue by the board of directors on 29 March 2021.



財務概要 FINANCIAL SUMMARY

綜合業績	Consolidated results	2020	2019	2018	2017
		人民幣千元	人民幣千元	人民幣千元	人民幣千元
		RMB'000	RMB'000	RMB'000	RMB'000
收益	Revenue	6,778,911	5,868,103	4,431,727	3,129,425
除税前溢利	Profit before tax	1,134,926	496,508	571,965	516,162
所得税開支	Income tax expenses	(317,216)	(131,580)	(149,047)	(127,819)
年內溢利	Profit for the year	817,710	364,928	422,918	388,343
以下人士應佔	Attributable to:				
母公司擁有人	Owners of the parent	817,710	364,928	422,918	388,343
綜合財務狀況	Consolidated financial position	2020	2019	2018	2017
		人民幣千元	人民幣千元	人民幣千元	人民幣千元
		RMB'000	RMB'000	RMB'000	RMB'000
非流動資產	Non-current assets	2,744,185	2,478,121	2,381,662	1,915,295
流動資產	Current assets	16,331,769	4,623,157	3,359,952	1,965,494
流動負債	Current liabilities	5,055,330	4,637,347	3,685,102	2,250,436
流動資產/(負債)淨額	Net current assets/(liabilities)	11,276,439	(14,190)	(325,150)	(284,942)
總資產減流動負債	Total assets less current liabilities	14,020,624	2,463,931	2,056,512	1,630,353
非流動負債	Non-current liabilities	1,557,592	1,432,347	1,389,856	1,315,895
資產淨值	Net assets	12,463,032	1,031,584	666,656	314,458
權益	Equity				
母公司擁有人應佔權益	Equity attributable to owners of the parent				
股本	Share capital	152	88	88	88
儲備	Reserve	12,462,880	1,031,496	666,568	314,370
權益總額	Total equity	12,463,032	1,031,584	666,656	314,458

華潤萬象生活有限公司 China Resources Mixc Lifestyle Services Limited

此年報以環保紙張印製

This annual report is printed on environmental friendly paper