

### 泸州银行股份有限公司\*

Luzhou Bank Co., Ltd.\*

(於中華人民共和國註冊成立的股份有限公司) (A joint stock company incorporated in the People's Republic of China with limited liability) 股份代號: 1983 Stock Code: 1983



ANNUAL REPORT 2022 年度報告

\* 泸州银行股份有限公司並非香港法例第155章《銀行業條例》所指認可機構,不受香港金融管理局的監督,亦不獲授權在香港經營銀行/接受存款業務。

<sup>\*</sup> Luzhou Bank Co., Ltd. is not an authorised institution within the meaning of the Banking Ordinance (Chapter 155 of the Laws of Hong Kong), not subject to the supervision of the Hong Kong Monetary Authority, and not authorised to carry on banking/deposit-taking business in Hong Kong.

# Contents

Corporate Overview	2
Accounting Data and Financial Indicators Summary	5
Chairman's Statement	7
President's Statement	9
Management Discussion and Analysis	11
Changes in Share Capital and Information on Shareholders	53
Directors, Supervisors, Senior Management and Employees	60
Corporate Governance Report	87
Directors' Report	129
Report of the Board of Supervisors	137
Important Events	140
Independent Auditor's Report	141
Statement of Comprehensive Income	147
Statement of Financial Position	148
Statement of Changes in Equity	149
Statement of Cash Flows	150
Notes to the Financial Statements	152
Unaudited Supplementary Financial Information	275
Definitions	277

# **Corporate Overview**

### I. CORPORATE PROFILE

- (I) Legal Names
  - Legal Chinese name: 泸州银行股份有限公司 (Abbreviation in Chinese: 泸州银行)
  - 2. Legal English name: LUZHOU BANK CO., LTD. (Abbreviation in English: LUZHOU BANK)
- (II) Registered Capital: RMB2,717,752,062
- (III) Legal Representative: Mr. YOU Jiang
- (IV) Authorized Representatives: Mr. LIU Shirong, Ms. SO Shuk Yi Betty
- (V) Company Secretary: Ms. SO Shuk Yi Betty
- (VI) Listing Exchange of H Shares: The Stock Exchange of Hong Kong Limited
- (VII) Abbreviated Stock Name and Stock Code: LUZHOU BANK (1983.HK)
- (VIII) Registered Address: Building 1, No. 18, Section 3, Jiucheng Avenue, Jiangyang District, Luzhou City, Sichuan Province, the PRC
- (IX) Principal Place of Business in Hong Kong: 40th Floor, Dah Sing Financial Centre, No. 248 Queen's Road East, Wanchai, Hong Kong
- (X) Contact Address: Building 1, No. 18 Section 3 Jiucheng Avenue, Jiangyang District, Luzhou City, Sichuan Province, the PRC Post Code: 646000 Website: <u>www.lzccb.cn</u>
- (XI) Address for Inspection of this Annual Report: Office of the Board of Directors of the Bank
- (XII) Auditor International: *PricewaterhouseCoopers* Address: 22/F, Prince's Building, Central, Hong Kong

Domestic: *PricewaterhouseCoopers Zhong Tian LLP (Special General Partnership)* Address: 11/F, PricewaterhouseCoopers Center, 2 Corporate Avenue, 202 Hu Bin Road, Huangpu District, Shanghai, PRC

## **Corporate Overview**

- (XIII) PRC Legal Advisor: JunHe LLP, Shanghai Office
- (XIV) Hong Kong Legal Advisor: Clifford Chance
- (XV) H Share Registrar and Transfer Office: Computershare Hong Kong Investor Services Limited
- (XVI)) Registration Date: September 15, 1997
- (XVII) Registration Authority: Luzhou City Administration for Market Regulation in Sichuan Province, the PRC
- (XVIII) Unified Social Credit Code: 91510500708926271U
- (XIX) Financial License Institution Number: B0210H251050001
- (XX) Customer Service and Complaints Hotline: 0830-96830
- (XXI) Tel: 0830-2362606
- (XXII) Fax: 0830-3100625
- (XXIII) E-mail: ir@lzccb.cn

### **II. CORPORATE INFORMATION**

Headquartered in Luzhou City, the PRC, Luzhou Bank was established on September 15, 1997 as approved by the PBoC. The Bank has Chengdu Branch, Meishan Branch and Suining Branch, with a total of 36 operating outlets established. As at the end of the Reporting Period, our total assets amounted to RMB148,630 million; our total customer loans amounted to RMB83,181 million, and our total customer deposits amounted to RMB109,446 million.

Our H shares have been listed on the main board of Hong Kong Stock Exchange on December 17, 2018 (stock code: 1983).

## **Corporate Overview**

### III. MAJOR HONORS ACHIEVED IN 2022

"2021 Mobile Payment User Development Award (2021年度移動支付用戶發展獎)" granted by Sichuan Branch of China UnionPay;

"Leading Employer for Talented Employees (人才工作先進單位)" awarded by the Talent Work Leading Team of Luzhou CPC Committee (中共瀘州市委人才工作領導小組);

"2019-2020 Best Financial Inclusion Award (2019-2020年度最佳普惠金融獎)" granted by Sichuan Banking Association (四川省銀行業協會);

"2021 Advanced Unit of Credit Extension (Inclusive Small and Micro) (2021年信貸投向(普惠小微)先進單 位)" awarded by the Luzhou Financial Work Leading Group (瀘州市金融工作領導小組);

"Outstanding Contribution Award for Social Poverty Alleviation (社會扶貧突出貢獻獎)" granted by Sichuan Poverty Alleviation Foundation;

"Inclusive Finance Pioneer Bank of 2022 (2022年度普惠金融先鋒銀行)" awarded in the 20th China's Financial Annual Champion Awards Selection;

Awarded the "Best Multiple Innovation Award of Mobile Banking (手機銀行最佳多元創新獎)" in the "2022 Digital Finance Innovation Release Week and the 18th Publicity Year Annual Ceremony (2022數字金 融創新發佈周暨第十八屆宣傳年年度盛典)" organized by China Financial Certification Authority (CFCA), Digital Finance Joint Publicity Year, and www.cebnet.com.cn.

Won the "2022 'Excellent Cooperation Award' of City Commercial Bank Clearing Co., Ltd. (2022年度城 銀清算服務有限責任公司"優秀合作獎")" awarded by City Commercial Banks Clearing Co., Ltd. (城銀清算 服務有限責任公司);

Won the "2022 Mobile Payment Technology Standard Construction Award (2022年移動支付技術標準建 設獎)" awarded by China UnionPay Sichuan Branch.

# Accounting Data and Financial Indicators Summary

					Un	nit: RMB'000
			Year-on-year			
Item	2022	2021	change	2020	2019	2018
Operating results			change (%)			
Net interest income	3,258,171	2,938,204	10.89	2,756,442	2,718,125	1,772,398
Net fee and commission income	94,051	57,420	63.79	5,085	5.085	1,868
Operating income	3,901,997	3,776,319	3.33	3,154,720	2,806,631	1,934,088
Operating expenses	(1,575,183)	(1,507,790)	4.47	(1,176,666)	(1,036,331)	(686,928)
Expected credit losses/other		( ) ) )		( ) - , ,	( ) /	(
impairment losses	(1,315,882)	(1,337,972)	(1.65)	(1,242,241)	(944,739)	(396,810)
Profit before income tax	1,014,482	934,306	8.58	740,250	829,648	853,990
Net profit	807,529	734,257	9.98	576,074	633,912	658,307
Net profit attributable to						
shareholders of the Bank	807,529	734,257	9.98	576,074	633,912	658,307
Per share (RMB)			change			
Net assets per share attributable to			-			
our shareholders (1)	3.13	2.95	0.18	3.20	3.04	2.92
Basic earnings per share (2)	0.26	0.24	0.02	0.21	0.28	0.40
Diluted earnings per share	0.26	0.24	0.02	0.21	0.28	0.40

			Year-on-year			
Item	2022	2021	change	2020	2019	2018
Scale indicators (RMB'000)			change (%)			
Total assets	148,629,827	134,510,128	10.50	118,886,259	91,680,621	82,549,815
Of which: net customer loans (3)	79,999,395	72,236,192	10.75	57,585,311	43,298,734	30,486,354
Total liabilities	138,434,211	124,807,971	10.92	109,937,310	84,791,112	76,183,029
Of which: customer deposits	109,445,657	94,768,521	15.49	85,223,104	61,436,960	52,385,604
Share capital	2,717,752	2,717,752	-	2,264,793	2,264,793	2,182,933
Equity attributable to our						
shareholders of the Bank	10,195,616	9,702,157	5.09	8,948,949	6,889,509	6,366,786
Total equity	10,195,616	9,702,157	5.09	8,948,949	6,889,509	6,366,786
Profitability indicators (%)			change			
Return on average total assets (4)	0.57	0.58	(0.01)	0.55	0.73	0.86
Return on average equity (5)	8.13	7.89	0.24	7.11	9.47	14.66
Net interest spread (6)	2.51	2.59	(0.08)	2.75	2.85	2.43
Net interest margin (7)	2.46	2.49	(0.03)	2.78	3.08	2.53
Net fee and commission income to						
operating income <sup>(8)</sup>	2.41	1.52	0.89	0.16	0.18	0.10
Cost-to-income ratio (9)	38.87	38.59	0.28	36.09	35.95	34.54
Asset quality indicators (%)			change			
NPL ratio	1.53	1.42	0.11	1.83	0.94	0.80
Allowance coverage ratio	256.93	262.49	(5.56)	187.43	349.78	319.36
Allowance to gross loan ratio	3.93	3.72	0.21	3.43	3.28	2.54

# Accounting Data and Financial Indicators Summary

		١	Year-on-year			
Item	2022	2021	change	2020	2019	2018
Capital adequacy indicators (%)			change			
Core tier-one capital adequacy ratio (10)	8.10	8.05	0.05	8.11	9.31	10.69
Tier-one capital adequacy ratio (10)	9.72	9.75	(0.03)	10.01	9.31	10.69
Capital adequacy ratio (10)	13.01	13.36	(0.35)	13.87	12.09	13.29
Other indicators (%)			change			
Liquidity ratio	73.47	87.79	(14.32)	83.02	83.72	73.40

Notes:

- (1) Net assets per share attributable to our shareholders = (equity attributable to our shareholders other equity instruments)/the number of ordinary shares at the end of the period.
- (2) Basic earnings per share are calculated by dividing the net profit for the year/period attributable to our shareholders by the weighted average number of ordinary shares during the period.
- (3) Net customer loans = total customer loans impairment allowance on customer loans.
- (4) Return on average total assets = net profit/the average balance of total assets at the beginning and the end of the period.
- (5) Return on average equity = net profit attributable to our shareholders of ordinary shares/the weighted average balance of equity attributable to our shareholders of ordinary shares at the beginning and the end of the period.
- (6) Net interest spread = the average yield on interest-earning assets the average cost of interest-bearing liabilities.
- (7) Net interest margin = net interest income/the average balance of interest-earning assets.
- (8) Net fee and commission income to operating income = net fee and commission income/operating income.
- (9) Cost-to-income ratio = (operating expenses tax and surcharges)/operating income.
- (10) The capital adequacy ratio related indicators in the above table were calculated in accordance with the Capital Administrative Measures for Commercial Banks (Provisional) (《商業銀行資本管理辦法(試行)》) and other relevant regulatory requirements.

# **Chairman's Statement**

In 2022, the management and all officers and employees rallied around to calmly cope with the impacts of resurgent COVID-19 cases, high temperature and drought, restricted electricity and production and many other factors, under the leadership of our Board of Directors who had tremendous support from shareholders. We led the way against the pressure and managed to mitigate the adverse impacts to maintain the Bank's robust and sound development trend across the board.

In 2022, we proactively adjusted our development strategies. Taking the initiative to tap into the changes in economic and financial dynamics, we changed our business philosophy and enhanced the scientificity, reasonability and feasibility of our strategic planning from top to bottom. After considering our own actual and external conditions, we placed more emphasis on pursuing higher development quality and efficiency and steadily advanced the thorough transformation of businesses. With a proper growth in scale, the Bank continued to improve its business structure, retained stable profitability, and realized a coordinated development of efficiency, quality and scale through relentless efforts.



In 2022, we continually enhanced the corporate governance. We ramped up efforts to build up the board team by introducing two independent non-executive directors; the Board operated in a standard and efficient manner and diligently performed their duties. Moreover, we reinforced management team building by recruiting three vice presidents through market-based selection to further optimize the team structure. The election of the Party committee, the Board of Directors, the Board of Supervisors and the senior management was completed smoothly; the responsibilities of each governance body remained delineated with a steady hierarchy. To enhance capital management, we completed the issuance of tier 2 capital bonds worth RMB0.8 billion, thereby further improving our capability of mobilizing capital to hedge against risks. As of the end of 2022, we had a capital adequacy ratio of 13.01%, a tier-one capital adequacy ratio of 9.72% and a core tier-one capital adequacy ratio of 8.10%.

In 2022, we applied ourselves to consolidate our developmental basis. Consistently fortifying the human resource management reform, we propelled to fully implement the new cadres and talents management system which impressed the employees, and thus further boosted the staff's morale. We adopted a mechanism to normalize the long-term construction of systems, with 53 systems established and revised, which has improved the practicality and operability of the rules and regulations on all fronts. Our technology construction was also strengthened by cutting-edge technologies exploring, with the refitting of core business system project awarded the "Outstanding Contribution to Digital Transformation Award" issued by the Financial Computerizing magazine.

## **Chairman's Statement**

In 2022, we achieved an overall improvement in service quality and efficiency. We remained true to our original aspiration and took strenuous action to serve as an important financial force to the construction of local economy. As of the end of 2022, the balance of loans to Luzhou accounted for 65.13% of the Bank's total loans and 17.5% of total loans to Luzhou city as a whole. Our paid taxes amounted to RMB887 million in 2022, representing a yearon-year increase of 8.38%, which ranked us No.1 taxpayer amongst the financial industry players of Luzhou for the fifth consecutive year. We have been an active participant in the construction of Chengdu-Chongqing Double-City Economic Circle. Suining branch, together with another three sub-branches in Chengdu, started business successively; the sub-branch located in the integrated development demonstration zone of Luzhou, Yongchuan and Jiangjin will go into operation soon. As a result, our financial service capabilities were further bolstered. In response to the policy of reducing fees and giving more to the real economy, we expanded the scope of reducing and waiving fees for payments and settlement, with 67 items subject to fee reduction and waiver in total, thus achieving zero-expense payments and settlement.

Focusing on self-development, we will press ahead with determination. In the new development stage, the Board of Directors, together with the management and all officers and employees of the Bank, will proceed to earnestly render the financial services for China's bigger picture and the Chinese people, uphold the underlying principle of pursuing progress while ensuring stability, and strive to promote the high-quality development of the Bank with concerted efforts and determination.

18 iz

Chairman YOU Jiang

# **President's Statement**

In 2022, following the fair leadership of the Board of Directors, our management united and led the cadres and employees of the Bank to forge ahead through cohesion, firmly responded to risks and challenges, and grasped various opportunities to promote stable and orderly operation and management.

In 2022, our operating capabilities were steadily improved. Aiming for the strategic objectives set by the Board of Directors, we did our utmost to promote the balanced, coordinated and sustainable development of various business indicators, securing a steady growth in the scale of assets and liabilities and maintaining relatively stable profits. As of the end of 2022, our total assets amounted to RMB148,630 million, representing a year-on-year increase of 10.50%; our total deposits reached RMB109,446 million, representing a year-on-year increase of 15.49%; our total loans reached RMB83,181 million, representing a year-on-year increase of 11.10%; throughout 2022, our operating income tallied RMB3,902 million, representing a year-onyear increase of 3.33%; our net profit amounted to RMB808 million, representing a year-on-year increase of 9.98%. The growth rates of the business indicators stood at a relatively higher level among national urban commercial banks.

In 2022, our business transformation was steadily advanced. By grasping the direction of high-quality development, we made every effort to improve the quality and efficiency of various businesses. Leveraging on continuous optimization of the liability structure and strengthening the control of liability costs, our cost rate of interest-bearing liability decreased by 16 BP year-on-year, and the proportion of saving deposits increased by 2.1 percentage points. We also strengthened the synergy and interaction of various business segments and lines, and continuously consolidated the customer bases. The number of corporate and personal customers reached 1.29 million, representing an increase of 140,000 as compared to the beginning of the year, of which acquiring customers increased by 343% yearon-year. The scale of customers continued to expand, and the structure of customers was further optimized. The foreign exchange business continued to expand, with an annual settlement volume of US\$331 million.

In 2022, our risk prevention and control experienced an overall enhancement. Adhering to the philosophy of prudent risk management, robust business development strategies and compliant measures for operations and management, we constantly improved our subjective initiative, foresight and prospective study in risk management, which resulted in a sounder comprehensive risk management system and the stable asset quality of the Bank overall, and further enhancing our ability to offset risks. As of the end of 2022, the non-performing loan ratio was 1.53%, representing a year-on-year increase of 0.11 percentage point and 0.32 percentage point lower than the national average for urban commercial banks; the provision coverage ratio was 256.93%, representing a year-on-year decrease of 5.56 percentage points.

In 2022, our internal management proved competent and effective. Impelling the high-quality building of our talent team in an all-round way, we completed the second round of talent review according to the requirements of the new management system of talent team. The whole Bank's preference of accepting promotion or demotion for positions and adjusting to higher or lower level for remuneration while having the option to stay or exit for employees became more distinct. We deepened the integration of finance and technology, and with eight new online credit products launched, we had a total of 17 fintech products, which further improved our technologyenabling capability. In addition, we heightened credit approval management by building an efficient, professional and collaborative approval mechanism which greatly shortened the average time for approval across the Bank. With the Administrative Measures for Full Accountability Mechanisms (《全面問責工 作管理辦法》) issued, we have established sound accountability mechanisms to promote the Bank's standardized operation and healthy development.

10

## **President's Statement**

We will attain our most ambitious goals by fulfilling the thorniest tasks. In 2023, our management will fix their eyes firmly on the development strategies and objectives set by the Board of Directors, forward the Bank's high-quality development by leveraging innovation with all-out effort and an aim to lead, and reward the trust and support of our shareholders and all sectors of society with excellent performance.

President LIU Shirong



(The financial data of the Bank expressed in RMB unless otherwise stated)

### 1 ENVIRONMENT AND PROSPECT

In the past three years since the COVID-19 epidemic, the Chinese government optimized and adjusted the pandemic prevention and control strategies according to the time and situation, maintained normal operation of society to the greatest extent, and achieved world-renowned achievements: China became the first major economy in the world with positive economic growth in 2020; the economic growth rate ranked among the highest in the major economies in 2021; and the economic aggregate came to a new height, reaching RMB121 trillion in 2022, representing a year-on-year increase of 3%, with a growth rate higher than most major economies such as the US, Germany and Japan, which fully reflected the strong resilience, great potential and ample vitality of China's economic, and that the long-term positive fundamentals have not changed.

Located in the hinterland of southwest China, Sichuan Province, where the Bank mainly operates, is known for its large population, high GDP growth, ample scientific and educational resources as well as abundant resources. At present, major strategies such as the construction of the "Belt and Road", the development of the Yangtze River Economic Belt, the western development strategy in the new era and the establishment of the Chengdu-Chongging Double City Economic Circle concerning Sichuan have been rolled out, embracing significant historical opportunities for economic development. In 2022, Sichuan Province reinforced the strategy of "synchronous development of new industrialization, informatization, urbanization and agricultural modernization, integration of urban and rural, and coprosperity of five districts "("四化同步、城鄉融合、五區共興"), and fully overcame the impact of multiple unexpected factors. The economic development maintained a status of making progress and improving quality while maintaining stability, achieving a regional GDP of RMB5.67 trillion, representing a year-on-year increase of 2.9%, which steadily ranked sixth in China. As an important node city in the construction of the Chengdu-Chongqing Double City Economic Circle, Luzhou strives to leverage its advantages in terms of location. With "synchronous development of new industrialization, informatization, urbanization and agricultural modernization, in-depth integration of urban and rural, and co-flying with the strategy of 'One Body with Two Wings' "("四化同步推進、城鄉深度融合、'一體兩 翼'齊飛") as specific approaches, Luzhou has united the major cities in southern Sichuan to build the province's second economic growth pole and the third growth pole of the Chengdu-Chongqing Double City Economic Circle.

In 2022, in the face of the complex and severe economic situation and endless external challenges, the Bank actively grasped the laws of market and industry changes, intensified active regulation and control, continued to optimize its business structure, and maintained a generally stable and positive trend, achieving coordinated development in terms of scale, quality and efficiency. Looking forward to the future, as China's epidemic prevention and control enters a new stage, the order of production and life is restoring rapidly, and economic vitality is accelerated to release, China's economy is expected to improve overall and revitalize persistently and rapidly, and the Bank is expected to achieve sustained and steady development. In the face of the new era, new situation and new requirements, the Bank will continue to adhere to the general keynote of seeking progress in the trend of steady, coordinate and promote the work of risk prevention, reform and development, comprehensively promote business transformation, and strive to consolidate the foundation of high-quality development, and reward the investors' care and love with excellent results.

### 2 DEVELOPMENT STRATEGIES

In 2023, the Bank will adhere to the general keynote of seeking progress in the trend of steady, continue to optimize the liability structure, strengthen the construction of intelligent risk control, accelerate fintech innovation and development to provide strong support for the construction of Chengdu-Chongqing Double-City Economic Circle and the development of Luzhou "One body with Two Wings", and achieve high-quality development in promoting regional economic development.

(The financial data of the Bank expressed in RMB unless otherwise stated)

### **3 CORPORATE CULTURE**

The Bank vigorously cultivates corporate culture, outlines, refines, summarizes and improves its spiritual and cultural connotations, seeking to become "a bank of learning, transparency, aspiration, collaboration and accountability (學習的銀行, 民主的銀行, 陽光的銀行, 團結的銀行, 問責的銀行)". The Bank adheres to the principle of "launching a core system" and the "three loves" by continuously guiding our staff to love the financial business, love Luzhou Bank and love all the staff of Luzhou Bank, so as to promote the provision of quality, efficient, convenient and value-added comprehensive financial services to our customers with strong cultural strength and enthusiasm.

## 4 ANALYSIS OF STATEMENTS OF PROFITS

### 4.1 Financial results highlights

		Unit: RMB'000
Item	2022	2021
Net interest income	3,258,171	2,938,204
Net fee and commission income	94,051	57,420
Net gains on trading activities, net gains on financial		
investments and other operating income	549,775	780,695
Operating expenses	(1,575,183)	(1,507,790)
Expected credit losses/other impairment losses	(1,315,882)	(1,337,972)
Share of profits of associates	3,550	3,749
Profit before income tax	1,014,482	934,306
Income tax expenses	(206,953)	(200,049)
Net profit	807,529	734,257
Of which: net profit attributable to shareholders of the Bank	807,529	734,257

In 2022, the Bank's profit before income tax amounted to RMB1,014 million, representing an increase of RMB80 million or 8.58% as compared to the previous year, and the net profit amounted to RMB808 million, representing an increase of RMB73 million or 9.98% as compared to the previous year. The following table sets forth the impacts of changes in the Bank's major profit or loss items on profit before income tax for the year 2022.

	Unit: RMB'000
Item	Amount
Profit before income tax in 2021	934,306
Changes in 2022	
Changes in net interest income	319,967
Changes in net fee and commission income	36,631
Changes in net gains on trading activities, net gains on	
financial investments and other operating income	(230,920)
Changes in operating expenses	(67,393)
Changes in expected credit losses/other impairment losses	(22,090)
Changes in share of profits of an associate	(199)
Profit before income tax in 2022	1,014,482

(The financial data of the Bank expressed in RMB unless otherwise stated)

### 4.2 Operating income

In 2022, the Bank's operating income amounted to RMB3,902 million, representing an increase of RMB126 million or 3.33% as compared to the previous year, of which net interest income accounted for 83.50%, representing an increase of 5.69 percentage points as compared to the previous year. Net non-interest income amounted to RMB644 million, accounting for 16.50%. The following table sets forth the year-on-year comparison of the components of the Bank's operating income in the past five years.

				Unit: %
2022	2021	2020	2019	2018
83.50	77.81	87.38	96.85	91.64
2.41	1.52	0.16	0.18	0.10
14.09	20.67	12.46	2.97	8.26
100.00	100.00	100.00	100.00	100.00
	83.50 2.41 14.09	83.50       77.81         2.41       1.52         14.09       20.67	83.50         77.81         87.38           2.41         1.52         0.16           14.09         20.67         12.46	83.50         77.81         87.38         96.85           2.41         1.52         0.16         0.18           14.09         20.67         12.46         2.97

### 4.3 Net interest income

In 2022, the Bank's net interest income amounted to RMB3,258 million, representing an increase of RMB320 million or 10.89% as compared to the previous year, mainly due to the increase of the scale of interest-earning assets. The following table sets forth the average balance, interest income/expense and average yield/cost rate of the assets and liabilities of the Bank for the periods indicated. The average balances of interest-earning assets and interest-bearing liabilities are daily average balances.

					Uni	t: RMB'000
Item	2022 Interest income/ Average Average expense yield/cost balance (audited) rate		Average balance	Average yield/cost rate		
Interest-earning assets						
Customer loans	80,868,197	5,449,656	6.74%	69,329,722	4,826,397	6.96%
Investments <sup>(1)</sup>	35,776,465	1,825,495	5.10%	32,354,457	1,880,679	5.81%
Due from and placements with banks						
and other financial institutions <sup>(2)</sup>	6,492,735	110,599	1.70%	6,667,779	130,175	1.95%
Balances with central bank	9,205,847	109,384	1.19%	9,504,888	112,748	1.19%
Total	132,343,244	7,495,134	5.66%	117,856,846	6,949,999	5.90%

(The financial data of the Bank expressed in RMB unless otherwise stated)

Item	Average balance	2022 Interest income/ expense (audited)	Average yield/cost rate	Average balance	Uni 2021 Interest income/ expense (audited)	t: RMB'000 Average yield/cost rate
Interest-bearing liabilities						
Customer deposits	107,979,323	3,479,006	3.22%	93,599,939	3,095,875	3.31%
Due to and placements with banks and	,	-,,		,,	-,,	
other financial institutions (3)	5,233,859	132,647	2.53%	5,978,036	169,516	2.84%
Debt securities	15,788,436	524,347	3.32%	19,244,612	701,643	3.65%
Others	5,437,617	100,963	1.86%	2,518,279	44,761	1.78%
Total	134,439,235	4,236,963	3.15%	121,340,866	4,011,795	3.31%
Net interest income	-	3,258,171	-	-	2,938,204	_
Net interest spread	-	-	2.51%	-	-	2.59%
Net interest margin	-	-	2.46%	-	-	2.49%

Notes:

- (1) Investments indicated in section 4.3 include credit related financial assets, financial assets at fair value through other comprehensive income and financial assets measured at amortized cost.
- (2) Amounts due from banks and other financial institutions indicated in section 4.3 include financial assets held under resale agreements.
- (3) Amounts due to banks and other financial institutions indicated in section 4.3 include financial assets sold under repurchase agreements.

(The financial data of the Bank expressed in RMB unless otherwise stated)

In 2022, the average balance of interest-earning assets was RMB132,343 million, representing an increase of RMB14,486 million or 12.29% as compared to the previous year, mainly due to an increase in the volume of loans to customers. Net interest margin was 2.46%, representing a decrease of 0.03 percentage point as compared to the previous year; and net interest spread was 2.51%, representing a decrease of 0.08 percentage point as compared to the previous year, mainly because the decrease in the average yield on interest-earning assets of the Bank was higher than that of the average cost of interest-bearing liabilities.

The following table sets forth the distribution of changes in the Bank's interest income and interest expense due to volume and interest rate changes for the periods indicated: the volume changes were measured by changes in average balance; interest rate changes were measured by changes in average interest rate, and changes in interest income and expense due to volume and interest rate changes were included in the changes in interest income and expense due to volume changes.

			Unit: RMB'000
		2022 vs. 2021	
	Due to	Due to	Net increase
Item	volume	interest rate	(decrease)
Assets			
Customer loans	777,570	(154,311)	623,259
Investments	174,608	(229,792)	(55,184)
Due from and placements with banks and			
other financial institutions	(2,982)	(16,594)	(19,576)
Balances with central bank	(3,553)	189	(3,364)
Changes in interest income	945,643	(400,508)	545,135
Liabilities			
Customer deposits	463,293	(80,162)	383,131
Due to and placements with banks and			
other financial institutions	(18,861)	(18,008)	(36,869)
Debt securities issued	(114,782)	(62,514)	(177,296)
Others	54,205	1,997	56,202
Changes in interest expense	383,855	(158,687)	225,168
Changes in net interest income	561,788	(241,821)	319,967

(The financial data of the Bank expressed in RMB unless otherwise stated)

#### 4.4 Interest income

In 2022, the Bank's interest income amounted to RMB7,495 million, representing an increase of RMB545 million or 7.84% as compared to the previous year, mainly due to an increase in the scale of interest-earning assets. The interest income from customer loans and investments constituted the major part of the interest income of the Bank.

#### Interest income from customer loans

In 2022, the Bank's interest income from customer loans amounted to RMB5,450 million, representing an increase of RMB623 million or 12.91% as compared to the previous year, mainly due to an increase in the average balance of customer loans. The following table sets forth the average balance, interest income and average yield of each component of the customer loans of the Bank for the periods indicated.

					Unit: RMB'000			
	2022							
	Average	Interest	Average	Average	Interest	Average		
Item	balance	income	yield	balance	income	yield		
Corporate loans	69,622,897	4,769,404	6.85%	61,104,845	4,318,503	7.07%		
Personal loans	11,245,300	680,252	6.05%	8,224,877	507,894	6.18%		
Total customer loans	80,868,197	5,449,656	6.74%	69,329,722	4,826,397	6.96%		

#### Interest income from investments

In 2022, the Bank's interest income from investments amounted to RMB1,825 million, representing a decrease of RMB55 million or 2.93% as compared to the previous year, mainly due to a decrease in the average yield of investment assets, but part of the interest income was offset by the increase in the size of investment assets.

# Interest income from financial assets held under resale agreements, due from other banks and financial institutions

In 2022, the Bank's interest income from financial assets held under resale agreements, due from other banks and financial institutions amounted to RMB111 million, representing a decrease of RMB20 million or 15.04% as compared to the previous year, mainly due to a decrease in the average balance and average yield of deposits and placements with banks and other financial institutions.

#### Interest income from balances with central bank

In 2022, the Bank's interest income from balances with central bank amounted to RMB109 million, representing a decrease of RMB3 million or 2.98% as compared to the previous year, mainly due to the decrease in the average balance of funds deposited with the central bank.

(The financial data of the Bank expressed in RMB unless otherwise stated)

### 4.5 Interest expense

In 2022, the Bank's interest expense amounted to RMB4,237 million, representing an increase of RMB225 million or 5.61% as compared to the previous year, mainly due to an increase in the scale of interest-bearing liabilities. Interest expenses on customer deposits and debt securities issued constituted the major part of the interest expense of the Bank.

#### Interest expense on customer deposits

In 2022, the Bank's interest expense on customer deposits amounted to RMB3,479 million, representing an increase of RMB383 million or 12.38% as compared to the previous year. The following table sets forth the average balance, interest expense and average cost of each component of the Bank's customer deposits for the periods indicated.

					Uni	<u>t: RMB'000</u>
		2022			2021	
	Average	Interest	Average	Average	Interest	Average
Item	balance	expense	cost	balance	expense	cost
Corporate deposits	50,064,351	1,214,684	2.43%	45,708,193	1,090,598	2.39%
Personal deposits	57,914,972	2,264,322	3.91%	47,891,746	2,005,277	4.19%
Total deposits	107,979,323	3,479,006	3.22%	93,599,939	3,095,875	3.31%

# Interest expense on amounts due from and placements with banks and other financial institutions

In 2022, the Bank's interest expense on amounts due from and placements with banks and other financial institutions amounted to RMB133 million, representing a decrease of RMB37 million or 21.75% as compared to the previous year, mainly due to decreases in the average balance and average cost of amounts due from and placements with banks and other financial institutions.

#### Interest expense on debt securities issued

In 2022, the Bank's interest expense on debt securities issued amounted to RMB524 million, representing a decrease of RMB177 million or 25.27% as compared to the previous year, mainly due to decreases in the average balance of debt securities issued and average cost.

### 4.6 Net non-interest income

In 2022, the Bank's net non-interest income amounted to RMB644 million, representing a decrease of RMB194 million or 23.18% as compared to the previous year. The net fee and commission income as a percentage of operating income was 2.41%, representing an increase of 0.89 percentage point as compared to the previous year. The following table sets forth the major components of the Bank's net non-interest income for the periods indicated.

		Unit: RMB'000
Item	2022	2021
Fee and commission income	114,784	67,030
Less: fee and commission expense	(20,733)	(9,610)
Net fee and commission income	94,051	57,420
Net gains on trading activities, net gains on		
financial investments and other operating income	549,775	780,695
Total net non-interest income	643,826	838,115

(The financial data of the Bank expressed in RMB unless otherwise stated)

#### 4.7 Net fee and commission income

In 2022, the Bank's net fee and commission income amounted to RMB94.051 million, representing an increase of RMB36.631 million or 63.79% as compared to the previous year.

		Unit: RMB'000
Item	2022	2021
Commission income from settlement services	1,696	2,339
Commission income from bank card services	1,530	2,023
Commission income from agency services	3,642	975
Commission income from guarantees and credit commitments	3,149	5,840
Commission income from wealth management agency service	102,373	55,790
Commission income from investment banking services	2,126	-
Other commission income	268	63
Total	114,784	67,030
Fee and commission expenses	(20,733)	(9,610)
Net fee and commission income	94,051	57,420

In 2022, the Bank's commission income from settlement services amounted to RMB1.696 million, representing a decrease of RMB0.643 million or 27.49% as compared to the previous year. Commission income from bank card services amounted to RMB1.53 million, representing a decrease of RMB0.493 million or 24.37% as compared to the previous year. Commission income from agency services amounted to RMB3.642 million, representing an increase of RMB2.667 million or 273.54% as compared to the previous year, mainly because the income of handling fees for withholding individual income taxes. Commission income from guarantees and credit commitments amounted to RMB3.149 million, representing a decrease of RMB2.691 million or 46.08% as compared to the previous year. Commission income from wealth management agency services amounted to RMB102.373 million, representing an increase of RMB46.583 million as compared to the previous year, mainly because the fee income from non-principal protected wealth management products issued has been recognized. Commission income from investment banking services amounted to RMB2.126 million, representing an increase of RMB2.126 million or 100.00% as compared to the previous year. Other commission income amounted to RMB0.268 million, representing an increase of RMB0.205 million or 325.40% as compared to the previous year.

(The financial data of the Bank expressed in RMB unless otherwise stated)

# 4.8 Net gains on trading activities, net gains on financial investments and other operating income

In 2022, the Bank's net gains on trading activities, net gains on financial investments and other operating income amounted to a total gain of RMB550 million, representing a decrease of RMB231 million or 29.58% as compared to the previous year. Among which, net gains on financial investments decreased by RMB75 million as compared to the previous year. Net gains on trading activities decreased by RMB188 million as compared to the previous year, mainly due to lower valuations of financial assets measured at fair value. The following table sets forth the major components of the Bank's net gains on trading activities, net gains on financial investments and other operating income for the periods indicated.

		Unit: RMB'000
Item	2022	2021
Net gains on trading activities	369,156	556,697
Net gains on financial investments	134,487	209,548
Other operating income	46,132	14,450
Total	549,775	780,695

### 4.9 Operating expenses

In 2022, the Bank's operating expenses amounted to RMB1,575 million, representing an increase of RMB67 million or 4.47% as compared to the previous year. Among them, staff costs increased by RMB36 million or 4.58% as compared to the previous year; business and administrative expenses increased by RMB33 million or 8.00% as compared to the previous year. The following table sets forth the major components of the Bank's operating expenses for the periods indicated.

		Unit: RMB'000
Item	2022	2021
Staff costs (including Directors' and		
supervisors' emoluments (allowance inclusive))	824,249	788,136
Business and administrative expenses	451,870	418,381
Depreciation and amortization	175,763	180,806
Tax and surcharges	58,642	50,589
Professional service fees	27,263	30,497
Expenditures on public welfare donations	5,930	15,300
Rental fees	769	2,909
Auditors' remuneration	2,920	2,920
Other business expenses	27,777	18,252
Total	1,575,183	1,507,790

(The financial data of the Bank expressed in RMB unless otherwise stated)

### 4.10 Expected credit losses/Other assets impairment losses

In 2022, the Bank's expected credit losses/other assets impairment losses amounted to RMB1,316 million, representing a decrease of RMB22 million or 1.65% as compared to the previous year. The following table sets forth the major components of the Bank's expected credit losses for the periods indicated.

		Unit: RMB' 000
Item	2022	2021
ECL for customer loans at amortised cost	971,893	1,029,131
ECL for customer loans – FVOCI	(67,142)	69,691
ECL for financial investments – credit related financial assets	177,706	(9,284)
ECL for financial assets measured at amortised cost	366,959	141,166
ECL for financial assets – FVOCI	(146,686)	116,409
ECL for financial assets held under resale agreements,		
due from other banks and financial institutions	4,160	(310)
Credit losses for guarantee commitments	3,056	(14,623)
Other assets impairment losses	5,936	5,792
Total	1,315,882	1,337,972

Expected credit losses/other assets impairment losses on loans constituted the largest part of impairment losses on assets. In 2022, the expected credit losses on loans (including discounted bills) amounted to RMB905 million, representing a decrease of RMB194 million or 17.66 % as compared to the previous year.

(The financial data of the Bank expressed in RMB unless otherwise stated)

## 5 ANALYSIS OF MAJOR ITEMS OF THE STATEMENT OF FINANCIAL POSITION

### 5.1 Assets

As of the end of 2022, the Bank's total assets amounted to RMB148,630 million, representing an increase of RMB14,120 million or 10.50% as compared to the end of the previous year, mainly due to the increase of the Bank's customer loans. The following table sets forth the components of the Bank's total assets as of the dates indicated.

				nit: RMB'000
	December		December	
Item	Amount	% of total	Amount	% of total
Gross amount of customer loans	83,181,169	55.96	74,873,290	55.66
ECL allowance on loans at amortized cost	(3,181,774)	(2.14)	(2,637,098)	(1.96)
Net customer loans	79,999,395	53.82	72,236,192	53.70
Cash and balances with central bank	11,211,310	7.54	10,451,291	7.77
Due from and placements with banks and				
other financial institutions	5,738,581	3.86	7,452,012	5.54
Financial investments-credit related				
financial assets	2,643,264	1.78	3,091,019	2.30
Financial investments – fair value				
through profit or loss	21,206,923	14.27	9,911,333	7.37
Financial investments – fair value				
through other comprehensive income	9,339,800	6.28	12,834,915	9.54
Financial investments – amortized cost	15,337,700	10.32	16,370,149	12.17
Investment in associates	52,474	0.04	48,924	0.04
Fixed assets	896,523	0.60	850,082	0.63
Deferred income tax assets	1,092,564	0.74	777,630	0.58
Other assets	1,111,293	0.75	486,581	0.36
Total assets	148,629,827	100.00	134,510,128	100.00

(The financial data of the Bank expressed in RMB unless otherwise stated)

#### **Customer loans**

As of the end of 2022, the gross amount of customer loans amounted to RMB83,181 million, representing an increase of RMB8,308 million or 11.10% as compared to the end of the previous year; net customer loans amounted to RMB79,999 million, representing an increase of RMB7,763 million or 10.75% as compared to the end of the previous year. The following table sets forth the customer loans of the Bank by product type as of the dates indicated.

			U	<u>nit: RMB'000</u>
	December	31, 2022	December	31, 2021
Item	Amount	% of total	Amount	% of total
Corporate loans	69,545,571	83.61	60,873,007	81.30
Discounted bills	822,790	0.99	3,612,243	4.82
Personal loans	12,457,551	14.98	10,167,490	13.58
Accrued interest	355,257	0.42	220,550	0.30
Gross amount of customer loans	83,181,169	100.00	74,873,290	100.00
Less: ECL allowance on Loans at amortized cost	(3,181,774)	-	(2,637,098)	-
Net customer loans	79,999,395	-	72,236,192	-

#### Corporate loans

As of the end of 2022, the Bank's total corporate loans amounted to RMB69,546 million, representing an increase of RMB8,673 million or 14.25% as compared to the end of the previous year, accounting for 83.61% of the total customer loans, representing an increase of 2.31 percentage points as compared to the end of the previous year.

#### Discounted bills

As of the end of 2022, the Bank's total discounted bills amounted to RMB823 million, representing a decrease of RMB2,789 million or 77.22% as compared to the end of the previous year, accounting for 0.99% of the total customer loans, representing a decrease of 3.83 percentage points as compared to the end of the previous year. The decrease in the Bank's total discounted bills was primarily due to the Bank's decreased holding of discounted bills to balance its credit asset structure, taking into account market competition and its loan balance.

#### Personal loans

As of the end of 2022, the Bank's personal loans amounted to RMB12,458 million, representing an increase of RMB2,290 million or 22.52% as compared to the end of the previous year, accounting for 14.98% of the total customer loans, representing an increase of 1.4 percentage points as compared to the end of the previous year. The continual increase in the Bank's personal loans was primarily due to the Bank's successful development and marketing of its personal loan business, in particular personal business loans.

(The financial data of the Bank expressed in RMB unless otherwise stated)

#### Investments

As of the end of 2022, the carrying value of the Bank's investments amounted to RMB48,528 million, representing an increase of RMB6,320 million or 14.97% as compared to the end of the previous year. The following table sets forth the components of the Bank's investment portfolio as of the dates indicated.

			L	Init: RMB'000
	Decembe	r 31, 2022	December	31, 2021
Item	Amount	% of total	Amount	% of total
Financial investments-credit				
related financial assets	2,643,264	5.45	3,091,019	7.32
Financial investments-fair value				
through profit or loss	21,206,923	43.70	9,911,333	23.48
Financial investments-fair value				
through other comprehensive income	9,339,800	19.24	12,834,915	30.41
Financial investments – amortized cost	15,337,700	31.61	16,370,149	38.79
Total	48,527,687	100.00	42,207,416	100.00

#### Financial investments – credit related financial assets

The Bank's credit related financial assets are corporate loans extended through consolidated structured entities (trust plans and asset management plans). The following table sets forth the components of the Bank's credit related financial assets as of the dates indicated.

		Unit: RMB'000
	December 31,	December 31,
Item	2022	2021
Financial investments – credit related financial assets		
-Trust plans	2,921,600	3,219,100
ECL allowance	(435,828)	(237,365)
Accrued interest	157,492	109,284
Total	2,643,264	3,091,019

(The financial data of the Bank expressed in RMB unless otherwise stated)

#### Financial investments - fair value through profit or loss

The following table sets forth the components of the Bank's financial assets at fair value through profit or loss as of the dates indicated.

Item	December 31, 2022	<i>Unit: RMB'000</i> December 31, 2021
Financial investments – fair value through profit or loss — Listed outside Hong Kong	6,613,028	5,811,882
- Unlisted	14,593,895	4,099,451
Total	21,206,923	9,911,333

#### Financial investments – fair value through other comprehensive income

The following table sets forth the components of the Bank's financial assets at fair value through other comprehensive income as of the dates indicated.

	December 31,	<i>Unit: RMB'000</i> December 31,
Item	2022	2021
Financial investments – FVOCI		
- Listed outside Hong Kong	2,218,641	6,242,629
<ul> <li>Listed in Hong Kong</li> </ul>	34,518	
– Unlisted	6,937,718	6,331,339
Subtotal	9,190,877	12,573,968
Accrued interest	148,923	260,947
Total	9,339,800	12,834,915

#### Financial investments – amortized cost

The following table sets forth the components of the Bank's financial assets measured at amortized cost as of the dates indicated.

Item	December 31, 2022	<i>Unit: RMB'000</i> December 31, 2021
Financial investments – amortized cost		
- Listed in Hong Kong	34,823	31.878
<ul> <li>Listed outside Hong Kong</li> </ul>	1,758,980	1,168,261
– Unlisted	14,080,296	15,434,848
Subtotal	15,874,099	16,634,987
Accrued interest	459,488	364,088
Less: ECL allowance	(995,887)	(628,926)
Total	15,337,700	16,370,149

(The financial data of the Bank expressed in RMB unless otherwise stated)

### 5.2 Liabilities

As of the end of 2022, the Bank's total liabilities amounted to RMB138,434 million, representing an increase of RMB13,626 million or 10.92% as compared to the end of the previous year, mainly due to the stable increase in deposits from customers. The following table sets forth the components of the Bank's total liabilities as of the dates indicated.

			Ur	nit: RMB'000
	December	31, 2022	December 3	31, 2021
Item	Amount	% of total	Amount	% of total
			- / /	
Customer deposits	109,445,657	79.06	94,768,521	75.93
Due to banks and other financial institutions	9,283,318	6.70	5,254,141	4.21
Financial liabilities at fair value through profit or loss	150,905	0.11		
Borrowings from central bank	5,296,402	3.83	3,557,331	2.85
Tax payable	467,733	0.34	400,334	0.32
Debt securities issued	12,982,869	9.38	20,141,958	16.14
Other liabilities	807,327	0.58	685,686	0.55
Total liabilities	138,434,211	100.00	124,807,971	100.00

#### **Customer deposits**

As of the end of 2022, the Bank's total customer deposits amounted to RMB109,446 million, representing an increase of RMB14,677 million or 15.49% as compared to the end of the previous year, accounting for 79.06% of the Bank's total liabilities, being the Bank's primary source of funding. The following table sets forth the components of the Bank's deposits from customers by product type and customer type as of the dates indicated.

			U	nit: RMB'000
	December	31, 2022	December	31, 2021
Item	Amount	% of total	Amount	% of total
Corporate deposits	45,480,199	41.56	41,445,360	43.73
Demand deposits	38,029,877	34.75	33,352,878	35.19
Time deposits	7,450,322	6.81	8,092,482	8.54
Personal deposits	61,885,363	56.54	51,781,061	54.64
Demand deposits	14,434,768	13.19	10,616,234	11.20
Time deposits	47,450,595	43.35	41,164,827	43.44
Accrued interest payable	2,080,095	1.90	1,542,100	1.63
Total deposits from customers	109,445,657	100.00	94,768,521	100.00

As of the end of 2022, the Bank's corporate demand deposits accounted for 34.75% of total deposits from customers, representing a decrease of 0.44 percentage point as compared to the end of the previous year. Among those deposits, corporate demand deposits accounted for 83.62% of corporate deposits, representing an increase of 3.15 percentage points as compared to the end of the previous year; and personal demand deposits accounted for 23.33% of personal deposits, representing an increase of 2.83 percentage points as compared to the end of the previous year.

(The financial data of the Bank expressed in RMB unless otherwise stated)

#### Due to banks and other financial institutions

As of the end of 2022, the Bank's deposits from banks and other financial institutions amounted to RMB9,283 million, representing an increase of RMB4,029 million or 76.69% as compared to the end of the previous year.

#### **Debt securities issued**

As of the end of 2022, the debt securities issued amounted to RMB12,983 million, representing a decrease of RMB7,159 million or 35.54% as compared to the end of the previous year.

### 5.3 Equity attributable to shareholders

As of the end of 2022, the Bank's equity attributable to shareholders amounted to RMB10,196 million, representing an increase of RMB493 million or 5.09% as compared to the end of the previous year.

		Unit: RMB'000
	December 31,	December 31,
Item	2022	2021
Share capital	2,717,752	2,717,752
Other equity instruments	1,696,824	1,696,824
Capital surplus	1,786,355	1,786,355
Other reserves	2,389,336	2,329,815
Retained earnings	1,605,349	1,171,411
Total equity attributable to shareholders	10,195,616	9,702,157

### **6 OTHER FINANCIAL INFORMATION**

### 6.1 Analysis of off-balance sheet items

The Bank's off-balance sheet items include credit commitments, operating lease commitments and capital commitments. Credit commitments are the most principal components and as of the end of the Reporting Period, the balance of credit commitments amounted to RMB799 million.

### 6.2 Overdue and outstanding debts

As of the end of the Reporting Period, the Bank had no overdue or outstanding debts.

### 6.3 Assets pledged

As of the end of the Reporting Period, some of the Bank's assets were pledged as collaterals under repurchase agreements with banks and other financial institutions, please refer to Note 37 to the financial statements for details.

(The financial data of the Bank expressed in RMB unless otherwise stated)

### 7 ANALYSIS OF LOAN QUALITY

During the Reporting Period, the Bank continued to strengthen its dynamic monitoring on changes in of credit asset quality and thoroughly implemented various regulatory policies, and the scale of credit assets maintained growth. Due to the complex and changing economic environment, certain companies have struggled with operating difficulties under the impact of the post-pandemic economy. The Bank continuously strengthened internal management, enhanced risk control ability, and resolved loan risks through multiple ways and channels. The level of provision coverage met regulatory requirements and the quality of our loans was strictly controlled. As at the end of the Reporting Period, the Bank's total loans amounted to RMB82,826 million, representing an increase of 10.95% as compared to the end of the previous year; total NPLs amounted to RMB1,267 million, representing an increase of RMB209 million as compared to the end of the previous year, and the NPL ratio was 1.53%, representing an increase of 0.11 percentage point as compared to the end of the previous year.

#### Unit: RMB'000 December 31, 2022 December 31, 2021 Item Amount % of total Amount % of total Normal loans 80,053,542 96.65 73,121,165 97.95 Special mention loans 472,876 0.63 1,504,874 1.82 Substandard loans 1,141,339 1.38 990,160 1.33 Doubtful loans 94,851 0.11 65,814 0.09 Loss loans 31,306 0.04 2,725 0.00 Total principals of customer loans 82,825,912 100.00 74,652,740 100.00 **Total NPLs** 1,267,496 1.53 1,058,699 1.42

### Distribution of Loans by Five-Category Classification

Pursuant to the regulatory requirements on risk-based classification of loans, the Bank has adopted five-category classification to manage the quality of loans. NPLs include loans classified as substandard, doubtful and loss. As at the end of the Reporting Period, the percentage of substandard loans increased by 0.05 percentage point to 1.38% as compared to the previous year, the percentage of doubtful loans increased by 0.02 percentage point to 0.11% as compared to the previous year, and the percentage of loss loans increased by 0.04 percentage point to 0.04% as compared to the previous year.

28

# **Management Discussion and Analysis**

(The financial data of the Bank expressed in RMB unless otherwise stated)

### Distribution of Loans and NPLs by Industry

							Uni	t: RMB'000
		Decembe	r 31, 2022			December	31, 2021	
	Amount of		Amount of		Amount of		Amount of	
Item	loans	% of total	NPLs	NPL ratio%	loans	% of total	NPLs	NPL ratio%
Corporate loans	69,545,571	83.97	917,351	1.32	60.873.007	81.54	899.070	1.48
Leasing and	00,040,071	00.07	511,001	1.02	00,070,007	01.04	000,070	1.40
business services	26,644,587	32.16	200,000	0.75	21,724,771	29.10	515,658	2.37
Construction	18,005,380	21.74	101,292	0.56	14,275,490	19.12	62,147	0.44
Wholesale and retail	4,791,879	5.79	77,410	1.62	3,972,040	5.32	50,923	1.28
Manufacturing	2,610,059	3.15	54,099	2.07	2,760,512	3.70	86,550	3.14
Real estate	8,971,824	10.83	374,583	4.18	8,757,758	11.73	145,610	1.66
Accommodation								
and catering	710,175	0.86	-	-	823,652	1.10	-	-
Education	916,500	1.11	-	-	1,357,700	1.82	-	-
Water, environment								
and public utilities	2,130,970	2.57	-	-	2,856,439	3.83	-	-
Transportation,								
warehousing and								
express services	344,969	0.42	25,669	7.44	183,269	0.25	25,669	14.01
Others	4,419,229	5.34	84,298	1.91	4,161,376	5.57	12,513	0.30
Discounted bills	822,790	0.99	89,830	10.92	3,612,243	4.84	-	-
Retail loans	12,457,551	15.04	260,315	2.09	10,167,490	13.62	159,629	1.57
Total customer loans	82,825,912	100.00	1,267,496	1.53	74,652,740	100.00	1,058,699	1.42

In 2022, the Bank actively optimized the allocation of risk assets, served the real economy, proactively adjusted the credit structure, increased credit support to small and micro enterprises, agriculturerelated economy and people's livelihood projects, and strictly controlled the credit investment in industries with overcapacity and uncertain outlook, so that the anti-risk capability of new credit assets was continuously enhanced. In terms of industry distribution, the Bank's corporate NPLs mainly included leasing and business services, real estate, manufacturing and construction, accounting for 79.57% of the total corporate NPLs.

(The financial data of the Bank expressed in RMB unless otherwise stated)

## Distribution of Loans and NPLs by Product Type

	Unit: RMB December 31, 2021							
	Amount of	December	Amount of		Amount of		Amount of	
Item	loans	% of total	loans	NPL ratio%	loans	% of total	NPLs	NPL ratio%
Corporate loans	69,545,571	83.97	917,351	1.32	60,873,007	81.54	899,070	1.48
Working capital loans	50,072,364	60.45	478,320	0.96	39,598,201	53.04	233,946	0.59
Fixed asset loans	19,473,207	23.52	439,031	2.25	21,274,806	28.50	665,124	3.13
Discounted bills	822,790	0.99	89,830	10.92	3,612,243	4.84	-	-
Retail loans	12,457,551	15.04	260,315	2.09	10,167,490	13.62	159,629	1.57
Individual housing loans	2,768,392	3.34	46,620	1.68	2,696,391	3.61	36,018	1.34
Personal business loans	7,362,821	8.89	171,689	2.33	5,979,097	8.01	108,011	1.81
Personal consumption								
loans	2,326,338	2.81	42,006	1.81	1,492,002	2.00	15,600	1.05
Total customer loans	82,825,912	100.00	1,267,496	1.53	74,652,740	100.00	1,058,699	1.42

Under the background of the transformation of old and new driving forces and the continuous promotion of supply-side reform, the Bank actively addressed the changes of demand for effective credits, and maintained solid growth of corporate loan scale while adhering to the principle of prudent extension. At the end of the Reporting Period, the proportion of corporate loans of the Bank increased by 2.43 percentage points to 83.97% compared with the end of the previous year, and the NPL ratio of corporate loans decreased by 0.16 percentage point to 1.32% compared with the end of the previous year.

The Bank steadily developed its retail loan business and actively innovated retail business products. The balance of retail loans increased by RMB2,290 million as compared with the beginning of the year, the proportion of retail loans increased by 1.42 percentage points to 15.04%, and the NPL ratio of retail loans increased by 0.52 percentage point to 2.09% as compared with the end of the previous year.

30

# **Management Discussion and Analysis**

(The financial data of the Bank expressed in RMB unless otherwise stated)

### Distribution of Loans and NPLs by Geographical Region

							Uni	t: RMB'000
		Decembe	r 31, 2022			December	31, 2021	
	Amount of		Amount of		Amount of		Amount of	
Region	loans	% of total	NPLs	NPL ratio%	loans	% of total	NPLs	NPL ratio%
Luzhou	53,945,968	65.13	972,851	1.80	50,206,812	67.25	1,025,974	2.04
Outside Luzhou	28,879,944	34.87	294,645	1.02	24,445,928	32.75	32,725	0.13
Total customer								
loans	82,825,912	100.00	1,267,496	1.53	74,652,740	100.00	1,058,699	1.42

The Bank continuously optimized the regional allocation of credit resources and enhanced risk management and control in key industries by serving the economy of Luzhou and actively expanding its cross-regional business.

### Distribution of Loans and NPLs by Collateral

							Unit	t: RMB'000
		Decembe	r 31, 2022			December	31, 2021	
	Amount of		Amount of		Amount of		Amount of	
Item	loans	% of total	NPLs	NPL ratio%	loans	% of total	NPLs	NPL ratio%
Unsecured loan	16,169,603	19.52	116,062	0.72	9,803,584	13.13	118.907	1.21
Guaranteed loans	43,339,789	52.33	448,659	1.04	34,796,495	46.61	82,710	0.24
Collateralized loans	18,198,977	21.97	608,724	3.34	20,263,575	27.14	854,226	4.22
Pledged loans	5,117,543	6.18	94,051	1.84	9,789,086	13.11	2,856	0.03
Total customer loans	82,825,912	100.00	1,267,496	1.53	74,652,740	100.00	1,058,699	1.42

The Bank enhanced risk prevention and control through risk mitigation measures such as adding in guarantors and collaterals, with guaranteed loans and collateralized loans accounting for 74.30%.

(The financial data of the Bank expressed in RMB unless otherwise stated)

### Loans to Our Ten Largest Single Borrowers

			Uni	<u>t: RMB'000</u>
Name of borrowers	Industry	Amount of Ioans as at the end of the Reporting Period	% of net capital base	% of total loans
A	Construction	1,125,000	8.26	1.36
В	Leasing and business services	1,000,000	7.34	1.00
C	Real estate	848,000	6.22	1.02
D	Construction	840,000	6.17	1.01
E	Real estate	750,000	5.51	0.91
F	Leasing and business services	740,000	5.43	0.89
G	Real estate	720,000	5.28	0.87
Н	Real estate	718,000	5.27	0.87
I	Leasing and business services	694,000	5.09	0.84
J	Construction	670,000	4.92	0.81
Total		8,105,000	59.49	9.79

As at the end of the Reporting Period, the total loans of the ten largest single borrowers of the Bank amounted to RMB8,105 million, accounting for 59.49% of the Bank's net capital base and 9.79% of the Bank's total loans. The loan balance of the largest single borrower was RMB1,125 million, accounting for 8.26% of the Bank's net capital base.

### Distribution of Loans by Period Overdue (excluding accrued interest)

			L	Init: RMB'000
	December	<sup>.</sup> 31, 2022	December	31, 2021
		% of		% of
Period overdue	Amount	total loans	Amount	total loans
Overdue for up to 3 months (inclusive)	434,682	0.52	1,249,129	1.67
Overdue for over 3 months up to 1 year (inclusive)	582,633	0.70	145,337	0.19
Overdue for over 1 year up to 3 years (inclusive)	383,800	0.46	268,758	0.36
Overdue for over 3 years	173,866	0.21	26,456	0.04
Total overdue loans	1,574,981	1.90	1,689,680	2.26
Total customer loans	82,825,912	100.00	74,652,740	100.00

As at the end of the Reporting Period, the Bank's overdue loans amounted to RMB1,575 million, representing a decrease of RMB115 million as compared to the end of the previous year. The percentage of overdue loans in the Bank's total loans was 1.90%, representing a decrease of 0.36 percentage point as compared to the end of the previous year. Among them, loans overdue for up to 3 months (inclusive) amounted to RMB435 million, accounting for 27.60% of overdue loans. The Bank has adopted a stricter classification criterion, under which loans whose principal or interest has been overdue for over 1 day (inclusive) would be deemed as overdue loans.

(The financial data of the Bank expressed in RMB unless otherwise stated)

#### Foreclosed Assets and Provision for Impairment Allowance

As at the end of the Reporting Period, the Bank's total foreclosed assets amounted to RMB290,842 thousand with provision for impairment allowance of RMB18,941 thousand, and the net foreclosed assets amounted to RMB271,901 thousand.

### Provision for Credit Loss of Loans at Amortized Cost

The following table sets forth the changes in the Bank's provision for credit loss of loans at amortized cost in the year indicated:

		Unit: RMB'000
Item	2022	2021
Balance at the beginning of the year	2,637,098	2,038,405
New financial assets originated	642,052	740,583
Remeasurement	1,040,457	738,730
Repayment	(710,616)	(450,182)
Written-offs for the year	(458,460)	(456,675)
Recoveries of loans written-off in previous years	2,042	26,466
Unwinding of discount	29,141	(229)
Impact of exchange rates	60	-
Balance at the end of the year	3,181,774	2,637,098

As at the end of the Reporting Period, the Bank's balance of provision for credit loss of loans at amortized cost amounted to RMB3,182 million, representing an increase of RMB545 million or 20.65% as compared to the end of the previous year.

### Corresponding Measures Taken against Non-performing Assets

During the Reporting Period, the Bank adopted the following key measures to manage non-performing assets to enhance management and control of the asset quality, ensuring its stability:

Strengthening the monitoring of overdue loans and loans that were showing other early warning signs, and properly collecting and disposing of non-performing loans. Firstly, we have ensured in-advance intervention; specifically, we have strengthened asset quality screening and management of loans associated with risk warnings, formulated risk prevention and control measures in a timely manner, and firmly prevented loans from turning into non-performing loans; secondly, we have worked out "one-customer, one-policy" risk mitigation plan in light of the specific situations of non-performing loans, and enhanced collection efforts and efficiency and reduced collection costs through non-litigation collection, litigation or arbitration collection, and enforcement of notarization; thirdly, we have explored possibilities of resolving non-performing assets through multiple channels including assignment of creditor's rights based on the traditional collection means; fourthly, we have written off loans which could be written-off, if appropriate, to optimize the credit asset structure; fifthly, we have established good communication mechanisms with relevant government departments and peer institutions to maintain an open channel to convey information, and jointly address potential problems arising from corporate operations by concerted efforts.

(The financial data of the Bank expressed in RMB unless otherwise stated)

#### Credit Extension to Group Customers and Risk Management

The Bank adhered to the principles of "implementing unified credit extension, providing an appropriate amount and conducting real-time monitoring" in extending credit to group customers. Firstly, to prevent large-sum credit risk, the Bank implemented unified management of credit extension to group customers and consolidated the total credit amount extended to group members to determine the authority of credit review and approval. Secondly, the Bank strengthened the identification of group customers and invisible relationship among enterprises and identified the invisible relationship among corporate customers by such dimensions as corporate product flow, corporate capital flow, corporate guarantee circle and family ties of actual controllers. Thirdly, the Bank strengthened and timely monitored unified management of credit extension to group customers. The Bank controlled the credit limit through establishing credit account of group customers, combed and updated the list of group customers in a timely manner and prudently approved credit limit to prevent concentration risk and improve its group customer management level on an ongoing basis.

# Discount Loans Representing over 20% (Inclusive) of the Total Loans as at the end of the Reporting Period

As at the end of the Reporting Period, the Bank had no discount loans representing 20% (inclusive) or more of the total loans.

### 8 ANALYSIS OF CAPITAL ADEQUACY RATIOS

The capital management of the Bank, while satisfying regulatory requirements, is targeted to constantly enhance the ability to resist risk of capital and boost return on capital, and on this basis, it reasonably sets the Bank's capital adequacy ratio target and guides business development by means of performance appraisal and capital allocation to achieve the coordinated development of its overall strategy, business development and capital management strategy.

We conduct regular internal capital evaluation to evaluate our capital adequacy and risk resistance ability by reference to stress testing. According to our internal capital evaluation and risk profile, we adjust our capital plans in a timely manner, optimize resources allocation and guide the transformation of branches and management departments to capital-light business to meet the planned capital adequacy ratio target.

We calculate our capital adequacy ratio in accordance with the Capital Administrative Measures for Commercial Banks (Provisional) (CBRC Order [2012] No. 1) (《商業銀行資本管理辦法(試行)》) (中國銀行 業監督管理委員會令2012年第1號) issued by the CBIRC and other relevant regulatory provisions. The on-balance-sheet credit risk-weighted assets are calculated with different risk weights determined in accordance with each asset, the credit of the counterparty, market and other relevant risks and by considering the effects of qualified pledge and guarantee; the same approach is also applied to the calculation of off-balance-sheet credit risk exposure. Market risk-weighted assets are calculated using the standardized approach, and the operational risk-weighted assets are calculated using the basic indicator approach. During the Reporting Period, we complied with the capital requirements prescribed by regulatory authorities.

(The financial data of the Bank expressed in RMB unless otherwise stated)

The following table sets forth the information of our capital adequacy ratio as at the dates indicated.

	December 31, 2022	<i>Unit: RMB'000</i> December 31, 2021
Total capital before deductions	13,640,361	13,297,005
Of which: Core tier-one capital	8,498,792	8,005,333
Additional tier-one capital	1,696,824	1,696,824
Tier-two capital	3,444,745	3,594,848
Total net capital	13,623,503	13,297,005
Net core tier-one capital	8,481,934	8,005,333
Net additional tier-one capital	1,696,824	1,696,824
Net tier-one capital	10,178,758	9,702,157
Total risk-weighted assets	104,753,548	99,502,890
Core tier-one capital adequacy ratio	8.10%	8.05%
Tier-one capital adequacy ratio	9.72%	9.75%
Capital adequacy ratio (1)	13.01%	13.36%

At the end of the Reporting Period, the Bank had a capital adequacy ratio of 13.01%, representing a decrease of 0.35 percentage point as compared to the end of the previous year, which was 2.51 percentage points higher than the regulatory requirement; and a tier-one capital adequacy ratio of 9.72%, representing a decrease of 0.03 percentage point as compared to the end of the previous year, which was 1.22 percentage points higher than the regulatory requirement and a core tier-one capital adequacy ratio of 8.10%, representing an increase of 0.05 percentage point as compared to the end of the end of the end of the previous year, which was 0.60 percentage point higher than the regulatory requirement. The change in our capital adequacy ratio during the Reporting Period was primarily because the overall risk-weighted assets increased as a result of the Bank's business development needs, meanwhile, RMB1 billion tier-2 capital debt issued in 2017 were due and settled in February 2022 and the issuance of RMB0.8 billion tier-2 capital debt was successfully completed in November 2022, and accordingly the capital adequacy ratio was lower as compared to the beginning of the year. Thus, our capital adequacy ratio at each tier was higher than regulatory standards.

Note:

(1) Capital adequacy ratio = total net capital/total risk-weighted assets.

(The financial data of the Bank expressed in RMB unless otherwise stated)

### 9 RISK MANAGEMENT

### Credit Risk

We adhered to the risk control principle of "active compliance, strict risk control and internal control strengthening" and kept intensifying efforts for credit risk management through credit extension structure optimization, credit system improvement, credit staff cultivation and internal examination enhancement, non-performing loan reduction, etc. During the Reporting Period, we intensified credit risk management mainly in the following aspects:

- 1. Optimizing credit structure adjustment by adhering to the guidance of government policies. To actively respond to the national economic development strategy, focusing on the national direction of industrial structure adjustment, keeping up with the regional economic development strategy, further scientifically digging of and reasonably allocating our credit resources and promoting a sustainable and healthy development of our credit business.
- 2. Strengthening credit extension review and approval, and strictly implementing hierarchical authorization management for credit business. We strengthened unified credit extension and unified management, and implemented hierarchical authorization for credit extension business according to our business development needs; enhanced credit extension risk review and strictly implemented the independent review and approval mechanism based on the principle of "objectivity and fairness, legal review, independent credit granting/approval, and responsibility for risks" and "substance is more important than form", with a focus on the review of industrial policies, credit policies, use of loan, repayment ability and guarantee ability. We reinforced credit extension management of the Group and laid emphasis on prevention of customer risks associated with long position financing and excessive credit extension. We also effectively identified high-risk customers, focused on substantial risks and proposed risk prevention measures to strictly control risks.
- 3. Strengthening risk screening and risk management and control in key areas. In accordance with the requirements of the regulatory authorities and our risk management and control, the Bank actively carried out various types of risk screening.

(The financial data of the Bank expressed in RMB unless otherwise stated)

- 4. Preventing post-loan risks and strengthening post-loan management examinations for credit business. In order to prevent post-loan risks for credit business, supervise post-loan management personnel at all levels to fulfill their post-loan management responsibilities and continuously have a full grasp of the customers' risk profiles. We actively conducted regular and irregular examinations on post-loan management for major credit customers and customers with potential risks. Regarding problems discovered during the examinations, we demanded each responsible department to make correction in a timely manner, to strengthen post-loan management and to improve our credit risk management and control capabilities.
- 5. Strengthening the monitoring of overdue loans and loans that were showing other early warning signs, and properly collecting and disposing of non-performing loans. We have strengthened asset quality screening and management of loans associated with risk warnings, formulated risk prevention and control measures in a timely manner, and firmly prevented loans from turning into non-performing loans; we have worked out "one-customer, one-policy" risk mitigation plans in light of the specific situations of non-performing loans, and enhanced collection efforts and efficiency through non-litigation collection, litigation or arbitration collection, enforcement of notarization and credit assignment; we have established good communication mechanisms with peer institutions and government departments to maintain an open channel to convey information, and jointly address potential problems arising from corporate operations by concerted efforts.
- 6. Strengthening the construction of credit team and promoting high-quality and effective development of the credit business. With the purpose of "reality in touch, demand satisfaction, rapid improvement and effectiveness", we conducted themed training through external experts and internal business backbone personnel. Supplemented with tests or exams, we kept enhancing the training and guidance for credit line staff, improved the business ability and risk compliance awareness of our credit line staff across the Bank and established an enterprise risk control culture that was able to prevent and control substantial risks and cases.

### Operational risk

Operational risk refers to the risk of loss arising from inadequate or problematic internal procedures, employees and information technology systems, and external events.

We continuously strengthened the prevention and control measures of operational risk and prevent systematic operational risks and major operational risks losses. As of the end of the Reporting Period, there was no material operational risk event and case risk event.

(The financial data of the Bank expressed in RMB unless otherwise stated)

As the top decision-making body of our operational risk management, our Board bears the ultimate responsibility for monitoring the effectiveness of operational risk management, works out operational risk management strategies and general policies that are consistent with our strategic objectives and applicable to the Bank, and regularly reviews the operational risk reports submitted by our senior management to fully understand our overall operational risk management and the effectiveness of major operational risk events handled by our senior management. Our Board of Supervisors is responsible for supervising the performance of duties by our Board and senior management on operational risk management and providing relevant supervision opinions. Our senior management is responsible for implementing the operational risk management strategies, overall policy and system approved by our Board, formulating, reviewing periodically and supervising the implementation of policies, procedures and operating regulations of the operational risk management, and adopting corresponding risk control measures to comprehensively prevent and control operational risks. The Bank has set up Operational Risk Management Committee which is responsible for operational risk prevention and control across the Bank. During the Reporting Period, the Bank constantly improved the prevention and control system of operational risk, gradually accomplished the operational risk prevention and control work structure of the case prevention prospect, the stage-gate antedisplacement and methods of case prevention, and improved the long-term mechanism of prevention and control of case and operational risk. We intensified operational risk management mainly in the following aspects.

- 1. Reinforce internal control level. We optimized the system, process and standards, strengthened special inspections and risk assessment of key businesses, strengthened the implementation and execution of regulations mechanism, and guarded against the potential dangers of operational risk based on the analysis of key indicators of risk control and early warnings.
- 2. Promote the publicity of compliance culture. We organized publicity, training and competitions, adhered to the guidance of culture, organized a series of training courses on compliance management, embedded the concept of "prioritizing internal control and establishing compliance foundation", built a solid line of defense for business development risks.
- 3. Strengthen the management and control of employee behavior. We implemented daily check, work shift, compulsory vacation, observed the abnormal behavior of employees; we conducted a comprehensive daily check of cases (risks), studied and judged the risk situation of cases, mastered the ideological dynamics of employees, enhanced their awareness and ability of case prevention, and consolidated the foundation of prevention and control.
- 4. Raise the level of risk control in science and technology. We paid close attention to operation and maintenance, contingency plans and outsourcing business; improved the quality and efficiency of project construction; we conducted penetration tests on Internet information systems, strengthened prevention and control work, such as routine inspection and potential dangers of safety investigations, ensured the safe operation of the system; we carried out special check of the outsourcing risks of information technology, ensured the completeness, compliance and effectiveness of the outsourcing management of information technology.

(The financial data of the Bank expressed in RMB unless otherwise stated)

#### Market risk

Market risk refers to the risk of any loss in our on-balance-sheet and off-balance-sheet activities caused by any adverse change in market prices (interest rates, exchange rates, stock prices and commodity prices). The market risks we face mainly include interest rate risk and exchange rate risk. Our market risk management aims at controlling market risks at an acceptable and reasonable range and achieving continuous and healthy development of various businesses.

Our organizational system for market risk management is jointly constituted by the Board and its committees, the Board of Supervisors, senior management and its Centralized Risk Management Committee and Market Risk Management Committee, Risk Management Department, Internal Audit Department, Assets and Liabilities Management Department, International Business Department, Financial Markets Department, each business department and branches of head office. The Board assumes ultimate responsibility for market risk management and is responsible for organizing bank-wide market risk management. The Market Risk Management Committee under the senior management is the Bank's deliberation and decision-making body for market risk management and is responsible for deliberating on major market risk management issues. Each department carries out its work in accordance with the division of responsibilities.

In accordance with the requirements of the Guidelines on Market Risk Management of Commercial Banks (《商業銀行市場風險管理指引》), Guidelines for the Internal Control of Commercial Banks (《商業銀行內部控制指引》) and Guidelines of Bank Book Interest Rate Risk Management of Commercial Banks (《商業銀行銀行賬簿利率風險管理指引》), we formulated the operation-suiting basic system of market risk and bank book interest rate risk appetite and the basic system for market risk and bank book interest rate risk management, set up market risk and bank book interest rate risk limit indicators, and conducted classification management on transaction accounts and bank accounts. We optimized market risk management system and continued to improve risk management efficiency through such measures as authorization, credit extension, limit, inspection and report.

#### 1. Interest rate risk analysis

Our interest rate risks arise primarily from the mismatch in the repricing periods of interest rates on assets and liabilities and the impact of changes in market interest rates on asset trading positions. We adopted corresponding measures such as identification, measure, inspection and control according to different nature and feature of bank accounts and transaction accounts.

With respect to the repricing risk in assets and liabilities businesses, we mainly measured the interest rate sensitivity gap periodically, analysed the interest rate risk we could bear through the gap and further evaluated the impacts of changes in interest rates on net interest incomes and net values. We took measures in a timely manner to adjust the asset-liability product portfolio and ceiling and the pricing method of deposit and loan interest rate to ensure the risk level control is within the acceptable range, in line with internal and external management needs.

With respect to the interest rate risk of asset trading positions, we paid close attention to the domestic and oversea macro economy conditions and market liquidity changes and conducted market risk control through such measures as position setting and limit control. We used system to conduct measurement, inspection and daily management on market risk, implemented valuation to transaction positions every day, continuously inspected transaction limits, stop-loss limits and other indicators, and regularly and effectively monitored, managed and reported the implementation of risk limits.

(The financial data of the Bank expressed in RMB unless otherwise stated)

#### 2. Interest rate sensitivity analysis

We use sensitivity analysis to measure the potential effect of changes in interest rates on our net interest income. The following table sets forth, as at December 31, 2022 and 2021, the results of our interest rate sensitivity analysis based on our assets and liabilities at the same date.

		Unit: RMB'000 changes of st income December 31, 2021
+ 100 basis points parallel move in all yield curves	(250,415)	(142,445)
- 100 basis points parallel move in all yield curves	250,415	142,445

The table below illustrates the potential impact of 100 basis points move in all yield curves on the other comprehensive income of the Bank.

		Unit: RMB'000
	Changes of other comprehensive income	
	December 31, 2022	December 31, 2021
+ 100 basis points parallel move in all yield curves - 100 basis points parallel move in all yield curves	(155,275) 161,066	(275,385) 284,923

### 3. Exchange rate sensitivity analysis

Exchange rate risk is the risk of adverse movements of exchange rate resulting in losses on the foreign currency exposure, which is due to the currency structure's imbalance between foreign currency assets and liabilities. Currently, our exchange rate risk arises primarily from the temporary risk of conversion of proceeds from overseas H Share offering due to exchange rate fluctuations, and the percentage of such capital is low, therefore, the adverse effect of exchange rate risk has been kept under our control. The following table sets forth, as at December 31, 2022 and 2021, the results of our exchange rate sensitivity analysis based on our assets and liabilities at the same date.

		Unit: RMB'000	
	Expected changes of profit/(loss) before tax		
	December 31, 2022	December 31, 2021	
1% increase in foreign exchange rate against RMB	1,948	7,869	
1% decrease in foreign exchange rate against RMB	(1,948)	(7,869)	

(The financial data of the Bank expressed in RMB unless otherwise stated)

#### Liquidity Risk Management and Analysis

Liquidity risk refers to the risk that the commercial banks cannot timely obtain sufficient funds at reasonable costs for repaying mature debts, performing other payment obligations and satisfying other capital needs for normal business operation.

Our liquidity risk management aims at fully identifying, measuring and monitoring the liquidity risk in our business lines and links by establishing and continuously improving the strategies, policies, procedures and management systems of liquidity risk management; ensuring sufficient funds to meet the needs for paying debts due and funding business operation in normal operation and stressful situations; and achieving the coordination and unity between safety, liquidity and profitability in business development to promote our sustainable and healthy operation.

To improve the effectiveness of liquidity risk management, we have established a governance structure for liquidity risk management according to the principle of separating the functions of formulating, implementing and supervising liquidity risk management policies, which provides the duties and reporting lines of the Board and its committees, the Board of Supervisors, senior management and its Centralized Risk Management Committee, Liquidity Risk Management Committee and our related departments, branches and sub-branches in respect of liquidity risk management. We have implemented a stable liquidity risk appetite better suiting our current development. Currently, our liquidity risk management policies and systems are in line with regulatory requirements and our management needs.

We carry out centralized management on liquidity risk. By improving the system for liquidity risk management, we fully identify, accurately measure, continuously monitor, effectively control and timely report liquidity risk from two aspects: short-term provision and mid-and-long term structure with the information system for liquidity risk management, continuously monitor and analyse the future cash flow and various limits and indicators, and periodically conduct stress testing to judge whether we have the ability to meet the liquidity needs in extreme cases. In addition, we have formulated a liquidity risk contingency plan which we regularly test and evaluate.

We hold adequate high-quality liquid assets to ensure our liquidity needs, and have sufficient funds to meet unforeseeable potential payment needs in daily operation. Most of our funds are from customer deposits, which constituted a stable fund resource due to their steady growth, wide varieties and diversified terms during the Reporting Period.

With a sound and compliant internal control system for liquidity risk management, we carry out special internal audit on liquidity risk in due course and form an audit report which will be submitted to the Board.

(The financial data of the Bank expressed in RMB unless otherwise stated)

In 2022, while paying close attention to changes in macro finance and economy, we continuously enhanced fine management of liquidity risk. During the Reporting Period, we intensified liquidity risk management mainly in the following aspects:

- 1. We continuously optimized liquidity risk management and improved the system for liquidity risk management.
- 2. We intensified our efforts in marketing of deposits, particularly the marketing of personal savings and stable deposits from quality small and medium-sized customers, to promote the growth of various deposits and continuously improve the overall stability of our liabilities.
- 3. We paid close attention to financial and economic situations at home and abroad and changes of market liquidity, and made prudent and reasonable judgement to timely adjust our assets and liabilities management strategies; continuously and dynamically monitored various indicators and limits management of liquidity risk through the information system for liquidity risk management and made fund arrangements in advance to ensure sufficient provisions and controllable liquidity risks.
- 4. We continuously optimized asset-liability structure by constantly intensifying the bidirectional management of assets and liabilities, improving the stability of liabilities through multiple channels, rationally arranging for asset issuance and avoiding centralized maturity of liabilities.
- 5. We designed several stress scenarios and conducted periodic liquidity risk-related stress testing in strict accordance with relevant provisions under the Administrative Measures on Liquidity Risk Management of Commercial Banks (《商業銀行流動性風險管理辦法》) issued by China Banking and Insurance Regulatory Commission, various macro and micro factors which might affect our liquidity and taking into account the features, scale, nature, complexity and risk profile of our business.

As of the end of the Reporting Period, we witnessed a liquidity ratio of 73.47%, 48.47 percentage points higher than relevant regulatory requirements; a high-quality liquidity asset adequacy ratio of 173.40%, 73.40 percentage points higher than relevant regulatory requirements; and a liquidity matching ratio of 144.65%, 44.65 percentage points higher than relevant regulatory requirements, which reflected that our major liquidity indicators were much higher than regulatory requirements.

(The financial data of the Bank expressed in RMB unless otherwise stated)

#### Information Technology Risk Management

Information technology risks represent operational risk, legal risk, reputational risk and other types of risks caused by natural factors, human factors, technical loopholes and management failure arising from the process of using information technology in commercial banks.

The Bank has established comprehensive information technology risk management system in accordance with *Guidelines on the Information Technology Risk Management of Commercial Banks*, *Regulatory Guidelines on the Business Continuity of Commercial Banks*, *Measures for the Regulation of Risks in the Information Technology Outsourcing by Banking and Insurance Institutions* and the *Measures for the Commissioning and Change of Important Information Systems of Banking Institutions* and prevented major information technology risk events through technical and management measures, so as to ensure the smooth operation of the information system, and support rapid development of business. As of the end of the Reporting Period, there were no major information technology risk events.

The information technology risk management organization system of the Bank consists of the Board of Directors, senior management, Information technology management committee, Information technology risk management committee, System development department, IT department, IT innovation center, Operation management department, Risk management department, Internal audit department and information technology personnel at the level of branch and sub-branch. The Board of Directors assumes the ultimate responsibility for information technology risk management and reviews information technology risk management preferences, limits, and overall risk profile, etc. The senior management is responsible for organizing the Bank's information technology risk management, and the Risk management department is responsible for taking the lead in conducting specific work. The Information technology management committee is responsible for reviewing major issues, such as the construction of information technology projects and the annual information technology work plan. The Information technology risk management committee is responsible for reviewing major issues concerning information technology risks, such as risk assessment reports and risk profile reports.

The information technology risks of the Bank mainly include network security risk, business continuity risk and outsourcing risk. The network security risk is mainly reflected in the threat of hackers and viruses on the security of the internet information system and client applications. The business continuity risk is mainly reflected in the highly reliance of business on information systems, and the information technology system becomes increasingly complex while customers' requirements for service levels are constantly rising. The outsourcing risk is mainly reflected in the high reliance of the construction and continuous upgrading of information systems on outsourcing companies, and thus there may be sensitive information leakage, unstable quality of development and testing, and abnormal service termination of outsourcers. The Bank mainly adopted the following measures to cope with the aforementioned risks.

1. We strictly divided the network area with logical separation between the internet information system and the internal system, and established the information security in-depth defense system through various technical measures; we regularly carried out system penetration testing and vulnerability scanning to guard against potential threats in time; we organized attack and defense drills to improve the practical security protection experience and skills of staff, and introduced third-party security services to assist to improve safety protection capability.

(The financial data of the Bank expressed in RMB unless otherwise stated)

- 2. We established the business continuity management system to identify important business and important information system, and clarify business and system operation interruption recovery targets, and made business continuity plan and contingency plans; we continuously promoted the construction of business continuity resources, and were equipped with capabilities for dealing with site-level and city-level disasters through high availability technology and the construction of disaster preparedness center.
- 3. We strengthened the outsourcing management, ensured data security through desensitization and other technical measures, formulated outsourcing contingency plans, and carried out outsourcing invalid drills and risk assessment of important outsourcers to improve outsourcing emergency response capabilities; we improved the percentage of labor outsourcing mode to reduce direct reliance on outsourcers; we signed outsourcing service level agreement, introduced third-party testing institutions to help to conduct project testing, and specified requirements for project deliverables to control project quality.

#### **Environmental and Social Risk**

The Bank has effectively established an organizational structure for environmental and social risk management that functions at different levels. Acting as the supreme policy-making body for environmental and social risk management, the Board of Directors is responsible for the establishment of green finance management structure, determination of green finance development strategy, regular review of the achievement of environmental objectives, review of green finance and environment-related disclosures, and assessment of environmental and climate change related risks to ensure that an appropriate and effective risk management system is established to address environmental and social related risks. At the same time, the Bank has set up a Development Strategy Committee at the Board level to review the green credit development strategy and ensure a high-level, high-quality and high-efficiency development of green finance business.

Senior management is responsible for setting environment-related targets, establishing green credit mechanisms and processes, clearly defining responsibilities and authority, conducting internal control inspections and assessments, and reporting regularly to the Board of Directors on green credit and other environment-related developments. Each department of the head office of the Bank and each branch office shall be responsible for the implementation of specific work related to the environment according to their respective responsibilities. Among them, the Credit Approval Department is the lead management department for green finance of the whole bank, responsible for improving green finance system construction, collecting green finance-related statistical data and organizing green finance training; as the centralized risk management department, the Risk Management Department is responsible for the risks related to green finance; other departments and branch offices are responsible for coordinating relevant specific work.

(The financial data of the Bank expressed in RMB unless otherwise stated)

The Bank actively responds to the national carbon dioxide peaking and carbon neutrality goals, earnestly implements the provisions of the Guidelines on Green Finance for the Banking and Insurance Industries《銀行業保險業綠色金融指引》, Green Credit Guidelines《綠色信貸指引》 and other regulations, fully improves the early warning and response mechanism of environmental and social risks based on our actual situation, and constantly improves the environmental and social risk management system. In 2022, the Bank mainly adopted the following measures to strengthen environmental and social risk management:

- 1. The Bank implemented differentiated and dynamic credit extension strategies and risk management systems for industries and enterprises exposing to different environmental and social risks, and has set the overall credit strategy of "compliance with laws and regulations and controllable risks; optimizing investment and supporting on the basis of merit; innovating services and enhancing efficiency", established the access standards for green credit projects, and emphasized the support for green, low-carbon and circular economies, such as manufacturing green and energy-saving products, promoting infrastructure construction, leading the development of green agriculture, and promoting the improvement of ecological environment. Projects and enterprises that violate national policies and may have a significant adverse impact on the environment and society were rejected.
- 2. The Bank paid close attention to the potential environmental and social risks in the investment and financing business and continuously strengthened the identification, analysis, mitigation, control and reporting of environmental and social risks. The Bank incorporated environmental and social risk considerations in customer access, pre-credit investigation, credit approval, contract management, credit funds disbursement, post-loan management and other steps to identify potential environmental and social risks in the course of operation and formulate the countermeasures. Furthermore, the Bank regularly organized internal audits on green credit, accountability should be executed in case of any major issue and ensure the sustainable and effective development of green credit through corresponding incentive and restraint measures.
- 3. The Bank proactively undertook responsibility for green and low-carbon development through full accurate and comprehensive implementation of the new development philosophy, devoting ourselves and starting from us. Taking into account the actual situation and future development plan of the Bank, the Bank set and improved environmental targets in respect of emission reduction, waste reduction, energy conservation and water conservation, regularly reviewed the achievement of the targets, promoted green business development, publicized and implemented awareness of environmental protection, and continuously improved the performance of its own operating environment. Furthermore, the Bank actively addressed risks and challenges brought about by climate change. Based on the analysis of the Bank's own environmental and geographical location and the changes in policies, laws, technologies and markets brought about by climate change, the Bank analyzed the impact of potential risks from physical risks and transition risks and formulated relevant countermeasures to promote steady, green and sustainable development of the Bank.

(The financial data of the Bank expressed in RMB unless otherwise stated)

### **10 SEGMENT REPORTING**

The following segment operating results are presented by business segment. The Bank's main businesses include corporate banking, retail banking, financial market business and others. The following table sets forth a summary of the operating results of each business segment of the Bank for the periods indicated.

			UI	nit: RMB'000
	202	2	202	1
	Segment		Segment	
	profit		profit	
	before		before	
Item	income tax	Ratio %	income tax	Ratio %
Corporate banking	602,506	59.39	303,576	32.49
Retail banking	246,990	24.35	233,324	24.97
Financial markets	125,054	12.33	383,317	41.03
Others	39,932	3.93	14,089	1.51
Total	1,014,482	100.00	934,306	100.00

			UI	nit: RMB'000
	202	2	202	1
	Segment operating		Segment operating	
Item	income	Ratio %	income	Ratio %
Corporate banking	2,246,375	57.57	2,069,117	54.79
Retail banking	611,374	15.67	480,767	12.73
Financial markets	997,962	25.57	1,211,922	32.09
Others	46,286	1.19	14,513	0.39
Total	3,901,997	100.00	3,776,319	100.00

(The financial data of the Bank expressed in RMB unless otherwise stated)

#### 11 **BUSINESS REVIEW**

### Corporate Banking Business

Adhering to the management tenet of "basing on local conditions, serving small and medium-sized enterprises, paying attention to the people's livelihood and caring for the citizens", we actively participate in economic construction and social development, and provide our corporate customers with diversified financial products and services to support their business needs.

#### **Corporate loans**

As at the end of the Reporting Period, the balance of our corporate loans amounted to RMB69,546 million, representing an increase of 14.25% as compared to the beginning of the year. In particular, our loans to medium to large enterprises amounted to RMB24,258 million, accounting for 34.88% of our total corporate loans as of the same date, our loans to small and micro enterprises amounted to RMB45,243 million, accounting for 65.05% of our total corporate loans as of the same date, our other corporate loans amounted to RMB45 million, accounting for 0.06% of our total corporate loans as of the same date. The majority of our corporate loan customers are enterprises incorporated or otherwise having their primary operations in Sichuan Province, in particular Chengdu and Luzhou. Corporate loans have been the largest component of our loan portfolio.

#### **Bill discounting**

Bill discounting refers to the bank acceptance bills and commercial acceptance bills purchased by the Bank from our corporate customers at prices lower than the par value. We only buy bank acceptance bills and commercial acceptance bills from corporate customers which meet our credit requirements, which is a form of providing short-term financing for such customers.

We also operate rediscounting and interbank bill discounting businesses in our financial markets business segment. Based on the said businesses, we can resell discounted bills to the PBoC or other commercial banks, which will bring us extra current assets and additional revenue in interest spread.

As at the end of the Reporting Period, our discounted bills amounted to RMB823 million.

#### **Corporate deposits**

As at the end of the Reporting Period, the balance of our corporate customer deposits amounted to RMB45,480 million, accounting for 41.56% of the total deposit balance. We offer our corporate customers RMB time and demand deposits. The RMB time deposits we offered to corporate customers have maturities ranging from three months to five years. We also offer negotiated deposit products that have customized interest rates and maturities and other terms. Besides, we provide call deposit products, which have higher interest rates than demand deposits and reserve certain flexibility of demand deposits (customers may send a notice in advance to withdraw the deposits). Our corporate deposit customers primarily include government agencies such as financial, transportation and social security institutions, public institutions, state-owned enterprises and large private corporations.

(The financial data of the Bank expressed in RMB unless otherwise stated)

#### **Corporate products**

For financing needs of corporate customers, we innovated many customized products to meet customers' different financing needs.

We have rolled out "Tian Tian Loan" featuring one-time credit extension, recycling and a favorable treatment of interest-free repayment in the first seven days during each extension; "Shui Jin Loan" and "Shui e Loan", which are credit products that take tax payment as the main basis of credit extension; "Piao e Loan", with the value-added tax invoicing amount as the main basis of credit extension; "Le Ye Dai", "Piao Bao Tong" and "E Lu Dai", which provide supply chain financial services around the upstream and downstream enterprises of core enterprises; we provide micro and small enterprises with "CBD Loan" without collateral and that can be borrowed and repaid at any time; "Fang Hao Loan" and "Fang Man Loan", which are housing secured loan products providing the one-stop online mortgage registration rolled out based on the mode of "Internet + Real Estate Registration"; "Zheng Cai Loan", with the government purchase orders as the basis of credit extension and other products, to offer customers efficient and convenient financing services by giving full play to the agile decision-making advantage of the local legal-person institution.

#### **Corporate banking customer base**

As at the end of the Reporting Period, we had a total of 37,345 corporate banking customers, representing an increase of 6,110 or 19.56% year-on-year. The rapid growth of our corporate banking business is underpinned by our strong customer base. By studying the specific financial needs of corporate banking customers, we have launched a broad range of products and services with specific features targeting selected groups of customers, and meanwhile, we have also established a special customer relationship management system, which allows us to closely track our customers' and their partners' business transactions with our Bank, enabling us to offer customized financial services to them.

#### Financial services for micro and small enterprises

We have earnestly implemented the requirements of the Central Committee of the Communist Party of China and the State Council on coordinating the prevention and control of the COVID-19 epidemic and economic and social development, and have done a good job in the stability on the six fronts (namely, employment, financial sector, foreign trade, foreign and domestic investments, and market expectations) and security in the six areas (namely, employment, basic living needs, operations of market entities, food and energy security, stable industrial and supply chains, and the normal functioning of primary-level governments); we have effectively improved the quality and efficiency of financial services for micro and small enterprises by increasing efforts on the use of policies and instruments and strengthening the multiple cooperation among the banks, government, guarantors and enterprises from abroad and by strengthening the deployment of technology, building teams, innovating products, streamlining procedures, reducing fees and profits, optimizing services and deepening the assessment at home. Meanwhile, in order to better meet the financing requirements of micro and small enterprises, we have constructed the Huirongtong Small Micro Loan Center, an institution specialized in serving small and micro enterprises. As at the end of the Reporting Period, our loan balance to micro and small enterprises amounted to RMB51,298 million. The number of micro and small customers was 8,609. The balance of our inclusive finance loans to micro and small enterprises amounted to RMB10,272 million, where the number of micro and small customers was 8,374, with a weighted average loan interest rate of 6.42%.

(The financial data of the Bank expressed in RMB unless otherwise stated)

#### Retail Banking Business

We provide our retail customers with a wide range of financial products and services, including deposits, loans, card services, wealth management as well as collection and remit tax and other intermediary businesses. We have a broad retail customer base.

As of December 31, 2022, we had 1,286,000 retail banking customers, representing an increase of 132,000 or 11.44% as compared to the end of 2021, and with total retail deposits of RMB61,885 million and total loans of RMB12,458 million.

We classify our retail customers into basic customers (with financial assets balance of less than RMB500,000), value customers (with financial assets balance of RMB500,000 (inclusive) to RMB1,000,000), high-end customers (with financial assets balance of RMB1,000,000 (inclusive) to RMB3,000,000), and high-net-worth customers (with financial assets balance exceeding RMB3,000,000). As of December 31, 2022, we had 8,617 high-end customers, representing an increase of 2,327 or 37% as compared to 2021, and 1,620 high-net-worth customers, representing an increase of 422 or 35.23% as compared to 2021.

#### **Retail deposits**

The balance of retail deposits was RMB61,885 million, representing an increase of RMB10,104 million or 19.51% as compared to 2021, of which, the large certificates of deposit business increased RMB1,451 million as compared to 2021.

#### **Retail loans**

We provide our retail customers with personal business loans, personal consumption loans as well as personal residential and commercial mortgage loans. As of December 31, 2022, the total retail loans were RMB12,458 million, representing a net increase of RMB2,290 million or 22.52% as compared to the previous year.

#### **Bank cards**

As of December 31, 2022, the number of historical accumulated cards issued to retail banking customers was 1,448,600 and the stock of cards was 1,208,800, representing an increase of 119,100 or 8.96% as compared to 2021.

#### Wealth management

We provide our customers with Jin Gui Hua series wealth management products based on their risk and return appetites. Our wealth management funds are mainly invested in assets such as debt securities and money market instruments.

In 2022, the total amount of the wealth management products sold by us was RMB18,484 million. As of December 31, 2022, we had 47,788 customers for our wealth management products, of which 47,747 were retail customers and 41 were institution customers, with a balance on current products of RMB16,309 million and the performance comparison benchmark of wealth management products ranging from 3.7% to 5.1%.

#### **Precious metal services**

We provide our retail customers with precious metal products and services. We commenced sales agency service for precious metal from 2018. As of December 31, 2022, our agency sales of precious metal amounted to RMB1,542,000, representing an increase of RMB57,800 or 3.89% as compared to the end of 2021.

(The financial data of the Bank expressed in RMB unless otherwise stated)

### **Financial Market Business**

In 2022, in the face of complex changes in the macro environment, market environment and regulatory environment, we fully analysed the macroeconomic and financial regulatory situation and implemented a series of regulatory requirements to prevent and control financial risks. As a result, all types of financial market business maintained a sound development.

Our financial market business mainly consists of money market transactions business and investment business.

#### Money market transactions business

Our money market transactions include: interbank deposits, interbank lending, bond repurchase, bill rediscount, and issuance of interbank certificates of deposit. During the Reporting Period, we actively participated in money market transactions and the total volume of money market transactions increased interbank market activity and were awarded the "2022 Interbank Market Best Progress Award" by China Foreign Exchange Trade System. We focused on the management and maintenance of interbank clients, maintained credit sustainability with them, and strived to increase interbank client stickiness while maintaining the diversification and dispersion of our counterparties. In 2022, we successfully completed the issuance of tier-two capital bonds of RMB800 million.

#### 1. Interbank deposits

At the end of the Reporting Period, the balance of deposits from banks and other financial institutions was RMB680 million, representing a year-on-year increase of RMB69 million or 11.35%, of which the balance of time deposits from banks was RMB122 million, representing a year-on-year decrease of 72.27%, and the balances of demand deposits from banks and settlement accounts were RMB558 million, representing a year-on-year increase of 226.66%. The balance of deposits with other banks was RMB233 million, representing a year-on-year decrease of RMB741 million or 76.08%, of which the balance of time deposits with other banks was RMB233 million, representing a year-on-year decrease of demand deposits with other banks and settlement accounts were RMB233 million, representing a year-on-year decrease of 100%. The balances of demand deposits with other banks and settlement accounts were RMB233 million, representing a year-on-year decrease of 14.23%. The large change in interbank deposits was mainly because the year-on-year base of interbank deposit of the Bank is small, while the scope of change is larger in respect of adjustment according to the business needs.

#### 2. Interbank lending

At the end of the Reporting Period, the balance of our interbank placement was RMB3,476 million, representing a year-on-year increase of RMB161 million or 4.86%; the balance of interbank lending was RMB512 million, representing a year-on-year increase of RMB500 million or 4,121.67%. The main reasons were: first, we received certain interbank liabilities mainly through the positive buy-back, reducing the interbank placement; second, the interbank lending base was small at the same period, resulting in a significant scope of change.

#### 3. Bond repurchase

At the end of the Reporting Period, the balance of our positive buy-back was RMB5,112 million, representing a year-on-year increase of RMB3,812 million or 293.24%, mainly because we received certain short-term capitals through the positive buy-back at the end of the Reporting Period. The balance of counter buy-back was RMB5,008 million, representing a year-on-year decrease of RMB1,469 million or 22.68%, mainly based on the needs of business structure adjustment, which led to a corresponding decrease in business financing of counter buy-back.

(The financial data of the Bank expressed in RMB unless otherwise stated)

### 4. Bill rediscount

At the end of the Reporting Period, we held RMB442 million of rediscounted bills, representing a year-on-year decrease of RMB938 million or 67.97%, mainly due to the general small size of rediscounted bills, while we decreased certain rediscounted bills according to the business needs this year.

### 5. Issuance of interbank certificates of deposit

At the end of the Reporting Period, the balance of our interbank certificates of deposit was RMB8,616 million, representing a year-on-year decrease of RMB6,917 million or 44.53%, mainly because the Bank reduced the issuance of interbank certificates of deposit as our base deposits grew well, resulting in a decrease in the balance of interbank certificates of deposit as compared to the end of the previous year.

#### Investment business

### 1. Bond investment

In 2022, the conflict between Russia and Ukraine has hit global supply chains and further pushed up global inflation, prompting central banks of various countries to raise interest rates in response. However, the aggressive interest rate hikes in the US generated a huge spillover effect, with non-US currencies depreciating sharply, exacerbating the economic woes of various countries and increasing downward pressure on the global economy. As the domestic epidemic constantly recurred and real estate continued to decline, the economy faced the triple pressures of "shrinking demand, supply shock and weakening expectations", the central bank adopted a "We take the initiative" monetary policy, and the liquidity remained reasonable and sufficient. The central bank cut MLF and open market operation rates at the beginning of the year to stabilize the domestic economy, and the bond market yields fluctuated downward. However, since February, global inflation continued to deteriorate, the Federal Reserve launched the process of raising interest rate in March, while the real estate policies in many domestic areas were relaxed gradually and the easing of credit went even further, promoting bond market yields fluctuated upwards. However, the geopolitical conflict between Russia and Ukraine overlaid with the domestic epidemic in late March was more severe than expected, driving bond market yields downward again. In the second quarter, with the marginal easing of the epidemic in Shanghai, the gradual advancement of the resumption of work and production, a series of credit-easing policies to stimulate economic recovery, coupled with the pressure of local debt supply, the bond market was under pressure again. In the third quarter, the domestic debt market continued to shake sharply, with the outbreak of loan suspensions in early July and the subsequent refusal of real estate suppliers to repay loans which increased downward pressure on real estate, compounded by recurring epidemics, the downward pressure on the domestic economy increased again. As a result of this, the central bank cut interest rates in excess of expectations in mid-August to stabilize the economy and bond yields fell sharply to a new low for the year. However, after decreasing the rate, the RMB continued to be depreciated and interest rates pivoted back up under the pressure of exchange rate, overlaid with the introduction of a series of new domestic policies on economic stabilization measures and the Federal Reserve hawkishly raised interest rates by 75 percentage points in September, domestic bond yields rebounded sharply. In the fourth quarter, with the optimization of epidemic prevention and control measures and the further introduction of real estate financing support policies, bond market yields rose sharply and the subsequent triggered stampede of fund and wealth management redemptions exacerbated the bond market decline again, with bond market yields hitting new highs for the year.

(The financial data of the Bank expressed in RMB unless otherwise stated)

As at the end of the Reporting Period, we optimized and adjusted the total amount and structure of bond investment according to the bond market conditions and our needs of asset allocation. At the end of the Reporting Period, our bond investment amounted to RMB29,729 million, representing a year-on-year decrease of RMB248 million or 0.83%, among which, the balance of treasury bonds was RMB3,240 million, representing a year-on-year decrease of RMB901 million or 21.76%; the balance of policy financial bonds was RMB7,730 million, representing a year-on-year increase of RMB2,949 million or 61.68%; and the balance of debt securities issued by local governments was RMB952 million, representing a year-on-year decrease of RMB4,948 million or 28.06%; the balance of debt securities issued by commercial banks was RMB5,120 million, representing a year-on-year increase of RMB5,120 million, representing a year-on-year decrease of RMB5,120 million, representing a year-on-year increase of RMB5,120 million, representing a year-on-year increase of RMB2,678 million or 109.66%.

#### 2. SPV investment

During the Reporting Period, we actively reduced SPV investment. At the end of the Reporting Period, our SPV investment was RMB16,246 million, including RMB7,514 million for public offering monetary funds, RMB5,171 million for trust plans, RMB3,561 million for asset management plans. Our SPV investment increased by RMB6,162 million or 61.11% as compared to the beginning of the year, mainly due to the decreased investment in the bank wealth management products, trust plans and asset management plans, and the increased investment in public funds.

#### **Financial Consumer Rights Protection**

During the Reporting Period, we closely followed the new developments in regulation in our work on consumer rights protection, reinforced the basic work, continuously strengthened the high-level design and guidance, constantly improved the overall level of our work on consumer rights protection by focusing on the improvement of institutions and mechanisms as well as quality service.

- 1. Strengthening the guidance on strategic planning. The Bank's 14th Five-Year Plan made a general plan on the consumer rights protection which incorporates the consumer rights protection into corporate governance, construction of corporate culture and business development strategies. The Board of Directors of the Bank assumes the ultimate responsibility for consumer rights protection work by means of making general planning and providing guidance on consumer rights protection work as well as supervising the strategic goals, policies and measures of consumer rights protection work, so as to effectively facilitate our work on financial consumer rights protection.
- 2. Optimizing the construction of organizational structure. We set up an organizational structure with the Internal control and compliance department as the lead management department mainly comprising Operation management department, Retail banking customers department, IT department, Administration department, Inclusive finance department, Assets and liabilities management department, Electronic banking department of Chengdu Branch and other functional departments of consumer rights protection to collectively promote the work on consumer rights protection.
- 3. Improving the consumer rights protection system. In 2022, we formulated and issued systems including the Administrative Measures on the Review of Financial Consumer Rights Protection, so as to continuously improve our consumer rights protection system.

52

## Management Discussion and Analysis

(The financial data of the Bank expressed in RMB unless otherwise stated)

- 4. Improving the management and control mechanism of the full process. Our new products and services are subject to inspection of the Internal control and compliance department before the launch to ensure that these products and services comply with the requirements of consumer rights protection work. The publicity and marketing of products and services released to the public are required to be reviewed level by level to ensure that the marketing and publicity follow the requirements. As for the problems found in the after-sales management and exposed upon the consumer complaints, besides immediate rectification, we are also subject to make origin-tracing efforts and fix the aspects with problems by means of establishing the traceability and rectification mechanism.
- 5. Vigorously popularizing public education. The Bank proactively performs social responsibility and popularizes public education by fully combining the financial knowledge promotion and education with the improvement of brand image to identify the topic, content, form and targeted people of this publicity, which primarily covers college students, migrant workers, the middle-aged and senior people, rural residents and other groups, and effectively carries out over 30 different kinds of promotional and educational campaigns to enrich the financial knowledge of the masses effectively and reinforce the awareness of risk prevention.

### I. CHANGES IN SHARE CAPITAL

In 2022, the Bank's share capital remained unchanged.

### **II. STATEMENT OF SHAREHOLDING STRUCTURE**

				Un	it: Share, %
	December 31, 2021		Increase (decrease) during the	December	31, 2022
	Quantity	Percentage	Reporting Period	Quantity	Percentage
Total share capital	2,717,752,062	100.00%	-	2,717,752,062	100.00%
Domestic Shares held by legal person	1,914,501,140	70.44%	(95,897)	1,914,405,243	70.44%
Domestic Shares held by natural person	50,130,922	1.85%	95,897	50,226,819	1.85%
H Shares	753,120,000	27.71%	-	753,120,000	27.71%

# III. PURCHASE, SALE AND REDEMPTION OF LISTED SECURITIES OF THE BANK

During the Reporting Period, no listed securities of the Bank have been purchased, sold or redeemed by the Bank.

54

### **IV. DETAILS OF SHAREHOLDERS**

As at the end of the Reporting Period, the total number of Shares of the Bank was 2,717,752,062 Shares, consisting of 1,964,632,062 Domestic Shares and 753,120,000 H Shares.

### (I) Shareholding of Top 10 Holders of Domestic Shares of the Bank

						Unit: Share
No.	Name of Shareholders	Class of shares	Number of Shares held at the end of the period	Shareholding percentage	Number of Shares pledged	Number of Share frozen
1	Luzhou Laojiao Group Co., Ltd.	Domestic Shares	390,528,000	14.37%	-	-
2	Sichuan Jiale Enterprise Group Co., Ltd.	Domestic Shares	325,440,000	11.97%	-	-
3	Luzhou Xinfu Mining Industry Group Co., Ltd.	Domestic Shares	325,440,000	11.97%	-	325,440,000
4	Luzhou Municipal Finance Bureau	Domestic Shares	193,853,760	7.13%	-	-
5	Luzhou State-owned Assets Operation Co., Ltd.	Domestic Shares	173,568,000	6.39%	-	-
6	Luzhou Xinglu Jutai Real Estate Co., Ltd.	Domestic Shares	110,059,035	4.05%	-	-
7	Chengdu Modern Agricultural Development Investment Co., Ltd.	Domestic Shares	97,252,320	3.58%	-	-
8	Luzhou Industrial Development Investment Group Co., Ltd.	Domestic Shares	88,154,722	3.24%	-	-
9	Luzhou Xinglu Investment Group Co., Ltd.	Domestic Shares	48,659,355	1.79%	-	-
10	Luzhou Laojiao Co., Ltd.	Domestic Shares	43,392,000	1.60%	-	-

# (II) Interest and Short Positions of Substantial Shareholders and Other Persons in Shares and Underlying Shares under the Regulations of Hong Kong

To the knowledge of the Directors or chief executive of the Bank, as at December 31, 2022, interests and short positions of the following persons (other than the Directors, Supervisors and chief executives of the Bank) had or were deemed to have in the Shares and underlying Shares of the Bank which would be required to be disclosed to the Bank and the Hong Kong Stock Exchange under the provisions of Divisions 2 and 3 of Part XV of the SFO or, which were recorded in the register required to be kept pursuant to Section 336 of the SFO, were as follows:

Name of Shareholder	Nature of Interest	Class of Shares	Long position/ short position	Number of Shares directly or indirectly held (share)	Number of Shares owned with derivative interest (share)	Approximate % of issued Shares in the Bank	Approximate % of the relevant class of Shares in the Bank
Luzhou Laojiao Group Co., Ltd.	Beneficial owner	Domestic Shares	Long Position	390,528,000	-		
(瀘州老窖集團有限責任公司) <sup>⑴</sup>	Interest in controlled corporation	Domestic Shares	Long Position	43,392,000	-	_	
				433,920,000		15.97%	22.09%
Sichuan Jiale Enterprise Group Co., Ltd. (四川省佳樂企業集團有限公司) <sup>2)</sup>	Beneficial owner	Domestic Shares	Long Position	325,440,000	-	11.97%	16.56%
JIANG Xiaoying (姜曉英) <sup>四</sup>	Interest in spouse	Domestic Shares	Long Position	334,118,400	-	12.29%	17.01%
Luzhou Xinfu Mining Industry Group Co., Ltd. (瀘州鑫福礦業集團有限公司)	Beneficial owner	Domestic Shares	Long Position	325,440,000	-	11.97%	16.56%
Sichuan Xinfu Industrial Group Co., Ltd. (四川鑫福產業集團有限公司) <sup>(3)</sup>	Interest in controlled corporation	Domestic Shares	Long Position	325,440,000	-	11.97%	16.56%
LAI Dafu (賴大福) <sup>(3)</sup>	Interest in controlled corporation	Domestic Shares	Long Position	325,440,000	-	11.97%	16.56%
GE Xiuqiong (葛修瓊) <sup>③</sup>	Interest in controlled corporation	Domestic Shares	Long Position	325,440,000	-	11.97%	16.56%
Luzhou Industrial Development	Beneficial owner	Domestic Shares	Long Position	88,154,722	-		
Investment Group Co., Ltd. (瀘州產業發展投資集團有限公司) <sup>(4)</sup>	Interest in controlled corporation	Domestic Shares	Long Position	173,809,911	-	_	
				261,964,633		9.64%	13.33%

56

# Changes in Share Capital and Information on Shareholders

Name of Shareholder	Nature of Interest	Class of Shares	Long position/ short position	Number of Shares directly or indirectly held (share)	Number of Shares owned with derivative interest (share)	Approximate % of issued Shares in the Bank	Approximate % of the relevant class of Shares in the Bank
Luzhou Xinglu Investment	Beneficial owner	Domestic Shares	Long Position	48,659,355	_		
Group Co., Ltd. (瀘州市興瀘投資集團有限公司) <sup>(9)</sup>	Interest in controlled corporation	Domestic Shares	Long Position	184,954,062	-	_	
				233,613,417		8.60%	11.89%
Luzhou Municipal Finance Bureau (瀘州市財政局)	Beneficial owner	Domestic Shares	Long Position	193,853,760	-	7.13%	9.87%
Luzhou State-owned Assets Operation Co., Ltd. (瀘州國有資產經營有限公司)	Beneficial owner	Domestic Shares	Long Position	173,568,000	-	6.39%	8.83%
OTX ADVISORY HOLDINGS, INC. <sup>(6)</sup>	Beneficial owner	H Shares	Long Position	135,672,000	-	4.99%	18.01%
LUO Zhipeng (羅志鵬) <sup>(6)</sup>	Interest in controlled corporation	H Shares	Long Position	135,672,000	-	4.99%	18.01%
ZHOU Min (周敏) <sup>⑺</sup>	Interest in controlled corporation	H Shares	Long Position	134,413,200	-	4.95%	17.85%
JNR Asia Corporation Limited <sup>(8)</sup>	Beneficial owner	H Shares	Long Position	130,920,000	-	4.82%	17.38%
WANG Jinhuang(王進煌)®	Interest in controlled corporation	H Shares	Long Position	130,920,000	-	4.82%	17.38%
CITIC Trust Co., Ltd. (中信信託有限責任公司)	Beneficial owner	H Shares	Long Position	90,108,304	-	3.32%	11.96%
Luzhou Fundamental	Beneficial owner	Domestic Shares	Long Position	18,007,680	-		
Infrastructure Construction Investment Co., Ltd. (瀘州市基礎建設投資有限公司) <sup>(9)</sup>	Interest in controlled corporation	Domestic Shares	Long Position	110,059,035	-	_	
				128,066,715		4.71%	6.52%
Luzhou Xinglu Jutai Real Estate Co., Ltd. (瀘州興瀘居泰房地產有限公司) <sup>(9)</sup>	Beneficial owner	Domestic Shares	Long Position	110,059,035	-	4.05%	5.60%
Luzhou Chengnan Construction Investment Co., Ltd. (瀘州市城南建設投資有限公司) <sup>(9)</sup>	Interest in controlled corporation	Domestic Shares	Long Position	110,059,035	-	4.05%	5.60%
China Development Fund Co., Ltd. (國開發展基金有限公司) <sup>®</sup>	Interest in controlled corporation	Domestic Shares	Long Position	110,059,035	-	4.05%	5.60%
Luzhou High-tech Investment Group Co., Ltd. (瀘州市高新投資集團有限公司)	Beneficial owner	H Shares	Long Position	120,000,000	-	4.42%	15.93%
Luzhou Liquor Investment Co., Ltd. (瀘州酒業投資有限公司)	Beneficial owner	H Shares	Long Position	72,000,000	-	2.65%	9.56%

Notes:

- (1) Luzhou Laojiao Group Co., Ltd. is wholly owned by Luzhou State-owned Assets Supervision and Administration Commission (瀘州市國有資產監督管理委員會). Luzhou Laojiao Group Co., Ltd. directly held 390,528,000 Domestic Shares and indirectly held 43,392,000 Domestic Shares through its controlled company Luzhou Laojiao Co., Ltd. (瀘州老窖股份有限公司). By virtue of the SFO, Luzhou Laojiao Group Co., Ltd. Is deemed to be interested in the Domestic Shares held by Luzhou Laojiao Co., Ltd..
- (2) Mr. XIONG Guoming (熊國銘) (i) indirectly held 8,678,400 Domestic Shares through Sichuan Luzhou Jiale Real Estate Co., Ltd. (四川省瀘州市佳樂房地產有限責任公司). Luzhou Yijia Real Estate Development Co., Ltd. (瀘州益 佳房地產開發有限公司) had approximately 92.68% equity interest in Sichuan Luzhou Jiale Real Estate Co., Ltd., Sichuan Jiale Yijia Industrial Co., Ltd. (四川佳樂益佳實業有限公司) had approximately 70.44% equity interest in Luzhou Yijia Real Estate Development Co., Ltd. (四川佳樂益佳實業有限公司) had approximately 70.44% equity interest in Luzhou Yijia Real Estate Development Co., Ltd., and Mr. XIONG Guoming had 80% equity interest in Sichuan Jiale Yijia Industrial Co., Ltd.; and (ii) held 325,440,000 Domestic Shares through Sichuan Jiale Enterprise Group Limited (四川省佳樂企業集團有限公司) and Mr. XIONG Guoming had 80% equity interest in Sichuan Jiale Enterprise Group Limited (四川省佳樂企業集團有限公司). By virtue of the SFO, Mr. XIONG Guoming is deemed to be interested in the Domestic Shares held by Sichuan Luzhou Jiale Real Estate Co., Ltd. and Sichuan Jiale Yijia Industrial Co., Ltd.. Ms. JIANG Xiaoying (姜曉英) is the spouse of Mr. XIONG Guoming and is deemed to be interested in the Domestic Shares held by Mr. XIONG Guoming under the SFO.
- (3) Mr. LAI Dafu and Ms. GE Xiuqiong held 60% and 40% equity interest in Sichuan Xinfu Industrial Group Co., Ltd., respectively. Sichuan Xinfu Industrial Group Co., Ltd. held 92% equity interest in Luzhou Xinfu Mining Industry Group Co., Ltd. By virtue of the SFO, each of Mr. LAI Dafu, Ms. GE Xiuqiong and Sichuan Xinfu Industrial Group Co., Ltd. is deemed to be interested in the Domestic Shares held by Luzhou Xinfu Mining Industry Group Co., Ltd.
- (4) Luzhou Industrial Investment Group Co., Ltd. directly held 88,154,722 Domestic Shares and indirectly held 173,568,000 Domestic Shares through its wholly-owned subsidiary, Luzhou State-owned Assets Operation Co., Ltd. and indirectly held 241,911 Domestic Shares through its wholly-owned subsidiary, Lutianhua (Group) Co., Ltd. (瀘天化(集團)有限責任公司). By virtue of the SFO, Luzhou Industrial Investment Group Co., Ltd. Is deemed to be interested in the Domestic Shares held by Luzhou State-owned Assets Operation Co., Ltd. and Lutianhua (Group) Co., Ltd. (瀘天化(集團)有限責任公司).
- Luzhou Xinglu Investment Group Co., Ltd. directly held 48,659,355 Domestic Shares and (i) indirectly held (5)110,059,035 Domestic Shares through its controlled corporation Luzhou Xinglu Jutai Real Estate Co., Ltd., in which Luzhou Chengnan Construction Investment Co., Ltd. and Luzhou Xinglu Investment Group Co., Ltd. had 45.99% and 51.86% equity interest, respectively. Luzhou Fundamental Infrastructure Construction Investment Co., Ltd. had approximately 50.82% equity interest in Luzhou Chengnan Construction Investment Co., Ltd., and Luzhou Xinglu Investment Group Co., Ltd. had approximately 55.11% equity interest in Luzhou Fundamental Infrastructure Construction Investment Co., Ltd.; (ii) indirectly held 43,392,000 Domestic Shares through its controlled corporation Luzhou Laojiao Co., Ltd., in which Luzhou Xinglu Investment Group Co., Ltd. had approximately 24.99% equity interest. Luzhou Laojiao Group Co., Ltd. and Luzhou Xinglu Investment Group Co., Ltd. entered into an agreement on action in concert valid from June 1, 2021 to May 31, 2024 in respect of their respective equity in Luzhou Laojiao Co., Ltd.; (iii) indirectly held 13,495,346 Domestic Shares through its controlled corporation Luzhou Xinglu Financing Guarantee Group Co., Ltd. (瀘州市興瀘融資擔保集 團有限公司), in which Luzhou Xinglu Investment Group Co., Ltd. had approximately 37.26% equity interest; and (iv) indirectly held 18,007,680 Domestic Shares through its controlled corporation Luzhou Fundamental Infrastructure Construction Investment Co., Ltd. By virtue of the SFO, Luzhou Xinglu Investment Group Co., Ltd. is deemed to be interested in the Domestic Shares held by Luzhou Xinglu Jutai Real Estate Co., Ltd., Luzhou Laojiao Co., Ltd., Luzhou Xinglu Financing Guarantee Group Co., Ltd. and Luzhou Fundamental Infrastructure Construction Investment Co., Ltd.

- (6) OTX ADVISORY HOLDINGS, INC. is wholly owned by LUO Zhipeng. By virtue of the SFO, LUO Zhipeng is deemed to be interested in the H Shares held by OTX ADVISORY HOLDINGS, INC.
- (7) ZHOU Min (周敏) indirectly held (i) 134,386,800 H Shares through the wholly owned WISMAN CAPITAL LIMITED and (ii) 26,400 H Shares through the wholly owned Wudaokou Capital Limited. By virtue of the SFO, ZHOU Min (周敏) is deemed to be interested in the H Shares held by WISMAN CAPITAL LIMITED and Wudaokou Capital Limited.
- (8) JNR Asia Corporation Limited is held as to approximately 22.61% equity interest by Wang Jinhuang (王進煌).
- (9) Luzhou Xinglu Jutai Real Estate Co., Ltd. is held as to 51.86% equity interest by Luzhou Xinglu Investment Group Co., Ltd. and as to 45.99% equity interest by Luzhou Chengnan Construction Investment Co., Ltd., in which Luzhou Fundamental Infrastructure Construction Investment Co., Ltd. and China Development Fund Co., Ltd. held approximately 50.82% and 41.18% equity interest, respectively. By virtue of the SFO, each of Luzhou Xinglu Investment Group Co., Ltd., Luzhou Fundamental Infrastructure Construction Investment Co., Ltd., China Development Fund Co., Ltd. and Luzhou Chengnan Construction Investment Co., Ltd. is deemed to be interested in the Domestic Shares held by Luzhou Xinglu Jutai Real Estate Co., Ltd.

Save as disclosed above, to the knowledge of the Directors, the Bank is not aware of any other person (other than a Director, Supervisor and chief executive of the Bank) having any interests or short positions in the Shares or underlying Shares of the Bank as at December 31, 2022 which are required to be recorded in the register pursuant to section 336 of the SFO.

### (III) Substantial Shareholders of the Bank

For information about the substantial Shareholders<sup>(1)</sup> of the Bank, please refer to the Related party relationships and Related party transactions under Note 40 to the Financial Statements of this annual report.

Note:

(1) According to the Interim Measures for the Equity Management of Commercial Banks of CBIRC (CBRC Order 2018 No. 1), substantial shareholders of a commercial bank refer to shareholders who hold or control 5% or above shares or voting right of the commercial bank, or who hold less than 5% of total capital or total shares of the commercial bank but have significant impacts on the operation and management of the commercial bank. The significant impacts mentioned above include but are not limited to dispatching directors, supervisors or senior executives to a commercial bank.

### V. DIRECTORS, SUPERVISORS AND CHIEF EXECUTIVES' INTERESTS AND SHORT POSITIONS IN THE BANK

As of December 31, 2022, based on the information available to the Bank and as far as our Directors are aware, the interests and short positions of our Directors, Supervisors and chief executives in the Shares, underlying Shares and debentures of our Bank or any associated corporations (as defined in Part XV of the SFO) which were required to be notified to the Bank and the Hong Kong Stock Exchange pursuant to Divisions 7 and 8 of Part XV of the SFO (including interests or short positions which they were taken or deemed to have under such provisions of the SFO), or which were required to be recorded in the register of interests kept pursuant to section 352 of the SFO, or as otherwise notified to the Bank and the Hong Kong Stock Exchange pursuant to the Model Code for Securities Transactions by Directors of Listed Issuers (the "Model Code") as set out in Appendix 10 to the Listing Rules were set out as follows:

	Interests in the Bank held by our Directors, Supervisors and chief executives									
Name	Position	Nature of interest	Class of Shares	Long position ⁄ short position	Number of Shares directly or indirectly held (share)	Approximate % of interest in our Bank	Approximate % of the relevant class of Shares of our Bank			
XIONG Guoming	Non-executive Directors	Interest in controlled corporation	Domestic Shares	Long position	334,118,400	12.29%	17.01%			
LIU Shirong	Executive Directors	Beneficial owner	Domestic Shares	Long position	13,018	0.0005%	0.0007%			
CHEN Yong <sup>(1)</sup>	Supervisors	Interest of spouse	Domestic Shares	Long position	19,527	0.0007%	0.001%			

Note:

(1) The Domestic Shares are held by Ms. LAN Ying, the spouse of Mr. CHEN Yong. Mr. CHEN Yong is deemed to be interested in the Domestic Shares held by Ms. LAN Ying under the SFO.

Save as disclosed above, as at December 31, 2022, none of our Directors, Supervisors and chief executives had any interests or short positions in the Shares, underlying Shares or debentures of our Bank or any associated corporations (as defined in Part XV of the SFO) which were required to be recorded in the register kept pursuant to section 352 of the SFO or which were required to be notified to the Bank and the Hong Kong Stock Exchange pursuant to the Model Code.

### 1.

60

# DIRECTORS, SUPERVISORS AND SENIOR MANAGEMENT

### (I) Directors

Name	Quardan	A	Time of joining	Beetling	Time of taking the
Name	Gender	Age	our Bank	Position	position as Director
YOU Jiang (游江)	Male	49	July 2014	Executive Director and chairman of the Board of Directors	August 28, 2014
LIU Shirong (劉仕榮)	Male	56	October 1997	Executive Director, president	February 22, 2010
PAN Lina (潘麗娜)	Female	39	May 2019	Non-executive Director	December 31, 2019
XIONG Guoming (熊國銘)	Male	60	February 2010	Non-executive Director	February 22, 2010
LUO Huoming (羅火明)	Male	46	September 2022	Non-executive Director	March 13, 2023
CHEN Ping (陳萍)	Female	50	September 2022	Non-executive Director	March 13, 2023
HUANG Yongqing (黃永慶)	Male	61	November 2017	Independent non-executive Director	November 7, 2017
TANG Baoqi (唐保祺)	Male	63	May 2018	Independent non-executive Director	December 17, 2018
ZHONG Jin (鍾錦)	Male	61	May 2020	Independent non-executive Director	November 30, 2020
GAO Jinkang (高晋康)	Male	59	September 2022	Independent non-executive Director	March 13, 2023
CHING Yu Lung (程如龍)	Male	53	September 2022	Independent non-executive Director	March 13, 2023

### (II) Supervisors

Name	Gender	Age	Time of joining our Bank	Position	Time of taking the position as Supervisor
WU Wei (吳偉)	Male	53	December 2021	Shareholder representative Supervisor and chairman of the Board of Supervisors	September 20, 2022
LYU Hong (呂紅)	Male	62	September 2022	External Supervisor and chairman of the nomination committee under the Board of Supervisors	September 20, 2022
Guo Bing (郭兵)	Male	54	May 2019	External Supervisor and the chairman of the audit and supervision committee under the Board of Supervisors	May 28, 2019
LIU Yongli (劉永麗)	Female	52	July 2002	Employee representative Supervisor and independent approver of the credit approval department	January 26, 2016
CHEN Yong (陳勇)	Male	50	July 2002	Employee representative Supervisor, the general manager of the administration department	January 26, 2016

### (III) Senior Management

Name	Gender	Age	Time of joining our Bank	Position	Time of taking the position
LIU Shirong (劉仕榮) YUAN Shihong (袁世泓) XUE Xiaoqin (薛曉芹), whose former name was	Male Female Female	56 52 54	October 1997 November 2015 October 1997	Executive Director, president Vice president Vice president	June 8, 2022 July 19, 2022 May 27, 2016
XUE Defang (薛德芳) WU Ji (吳極) HAN Gang (韓剛)	Male Male	49 40	April 2016 March 2016	Vice president Vice president and chief information officer.	August 10, 2020 March 28, 2023 (as vice president and chief
				chief planner	information officer) November 17, 2017 (as chief planner)
MING Yang (明洋)	Male	48	May 2019	Vice president and secretary of the Board, president of Chengdu Branch	March 28, 2023 (as vice president and secretary of the Board) September 20, 2019 (as president of Chengdu Branch)
HU Jia (胡嘉)	Male	43	November 2015	Vice president	March 28, 2023
YANG Bing (楊冰), whose former name was YANG Bin (楊斌)	Male	47	April 2016	Vice president	April 8, 2016
AI Yong (艾勇)	Male	50	September 1997	Assistant to president	December 28, 2012
LI Yan	Female	41	August 2000	General manager of the internal audit department	August 24, 2022
WANG Lan	Female	47	August 2002	General manager of the accounting and finance department	November 10, 2022

# II. CHANGES IN DIRECTORS, SUPERVISORS AND SENIOR MANAGEMENT

### 1. Changes in Directors

On September 20, 2022, the shareholders' general meeting of Bank held the election of the Board of Directors, in which Mr. LIU Qi no longer served as the non-executive Director of the Bank, a member of the development strategy committee and the consumer rights protection committee of the Board of Directors, Mr. DAI Zhiwei no longer served as the non-executive Director of the Bank, a member of the development strategy committee of the Board of Directors, Mr. GU Mingan no longer served as the independent non-executive Director of the Bank, the chairperson of the related party (connected) transactions control committee of the Board of Directors, a member of the audit Committee and the nomination and remuneration committee, Mr. YE Changqing no longer served as the independent non-executive Director of the Bank, the chairperson of the Board of Directors, a member of the secutive Director of the Bank, the chairperson of the audit Committee and the nomination and remuneration committee, Mr. YE Changqing no longer served as the independent non-executive Director of the Bank, the chairperson of the audit committee of the Board of Directors, a member of the risk management committee and the related party (connected) transactions control committee.

On September 20, 2022, Mr. LUO Huoming was elected as non-executive Directors of the Bank by the shareholders' general meeting and was appointed by the Board as a member of the development strategy committee and the consumer rights protection committee of the Board of Directors; Ms. CHEN Ping was elected as non-executive Directors of the Bank by the shareholders' general meeting and was appointed by the Board as a member of the development strategy committee of the Board of Directors; Mr. GAO Jinkang was elected as independent non-executive Directors of the Bank by the shareholders' general meeting and was appointed by the Board as a member of the related party (connected) transactions control committee, the audit Committee and the nomination and remuneration committee of the Board of Directors; Mr. CHING Yu Lung was elected as non-executive Directors of the audit committee, the related party (connected) transactions control committee, the appointed by the Board as a member of the audit committee, the related party (connected) transactions control committee, the related party (connected) transactions control committee and appointed by the Board as a member of the audit committee, the related party (connected) transactions control committee and the risk management committee of the Board of Directors. The above appointment of Mr. LUO Huoming, Ms. CHEN Ping, Mr. GAO Jinkang and Mr. CHING Yu Lung has taken effect from March 13, 2023 on which they obtained their qualifications approved by the CBIRC Sichuan Office.

For details of the above changes, please refer to the relevant announcements issued by the Bank.

### 2. Changes in Supervisors

On January 10, 2022, Ms. YUAN Shihong no longer served as the Supervisor, Chairwoman of the Board of Supervisors, a member of the nomination committee under the Board of Supervisors, a member of the audit and supervision committee under the Board of Supervisors of the Bank due to internal work adjustments. Before the new chairperson of the Board of Supervisor of the Bank is formally appointed, Supervisor Mr. CHEN Yong performed the duties.

On September 20, 2022, the shareholders' general meeting of Bank held the election of the Board of Supervisors, in which Mr. DUAN Xuebin resigned as the external Supervisor and the chairman of the nomination committee under the Board of Supervisors, Mr. WU Wei was elected as the shareholder representative Supervisor of the Bank by the shareholders' general meeting, and Mr. LYU Hong was elected as the external Supervisors of the Bank by the shareholders' general meeting. The appointment of the aforesaid persons took effect on September 20, 2022. On the same day, Mr. WU Wei was elected as the chairman of the Board of Supervisors of the Bank for the same term as the 8th session of Board of Supervisors of the Bank.

For details of the above changes, please refer to the relevant announcements issued by the Bank.

### 3. Changes in Senior Management

On January 10, 2022, the Board of the Bank appointed Ms. YUAN Shihong as the vice president of the Bank (her term took effect from the date when CBIRC Sichuan Office approved her vice president qualification).

On January 25, 2022, Mr. LIU Shirong resigned as a secretary of the Board of the Bank due to his wish to focus more on the work of the president in the future.

On February 8, 2022, Mr. CHENG Anhua resigned as the vice president and chief information officer of the Bank due to his personal health.

On April 18, 2022, the Board of Directors of the Bank has appointed Mr. MING Yang as a vice president and secretary to the Board of the Bank (who will officially perform his duties as a vice president and the secretary to the Board of the Bank from the date of obtaining the approval on his qualification from the regulatory authority); Mr. HU Jia as a vice president of the Bank (who will officially perform his duties as a vice president of the Bank from the date of obtaining the approval on his qualification from the regulatory authority); Mr. HU Jia as a vice president of the Bank (who will officially perform his duties as a vice president of the Bank from the date of obtaining the approval on his qualification from the regulatory authority); Mr. HAN Gang as a vice president and chief information officer of the Bank (who will officially perform his duties as a vice president and chief information officer of the Bank from the date of obtaining the approval on his qualification from the regulatory authority).

On June 8, 2022, Mr. LIU Shirong obtained the qualification of the president approved by the CBIRC Sichuan Office, and his term of office as the president of the Bank came into effect from June 8, 2022.

On July 19, 2022, Ms. YUAN Shihong obtained the qualification of a vice president approved by the CBIRC Sichuan Office, and the term of office came into effect from July 19, 2022.

On August 24, 2022, Ms. LI Yan was appointed as the general manager of the internal audit department of the Bank.

On November 10, 2022, Ms. WANG Lan was appointed as the general manager of the accounting and finance department of the Bank.

On March 28, 2023, Mr. HAN Gang obtained the qualifications of a vice president and chief information officer approved by the CBIRC Sichuan Office, and his term of office came into effect from March 28, 2023.

On March 28, 2023, Mr. MING Yang obtained the qualifications of a vice president and secretary to the Board approved by the CBIRC Sichuan Office, and his term of office came into effect from March 28, 2023.

On March 28, 2023, Mr. HU Jia obtained the qualification of a vice president approved by the CBIRC Sichuan Office, and his term of office came into effect from March 28, 2023.

### 4. Changes in Information of Directors, Supervisors and President

From the date of the interim report to the date of this report, there is no change in information of Directors, Supervisors and presidents shall be disclosed in accordance with Article 13.51 of the Listing Rules.

### III. BIOGRAPHIES OF DIRECTORS, SUPERVISORS AND SENIOR MANAGEMENT

#### 1. Directors

#### Executive Director YOU Jiang (游江)

**Mr. YOU Jiang (**游江), aged 49, has been an executive Director since August 2014 and the chairman of the Board of Directors since December 2014. Mr. You is also a member of each of the development and strategy committee, the nomination and remuneration committee and the risk management committee of our Bank.

Prior to joining our Bank, Mr. You served as the division director (處長) of the First Division of Supervision and Regulation of Small and Medium Rural Financial Institutions of former CBRC Sichuan Office (原中國銀監會四川監管局農村中小金融機構監管一處) from September 2013 to June 2014. He worked as the director-general (局長) of former CBRC Nanchong Branch (原中國銀監會南充監管分局) from May 2011 to September 2013. Mr. You worked as a deputy director-general (副局長) of former CBRC Ziyang Branch (原中國銀監會資陽監管分局) from December 2007 to April 2009 and then served as its director-general (局長) from April 2009 to May 2011. Mr. You served as a deputy division director (副處長) of the Division of Supervision and Regulation of Cooperative Financial Institutions of former CBRC Sichuan Office (原中國銀監會四川監管局合作金融機構監管處) from January 2007 to December 2007, during which period he also worked on secondment as a vice general manager of the risk management department of the Sichuan Provincial Branch of Industrial and Commercial Bank of China Limited ("ICBC") (中國工商銀行股份有限公司四川省分行) and a vice president of the Chunxi sub-branch of ICBC (中國工商銀行股份有限公司春熙支行) from May 2007 to December 2007. Mr. You worked at former CBRC Sichuan Office as a vice office director (辦公室副主任) from January 2005 to January 2007. He worked as a member of the planning group of former CBRC Ya'an Branch (原中國銀監會雅 安監管分局) from November 2003 to February 2004 and then a deputy director-general (副局長) of the former CBRC Ya'an Branch from February 2004 to January 2005. Mr. You worked at PBoC Ziyang Central sub-branch (中國人民銀行資陽市中心支行) as the assistant to president from July 2002 to November 2003. Prior to that, Mr. You worked at the secretarial division of the CPC committee office of PBoC Chengdu Branch (中國人民銀行成都分行) as a staff member from December 1998 to January 2000 and then the section chief (科長) from January 2000 to July 2002. He worked at PBoC Sichuan Branch (中國人民銀行四川省分行) as a cadre of the business department from July 1995 to July 1996 and a staff member of the secretarial division of the general office from July 1996 to December 1998.

Mr. You obtained a bachelor's degree in economics, a master's degree in economics and a doctoral degree in economics from Southwestern University of Finance and Economics (西南財經大學) in Sichuan Province, the PRC, in July 1995, December 2002 and July 2010, respectively. Mr. You is an economist.

#### Executive Director LIU Shirong (劉仕榮)

**Mr. LIU Shirong (**劉仕榮), aged 56, has been an executive Director since February 2010 and the president of our Bank since June 2022. Mr. Liu is also a member of each of the related party (connected) transactions control committee and the risk management committee of our Bank.

Mr. Liu joined our Bank in October 1997. Mr. Liu served as the Vice President of our Bank from May 2016 to June 2022 (in charge of the daily work of the whole Bank from September 2019 and acting as the President from June 2021) and Secretary of the Board of Directors from December 2012 to January 2022 and Joint Company Secretary of our Bank from December 2018 to January 2022. Prior to that, Mr. Liu served as the head of the office of the Board of Directors from March 2012 to October 2014, and acted as the responsible person of the accounting and finance department of our Bank from November 2011 to March 2012. Mr. Liu worked as the head of the administration office (行政 辦公室主任) of our Bank from February 2008 to November 2011. He served as the office head (辦公 室主任) of our Bank from October 2005 to February 2008. Mr. Liu worked as the head of the credit management department of our Bank from January 2005 to October 2005. He worked as the president of Binjiang sub-branch (濱江支行) of our Bank from November 2002 to January 2004 and the president of Jiangyangzhonglu sub-branch (江陽中路支行) of our Bank from January 2004 to January 2005. Mr. Liu served as an acting vice president of Tongda sub-branch (通達支行) of our Bank from October 1997 to February 1998 and then its vice president from February 1998 to November 2002. Prior to joining our Bank, Mr. Liu served as a deputy office head (辦公室副主任) and the manager of the credit department of Haikou City Bo'ai Urban Credit Cooperative (海口市博愛城市信用社) from February 1993 to June 1993 and as a vice head (副主任), the manager of its treasury department and the manager of the credit department of the same Credit Cooperative from June 1993 to October 1997. Prior to that, Mr. Liu worked in the Naxi County Government of Luzhou City from August 1985 to January 1993 as a finance officer, an office clerk and a principal section staff successively.

Mr. Liu graduated from Luzhou Finance and Trade School (瀘州財貿學校) in the PRC in July 1985, majoring in finance and accounting. He passed the self-taught higher education exams of accounting at junior college level (會計專業專科自學考試) and was approved for graduation by Southwestern University of Finance and Economics (西南財經大學) in Sichuan Province, the PRC, in June 1989. Mr. Liu graduated from the Correspondence Institute of the Central Communist Party School of the CPC (中共中央黨校函授學院) in the PRC in December 2001, majoring in economic management (through correspondence study).

Mr. Liu obtained the intermediate level certificate in financial economics conferred by Ministry of Personnel of the PRC (中華人民共和國人事部) (currently known as Ministry of Human Resources and Social Security of the PRC (中華人民共和國人力資源和社會保障部)) in November 2000. He was certified as a senior international finance manager jointly by China Association of Chief Financial Officers (中國 總會計師協會), International Financial Management Association (國際財務管理協會), Ministry of Human Resources and Social Security of the PRC (中華人民共和國人力資源和社會保障部) and Research Center of State-owned Assets Supervision and Administration Commission of the State Council (國務院國有資 產監督管理委員會研究中心) in February 2013.

66

## Directors, Supervisors, Senior Management and Employees

#### Non-executive Director PAN Lina (潘麗娜)

**Ms. PAN Lina (**潘麗娜), aged 39, has been a non-executive Director since December 2019. She is mainly responsible for providing strategic advice on the corporate developments and making recommendations on major operational and managerial decisions of our Bank. Ms. Pan is also the chairperson of the development and strategy committee and a member of the audit committee of our Bank.

Ms. Pan has been working at Luzhou Laojiao Group Co., Ltd. since November 2015. Ms. Pan has been the chairman and general manager of Sichuan Yuanjingda Food Company Limited\* (四川元景達 食品有限公司) since October 2021. She served as the deputy group leader and CEO office director of Luzhou East Wing project promotion group of Luzhou Laojiao Group Co., Ltd. (瀘州老窖集團有限責任 公司瀘州東翼項目推進組), head of "One Corridor, One Belt" working group of Luzhou Laojiao Group since August 2021. She served as the Executive Director and general manager of Zizi Sichuan Food Co., Ltd. (滋滋川味食品有限公司), being the wholly-owned subsidiary of Luzhou Laojiao Group Co., Ltd., since April 2021, the CEO of Luzhou Laojiao Group's food industry promotion project group (瀘 州老窖集團食品產業推進項目組) from April 2020 to October 2021, and the CEO of the group party of Luzhou Laojiao Co., Ltd. COSCO strategic cooperation project group (瀘州老窖集團有限責任公司中遠戰 略合作項目組) from January to April 2020, and served as general manager of the party and government management center, general manager of the human resources center, assistant to president, director of the group office, and general manager of the planning and publicity center of Luzhou Laojiao Group Co., Ltd. from November 2015 to January 2020. Prior to this, Ms. Pan worked at Luzhou Liquor Concentrated Development Zone Co., Ltd.\* (瀘州酒業集中發展區有限公司) (renamed Luzhou Laojiao Industrial Investment Management Co., Ltd.\* (瀘州老窖實業投資管理有限公司) since January 2016) from August 2010 to January 2016, and her last position was the general manager. In addition, Ms. Pan served as the full-time deputy secretary (temporary) of the Hejiang County Party Committee for Poverty Alleviation from April 2016 to August 2018. Ms. Pan was the deputy director of the Group Office of Luzhou Laojiao Group Co., Ltd. and the deputy director of the party committee office and general manager office of Luzhou Laojiao Co., Ltd. from August 2009 to August 2010, and served as the secretary of the president of Guangzhou Textile Industry and Trade Enterprise Group from July 2006 to August 2009.

Ms. Pan received a bachelor's degree of arts from the Department of Chinese Language and Literature of Peking University in July 2006, a bachelor's degree of economics from the China Economic Research Center (National Institute of Economic Development) of Peking University in July 2006, and in June 2017, she obtained a master's degree in business administration from the School of Economics and Management of the University of Electronic Science and Technology of China, majoring in senior business administration. Ms. Pan was certified as Intermediate Economist (Business Administration) by the Ministry of Human Resources and Social Security of Sichuan Province in November 2016.

#### Non-executive Director XIONG Guoming (熊國銘)

**Mr. XIONG Guoming (**熊國銘), aged 60, has been a non-executive Director since February 2010. He is primarily responsible for providing strategic advice on corporate developments and making recommendations on major operational and managerial decisions of our Bank. Mr. Xiong is also the chairperson of the risk management committee and a member of each of the development and strategy committee and the nomination and remuneration committee of our Bank.

Mr. Xiong has been the chairman of the Board of Directors of Sichuan Jiale Enterprise Group Co., Ltd. (四川省佳樂企業集團有限公司) and held positions at several subsidiaries of Sichuan Jiale Enterprise Group Co., Ltd. since September 1998, including chairman of the Board of Directors of Sichuan Jiale Yijia Industrial Co., Ltd.(四川佳樂益佳實業有限公司) since August 2018, a Director of Luzhou Jiaxi Industrial Co., Ltd. (瀘州佳希實業有限公司) since October 2017, the chairman of the Board of Directors of Luzhou Jiale Assets Management Co., Ltd. (瀘州市佳樂資產管理股份有限公司) since September 2017, the chairman of the Board of Directors of Hainan Wanjia Culture and Tourism Development Co., Ltd. (海南萬佳文旅發展有限公司) since May 2017, a Director of Luzhou Jiarun Industrial Development Co., Ltd. (瀘州佳潤實業發展有限公司) (formerly known as Luzhou Jiarun Real Estate Development Co., Ltd. (瀘州佳潤房地產開發有限公司)) since March 2014, the chairman of the Board of Directors of Luzhou Yijia Investment Co., Ltd. (瀘州益佳投資有限公司) since July 2012, the chairman of the Board of Directors and general manager of Luzhou Yijia Real Estate Development Co., Ltd. (瀘州益佳房地產開發 有限公司) since January 2011, a Director of Chongqing Centennial Jiale Properties Co., Ltd. (重慶百年 佳樂置業有限公司) since November 2004, a Director of Luzhou Nanyuan Taxi Co., Ltd. (瀘州南苑出租汽 車有限公司) since January 2003 and a Director of Luzhou Nanyuan Hotel Co., Ltd. (瀘州南苑賓館有限公 司) since December 2002. In addition, Mr. Xiong also served as a Director of Luzhou Rural Commercial Bank Co., Ltd. (瀘州農村商業銀行股份有限公司) since July 2017. Before that, Mr. Xiong served as a Director of Luzhou Longmatan Rural Commercial Bank Co., Ltd. (瀘州龍馬潭農村商業銀行股份有限公司) (one of the predecessors of Luzhou Rural Commercial Bank Co., Ltd.) from October 2013 to July 2017. Mr. Xiong served as the general manager of Jiale Real Estate from September 1994 to September 1998 and the branch manager and deputy general manager of Sichuan Luxian Second Construction Company (四川省瀘縣二建司) from September 1984 to September 1994.

Mr. Xiong obtained an executive master's degree in business administration from Tsinghua University (清華大學) in Beijing, the PRC, in July 2010 and another executive master's degree in business administration from Tsinghua University in Beijing, the PRC, in January 2015. Mr. Xiong was approved as a senior engineer by Sichuan Title Reform Leading Group (四川省職改領導小組) in June 1999.

68

## Directors, Supervisors, Senior Management and Employees

#### Non-executive Director LUO Huoming (羅火明)

**Mr. LUO Huoming (**羅火明), aged 46, was appointed as a non-executive Director on the Shareholders' general meeting of the Bank on September 20, 2022, and the appointment has taken effect from March 13, 2023 on which he obtained his qualification approved by the CBIRC Sichuan Office. He is primarily responsible for providing strategic advice on corporate developments and making recommendations on major operational and managerial decisions of our Bank. Mr. Luo is also a member of each of the development and strategy committee and the consumer rights protection committee.

Mr. Luo has been the general manager of Luzhou Industrial Development Investment Group Co., Ltd. (瀘州產業發展投資集團有限公司) since December 2021. Prior to that and from May 2019 to December 2021, Mr. Luo served as the general manager of Luzhou High-tech Investment Group Co., Ltd.; from March 2016 to May 2019, the deputy secretary of the Party Committee of Luzhou Xinglu Water (Group) Co., Ltd., the chairman of Luzhou Xinglu Sewage Treatment Co., Ltd. (瀘州市興瀘污水處理有限公司); from April 2015 to March 2016, he served as the deputy director of Luzhou Economic and Information Technology Committee (瀘州市經濟和信息化委員會); from October 2012 to April 2015, he served as the deputy general manager of Sichuan New Torch Chemical Co., Ltd. (四川新火炬化工有限責任公司); from July 2001 to October 2012, he successively served as a staff of the government of Xinle Town, Naxi District, Luzhou, an assistant to the town mayor and the director of the party and government office of Mianhuapo Town, Naxi District, Luzhou, the deputy director of the party committee office and director of the supervision office of Naxi District, Luzhou, the town mayor of Huguo Town, Naxi District, Luzhou, and the director of the Economic and Commercial Bureau of Naxi District, Luzhou.

Mr. Luo obtained a bachelor's degree in Food Science and Engineering from Sichuan Technological University in July 2001 and a master's degree in Economics from the Party School of Sichuan Provincial Committee of the Communist Party of China in June 2007.

#### Non-executive Director CHEN Ping (陳萍)

**Ms. CHEN Ping (**陳萍), aged 50, was appointed as a non-executive Director on the Shareholders' general meeting of the Bank on September 20, 2022, and the appointment has taken effect from March 13, 2023 on which she obtained her qualification approved by the CBIRC Sichuan Office. She is mainly responsible for providing strategic advice on the corporate developments and making recommendations on major operational and managerial decisions of our Bank. Ms. Chen is also a member of the development and strategy committee.

Ms. Chen has been the chief financial officer of Luzhou Xinglu Investment Group Co., Ltd. since January 2019. Prior to that, Ms. Chen served as the deputy manager and manager of the finance department of Luzhou Xinglu Investment Group Co., Ltd. from July 2003 to January 2019, during which she also served as the chief financial officer of Luzhou Xinglu Investment Group Co., Ltd. from March 2018 to January 2019, and the chief financial officer of Luzhou Jiangyang Xinglu Hongyang Small Loan Co., Ltd.\* (瀘州市江陽區興瀘鴻陽小額貸款有限公司) from April 2014 to July 2016. Ms. Chen served as a deputy manager of the finance department of Luzhou Fundamental Infrastructure Construction Investment Co., Ltd. (瀘州市基礎建設投資有限公司) from July 2001 to July 2003, a staff of Sichuan Luzhou Investment Co., Ltd.\* (四川省瀘州投資公司) from April 1995 to July 2001, a staff of Luzhou Mineral Resources Development Corporation\* (瀘州市礦產資源開發總公司) from May 1994 to April 1995, and a staff of Luzhou Economic Accounting Firm\* (瀘州市經濟會計事務所) from October 1993 to May 1994.

Ms. Chen graduated from Southwestern University of Finance and Economics majoring in Accounting in October 1993 and obtained a bachelor's degree in Economic Management from the Correspondence College of the Party School of Sichuan Provincial Committee\* (四川省委黨校函授學院) in December 1998. Ms. Chen is a senior accountant and an intermediate economist.

#### Independent Non-executive Director HUANG Yongqing (黃永慶)

**Mr. HUANG Yongqing (**黃永慶), aged 61, has been an independent non-executive Director since November 2017. He is primarily responsible for supervising and providing independent advice on the operation and management of our Bank. Mr. Huang is also the chairperson of the consumer rights protection committee and a member of the related party (connected) transactions control committee of our Bank.

Mr. Huang has been the head of Beijing Long'an (Chengdu) Law Firm (北京隆安(成都)律師事務所) since July 2016 and a senior partner of Beijing Long'an Law Firm (北京隆安律師事務所) since September 1999. Mr. Huang has been an independent non-executive director of Sichuan Gangtong Medical Equipment Group Co., Ltd. (四川港通醫療設備集團股份有限公司) since June 2022, an independent director of Luzhou Laojiao Group Co., Ltd. (瀘州老窖集團有限責任公司) since January 2022, and a parttime external director of Sichuan Development Holding Co., Ltd. (四川發展(控股)有限責任公司) since December 2021. Mr. Huang has been a member of the legal advisory board for the overseas Chinese (為僑服務法律顧問團) of the Overseas Chinese Affairs Office of the State Council (國務院僑務辦公室) since December 2017, a vice president of China Trademark Association (中華商標協會) since October 2016, an external lecturer of Tianjin Prosecutors College (天津市檢察官學院) since October 2015, an executive council member of the investment association of the CCTV-Securities News Channel (CCTV 證券資訊頻道) of Central Xinying Digital Media Co., Ltd. (中央新影數字傳媒有限公司) since June 2014, a council member of the Sichuan Enterprise Confederation (四川省企業聯合會) and the Sichuan Enterprise Directors Association (四川省企業家協會) since January 2014, a council member of the council of Jurist magazine of Law School of Renmin University of China (中國人民大學法學院《法學家》 雜誌) since May 2009, and the director (所長) of the Futures Law Research Institute of China University of Political Science and Law (中國政法大學期貨法律研究所) since December 1995.

Mr. Huang obtained a bachelor of laws from Renmin University of China (中國人民大學) in Beijing, the PRC, in July 1983 and a master of laws degree from China University of Political Science and Law (中國政法大學) in Beijing, the PRC, in July 1986. Mr. Huang obtained the lawyer's qualification certificate of the PRC in January 1999.

#### Independent Non-executive Director TANG Baoqi (唐保祺)

**Mr. TANG Baoqi** (唐保祺), aged 63, has been an independent non-executive Director since December 2018. He is primarily responsible for supervising and providing independent advice on the operation and management of our Bank. Mr. Tang is also the chairperson of the nomination and remuneration committee and a member of the consumer rights protection committee of our Bank.

Mr. Tang was appointed as an independent non-executive Director of Newlink Technology Inc.(a company listed on the Stock Exchange, stock code: 9600) since December 2020. He once worked at China CINDA (HK) Holdings Company Limited as a senior manager, the general manager of risk management department and the chief risk officer since February 2000 and was a director when he left China CINDA (HK) Holdings Company Limited in March 2018. Mr. Tang was a non-executive director of China Fortune Financial Group Limited (中國富強金融集團有限公司) (a company listed on the Stock Exchange, stock code: 00290) from March 2016 to April 2018, a non-executive director of China National Materials Company Limited (中國中材股份有限公司) from July 2011 to July 2016, and an executive director of Silver Grant International Industries Limited (銀建國際實業有限公司) (a company listed on the Stock Exchange, stock code: 00171) from March 2008 to July 2011. Mr. Tang worked at the creditors' rights department (債權部) of China CINDA Asset Management Co., Ltd. (中國信達資產管理股份有限公司) (a company listed on the Stock Exchange, stock code: 01359; preference share stock code: 04607) from June 1999 to February 2000. He also worked in the investment department (投資部), credit department (信貸部) and planning and finance department (計財部) of CCB head office from July 1983 to June 1999.

Mr. Tang obtained a bachelor's degree in economics from Hubei Institute of Finance and Economics (湖北財經學院) (currently known as Zhongnan University of Economics and Law (中南財經政法大學)) in Hubei Province, the PRC, in July 1983. Mr. Tang was certified as a senior economist by China People's Construction Bank (中國人民建設銀行) (currently known as China Construction Bank Corporation (中國 建設銀行股份有限公司)) in December 1995.

#### Independent non-executive Director ZHONG Jin (鍾錦)

Mr. ZHONG Jin (鍾錦), aged 61, has been an independent non-executive Director since November 2020. He is primarily responsible for supervising and providing independent advice on the operation and management of our Bank. Mr. Zhong is also a member of each of the nomination and remuneration committee, the related party (connected) transactions control committee and the risk management committee of our Bank.

Mr. Zhong has been approved by China CINDA Asset Management Co., Ltd. (中國信達資產管理股份 有限公司) (formerly known as China CINDA Asset Management Corporation (中國信達資產管理公司)) (a company listed on Hong Kong Stock Exchange, stock code: 01359; preference share stock code: 04607) to resign his position since July 2020. Prior to this, Mr. Zhong served as a counsel (巡視員) of China CINDA Asset Management Co., Ltd. from June 2019 to July 2020 and the chairman of China CINDA (Hong Kong) Holdings Company Limited (中國信達(香港)控股有限公司) from October 2014 to May 2019, and served as the managing director of Well Kent International Investment Company Limited (華建國際投資有限公司) (now known as China CINDA (Hong Kong) Holdings Company Limited) from March 2011 to October 2014. From February 2005 to February 2011, he served as the director (主任) of the Chengdu Office of China CINDA Asset Management Co., Ltd., and from February 2002 to February 2005, he served as the deputy director (副主任) of the Guiyang Office of China CINDA Asset Management Co., Ltd. From February 1985 to February 2002, he successively served as a loan officer (信貸員) of the Sichuan Branch of China Construction Bank Co., Ltd. (CCB), deputy division head and vice president (副科長及副行長) of the Directly-affiliated Branch (直屬支行) of the Sichuan Branch of CCB, vice president and president (副行長及行長) of the Railway Sub-branch (鐵道支行) of the Sichuan Branch of CCB, president and the general manager of International Business Department (行長兼國際 業務部總經理) of the Minjiang Sub-branch (岷江支行) of Sichuan Branch of CCB, and director (處長) of Information Statistics Division (信息統計處) of the Sichuan Branch of CCB, and he also served as a teacher at East China Jiaotong University (華東交通大學) from February 1982 to February 1985.

Mr. Zhong obtained a doctoral degree in finance from Southwestern University of Finance and Economics (西南財經大學) in Chengdu, the PRC in June 2006. Mr. Zhong was certified as a senior economist by the Sichuan Branch of CCB in March 1994.

#### Independent Non-executive Director GAO Jinkang

**Mr. GAO Jinkang (**高晋康**),** aged 59, has been appointed as independent non-executive director by general meeting since September 20, 2022, and his appointment has taken effect on March 13, 2023 after obtaining the approval on his qualification from the CBIRC Sichuan Office. He is primarily responsible for supervising and providing independent advice on the operation and management of our Bank. Mr. GAO is also the chairperson of the related party (connected) transactions control committee of our Bank and a member of each of the nomination and remuneration committee and the audit committee of our Bank.

Mr. Gao has successively served as a teaching assistant, lecturer, deputy director, director, dean and doctoral advisor of the School of Law of Southwestern University of Finance and Economics (西南財 經大學) since July 1985, during which he served as the assistant to the general manager (temporary training) of Shimian County Mining and Metallurgy Company (石棉縣礦冶公司) from August 1990 to August 1991; from November 1995 to November 2000, he was served as an associated professor of the School of Law, Southwestern University of Finance and Economics (西南財經大學); he has been served as a professor of the School of Law, Southwestern University of Finance and Economics (西 南財經大學) since November 2000. Since April 2011, he has been the director (non-executive) of the China Financial Law Research Center of Sichuan Philosophy and Social Science Key Research Base of Southwestern University of Finance and Economics. Mr. Gao has been an independent director of Suzhou Fresh Drinks Co., Ltd. (蘇州鮮活飲品股份有限公司) since March 2022, an independent director of Pangang Group Vanadium & Titanium Resources Co., Ltd. (攀鋼集團釩鈦資源股份有限公 司) (a company listed on the Shenzhen Stock Exchange, stock code: 000629) and an independent director of Mianyang Rural Commercial Bank Co., Ltd. (綿陽農村商業銀行股份有限公司) since July 2021, an independent director of Houpu Clean Energy Group Co., Ltd. (厚普清潔能源(集團)股份有限 公司) (a company listed on the Shenzhen Stock Exchange, stock code: 300471) since May 2021. Mr. Gao was a part-time external director of Shudao Investment Group Co., Ltd. (蜀道投資集團有限責任公 司) from May 2021 to July 2022, an independent director of Chengdu Huge Construction Material Co., Ltd. (成都宏基建材股份有限公司) from September 2020 to December 2021, and an independent director of Sichuan Expressway Company Limited (四川成渝高速公路股份有限公司) (a company listed on the Shanghai Stock Exchange, stock code: 601107; and listed on the Stock Exchange, stock code: 00107) from September 2019 to March 2021; independent director of GSN Corporations Limited (新威斯頓集 團有限公司) (a company listed on the Stock Exchange, stock code: 08242) from May 2019 to March 2021, independent director of Leshan Commercial Bank Co., Ltd. (樂山市商業銀行股份有限公司) from April 2019 to April 2022.

Mr. Gao obtained a master's degree in Political Economics from Southwestern University of Finance and Economics in June 1995 and a doctoral degree in Political Economics from Southwestern University of Finance and Economics in September 2002.

#### Independent Non-executive Director CHING Yu Lung (程如龍)

Mr. CHING Yu Lung (程如龍), aged 53, was appointed as an independent non-executive Director by general meeting on September 20, 2022 and his appointment has taken effect on March 13, 2023 after obtaining the approval on his qualification from the CBIRC Sichuan Office. He is primarily responsible for supervising and providing independent advice on the operation and management of the Bank. Mr. Ching is also the chairperson of the audit committee, and a member of each of the related party (connected) transactions control committee and the risk management committee of the Bank.

Mr. Ching is currently the chief financial officer of Hong Kong Shanghai Alliance Holdings Limited (a company listed on the Stock Exchange, stock code: 01001) since November 2018, an independent non-executive director of Shenzhen Investment Holdings Bay Area Development Company Limited (a company listed on the Stock Exchange, stock code: 00737) since April 2018, an independent nonexecutive director of Hopson Development Holdings Limited (a company listed on the Stock Exchange, stock code: 00754) since July 2015, and an independent non-executive director of Ngai Hing Hong Company Limited (a company listed on the Stock Exchange, stock code: 01047) since February 2009. Prior to that, Mr. Ching served as an independent non-executive director of Termbray Industries International (Holdings) Limited (a company listed on the Stock Exchange, stock code: 00093) from November 2016 to April 2022, an independent non-executive director of AMVIG Holdings Limited (澳 科控股有限公司) (a company previously listed on the Stock Exchange, stock code: 02300 and currently delisted) from March 2020 to April 2021, an assistant to the chairman of Rongying Capital Management Limited\* (熔盈資本管理有限公司) from May 2011 to July 2016, the chief financial officer and company secretary of Glorious Property Holdings Limited (a company listed on the Stock Exchange, stock code: 00845) from February 2008 to April 2011, the deputy chief financial officer of Hong Kong & China Gas Investment Limited from June 2007 to February 2008, the chief financial officer of Evergrande Real Estate Group Limited from December 2006 to May 2007, an executive director, the finance director and company secretary of Ngai Hing Hong Company Limited from August 2000 to December 2006, the chief financial officer of Liaoning Panpan Group Co., Ltd. (遼寧盼盼集團有限公司) from September 1999 to July 2000, and the manager of the audit department of Arthur Andersen from September 1992 to June 1999.

Mr. Ching obtained a bachelor's degree in Business Administration from The Chinese University of Hong Kong in December 1992 and an executive master's degree in Business Administration from the School of Economics and Management, Tsinghua University in January 2006. Mr. Ching is a fellow member of the Hong Kong Institute of Certified Public Accountants and the Association of Chartered Certified Accountants and a member of the American Institute of Certified Public Accountants.

#### 2. Supervisors

**Mr. WU Wei** (吳偉), aged 53, has been a Supervisor and the chairman of the Board of Supervisors since September 2022. He is primarily responsible for supervising the performance of duties by the Directors and the senior management of the Bank, convening and presiding over the meetings of the Board of Supervisors, organizing the performance of duties of the Board of Supervisors, signing the report of the Board of Supervisors and other important documents, reporting to the Shareholders' general meeting on behalf of the Board of Supervisors and other duties prescribed by laws, regulations and the Articles of Association or authorized by the Board of Supervisors.

Mr. Wu has been the deputy minister (副部長) of the Organization Department of the CPC Luzhou Municipal Committee (中共瀘州市委組織部) and the director (主任) of the Commission Office of Public Sectors Reform of the CPC Luzhou Municipal Committee (市委編辦) since August 2017, and served as a first-class researcher since September 2020. Prior to that, Mr. Wu served as the deputy secretary (副 書記) of the CPC Luzhou Municipal Commission for Discipline Inspection (中共瀘州市紀委) from April 2016 to August 2017, the deputy secretary of the CPC Luzhou Municipal Commission for Political and Legal Affairs (中共瀘州市政法委) and the director of the Luzhou Public Security Comprehensive Management Office (市綜治辦) from August 2014 to April 2016, and the member of the Standing Committee of Luzhou Longmatan District of the CPC (中共瀘州市龍馬潭區委常委) and the secretary (書記) of the Political and Legal Affairs Committee of Luzhou Longmatan District of the CPC (中共瀘 州市龍馬潭區委政法委) from October 2009 to August 2014. During this period, Mr. Wu served on a temporary basis as the deputy secretary of the Xiangcheng County Party Committee (鄉城縣委) from May 2010 to June 2012; he served as the member of the Standing Committee of Luzhou Longmatan District of the CPC, the head of the District Party Committee Office (區委辦公室), and the chairman of the District Federation of Trade Unions (區總工會) from October 2006 to October 2009; he served as the deputy district head (副區長) of the Luzhou Longmatan District Government (瀘州市龍馬潭區 政府) from July 2003 to October 2006; he served as the deputy secretary of the Political and Legal Affairs Committee of Luzhou Longmatan District of the CPC from February 2003 to July 2003; and he served as the deputy secretary of the Party Committee of Anning Town, Longmatan District, Luzhou (瀘州市龍馬潭區安寧鎮黨委) and the town mayor (鎮長) of Anning Town, Longmatan District, Luzhou from February 2001 to February 2003. During that time, he worked in the Luzhou Municipal Committee Office of the CPC (中共瀘州市委辦公室) from June 2002 to December 2002; he worked in the Luzhou Procuratorate (瀘州市檢察院) from March 2002 to June 2002; he served as the deputy secretary of the Party Committee and the secretary of the Discipline Inspection Commission of Anning Town, Longmatan District, Luzhou of the CPC (中共瀘州市龍馬潭區安寧鎮紀委) from June 2000 to February 2001; he successively served as the clerk (書記員), assistant procurator (助理檢察員), deputy section chief (副科長) and section chief (科長) of the Political Engineering Department (政工科), and member of the Party Leadership Group (黨組) of the People's Procuratorate of Luzhou Longmatan District (瀘州市 龍馬潭區人民檢察院) from January 1997 to June 2000; he served as the deputy director (副主任) and the Party branch secretary (黨支部書記) of the 95th grade office of the Second Department of Medicine (醫學二系九五級辦公室) of Luzhou Medical College (瀘州醫學院) from June 1995 to January 1997; and he served as a teacher in the anesthesiology office (麻醉辦公室) of Luzhou Medical College from July 1992 to June 1995.

Mr. Wu obtained a bachelor's degree in clinical medicine from Luzhou Medical College (瀘州醫學院) in July 1992 and a master's degree in public administration from Southwestern University of Finance and Economics (西南財經大學) in January 2009.

**Mr. GUO Bing (**郭兵), aged 54, has been an external Supervisor and the chairman of the audit and supervision committee under the Board of Supervisors since May 2019. He is primarily responsible for supervising the performance of duties by the Directors and the senior management of the Bank, convening and presiding over the meetings of the audit and supervision committee of the Board of Supervisors, organizing the performance of duties of the audit and supervision committee of the Board of Supervisors and organizing audit work within the work scope of the Board of Supervisors.

Mr. Guo is a head of Sichuan Liguang Law Firm (四川理光律師事務所) and joined the firm in August 1996. Mr. Guo worked at the Sichuan Petroleum Administration Logging Company (四川石油管理局測 井公司) as an engineer from July 1991 to May 2000. Mr. Guo worked at Luzhou Foreign-related Law Firm (瀘州涉外律師事務所) as a part-time job from August 1996 to May 2000 and as a full-time lawyer from May 2000 to May 2005. Mr. Guo worked at Sichuan Liguang Law Firm (四川理光律師事務所) as a deputy head from May 2005 to January 2009 and as a head since January 2009.

Mr. Guo obtained his undergraduate degree in field geophysics specialization from Southwest Petroleum University (西南石油學院) in June 1991, the lawyer's qualification certificate in the PRC in August 1996, and a lawyer's license in the PRC in 1997.

**Mr. LYU Hong** (呂紅), aged 62, has been an external Supervisor and the chairman of the nomination committee under the Board of Supervisors since September 2022. He is primarily responsible for supervising the performance of duties by the Directors and the senior management of the Bank, convening and presiding over the meetings of the nomination committee of the Board of Supervisors, and organizing the performance of duties of the nomination committee of the Board of Supervisors.

Mr. Lyu worked in the risk management department of Luzhou Branch of Agricultural Bank of China (中 國農業銀行瀘州分行) (retired from the bank to enjoy the treatment of general manager) from November 2011 to November 2020; he served as the division director (處長) of credit division and the general manager of the risk management department of Luzhou Branch of Agricultural Bank of China from August 2002 to October 2011; he served as the secretary of the Party Committee and president (行 長) of Xuyong Sub-branch of Luzhou Branch of Agricultural Bank of China (中國農業銀行瀘州分行敘 永支行) from August 2000 to July 2002; he served as the deputy secretary of the Party Committee and vice president of Xuyong Sub-branch of Luzhou Branch of Agricultural Bank of China from March 1999 to July 2000; he was the head (負責人) of Luzhou Branch Railway Station Office of Agricultural Bank of China (中國農業銀行瀘州分行火車站分理處) from March 1998 to February 1999; he served as the cadre (幹部) of Jiangyang Subbranch of Luzhou Branch of Agricultural Bank of China (中國農業 銀行瀘州分行江陽支行) from March 1995 to February 1997; and he served as the cadre in the credit cooperation department of Luzhou Branch of Agricultural Bank of China from April 1986 to February 1995, during which time he served as the deputy section level auditor (副科級稽核員) of Luzhou Branch of Agricultural Bank of China in 1989. Mr. Lyu served as the cadre of credit cooperation department of Gulin Sub-branch of Agricultural Bank of China (中國農業銀行古藺支行) from September 1981 to March 1986.

Mr. Lyu graduated from Luzhou School of Finance and Trade (瀘州財貿學校) in July 1981, and graduated from Chongqing Normal University (重慶師範大學) with a major in financial securities in July 1996. Mr. Lyu is an intermediate economist.

**Ms. LIU Yongli (**劉永麗), aged 52, has been an employee representative Supervisor of our Bank since January 2016, and the independent approver of the credit approval department of our Bank since May 2020. She is primarily responsible for supervising the performance of duties by the Directors and senior management of our Bank.

Ms. Liu has been a supervisor of Luzhou Industrial Development Investment Group (former Luzhou Industrial Investment Group) since March 2015 to February 2022. Ms. Liu joined our Bank in July 2002 and served as the principal accountant (主辦會計) of Zhongshan sub-branch (忠山支行) of our Bank from July 2002 to December 2003, the head (科長) of the financial accounting and technology department (財會科技部) from January 2004 to December 2004, the head (科長) of the operation management department (運行管理部) from January 2005 to February 2008, a vice president of Xiaoshi sub-branch (小市支行) from February 2008 to November 2010, the head of the risk management department from November 2010 to November 2011, the general manager of the internal control and compliance department and the head of the internal audit department from November 2011 to June 2012, the general manager of the risk management department from June 2012 to February 2013, the general manager of the credit business department from February 2013 to October 2015 and the general manager of the internal control and compliance department (security department) of our Bank from October 2015 to June 2018 and the general manager of the risk management department of our Bank from June 2018 to May 2020. Prior to joining our Bank, Ms. Liu held several positions in human resources, labor and capital, planning, credit, statistics and accounting at Hejiang sub-branch of China Construction Bank Corporation (中國建設銀行股份有限公司合江支行) from August 1991 to July 2002. She held positions in savings and post-savings supervision at Gulin sub-branch of China Construction Bank Corporation (中國建設銀行股份有限公司古藺支行) from September 1988 to July 1991.

Ms. Liu passed the self-taught higher education exams of accounting at undergraduate level (會計專 業本科高等教育自學考試) and was approved for graduation by Southwestern University of Finance and Economics (西南財經大學) in Sichuan Province, the PRC in June 2007. Ms. Liu was certified as a senior international finance manager jointly by China Association of Chief Financial Officers (中國總會計師協 會), International Financial Management Association (國際財務管理協會), Ministry of Human Resources and Social Security of the PRC (中華人民共和國人力資源和社會保障部) and Research Center of Stateowned Assets Supervision and Administration Commission of the State Council (國務院國有資產監督管 理委員會研究中心) in August 2013. Mr. Liu also obtained the certificate in banking fundamentals (公共基 礎證書) granted by the China Banking Association (中國銀行業協會) in October 2007, and the certificate of intermediate level of accounting granted by MOF in May 2002.

**Mr. CHEN Yong (**陳勇), aged 50, has been an employee representative Supervisor of our Bank since January 2016, and the general manager of the administration department (綜合管理部) of our Bank since December 2019. He is primarily responsible for supervising the performance of duties by the Directors and senior management of our Bank.

Mr. Chen joined our Bank in July 2002 and successively served as a bank teller from July 2002 to December 2005, the president of Jiale sub-branch (佳樂支行) from January 2006 to December 2007, a business manager at the operation management department (運行管理部) from January 2008 to September 2010, the president of Lianhuachi sub-branch (蓮花池支行) from September 2010 to February 2012, the president of Jiangbei sub-branch (江北支行) from March 2012 to February 2014, an assistant to president of Xiaoshi sub-branch (小市支行) from February 2014 to May 2015, the vice general manager of the administration department from November 2015 to December 2018, and the vice head of the office of the Board of Directors from May 2015 to December 2018, and the vice general manager (presiding over work) of the administration department from December 2018 to December 2019.

Mr. Chen graduated from Chongqing University Internet Education College (重慶大學網絡教育學院) in the PRC in January 2010, majoring in economics and business administration through long distance learning. Mr. Chen graduated from The Open University of China (國家開放大學) in the PRC in January 2021 with a bachelor degree in finance.

#### 3. Members of Senior Management

For biographical details of **Mr. LIU Shirong (**劉仕榮), please refer to the section "1. Directors – Executive Directors" above.

**Ms. YUAN Shihong (**袁世泓), aged 52, graduated from the Correspondence Institute of the Party School of Sichuan Provincial Committee of the CPC (中國共產黨四川省委員會黨校函授學院) as an undergraduate, majoring in law (through correspondence study). She is a political engineer.

Ms. Yuan has been a vice president of the Bank since July 2022. Ms. Yuan joined the Bank in November 2015. She served as a Supervisor and Chairperson of the Board of Supervisors of the Bank from January 2016 to January 2022, a member of the Party Committee of the Bank from January 2022 to July 2022. Prior to that, Ms. Yuan worked as a member of the standing committee of and the minister of the Organization Department of the Luxian CPC Committee (中國共產黨瀘縣縣委) from July 2015 to November 2015. From November 2004 to July 2015, Ms. Yuan worked at the Organization Department of the Luzhou CPC Committee (中國共產黨瀘州市委組織部) and served as a senior staff member (副主任科員) from March 2005 to June 2005, a senior staff member (副主任科員) of the second division of cadre (幹部二處) from June 2005 to February 2006, a deputy division director (副處長) of the second division of cadre (幹部二處) from February 2006 to May 2010, a principal staff member (主任科員) of the second division of cadre (幹部二處) from October 2007 to May 2010, a deputy division director (副處長), a principal staff member (主任科員), and then the division director (處長) of the third division of cadre (幹部三處) from May 2010 to June 2014, and a member of the ministry and commission (部務委員) and the section chief (科長) of the third chief of cadre (幹部三科) from June 2014 to July 2015. Prior to that, Ms. Yuan worked as the section chief (科長) of the organization division (組織科) and then a senior staff member (副主任科員) of the Organization Department of the Luzhou Naxi District CPC Committee (中國共產黨瀘州市納溪區委組織部) from July 2002 to November 2004, and a staff member (科員) and then the head of office (辦公室主任) of Sichuan Luzhou Naxi District Labor Bureau (四川省瀘州市納溪區勞動局) from September 1992 to July 2002.

**Ms. XUE Xiaoqin (**薛曉芹), aged 54, obtained a master's degree of business administration from The Open University of Hong Kong. She is a senior international financial manager and an intermediate economist.

Ms. Xue has been a vice president of our Bank since May 2016. Ms. Xue served as a supervisor of Lutianhua (Group) Co., Ltd. (瀘天化(集團)有限責任公司) from December 2016 to December 2021 and a supervisor of Luzhou Laojiao Group Co., Ltd. (瀘州老窖集團有限責任公司) from January 2017 to December 2021. Ms. Xue joined our Bank in October 1997. Ms. Xue was appointed as a candidate for vice president of our Bank from November 2015 to May 2016. Ms. Xue served as the assistant to president of our Bank from December 2012 to November 2015, during which period she also worked as the general manager of the direct customers department from January 2013 to February 2014 and the general manager of the direct (institutional) customers department of our Bank from February 2014 to January 2015. From November 2011 to January 2013, Ms. Xue served as the general manager of the customer marketing department of our Bank. From October 2010 to November 2011, Ms. Xue worked as the responsible person of the customer marketing department of our Bank. She worked as a vice director, the responsible person and then the head of the business department of our Bank from January 2007 to October 2010. She served as an acting vice president (代理副行長) of Anfu subbranch of our Bank from October 1997 to February 1998, the vice president of Anfu sub-branch of our Bank from February 1998 to May 2000 and then the president of Anfu sub-branch of our Bank from November 2002 to December 2006. From May 2000 to November 2002, she worked as the vice president of Naxi sub-branch of our Bank. Ms. Xue worked at Anfu Urban Credit Cooperative (安富城 市信用社) from September 1988 to June 1992. Ms. Xue worked at Anfu Business Office of Municipal Central Urban Credit Cooperative (市中區城市信用社) from June 1992 to August 1997.

80

### **Directors, Supervisors, Senior Management and Employees**

**Mr. WU Ji** (吳極), aged 49, obtained an on-job postgraduate from the Correspondence Institute of the Party School of Sichuan CPC Committee (中國共產黨四川省委員會黨校函授學院), majoring in economics.

Mr. Wu has been a vice president of our Bank since August 2020. Mr. Wu joined our Bank in April 2016 and served as a party organization member and the secretary of the branch of the CPC General Committee of the Bank from April 2016 to December 2016, a member of the Interim CPC Committee and the secretary of the branch of the CPC General Committee of the Bank from January 2017 to September 2017, a member of the CPC Committee and the secretary of the Discipline Inspection Committee of the Bank from September 2017 to August 2020, during which period he served as the chairman of Luxian Yuantong Rural Bank Co., Ltd. (瀘縣元通村鎮銀行) since July 2018. Prior to joining our Bank, Mr. Wu worked at the City Reception Office of the Luzhou Municipal Government Office Administration and served as a deputy director-general (副局長) from August 2015 to April 2016. From December 2010 to August 2015, Mr. Wu worked at Gulin County government and served as a Standing Committee Member of the Gulin County CPC Committee (中共古藺縣委) and a deputy mayor of the county government (responsible for executive work of the county government) from July 2013 to August 2015, a Standing Committee Member of the Gulin County CPC Committee (中共古藺 縣委), the department head (部長) of the Organization Department, a deputy director of the County Editorial Committee (縣編委會), the secretary of the Work Committee of the Department under the CPC Committee of the county (縣直機關工委) and the headmaster of the county's Party School of the CPC Committee from December 2010 to July 2013. From July 1997 to December 2010, he worked at the Organization Department of the Luzhou CPC Committee (中共瀘州市委組織部) and held various positions. Mr. Wu served as a member of the ministry and commission (部委委員) of the Organization Department of the Luzhou CPC Committee (中共瀘州市委組織部) and the division director (處長) of the second division of cadre (幹部二處) from February 2008 to December 2010. He worked as the division director of the second division of cadre of the Organization Department of the Luzhou CPC Committee from February 2007 to February 2008 and the division director of the cadre supervision division (幹部 監督處) of the Organization Department of the Luzhou CPC Committee from January 2005 to February 2007. From November 2003 to January 2005, he acted as a senior staff member and a principal staff member (副主任、主任科員) of the office of Organization Department of the Luzhou CPC Committee. He served as the deputy division director (副處長) of the organization division of Organization Department of the Luzhou CPC Committee from September 2001 to November 2003, during which period he served as the deputy department head (副部長) of the Organization Department of the Hejiang County CPC Committee (合江縣委) from April 2002 to April 2003 and worked as the principal staff member since December 2002. Mr. Wu worked at the organization division of the Organization Department of the Luzhou CPC Committee from August 1998 to September 2001, during which period he acted as a senior staff member since August 1999. Prior to that, Mr. Wu served as a staff member and clerk of the office of the Organization Department of the Luzhou CPC Committee from January 1998 to August 1998 and from July 1997 to January 1998, separately. He served as the assistant to the mayor of Luobu Township, Xuyong County (deputy section level) from July 1995 to July 1997.

**Mr. HAN Gang**, aged 40, graduated from Harbin Institute of Technology (哈爾濱工業大學) with a bachelor's degree in engineering, majoring in computer science and technology.

Mr. Han has served as a vice president and chief information officer of the Bank since March 2023. Mr. Han joined the Bank in March 2016, he served as the general manager of the system development department of the Bank since March 2016 to May 2016, and as the general manager of the system development department and the head of the joint innovation center of the Bank from May 2016 to November 2017. Mr. Han has been the chief planner of the Bank since November 2017 and the head of the IT innovation center of the Bank from December 2017 to April 2022. Prior to joining the Bank, he worked at Shanghai Branch of IBM (China) Investment Co., Ltd. from July 2011 to March 2016, Camelot Information Technology Co., Ltd. (柯萊特信息技術有限公司) from November 2009 to November 2010, Shanghai Branch of Ping An Technology (Shenzhen) Co., Ltd. from July 2006 to November 2009.

**Mr. MING Yang**, aged 48. He obtained a PhD in economics from Southwestern University of Finance and Economics (西南財經大學), majoring in agricultural economics, and is an intermediate economist.

Mr. Ming has served as a vice president and secretary to the Board of the Bank since March 2023. Mr. Ming joined the Bank in May 2019. Mr. Ming worked at the Chengdu Branch of the Bank from May 2019 to August 2019, and served as the president (performing the duties on behalf of the president) of the Chengdu Branch of the Bank from August 2019 to September 2019, and served as the president of the Chengdu Branch of the Bank since September 2019. Prior to joining the Bank, he worked at the China Banking and Insurance Regulatory Commission Meishan Office, and served as the deputy secretary to the CPC Committee and deputy director-general (presiding over work) from August 2016 to December 2016, the secretary to the CPC Committee and director-general from December 2016 to December 2018 and then the interim principal from December 2018 to May 2019. Prior to that, he worked at the China Banking Regulatory Commission (the "CBRC") Sichuan Office, and served as a deputy senior staff member of the Division of Supervision and Regulation of Cooperative Financial Institutions (合作金融機構監督管理處) from October 2003 to July 2005, a principal staff member of the Division of Supervision and Regulation of Cooperative Financial Institutions from July 2005 to October 2008, and the section chief of the First Division (-科) of the Division of Supervision and Regulation of Cooperative Financial Institutions from October 2008 to January 2009. He served as the section chief of the First Division of the Seven Ministry (七處) of the Onsite Inspection Department from January 2009 to March 2012 (from October 2011 to November 2011, he was seconded to the CBRC to participate in the exchange training of market access work of the Cooperation Department (合作部)), and then he served as the section chief of the General Section of the First Division of Supervision and Regulation of Small and Medium Rural Financial Institutions from March 2012 to May 2012, the deputy division director and the section chief of the General Department of the First Division of Supervision

and Regulation of Small and Medium Rural Financial Institutions from May 2012 to June 2012, and the deputy division chief of the First Division of Supervision and Regulation of Small and Medium Rural Financial Institutions from June 2012 to August 2016. Mr. Ming served as a cadre (in probation period) of the Division of Supervision and Regulation of Cooperative Financial Institutions of the Business Management Department of Chengdu Branch of the People's Bank of China (the "**PBoC**") from July 1999 to August 2000, and a deputy senior staff member of the Division of Supervision and Regulation of Cooperative Financial Institutions of Chengdu Branch of the Business Management Department of Chengdu Branch of the Business Management Department of Chengdu Branch of PBoC from August 2000 to October 2003 (from July 2001 to July 2003, he worked in the Monetary and Credit Statistics Division and the Division of Supervision and Regulation of Cooperative Finance of Ganzi Central Sub Branch of PBoC).

**Mr. HU Jia**, aged 43, obtained a master's degree in business administration from Southwestern University of Finance and Economics (西南財經大學).

Mr. Hu has been a vice president of the Bank since March 2023. Mr. Hu joined the Bank in November 2015 and worked in the Chengdu research and development center of the Bank from November 2015 to March 2017. He served as a vice president of the Chengdu Branch (成都分行) of the Bank from March 2017 to August 2018. Mr. Hu has been the assistant to the president of the Bank from August 2018 to April 2022. During this period, he also served as the president of the key customers department (重要客戶事業部) of the Bank from January 2020 to April 2022. Prior to joining the Bank, he worked at the Chengdu Guancheng Square sub-branch (成都冠城廣場支行) of China Construction Bank Corporation as a client manager from March 2008 to September 2009, as a vice president from September 2009 to September 2012 and then as the president from September 2012 to November 2015. He worked as a client manager at the Chengdu Shawan office (成都沙灣分理處) of China Construction Bank Corporation from April 2007 to August 2007. He served as a client manager of the corporate business department III (公司業務三部) at the Chengdu Tiedao sub-branch (成都鐵道支行) of China Construction Bank Corporation from February 2007 to April 2007 and then from August 2007 to March 2008 respectively. Prior to that, he served as a client manager of the corporate business department III at the Mianyang Branch (綿陽分行) of China Construction Bank Corporation from February 2005 to January 2007. He served as a savings officer at the Mianyang Branch Linyuan office (綿陽市分行臨園分理處) of China Construction Bank Corporation from September 2001 to October 2001 and worked at the IT department of the Mianyang Branch (綿陽市分行信息技術部) of China Construction Bank Corporation from October 2001 to February 2005.

**Mr. YANG Bing** (楊冰), aged 47, obtained a bachelor's degree in economics from Southwestern University of Finance and Economics (西南財經大學), and is an interbank lending market trader.

Mr. Yang has been a vice president of our Bank since April 2016. He joined our Bank in April 2016. Prior to joining our Bank, Mr. Yang operated his own business. Mr. Yang worked at Nanchong City Commercial Bank Co., Ltd. (南充市商業銀行股份有限公司) (currently known as Sichuan Tianfu Bank Co., Ltd. (四川天府銀行股份有限公司)) as the general manager of the marketing department from December 2001 to June 2009 and the assistant to president from July 2009 to April 2013. Mr. Yang worked at Yilong County sub-branch of PBoC (中國人民銀行儀隴縣支行) from August 1999 to November 2001.

**Mr. Al Yong** (艾勇), aged 50, obtained a part-time postgraduate degree from Sichuan Academy of Knowledge Economy and Management (四川知識經濟管理科學院), majoring in business administration. He is an accountant and senior international finance manager.

Mr. Ai has been the assistant to president of our Bank since December 2012. Mr. Ai joined our Bank in September 1997 and successively acted as a deputy director (副主任) (presiding over work) of the business department from September 1997 to April 1999, the deputy division chief of the supervision and audit division (監察稽核處) from April 1999 to July 1999, a deputy director (副主任) of the clearing center from July 1999 to January 2000, the deputy division chief of the finance and accounting division (財務會計處) from January 2000 to May 2002, the person in charge and the division chief of the assets preservation division (資產保全處) from May 2002 to January 2004, the president of Zhongshan subbranch (忠山支行) from January 2004 to January 2005, the president of Jiangyang sub-branch (江陽支 行) from January 2005 to October 2010, the head of the business department from October 2010 to November 2011, and the general manager of the products management department from November 2011 to January 2013. Mr. Ai also worked as the general manager of the small and micro customers department of our Bank from February 2013 to January 2015. Prior to that, Mr. Ai served as a deputy head of the business department of Luzhou Zhongshan Urban Credit Cooperative (瀘州市忠山城市 信用社) (one of the predecessors of our Bank) from January 1996 to September 1997. Mr. Ai served as an accounting staff at No. 3 engineering division of China No. 5 Metallurgy Construction No. 3 Engineering Company (中國第五冶金建設第三工程公司) from July 1992 to December 1995.

**Ms. LI Yan**(李燕), aged 41, graduated from Southwest Jiaotong University as an undergraduate, majoring in accounting (through correspondence study). She is an international certified internal auditor and an intermediate economist.

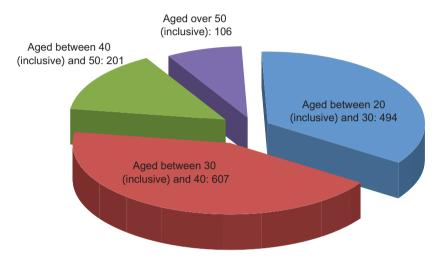
Ms. Li has been the general manager of the internal audit department of the Bank since August 2022. Ms. Li joined the Bank in August 2000. She successively served as an integrated teller, the principal accountant and a clerk of Xiaoshi sub-branch (小市支行), Tongda sub-branch (通達支行), the business department and financial accounting and technology department (財會科技部) of the Bank from August 2000 to February 2008. She served as a vice president of Jiangyang sub-branch(江陽支行) of the Bank from February 2008 to November 2011, a vice president of Jiangyang sub-branch and the head of the business department of Jiangyang sub-branch of the Bank from November 2011 to March 2012, a vice president of Jiangyang sub-branch and the director of the business department of Jiangyang subbranch of the Bank from March 2012 to August 2012, a deputy director of the business department and the head of the business office under the business department of the Bank from August 2012 to January 2013, a vice president of Luxian Yuantong Rural Bank Co., Ltd. (瀘縣元通村鎮銀行) from January 2013 to December 2013, a vice president (presiding over work) of Luxian Yuantong Rural Bank Co., Ltd. from December 2013 to November 2014, the president of Luxian Yuantong Rural Bank Co., Ltd. from November 2014 to November 2017, a vice general manager of the San Nong business department (三農事業部) of the Bank from November 2017 to June 2018, the general manager of the San Nong business department of the Bank from June 2018 to December 2018, the head of the office of the Board of Supervisors of the Bank from December 2018 to July 2021, and the designated head of the internal audit department of the Bank from July 2021 to August 2022.

**Ms. WANG Lan(**王蘭), aged 47, graduated from Southwest China Normal University (西南師範大學) as an undergraduate, majoring in computer science and technology (through correspondence study). She is an international certified public accountant and a senior international finance manager.

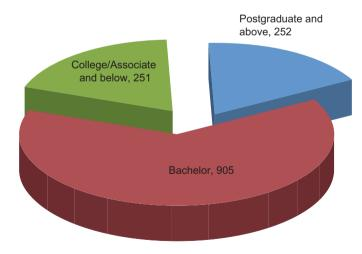
Ms. Wang has been the general manager of accounting and finance department of the Bank since November 2022. Ms. Wang joined the Bank in August 2002, and served as the principal accountant (主辦會計) of Jiangyangzhonglu sub-branch (江陽中路支行) from August 2002 to March 2004, the principal accountant (主辦會計) of the business department from March 2004 to March 2008, the head of the tutoring section of the operation management department (運行管理部輔導科) from March 2008 to November 2011, the vice president of Xiaoshi sub-branch (小市支行) from November 2011 to February 2014, the deputy general manager of the innovation business department from February 2014 to January 2015, the deputy general manager of the system development and electronic banking department from January 2015 to June 2015, the deputy director of the business department of the Bank from June 2015 to June 2018, and the deputy general manager (presiding over work) of the accounting and finance department from June 2018 to June 2019. She has been the designated head of the accounting and finance department from June 2019 to November 2022. Prior to joining the Bank, Ms. Wang served as a savings agent of the Xuyong County sub-branch of Industrial and Commercial Bank of China (中國工商銀行敘永縣支行) from June 1995 to August 2000 and a teller of the Yinghui Road savings office of the Luzhou Branch of Industrial and Commercial Bank of China (中國工 商銀行瀘州市分行迎暉路儲蓄所) from August 2000 to July 2002.

### IV. DETAILS OF EMPLOYEES

As at the end of the Reporting Period, the Bank had 1,408 employees (including dispatched workers) in total, with an average age of 34.07. Of them, 494 employees aged between 20 (inclusive) and 30, accounting for 35.09%; 607 employees aged between 30 (inclusive) and 40, accounting for 43.11%; 201 employees aged between 40 (inclusive) and 50, accounting for 14.27%; and 106 employees aged over 50 (inclusive), accounting for 7.53%.



By educational background, the Bank had 252 employees with postgraduate degrees and above (including 3 doctoral candidates), accounting for 17.90%; 905 employees with bachelor's degrees, accounting for 64.28%; 251 employees with college/associate degrees and below, accounting for 17.82%.



By gender, the Bank had 614 male employees (including senior management), accounting for 43.61%, and 794 female employees (including senior management), accounting for 56.39%. The Bank strictly abides by laws and regulations in terms of personnel recruitment, contract signing, job promotion, salary and treatment and other aspects, protects the legitimate rights and interests of employees in accordance with the law, and the relevant work processes are fair, just and open, and there is no gender discrimination to ensure gender diversity at employees' level. The Bank believes that the gender ratio of current employees (including senior management) is relatively balanced, and the Bank will continue to maintain a reasonable level of gender diversity at the level of employees (including senior management).

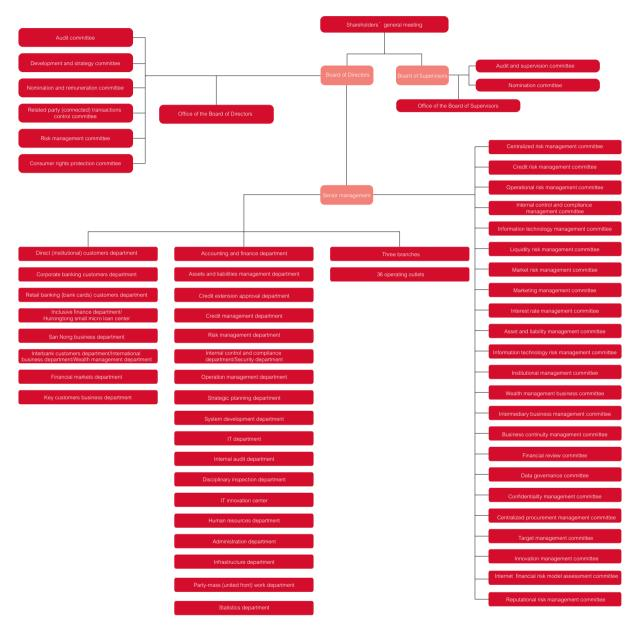
#### Proportion of sci-tech talents:

There is a total of 144 sci-tech talents, accounting for 10.23% of the Bank.

### V. TRAINING FOR EMPLOYEES

The training for employees of Bank is carried out in accordance with the actual situations of development strategic objectives and employees' ability and quality. The Bank continuously expands the training platform throughout the year, enriches training resources, optimizes the training programs, improves the talent training mechanism, adopts the organization form of "online and offline, internal and external training, business and management, daily and special, the complementarity between the head office and branches", and continues to promote training programs such as induction training for new employees, leadership training for middle management, international and domestic high-end financial qualified certification training, academic upgrading training, and optimizes and upgrades comprehensively training for young reserve cadres to lay the foundation for the continuous training of high quality financial talents. During the Reporting Period, the total number of various internal and external training activities of the Bank reached 262 and the number of participants reached approximately 19,700.

# I. ORGANIZATIONAL STRUCTURE FOR CORPORATE GOVERNANCE



#### **Corporate Governance Structure**

Our Bank has established a corporate governance structure which comprises the Shareholders' general meeting, the Board of Directors, the Board of Supervisors and the senior management.

#### Shareholders' general meeting

Shareholders' general meeting is the organ of authority of our Bank. Its principal responsibilities include:

- determining the operation strategies and investment plans of the Bank;
- electing and replacing non-employee representative Directors and Supervisors and determining the remuneration of Directors and Supervisors;
- reviewing and approving the reports of the Board of Directors and the Board of Supervisors;
- reviewing and approving the annual financial budget plans and final accounting plans of our Bank;
- reviewing and approving the profit distribution plans and loss recovery plans of our Bank;
- determining the increase or decrease in the registered capital of the Bank;
- determining the issuance of bonds or other securities and the listing of the Bank;
- determining the merger, spin-offs, dissolution and liquidation or change of corporate form of the Bank;
- amending the Articles of Association;
- reviewing and approving the Board of Supervisors' evaluation on Directors, the mutual evaluation reports of independent non-executive Directors, the evaluation on Supervisors by the Board of Supervisors and the mutual evaluation reports of external Supervisors;
- listening to the report of the Board of Directors on the investigation opinions of the financial regulatory authorities on the Bank and reviewing the implementation of rectification measures of our Bank;
- reviewing and approving the share incentive plans;
- reviewing and approving the proposals by Shareholders individually or in aggregate holding 3% or more of the Shares of our Bank;
- reviewing and approving the terms of reference of each of the Shareholders' general meeting, the Board of Directors and the Board of Supervisors;
- reviewing and approving matters, such as the equity investment of the Bank, the Bank's guarantee business, such as external guarantee and letter of guarantee, the Bank's investment in fixed assets, the disposal and write-off of non-performing assets, and the pledge of assets;

- reviewing and approving the persons who should be recommended by our Bank and other matters (excluding equity investment) of controlled companies and associates of the Bank;
- reviewing and approving the change of the use of raised proceeds;
- resolving on the appointment, dismissal or non-reappointment of accounting firms of the Bank;
- reviewing other matters which should be submitted to the Shareholders' general meeting for consideration in accordance with relevant laws, administrative regulations and other rules, the Listing Rules, the requirements of securities regulatory authorities where the securities of our Bank are listed, the Articles of Association and other internal requirements.

#### **Board of Directors**

The Board of Directors is accountable to the Shareholders' general meeting. Its principal responsibilities include:

- convening the Shareholders' general meeting and reporting to the Shareholders' general meeting;
- implementing the resolutions of the Shareholders' general meeting;
- determining our Bank's operation plans, investment program and business development strategies;
- formulating the annual financial budget plans, final accounting plans, risk capital allocation plans, profit distribution plans and loss recovery plans of our Bank;
- formulating the plans for increase or decrease in registered capital, issuance of bonds or other securities and listing of the Bank;
- formulating the plans for major acquisition, acquisition of our Bank's shares or merger, spinoffs, dissolution and change of corporate form of our Bank;
- determining major matters in respect of the business operation, external investment, acquisition or sale of assets, external guarantee, pledge of assets, entrusting others to manage the Bank's assets, financial leasing, related party transactions and disposal of nonperforming assets within the authorization of the Shareholders' general meeting;
- appointing or dismissing the president, vice presidents, secretary to the Board of Directors and other senior management in accordance with the nomination of the chairman of the Board of Directors and determining the senior managers' remuneration, reward and punishment;
- formulating basic management system of our Bank and determining the detailed rules in relation to business procedures proposed by the senior management;
- formulating the proposed amendments to the Articles of Association;
- being responsible for the information disclosure of our Bank and the completeness and accuracy of the Bank's accounting and financial reports;

- formulating the Directors' remuneration and allowances standards program;
- listening to the report of the president of our Bank and supervising the president's work;
- determining the risk management and internal control policies of our Bank;
- supervising the work performance of the Bank's senior management and deliberating senior management's evaluation on the Bank's president, vice president, chief financial officer and other senior managers and the reports of evaluation by the Bank's senior managers on each other; and organizing the evaluation on Directors and evaluation by independent nonexecutive Directors on each other and reporting relevant evaluation results to the Board of Supervisors;
- periodically evaluating and consummating the governance of the Bank;
- nominating the Directors' candidates for next session;
- applying to the courts for bankruptcy on behalf of our Bank within the authorization of the Shareholders' general meeting;
- to decide on the plans for establishment of internal management structure of the Bank and establishment and withdrawal of branches of the Bank;
- to establish an identification, investigation and management mechanism for the conflict of interest between the Bank and substantial Shareholders;
- to undertake the ultimate responsibility for information technology risks and examination and approval of mid-and-long term information technology strategies, and regularly review the Bank's reports on information technology construction and risk management;
- to have the right to determine the business investment and pricing between the Bank and other financial institutions, including bond investment, entrusted wealth management, purchase of wealth management products, purchase of designated (specialized) asset management plans, trust plans, beneficiary certificates issued by securities companies, right to yields on claims of margin trading and short selling, securities investment funds and other business investment and pricing;
- to be in charge of determine green credit development strategies, examine and approve the green credit objectives determined and the green credit reports submitted by senior management, and supervise and appraise the Bank's implementation of green credit development strategies;
- to assume the ultimate responsibility for the protection of consumer rights of the Bank, regularly listen to the reports on the progress of the protection of consumer rights; assume the ultimate responsibility for anti-money laundering (AML) management, and ensure that the Bank establishes and implements a complete and effective AML internal control system; and
- to exercise other functions and powers that shall be exercised by the Board according to the laws, regulations, Hong Kong Listing Rules and our Articles.

The Board of Directors shall also be responsible for performing the duties of corporate governance function as set out below:

- developing and reviewing the Company's policies and practices on corporate governance and making recommendations to the Board;
- reviewing and monitoring the training and continuous professional development of Directors and senior management;
- reviewing and monitoring the Company's policies and practices on compliance with legal and regulatory requirements;
- developing, reviewing and monitoring the code of conduct and compliance manual (if any) applicable to employees and Directors;
- reviewing the Company's compliance with the Corporate Governance Code and disclosures in the Corporate Governance Report;
- establishing and reviewing the alignment of the Company's corporate culture with the Company's goals and values;
- establishing policies from which the Board can obtain independent views, reviewing annually the implementation and effectiveness of the policies and disclosing them in the Corporate Governance Report;
- reviewing the implementation and effectiveness of the Board's diversity policy.

The Board of Directors has established six special committees, including audit committee, development and strategy committee, nomination and remuneration committee, related party (connected) transactions control committee, risk management committee and consumer rights protection committee.

#### **Board of Supervisors**

The Board of Supervisors is accountable to the Shareholders' general meeting and supervises the Board of Directors, the senior management and its members of the Bank as well as the financial activities, internal control and risk management of the Bank. The Board of Supervisors conducts special surveys on specific areas and attends important meetings in order to understand the operation and management of the Bank and issue reminder letters or communication letters, and supervise the implementation of such advice from time to time. The Board of Supervisors has established nomination committee and audit and supervision committee.

#### **Senior Management**

The senior management is responsible for the daily operation of the Bank. The president is accountable to the Board of Directors and could organize and conduct the business management of the Bank within the authorization of the Board of Directors and in accordance with laws, administrative regulations and other rules and the Articles of Association. Our Bank has appointed seven vice presidents and other senior management to assist the president of the Bank and perform their respective management responsibilities.

### II. OVERVIEW OF CORPORATE GOVERNANCE

During the Reporting Period, our Bank continued to improve the transparency of its corporate governance to protect the shareholders' interests and enhance the corporate value.

The Bank has established a modern corporate governance structure according to the Articles of Association, PRC laws and regulations and Hong Kong Listing Rules. Accountable to all the Shareholders and responsible for (among others) deciding on the Bank's business development strategies, business plans and investment plans, appointment or dismissal of senior management, establishment of internal management organizations and other matters, the Board has established various committees to perform certain functions, including audit committee, development and strategy committee, nomination and remuneration committee, related party (connected) transactions control committee, risk management committee and consumer rights protection committee. The Board of Supervisors, accountable to all the Shareholders, has the responsibility and authority to supervise the Directors and senior management and inspect the Bank's financial activities, risk management and internal control.

Our Bank has established a relatively sound corporate governance structure in accordance with the Listing Rules. The composition of the Board and the special committees of the Board are in compliance with the Listing Rules. The Bank clearly splits the responsibilities of the Shareholders' general meeting, the Board of Directors, the Board of Supervisors and the senior management. Shareholders' general meeting is the highest authority of our Bank. The Board of Directors is accountable to the Shareholders' general meeting. Our Board has established six special committees which operate under the leadership of the Board and make recommendations on the Board's decisions. Our Board of Supervisors supervises the stable and sound operation of our Bank and the performance of duties by our Board of Directors and senior management. Under the leadership of the Board, our senior management is responsible for implementation of board resolutions and the daily operation and management of the Bank, and reports to the Board of Directors and the Board of Supervisors on a regular basis. The President of our Bank shall be appointed by the Board and is responsible for the daily overall operation of our Bank.

We have adopted Part 2 of the Corporate Governance Code (the "Code") set out in Appendix 14 to the Listing Rules, and have reached the requirements of the administrative measures and corporate governance for domestic commercial banks, and have established a good corporate governance system.

Pursuant to Article B.2.2 of the Code provisions, every director, including those appointed for a specific term, should be subject to retirement by rotation at least once every three years. As disclosed in the announcement of the Bank dated May 27, 2022, the three years' terms of the seventh session of the Board and the Board of Supervisors of the Bank expired on May 27, 2022. As the preparation of the re-election of the Board and the Board of Supervisors, in order to maintain the continuity of the relevant work of the Bank, the re-election of the seventh session of the Board and the Board of Supervisors of the Bank will be postponed and its terms will be extended to the date when the new session of the Board and the Board of Supervisors are approved at the general meeting and the employee representative meeting according to the Articles of Association and officially perform their duties. At the same time, the terms of the seventh session of the special committees under the Board and the Board of Supervisors and the senior management of the Bank will also be extended accordingly. On August 3, 2022, the Bank announced the lists of candidates for non-employee Directors, non-employee Supervisors, employee Directors and employee Supervisors for the eighth session of the Board and the Board of Supervisors, and considered and approved by the Shareholders at the extraordinary general meeting held on September 20, 2022. For details, please refer to the Bank's announcements dated August 3, 2022 and September 20, 2022.

In addition, following the re-election/election of Directors for the eighth session of the Board of Directors, the Bank was not in compliance with the relevant requirements under Rule 3.21 of the Listing Rules during the period from September 20, 2022 to March 12, 2023 as the qualifications of Directors of Mr. GAO Jinkang and Mr. CHING Yu Lung were pending the approval from the CBIRC Sichuan Office. On March 13, 2023, the qualifications of the Directors of Mr. GAO Jinkang and Mr. CHING Yu Lung were approved by the CBIRC Sichuan Office, and since then, the Bank has complied with the relevant requirements under Rule 3.21 of the Listing Rules.

Save as disclosed above, we have strictly complied with the principles and Code provisions as well as some of the recommended best practices set out in the Code during the Reporting Period. We are committed to maintaining a high standard of corporate governance.

Our Bank will continue to enhance its corporate governance to ensure compliance with the Code and meeting expectations of shareholders and potential investors.

### **III. SHAREHOLDERS' GENERAL MEETING**

During the Reporting Period and as of the date of this annual report, the Bank convened two Shareholders' general meetings in total, with relevant details set out as follows:

#### (1) 2021 Annual General Meeting

On May 25, 2022, the Bank held the 2021 annual general meeting, at which the Shareholders approved 11 resolutions after deliberation: To consider and approve the resolution on the 2021 annual report of the Bank; To consider and approve the resolution on the 2021 work report of the board of directors of the Bank; To consider and approve the resolution on the 2021 work report of the board of supervisors of the Bank; To consider and approve the resolution on the 2021 work report of the board of supervisors of the Bank; To consider and approve the resolution on the 2021 evaluation report on the performance of duties by the directors, supervisors, senior management of the Bank; To consider and approve the resolution on the final financial accounts of the Bank for 2021; To consider and approve the resolution on the 2021 profit distribution plan of the Bank for 2021; To consider and approve the resolution on the 2022 fixed assets investment plan of the Bank; To consider and approve the resolution on the 2022 financial budget plan of the Bank; To consider and approve the resolution on the engagement of domestic and foreign auditors of the Bank and the authorization to the Board to determine their remuneration for 2022; To consider and approve the resolution on the "14th Five-year" Development Strategic Plan of Luzhou Bank Co., Ltd.

#### (2) 2022 First Extraordinary General Meeting

On September 20, 2022, the Bank held the 2022 first extraordinary general meeting. After the deliberation of the Shareholders, the following 3 resolutions was approved: To consider and approve the ordinary resolution on the purchase of the business building of Chengdu Branch of the Bank; To consider and approve the special resolutions on the re-election or election of directors for the eighth session of the board of directors of the Bank, including: To consider and approve the re-election of Mr. YOU Jiang as an executive director for the eighth session of the board of directors of the Bank; To consider and approve the re-election of Ms. PAN Lina as a non-executive director for the eighth session of the board of directors of the Bank; To consider and approve the re-election of Mr. XIONG Guoming as a non-executive director for the eighth session of the board of directors of the Bank; To consider and approve the election of Mr. LUO Huoming as a non-executive director for the eighth session of the board of directors of the Bank; To consider and approve the election of Ms. CHEN Ping as a non-executive director for the eighth session of the board of directors of the Bank; To consider and approve the re-election of Mr. HUANG Yongqing as an independent nonexecutive director for the eighth session of the board of directors of the Bank; To consider and approve the re-election of Mr. TANG Baoqi as an independent non-executive director for the eighth session of the board of directors of the Bank; To consider and approve the reelection of Mr. ZHONG Jin as an independent non-executive director for the eighth session of the board of directors of the Bank; To consider and approve the election of Mr. GAO Jinkang as an independent non-executive director for the eighth session of the board of directors of the Bank; To consider and approve the election of Mr. CHING Yu Lung as an independent non-executive director for the eighth session of the board of directors of the Bank and to consider and approve the remuneration of the directors; To consider and approve the special resolutions on the re-election or election of supervisors for the eighth session of the board of supervisors of the Bank, including: To consider and approve the election of Mr. WU Wei as a shareholder supervisor for the eighth session of the board of supervisors of the Bank; To consider and approve the re-election of Mr. GUO Bing as an external supervisor for the eighth session of the board of supervisors of the Bank; To consider and approve the election of Mr. LYU Hong as an external supervisor for the eighth session of the board of supervisors of the Bank and to consider and approve the remuneration of the supervisors.

### IV. BOARD

# (I) Implementation of Resolutions Passed at the Shareholders' General Meeting by the Board

In 2022, the Board strictly implemented the resolutions passed at the Shareholders' general meeting of the Bank and earnestly executed various proposals considered and approved at the Shareholders' general meeting.

#### (II) Board Composition

As at the end of the Reporting Period, our Board of Directors consists of 11 Directors, including two executive Directors, namely, Mr. YOU Jiang, the Chairman of the Board of Directors and Mr. LIU Shirong, the president; four non-executive Directors, namely, Ms. PAN Lina, Mr. XIONG Guoming, Mr. LUO Huoming and Ms. CHEN Ping; and five independent non-executive Directors, namely, Mr. HUANG Yongqing, Mr. TANG Baoqi, Mr. ZHONG Jin, Mr. GAO Jinkang and Mr. CHING Yu Lung.

Our Directors (including non-executive Directors) shall serve a term of three years, and may seek reelection upon expiry of the said term. Our independent non-executive Directors shall serve a term of three years, and may seek re-election upon expiry of the said term, but the cumulative term shall not exceed six years. An independent non-executive director shall not hold positions as an independent non-executive director in more than two commercial banks at the same time, and may serve as an independent director in at most five domestic or foreign enterprises at the same time.

#### (III) Board Diversity Policy

We believe that diversity of board of directors will contribute a lot to improving our performance. We regard the increasing diversity of board of directors as a key to achieve sustainable development and support us to meet our strategic objectives and maintain good corporate governance. In designing the Board composition, we consider diversity from various aspects, including but not limited to gender, region and industry experience, skills, knowledge and educational background. All Board appointments are based on meritocracy, and candidates are considered with due regard for the benefits of Board diversity under objective conditions.

Selection of candidates of the Board is based on a series of diversified categories, including but not limited to gender, region, industry experience, skills, knowledge and educational background.

The Nomination Committee will review the policy in due time to ensure its effectiveness. The Nomination Committee will discuss any or necessary amendments and propose the amendments to the Board for approval.

As of the end of the Reporting Period, our Board of Directors consisted of 2 female directors and 9 male directors, aged from 39 to 63 and domiciled in Beijing, Hong Kong, Chengdu, Luzhou, etc. These directors are corporate management personnel, university professors, lawyers, accountants, etc., with education background and professional experience covering management, economy, finance, law, financial, etc. The Bank has fully considered the diversified requirements of board members in terms of gender, age, region, education background and professional experience. We confirm that the composition of the Board of Directors satisfies the requirements regarding gender diversity of board of directors set out in the Listing Rules as well as the board diversity policy of the Bank. We attach importance to the importance and benefits of gender diversity of board of directors and our board diversity policy would ensure that the Board will have alternative and potential successors to extend the existing gender diversity of the Board.

#### (IV) Change of Board Members

For details on change of Directors, please refer to the section headed Directors, Supervisors, Senior Management and Employees in this annual report.

#### (V) Chairman and President

The roles, duties and responsibilities of our chairman and president are held by different individuals in accordance with the Listing Rules. Mr. YOU Jiang is our chairman, responsible for presiding over Shareholders' general meetings, convening and presiding over Board meetings, supervising and examining the implementation of resolutions of the Board. Mr. LIU Shirong is our president, responsible for managing the business operations of the Bank and reporting to the Board.

### (VI) Operation of the Board

The Board shall hold at least four regular meetings annually, and arrange extraordinary meetings if necessary. Board meetings shall be held on-site or by means of teleconference. The agenda of regular meeting of the Board shall be determined after consultation with the Directors, and the notice on meeting proposals and related materials shall be generally served to all Directors and Supervisors at least five days prior to the Board meeting. All Directors maintain communication with the secretary of the Board to ensure compliance with Board procedures and all applicable rules and regulations.

Minutes of Board meetings shall be recorded in detail and be provided to all attending Directors for review after the meetings, who shall propose relevant amendments after receipt of the minutes. The finalized minutes shall be sent to all Directors as soon as possible. Minutes of Board meetings shall be kept as per our file management regulations and are open for inspection by Directors at any time.

A good communication and reporting mechanism have been established among the Board, Directors and senior management. Our president reports to the Board on a regular basis and accepts supervision. Relevant senior executives are invited to attend the Board meetings from time to time to make explanations or reply to inquiries.

At the Board meetings, Directors may freely express their opinions, but important decisions shall be subject to detailed discussion. If any Director has a material interest in the matter to be proposed by the Board, the relevant director shall abstain from discussion and voting on the relevant proposal, and shall not be counted in the quorum voting on the proposal.

The Board sets an office as its administrative body, responsible for the preparations for and information disclosure of Shareholders' general meetings, Board meetings and meetings of special committees under the Board and other daily affairs.

#### (VII) Duties of the Board

According to the Articles of Association, the Board shall exercise the following functions and powers:

- (I) to convene a Shareholders' general meeting and report its work to the Shareholders' general meeting;
- (II) to implement resolutions of the Shareholders' general meeting;
- (III) to decide on the Bank's business plans, investment proposals and development strategies;
- (IV) to formulate the Bank's annual financial budget plans, final accounting plans, risk capital allocation plans, profit distribution plans and loss recovery plans;
- (V) to formulate proposals for increase or decrease of the registered capital, issuance of bonds or other securities and listing plans of the Bank;
- (VI) to formulate plans for material acquisitions, purchase of shares of the Bank or merger, division, dissolution and transformation of the Bank;
- (VII) to decide on major events of the Bank within the authorization of the Shareholders' general meeting, such as daily operations, external investments, acquisition, sales and swap of assets, external guarantees, pledge of assets, entrusted wealth management, financial lease, related party transactions and disposal of non-performing assets;
- (VIII) to appoint or dismiss senior managers including the president, vice president and secretary of the Board of the Bank as nominated by the chairman, and decide on their remunerations, rewards and punishments;
- (IX) to formulate the basic management system of the Bank, and decide on the rights of senior management on the formulation of business procedures and other specific rules;
- (X) to formulate proposals for any amendment to our Articles;
- (XI) to be responsible for the Bank's information disclosure, and undertake the ultimate responsibility for the completeness and accuracy of the Bank's accounting and financial reports;
- (XII) to formulate a standard scheme for the remuneration and allowances of the Directors of the Bank;
- (XIII) to listen to work reports of the Bank's president and examine his/her work;

- (XIV) to decide on the Bank's risk management and internal control policies;
- (XV) to supervise the work performance of the Bank's senior management and deliberate senior management's evaluation on the Bank's president, vice president, chief financial officer and other senior managers and the reports of evaluation by the Bank's senior managers on each other; and organize the evaluation on Directors and evaluation by independent non-executive Directors on each other and report relevant evaluation results to the Board of Supervisors;
- (XVI) to regularly evaluate and improve the Bank's governance;
- (XVII) to nominate the candidates of the next session of the Board;
- (XVIII) to apply for bankruptcy to the People's Court on behalf of the Bank according to the authorization of the Shareholders' general meeting;
- (XIX) to decide on the plans for establishment of internal management structure of the Bank and establishment and withdrawal of branches of the Bank;
- (XX) to establish an identification, investigation and management mechanism for the conflict of interest between the Bank and substantial Shareholders;
- (XXI) to undertake the ultimate responsibility for information technology risks and examination and approval of mid-and-long term information technology strategies, and regularly review the Bank's reports on information technology construction and risk management;
- (XXII) to have the right to determine the business investment and pricing between the Bank and other financial institutions, including bond investment, entrusted wealth management, purchase of wealth management products, purchase of designated (specialized) asset management plans, trust plans, beneficiary certificates issued by securities companies, right to yields on claims of margin trading and short selling, securities investment funds and other business investment and pricing;
- (XXIII) to be in charge of determine green credit development strategies, examine and approve the green credit objectives determined and the green credit reports submitted by senior management, and supervise and appraise the Bank's implementation of green credit development strategies;
- (XXIV) to assume the ultimate responsibility for the protection of consumer rights of the Bank, regularly listen to the reports on the progress of the protection of consumer rights; assume the ultimate responsibility for anti-money laundering (AML) management, and ensure that the Bank establishes and implements a complete and effective AML internal control system; and
- (XXV) to exercise other functions and powers that shall be exercised by the Board according to the laws, regulations, the Listing Rules and our Articles.

99

# **Corporate Governance Report**

#### (VIII) Board Meetings

During the Reporting Period, we convened 13 Board meetings in total (including meetings by means of communications), including nine onsite meetings and four meetings by means of communications, during which we primarily considered and approved 65 relevant proposals including annual operation plans, fixed asset investment plans, financial budget plans, profit distribution plans, institutional development planning, general re-election/election of the Board, and appointment of senior management.

The list of Directors of the Bank during the Reporting Period and as of the date of this annual report and the attendance of Directors during their respective tenure in office during the Reporting Period are as follows (Directors abstaining from the meetings for their involvement in connected transactions shall be deemed as having attended the meetings):

Directors	Board	Audit committee	Development and strategy committee	Nomination and remuneration committee	Related party (connected) transactions control committee	Risk management committee	Consumer rights protection committee	Shareholders' general meeting
YOU Jiang	12/1/13	-	2/0/2	9/0/9	-	3/0/3	-	2/0/2
LIU Shirong	13/0/13	-	-	-	19/0/19	3/0/3	1/0/1	2/0/2
PAN Lina	12/1/13	4/0/4	2/0/2	-	-	-	-	2/0/2
XIONG Guoming	11/2/13	-	2/0/2	9/0/9	-	3/0/3	-	2/0/2
LIU Qi <sup>1</sup>	8/0/8	-	2/0/2	-	-	-	1/0/1	1/0/2
DAI Zhiwei <sup>2</sup>	7/1/8	-	2/0/2	-	-	-	-	1/0/2
GU Mingan <sup>3</sup>	8/0/8	4/0/4	-	7/0/7	12/0/12	-	-	2/0/2
HUANG Yongqing	11/2/13	-	-	-	19/0/19	-	1/0/1	2/0/2
YE Changqing <sup>4</sup>	8/0/8	4/0/4	-	-	12/0/12	1/0/1	-	2/0/2
TANG Baoqi⁵	13/0/13	4/0/4	-	9/0/9	-	-	0/0/0	2/0/2
ZHONG Jin	12/1/13	-	-	9/0/9	19/0/19	3/0/3	-	2/0/2

Attendance in person/Attendance by proxy/Number of meetings held during the tenure in office

Notes:

 On September 20, 2022, the Shareholders' general meeting of the Bank held a general re-election/election of the Board of Directors, in which Mr. LIU Qi no longer served as the non-executive Director, a member of the development and strategy committee of the Board and consumer rights protection committee of the Board of the Bank;

- 2. On September 20, 2022, the Shareholders' general meeting of the Bank held a general re-election/election of the Board of Directors, Mr. DAI Zhiwei no longer served as the non-executive Director, a member of the development and strategy committee of the Board of the Bank;
- 3. On September 20, 2022, the Shareholders' general meeting of the Bank held a general re-election/election of the Board of Directors, Mr. GU Mingan no longer served as the independent non-executive Director, the chairperson of the related party (connected) transactions committee of the Board, a member of the audit committee and the nomination and remuneration committee of our Bank.
- 4. On September 20, 2022, the Shareholders' general meeting of the Bank held a general re-election/election of the Board of Directors, Mr. YE Changqing no longer served as the independent non-executive Director, the chairperson of the audit committee of the Board, a member of the risk management committee and the related party (connected) transactions control committee of our Bank.
- 5. On September 20, 2022, Mr. TANG Baoqi ceased to be a member of the audit committee of the Board of Directors, and was appointed by the Board of Directors as a member of the consumer rights protection committee on the same day;
- On September 20, 2022, the Bank's Shareholders' general meeting held a general re-election of the Board of 6. Directors. Mr. LUO Huoming was approved by the Shareholders' general meeting as a non-executive Director of the Bank, and was appointed by the Board of Directors on the same day as a member of each of the development and strategy committee and the consumer rights protection committee of the Board of Directors; Ms. CHEN Ping was approved by the Shareholders' general meeting as a non-executive Director of the Bank, and was appointed by the Board of Directors as a member of the development and strategy committee of the Board of Directors on the same day; Mr. GAO Jinkang was approved by the Shareholders' general meeting as an independent non-executive Director of the Bank. On the same day, he was appointed by the Board of Directors as the chairman of the related party (connected) transactions control committee, member of the audit committee and the nomination and remuneration committee; Mr. CHING Yu Lung was approved by the Shareholders' general meeting as an independent non-executive Director of the Bank. He was appointed by the Board of Directors on the same day as the chairman of the audit committee, the member of the risk management committee and the related party (connected) transactions control committee of the Board of Directors. The appointment of the said persons has taken effect after obtaining the appointment qualification approved by the CBIRC Sichuan Office on March 13, 2023.

#### Committees under the eighth session of the Board

Development and strategy committee	PAN Lina (chairperson), YOU Jiang, XIONG Guoming, LUO Huoming, CHEN Ping				
Risk management committee	XIONG Guoming (chairperson), YOU Jiang, LIU Shirong, ZHONG Jin, CHING Yu Lung				
Audit committee	CHING Yu Lung (chairperson), PAN Lina, GAO Jinkang				
Nomination and remuneration committee	TANG Baoqi (chairperson), YOU Jiang, XIONG Guoming, ZHONG Jin, GAO Jinkang				
Related party (connected) transactions control	GAO Jinkang (chairperson), LIU Shirong, HUANG Yongqing,				
committee	ZHONG Jin, CHING Yu Lung				
Consumer rights protection committee	HUANG Yongqing (chairperson), LUO Huoming, TANG Baoqi				

#### (IX) Continuous Professional Development Plan of Directors

We also attach importance to the on-going trainings for Directors to ensure that they have adequate knowledge of our operation and businesses and their responsibilities and duties as stipulated by relevant laws, regulatory requirements, and the Articles of Association.

During the Reporting Period, all of our Directors participated in the training and learning on the interpretation of continuing responsibilities of directors of listed companies and penalties for violations of regulations, governance of listed companies and the due performance of duties by directors, supervisors and senior management, recent regulatory developments in Hong Kong's capital market, the latest regulation of the Environmental and Social Governance Reporting Guidelines, ESG research reports and green financial development, key interpretations, practical difficulties and suggestions for the latest revision of the Corporate Governance Code, seminar on financial auditing and performance reporting - relevant rules for 2021 annual performance reporting, Clifford Chance's training on director responsibilities of Hong Kong listed companies, H-share information disclosure responsibilities and Hong Kong regulators' regulatory overview, identification and certification of green credit, etc. The Bank actively studied policy documents such as the new regulations of the Corporate Governance Code, Corporate Governance Standards for Banking and Insurance Institutions, Measures for the Supervision of the Behavior of Major Shareholders of Banking and Insurance Institutions (Trial). Measures for the Administration of Related Party Transactions of Banking and Insurance Institutions and the Manual of Shareholders' Rights and Obligations of Commercial Banks (2022 Version) to fully grasp the information on performance of duties and actively perform relevant duties; in addition, Mr. YOU Jiang also participated in the 2022 Luzhou Financial Work Conference; Mr. LIU Shirong also participated in the training for state-owned enterprise leaders to improve their management capabilities, and the 2022 training for executives in city commercial banks, etc. which focused on the systematic study of the current financial situation, financial risks, and financial policies and actively improved the ability to perform duties and make decisions.

# (X) Independence mechanisms of the Board

#### Purposes

The Bank has established a working mechanism for the Board to obtain independent views, in order to ensure a strong independent element on the Board of the Bank and to facilitate the efficient operation of the Board and exercise independent judgment.

#### Composition of the Board and special committees of the Board

The Bank is committed to ensuring that the number of independent non-executive Directors complies with domestic and overseas laws and regulations, the Listing Rules, the Articles of Association (Applicable after listing of H Shares) of the Bank and other regulations, and that the independent non-executive Directors constitute more than one-third of the Board members and the total number of independent non-executive Directors to each special committee of the Board as much as possible, with at least one-third of the audit committee, nomination and remuneration committee, risk management committee, related party (connected) transactions control committee, nomination and remuneration committee, non-executive Directors serve as chairpersons of the audit committee, nomination and remuneration and remuneration committee, related party (connected) transactions control committee, nomination and remuneration committee, related party (connected) transactions control committee, nomination and remuneration committee, related party (connected) transactions control committee, nomination and remuneration committee, related party (connected) transactions control committee, nomination and remuneration committee, related party (connected) transactions control committee, nomination and remuneration committee, related party (connected) transactions control committee and consumer rights protection committee to ensure that independent views are available.

#### **Independence Assessment**

The nomination and remuneration committee of the Bank must strictly comply with the Corporate Governance Guidelines for Banking and Insurance Institutions of the CBIRC, the Listing Rules, the Articles of Association (Applicable after listing of H Shares) of the Bank and the policies and independence assessment standards set out in the nomination policy in relation to the nomination and appointment of independent non-executive Directors.

Independent non-executive Directors of the Bank are required to report truthfully, completely, accurately and timely to the Bank on their related relationship or acting-in-concert relationship and any changes that may materially affect their independence, to report truthfully on their own duties, part-time occupations and other relevant information, and to ensure that their positions are in compliance with domestic and overseas regulatory requirements and that there is no conflict of interest with the Bank.

The nomination and remuneration committee of the Bank assesses the independence of the independent non-executive Directors on an annual basis to ensure that the independent non-executive Directors are able to exercise independent judgment on an ongoing basis.

#### Remuneration

The Bank will not grant performance-based equity interest remuneration to independent non-executive Directors, so as to avoid situations that may lead to their biased decision-making and affect their objectivity and independence.

#### **Board decision**

The independent non-executive Directors of the Bank are entitled to seek further information and documentation from senior management on matters discussed at Board meetings and may also seek assistance from the company secretary of the Bank and, if necessary, the reasonable cost of engaging intermediaries and other reasonable expenses incurred by the independent non-executive Directors in the exercise of their powers as agreed by the Board shall be borne by the Bank.

Where an independent non-executive Directors is personally related to, directly or indirectly, existing or planned contracts, transactions or arrangements of the Bank, he or she shall promptly inform the related party transactions control committee of the Board of the nature and extent of the relationships and, if necessary, recuse from considering the relevant matter. Such Director shall not vote on the resolution on the relevant matter or be counted in the quorum of such meeting.

The chairman of the Board of the Bank will hold a meeting with independent non-executive Directors at least once a year without the presence of other Directors to discuss major issues in business development and any doubts.

#### To review the implementation of this policy

The Bank will review the implementation and effectiveness of the independence mechanism of the Board every year, and disclose it in the Corporate Governance Report.

#### (XI) Performance of Duties by Independent Non-executive Directors

During the Reporting Period, we have five independent non-executive Directors, the number and proportion of our independent non-executive Directors as well as the composition of the nomination and remuneration committee have complied with the relevant regulations of the Listing Rules. Independent Directors account for the majority and independent non-executive Directors serve as chairpersons of our audit committee, nomination and remuneration committee, related party (connected) transactions control committee and consumer rights protection committee. During the Reporting Period, independent non-executive Directors took an active part in the meetings of the Board and its special committees where they played their due roles by making proposals, and kept effective communication with the Bank by multiple ways such as participating in field studies, special surveys and trainings.

All of the independent non-executive Directors have expressed written independent opinions on the proposals considered by the Board. In particular, they have expressed independent opinions on risk prevention and control, compliance governance, related party transactions, appointment of auditors and other aspects, and expressed written independent opinions on material related party transactions and other significant matters. In addition, the independent non-executive Directors of the Bank gave full play to their respective professional advantages in the special committees under the Board and provided professional and independent opinions on the Bank's corporate governance and operation management, thereby providing a strong guarantee for the Board's scientific decision-making.

#### (XII) Directors' Duties for Preparing Financial Statements

Directors of the Bank acknowledged their responsibilities for preparation of the financial statements of the Bank for the year ended December 31, 2022.

Directors are responsible for examining and approving the financial statements of each accounting period, to make the financial statements truthfully and fairly reflect the Bank's financial condition, operating results and cash flows.

In preparation of the financial statements for the year ended December 31, 2022, Directors have adopted and implemented applicable accounting policies and have made prudent and reasonable judgements.

#### (XIII) Special Committees under the Board of Directors

Pursuant to relevant laws and regulations, Articles of Association of the Bank and the Listing Rules, our Board has set up six special committees, namely, the audit committee, the development and strategy committee, the nomination and remuneration committee, the related party (connected) transactions control committee, the risk management committee and the consumer rights protection committee.

During the Reporting Period, the special committees under our Board legally, independently, normatively and effectively performed their duties and effectively improved the corporate governance level of the Board and work efficiency, thereby ensuring steady and healthy development of various businesses of the Bank.

#### 1. Audit committee

As at the date of this annual report, the audit committee of the Bank consisted of three Directors, namely chairperson Mr. CHING Yu Lung and members Ms. PAN Lina, Mr. GAO Jinkang.

The primary duties of the audit committee during the Reporting Period include:

- conducting inspections on our accounting policies, financial condition and financial report procedures;
- being responsible for our annual audit work;
- issuing reports regarding the truthfulness, accuracy and completeness of the audited financial reports and submitting them to our Board for review;
- making recommendations on appointment, re-appointment or removal of external auditors;
- conducting inspections on our internal control systems and conducting audit on material related party transactions and connected transactions;
- performing other responsibilities as authorized by the Board; and
- performing other responsibilities in accordance with applicable laws and regulations.

In 2022, the audit committee held four meetings in total, during which it reviewed and approved nine proposals including financial budget plans, audit work plans and auditors for 2022; final financial accounts report, annual results announcement, annual report and evaluation report of internal control for 2021; and interim report, interim results announcement and the basic accounting system for 2022.

During the Reporting Period, the audit committee had several meetings and communications with the external auditors in the absence of executive Directors and senior management. On March 28, 2022 and August 23, 2022, the audit committee reviewed the audited financial statements for the year ended December 31, 2021 and the unaudited interim financial statements for the six months ended June 30, 2022 prepared in accordance with the accounting principles and policies of the Bank. It also reviewed the internal control system and the effectiveness of the Bank's internal audit function by periodically hearing the internal audit work report of our internal audit department.

#### 2. Development and strategy committee

As at the date of this annual report, the development and strategy committee of the Bank consisted of five Directors, namely chairperson Ms. PAN Lina and members Mr. YOU Jiang, Mr. XIONG Guoming, Mr. LUO Huoming and Ms. CHEN Ping.

The primary duties of the development and strategy committee during the Reporting Period include:

- reviewing our business objectives, investment plans and medium-and-long term development strategies;
- supervising and inspecting the implementation of our operation plans, investment plans and medium-and-long term development strategies;
- conducting research and making recommendations on merger, spin-offs, capital increase and decrease and other matters that are material to our development; and
- performing other responsibilities as authorized by the Board.

In 2022, the development and strategy committee held two meetings in total, during which it reviewed and approved the proposals of annual operating report of 2021, the annual operating plan of 2022, fixed assets investment plans and the resolution of 14th Five-Year development strategic plan.

#### 3. Nomination and remuneration committee

As at the date of this annual report, the nomination and remuneration committee of the Bank consisted of five Directors, namely chairperson Mr. TANG Baoqi and members Mr. YOU Jiang, Mr. XIONG Guoming, Mr. ZHONG Jin and Mr. GAO Jinkang.

The primary duties of the nomination and remuneration committee during the Reporting Period include:

#### Nomination duties

- making recommendations on the size and composition of the Board in accordance with the business activities, asset size and equity structure of the Bank;
- conducting study on the criteria and procedures for selecting Directors and senior managers and making recommendations to the Board;
- identifying qualified individuals as Directors and selecting or making recommendations to the Board on selection of individuals nominated for directorships;
- assessing the independence of independent non-executive Directors;
- making recommendations to the Board on the appointment or re-appointment of Directors and succession planning for Directors, in particular the chairman of the Board and the president of the Bank; and
- conducting preliminary examination of qualifications of candidates for directorships and senior management positions, and making recommendations to the Board.

#### Remuneration and appraisal duties

- contemplating the criteria for appraising Directors, conducting assessment and evaluation and making recommendations to the Board according to our actual conditions;
- approving the terms of the Executive Director Service Contract;
- making recommendations to the Board on the policy and structure for all Directors' and senior management's remuneration and on the establishment of formal and transparent procedures for developing remuneration policy;
- reviewing and approving the management's remuneration proposals with reference to the Board's corporate goals and objectives;
- making recommendations to the Board on the remuneration packages of our non-executive Directors;
- reviewing and approving compensation payable to executive Directors and the senior management for any loss or termination of office to ensure that it is consistent with contractual terms and is otherwise fair and reasonable and not excessive; and
- reviewing and approving compensation arrangements relating to dismissal or removal of Directors for misconduct to ensure that they are consistent with contractual terms and are otherwise reasonable and appropriate.

In 2022, the nomination and remuneration committee held a total of nine meetings, during which it considered and approved ten proposals mainly involving such issues as the 2021 Performance Evaluation Report of Directors, Market Election of Vice President for the Head Office, the Proposal of Selection and Appointment Procedures in Replacement of the Board of Directors and Candidates for Directors, Appointment of the General Manager of the Internal Audit Department.

80

# Corporate Governance Report

The nomination and remuneration committee of the Bank shall recommend candidates for Directors (including independent non-executive Directors) to the Board in accordance with the following selecting criteria and nomination procedures:

- identifying qualified individuals as Directors and selecting or making recommendations to our Board of Directors on selection of individuals nominated for directorships after due consideration of the requirements of the Company Law of the People's Republic of China (《中華人民共和國公司法》), the Commercial Banking Law of the PRC, the Securities Law of the People's Republic of China, the Code of Corporate Governance of Banking and Insurance Institutions《銀行保險機構公司 治理準則》 of the CBIRC, the Management Measures on Qualifications of Directors (Council Members) and Senior Management of Banking Institutions (《銀行業金融機構 董事(理事)和高級管理人員任職資格管理辦法》), the Listing Rules, the Basic Procedures for Re-election of City Commercial Banks in Sichuan (《四川法人城市商業銀行換屆工 作基本流程》) and the Articles of Association (Applicable after listing of H Shares), the Rules of Procedure for Shareholders' General Meetings (Applicable after listing of H Shares), the Rules of Procedure for Board Meetings (Applicable after listing of H Shares) of the Bank and other laws and regulations, normative documents and documents in relation to internal governance with combination of the actual situation of the Bank's work and the contributions that such candidates may make to the Board with respect to its qualification, skills, experience, independence, gender diversity and other aspects; and
- assessing the independence of independent non-executive Directors with reference to the factors as set out in Rule 3.13 of the Listing Rules and any other factors the nomination and remuneration committee or the Board deems appropriate to determine their qualifications; assessing the sufficiency of time commitment of an independent non-executive Director to affairs of the Board in the event that the proposed independent non-executive Director shall hold his/her position as a director in seven (or more) listed companies.

When nominating members of the eighth session of the Board, the nomination and remuneration committee of the Bank has considered each of the independent non-executive Directors' rich experience and biographies in their respective areas of expertise and other experience, and satisfied that such independent non-executive Directors possess requisite quality, integrity and experience to perform their duties as independent non-executive Directors in a continuous and effective manner. Contributions of such independent non-executive Directors to the diversity of the Board of the Bank are set forth in their respective biographies. In addition, such independent non-executive Directors have confirmed to the Bank their compliance with the requirements regarding independence under Rule 3.13 of the Listing Rules in their election, therefore, the Board considered that such independent non-executive Directors are independent.

#### 4. Related party (connected) transactions control committee

As at the date of this annual report, the related party (connected) transactions control committee of the Bank consisted of five Directors, namely chairperson Mr. GAO Jinkang and members Mr. LIU Shirong, Mr. HUANG Yongqing, Mr. ZHONG Jin and Mr. CHING Yu Lung.

The primary duties of the related party (connected) transactions control committee during the Reporting Period include:

- reviewing and approving related party transactions and connected transactions within the authorization of the Board;
- reviewing the related party transactions and connected transactions to be submitted to the Board and general meeting for consideration and approval and reporting to the Board;
- collecting and organizing list and information of our related parties and connected persons and identifying our related parties and connected persons;
- examining and supervising control of our related party transactions and connected transactions and implementation of systems in relation to our related party transactions and connected transactions by our Directors, Supervisors, the senior management, related parties and connected persons and reporting to the Board;
- performing other responsibilities as authorized by the Board; and
- performing other responsibilities in accordance with applicable laws and regulations.

In 2022, the related party (connected) transactions control committee held 19 meetings in total, during which it considered and approved 27 proposals, in relation to updated List of Related Parties, Annual Related Party Transactions Report and 2022 Material Related Party Transactions, etc.

#### 5. Risk management committee

As at the date of this annual report, the risk management committee of the Bank consisted of five Directors, namely chairperson Mr. XIONG Guoming and members Mr. YOU Jiang, Mr. LIU Shirong, Mr. ZHONG Jin and Mr. CHING Yu Lung.

The primary duties of the risk management committee during the Reporting Period include:

- reviewing risk control policies, measures and preference in relation to our credit risk, liquidity risk, market risk, operation risk, compliance risk and reputation risk etc.;
- supervising our risk control over credit risk, liquidity risk, market risk, operation risk, compliance risk and reputation risk by our senior management;
- conducting periodic assessment upon our risk policies, management status and risk tolerance ability, evaluating the working procedures and working efficiency of our internal audit department and advising on improvement of our risk management and internal control;
- performing other responsibilities as authorized by the Board; and
- performing other responsibilities in accordance with applicable laws and regulations.

In 2022, the risk management committee held three meetings in total, during which it considered and reviewed three proposals of our 2021 Annual Risk Analysis Report, Administrative Measures for Implementation of Expected Credit Loss Approach (2022 Version) and Report on the Measurement Program and Estimated Results of Expected Credit Loss for the fourth quarter of 2022.

#### 6. Consumer rights protection committee

As at the date of this annual report, the consumer rights protection committee of the Bank consisted of three Directors, namely chairperson Mr. HUANG Yongqing and members Mr. LUO Huoming and Mr. TANG Baoqi.

The primary duties of the consumer rights protection committee during the Reporting Period include:

- formulating strategies, policies and objectives of our consumer rights protection work, incorporating content relating to consumer rights protection into our corporate governance and business development strategies and providing guidance on a general planning level to our senior management to strengthen the construction of our corporate culture of consumer rights protection;
- supervising our senior management to effectively implement consumer rights protection work, periodically listening to our senior management's special reports on the consumer rights protection work, reviewing and approving the special reports and submitting the same to the Board and making relevant work as important content of information disclosure;
- supervising and evaluating the comprehensiveness, promptness and effectiveness of our consumer rights protection work and the performance of our senior management in this respect;
- reviewing and providing comments on proposals in relation to consumer rights protection to be submitted to the Board in accordance with our overall strategies; and
- other matters as required by consumer rights protection related regulations in the banking industry or as required by the Articles of Association.

In 2022, the consumer rights protection committee held one meeting in total, during which it considered and approved two proposals of 2021 Annual Report on Consumer Rights Protection Work and 2022 Consumer Rights Protection Plan.

## V. BOARD OF SUPERVISORS

## (I) Composition of the Board of Supervisors

As at the end of the Reporting Period, our Board of Supervisors consists of five Supervisors, including one shareholder Supervisor, namely, Mr. WU Wei, two employee representative Supervisors, namely, Ms. LIU Yongli and Mr. CHEN Yong, and two external Supervisors, namely, Mr. GUO Bing and Mr. LYU Hong.

Our Supervisors are elected for a term of three years and may seek re-election upon expiry of the said term. The cumulative term of an external Supervisor shall not exceed six years.

## (II) Duties of the Board of Supervisors

The duties of the Board of Supervisors mainly include:

- 1. to examine the regular reports and bonus scheme of the Bank prepared by the Board and produce written review opinions thereon;
- 2. to examine and supervise financial activities of the Bank;
- 3. to guide the work of the internal audit department of the Bank;
- 4. to inquire Directors, president and other senior management personnel;
- 5. to supervise the fulfilment of duties of the Board of Directors, senior management, Directors, chairman and senior management personnel and to propose dismissal of Directors and senior management personnel who have violated laws, administrative regulations, our Articles or resolutions of the Shareholders' general meetings;
- 6. when the acts of a Director, president and other senior management personnel of the Bank are detrimental to its interests, to require the aforementioned persons to correct these acts;

#### 113

# **Corporate Governance Report**

- 7. to propose the convening of extraordinary general meetings and, in case the Board does not perform the obligations to convene and preside over the Shareholders' general meetings in accordance with the Company Law, to convene and preside over the Shareholders' general meetings;
- 8. to submit proposals to the Shareholders' general meeting;
- 9. to initiate legal proceedings against the Directors and senior management personnel in accordance with Article 152 of the Company Law;
- 10. to conduct investigations if there are any doubts or irregularities in relation to the operation of the Bank, and to engage professionals from accountant firms, law firms, professional auditors etc. if necessary to assist its duties at the expenses of the Bank;
- 11. to formulate a standard scheme for the remuneration and allowances of the members of the Board of Supervisors of the Bank for review and determination at the Shareholders' general meeting;
- 12. to audit the business decisions, risk management and internal control of the Bank, and to supervise the information technology risks of the Bank;
- 13. to attend board meetings and obtain meeting materials;
- 14. to supervise the directors recruiting procedures;
- 15. to organize the evaluation of Supervisors and the mutual evaluation of external Supervisors, and to report the evaluation results to the Shareholders' general meeting for deliberation; and
- 16. to exercise other functions and powers stipulated by laws, administrative regulations and other regulations, or our Articles of Association, or granted by the Shareholders' general meetings.

### (III) Primary Ways for Performance of Duties by the Board of Supervisors

The Board of Supervisors convenes meetings of the Board of Supervisors and its special committees to review resolutions and listen to reports, convenes joint meetings of the Chairperson of the Board of Supervisors on a regular basis and conducts special inspections as well as investigations and researches to make recommendations, attends the Shareholders' general meeting, meetings of the Board and important meetings of the Bank, through which the Board of Supervisors supervises and evaluates the performance of duties by the Board and senior management and its members, oversees the financial activities, risk management and internal control of the Bank, makes recommendations on supervision and continuously supervises the implementation of all recommendations by the Bank.

During the Reporting Period, the Board of Supervisors organized and conducted evaluation on the performance of duties by our Board of Directors, Directors, senior management and its members and our Supervisors in 2021 and reported to regulatory authorities.

#### (IV) Meetings of the Board of Supervisors

During the Reporting Period, the Board of Supervisors convened 9 meetings in total, including 7 onsite meetings and 2 meetings by means of communications, during which it considered and approved 34 resolutions, and listened to 11 reports. The contents for consideration include our operation plans, financial budget, strategic planning, profit distribution and evaluation on the performance of duties by Directors, Supervisors and senior management. During the Reporting Period, our Board of Supervisors had no objection to all supervisory issues.

#### (V) Special Committees under the Board of Supervisors

Our Board of Supervisors has established nomination committee and audit and supervision committee.

#### 1. Nomination committee

As at the end of the Reporting Period, the nomination committee of the Bank consisted of three Supervisors with Mr. LYU Hong being the chairperson, Mr. WU Wei and Mr. CHEN Yong being the member.

The primary duties of the nomination committee during the Reporting Period include the followings:

- providing recommendations on the size and composition of our Board of Supervisors;
- being responsible for formulating the procedures and criteria for selecting supervisors and making recommendations to our Board of Supervisors;
- identifying qualified Supervisors candidates;
- supervising the selection procedure of directors; comprehensively evaluating the duty performance of directors, supervisors and senior management personnel and reporting to the Board of Supervisors;
- supervising the scientificity and rationality of the entire Bank's remuneration management system and policies, and the remuneration package of senior management personnel;
- conducting preliminary examination of qualifications and credentials of Supervisors candidates nominated by Shareholders, and making recommendations to our Board of Supervisors accordingly; and
- performing other responsibilities as authorized by the Board of Supervisors.

In 2022, the nomination committee under the Board of Supervisors convened 3 meetings, during which it considered and approved 5 resolutions.

#### 2. Audit and supervision committee

As at the end of the Reporting Period, the audit and supervision committee of the Bank consisted of three Supervisors with Mr. GUO Bing being the chairperson, Mr. WU Wei and Ms. LIU Yongli being the member.

The primary duties of the audit and supervision committee during the Reporting Period include the followings:

- formulating proposals for inspecting and supervising our financial activities;
- formulating proposals for off-office auditing on Directors and senior management;
- formulating proposals for auditing our operational decision, risk management and internal control;
- supervising the Board of Directors to establish a sound business philosophy, value standards and formulating development strategies consistent with the Bank's actual situations; and
- performing other responsibilities as authorized by our Board of Supervisors.

In 2022, the audit and supervision committee under the Board of Supervisors convened 4 meetings, during which it considered and approved 4 resolutions.

## VI. SENIOR MANAGEMENT

The Bank shall have one president, who shall be elected via public employment, internal competition or external transfer, which shall be decided by the Board of Directors. The chairman of the Board shall communicate with the local party committee and government, substantial Shareholders and banking regulatory authorities under the State Council, so as to reach a consensus on the president candidates. The president shall be nominated by the chairman of the Board, and appointed or dismissed by the Board of Directors. The Bank may set a number of positions of vice president and other senior manager to meet the needs for business development. The vice presidents and senior managers shall be appointed or dismissed by the Board of Directors. All the senior managers meet the qualification conditions required by laws and regulations and banking regulatory authorities. The president shall be accountable to the Board, shall have the right to organize and carry out the Bank's operations and management in accordance with laws, administrative regulations and other rules, our Articles of Association and the authorization of the Board, and shall perform the following functions and powers:

 to take charge of the business operation and management of the Bank, to organize the implementation of the resolutions of the Board and to report the work to the chairman and the Board;

- (II) to draft annual business plans and investment proposals;
- (III) to draft the Bank's basic management system;
- (IV) to formulate the Bank's specific regulations;
- (V) to make suggestions on the plans for establishment of internal management structure of the Bank and establishment and withdrawal of branches of the Bank;
- (VI) to make suggestions on the Board's appointment or dismissal of the vice president and other senior management of the Bank;
- (VII) to make suggestions on the management personnel other than those to be engaged or dismissed by the Board;
- (VIII) to make suggestions on the plans authorizing senior management and persons in charge of internal functional departments and branches to conduct operational activities;
- (IX) to make suggestions on the salaries, benefits and reward or punishment of the Bank's staff other than the senior management decided by the Board; as well as the appointment and dismissal of the Bank's staff other than the senior management decided by the Board;
- (X) to propose to convene a provisional Board meeting;
- (XI) to adopt emergency measures when any material emergency (such as a run on the Bank) arises and promptly report them to the competent administrative authorities of the State, the Board of Directors and the Board of Supervisors;
- (XII) to report the fulfilment of duties and evaluation of the senior management of the Bank to the Board of Directors and the Board of Supervisors, and to organize members of the senior management of the Bank to report their fulfilment of duties to the Board of Directors and the Board of Supervisors;
- (XIII) other powers and rights conferred by the Articles of Association of the Bank or by the Board.

The president shall attend Board meetings. A non-Director president shall have no voting rights thereat.

Our senior management consists of eleven members, namely, Mr. LIU Shirong, Ms. YUAN Shihong, Ms. XUE Xiaoqin (whose former name is XUE Defang), Mr. WU Ji, Mr. HAN Gang, Mr. MING Yang, Mr. HU Jia, Mr. YANG Bing (whose former name is YANG Bin), Mr. Al Yong, Ms. LI Yan and Ms. WANG Lan.

## VII. SECURITIES TRANSACTIONS BY DIRECTORS AND SUPERVISORS

Our Bank has adopted the Model Code as its code for regulating securities transactions by Directors and Supervisors of the Bank. Having made specified enquiry with all Directors and Supervisors by the Bank, our Directors and Supervisors confirmed that they have been in compliance with the Model Code throughout the Reporting Period.

## VIII. RELATIONSHIP BETWEEN DIRECTORS, SUPERVISORS AND SENIOR MANAGEMENT

There is no financial, business, kinship or other significant/relevant relationship between the Directors, Supervisors and the senior management of the Bank.

# IX. AMENDMENTS TO THE ARTICLES OF ASSOCIATION

For the year ended December 31, 2022 and up to the date of this annual report, the Bank has made no amendment to the Articles.

# X. COMPANY SECRETARY

Ms. SO Shuk Yi Betty is the company secretary of the Bank. All Directors can discuss with the company secretary to seek advice and obtain information. Mr. LIU Shirong, the president of the Bank, is the main contact person of Ms. SO Shuk Yi Betty in the Bank. Ms. SO Shuk Yi Betty confirmed that she has received no less than 15 hours of relevant professional training during the Reporting Period.

## XI. EXTERNAL AUDITORS AND AUDITORS' REMUNERATION

The Bank engaged PricewaterhouseCoopers Zhong Tian LLP (Special General Partnership) as the auditor of the Bank's 2022 financial statements prepared in accordance with China Accounting Standards for Business Enterprises and PricewaterhouseCoopers as the auditor of the Bank's 2022 financial statements prepared in accordance with International Financial Reporting Standards. For the year ended December 31, 2022, the Bank had emoluments of RMB2.92 million to PricewaterhouseCoopers Zhong Tian LLP (Special General Partnership) and PricewaterhouseCoopers for the annual audit services. During the Reporting Period, the Bank also had interim audit expense of RMB900,000 and other non-audit service expense of RMB852,500 paid/payable, which included Tier 2 bond issuance service fee of RMB180,000, agreed-upon-procedures services fee of RMB180,000 in the first and third quarters, results announcement verification service fee of RMB100,000, and impairment models special review fee of RMB392,500.

# XII. RISK MANAGEMENT, INTERNAL CONTROL AND INSIDE INFORMATION MANAGEMENT

The Board has reviewed the risk management and internal control systems for the year ended December 31, 2022 to ensure its effectiveness and adequacy. Such review shall be conducted on an annual basis. The Board is of the view that its risk management and internal control systems of the Bank for the year ended December 31, 2022 are effective and adequate.

#### (I) The Process Used to Identify, Evaluate and Manage Significant Risks

Leveraging our risk appetite, risk limit, risk management information systems, and a range of risk management policies and measures, we closely monitor different types of risks to make timely response, particularly for key risks associated with our daily operations, including strategic risk, credit risk, market risk, liquidity risk, operational risk, information technology risk and reputational risk. The Bank focuses on developing the rules and policies in relation to key risks and implements the relevant measures, so as to enhance the effectiveness and efficiency of risk identification, analysis, evaluation and mitigation. We have established clear and specific reporting and communication procedures for coordination among departments, including the departments responsible for risk management at the level of branch, subbranch, and headquarters and the Risk Management Department, to address various risks and risk incidents and ensure efficient and effective risk management work arrangement of the Bank.

#### (II) The Main Features of the Risk Management and Internal Control

The overall target of our risk management is to maintain the balance between risks and business development so that we could effectively control risks while developing our business in a sustainable way. To achieve the abovementioned objectives, we have implemented the guiding principles of "comprehensiveness, balance, centralization and compliance" in our risk management.

The objectives of internal control of the Bank are to reasonably ensure the legal and regulatory compliance of operations and management and the security of corporate assets, and to ensure the truthfulness and completeness of financial reports and the relevant information; to enhance the efficiency and effectiveness of operations and facilitate the implementation of development strategies for the enterprises. The Bank's internal control is compatible with its operational scale, business scope, competitive landscape and risk level, and adjustments will be made in a timely manner to keep pace with any changes of the circumstances.

# (III) The Responsibilities of the Board of Directors for the Risk Management and Internal Control

The Board of Directors of the Bank is responsible for deciding on the Bank's risk management and internal control policies. The Board of Directors' responsibilities include establishing an adequate and effective risk management system to ensure the Bank's prudent operation and compliance with relevant laws and financial policies; monitoring and assessing the adequacy and effectiveness of our risk management system; and reviewing internal control evaluation reports.

The risk management and internal control system of the Bank is designed to manage rather than eliminate the risk of failure to meet business objectives. During the Reporting Period, the Bank has maintained a generally adequate and effective internal control system and a controllable risk profile. Due to its inherent limitations, the internal control can only provide reasonable assurance for achieving the above objectives. In addition, since changes may result in inappropriate internal control or lower compliance with the control policies and procedures, it is risky to predict, to a certain extent, the effectiveness of future internal control based on current evaluation results of internal control.

## (IV) The Process Used to Review the Effectiveness of the Risk Management and Internal Control and to Resolve Material Internal Control Defects

All departments of the Bank have established a series of systems which set out business-specific risk management policies and procedures to reasonably identify the risk control point for each business and management activity, take control measures and implement standardized and united business and management procedures to ensure a standard operation. No such business should be conducted if there are no relevant systems. The Bank includes the overall risk management into the internal audit, and the Internal Audit Department is responsible for reviewing and evaluating the adequacy and effectiveness of the overall risk management on a regular basis. We have established an overall risk management system with comprehensive risk coverage and committed ourselves to its continuous upgrade and optimization.

The internal control is conducted across the daily operation and management activities by the Bank. Each business management department conducts routine monitoring, inspection and supervision on key risk points and key procedures at fixed intervals. The Internal Audit Department formulates the audit plans and conducts supervision and audits on key risk points and key procedures. Our Internal Control and Compliance Department takes the lead in organizing all departments to conduct an overall evaluation once a year based on the internal and external inspection and supervision and formulate an annual evaluation report of internal control. The Bank will continue to improve its internal control system, reinforce the implementation of the internal control system, optimize the evaluation methods of internal control and strengthen the supervision and inspection on internal control to facilitate the healthy and sustainable development of the Bank in line with its development strategies and changes in business procedures.

# (V) The Procedures and Internal Controls for the Handling and Dissemination of Inside Information

The Bank handles and disseminates inside information in accordance with the Guidelines on Disclosure of Inside Information issued by the Securities and Futures Commission in June 2012 to ensure the inside information remains confidential until the disclosure of such information is appropriately approved, and the release of such information is efficiently and consistently made. The Bank reminds its Directors and employees to properly comply with all policies in relation to inside information on a regular basis, distributes the Notice on Regulating the Disclosure of Inside Information of the Bank to all the employees, and imposes strict regulatory requirements on disclosure of inside information. Furthermore, the Bank will inform its Directors, senior management and employees of the latest regulatory developments, and prepare or update relevant policies and guidelines to ensure compliance with regulatory requirements.

The Bank is aware of its responsibilities under the SFO and the Listing Rules and the overriding principle that the information shall be published as soon as practicable if it is determined to be inside information, and that it shall handle such information with close regard to the applicable laws and regulations.

## XIII. SHAREHOLDERS' RIGHTS

## (I) Convening of Extraordinary General Meetings

According to the Articles of Association, Shareholders have the following rights:

The Board of Directors shall convene Shareholders' general meetings as required by laws and regulations, the Articles of Association and the rules of procedure of the Shareholders' general meeting. Where the Board of Directors is incapable of performing or is not performing its duties to convene the general meeting, the Board of Supervisors shall convene such meeting in a timely manner; if the Board of Supervisors fails to convene such meeting, Shareholders individually or jointly holding 10% or more of the Bank's Shares for 90 days or more consecutively may unilaterally convene and preside over such meeting.

Above half of the independent Directors are entitled to propose to the Board for convening of extraordinary general meetings. For the proposal of convening extraordinary general meetings by such independent Directors, the Board shall provide feedback in a written form of agreeing or disagreeing the convening of extraordinary general meetings within 10 days upon receipt of the proposal in accordance with laws, administrative regulations and the Articles of Association. If the Board agrees to convene extraordinary general meetings, a notice of convening a general meeting shall be given within 5 days upon resolution of the Board; if the Board disagrees with convening extraordinary general meetings, an explanation of the reasons shall be provided.

#### (II) Proposals to Shareholders' General Meetings

When the Bank is to convene a Shareholders' General Meeting, the Board and the Board of Supervisors and Shareholders who individually or jointly hold more than 3% of the Bank's Shares are entitled to submit proposals in writing to the Bank. The Bank should include matters in the proposals which fall within the terms of reference of Shareholders' General Meeting into the meeting agenda.

Shareholders who individually or jointly hold more than 3% of the Bank's Shares may submit a temporary proposal in writing 10 days before the Shareholders' General Meeting to the convener. The convener should dispatch a supplementary notice of Shareholders' General Meeting announcing the contents of the temporary proposal within two days after receiving such temporary proposal. If listing rules of the stock exchange where the Bank's securities are listed provide otherwise, such provisions shall also be followed.

Besides circumstances provided by the preceding paragraph, the convener shall not amend the proposals listed in the aforesaid notice or add any new proposals subsequent to the dispatch of a notice of the General Meeting. The General Meeting shall not vote and adopt a resolution on any proposal that is not listed in the notice of the Shareholders' General Meeting or that is inconsistent with Article 80 of the Articles of Association.

#### (III) Enquiries from Shareholders

If the Shareholders have any enquiries on matters relating to the H Shares held, such as share transfer, change of address, reporting for loss of share certificates and dividend warrants, etc., please send the enquiries in writing to the following addresses:

Computershare Hong Kong Investor Services Limited

Shops 1712-1716, 17th Floor, Hopewell Centre, 183 Queen's Road East, Wanchai, Hong Kong

Tel: +852-2862-8555

Fax: +852-2865-0990/2529-6087

If the Shareholders have any enquiries on matters relating to the Domestic Shares held, such as share transfer, change of address, reporting for loss of share certificates and dividend warrants, etc., please send the enquiries in writing to the following addresses:

The Bank's Office of the Board of Directors

Building 1, No. 18 Section 3 Jiucheng Avenue, Jiangyang District, Luzhou, Sichuan Province, the PRC

Tel: +86-830-2362606

Fax: +86-830-3100625

Post code: 646000

### (IV) Management of Investor Relations

Shareholders and investors may send enquiries to the Board to the Bank's office of the Board of Directors.

Address: Building 1, No. 18 Section 3 Jiucheng Avenue, Jiangyang District, Luzhou, Sichuan Province, the PRC

Tel: +86-830-2362606

Fax: +86-830-3100625

E-mail: ir@lzccb.cn

### (V) Information Disclosure

The Bank attaches great importance to communication with Shareholders and enhances understanding and communication among Shareholders through various channels such as general meetings, results announcements, roadshows, visitors' reception, and telephone consultation.

## (VI) Shareholder Communication Policy

#### 1. Purpose

1.1 The provisions of this shareholder communication policy (hereinafter referred to as the "Shareholder Communication Policy") set out the guidelines related to communication between the Bank and Shareholders, with the aim of ensuring transparent, accurate and open communication between the Bank and Shareholders.

#### 2. General policy

- 2.1 The Board of Directors of the Bank will continue to maintain communication with Shareholders and the investment community, and will regularly review the Shareholder Communication Policy to ensure the effectiveness and reflect the best practices in communication with Shareholders.
- 2.2 The main channels for the Bank to deliver information to Shareholders are the Bank's annual report, interim report, annual general meeting and other possible general meetings of shareholders, and all disclosed data submitted to the Stock Exchange, as well as corporate communications and other company publications published on the website of the Stock Exchange at <u>www.hkexnews.hk</u> and the website of the Bank at <u>www.lzccb.cn</u>.

#### **3.** Communication channels

#### Enquiries from Shareholders

- 3.1 The Bank has disclosed the Company's contact information on the Bank's website so that Shareholders can make any enquiries about the Bank.
- 3.2 Enquiries can be made by the Shareholders to the Hong Kong H Share Registrar (information of which are as follows) of the Bank regarding their shareholding issues:

Computershare Hong Kong Investor Services Limited

Shops 1712-1716, 17th Floor, Hopewell Centre,

183 Queen's Road East, Wanchai, Hong Kong

3.3 Shareholders may at any time make a request for the Bank's information to the extent such information is publicly available.

#### Corporate communication

- 3.4 Corporate communication (as defined in the Listing Rules) including but not limited to (i) Directors' Report, annual accounts together with auditors' report, (ii) interim report, (iii) notice of Shareholders' General Meetings, (iv) listing documents, (v) circulars and (vi) proxy forms.
- 3.5 Corporate communication will be delivered to shareholders in a timely manner in plain language and in both English and Chinese versions.

#### Corporate website

- 3.6 An "Investor Relations" section is available on the Bank's website (www.lzccb.cn) providing shareholders with corporate information, such as corporate communication and the Bank's key financial information. The corporate website also provides information on the Bank's corporate governance and the structure and functions of the Board of Directors and each of the committees under the Board of Directors.
- 3.7 Following the approval of results by the Board, the Bank shall publish its results announcement on the websites of Stock Exchange and the Bank. The results announcement shall include the Bank's results and business performance, specific information on the proposed dividends (if any) and the closure of register of members, and other information as required to be disclosed under the Listing Rules from time to time.

23

- 3.8 Information submitted by the Bank to the Stock Exchange for posting on the website of the Stock Exchange will also be posted on the Bank's website immediately thereafter. Such information includes, but is not limited to, annual reports, interim reports, announcements, circulars, notice of Shareholders' general meetings and information required to be disclosed under the Listing Rules from time to time.
- 3.9 The Bank's press articles and publications are also available from time to time on the Bank's website.
- 3.10 The information contained on the Bank's website will be updated regularly.

#### Shareholders' General Meeting

- 3.11 The Shareholders' general meeting provides an opportunity for constructive communication between the Bank and its shareholders.
- 3.12 Appropriate arrangements for the Shareholders' general meeting shall be in place to encourage shareholders' participation.
- 3.13 The notice, the relevant circular and the proxy form of Shareholders' general meeting shall be distributed to shareholders not later than 45 days before each general meeting (or such other period as required under the Listing Rules from time to time). The notice shall specify the details of the proposed resolutions and other relevant information. The proxy form shall also be provided to shareholders to delegate their representatives to attend and vote at the Shareholders' general meeting.
- 3.14 The Board members, in particular the chairman of each committee under the Board or their representatives, the appropriate administrative personnel and the external auditors shall attend the Shareholders' general meeting to answer questions from shareholders.
- 3.15 The Bank will review the procedures for the Shareholders' general meeting from time to time to ensure compliance with the requirements of the Articles of Association of the Bank, Listing Rules and applicable laws and to follow good corporate governance practices. Individual resolutions on individual important issues will be submitted to the Shareholders' general meeting for voting. Unless the proposals only involve procedural or administrative matters, the chairman of the Shareholders' general meeting will propose to vote on the proposal by way of poll in accordance with the Articles of Association of the Bank. The Shareholders' general meeting will appoint a scrutineer to count the votes. After the conclusion of the Shareholders' general meeting, the voting results will be announced on the website of the Bank and the website of the Stock Exchange.

#### 4. Communication with the Investment Market

- 4.1 In order to facilitate the communication between the Bank and Shareholders and the investment community, the Bank holds performance briefings, conferences, meetings and roadshow of non-related trading transactions for Shareholders, potential investors and analysts from time to time.
- 4.2 Directors and employees of the Bank who have contact and communication with investors, analysts, media and other relevant third parties are aware of the disclosure responsibilities and requirements under the Listing Rules and applicable laws and regulations.

#### 5. Shareholders' Privacy

5.1 The Bank recognizes the importance of Shareholders' privacy and will not disclose Shareholders' information without their consent, unless otherwise required by the Stock Exchange, the Securities and Futures Commission, or relevant laws and regulations.

After reviewing the different channels of communication with Shareholders, the Bank believes that the Shareholder's communication policy has been properly implemented during the year and is effective.

## XIV. REMUNERATION MANAGEMENT

## (I) Remuneration System

In 2022, with the aim to refine and improve the incentive and restraint mechanism, help employees grow and make progress, increase corporate efficiency and promote its high-quality development, the Bank will implement a market-oriented performance appraisal mechanism based on post salaries and performance-based remuneration. Based on the dual-channel career development system for its employees, the Bank established dual channels for remuneration promotion of employees, expanded the space for remuneration promotion of professional sequence employees, and built a remuneration exchange link between management sequence and professional sequence. Following the principle of "paying for post, ability and performance", the Bank's post salary is tightly coupled with post value and personal ability, and performance-related pay is closely linked to value creation, contribution and performance, which not only inspires employees to take initiatives to grow and actively improve their ability, but also mobilizes employees' working enthusiasm and creativity and enhances the overall efficiency of the enterprise. The Bank paid "Five Social Insurances and One Housing Fund (五險一金)" for employees in accordance with the relevant laws. In addition, the Bank purchased supplementary medical insurance for its employees, and established enterprise annuity plan to provide employees with a relatively complete security system which has effectively improved employees' sense of belonging and strengthened corporate cohesion. At the same time, the Bank established a mechanism for deferral payment and clawback of performance-related remuneration in accordance with regulatory requirements and business and management needs to promote sound operation and sustainable development of the Bank.

### (II) Information on Remuneration Paid to Directors, Supervisors and Senior Management

Please refer to Note 11 to the financial statements of this annual report for the total amount of the remuneration of Directors and Supervisors during the Reporting Period. For the year ended December 31, 2022, no emolument was paid by the Bank to any of the Directors, Supervisors or the five highest paid individuals (including Directors, Supervisors and employees) as an inducement to join or upon joining the Bank or as compensation for loss of office.

The total remuneration paid to the senior management<sup>(1)</sup> (excluding the Directors and Supervisors) by bands was RMB18,441,800 for the year ended December 31, 2022 and is set out below<sup>(2)</sup>:

	Number of employees	% of total
0 to RMB1,500,000 Over RMB1,500,000	8	67% 33%

Notes:

- (1) In 2022, Mr. LIU Shirong, a member of the Bank's senior management, is also a Director. For details of the remuneration of Mr. LIU Shirong, please refer to Note 11 to the financial statements of this annual report.
- (2) In accordance with regulations authorised by relevant authorities in the PRC, the compensation package for certain senior management personnel for 2022 has not been finalized, and the disclosed amount is just the amount paid in current period, including the remuneration of the previous year deferred to the current year.

## **XV. DIVIDEND POLICY**

The Bank may distribute dividends in the following forms:

- (I) cash;
- (II) stocks.

Any amount paid for any paid-up Shares prior to a capital call is entitled to interest, but holder of the Shares is not entitled to the dividend subsequently declared in respect of prepayments of Shares. In accordance with relevant laws, regulations, departmental rules, normative documents and the relevant regulations of the securities regulatory authority in the place where the Bank's securities are listed, the Bank may exercise the right to confiscate unclaimed dividends only after the applicable time limit has expired.

The Bank shall have the right to cease delivering dividend notice to the Shareholders of H Shares by mail, but such right can only be exercised after the dividend notice has not been drawn twice consecutively. If a dividend notice fails to reach the expected recipient in the initial mail delivery and is returned, the Bank may exercise the right promptly. The Bank shall have the right to sell the shares of the unreachable Shareholders of H Shares through the methods the Board deems appropriate and subject to the following conditions:

- the Bank has distributed dividends on such shares at least 3 times in a period of 12 years and the dividends are not claimed by anyone during that period;
- (II) after the expiration of a period of 12 years, the Bank makes a public announcement in one or more newspaper at the place where the Bank's securities are listed, stating its intention to sell such shares and notifies the Hong Kong Stock Exchange of such intention.

Our Bank shall appoint for Shareholders of overseas listed shares a recipient agent. The recipient agent shall collect on behalf of the Shareholders concerned the dividends distributed and other funds payable by the Bank in respect of the overseas listed shares.

The recipient agent appointed by the Bank shall comply with the laws of the locality in which the Bank's shares are listed or the relevant requirements of the stock exchange where the Bank's shares are listed. The recipient agent appointed by the Bank for Shareholders of H Shares shall be a company which is registered as a trust company under the Trustee Ordinance of Hong Kong.

The profit distribution policy of the Bank shall be focused on generating reasonable investment returns to investors and be favorable for the Bank's long-term development. The profits of the Bank may be distributed in the form of bonus share and cash dividend, etc., and the cumulative distribution profits in cash or stocks for any three consecutive years shall not be less than 20% of the annual average distributable profits realized in the said three years.

## **XVI. TAX ON DIVIDENDS OF ORDINARY SHARES**

(I) For holders of domestic Shares

Our corporate holders of domestic Shares shall handle their income tax by themselves. Pursuant to the relevant provisions of the Individual Income Tax Law of the PRC 《中華人民 共和國個人所得税法》, our Bank shall withhold and pay an individual income tax at a rate of 20% for natural person shareholders of domestic shares of the Bank.

#### (II) For holders of H Shares

Pursuant to the Enterprise Income Tax Law of the PRC (《中華人民共和國企業所得税法》) and the relevant implementation regulations, our Bank shall withhold and pay an enterprise income tax at a rate of 10% for H-share holders which are non-resident enterprises.

Pursuant to the Notice on Issues Concerning the Administration of Individual Income Tax Collection after the Annulment of Document Guo Shui Fa [1993] No. 045 (Guo Shui Han [2011] No. 348) 《關於國税發[1993]045號文件廢止後有關個人所得税徵管問題的通知》), as for the income from dividends and bonuses obtained by foreign resident individual shareholders from the shares issued in Hong Kong by domestic non-foreign invested enterprises, the individual income tax shall be withheld and paid by withholding agents according to laws. However, where a domestic non-foreign invested enterprise issues shares in Hong Kong, its foreign resident individual shareholders can enjoy relevant tax incentives in accordance with tax treaties signed between their countries of residence and China as well as the provisions of tax arrangements between Mainland China and Hong Kong (Macao). In accordance with the above tax regulations, we generally withhold individual income tax on dividends at a rate of 10% for the individual holders of H Shares, unless otherwise provided in the relevant tax regulations and tax treaties where the Bank shall go through the specific procedures under taxation and administration requirements of tax authorities.

The Board hereby presents the Directors' report and audited financial statements of the Bank for the year ended December 31, 2022.

## I. BUSINESS REVIEW

#### (I) Business Review

We are the only city commercial bank headquartered in Luzhou. We offer various banking services and relevant financial services. Our principal business lines include corporate banking, retail banking and financial markets. The information on business review of the Bank for the year ended December 31, 2022 is set out in "Management Discussion and Analysis" of this annual report.

### (II) Relationship with Employees, Supplier and Customers

For further information of the employees and employment policies of the Bank, please refer to the sections headed "Directors, Supervisors, Senior Management and Employees" and "Corporate Governance Report" above as well as the 2022 Environmental, Social and Governance Report published by the Bank on the websites of the Hong Kong Stock Exchange and the Bank in due course.

The Bank attaches importance to the selection of suppliers, encourages fair and open competition, and establishes good cooperative relations with quality suppliers based on the principle of mutual trust. Adhering to the principle of honesty and trustworthiness, we are committed to providing quality financial services to our customers and creating a reliable service environment for them.

### (III) Environmental Policy and Performance

For information of the environmental policies and performance of the Bank during the Reporting Period, please refer to the environmental information disclosure report published by the websites of the Bank and the 2022 Environmental, Social and Governance Report published by the Bank on the websites of the Hong Kong Stock Exchange and the Bank in due course.

### (IV) Permitted Indemnity Provisions

Pursuant to Article A.1.8 of the Code provisions, the Bank should purchase appropriate insurance covering potential legal proceedings against the Directors of the Bank. To comply with the Code provisions, the Bank had purchased appropriate liability insurance for the Directors to provide indemnity for the liabilities incurred in the corporate activities for the year ended December 31, 2022.

### (V) Equity-linked Agreements

During the year ended December 31, 2022, the Bank did not enter into any equity-linked agreements.

### (VI) Bonds Issuance

In addition to stabilizing long-term liabilities and enhancing liquidity control capabilities through the issuance of interbank certificates of deposit, the Bank issued RMB0.8 billion of tier-two capital bonds in order to improve the capital adequacy ratio, further enhance the capital strength and operational strength of the Bank, and support the sustainable and steady development of our business. Details of the Bank's bonds issuance are set out in note 29 to the financial statements of this annual report.

## II. THE LISTING OF H SHARES ON THE HONG KONG STOCK EXCHANGE

During the year ended December 31, 2022, the Bank did not issue any new H shares.

## III. PROFITS AND DIVIDENDS

#### Dividends

Our revenue for the year ended December 31, 2022 and our financial position on the same date are set out in the "Statement of Comprehensive Income" and "Statement of Financial Position" in the report.

The Board of Directors of the Bank has proposed to pay the stock dividend and cash dividend for the year ended December 31, 2022 to all shareholders on the basis of 1 Bonus Share for every 10 Shares par value of RMB1 per share and distribute cash dividend of RMB0.3 (tax inclusive) for every 10 shares, totaling RMB353.31 million (tax inclusive). The aforesaid scheme will be presented to the 2022 Annual General Meeting, 2023 first Domestic Shareholders' class meeting and 2023 first H Shareholders' class meeting of the Bank for consideration.

If the above scheme is approved at the Bank's Annual General Meeting, Domestic Shareholders' class meeting and H Shareholders' class meeting, the Bank expects to complete the distribution work of profits within two months after the end of the above meetings.

The cash dividends of ordinary shares in the past three years are as follows:

Item	2019	2020	2021
Cash dividend (tax inclusive, in millions of RMB)	294.42	_	_
Proportion of annual profit (%)	46.45	_	_

## **IV. RESERVE**

Details of changes in the Bank's reserves available for distribution to Shareholders for the year ended December 31, 2022 are set out in the Statement of Changes in Equity. Calculated in accordance with the provisions of the Listing Rules, the Bank's reserves available for distribution to Shareholders are RMB1,605 million.

## V. SUMMARY OF FINANCIAL INFORMATION

A summary of the Bank's operating results, assets and liabilities for the entire year ended December 31, 2022 is set out in the Accounting Data and Financial Indicators Summary of this annual report.

## VI. DONATION

The Bank's charitable and other donations totalled RMB5.93 million for the year ended December 31, 2022.

## VII. PROPERTY AND EQUIPMENT

Details of changes in the property and equipment of the Bank for the year ended December 31, 2022 are set out in note 23 to the financial statements of this annual report.

## **VIII. RETIREMENT BENEFITS**

Details of the retirement benefits provided to employees by the Bank are set out in note 10 to the financial statements of this annual report under Operating Expenses.

## **IX. PRE-EMPTIVE RIGHTS**

The Articles of Association and relevant PRC laws did not grant the Shareholders of the Bank the terms of pre-emptive rights. The Articles of Association provide that based on the requirements for operation and development and in accordance with laws and regulations and the Articles of Association, after the Shareholders' general meeting has made its resolution and the approval has been obtained from the banking regulatory authorities of the State Council, the Bank may increase its registered capital in the following ways: offering new shares to non-specific investors; issuing new shares to specific subscribers; distributing new shares to existing shareholders; converting capital surplus into share capital; or any other methods approved by the laws, administrative regulations and relevant regulatory authorities.

## X. MAJOR CUSTOMERS

As at the end of the Reporting Period, the balance of the Bank's loans to any single borrower did not exceed 10% of the Bank's net capital. The five largest depositors and the five largest borrowers of the Bank accounted for less than 30% of total deposits and total loans and advances. None of the Directors of the Bank and their close associates or any Shareholder which to the knowledge of the Directors own more than 5% of the number of issued Shares had any interest in the said top five largest customers.

## XI. SHARE CAPITAL

Details of the movement in share capital of the Bank during the Reporting Period are set out in note 31 Share Capital and Capital Surplus to the financial statements of this annual report.

## XII. TOP TEN HOLDERS OF DOMESTIC SHARES AND SHAREHOLDINGS

The top ten holders of Domestic Shares of the Bank and their shareholdings as at the end of 2022 are set out in Changes in Share Capital and Information on Shareholders of this annual report.

## XIII. DIRECTORS, SUPERVISORS AND SENIOR MANAGEMENT

Details of the list of the members of the Board of Directors, their biographies and changes as at the end of the Reporting Period are set out in the section headed Directors, Supervisors, Senior Management and Employees of this annual report. Such section also forms an integral part of the Report of the Board of Directors.

## XIV. CONFIRMATION FROM INDEPENDENT NON-EXECUTIVE DIRECTORS FOR THEIR INDEPENDENCE

The Bank has received from each of its independent non-executive Directors the annual confirmation of his/her independence. The Bank considers that all independent non-executive Directors are in compliance with the relevant guidelines set out in Rule 3.13 of the Hong Kong Listing Rules, and are accordingly independent.

## XV. FINANCIAL, BUSINESS AND FAMILY RELATIONSHIP BETWEEN DIRECTORS, SUPERVISORS AND SENIOR MANAGEMENT

There is no relationship (including financial, business, family or other material relationship) between the Directors, Supervisors and senior management of the Bank.

## XVI. ARRANGEMENTS TO PURCHASE SHARES OR DEBT Securities

At no time during the Reporting Period was the Bank a party to any arrangements to enable the Directors and Supervisors of the Bank to acquire benefits by means of the acquisition of shares in, or debt securities of, the Bank or any other body corporate.

## XVII. SIGNIFICANT INTERESTS OF DIRECTORS AND SUPERVISORS IN TRANSACTIONS, ARRANGEMENTS AND CONTRACTS

Save as disclosed in the section "Connected Transactions" below, the Bank did not enter into any significant transaction, arrangement or contract where Directors and/or Supervisors (or connected entity of Directors and/or Supervisors) directly or indirectly held significant interests for the year ended December 31, 2022.

## XVIII.SERVICE CONTRACTS OF DIRECTORS AND SUPERVISORS

The Bank has entered into a service contract with each of its Directors and Supervisors in respect of, among other things, compliance with relevant laws and regulations, obedience of the Articles of Association and provisions on arbitration. During the Reporting Period, none of the Directors or Supervisors have entered into a service contract with the Bank that cannot be terminated by the Bank within one year without payment of compensation (other than statutory compensation).

## XIX. MANAGEMENT CONTRACT

For the year ended December 31, 2022, there was no management and administrative contract in respect of all or any of the material activities being entered into by or existed in the Bank (other than service contracts entered into with Directors, Supervisors and Senior Management of the Bank).

## XX. DIRECTORS' AND SUPERVISORS' INTERESTS IN THE BUSINESS WHICH COMPETES WITH THE BANK

Mr. XIONG Guoming, a non-executive Director of our Bank, was also a non-executive director of Luzhou Rural Commercial Bank Co., Ltd. (瀘州農村商業銀行股份有限公司) ("Luzhou Rural Commercial Bank"). As a non-executive director of Luzhou Rural Commercial Bank, Mr. XIONG Guoming is primarily responsible for participating in making decisions and giving advice on the corporate governance, compliance and risk management of Luzhou Rural Commercial Bank and is not involved in its daily operation and management. Accordingly, the Directors consider that the directorship of Mr. Xiong in Luzhou Rural Commercial Bank does not and is unlikely to give rise to significant competition or conflict of interest between Mr. Xiong and our Bank.

Save as disclosed herein, none of our Directors are interested in any business, apart from our business, which competes or is likely to compete, either directly or indirectly, with our business which requires to be disclosed under Rule 8.10(2) of the Listing Rules.

## XXI. CONNECTED TRANSACTIONS

In 2022, the Bank has continued to regulate the management of connected transactions in accordance with the requirements under the Measures for the Administration of Connected Transactions of Banking and Insurance Institutions (《銀行保險機構關聯交易管理辦法》), Interim Measures for the Administration of Equity in Commercial Banks (《商業銀行股權管理暫行辦法》) issued by the China Banking and Insurance Regulatory Commission, the Listing Rules and Measures for the Administration of Connected Transactions of Luzhou Bank Co., Ltd. (Revised) (《泸州银行股份有限公司關聯交易管理 辦法(修訂)》), to ensure the effective operation of the Bank's connected transaction mechanism and effectively safeguard the rights and interests of the Bank and its shareholders.

#### **Credit Connected Transactions**

As of the end of 2022, the Bank's net capital was RMB13,623,503,000 and the balance of credit to the largest related party was RMB460,000,000, accounting for 3.38% of the Bank's net capital; the balance of credit to the group customers of the largest related legal person or other organizations was RMB1,687,640,900, accounting for 12.39% of the Bank's net capital; the balance of credit to all related parties was RMB4,513,083,300, accounting for 33.13% of the Bank's net capital. The Bank's credit balance to one related party did not exceed 10% of the Bank's net capital, the credit balance to the group customers of a related legal person or other organizations did not exceed 15% of the Bank's net capital, and the credit balance to all related parties did not exceed 50% of the Bank's net capital, which were in compliance with the regulatory requirements.

#### Related Transactions in the Provision of Services

In 2022, the Bank had a total of 12 related transactions including leasing of office premises and underground parking spaces and property services, sporadic leasing of official vehicles and other provision of services, with a total transaction amount incurred of RMB6,231,900.

The transactions entered into among the Bank and its connected persons (as defined in the Listing Rules) will constitute connected transactions of the Bank under Chapter 14A of the Listing Rules. During the Reporting Period, connected transactions of the Bank were subject to exemption from compliance with the requirements regarding reporting, annual review, announcement and independent shareholders' approval under Chapter 14A of the Hong Kong Listing Rules. The Bank has reviewed all connected transactions and confirmed that such transactions were in compliance with the disclosure requirements under Chapter 14A of the Listing Rules.

The definition of connected persons under Chapter 14A of the Listing Rules is different from the definition of related parties under IAS 24, Related Party Disclosures, and its interpretations by the IASB. Certain related party transactions set out in note 40 to the financial statements simultaneously constitute connected transactions or continuing connected transactions as defined under the Listing Rules, while none of them constitute connected transactions that are not fully exempt under the Listing Rules.

## XXII. REMUNERATION POLICIES

In 2022, continuously with the aim to refine and improve the incentive and restraint mechanism, help employees grow and make progress, increase corporate efficiency and promote its high-quality development, the Bank implemented the market-oriented performance appraisal mechanism based on post salaries and performance-based remuneration. Based on the dual-channel career development system for its employees, the Bank established dual channels for remuneration promotion of employees, expanded the space for remuneration promotion of professional sequence employees, and built a remuneration exchange link between management sequence and professional sequence. Following the principle of "paying for post, ability and performance", the Bank's post salary is tightly coupled with post value and personal ability, and performance-related pay is closely linked to value creation, contribution and performance, which not only inspires employees to take initiatives to grow and actively improve their ability, but also mobilizes employees' working enthusiasm and creativity and enhances the overall efficiency of the enterprise. The Bank paid "Five Social Insurances and One Housing Fund (五險一金)" for employees in accordance with the relevant laws. In addition, the Bank purchased supplementary medical insurance for its employees, and established enterprise annuity plan to provide employees with a relatively complete security system which has effectively improved employees' sense of belonging and strengthened corporate cohesion. At the same time, the Bank established a mechanism for deferral payment and clawback of performance-related remuneration in accordance with regulatory requirements and business and management needs to promote sound operation and sustainable development of the Bank.

The Bank provided remuneration in the form of salaries, social security, housing funds, enterprise annuity and other benefits to executive directors, supervisors and senior management members who are also employees of the Bank. Non-executive directors, independent non-executive directors and external supervisors of the Bank received fixed remuneration.

## XXIII. PUBLIC FLOAT

Based on information that is publicly available to the Bank and to the knowledge of the Directors, as at the date of this report, the Bank has maintained sufficient public float as required by the Hong Kong Stock Exchange.

## **XXIV. AUDITORS**

The Bank re-appointed PricewaterhouseCoopers Zhong Tian LLP (Special General Partnership) as the auditor of the Bank's 2022 financial statements prepared in accordance with China Accounting Standards for Business Enterprises and PricewaterhouseCoopers as the auditor of the Bank's 2022 financial statements prepared in accordance with International Financial Reporting Standards. The Bank has not changed its auditors in the past three years.

The Bank's financial report for the year 2022 prepared in accordance with International Financial Reporting Standards had been audited by PricewaterhouseCoopers, who had issued an audit report with unqualified opinions.

## **XXV. ENVIRONMENTAL, SOCIAL AND GOVERNANCE REPORT**

In 2022, the Bank complied with the "comply or explain" provisions set forth in the Environmental, Social and Governance Reporting Guide. For details, please refer to the 2022 Environmental, Social and Governance Report of the Bank to be published in accordance with the Hong Kong Listing Rules.

## **XXVI. MAJOR RISKS AND UNCERTAINTIES**

The major risks and uncertainties the Bank is exposed to include: major risks relating to our operations include credit risks, market risks, liquidity risks and operational risks. The Bank is also exposed to information technology risks, reputational risks and legal and compliance risks. We are unable to predict all the risks and uncertainties that we are exposed to as a result of the current economic, political, social and regulatory developments, and many of these risks are beyond our control. All these factors may adversely affect our business, financial condition and results of operations. Please see the sections headed "Management Discussion and Analysis – Risk Management" and "Corporate Governance Report – Risk Management, Internal Control and Inside Information Management" of this annual report.

## XXVII. FUTURE DEVELOPMENT OF BUSINESS

Please refer to the section headed "Management Discussion and Analysis – Environment and Prospect" and "Management Discussion and Analysis – Development Strategies" of this annual report for further details.

## XXVIII.MATERIAL INVESTMENT OR ASSETS ACQUISITION PLAN

The proposal of the Bank on purchase of the Business Building of Chengdu Branch was considered and approved at the 2022 first Extraordinary General Meeting held by the Bank on September 20, 2022, pursuant to which, on December 16, 2022, the Bank entered into the Property Purchase Agreement with Chengdu Jiaozi Park Financial and Business Zone Investment & Development Co., Ltd. as the bid winner through a public tender. Please refer to the section headed "Important Events – Material Acquisition and Disposal of Assets and Merger of Enterprises" of this annual report for further details.

## XXIX. KEY FINANCIAL PERFORMANCE INDICATORS

As of December 31, 2022, as indicated in the information prepared according to IFRS, the total assets of the Bank amounted to RMB148,630 million, representing a year-on-year increase of 10.50%; the total customer loans amounted to RMB83,181 million, representing a year-on-year increase of 11.10%; the NPL ratio was 1.53%; the total customer deposits amounted to RMB109,446 million, representing a year-on-year increase of 15.49%; the operating income of the Bank amounted to RMB3,902 million, representing a year-on-year increase of 3.33%; the net profit of the Bank amounted to RMB808 million, representing a year-on-year increase of 9.98%. As of December 31, 2022, the capital adequacy ratio, tier-one capital adequacy ratio and core tier-one capital adequacy ratio of the Bank were 13.01%, 9.72% and 8.10%, respectively.

## XXX. COMPLIANCE WITH LAWS AND REGULATIONS

The Board pays close attention to the policies and regulations in relation to compliance with laws and regulatory requirements. As of December 31, 2022, to the best knowledge of the Board, the Bank has complied with applicable laws and regulations in all material respects which could materially affect the Bank.

## XXXI. SUBSEQUENT EVENTS

The Bank had no other significant event subsequent to the Reporting Period.

By order of the Board YOU Jiang Chairman

# **Report of the Board of Supervisors**

## I. BASIC INFORMATION OF THE BOARD OF SUPERVISORS

As of December 31, 2022, the Bank had 5 Supervisors in total, including 1 shareholder representative Supervisor, 2 external Supervisors and 2 employee representative Supervisors. Each of the nomination committee and audit and supervision committee of the Board of Supervisors consists of 3 members, with Mr. LYU Hong and Mr. GUO Bing being the chairperson, respectively.

Enhancement of self-construction: 5 Supervisors thoroughly studied new regulatory policies and documents to lay a good foundation for better supervision and performance of duties.

Changes in personnel: Ms. YUAN Shihong (Ms. Yuan) resigned from her positions as the Supervisor, the chairwoman of the Board of Supervisors, a member of the nomination committee of the Board of Supervisors and a member of the audit and supervision committee of the Board of Supervisors of the Bank on January 10, 2022 due to the internal work rearrangement. Prior to the official appointment of new chairman for the Board of Supervisors of the Bank, Mr. CHEN Yong, being the Supervisor, will perform the duties. Mr. DUAN Xuebin retired as an external Supervisor and chairman of the nomination committee of the Board of Supervisors of the Bank on September 20, 2022. Mr. WU Wei was approved as the shareholder representative Supervisor of the Bank at the Shareholders' general meeting on September 20, 2022 and was elected as the Chairman of the Board of Supervisors at the same day, which took effect on September 20, 2022. Mr. LYU Hong was approved as the external supervisor of the Bank at the Shareholders' general meeting on September 20, 2022 which took effect on September 20, 2022.

During the Reporting Period, all members of the Board of Supervisors were able to diligently perform their duties, actively participate in meetings, carefully consider the resolutions, conduct in-depth investigations and research, regularly study regulatory policies, and continuously improve their ability to perform duties.

## II. MEETINGS OF THE BOARD OF SUPERVISORS

Meetings of the Board of Supervisors: During the Reporting Period, the Board of Supervisors has convened 9 meetings of the Board of Supervisors in total, considered and approved 34 resolutions including our operation plans, financial budget, strategic planning, profit distribution, performance evaluation of Directors, Supervisors and senior management, etc.

Meetings of the committees: During the Reporting Period, the Nomination Committee of the Board of Supervisors convened 3 meetings in total and considered 5 resolutions primarily in relation to the performance evaluation report of Directors, Supervisors and senior management in 2021, the work plan for the election of the eighth session of the Board of Directors, the work plan for the election of the election of the Board of Supervisors, Proposal on the Proposed List of Candidates for the Eighth Session of the Board of Supervisors and Measures for Election of Supervisors and Remuneration Arrangements, and Proposal on the Proposed List of Candidates for the Board of Directors and Measures for Election of the Board of Directors and Measures for Election Arrangements.

During the Reporting Period, the Audit and Supervision Committee of the Board of Supervisors held 4 meetings and considered 4 resolutions primarily in relation to the 2022 audit work plan, 2022 work plan of the Board of Supervisors, special inspection work plan for repeated problems in operational risk, and special inspection work plan for reputation risk management.

# Report of the Board of Supervisors

The list of Supervisors of the Bank during the Reporting Period and as of the date of this annual report and the attendance of Supervisors during their respective tenure in office during the Reporting Period are as follows:

Attendance in person/Attendance by proxy/Number of meetings held during the tenure in office

Supervisors	Board of Supervisors	Nomination Committee	Audit and Supervision Committee
WU Wei	2/0/2	0/0/0	1/0/1
YUAN Shihong	0/0/0	0/0/0	1/0/1
LYU Hong	2/0/2	0/0/0	_
GUO Bing	8/1/9	_	4/0/4
DUAN Xuebin	7/0/7	3/0/3	—
LIU Yongli	7/2/9	_	3/1/4
CHEN Yong	8/1/9	3/0/3	

## **III. MAJOR WORK**

During the Reporting Period, in accordance with the relevant laws, regulations and regulatory requirements of the PRC and the requirements of Articles of Association of the Bank, the Board of Supervisors continued to carry out in-depth supervision based on the strategic objectives and core missions of the Bank.

Performance supervision: The Board of Supervisors conducted an evaluation on the performance of duties of Directors, Supervisors and senior management; supervised the performance of duties by the Board of Directors and senior management on capital management and liquidity risk management; entrusted internal and external auditors to conduct special audits. The Board of Supervisors also supervised the performance of duties of senior management by listening to the operation, risk analysis and other work reports of the Bank.

Risk management supervision: The Board of Supervisors enhanced the supervision of operational risk management, reputational risk management and credit asset management by conducting daily meeting supervision and special inspections. The Board of Supervisors conducted special inspections of operational risk management and reputational risk management, and made recommendations in respect of management system construction, system construction, system implementation, staff training and information technology system construction in the form of reminder letters. The Board of Supervisors also delegated representatives to attend important meetings of senior management such as independent review meeting, risk management meeting and centralized procurement management committee, and made supervision recommendations on risk management.

Internal control supervision: The Board of Supervisors convened the joint meeting of the chairperson of the Board of Supervisors to listen to the internal control and management measures of relevant departments on a quarterly basis and made recommendations on continuously strengthening quality and efficiency of internal control and management.

## **Report of the Board of Supervisors**

## IV. INDEPENDENT OPINIONS OF THE BOARD OF SUPERVISORS ON RELEVANT MATTERS

Legal operation: During the Reporting Period, the Bank operated with standardized management in accordance with the laws, and the decision-making procedures of the Bank were legal and valid. The Board of Supervisors was not aware of any performance of the Directors or senior management members of the Bank that was in breach of the laws, regulations and the Articles of Association of the Bank or jeopardized the interest of the Bank and its Shareholders.

Preparation of annual report: The procedures of preparation and audit of this annual report are in compliance with laws, regulations and regulatory requirements, and this annual report gives a true, accurate and complete view of the financial positions and operating results of the Bank.

Related party transactions: During the Reporting Period, the Bank entered into related party transactions in accordance with the laws and regulations of the PRC and the relevant requirements of Articles of Association of the Bank, and was not aware of any activities that were in breach of the principles of honestness and fairness or jeopardized the interest of the Bank and its shareholders.

Implementation of resolutions passed at the Shareholders' general meeting(s): The Board of Supervisors lodged no objections to the reports and proposals submitted by the Board of Directors to the Shareholders' general meeting(s) during the Reporting Period and conducted supervision on the implementation of resolutions passed at the Shareholders' general meeting(s), and concluded that the Board of Directors had duly implemented the relevant resolutions passed at the Shareholders' general meeting(s).

Internal control and risk management: During the Reporting Period, the Bank established a comprehensive risk management system in strict accordance with the regulatory requirements, continued to strengthen and improve the construction of internal control system, and was not aware of any material defects in respect of the completeness and rationality of the risk management and internal control mechanism and system of the Bank.

# **Important Events**

## **IMPLEMENTATION OF DIVIDENDS DISTRIBUTION**

The Bank did not declare any interim dividend for 2022.

## **MATERIAL LITIGATIONS AND ARBITRATIONS**

During the Reporting Period, there were no litigations or arbitrations which were required to be disclosed and had a material impact on the Bank. As of December 31, 2022, the Bank involved in several litigation in the course of daily business due to the recovery of loans and other reasons. The Bank doesn't expect these matters to have a material adverse effect on financial or operating results.

## PENALTIES IMPOSED ON THE BANK AND DIRECTORS, SUPERVISORS AND SENIOR MANAGEMENT OF THE BANK

During the Reporting Period, the Bank and all its Directors, Supervisors and senior management had no record of being subject to inspections, administrative penalties and circulating criticisms by the CSRC and public censures by the Hong Kong Stock Exchange, or penalties by other regulatory bodies that posed significant impact on the Bank's operation.

## **MATERIAL CONTRACTS AND THEIR PERFORMANCE**

During the Reporting Period, the Bank had no material contracts or their performance.

# MATERIAL ACQUISITION AND DISPOSAL OF ASSETS AND MERGER OF ENTERPRISES

On December 16, 2022, the Bank entered into the Property Purchase Agreement with Chengdu Jiaozi Park Financial and Business Zone Investment & Development Co., Ltd. as the bid winner under a public tender, pursuant to which, subject to the terms and conditions set out in the Property Purchase Agreement, the Bank agreed to purchase and Chengdu Jiaozi Park Financial and Business Zone Investment & Development Co., Ltd. agreed to sell the Property for a consideration of RMB436,249,200. The Property is intended to be the business building of Chengdu Branch of the Bank, it comprises office premises with a gross floor area of 22,224.40 sq.m., and 181 parking spaces with a gross floor area of 10,647.30 sq.m. The Property is located at No. 99, Jinyundongsan Lane (錦雲東三巷), High-tech Zone, Chengdu, Sichuan Province, China.

Save as disclosed above, the Bank had no material acquisition and disposal of assets and merger of enterprises during the Reporting Period.

## **MAJOR CAPITAL OPERATION**

During the Reporting Period, the Bank had no major capital operation.

## **ANNUAL RESULTS**

The annual financial statements of the Bank for the year ended December 31, 2022, which were prepared in accordance with IFRS, have been audited by PricewaterhouseCoopers in accordance with International Standards on Auditing.

The Board of Directors and its audit committee have reviewed and approved the annual results of the Bank.

# **Independent Auditor's Report**

#### To the Shareholders of Luzhou Bank Co., Ltd.

(incorporated in the People's Republic of China with limited liability)

## **OPINION**

#### What we have audited

The financial statements of Luzhou Bank Co., Ltd. (the "Bank"), which are set out on pages 147 to 274, comprise:

- the statement of financial position as at 31 December 2022;
- the statement of comprehensive income for the year then ended;
- the statement of changes in equity for the year then ended;
- the statement of cash flows for the year then ended; and
- the notes to the financial statements, which include significant accounting policies and other explanatory information.

## **OUR OPINION**

In our opinion, the financial statements give a true and fair view of the financial position of the Bank as at 31 December 2022, and of its financial performance and its cash flows for the year then ended in accordance with International Financial Reporting Standards ("IFRSs") and have been properly prepared in compliance with the disclosure requirements of the Hong Kong Companies Ordinance.

### **BASIS FOR OPINION**

We conducted our audit in accordance with International Standards on Auditing ("ISAs"). Our responsibilities under those standards are further described in the Auditor's Responsibilities for the Audit of the Financial Statements section of our report.

We believe that the audit evidence we have obtained is sufficient and appropriate to provide a basis for our opinion.

## INDEPENDENCE

We are independent of the Bank in accordance with the International Code of Ethics for Professional Accountants (including International Independence Standards) issued by the International Ethics Standards Board for Accountants ("IESBA Code"), and we have fulfilled our other ethical responsibilities in accordance with the IESBA Code.

# **Independent Auditor's Report**

## **KEY AUDIT MATTERS**

Key audit matters are those matters that, in our professional judgment, were of most significance in our audit of the financial statements of the current period. These matters were addressed in the context of our audit of the financial statements as a whole, and in forming our opinion thereon, and we do not provide a separate opinion on these matters.

Key audit matter identified in our audit is related to the measurement of expected credit losses for customer loans, credit related financial assets, financial investments measured at amortised cost and financial investments measured at fair value through other comprehensive income.

#### **Key Audit Matter**

Measurement of expected credit losses ("ECL") for customer loans, credit related financial assets, financial investments measured at amortised cost and financial investments measured at fair value through other comprehensive income

Refer to Note 2.3, Note 3.1.4, Note 17, Note 18, Note 20 and Note 21 to the financial statements.

As at 31 December 2022, the Bank's gross customer loans amounted to RMB83,181 million, and a loss allowance of RMB3,182 million was recognized in the Bank's statement of financial position; credit related financial assets amounted to RMB3,079 million, for which a provision of RMB436 million was recognized; financial investments measured at amortised cost amounted to RMB16,334 million, for which a provision of RMB996 million was recognized; financial investments measured at fair value through other comprehensive income amounted to RMB9,340 million, for which a provision of RMB97 million was recognized. The impairment losses on customer loans, credit related financial assets, financial investments measured at amortised cost and financial investments measured at fair value through other comprehensive income for the year ended 31 December 2022 amounted to RMB1,301 million.

#### How our audit addressed the Key Audit Matter

We obtained an understanding of the management's internal control and assessment process of the measurement of expected credit losses for customer loans, credit related financial assets, financial investments measured at amortised cost and financial investments measured at fair value through other comprehensive income, and we assessed the inherent risk of material misstatement by considering the degree of estimation uncertainty and level of other inherent risk factors such as the complexity of estimation models used, the subjectivity of significant management judgements and assumptions, and susceptibility to management bias.

We evaluated and tested the design and operating effectiveness of the internal controls relating to the measurement of expected credit losses for customer loans, credit related financial assets, financial investments measured at amortised cost and financial investments measured at fair value through other comprehensive income, primarily including:

- Governance over ECL models, including the selection, approval and application of modelling methodology; and the internal controls relating to the ongoing monitoring and optimization of the models;
- (2) Internal controls relating to significant management judgments and assumptions, including the assessment of portfolio segmentation, model selections, parameters estimation, significant increase in credit risk, defaults, and credit impairment, and review and approval of forward-looking adjustments;

#### **Key Audit Matter**

The loss allowances for customer loans, credit related financial assets, financial investments measured at amortised cost and financial investments measured at fair value through other comprehensive income represent the management's best estimates at the balance sheet date of expected credit losses under International Financial Reporting Standard 9: Financial Instruments expected credit losses ("ECL") models.

The Bank assesses whether the credit risk of customer loans, credit related financial assets, financial investments measured at amortised cost and financial investments measured at fair value through other comprehensive income have increased significantly since their initial recognition, and applies a three-stage impairment model to calculate their ECL. For corporate loans, credit related financial assets, financial investments measured at amortised cost and financial investments measured at fair value through other comprehensive income classified into stages 1 and 2, management assesses loss allowance using the risk parameter modelling approach that incorporates key parameters, including probability of default, loss given default, exposure at default and discount rates. For corporate loans, credit related financial assets, financial investments measured at amortised cost and financial investments measured at fair value through other comprehensive income in stage 3, management assesses loss allowance by estimating the discounted cash flows from the corporate loans and financial investments measured at amortised cost.

The models of ECL involve significant management judgments and assumptions, primarily including:

- Segmentation of business operations sharing similar credit risk characteristics, selection of appropriate models and determination of relevant key measurement parameters;
- (2) Criteria for determining whether or not there was a significant increase in credit risk, or a default or impairment loss was incurred;
- Economic indicators for forward-looking measurement, and the application of economic scenarios and weightings;
- (4) The estimated future cash flows for customers loans, credit related financial assets, financial investments at amortised cost and financial investments measured at fair value through other comprehensive income in stage 3.

#### How our audit addressed the Key Audit Matter

- (3) Internal controls over the accuracy and completeness of key inputs used by the models;
- (4) Internal controls relating to estimated future cash flows and calculations of present values of such cash flows for corporate loans, credit related financial assets, financial investments measured at amortised cost and financial investments measured at fair value through other comprehensive income in stage 3;
- (5) Internal controls over the information systems and data processing in relation to ECL measurement.

We analyzed the risk characteristics of asset portfolios and assessed the reasonableness of the portfolio segmentation.

We assessed the appropriateness of the modelling methodologies adopted for ECL measurement by comparing with the industry practice. We also performed back-testing of the actual defaults against the expected defaults generated by the model as at the end of previous period. We evaluated the reasonableness of loss given default by analysing the Bank's historical loss experiences taking into consideration the forward-looking factors.

We examined data inputted to the ECL models such as credit exposures and maturity dates for selected samples, including historical data and data at the measurement date, by checking against supporting documents such as loan contracts and borrowers' basic information.

We assessed the appropriateness of management's three-stage classification criteria for loan to customers, credit related financial assets, financial investments measured at amortised cost and financial investments measured at fair value through other comprehensive income taking into consideration the Bank's credit risk profile and risk management practices, and selected samples to test the management's classification into the three stages by examining the financial and non-financial information of the borrowers, assessing the overdue status by comparing to maturity dates specified in loan contracts, and considering other relevant external evidences.

Key Audit Matter	How our audit addressed the Key Audit Matter
The Bank established controls for the measurement of ECL.	For forward-looking measurements, we used statistical techniques to assess management's selection of economic indicators and their analysis
For measuring ECL, the Bank adopted complex models, employed numerous parameters and data inputs, and applied significant management judgments and assumptions. In addition, the amount of customer loans, credit related financial assets, financial investments measured at amortised cost and financial investments measured at fair value	of the co-relation between the selected indicators and credit risk portfolios. We further tested the reasonableness of the prediction of economic indicators by comparing with available external expert estimates. In addition, we performed sensitivity analysis of economic scenarios and weightings.
through other comprehensive income, the related loss allowance of these assets is significant. Therefore, we identified ECL of the aforementioned assets as a key audit matter.	For customer loans, credit related financial assets, financial investments measured at amortised cost and financial investments measured at fair value through other comprehensive income in stage 3, we selected samples and examined future cash flows and discount rates prepared by the Bank based on financial information of borrowers and guarantors, latest collateral valuations and other available information in the computation of loss allowance.
	Based on procedures performed, we considered that the models, significant judgements and assumptions, as well as relevant data and parameters used by management in measuring ECL for customer loans, credit related financial assets, financial investments measured at amortised cost and financial investments measured at fair value through other comprehensive income were supported by the available evidence.

# **OTHER INFORMATION**

The directors are responsible for the other information. The other information comprises all of the information included in the annual report other than the financial statements and our auditor's report thereon.

Our opinion on the financial statements does not cover the other information and we do not express any form of assurance conclusion thereon.

In connection with our audit of the financial statements, our responsibility is to read the other information and, in doing so, consider whether the other information is materially inconsistent with the financial statements or our knowledge obtained in the audit or otherwise appears to be materially misstated.

If, based on the work we have performed, we conclude that there is a material misstatement of this other information, we are required to report that fact. We have nothing to report in this regard.

# **RESPONSIBILITIES OF DIRECTORS AND THOSE CHARGED WITH GOVERNANCE FOR THE FINANCIAL STATEMENTS**

The directors are responsible for the preparation of the financial statements that give a true and fair view in accordance with IFRSs and the disclosure requirements of the Hong Kong Companies Ordinance, and for such internal control as the directors determine is necessary to enable the preparation of financial statements that are free from material misstatement, whether due to fraud or error.

In preparing the financial statements, the directors are responsible for assessing the Bank's ability to continue as a going concern, disclosing, as applicable, matters related to going concern and using the going concern basis of accounting unless the directors either intend to liquidate the Bank or to cease operations, or have no realistic alternative but to do so.

Those charged with governance are responsible for overseeing the Bank's financial reporting process.

# AUDITOR'S RESPONSIBILITIES FOR THE AUDIT OF THE FINANCIAL STATEMENTS

Our objectives are to obtain reasonable assurance about whether the financial statements as a whole are free from material misstatement, whether due to fraud or error, and to issue an auditor's report that includes our opinion. We report our opinion solely to you, as a body, and for no other purpose. We do not assume responsibility towards or accept liability to any other person for the contents of this report. Reasonable assurance is a high level of assurance, but is not a guarantee that an audit conducted in accordance with ISAs will always detect a material misstatement when it exists. Misstatements can arise from fraud or error and are considered material if, individually or in the aggregate, they could reasonably be expected to influence the economic decisions of users taken on the basis of these financial statements.

As part of an audit in accordance with ISAs, we exercise professional judgment and maintain professional scepticism throughout the audit. We also:

- Identify and assess the risks of material misstatement of the financial statements, whether due to fraud or error, design and perform audit procedures responsive to those risks, and obtain audit evidence that is sufficient and appropriate to provide a basis for our opinion. The risk of not detecting a material misstatement resulting from fraud is higher than for one resulting from error, as fraud may involve collusion, forgery, intentional omissions, misrepresentations, or the override of internal control.
- Obtain an understanding of internal control relevant to the audit in order to design audit procedures that are appropriate in the circumstances, but not for the purpose of expressing an opinion on the effectiveness of the Bank's internal control.
- Evaluate the appropriateness of accounting policies used and the reasonableness of accounting estimates and related disclosures made by the directors.

- Conclude on the appropriateness of the directors' use of the going concern basis of accounting and, based on the audit evidence obtained, whether a material uncertainty exists related to events or conditions that may cast significant doubt on the Bank's ability to continue as a going concern. If we conclude that a material uncertainty exists, we are required to draw attention in our auditor's report to the related disclosures in the financial statements or, if such disclosures are inadequate, to modify our opinion. Our conclusions are based on the audit evidence obtained up to the date of our auditor's report. However, future events or conditions may cause the Bank to cease to continue as a going concern.
- Evaluate the overall presentation, structure and content of the financial statements, including the disclosures, and whether the financial statements represent the underlying transactions and events in a manner that achieves fair presentation.

We communicate with those charged with governance regarding, among other matters, the planned scope and timing of the audit and significant audit findings, including any significant deficiencies in internal control that we identify during our audit.

We also provide those charged with governance with a statement that we have complied with relevant ethical requirements regarding independence, and to communicate with them all relationships and other matters that may reasonably be thought to bear on our independence, and where applicable, actions taken to eliminate threats or safeguards applied.

From the matters communicated with those charged with governance, we determine those matters that were of most significance in the audit of the financial statements of the current period and are therefore the key audit matters. We describe these matters in our auditor's report unless law or regulation precludes public disclosure about the matter or when, in extremely rare circumstances, we determine that a matter should not be communicated in our report because the adverse consequences of doing so would reasonably be expected to outweigh the public interest benefits of such communication.

The engagement partner on the audit resulting in this independent auditor's report is Wong Hoi Ting.

**PricewaterhouseCoopers** *Certified Public Accountants* 

Hong Kong, 28 March 2023

147

# Statement of Comprehensive Income (All amounts expressed in thousands of RMB unless otherwise stated)

		Year ended 3 <sup>-</sup>	l December
	Note	2022	2021
		7 405 404	6 0 40 000
Interest income Interest expenses		7,495,134 (4,236,963)	6,949,999 (4,011,795)
		(4,200,000)	(4,011,700)
Net interest income	5	3,258,171	2,938,204
Fee and commission income		114,784	67,030
Fee and commission expenses		(20,733)	(9,610)
			57 400
Net fee and commission income	6	94,051	57,420
Net gains on trading activities	7	369,156	556,697
Net gains on financial investments	8	134,487	209,548
Other operating income	9	46,132	14,450
Operating income		3,901,997	3,776,319
		- , ,	-, -,
Operating expenses	10	(1,575,183)	(1,507,790)
Expected credit losses	12	(1,309,946)	(1,332,180)
Other assets impairment losses	12	(5,936)	(5,792)
Operating profit		1,010,932	930,557
Share of profit of an associate	22	3,550	3,749
Profit before income tax		1,014,482	934,306
Income tax expense	13	(206,953)	(200,049)
Net profit attributable to shareholders of the Bank		807,529	734,257
Other comprehensive (losses)/income Items that may be reclassified subsequently to profit or loss:			
Fair value change of financial assets at fair value			
through other comprehensive income		(78,132)	(34,032)
Expected credit losses of financial assets at fair			
value through other comprehensive income		(213,828)	186,100
Less: Related income tax impact		72,990	(38,017)
Subtotal	38	(218,970)	114,051
	00	(=:0,0:0)	
Total comprehensive income attributable to shareholders			
of the Bank		588,559	848,308
Earnings per share for profit attributable to shareholders			
of the Bank (expressed in RMB per share)			0.01
<ul> <li>Basic and diluted</li> </ul>	14	0.26	0.24

The accompanying notes form a part of these financial statements.

148 `

# **Statement of Financial Position**

(All amounts expressed in thousands of RMB unless otherwise stated)

		As at 31 December		
	Note	2022	2021	
ASSETS			40.454.004	
Cash and balances with central bank	15	11,211,310	10,451,291	
Due from and placements with banks and other	10	5 700 504	7 450 040	
financial institutions Customer loans	16 17	5,738,581 79,999,395	7,452,012	
Financial investments – credit related financial assets	18	2,643,264	72,236,192 3,091,019	
Financial investments – fair value through profit or loss	10	21,206,923	9,911,333	
Financial investments – fair value through profit of loss	19	21,200,923	9,911,000	
comprehensive income	20	9,339,800	12,834,915	
Financial investments – amortised cost	21	15,337,700	16,370,149	
Investment in associates	22	52,474	48,924	
Property, plant and equipment	23	896,523	850,082	
Deferred income tax assets	24	1,092,564	777,630	
Other assets	25	1,111,293	486,581	
		.,,	,	
Total assets		148,629,827	134,510,128	
LIABILITIES				
Borrowings from central bank		5,296,402	3,557,331	
Due to and placements from banks and other financial institutions	26	9,283,318	5,254,141	
Financial liabilities at fair value through profit or loss	27	150,905	-	
Customer deposits	28	109,445,657	94,768,521	
Debt securities issued	29	12,982,869	20,141,958	
Current tax liabilities		467,733	400,334	
Other liabilities	30	807,327	685,686	
Total liabilities		138,434,211	124,807,971	
EQUITY				
Equity attributable to shareholders of the Bank				
Share capital	31	2,717,752	2,717,752	
Other equity instruments	32	1,696,824	1,696,824	
Capital surplus	31	1,786,355	1,786,355	
Other reserves	33	2,389,336	2,329,815	
Retained earnings		1,605,349	1,171,411	
Total amultu		10 105 010	0 700 157	
Total equity		10,195,616	9,702,157	
Total lightlitics and equity		140 600 007	104 510 100	
Total liabilities and equity		148,629,827	134,510,128	

The accompanying notes form a part of these financial statements.

Chairman and Executive Director: You Jiang Executive Director and President: Liu Shirong

# Statement of Changes in Equity (All amounts expressed in thousands of RMB unless otherwise stated)

	Equity attributable to shareholders of the Bank								
			Other reserves						
	Share capital (Note 31)	Other equity instruments (Note 32)	Capital surplus (Note 31)	Surplus reserve (Note 33)	General reserve (Note 33)	Revaluation reserve (Note 33)	Subtotal	Retained earnings	Total
Balance at 31 December 2021	2,717,752	1,696,824	1,786,355	530,764	1,539,567	259,484	2,329,815	1,171,411	9,702,157
Net profit for the year	-	-	-	-	-	-	-	807,529	807,529
Other comprehensive income	-	-	-	-	-	(218,970)	(218,970)	-	(218,970)
Total comprehensive income	-	-	-	-	-	(218,970)	(218,970)	807,529	588,559
Transfer to surplus reserve	-	-	-	80,753	-	-	80,753	(80,753)	-
Transfer to general reserve	-	-	-	-	197,738	-	197,738	(197,738)	-
Interest paid to other equity									
instruments holders (Note 14)	-	-	-	-	-	-	-	(95,100)	(95,100)
Balance at 31 December 2022	2,717,752	1,696,824	1,786,355	611,517	1,737,305	40,514	2,389,336	1,605,349	10,195,616

		Equity attributable to shareholders of the Bank							
		Other reserves							
	Share capital (Note 31)	Other equity instruments (Note 32)	Capital surplus (Note 31)	Surplus reserve (Note 33)	General reserve (Note 33)	Revaluation reserve (Note 33)	Subtotal	Retained earnings	Total
Balance at 31 December 2020	2,264,793	1,696,824	2,239,314	457,338	1,148,053	145,433	1,750,824	997,194	8,948,949
Net profit for the year	-	-	-	-	-	-	-	734,257	734,257
Other comprehensive income	-	-	-	-	-	114,051	114,051	-	114,051
Total comprehensive income	-		-		_	114,051	114,051	734,257	848,308
Transfer to surplus reserve	-	_	-	73,426	-	-	73,426	(73,426)	-
Transfer to general reserve	-	-	-	-	391,514	-	391,514	(391,514)	-
Capital surplus transferred to									
share capital (Note 31)	452,959	-	(452,959)	-	-	-	-	-	-
Interest paid to other equity									
instruments holders (Note 14)	-	-	-	-	-	-	-	(95,100)	(95,100)
Balance at 31 December 2021	2,717,752	1,696,824	1,786,355	530,764	1,539,567	259,484	2,329,815	1,171,411	9,702,157

150

# **Statement of Cash Flows**

(All amounts expressed in thousands of RMB unless otherwise stated)

	Year ended 31 December 2022		
Cash flows from operating activities:			
Profit before income tax	1,014,482	934,306	
Adjustments:			
Depreciation and amortisation	175,763	180,806	
Expected credit losses on customer loans	971,893	1,029,131	
Expected credit losses on other assets	343,989	308,841	
Net gains on disposal of long-term assets	(1,286)	(1,195)	
Net gains arising from financial investments	(617,176)	(651,757)	
Changes in fair value of financial assets at fair value through		( · · · )	
profit or loss	113,533	(114,488)	
Interest income from financial investments	(1,825,495)	(1,880,679)	
Interest expenses on debt securities	524,347	701,643	
Subtotal	(314,432)	(427,698)	
<b>.</b>			
Net increase in operating assets:	00 745	5 004	
Net decrease in balances with central bank	68,745	5,001	
Net decrease/(increase) in due from and placements with banks and	4 400 000		
other financial institutions	1,468,388	(2,813,851)	
Net increase in customer loans	(8,178,373)	(15,294,665)	
Net (increase)/decrease in other operating assets	(12,699,493)	7,071,313	
Net increase in operating liabilities:			
Net increase in balances due to central bank	1,737,914	1,184,430	
Net increase in due to and placements from banks and			
other financial institutions	4,042,605	455,552	
Net increase in customer deposits	14,139,141	9,121,775	
Net increase in other operating liabilities	922,037	657,470	
Income tax paid	(468,430)	(421,727)	
Net cash generated from/(used in) operating activities	1,732,584	471,906	

# Statement of Cash Flows

(All amounts expressed in thousands of RMB unless otherwise stated)

	Year e	ended 31	December
Not	e	2022	2021
Cash flows from investing activities:			
Proceeds from disposal of property, plant and equipment, and other long-term assets		3,932	3,638
Purchase of property, plant and equipment, and other		3,932	3,030
long-term assets	(22	6,824)	(241,754)
Interest income arising from financial investment securities	•	2,834	1,645,699
Purchase of investment securities		0,530)	(24,816,739)
Proceeds from sale and redemption of financial investments		1,316	19,926,555
· · · · · · · · · · · · · · · · · · ·			
Net cash used in investing activities	6,62	0,728	(3,482,601)
Cash flows from financing activities:			
Proceeds from issuance of debt securities		0,000	21,320,000
Repayment of debt securities upon maturity	(17,09		(17,822,714)
Interest paid on debt securities		4,347)	(701,643)
Cash payments for distribution of dividends		6,449)	(95,199)
Repayment of principals and interests of lease liabilities	(3	1,222)	(28,342)
Net cash (used in)/generated from financing activities	(7.76	8,888)	2,672,102
	(1,10	0,000/	2,072,102
Impact of exchange rate fluctuation on cash and			
cash equivalents		3,788	(19,169)
Net increase/(decrease) in cash and cash equivalents	58	8,212	(357,762)
Cash and cash equivalents at the beginning of the year	5,23	2,603	5,590,365
Cash and cash equivalents at the end of the year 39	5,82	0,815	5,232,603
Net each flows from exercise estivities include:			
Net cash flows from operating activities include: Interest received	E 44	1 0 1 0	5 107 600
		1,848	5,127,688
Interest paid	(3,22	9,111)	(2,870,536)

# **NOTES TO THE FINANCIAL STATEMENTS**

(All amounts expressed in thousands of RMB unless otherwise stated)

### **1 GENERAL INFORMATION**

Luzhou Bank Co., Ltd. (the "Bank"), with the approval of the People's Bank of China, was established on 15 September 1997 as a joint-stock commercial bank under the name of "Luzhou City United Bank" in accordance with the Company Law of China. The Bank was jointly sponsored by Luzhou Finance Bureau, the shareholders of eight urban credit cooperatives, two rural credit cooperatives and other new corporate shareholders.

On 8 May 1998, the Sichuan Branch of the People's Bank of China approved the renaming of the Bank from "Luzhou City United Bank" to "Luzhou City Commercial Bank Co., Ltd.". On 4 June 2019, in accordance with the approval of the Sichuan Supervisory Bureau of China Banking and Insurance Regulatory Commission ("CBIRC") and the approval of Luzhou City Market Supervision and Administration Bureau, the Bank was formally renamed to "Luzhou Bank Co., Ltd.". The Bank was listed on the main board of Stock Exchange of Hong Kong on 17 December 2018. As at 31 December 2022, the total issued share capital of the Bank is RMB2,717,752,062 with a par value of RMB1 per share.

The main lines of business of the Bank include corporate banking, retail banking and financial markets operations.

These financial statements were authorised for issue by the Board of Directors of the Bank on 28 March 2023.

#### 2 SUMMARY OF SIGNIFICANT ACCOUNTING POLICIES

The principal accounting policies adopted in the preparation of these financial statements are set out below. These policies have been applied consistently, unless otherwise stated.

#### 2.1 Basis of preparation

The financial statements of the Bank have been prepared in accordance with International Financial Reporting Standards ("IFRSs") as issued by the International Accounting Standards Board (the "IASB") and disclosure requirements of the Rules Governing the Listing of Securities on the Stock Exchange of Hong Kong Limited and the Hong Kong Companies Ordinance (Cap.622).

The financial statements have been prepared under the historical cost convention, as modified by the revaluation of financial assets at fair value through profit or loss and financial assets at fair value through other comprehensive income which are carried at fair value.

The preparation of financial statements in conformity with IFRSs requires the use of certain critical accounting estimates. It also requires management to exercise its judgment in the process of applying the Bank's accounting policies. The areas involving a higher degree of judgment or complexity, or areas where assumptions and estimates are significant to the financial statements are disclosed in Note 4.

The Bank's structured entities (Note 35) are the Bank's only consolidated subsidiaries and are measured according to the accounting policies applicable to financial instruments, so there is no difference between the Bank's consolidated financial statements and its standalone financial statements.

(All amounts expressed in thousands of RMB unless otherwise stated)

#### 2 SUMMARY OF SIGNIFICANT ACCOUNTING POLICIES (Continued)

#### 2.1 Basis of preparation (Continued)

#### (a) The adoption of new and revised IFRS

The Bank has adopted the following new and amendments to the International Financial Reporting Standards ("IFRSs"):

Amendments to IAS 16

Amendments to IFRS 3 Amendments to IAS 37 Amendments to IFRS 1, IFRS 9, IFRS 16 and IAS 41 Property, Plant and Equipment: Proceeds before Intended Use Reference to the Conceptual Framework Onerous Contracts – Cost of Fulfilling a Contract Annual Improvements to IFRS Standards 2018-2020

#### Amendments to IAS 16

The amendment to IAS 16 Property, Plant and Equipment (PP&E) prohibits an entity from deducting from the cost of an item of PP&E any proceeds received from selling items produced while the entity is preparing the asset for its intended use. It also clarifies that an entity is "testing whether the asset is functioning properly" when it assesses technical and physical performance of the asset. The financial performance of the asset is not relevant to this assessment.

Entities must disclose separately the amounts of proceeds and costs relating to items produced that are not an output of the entity's ordinary activities.

#### Amendments to IFRS 3

The amendments to IFRS 3, "Business combinations", referred to the 2018 Conceptual Framework for Financial Reporting, in order to determine what constitutes an asset or a liability in a business combination. In addition, the amendments add a new exception in IFRS 3 for liabilities and contingent liabilities. The exception specifies that, for some types of liabilities and contingent liabilities, an entity applying IFRS 3 should instead refer to IAS 37, "Provisions, Contingent Liabilities and Contingent Assets", or IFRIC 21, "Levies", rather than the 2018 Conceptual Framework. The amendments also clarify that the acquirer should not recognise contingent assets, as defined in IAS 37, at the acquisition date.

(All amounts expressed in thousands of RMB unless otherwise stated)

# 2 SUMMARY OF SIGNIFICANT ACCOUNTING POLICIES (Continued)

#### 2.1 Basis of preparation (Continued)

#### (a) The adoption of new and revised IFRS (Continued)

#### Amendments to IAS 37

The amendment explains that the direct cost of fulfilling a contract comprises:

- the incremental costs of fulfilling that contract (for example, direct labour and materials); and
- an allocation of other costs that relate directly to fulfilling contracts (for example, an allocation of the depreciation charge for an item of PP&E used to fulfil the contract).

The amendment also clarifies that, before a separate provision for an onerous contract is established, an entity recognises any impairment loss that has occurred on assets used in fulfilling the contract, rather than on assets dedicated to that contract.

#### Amendments to IFRS 1, IFRS 9, IFRS 16 and IAS 41

The Annual Improvements to IFRSs 2018-2020 Cycle include a number of amendments to various IFRSs:

- HKFRS 9 Financial Instruments clarifies which fees should be included in the 10% test for derecognition of financial liabilities.
- HKFRS 16 Leases amendment of illustrative example 13 to remove the illustration of payments from the lessor relating to leasehold improvements, to remove any confusion about the treatment of lease incentives.
- HKFRS 1 First-time Adoption of International Financial Reporting Standards allows entities that have measured their assets and liabilities at carrying amounts recorded in their parent's books to also measure any cumulative translation differences using the amounts reported by the parent. This amendment will also apply to associates and joint ventures that have taken the same HKFRS 1 exemption.
- HKAS 41 Agriculture removal of the requirement for entities to exclude cash flows for taxation when measuring fair value under HKAS 41. This amendment is intended to align with the requirement in the standard to discount cash flows on a post-tax basis.

The adoption of these standards and amendments does not have a material effect on the Bank's financial statements.

(All amounts expressed in thousands of RMB unless otherwise stated)

# 2 SUMMARY OF SIGNIFICANT ACCOUNTING POLICIES (Continued)

2.1 Basis of preparation (Continued)

#### (b) New and revised IFRSs issued but not yet effective

		Effective for annual period commencing on or after
Amendments to IFRS 10 and IAS 28	Sale or Contribution of Assets between an Investor and its Associate or Joint Venture	The amendments were originally intended to be effective for annual periods beginning on or after 1 January 2016. The effective date has now been deferred/removed.
IFRS 17 and its amendments Amendments to IAS 8 Amendments to IAS 1 and IFRS Practice Statement 2 Amendments to IAS 12	Insurance Contracts Accounting Estimates Disclosure of Accounting Policies Deferred Tax related to Assets and Liabilities arising from a Single Transaction	1 January 2023 1 January 2023 1 January 2023 1 January 2023

The adoption of the above new standards and amendments issued but not yet effective is not expected to have a material effect on the Bank's operating results, financial position or other comprehensive income.

(All amounts expressed in thousands of RMB unless otherwise stated)

# 2 SUMMARY OF SIGNIFICANT ACCOUNTING POLICIES (Continued)

#### 2.2 Associates

Associates are entities over which the Bank has significant influence. Significant influence refers to the power to participate in the decision-making of the financial and operating policies of the invested enterprise, but cannot control or jointly control the formulation of these policies with other parties.

Investments in associates are accounted for using the equity method of the accounting and are initially recognized at cost. The carrying amount is increased or decreased to recognise the investor's share of the profit or loss of the investee after the date of acquisition.

The Bank assesses at each financial reporting date whether there is objective evidence that investments in associates are impaired. Impairment losses are recognized for the amounts by which the investments in associates' carrying amounts exceed its recoverable amounts. The recoverable amounts are the higher of investments in associates' fair value less costs to sell and value in use.

#### 2.3 Financial assets

#### Initial recognition and measurement

Financial assets and financial liabilities are recognized when the entity becomes a party to the contractual provisions of the instrument. Regular way purchases and sales of financial assets are recognized on trade-date. The trade-date refers to the date when the Bank undertakes to buy or sell financial assets.

At initial recognition, the Bank measures a financial asset or financial liability at its fair value plus or minus, in the case of a financial asset or financial liability not at fair value through profit or loss, transaction costs that are incremental and directly attributable to the acquisition or issue of the financial asset or financial liability, such as fees and commissions. Transaction costs of financial assets and financial liabilities carried at fair value through profit or loss are expensed in profit or loss. Immediately after initial recognition, an ECL is recognized for financial assets measured at amortised cost and investments in debt instruments measured at fair value through other comprehensive income ("FVOCI"), which results in an accounting loss being recognized in profit or loss when an asset is newly originated.

When the fair value of financial assets and liabilities differs from the transaction price on initial recognition, the entity recognises the difference as follows:

- (a) When the fair value is evidenced by a quoted price in an active market for an identical asset or liability (i.e. a Level 1 input) or based on a valuation technique that uses only data from observable markets, the difference is recognized as a gain or loss.
- (b) In all other cases, the difference is deferred and the timing of recognition of deferred profit or loss in day one is determined individually. It is either amortised over the life of the instrument, or deferred until the instrument's fair value can be determined using market observable inputs, or realised through settlement.

(All amounts expressed in thousands of RMB unless otherwise stated)

# 2 SUMMARY OF SIGNIFICANT ACCOUNTING POLICIES (Continued)

#### 2.3 Financial assets (Continued)

#### **Measurement methods**

#### Amortisation cost and effective interest rate

The amortised cost is the amount at which the financial asset or financial liability is measured at initial recognition minus the principal repayments, plus or minus the cumulative amortisation using the effective interest method of any difference between that initial amount and the maturity amount and, for financial assets, adjusted for any loss allowance.

The effective interest rate is the rate that exactly discounts estimated future cash payments or receipts through the expected life of the financial asset or financial liability to the gross carrying amount of a financial asset (i.e. its amortised cost before any impairment allowance) or to the amortised cost of a financial liability. The calculation does not consider ECL but includes transaction costs, premiums or discounts and fees paid or received that are integral to the effective interest rate. For purchased or originated credit-impaired ("POCI") financial assets – assets that are credit-impaired at initial recognition – the Bank calculates the credit-adjusted effective interest rate, which is calculated based on the amortised cost of the financial asset instead of its gross carrying amount and incorporates the impact of ECL in estimated future cash flows.

When the Bank revises the estimates of future cash flows, the carrying amount of the respective financial assets or financial liability is adjusted to reflect the new estimate cashflow discounted using the original effective interest rate. Any changes are recognized in profit or loss.

#### Interest income

Interest income is calculated by applying the effective interest rate to the gross carrying amount of financial assets, except for:

- (a) POCI financial assets, for which the original credit-adjusted effective interest rate is applied to the amortised cost of the financial asset.
- (b) Financial assets that are not "POCI" but have subsequently become credit-impaired (or "stage 3"), for which interest revenue is calculated by applying the effective interest rate to their amortised cost (i.e. net of the ECL allowance).

(All amounts expressed in thousands of RMB unless otherwise stated)

# 2 SUMMARY OF SIGNIFICANT ACCOUNTING POLICIES (Continued)

#### 2.3 Financial assets (Continued)

Measurement methods (Continued)

Interest income (Continued)

Classification and subsequent measurement

The Bank classifies its financial assets in the following measurement categories:

- Fair value through profit or loss (FVPL);
- Fair value through other comprehensive income (FVOCI); or
- Amortised cost.

The classification requirements for debt and equity instruments are described below:

#### **Debt instruments**

Debt instruments are those instruments that meet the definition of a financial liability from the issuer's perspective, such as loans and bonds.

Classification and subsequent measurement of debt instruments depend on:

- (i) the Bank's business model for managing the asset;
- (ii) the cash flow characteristics of the asset.

#### (i) Business model

The business model reflects how the Bank manages the assets in order to generate cash flows. That is, whether the Bank's objective is solely to collect the contractual cash flows from the assets or is to collect both the contractual cash flows and cash flows arising from the sale of assets. If neither of these is applicable (e.g. financial assets are held for trading purposes), then the financial assets are classified as part of "other" business model, and measured at FVTPL. Factors considered by the Bank in determining the business model for a group of assets include past experience on how the cash flows for these assets were collected, how the asset's performance is evaluated, how risks are assessed and managed and how managers are compensated.

(All amounts expressed in thousands of RMB unless otherwise stated)

### 2 SUMMARY OF SIGNIFICANT ACCOUNTING POLICIES (Continued)

2.3 Financial assets (Continued)

#### Debt instruments (Continued)

#### (ii) Solely Payments of Principal and Interest (the "SPPI" test)

Where the business model is to hold assets to collect contractual cash flows or to collect contractual cash flows and sell, the Bank assesses whether the financial instruments' cash flows represent Solely Payments of Principal and Interest ("SPPI"). In making this assessment, the Bank considers whether the contractual cash flows are consistent with a basic lending arrangement i.e. interest includes only consideration for the time value of money, credit risk, other basic lending risks and a profit margin that is consistent with a basic lending arrangement. Where the contractual terms introduce exposure to risk or volatility that are inconsistent with a basic lending arrangement, the related financial asset is classified and measured at fair value through profit or loss.

Financial assets with embedded derivatives are considered in their entirety when determining whether their cash flows are solely payment of principal and interest.

Based on these factors, the Bank classifies its debt instruments into one of the following three measurement categories:

**Amortised cost:** Assets that are held for collection of contractual cash flows where those cash flows represent solely payments of principal and interest, and that are not designated at FVPL, are measured at amortised cost. The carrying amount of these assets is adjusted by any ECL allowance recognized and the interest income from these financial assets is included in "Interest income" using the effective interest rate method.

**Fair value through other comprehensive income:** Financial assets that are held for collection of contractual cash flows and for selling the assets, where the assets' cash flows represent solely payments of principal and interest, and that are not designated at FVPL, are measured at fair value through other comprehensive income. Movements in the carrying amount are taken through OCI, except for the recognition of impairment gains or losses, interest revenue and foreign exchange gains and losses on the instrument's amortised cost which are recognized in profit or loss. When the financial asset is derecognised, the cumulative gain or loss previously recognized in OCI is reclassified from equity to profit or loss and recognized in "Interest income" using the effective interest rate method.

**Fair value through profit or loss:** Assets that do not meet the criteria for amortised cost or FVOCI are measured at fair value through profit or loss. A gain or loss on a debt investment that is subsequently measured at fair value through profit or loss and is not part of a hedging relationship is recognized in profit or loss and presented in the profit or loss statement, and reported it as "net transaction income" in the comprehensive income statement.

The Bank reclassifies debt investments when and only when its business model for managing those assets changes. The reclassification takes place from the start of the first reporting period following the change. Such changes are expected to be very infrequent and did not occur during the period.

(All amounts expressed in thousands of RMB unless otherwise stated)

# 2 SUMMARY OF SIGNIFICANT ACCOUNTING POLICIES (Continued)

#### 2.3 Financial assets (Continued)

#### **Equity instruments**

Equity instruments are instruments that meet the definition of equity from the issuer's perspective, that is, instruments that do not contain a contractual obligation to pay and that evidence a residual interest in the issuer's net assets. Examples of equity instruments include basic ordinary shares.

The Bank subsequently measures all equity investments at fair value through profit or loss, except where the Bank's management has elected, at initial recognition, to irrevocably designate an equity investment at fair value through other comprehensive income. The Bank's policy is to designate equity investments as FVOCI when those investments are held for purposes other than to generate investment returns. When this election is used, the gains and losses from the change in fair value are recognized in OCI and are not subsequently reclassified to profit or loss, including on disposal. Dividends, when representing a return on such investments, continue to be recognized in profit or loss when the Bank's right to receive payments is established.

Gains and losses on equity investments at FVPL are recognized as "net gains on trading activities" in the statement of comprehensive income.

#### Impairment of financial assets

On a forward-looking basis, the Bank assesses the expected credit losses ("ECLs") of debt instrument assets at amortised cost and FVOCI, exposures arising from credit related commitments and financial guarantees. The Bank confirms the relevant loss provisions on each reporting day. The measurement of expected credit losses reflects the following elements:

- The unbiased probability weighted amount determined by evaluating a range of possible outcomes;
- The time value of money; and
- Reasonable and supportable information that is available without undue cost or effort at the reporting date about past events, current conditions and forecasts of future economic conditions.

Regarding these judgment and estimates, please refer to note 3.1.4.

(All amounts expressed in thousands of RMB unless otherwise stated)

# 2 SUMMARY OF SIGNIFICANT ACCOUNTING POLICIES (Continued)

#### 2.3 Financial assets (Continued)

#### **Modification of loan contracts**

The Bank sometimes renegotiates or otherwise modifies the contracting of loans to customers resulting in the changes of cash flow. When this happens, the Bank assesses whether or not the new terms are substantially different to the original terms. The Bank does this by considering, among others, the following factors:

- If the borrower is in financial difficulty, whether the modification merely reduces the contractual cash flows to amounts the borrower is expected to be able to pay;
- Whether any substantial new terms are introduced, such as a profit sharing/equity-based return that substantially affects the risk profile of the loan;
- Significant extension of the loan term when the borrower is not in financial difficulty;
- Significant change in the interest rate;
- Change in the currency the loan is denominated in;
- Insertion of collateral, other security or credit enhancements that significantly affect the credit risk associated with the loan.

If the terms are substantially different, the Bank derecognises the original financial asset and recognises a "new" asset at fair value and recalculates a new effective interest rate for the asset. The date of renegotiation is consequently considered to be the date of initial recognition for impairment calculation purposes, including for the purpose of determining whether a significant increase in credit risk has occurred. However, the Bank also assesses whether the new financial asset recognized is deemed to be credit-impaired at initial recognition, especially in circumstances where the renegotiation was driven by the debtor being unable to make the originally agreed payments. Differences in the carrying amount are also recognized in profit or loss as a gain or loss on derecognition.

If the terms are not substantially different, the renegotiation or modification does not result in derecognition, and the Bank recalculates the gross carrying amount based on the revised cash flows of the financial asset and recognises a modification of gain or loss in profit or loss. The new gross carrying amount is recalculated by discounting the modified cash flows at the original effective interest rate (or credit-adjusted effective interest rate for purchased or originated credit-impaired financial assets).

(All amounts expressed in thousands of RMB unless otherwise stated)

# 2 SUMMARY OF SIGNIFICANT ACCOUNTING POLICIES (Continued)

#### 2.3 Financial assets (Continued)

#### Derecognition other than on a modification of contract

Financial assets, or a portion thereof, are derecognised when the contractual rights to receive the cash flows from the assets have expired, or when they have been transferred and either (i) the Bank transfers substantially all the risks and rewards of ownership, or (ii) the Bank neither transfers nor retains substantially all the risks and rewards of ownership and the Bank has not retained control.

The Bank enters into transactions where it retains the contractual rights to receive cash flows from assets but assumes a contractual obligation to pay those cash flows to other entities and transfers substantially all of the risks and rewards. These transactions are accounted for as "pass through" transfers that result in derecognition if the Bank:

- 1) Has no obligation to make payments unless it collects equivalent amounts from the assets;
- 2) Is prohibited from selling or pledging the assets; and
- 3) Has an obligation to remit any cash it collects from the assets without material delay.

Collateral (bills and bonds) furnished by the Bank under standard repurchase agreements and securities lending and borrowing transactions are not derecognised because the Bank retains substantially all the risks and rewards on the basis of the predetermined repurchase price, and the criteria for derecognition are therefore not met. For some securitized transactions in which the Bank retains subordinate rights, for the same reason, they do not meet the requirement of termination of confirmation.

When the contractual rights to receive the cash flows from the assets have been transferred, and the Bank neither transfers nor retains substantially all the risks and rewards of ownership, and the Bank has retained control of the transferred assets, the Bank applies continuing involvement approach. Under this approach, the Bank continues to recognise the transferred asset to the extent of its continuing involvement and recognise the associated liability, to reflect the rights and obligations retained by the Bank. The net carrying amount of the transferred asset and associated liability is: (a) the amortised cost of the rights and obligations retained by the Bank, if the transferred asset is measured at amortised cost; or (b) equal to the fair value of the rights and obligations retained by the Bank, if the transferred asset is measured at fair value.

(All amounts expressed in thousands of RMB unless otherwise stated)

#### 2 SUMMARY OF SIGNIFICANT ACCOUNTING POLICIES (Continued)

#### 2.4 Financial liabilities

#### **Classification and subsequent measurement**

In both the current and prior period, financial liabilities are classified as subsequently measured at amortised cost, except for:

- Financial liabilities at fair value through profit or loss: This classification is applied to derivatives, financial liabilities held for trading (e.g. short positions in the trading booking) and other financial liabilities designated as such at initial recognition. Gains or losses on financial liabilities designated at fair value through profit or loss are presented partially in other comprehensive income (the amount of change in the fair value of the financial liability that is attributable to changes in the credit risk of that liability) and partially profit or loss (the remaining amount of change in the fair value of the liability). This is unless such a presentation would create, or enlarge, an accounting mismatch, in which case the gains and losses attributable to changes in the credit risk of the liability are also presented in profit or loss;
- Financial liabilities arising from the transfer of financial assets which did not qualify for derecognition or when the continuing involvement approach applies. When the transfer of financial asset did not qualify for derecognition, a financial liability is recognized for the consideration received for the transfer. In subsequent periods, the Bank recognises any expense incurred on the financial liability. When continuing involvement approach applies, see note 2.3 "Derecognition other than on a modification of contract".
- Financial guarantee contracts.

#### Derecognition

Financial liabilities are derecognised when they are extinguished (i.e. when the obligation specified in the contract is discharged, cancelled or expires).

The exchange between the Bank and its original lenders of debt instruments with substantially different terms, as well as substantial modifications of the terms of existing financial liabilities, are accounted for as an extinguishment of the original financial liability and the recognition of a new financial liability. The terms are substantially different if the discounted present value of the cash flows under the new terms, including any fees paid net of any fees received and discounted using the original effective interest rate, is at least 10% different from the discounted present value of the remaining cash flows of the original financial liability. In addition, other qualitative factors, such as the currency that the instrument is denominated in, changes in the type of interest rate, new conversion features attached to the instrument and change in covenants for the borrower are also taken into consideration. If an exchange of contract or modification of terms is accounted for as an extinguishment and derecognition of relevant financial liability, any costs or fees incurred are recognized as part of the gain or loss on the extinguishment. If the exchange or modification is not accounted for as an extinguishment, any costs or fees incurred adjust the carrying amount of the liability and are amortised over the remaining term of the modified liability.

(All amounts expressed in thousands of RMB unless otherwise stated)

# 2 SUMMARY OF SIGNIFICANT ACCOUNTING POLICIES (Continued)

#### 2.4 Financial liabilities (Continued)

#### **Financial guarantee contracts**

According to the contract, the issuer of a financial guarantee contract must compensate the holder of the relevant loss when a specific debtor is unable to pay the debt. Financial guarantee contracts include loans to banks, financial institutions and other units, overdraft of accounts or guarantees provided by other banking businesses.

The financial guarantee contract is initially measured at fair value, followed by the following two items:

- the amount of expected credit loss calculated according to Note 3.1.4
- the premiums received at the initial confirmation excluding the income recognized according to IFRS 15

The Bank recorded the expected credit loss of loan financial guarantee contracts in provisions.

#### 2.5 Fee and commission income

For the performance obligation implemented at a certain point of time, the Bank recognises revenue when the customer obtains and consumes the economic benefits of the performance of the Bank. For the performance obligation implemented during a certain period, the Bank recognises the income according to the progress of the performance during the period.

#### 2.6 Dividend income

Dividends are recognized when the right to receive payment is established.

#### 2.7 Repurchase agreements and reverse repurchase agreements

Securities and bills sold subject to a repurchase agreements ("Repos") with banks and other financial institutions are retained in the financial statements as financial assets held for trading or investment securities, as the Bank still retains substantially all risk and rewards of the ownership of the underlying securities. The corresponding obilgation is included in "Due to and placements from banks and other financial institutions".

Securities and bills purchased under agreements to re-sell ("Reverse repos") are not recognized. The receivables are recorded as "Due from and placements with place banks and other financial institutions".

The difference between purchase and sale price is recognized as "Interest income" or "Interest expense" in the income statement over the life of the agreements using the effective interest method.

(All amounts expressed in thousands of RMB unless otherwise stated)

# 2 SUMMARY OF SIGNIFICANT ACCOUNTING POLICIES (Continued)

#### 2.8 Property, plant and equipment

The Bank's fixed assets mainly comprise buildings, motor vehicles, electronic equipment, and office equipment.

All property, plant and equipment are stated at historical cost less accumulated depreciation and impairment. Historical cost includes expenditure that is directly attributable to the acquisition of the items.

Subsequent costs are included in an asset's carrying amount, only when it is probable that future economic benefits associated with the item will flow to the Bank and the cost of the item can be measured reliably. All other repairs and maintenance costs are charged to income statement during the financial period in which they are incurred.

Depreciation is calculated on the straight-line method to write down the cost of such assets to their residual values over their estimated useful lives. The residual values and useful lives of assets are reviewed, and adjusted if appropriate, at each reporting date.

Property, plant and equipment are reviewed for impairment at each balance sheet date. Where the carrying amount of an asset is greater than its estimated recoverable amount, it is written down immediately to its recoverable amount. The recoverable amount is the higher of the asset's fair value less costs to sell and present value of expected future cash flows.

The estimated useful lives, depreciation rate and estimated residual value rate of buildings, motor vehicles, electronic equipment and office equipment are as follows:

Type of assets	Estimated useful lives	Estimated residual value rates	Depreciation rate
Buildings	20 years	5.00%	4.75%
Motor vehicles	5 years	5.00%	19.00%
Electronic equipment	3 years	5.00%	31.67%
Office equipment	5 years	5.00%	19.00%

Construction in progress consists of assets under construction or being installed and is stated at cost. Cost includes equipment cost, cost of construction, installation and other direct costs. Items classified as construction in progress are transferred to property, plant and equipment when such assets are ready for their intended use and begin to account for depreciation.

When a fixed asset is disposed or cannot generate economic benefits, it should be derecognised. Gains or losses caused by derecognition (disposal income minus its book value) are accounted for in profit or loss of the current period.

#### 2.9 Foreclosed assets

When the Bank's obligor uses foreclosed asset to compensate the principal and interest of loan, foreclosed asset is initially recognized and measured at fair value. When there is evidence indicating that the recoverable amount of the foreclosed assets is lower than the book value, the Bank will reduce the book value to the recoverable amount.

(All amounts expressed in thousands of RMB unless otherwise stated)

# 2 SUMMARY OF SIGNIFICANT ACCOUNTING POLICIES (Continued)

#### 2.10 Investment properties

Real estate held by the Bank for rental income and not used by the Bank is listed as investment properties. Investment properties include land, housing and buildings.

The Bank adopts the cost model for subsequent measurement of investment properties. The type of assets, estimated useful lives, estimated net residual value, depreciation rate (amortisation rate) and estimated residual value rate of investment properties are as follows:

Type of assets	Estimated useful lives	Estimated residual value rate	Depreciation rate
Buildings	20 years	5.00%	4.75%

Investment properties are reviewed for impairment at each balance sheet date. Where the carrying amount of an asset is greater than its estimated recoverable amount, it is written down immediately to its recoverable amount. The recoverable amount is the higher between the fair value minus the disposal cost and the present value of the expected future cash flow of the asset.

When an investment property is sold, transferred, retired or damaged, the Bank recognises the amount of any proceeds on disposal net of the carrying amount and related taxes in profit or loss for the period.

#### 2.11 Impairment of non-financial assets

At the end of the reporting period or whenever there is an indication that the non-financial assets are impaired, the Bank reviews the carrying amounts of its tangible assets with finite useful lives to determine whether there is any indication that those assets have suffered an impairment loss. If the recoverable amount of an asset is estimated to be less than its carrying amount, the carrying amount of the asset is reduced to its recoverable amount. An impairment loss is recognized in profit or loss immediately. The recoverable amount is the higher between the fair value minus the disposal cost and the present value of the expected future cash flow of the asset. Asset impairment loss is calculated and recognized on the basis of a single asset. If it is difficult to estimate the recoverable amount of a single asset, the recoverable amount of the asset group is determined according to the asset group to which the asset belongs. Asset group is the smallest asset portfolio that can generate cash inflow independently.

If, in a subsequent period, the amount of impairment loss of the non-financial asset except for goodwill decreases and the decrease can be linked objectively to an event occurring after the impairment was recognized, the previously recognized impairment loss is reversed through the profit or loss. A reversal of impairment loss is limited to the asset's carrying amount that would have been determined had no impairment loss been recognized in prior periods.

An impairment loss in respect of goodwill is not reversed.

(All amounts expressed in thousands of RMB unless otherwise stated)

# 2 SUMMARY OF SIGNIFICANT ACCOUNTING POLICIES (Continued)

#### 2.12 Leases

Lease means a contract in which the lessor transfers the right to use the assets to the lessee for consideration within a certain period of time.

#### (a) The Bank as lessee

The Bank recognises the right-of-use asset on the start date of the lease term and recognises the lease liability at the present value of the remaining lease payments. The lease payments include fixed payments and payments to be made when it is reasonably determined to exercise purchase option or terminate lease option.

The Bank's right-of-use assets include leased properties, venues, parking lots, advertising spaces, vehicles and equipment etc. The right-of-use asset is initially measured at cost, which includes the initial measurement of the lease liability, the lease payments already paid on or before the lease start date, the initial direct costs etc., and deducts any lease incentives received. The leased asset is depreciated on a straight-line basis over its remaining useful life if the Bank could reasonably determine to obtain the ownership at the expiration of the lease term; if it is unsure whether the ownership of the leased asset can be obtained at the expiration of the lease term, the right-of-use asset is depreciated over the shorter of its remaining useful life and the lease term on a straight-line basis. When the recoverable value is lower than the book value of the right-of-use asset, the Bank reduces the book value to the recoverable value.

For short-term leases with a lease term shorter than 12 months and leases of asset with low value when it is new, the Bank recognises relevant rental expenses on a straight-line basis in profit or loss or in the related asset costs in each lease period rather than recognising the right-of-use assets or lease liabilities.

#### (b) The Bank as lessor

Finance lease is a lease that in substance transfers almost all risks and rewards related to the ownership of the leased asset. Other leases are operating leases. The Bank has no finance leases.

#### **Operating Lease**

When the Bank leases out its own buildings and properties, equipment and transportation vehicles, the rental income arising from operating leases is recognized on a straight-line basis over the lease term.

#### 2.13 Cash and cash equivalents

For the purposes of the cash flow statement, cash and cash equivalents comprise balances with less than three months' maturity from the date of acquisition including: cash, unrestricted balances with central bank and amounts due from banks and other financial institutions.

(All amounts expressed in thousands of RMB unless otherwise stated)

# 2 SUMMARY OF SIGNIFICANT ACCOUNTING POLICIES (Continued)

### 2.14 Foreign currency translation

Foreign currency transactions are translated into the recording currency using the exchange rates prevailing at the dates of the transactions or valuation.

Monetary assets and liabilities are translated into the recording currency using the exchange rates prevailing at the dates of the transactions or valuation. The exchange differences arising from the special borrowings borrowed for the acquisition and construction of assets eligible for the capitalization of borrowing costs shall be capitalized during the capitalization period; other exchange differences shall be directly recognized in profit and loss. Non-monetary assets and liabilities measured at historical cost shall be translated into the recording currency using the exchange rates prevailing at the dates of the transactions or valuation. The impact of exchange rate changes shall be separately presented in the cash flow statement.

#### 2.15 Provisions

Provisions are recognized when the Bank has a present legal or constructive obligation as a result of past events, it is probable that an outflow of resources embodying economic benefits will be required to settle the obligation, and a reliable estimate of the amount of the obligation can be made.

Provisions are measured at the present value of the expenditures expected to be required to settle the obligation using a pre-tax rate that reflects current market assessments of the risks specific to the obligation, the uncertainties and the time value of money.

#### 2.16 Current and deferred income taxes

The tax expense for the period comprises current and deferred income tax. Tax expense is recognized in profit or loss, except to the extent that it relates to items recognized in other comprehensive income or directly in equity. In this case, the tax is recognized in other comprehensive income or equity.

The current income tax charge is calculated on the basis of the tax laws enacted or substantively enacted at the reporting date in the countries where the Bank operates and generates taxable income. Management periodically evaluates positions taken in tax returns with respect to situations in which applicable tax regulation is subject to interpretation. It establishes provisions where appropriate on the basis of amounts expected to be paid to the tax authorities.

Deferred income tax is recognized, using the liability method, on temporary differences arising between the tax bases of assets and liabilities and their carrying amounts in the financial statements. As at the financial statements date, deferred tax assets and deferred tax liabilities are measured at the tax rates that are expected to apply to the period when the related deferred income tax asset is realised or the deferred income tax liability is settled pursuant to tax laws.

The temporary differences primarily arise from expected credit loss allowance for customer loans, expected credit loss allowance for financial investments, and unrealized gain/loss of financial investments – fair value through profit or loss and financial investments – fair value through other comprehensive income.

Deferred income tax assets are recognized only to the extent that it is probable that future taxable profit will be available against which the temporary differences and unused tax losses can be utilised. Deferred income tax liabilities are the amounts of income tax payable in respect of taxable temporary differences, which are measured at the amount expected to be paid to the tax authorities in the future.

(All amounts expressed in thousands of RMB unless otherwise stated)

# 2 SUMMARY OF SIGNIFICANT ACCOUNTING POLICIES (Continued)

#### 2.16 Current and deferred income taxes (Continued)

Deferred income tax assets and liabilities are offset when there is a legally enforceable right to offset current tax assets against current tax liabilities and when the deferred income taxes assets and liabilities relate to income taxes levied by the same taxation authority on either the taxable entity or different taxable entities where there is an intention to settle the balances on a net basis.

#### 2.17 Share capital

Share capital comprises ordinary shares issued.

#### 2.18 Dividend

Dividends on ordinary shares are recognized in the period in which they are declared and approved by the Bank's shareholders.

#### 2.19 Government subsidies

Government subsidies are recognized when they are able to meet the conditions attached to government grants and can be received. In connection with assets related government subsidies, the Bank recognized its initial value as deferred income at fair value and allocated it equally to the relevant assets during its useful life. The government subsidy used to compensate the relevant expenses of the Bank shall be included in the current profits and losses during the period of confirming the relevant expenses.

#### 2.20 Employee benefits

Employee benefits refer to the rewards that the Bank offers to its employees for the services they provided or the compensation that is given to dissolve their labour relations. During the accounting period of employees providing services, the Bank will recognise the salary as liabilities and increase the cost of capital or period cost.

#### (a) Basic Pension Insurance

According to the relevant laws and regulations of China, the employees of the Bank have joined the basic social endowment insurance organized by the local labour and social security departments. The Bank has paid the endowment premium to the local social endowment insurance agencies according to the base and proportion in the local requirements for social basic endowment insurance. The social basic endowment insurance mentioned above is accrued to the profit and loss of the current period according to the principle of accrual basis. The labour and social security bureaus will pay the basic social pension benefits to those retired employees.

#### (b) Enterprise Annuity

Since 2016, apart from the basic social pension insurance, the employees of the Bank have also voluntarily participated in the enterprise annuity plan established by the Bank in accordance with the relevant national policies in relation to the enterprise annuity system. The Bank contributes a certain portion of the employees' gross salaries of the previous year to the annuity plan. Expenses with respect to the contribution borne by the Bank are recognized in current profit or loss. The contributions the Bank contributes to the enterprise annuity plan are recognized as expenses when incurred, and will not be deducted by forfeited contributions of employees who left the plan before the contributions are fully attributed.

(All amounts expressed in thousands of RMB unless otherwise stated)

# 2 SUMMARY OF SIGNIFICANT ACCOUNTING POLICIES (Continued)

#### 2.21 Contingent liability

A contingent liability is a possible obligation that arises from past events and whose existence will only be confirmed by the occurrence or non-occurrence of one or more uncertain future events not wholly within the control of the Bank. It can also be a present obligation arising from past events that is not recognized because it is not probable that an outflow of economic resources will be required or the amount of obligation cannot be measured reliably.

A contingent liability is not recognized but is disclosed in the notes to the financial statements. When a change in the probability of an outflow occurs so that outflow is probable and the amount can be reliably measured, it will then be recognized as a provision.

#### 2.22 Trusteeship

Financial information does not include the assets generated when the Bank acts as trustee (e.g. agent, trustee, manager or agent), together with the commitment to return such assets to customers.

The Bank grants entrusted loans on behalf of third-party lenders. The Bank (acting as an agent) grants loans to borrowers at the direction of third-party lenders who provide funds for such loans. The Bank has contracted with such third-party lenders to manage such loans and receipts on their behalf. Third-party lenders determine the lending requirements of entrusted loans and all their terms, including their purpose, amount, interest rate and repayment period. The Bank collects commissions on entrusted loan business (prorated confirmation during service delivery). The risk of loan loss shall be borne by the third party lenders.

#### 2.23 Segment reporting

Operating segments are reported in a manner consistent with the internal reporting provided to the chief operating decision-maker. The chief operating decision-maker is the person or group that allocates resources to and assesses the performance of the operating segments of an entity. The Bank has determined the senior management team represented by the governor as its chief operating decision maker.

An operating segment is a component of the Bank with all of the following conditions are satisfied: (1) that component can earn revenues and incur expenses from ordinary activities; (2) the component's operating results are regularly reviewed by the chief operating decision maker to make decisions about resources to be allocated to the segment and assess its performance, and (3) discrete financial statements for the component is available to the Bank. If two or more operating segments have similar economic characteristics, and certain conditions are satisfied, they may be aggregated into a single operating segment.

Intra-segment revenue and costs are eliminated. Income and expenses directly associated with each segment are included in determining segment performance.

The classification of reporting segments are based on the operating segments, and the assets and expenses shared by all the segments are allocated according to their scales.

The Bank has the following segments: Corporate Banking, Retail Banking, Financial Markets and Others.

(All amounts expressed in thousands of RMB unless otherwise stated)

### **3 FINANCIAL RISK MANAGEMENT**

#### Overview

The Bank's activities are exposed to a variety of financial risks, primarily including credit risk, market risk (including currency risk, interest risk and other price risk), and liquidity risk. The financial risk management involves analysis, evaluation, acceptance and management of different degrees of risks or combination of them. Taking risks is the core characteristic of the financial business, and facing risks will be inevitable when doing such business. The Bank's aim is therefore to achieve an appropriate balance between risk and return and minimise potential adverse effects on the Bank's financial performance.

The Bank's risk management policies are designed to identify and analyse these risks, to set appropriate risk limits and controls, to monitor the risks and to control the limits with reliable and constantly updated systems. The Bank regularly reviews its risk management policies and systems to reflect changes in markets, products and emerging best practice.

The Board of Directors is the highest authority for the Bank's overall risk management, responsible for final risk management, reviewing and approving risk management strategies and measures, supervising risk management and internal control systems, and evaluating overall risks based on monitoring information and risk reports from senior management. Senior management is responsible for overseeing the Bank's overall risk management, including the formulation and implementation of risk management policies and procedures, covering credit risk, interest rate risk, liquidity risk and foreign exchange risk. The risk management committee is in charge of the Bank's overall risk management structure, policies and tools, and monitors the risk management. The assets and liabilities management department is primarily in charge of the Bank's liquidity risk and interest rate risk.

#### 3.1 Credit risk

The Bank is exposed to credit risk, which is the risk that a customer or counterparty will be unable to or unwilling to meet its obligations under a contract. Changes in the economy or those in credit quality of a particular industry segment or concentration in the Bank's portfolio, could result in losses that are different from those provided for at the balance sheet date. Credit risk increases when the counterparties are in the similar geographical or industry segments. Credit exposures arise principally from customer loans, debt securities and due from banks and other financial institutions. There are also credit risk exposures in off-balance sheet financial arrangements such as loan commitments, guarantees, acceptances and letters of credit.

Exposure to credit risk is managed through regular analysis of the ability of borrowers to meet interest and principal repayment obligations and by changing these lending limits where appropriate. Exposure to credit risk is also managed in part by obtaining collateral and corporate and personal guarantees.

(All amounts expressed in thousands of RMB unless otherwise stated)

# 3 FINANCIAL RISK MANAGEMENT (Continued)

#### 3.1 Credit risk (Continued)

#### 3.1.1 Credit risk measurement

#### (a) Credit business

The Bank measures and manages the quality of its credit assets in accordance with the CBIRC's Guidelines of Risk Classification of Loans and Guidelines of Risk Classification of Micro Enterprises loans (Trial Implementation). The classification of loans is based on the borrowers' repayment ability, payment history, willing of repayment, guarantee of loans, legal responsibility and loan administration. The Guidelines of Risk Classification of Loans require financial institutions to classify their credit assets into five categories, namely pass, special mention, substandard, doubtful and loss, of which the last three categories are non-performing loans. For personal loans, the number of overdue days is also an important indicator for loan classification.

The core definitions of credit asset classifications in "Loan Risk Classifications Guiding Principles" are as follows:

Pass: The borrower can fulfil the contracts, and there is insufficient reason to suspect that the principal and interest of loans cannot be repaid in full on time.

Special mention: The borrower has the ability to make current payments, but there may be some potential issues that could have adverse impact on the future payments.

Substandard: The borrower's repayment ability has been impaired and their normal income cannot repay the loan principal plus interest in full. Even with execution of guarantee, there may be certain level of loss.

Doubtful: The borrower cannot repay the principal plus the interest in full. Even with the execution of guarantee, there will be a significant loss.

Loss: After taking consideration of all possible recovery actions or all necessary legal proceedings, the future outcome of recovery is likely to be little or nil.

Risk Management Department coordinates the classification of loans. The classification of loans is performed by the principle of regular comprehensive classification and timely adjustment. The responsible departments perform initial classification, after which Credit Management Department, Key Customers Business Department, Chengdu Branch and Huirongtong Small Micro Loan Center perform initial review on the classifications proposed by respective departments. Risk Management Department summarises the classification information reviewed by the related departments, conducts secondary review and reports the classification results and all relevant information to risk management committee for final approval. The classification of loans is monitored and adjusted through related credit management system.

(All amounts expressed in thousands of RMB unless otherwise stated)

# 3 FINANCIAL RISK MANAGEMENT (Continued)

3.1 Credit risk (Continued)

#### 3.1.1 Credit risk measurement (Continued)

(b) Financial market business

For treasury business (including debt investments), the Bank chooses banks and other financial institutions prudently, balances the credit risk and return rate of investments, makes reference to internal and external credit rating information, and uses an appropriate credit limit management system to review and adjust credit lines, aiming to manage the credit risk exposed to the treasury business.

For debt securities investments, unified credit authorisation management is responsible for managing the credit risk exposed to debt securities investments. The investment in those debts and bills is to own exposures with better credit quality while maintaining readily available liquidity resource. The Bank performs unified credit review and approval and exposure management to the bond issuers invested. The Bank regards the external credit ratings of the bonds invested as a necessary content of bond credit risk management to enhance the credit risk control.

Debt investments other than debt securities include investments in fund trust schemes, asset management plans and wealth management products set up by banking financial institutions. The Bank implements a rating system for accepting banks, trust companies, securities companies and fund companies, sets credit limits for ultimate borrowers of trust plans, ultimate borrowers of targeted asset management plans, and issuers of inter-bank wealth management products, and carries out follow-up risk management on a regular basis.

The Bank manages the credit quality of due from, placements with and loans to banks and other financial institutions considering the size, financial position and the external credit rating of the banks and financial institutions. The head office monitors and reviews the credit risk of loans to banks and other financial institutions by counterparties periodically and manages them with limit exposures.

(All amounts expressed in thousands of RMB unless otherwise stated)

# 3 FINANCIAL RISK MANAGEMENT (Continued)

#### 3.1 Credit risk (Continued)

#### 3.1.2 Risk limit control and mitigation policies

#### (a) Credit business

The Bank takes the same credit risk management control procedure for on and off-balance sheet risk exposures. The risk control procedure of the Bank's credit risk includes the following: credit policy stipulating, pre-credit investigation, risk assessment, collateral assessment, examination and approval of credit loans, draw-down, post-loan management, management on non-performing loans, due-diligence on non-performing loans.

The Bank has established a mechanism of risk warning for credit business, mainly including single customer credit risk and systematic risk. Unified credit authorisation management is implemented for key customers. Once the maximum exposure of a single customer is determined, the customer's exposure limit should not exceed its credit limit in the Bank at any time before it obtains new credit limit.

The Bank takes action to strengthen controls over credit risk in relation to group customer and related party customer. The Bank places limits in relation to key group customers to control credit risk. The committee of related party transactions is set up under the Board to manage controls on related party transaction.

The Bank employs a range of policies and practices to mitigate credit risk. The most traditional of these is taking collateral, which is common practice.

Except for few customers with excellent quality, the Bank requires the borrowers to provide credit enhancements for loans. The type of credit enhancements mainly include collateral, pledge and guarantee. The detailed collateral type and amount is determined by credit risk of counterparty or customers.

The Bank employs a range of asset valuation companies to value the collaterals. The Bank generally accepts assets with clear values as collaterals, such as deposit receipt and real estate.

#### (b) Financial market business

The Bank manages financial market business with hierarchical authorisation from department heads to the president for different business types such as purchase, distribution, trade and repurchase of debt securities.

The Bank conducts necessary assessments on the risk status and loss of trading investment bonds. The Bank sets stop-loss point based on analysis of trend of macroeconomic situation and monetary policy. The Bank places limits for inter-bank borrowing and lending. The Bank manages the credit risk exposures of inter-bank borrowing and lending strictly within the limit of regulation and credit authorisation. The Bank conducts approvals strictly on a case-by-case basis within the authorized limit.

The debt securities traders, as timely monitors of changes in market interest rates, regularly review and monitor the changes of market interest and report the market value of debt securities to Risk Management Department. If there is any volatility of interest rate in the market or any significant credit risk encountered to debtors, the business department responsible for security investment will arrange Risk Management Department of head office to conclude an emergency plan. The debt trader will react according to the plan.

(All amounts expressed in thousands of RMB unless otherwise stated)

# 3 FINANCIAL RISK MANAGEMENT (Continued)

#### 3.1 Credit risk (Continued)

#### 3.1.3 Collateral and guarantee

The Bank has a range of policies and practices intended to mitigate credit risk. The most useful practice is to accept collaterals. The Bank implements guidelines on the acceptability of specific classes of collateral. The maximum loan-to-value ratio is determined by the credit approval department. The follow-up management of the collateral is carried out by the related business management department. The principal types of collateral for corporate loans and personal loans are as follows:

Type of Collateral	Maximum Ioan-to-value ratio
Collaterals	
Residential and commercial properties	60%
Land use rights for commercial, residential and comprehensive use	50%
Land use rights for industrial use	40%
Plants, workshops and factories or office and warehouse in non-urban area	40%
Forestry, trees and woodland usage rights	40%
Construction in progress	50%
Pledges	
Security deposits and certificates of deposit	
(including electronic certificates of deposits) issued by the Bank	100%
Certificates of deposit issued by other banks	90%
Treasury bonds, bank cheques and bank acceptance bills	90%
Commercial acceptance bills	80%
Debt securities issued by corporations with rating of AA or above	50%
Shares and equities	50%
Warehouse receipts and bills of lading	50%
Receivables	50%

Mortgage loans to retail customers are generally collateralised by residential properties. Other loans are collateralised according to the nature of the loan.

For loans guaranteed by a third-party guarantor, the Bank will assess the financial condition, credit history and ability to meet obligations of the guarantor.

Collateral held as security for financial assets other than customer loans is determined by the nature of the instrument. Debt securities, treasury and other eligible bills are generally unsecured, with the exception of certain asset-backed securities and similar instruments, which are secured by portfolios of financial instruments.

Collateral is also held as part of reverse repurchase agreements. Details of collateral accepted and which the Bank is obligated to return are disclosed in Note 37.

(All amounts expressed in thousands of RMB unless otherwise stated)

# 3 FINANCIAL RISK MANAGEMENT (Continued)

#### 3.1 Credit risk (Continued)

#### 3.1.4 Measurement of expected credit losses

Expected credit losses is a weighted average of credit losses on financial instruments weighted at the risk of default. Credit loss is the difference between all contractual cash flows that are due to the Group in accordance with the contract and all cash flows expected to be received by the Bank discounted at the original effective interest rate, i.e. the present value of all cash shortfalls. In accordance with IFRS 9, the Bank classified the financial instruments into three stages. Stage 1 includes performing financial instruments that are "not credit-impaired on initial recognition". The Bank needs to measure ECLs over the next 12 months. If the remaining maturity is less than 12 months, the Bank only needs to measure ECLs for the remaining maturity. Stage 2 includes financial instruments that have had significant increase in credit risk since initial recognition. Stage 3 includes credit-impaired financial assets. Lifetime ECLs are recognized for those financial instruments in stage 2 and stage 3.

The Bank accounts for and recognises ECL allowance on financial assets measured at amortised cost, financial assets measured at fair value through other comprehensive income, loan commitments made by the Bank other than financial liabilities measured at fair value through profit or loss, and financial guarantee contracts not measured at fair value through profit or loss.

#### Risk grouping

The Bank classifies risk groupings by considering different business natures and customer types, industry distributions of the Bank's assets, changes in the industry non-performing ratios and types of retail business products through available historical, current and forward-looking information.

#### 3-stage classification

According to IFRS 9, 3-stage classification criteria need to be clearly specified. Financial instruments that are "not credit-impaired on initial recognition" are classified in stage 1 and the 12-month ECL is calculated. If "a significant increase in credit risk" is identified, the financial instrument will be moved to stage 2 and the lifetime ECL is calculated. If the financial instrument is credit-impaired, the financial instrument will be moved to stage 3. The detailed classification criteria have been set up, taking into consideration the overdue days, etc.

The stages are transferable. For example, when the credit risk of financial instruments classified in stage 1 significantly increases, they will be transferred to stage 2.

(All amounts expressed in thousands of RMB unless otherwise stated)

# 3 FINANCIAL RISK MANAGEMENT (Continued)

#### 3.1 Credit risk (Continued)

#### 3.1.4 Measurement of expected credit losses (Continued)

3-stage classification (Continued)

(1) Financial assets with significant increase in credit risk

When triggering one or more of the following quantitative or qualitative criteria, the Bank determines that the credit risk of financial instruments has increased significantly.

Quantitative criteria

- The principal or interest of the contract is overdue for more than 30 days, but less than 90 days.
- The five-category classification is "special mention".
- The debtor's external credit rating (facility rating or obligor rating) has been downgraded to BBB or below.
- The debtor's debt has been extended.

Qualitative criteria

- Changes in the economic, technological or legal environment in which the debtor is operating at the present time or in the near future, thereby having negative impacts on the debtor's repayment ability.
- Other circumstances of significant increase in credit risk. For example, appearance of other risk alarm indicators which reflect growing potential risk and financial assets which could cause losses to the Bank.

(All amounts expressed in thousands of RMB unless otherwise stated)

# 3 FINANCIAL RISK MANAGEMENT (Continued)

#### 3.1 Credit risk (Continued)

#### 3.1.4 Measurement of expected credit losses (Continued)

3-stage classification (Continued)

(2) Definition of default and loss incurred

When a financial instrument meets one or more of the following conditions, the Bank considers the financial asset as being defaulted. The same set of criteria is also applicable to the definition of loss incurred.

Quantitative criteria

- The principal or interest of the contract is overdue for more than 90 days.
- The five-category classifications are "substandard", "doubtful" or "loss".
- The debtor's external credit rating (facility rating or obligor rating) has been downgraded to C or below.

#### Qualitative criteria

- The debtor is likely to go bankrupt or carry out other financial restructuring.
- The issuer of financial instruments held by the Bank has serious financial difficulties.
- The Bank has made concessions to the debtor in financial difficulty for economic or legal reasons.
- The market of related financial instruments is deserted due to the debtor's financial difficulty.
- It is becoming probable that the debtor will go bankrupt.

The above criteria apply to all financial instruments of the Bank. The definition of default is consistently applied to the calculation of the Bank's ECL, including the probability of default (PD), exposure at default (EAD), and loss given default (LGD).

Financial assets can be migrated between stages. However, restrictions are set for upstage migration of corporate banking business. Credit exposures in stage 3 should only be migrated to stage 2 if the debtor has met the repayment schedule for at least six months and is expected to demonstrate such payment behaviour in the future. Stage 3 credit exposures should not be migrated directly to stage 1.

(All amounts expressed in thousands of RMB unless otherwise stated)

### 3 FINANCIAL RISK MANAGEMENT (Continued)

#### 3.1 Credit risk (Continued)

#### 3.1.4 Measurement of expected credit losses (Continued)

3-stage classification (Continued)

*(3) Measurement of expected credit loss: explanation of parameters, assumptions and estimation techniques* 

Depending on whether there is a significant increase in credit risk and whether the assets have been impaired, the Bank will measure the ECL for different assets for 12 months or the entire life of the asset. ECL is the product of PD, EAD and LGD after term adjustment and discount. Related definitions are as follows.

Probability of default (PD) refers to the probability that the debtor will not be able to fulfil his obligations in the next 12 months or throughout the remaining maturity. The Bank builds the migration matrix based on historical data to calculate the 12-month probability of default, and derives the lifetime default probability from the 12-month probability of default through the Markov chain model.

Loss given default (LGD) is the percentage of risk exposure loss at the time of default. The LGD varies depending on the type of counterparty and the availability of collateral or other credit support.

Exposure at default (EAD) refers to the amount that the Bank should pay when the default occurs in the next 12 months or throughout the remaining maturity. The Bank's EAD is determined by the expected repayment arrangements, and varies for different types of products. For repayments by installments and one-time repayments, the Bank determines the EAD according to the repayment plan stipulated in the contract.

The Bank determines the ECL by forecasting the PD, LGD and EAD of every single debt. The Bank multiplies the three items. This approach can effectively calculate the ECLs for future periods, then discount the results of each period to the report date and add up. The discount rate used in the ECL calculation is the effective interest rate or its approximate value.

(All amounts expressed in thousands of RMB unless otherwise stated)

### 3 FINANCIAL RISK MANAGEMENT (Continued)

3.1 Credit risk (Continued)

#### 3.1.4 Measurement of expected credit losses (Continued)

3-stage classification (Continued)

(4) Establishment of impairment model

The Bank has established macro-economic forecast model, with reference to external economic forecasts. The Bank conducts forecasts regularly and establishes three possible economic scenarios: optimistic, basic and pessimistic. Basic scenario is defined as the most probable situation, which sets the benchmark for other scenarios. Optimistic and pessimistic scenarios are possible scenarios which are better and worse than basic scenario respectively.

The impairment model is established using a top-down approach. The Bank has developed several corporate, retail and inter-bank impairment models, including regression models for different macro-economic indicators such as gross domestic product(GDP), consumer price index (CPI), Investment in fixed assets, and uses MERTON formula and historical default information to make "forward-looking" adjustments to PD which ensures the provision calculation is "forward-looking".

For asset portfolios that impairment model cannot be established, for example, when customers' default rate is extremely low or assets without an appropriate internal rating method, the Bank mainly uses estimates derived from external rating or expected loss rate of similar portfolios.

(All amounts expressed in thousands of RMB unless otherwise stated)

### 3 FINANCIAL RISK MANAGEMENT (Continued)

3.1 Credit risk (Continued)

#### 3.1.4 Measurement of expected credit losses (Continued)

3-stage classification (Continued)

#### (4) Establishment of impairment model (Continued)

(a) Forwarding-looking information included in ECL model

ECL calculation involves forward-looking information. The Bank identifies the key economic indicators affecting the credit risk and ECL of each asset portfolio, through historical data analysis.

These economic indicators and their impact on PD differ for different financial instruments, which involve expert judgments. The Bank annually makes forecasts on these economic indicators ("basic economic scenarios") and provides the best economic forecasts for the next two years. The Bank believes that the economic indicators from two years later to the end of the maturity of financial instruments tend to maintain average or average growth, and thus uses the mean regression method. The impact of these economic variables on the PD has been determined by performing MERTON model analysis to understand the impact of historical changes on PD, EAD and LGD.

The Bank reviews the key parameters and assumptions used in the ECL calculation annually, taking into account external economic developments, industry changes and regional risks, and makes necessary updates and adjustments.

The Bank sets other possible scenarios and scenario weightings according to external data. Based on the analysis for each major portfolio and the number of scenarios, the Bank keeps their non-linear characteristics. The Bank reassesses the number and characteristics of scenarios annually. On 31 December 2022, the Bank's three scenarios (basic, optimistic and pessimistic) can properly reflect the non-linear characteristics of each portfolio. The Bank determines scenario weightings through statistical analysis and expert credit judgment, and also considers the possible range of outcomes represented by scenarios. The Bank recognises the 12-month or lifetime ECL for financial instruments in stage 1, 2, and 3. The Bank measures the weighted-average ECL allowance for 12-month (stage 1) and weighted-average ECL for life time (stage 2 and stage 3), which is calculated by multiplying the ECL under each scenario by their weightings respectively, rather than by weighting the parameters. On 31 December 2022, the weightings allocated to each economic scenario were 60% basic, 10% optimism and 30% pessimism (31 December 2021: the weightings allocated to each economic scenario were 60% basic, 10% optimism and 30% pessimism).

(All amounts expressed in thousands of RMB unless otherwise stated)

### 3 FINANCIAL RISK MANAGEMENT (Continued)

#### 3.1 Credit risk (Continued)

#### 3.1.4 Measurement of expected credit losses (Continued)

3-stage classification (Continued)

#### (4) Establishment of impairment model (Continued)

#### (b) Hypothesis on Economic Indicators

Similar to other economic predictions, there is high inherent uncertainty in the prediction and estimation of probability. Therefore, the actual results may turn out to be significantly different from the prediction. The Bank believes that these predictions reflect the best estimation of possible outcomes, and the chosen scenarios can represent possible scenarios appropriately.

As at 31 December 2022, the Bank has assessed and forecasted the key macroeconomic indicators for 2023 are as follows:

Indicator	Applicable range for respective future periods
Growth Rate of GDP	4.7%-6.2%
Growth Rate of CPI	4.7%-0.2%
Growth Rate of Investment in fixed assets	3.4%-8.8%

#### (c) Sensitivity Analysis

ECLs are sensitive to the parameters used in the model, the forward-looking macroeconomic variables, the weighted probabilities of three scenarios, and other factors considered in the application of expert judgment. Changes in these input parameters, assumptions, models and judgments will have an impact on the determination of significant increase in credit risk and the measurement of ECL.

The Bank conducts sensitivity analysis on the core economic indicators used in forward-looking measurement. As at 31 December 2022, when the predicted value of the core economic indicators in the main scenarios increase or decrease by 10%, the respective decrease or increase in loan loss allowance will not exceed 5%.

(All amounts expressed in thousands of RMB unless otherwise stated)

### 3 FINANCIAL RISK MANAGEMENT (Continued)

#### 3.1 Credit risk (Continued)

#### 3.1.5 Maximum exposure to credit risk before collateral held or other credit enhancements:

*(a) Maximum exposure to credit risk – Financial instruments subject to impairment* 

The following table contains an analysis of the credit risk exposure of financial instruments for which an ECL allowance is recognized. The carrying amount of financial assets below also represents the Bank's maximum exposure to credit risk on these assets.

		As at 31 December 2022						
	Stage 1	Stage 2	Stage 3	Total				
Assets								
Balances with central bank	11,115,212	-	-	11,115,212				
Due from and placements with banks and								
other financial institutions	5,738,581	-	-	5,738,581				
Customer loans	76,761,958	2,699,560	537,877	79,999,395				
Financial investments – credit related								
financial assets	2,252,217	-	391,047	2,643,264				
Financial investments – fair value through			,	, ,				
other comprehensive income	9,308,440	_	31,360	9,339,800				
Financial investments – amortised cost	13,519,258	1,767,871	50,571	15,337,700				
Other financial assets	314,893	-	-	314,893				
Total	119,010,559	4,467,431	1,010,855	124,488,845				
				-				
Off balance sheet guarantees								
and commitments	795,404	-	-	795,404				

(All amounts expressed in thousands of RMB unless otherwise stated)

### 3 FINANCIAL RISK MANAGEMENT (Continued)

#### 3.1 Credit risk (Continued)

- 3.1.5 Maximum exposure to credit risk before collateral held or other credit enhancements: (Continued)
- (a) Maximum exposure to credit risk Financial instruments subject to impairment (Continued)

	As at 31 December 2021					
	Stage 1	Stage 2	Stage 3	Total		
Assets						
Balances with central bank	10,359,361	-	-	10,359,361		
Due from and placements with banks and						
other financial institutions	7,452,012	-	-	7,452,012		
Customer loans	70,097,240	1,764,103	374,849	72,236,192		
inancial investments – credit related						
financial assets	2,544,050	546,969	-	3,091,019		
inancial investments – fair value through						
other comprehensive income	12,800,333	34,582	-	12,834,915		
inancial investments - amortised cost	15,663,659	630,640	75,850	16,370,149		
Other financial assets	239,951	-	-	239,951		
otal	119,156,606	2,976,294	450,699	122,583,599		

#### (b) Maximum exposure to credit risk – Financial instruments not subject to impairment

The following table contains an analysis of the maximum credit risk exposure from financial assets not subject to impairment (i.e. FVPL):

	As at 31 December 2022	As at 31 December 2021
Assets		
Financial investments – fair value through profit or loss		
<ul> <li>Bond investments</li> </ul>	11,796,616	8,201,873
- Mutual fund investments	9,261,286	1,560,411
- Trust plans	93,387	91,917
Total	21,151,289	9,854,201

(All amounts expressed in thousands of RMB unless otherwise stated)

### 3 FINANCIAL RISK MANAGEMENT (Continued)

### 3.1 Credit risk (Continued)

### 3.1.6 Customer loans

Customer loans are summarised as follows:

	As at 31 December 2022						
	Corporate	Personal	Discounted				
	loans	loans	bills	Total			
Stage 1	65,165,015	12,072,427	732,960	77,970,402			
Stage 2	3,463,205	124,809	-	3,588,014			
Stage 3	917,351	260,315	89,830	1,267,496			
Total	69,545,571	12,457,551	822,790	82,825,912			
Accrued Interest	296,386	58,871	-	355,257			
Less: ECL allowance(i)	(2,715,680)	(466,094)	-	(3,181,774)			
Net amount	67,126,277	12,050,328	822,790	79,999,395			

	As at 31 December 2021					
	Corporate	Personal	Discounted	<b>T</b> - 4 - 1		
	loans	loans	bills	Total		
Stage 1	58,141,105	9,908,845	3,239,214	71,289,164		
Stage 2	1,832,832	99,016	373,029	2,304,877		
Stage 3	899,070	159,629	_	1,058,699		
Total	60,873,007	10,167,490	3,612,243	74,652,740		
Accrued Interest	183,809	36,741	_	220,550		
Less: ECL allowance(i)	(2,306,162)	(330,936)	-	(2,637,098)		
Net amount	58,750,654	9,873,295	3,612,243	72,236,192		

(i)

As at 31 December 2022, provision recognized by the Bank for Discounted bills – FVOCI was RMB74,771 thousand (as at 31 December 2021: RMB141,913 thousand).

(All amounts expressed in thousands of RMB unless otherwise stated)

# 3 FINANCIAL RISK MANAGEMENT (Continued)

- 3.1 Credit risk (Continued)
- 3.1.6 Customer loans (Continued)
- (a) Stage-3 loans

As at 31 December 2022		C	ollateralised loar	ıs			Non-collate	ralised loans	
	Gross exposure	Accrued Interest	Impairment allowance	Carrying amount	Fair value of collateral held	Gross exposure	Accrued Interest	Impairment allowance	Carrying amount
Credit-impaired assets (Stage 3)									
Customer loans – Corporate loans	472,747	46,473	(338,174)	181,046	200,948	444,604	36,817	(309,633)	171,788
- Personal loans	140,199	7,271	(96,192)	51,278	71,951	120,116	7,910	(84,091)	43,935
- Discounted bills	89,830	-	-	89,830	89,830	-	-	-	-
Total	702,776	53,744	(434,366)	322,154	362,729	564,720	44,727	(393,724)	215,723

As at 31 December 2021		C	ollateralised loan	S			Non-collate	ralised loans	
	Gross exposure	Accrued Interest	Impairment allowance	Carrying amount	Fair value of collateral held	Gross exposure	Accrued Interest	Impairment allowance	Carrying amount
Credit-impaired assets (Stage 3)									
Customer loans									
- Corporate loans	755,536	39,117	(533,680)	260,973	307,365	143,534	8,703	(100,363)	51,874
- Personal loans	101,546	3,921	(66,410)	39,057	54,643	58,083	5,531	(40,669)	22,945
Total	857,082	43,038	(600,090)	300,030	362,008	201,617	14,234	(141,032)	74,819

The fair value of collaterals is estimated based on the latest available external valuations, the realization experience of the current collaterals and the market conditions.

(All amounts expressed in thousands of RMB unless otherwise stated)

### 3 FINANCIAL RISK MANAGEMENT (Continued)

#### 3.1 Credit risk (Continued)

#### **3.1.6 Customer loans** (Continued)

(b) Restructured customer loans

Restructuring activities include rescheduled restructuring plans, modification and deferral of payments. Restructuring policies and practices are based on indicators or criteria which, in the judgment of management, indicate that payment will most likely continue to be made. These policies are under regular review. Restructuring is most commonly applied to term loans, in particular mid-term and long-term loans.

	As at 31 December		
	2022	2021	
Restructured customer loans	91,938	134,481	

#### (c) Overdue customer loans by security and overdue date

As at 31 December 2022	Overdue for 1 to 90 days	Overdue for 90 days to 1 year	Overdue for 1 to 3 years	Overdue for over 3 years	Total
Colleteralized leave	107.000	000 000	104.000	1 4 7 00 7	700 700
Collateralised loans	187,886	293,963	134,900	147,037	763,786
Guaranteed loans	194,526	149,344	211,017	25,669	580,556
Unsecured loans	51,790	55,542	27,825	1,160	136,317
Pledged loans	480	83,784	10,058	_	94,322
Total	434,682	582,633	383,800	173,866	1,574,981

As at 31 December 2021	Overdue for 1 to 90 days	Overdue for 90 days to 1 year	Overdue for 1 to 3 years	Overdue for over 3 years	Total
Collateralised loans	946.817	76,892	246,508	724	1,270,941
Guaranteed loans	251,000	35,827	-	25,669	312,496
Unsecured loans	27,321	30,018	22,242	63	79,644
Pledged loans	23,991	2,600	8	-	26,599
Total	1,249,129	145,337	268,758	26,456	1,689,680

(All amounts expressed in thousands of RMB unless otherwise stated)

# 3 FINANCIAL RISK MANAGEMENT (Continued)

#### 3.1 Credit risk (Continued)

- 3.1.6 Customer loans (Continued)
- (d) Industry analysis

Concentration risks analysis for customer loans(gross) by industry sectors:

			December	
	2022		2021	
	Amount	%	Amount	%
Corporate loans	00 044 507	00.00	01 704 771	00.01
Leasing and commercial services	26,644,587	32.03	21,724,771	29.01
Construction	18,005,380	21.65	14,275,490	19.07
Real estate	8,971,824	10.79	8,757,758	11.70
Wholesale and retail	4,791,879	5.76	3,972,040	5.31
Manufacturing	2,610,059	3.14	2,760,512	3.69
Water, environment and public utility management	2,130,970	2.56	2,856,439	3.82
Financial services	1,679,740	2.02	1,375,200	1.84
Education	916,500	1.10	1,357,700	1.81
Production and supply of electricity, heat,				
gas and water	764,130	0.92	532,670	0.71
Accommodation and catering	710,175	0.85	823,652	1.1(
Sanitation and social work	648,100	0.78	833,050	1.1
Information transmission, software and IT services	520,167	0.63	486,000	0.65
Agriculture, forestry, animal husbandry and fishery	464,873	0.56	498,469	0.6
Transportation, storage and postage services	344,969	0.41	183,269	0.24
Household, maintenance and other services	193,650	0.23	214,500	0.29
Scientific research and technology services	60,976	0.07	103,789	0.14
Mining	52,692	0.06	54,298	0.0
Culture, sports and entertainment	34,900	0.04	63,400	0.08
Discounted bills	822,790	0.99	3,612,243	4.82
Total corporate loans	70,368,361	84.59	64,485,250	86.13
Personal business loans	7,362,821	8.85	5,979,097	7.99
Residential mortgages	2,768,392	3.33	2,696,391	3.60
Personal consumption loans	2,326,338	2.80	1,492,002	1.99
Total personal loans	12,457,551	14.98	10,167,490	13.58
Accrued Interest	355,257	0.43	220,550	0.29
Total customer loans excluding ECL allowance	83,181,169	100.00	74,873,290	100.00

(All amounts expressed in thousands of RMB unless otherwise stated)

# 3 FINANCIAL RISK MANAGEMENT (Continued)

#### 3.1 Credit risk (Continued)

- 3.1.6 Customer loans (Continued)
- (e) Type of collateral analysis

Analysis for customer loans (gross) by type of collateral:

	As at 31 December		
	2022	2021	
Guaranteed loans	43,339,789	34,796,495	
Collateralised loans	18,198,977	20,263,575	
Unsecured loans	16,169,603	9,803,584	
Pledged loans	5,117,543	9,789,086	
Accrued interest	355,257	220,550	
Total	83,181,169	74,873,290	

(All amounts expressed in thousands of RMB unless otherwise stated)

# 3 FINANCIAL RISK MANAGEMENT (Continued)

#### 3.1 Credit risk (Continued)

#### 3.1.7 Investment securities

As at 31 December 2022 and 2021, RMB securities are rated by domestic rating agencies.

The rating results of investment securities are as follows:

As at 31 December 2022	Financial investments – fair value through profit or loss	Financial investments – FVOCI	Financial investments – amortised cost	Financial investment – credit related financial assets	Total
RMB					
AAA	1,787,338	280,706	1,782,592	-	3,850,636
AA – to AA+	3,662,171	772,606	66,000	_	4,500,777
A	-	21,831	_	-	21,831
Unrated (a)	15,701,780	8,081,216	13,990,684	2,921,600	40,695,280
Accrued Interest		148,767	459,225	157,492	765,484
Less: ECL allowance	-	-	(995,028)	(435,828)	(1,430,856)
Subtotal	21,151,289	9,305,126	15,303,473	2,643,264	48,403,152
Foreign currency					
Unrated	-	34,518	34,823	-	69,341
Accrued Interest	-	156	263	-	419
Less: ECL allowance	-	-	(859)	-	(859)
Subtotal	-	34,674	34,227	-	68,901
Total	21,151,289	9,339,800	15,337,700	2,643,264	48,472,053

(All amounts expressed in thousands of RMB unless otherwise stated)

# 3 FINANCIAL RISK MANAGEMENT (Continued)

### 3.1 Credit risk (Continued)

#### 3.1.7 Investment securities (Continued)

As at 31 December 2021	Financial investments – fair value through profit or loss	Financial investments – FVOCI	Financial investments – amortised cost	Financial investment – credit related financial assets	Total
RMB					
A-1	-	169,960	_	-	169,960
AAA	1,844,906	800,481	1,266,133	-	3,911,520
AA – to AA+	2,343,620	2,213,360	254,131	-	4,811,111
Unrated (a)	5,665,675	9,390,167	15,082,845	3,219,100	33,357,787
Accrued Interest	-	260,947	363,847	109,284	734,078
Less: ECL allowance	-	_	(628,092)	(237,365)	(865,457)
Subtotal	9,854,201	12,834,915	16,338,864	3,091,019	42,118,999
Foreign currency					
Unrated	-	-	31,878	-	31,878
Accrued Interest	-	-	241	-	241
Less: ECL allowance	_	_	(834)		(834)
Subtotal	-	-	31,285	-	31,285
Total	9,854,201	12,834,915	16,370,149	3,091,019	42,150,284

(All amounts expressed in thousands of RMB unless otherwise stated)

# 3 FINANCIAL RISK MANAGEMENT (Continued)

3.1 Credit risk (Continued)

#### 3.1.7 Investment securities (Continued)

(a) Unrated securities

As at 31 December 2022	Financial investments – fair value through profit or loss	Financial investments – FVOCI	Financial investments – amortised cost	Financial investment – credit related financial assets	Total
Local government bonds		149,948	772,462	-	922,410
Government bonds	90,027	1,267,706	1,878,006	-	3,235,739
Policy bank bonds	152,163	2,356,853	5,313,842	-	7,822,858
Certificates of deposit	2,266,454	2,108,183	-	-	4,374,637
Medium-term Notes	82,542	362,130	-	-	444,672
Private placement notes	1,137,594	634,311	280,000	-	2,051,905
Mutual funds	9,261,286	-	-	-	9,261,286
Industry funds (Senior tranche)	-	-	150,000	-	150,000
Corporate entity bond	9,817	-	-	-	9,817
ABS	-	3,977	-	-	3,977
Privately raised corporate bond	2,608,510	1,232,626	4,265,174	-	8,106,310
Trust plans	93,387	-	1,331,200	2,921,600	4,346,187
Total	15,701,780	8,115,734	13,990,684	2,921,600	40,729,798

(All amounts expressed in thousands of RMB unless otherwise stated)

# 3 FINANCIAL RISK MANAGEMENT (Continued)

### 3.1 Credit risk (Continued)

#### 3.1.7 Investment securities (Continued)

(a) Unrated securities (Continued)

As at 31 December 2021	Financial investments – fair value through profit or loss	Financial investments – FVOCI	Financial investments – amortised cost	Financial investment – credit related financial assets	Total
Local government bonds	-	_	960,462	-	960,462
Government bonds	-	1,496,164	2,592,465	-	4,088,629
Policy bank bonds	-	391,996	4,256,022	-	4,648,018
Certificates of deposit	-	1,748,485	-	-	1,748,485
Medium-term Notes	-	298,140	-	-	298,140
Private placement notes	794,423	1,570,766	280,000	-	2,645,189
Mutual funds	1,560,411	-	-	-	1,560,411
Industry funds (Senior tranche)	-	-	400,000	-	400,000
Privately raised corporate bond	3,218,924	3,884,616	5,507,896	-	12,611,436
Trust plans	91,917	-	1,086,000	3,219,100	4,397,017
Total	5,665,675	9,390,167	15,082,845	3,219,100	33,357,787

(All amounts expressed in thousands of RMB unless otherwise stated)

# 3 FINANCIAL RISK MANAGEMENT (Continued)

### 3.1 Credit risk (Continued)

#### 3.1.7 Investment securities (Continued)

Financial investments – amortised cost are summarised as follows:

	As at 31 D	ecember
	2022	2021
Stage 1	13,319,663	15,467,761
Stage 2	2,304,436	917,226
Stage 3	250,000	250,000
Add: Accrued interest	459,488	364,088
Gross amount	16,333,587	16,999,075
Less: ECL allowance	(995,887)	(628,926)
Net amount	15,337,700	16,370,149

Financial investments - credit related financial assets are summarised as follows:

	As at 31 December		
	2022	2021	
Stage 1	2,283,250	2,580,750	
Stage 2	-	638,350	
Stage 3	638,350	-	
Add: Accrued interest	157,492	109,284	
Gross amount	3,079,092	3,328,384	
Less: ECL allowance	(435,828)	(237,365)	
Net amount	2,643,264	3,091,019	

(All amounts expressed in thousands of RMB unless otherwise stated)

### 3 FINANCIAL RISK MANAGEMENT (Continued)

#### 3.1 Credit risk (Continued)

#### 3.1.7 Investment securities (Continued)

Concentration risks analysis for financial investments - credit related financial assets by industry sectors:

	As at 31 December				
	2022	2	2021		
	Amount	%	Amount	%	
Financial investments – credit related					
financial assets					
Leasing and commercial services	1,396,350	45.35	1,468,350	44.12	
Agriculture, forestry, animal husbandry and fishery	1,000,000	32.48	1,000,000	30.04	
Construction	394,000	12.80	582,000	17.49	
Water, environment and public utility management	131,250	4.26	168,750	5.07	
Accrued interest	157,492	5.11	109,284	3.28	
Total	3,079,092	100.00	3,328,384	100.00	

#### 3.1.8 Foreclosed assets

The types and book values of foreclosed assets held by the Bank are as follows:

	As at 31 De	ecember	
	2022	2021	
Properties and plants	<b>290,842</b> 41,94		
Provision for foreclosed assets	(18,941)	(15,310)	
Net amount	<b>271,901</b> 26,630		

Foreclosed assets are sold as soon as practicable with the proceeds used to reduce the outstanding indebtedness. Foreclosed assets are classified in the statement of financial position as other assets.

#### 3.1.9 Concentration risk analysis for financial assets with credit risk exposure

The Bank mainly conducts business in Mainland China, hence the geographical risk is primarily concentrated in Mainland China.

	As at 31 D	ecember		
	<b>2022</b> 202			
Sichuan Province	64,055,089	62,395,942		
Chongqing	10,133,468	9,002,844		
Others	8,639,653	7,529,522		
Total	82,828,210 78,928,30			

(All amounts expressed in thousands of RMB unless otherwise stated)

### 3 FINANCIAL RISK MANAGEMENT (Continued)

#### 3.2 Market risk

#### 3.2.1 Overview

96

The Bank takes the market risks, that the fair value or future cash flows of financial instruments will fluctuate because of changes in market prices. Market risks arise from open positions in interest rate, currency and equity products, all of which are affected by general or specific market fluctuations and interest rates, credit spreads and equity prices. The Bank separates the market risk into either trading or non-trading.

The market risks arising from trading and non-trading activities are monitored by asset and liability management department. Regular reports are submitted to the Board of Directors and head of each business departments.

In accordance with the requirements of the CBIRC, the Bank categorises its business into either the trading book or the banking book. The trading book consists of positions in financial instruments held either with trading intent or the intent to hedge the position of trading book or banking book. The banking book consists of the financial instruments purchased with surplus funds and other financial instruments that are not captured in trading book.

(All amounts expressed in thousands of RMB unless otherwise stated)

### 3 FINANCIAL RISK MANAGEMENT (Continued)

#### 3.2 Market risk (Continued)

#### 3.2.2 Interest rate risk

The Bank's interest rate risk mainly arises from maturity mismatching of interest rate repricing of assets and liabilities, and the fluctuation of market interest rates, as well as the adjustments in the interest rate policies made by the People's Bank of China ("PBOC"). On 20 July 2013, PBOC cancelled the lower limit of benchmark interest rates loans dominated in RMB, allowing financial institutions to determine the loan interest rates independently based on commercial principles. PBOC cancelled the upper limit of the benchmark interest rates for deposits on 24 October 2015 and established RMB Loan Prime Rate (LPR) for loan as a new pricing benchmark in 2019. The Bank conducts most of its deposit businesses at benchmark interest rates and conducts most of its loan businesses at LPR published by PBOC. The Bank manages interest rate risk by regularly monitoring repricing maturity gap for interest rate – sensitive assets and liabilities throughout the Bank with the use of gap analysis system, adjusting the proportion of interest – bearing assets at floating rates and fixed rates and adjusting the structure of repricing terms with allocation strategy of assets and liabilities.Consequently, the Bank's interest rate risk is under control.

According to the overall timetable of the LIBOR reform, libors in sterling, euro, Swiss franc and Japanese yen, as well as one week and 2-month libors in US dollars, will be the first ones to cease or lose representativeness on 31 December 2021. The business scale of the Bank's contracts in reference to LIBOR with the above currencies and maturities is relatively small, and the impact of the methods of benchmark transition on interest rate risk is generally under control, which has a relatively limited substantial impact on the operations.

During the reporting period, the Bank closely monitored the interest rate trend, refined management of risk limits, and strengthened comprehensive operations and limit monitoring. In addition, the Bank, by rationally adjusting the loan repricing strategies, reinforced the specific management of price negotiation to maximise its rate of return while keeping its risks under control.

The tables below summarise the Bank's exposures to interest rate risks and present the Bank's financial assets and liabilities at carrying amounts, categorised by the earlier of contractual repricing or maturity dates.

(All amounts expressed in thousands of RMB unless otherwise stated)

# 3 FINANCIAL RISK MANAGEMENT (Continued)

### 3.2 Market risk (Continued)

#### 3.2.2 Interest rate risk (Continued)

	Up to 1 month	1-3 months	3-12 months	1-5 years	Over 5 years	Non- interest bearing	Total
As at 31 December 2022							
Assets							
Cash and balances with central bank Due from and placements with banks and other financial	11,207,999	-	-	-	-	3,311	11,211,310
institutions Financial investments at fair value	5,503,729	232,652	-	-	-	2,200	5,738,581
through profit or loss	99,845	97,653	3,494,544	6,564,214	1,284,942	9,665,725	21,206,923
Financial investments – fair value through other comprehensive							
income	-	646,290	2,242,722	6,068,963	232,903	148,922	9,339,800
Customer loans	5,191,273	8,391,459	36,588,918	27,562,279	1,910,209	355,257	79,999,395
Financial investments -							
credit related financial assets	-	-	983,523	1,502,249	-	157,492	2,643,264
Financial investments –							
amortised cost	1,470,850	1,094,223	2,822,862	6,384,250	3,106,027	459,488	15,337,700
Other financial assets	63,386	13,838	185,599	52,070	-	-	314,893
Total financial assets	23,537,082	10,476,115	46,318,168	48,134,025	6,534,081	10,792,395	145,791,866
Liabilities							
Due to central bank	933,746	609,050	3,367,865	-	-	385,741	5,296,402
Due to and placements from banks and other	,					,	
financial institutions	5,930,283	1,522,000	1,316,200	500,000	-	14,835	9,283,318
Financial liabilities at fair value							
through profit or loss	-	-	-	-	149,036	1,869	150,905
Customer deposits	54,063,912	3,824,623	10,240,948	39,107,234	128,845	2,080,095	109,445,657
Debt securities issued	-	3,156,938	5,458,768	2,000,000	2,300,000	67,163	12,982,869
Other financial liabilities	14,163	-	228,632	100,380	-	42,490	385,665
Total financial liabilities	60,942,104	9,112,611	20,612,413	41,707,614	2,577,881	2,592,193	137,544,816
Total interest sensitivity gap	(37,405,022)	1,363,504	25,705,755	6,426,411	3,956,200	8,200,202	8,247,050

(All amounts expressed in thousands of RMB unless otherwise stated)

# 3 FINANCIAL RISK MANAGEMENT (Continued)

### 3.2 Market risk (Continued)

#### 3.2.2 Interest rate risk (Continued)

	Up to 1 month	1-3 months	3-12 months	1-5 years	Over 5 years	Non- interest bearing	Total
As at 31 December 2021							
As at 31 December 2021 Assets							
Cash and balances with central bank Due from and placements with banks and other	10,447,902	-	-	-	-	3,389	10,451,291
financial institutions Financial investments at fair value	7,450,389	-	-	-	-	1,623	7,452,012
through profit or loss Financial investments – fair value through other	-	-	45,580	6,733,641	1,240,527	1,891,585	9,911,333
comprehensive income	869,373	443,530	1,805,061	9,364,281	91,723	260,947	12,834,915
Customer loans	5,081,556	12,252,648	32,434,504	20,847,275	1,399,659	220,550	72,236,192
Financial investments – credit related financial	0,001,000	12,202,010	02,101,001	20,0 11,210	1,000,000	220,000	12,200,102
assets	-	-	-	2,539,736	441,999	109,284	3,091,019
Financial investments – amortised cost	37,729	377,316	2,924,182	9,299,227	3,367,607	364,088	16,370,149
Other financial assets	130,555	24,630	56,390	28,371	-	5	239,951
Total financial assets	24,017,504	13,098,124	37,265,717	48,812,531	6,541,515	2,851,471	132,586,862
Liabilities							
Due to central bank	105,381	110,588	2,577,726	-	-	763,636	3,557,331
Due to and placements from banks and other							
financial institutions	1,510,878	1,250,000	2,465,000	-	-	28,263	5,254,141
Customer deposits	45,475,040	2,948,496	8,742,636	35,973,533	86,717	1,542,099	94,768,521
Debt securities issued	199,643	4,721,760	10,611,173	2,000,000	2,500,000	109,382	20,141,958
Other financial liabilities	11,318	-	206,866	76,208	-	33,954	328,346
Total financial liabilities	47,302,260	9,030,844	24,603,401	38,049,741	2,586,717	2,477,334	124,050,297
Total interest sensitivity gap	(23,284,756)	4,067,280	12,662,316	10,762,790	3,954,798	374,137	8,536,565

(All amounts expressed in thousands of RMB unless otherwise stated)

### 3 FINANCIAL RISK MANAGEMENT (Continued)

#### 3.2 Market risk (Continued)

#### 3.2.3 Sensitivity tests

#### Interest rate sensitivity test

The following table illustrates the potential pre-tax impact, of a parallel upward or downward shift of 100 basis points in relevant interest rate curves on the Bank's net Interest Income and other comprehensive income for the next twelve months from the reporting date, based on the Bank's positions of interest-earning assets and interest-bearing liabilities at the end of each reporting period. This analysis assumes that interest rates of all maturities move by the same amount, and does not reflect the potential impact of unparalleled yield curve movements.

The sensitivity analysis on net interest income is based on reasonably possible changes in interest rates with the assumption that the structure of financial assets and financial liabilities held at the period end remains unchanged, and does not take changes in customer behavior, basis risk or any prepayment options on debt securities into consideration.

The sensitivity analysis on other comprehensive income reflects only the effect of changes in fair value of those financial instruments classified as other debt instrument and other equity investments at fair value through other comprehensive held, whose fair value changes are recorded as an element of other comprehensive income.

	Expected of net interes Next twelv from 31 D 2022	st income ve months
+ 100 basis point parallel move in all yield curves	(250,706)	(142,445)

142.445

100 basis point parallel move in all yield curves
 250,706
 Change

	comprehens Next twelv	Change of other comprehensive income Next twelve months from 31 December		
	2022	2021		
+ 100 basis point parallel move in all yield curves	(155,275)	(275,385)		
- 100 basis point parallel move in all yield curves	161,066	284,923		

The assumptions do not reflect actions that might be taken under the Bank's capital and interest rate risk management policy to mitigate changes to the Bank's interest rate risk. Therefore the above analysis may differ from the actual situation.

In addition, the presentation of interest rate sensitivity above is for illustration purposes only, showing the potential impact on net interest income and other comprehensive income of the Bank under different parallel yield curve movements, relative to their position at period-end, excluding the derivative positions.

(All amounts expressed in thousands of RMB unless otherwise stated)

### 3 FINANCIAL RISK MANAGEMENT (Continued)

### 3.2 Market risk (Continued)

#### 3.2.4 Foreign exchange risk

The main place of business of the Bank is located in China, and the main business is settled in RMB. However, the Bank's foreign currency assets and liabilities still have exchange rate risks. Exchange rate risk arises from adverse exchange rate movements.

The Bank's main principle of controlling exchange rate risks is to match assets and liabilities in different currencies as much as possible and to control exchange rate risks within the limits set by the Bank. The Bank sets risk tolerance limits in accordance with the guiding principles from the risk management committee, relevant regulatory requirements and the assessment of the current environment by the management, and minimises the currency mismatch of assets and liabilities by reasonably arranging the sources and the use of foreign currency funds. The Bank sets strict position limits, risk limits and stop-loss limits for its foreign exchange exposure arising from its trading business.

The following table summarises the distribution of the Bank's exchange rate exposure at the end of the year, and the book value of each foreign currency asset and liability has been converted into RMB amount.

	RMB	USD	Other	Total
As at 31 December 2022				
Assets				
Cash and balances with central bank	11,209,095	2,215	-	11,211,310
Due from and placements with banks and	11,200,000	2,210		11,211,010
other financial institutions	5,692,229	44,409	1,943	5,738,581
Customer loans (Including discounted bills)	79,825,219	174,176	-	79,999,395
Financial investments – fair value through profit or loss	21,206,923	_	-	21,206,923
Financial investments - fair value through	,,			,,
other comprehensive income	9,305,126	34,674	-	9,339,800
Financial investments – amortised cost	15,303,473	34,227	-	15,337,700
Financial investments - credit related financial assets	2,643,264	-	-	2,643,264
Other financial assets	314,893	-	-	314,893
Total assets	145,500,222	289,701	1,943	145,791,866
Liabilities				
Due to central bank	(5,296,402)	_	_	(5,296,402)
Due to and placements from banks and other financial institutions	(9,283,318)	-		(9,283,318)
Financial liabilities at fair value through profit or loss	(150,905)	-	-	(150,905)
Customer deposits	(109,348,782)	(96,537)	(338)	(109,445,657)
Debt securities issued	(12,982,869)	(00,001)	(000)	(12,982,869)
Other financial liabilities	(385,665)	-	-	(385,665)
	()			(,-••)
Total liabilities	(137,447,941)	(96,537)	(338)	(137,544,816)
Total exchange rate sensitivity gap	8,052,281	193,164	1,605	8,247,050
Figure 1.1 second and 10 second second	705 404			705 404
Financial guarantee and credit commitments	795,404	-	-	795,404

# Notes to the Financial Statements

(All amounts expressed in thousands of RMB unless otherwise stated)

# 3 FINANCIAL RISK MANAGEMENT (Continued)

### 3.2 Market risk (Continued)

3.2.4 Foreign exchange risk (Continued)

	RMB	USD	Other	Total
As at 31 December 2021				
Assets				
Cash and balances with central bank	10,445,785	4,999	507	10,451,291
Due from and placements with banks and				
other financial institutions	6,693,558	757,694	149	7,452,012
Customer loans (Including discounted bills)	72,192,161	44,031	-	72,236,192
Financial investments - fair value through profit or loss	9,911,333	-	-	9,911,333
Financial investments – fair value through				
other comprehensive income	12,834,915	-	-	12,834,915
Financial investments – amortised cost	16,339,094	31,055	-	16,370,149
Financial investments – credit related financial assets	3,091,019	-	-	3,091,019
Other financial assets	239,951	-	-	239,951
Total assets	131,747,816	837,779	1,267	132,586,862
Liabilities				
Due to central bank	(3,557,331)	-	-	(3,557,331
Due to and placements from banks and other financial institutions	(5,254,141)	-	-	(5,254,141
Customer deposits	(94,716,348)	(41,463)	(10,710)	(94,768,521
Debt securities issued	(20,141,958)	-	-	(20,141,958
Other financial liabilities	(328,346)	-	-	(328,346
Total liabilities	(123,998,124)	(41,463)	(10,710)	(124,050,297
Total exchange rate sensitivity gap	7,749,692	796,316	(9,443)	8,536,565
Financial guarantee and credit commitments	804,108	-	-	804,108

(All amounts expressed in thousands of RMB unless otherwise stated)

### 3 FINANCIAL RISK MANAGEMENT (Continued)

#### 3.2 Market risk (Continued)

3.2.4 Foreign exchange risk (Continued)

#### Exchange rate sensitivity test

Following table shows the impact on pre-tax profit when foreign exchange rate changes by 1% against RMB exchange rate:

	Anticipated change in pre-tax profit/(loss)		
	31 December 2022	31 December 2021	
Up 1%	1,948	7,869	
Down 1%	(1,948)	(7,869)	

#### 3.3 Liquidity risk

#### 3.3.1 Overview

Liquidity risk is the risk that the Bank cannot obtain sufficient funds in time or, with reasonable cost and unable to meet its payment obligations associated with its financial liabilities when they fall due or to meet immediate fund needs. The consequence may be the failure to meet obligations to repay depositors and fulfill commitments to lend. The Bank's objective in liquidity management is to ensure the availability of adequate funding to meet its needs to fund deposits withdrawals and other liabilities as they fall due and to ensure that it is able to meet its obligations to fund loan originations and commitments and to take advantage of new investment opportunities.

The Bank is exposed to daily calls on its available cash resources from current deposits, matured deposits, loan draw downs, guarantees and cash deposit hold as collateral. The Board of Directors set the minimum proportion of funds to be made available to meet such calls and the minimum level of interbank and other borrowing facilities that should be in place to cover different levels of unexpected withdrawals. As at 31 December 2022, 5.25% (31 December 2021: 6.00%) of the Bank's total RMB-denominated deposits must be deposited with the PBOC.

#### 3.3.2 Liquidity risk management process

The Board of Directors and the liquidity risk management committee formulate the policies, strategies, procedures, limits and contingency plans relate to the overall management of liquidity risk according to risk preference. The assets and liabilities management department cooperates with other business department to form a liquidity risk management system.

The Bank proactively applies new technology to enhance the involvement of IT in liquidity risk management. The system monitors the liquidity index and exposure, which form a mechanism in regular, automatic liquidity risk assessment, and arrange the Banking business according to current liquidity exposure. The Bank actively adjusts the assets and liabilities maturity structure, while taking control of the limit of the liquidity risk positively by carrying out performance assessment. The Bank pays constant attention to its liquidity risk management process, enhances and improves liquidity risk related policy timely, eventually achieve its goal in liquidity risk management.

(All amounts expressed in thousands of RMB unless otherwise stated)

### 3 FINANCIAL RISK MANAGEMENT (Continued)

#### 3.3 Liquidity risk (Continued)

#### 3.3.3 Non-derivative financial liabilities and assets held for managing liquidity risk

The table below presents the undiscounted cash flows of the Bank under non-derivative financial liabilities and assets held for managing liquidity risk by remaining contractual maturities at the balance sheet date.

	On demand	Up to 1 month	1-3 months	3-12 months	1-5 years	Over 5 years	No maturity	Overdue	Total
As at 31 December 2022									
Liabilities									
Due to central bank	-	952,421	1,004,246	3,435,223	-	-	-	-	5,391,890
Due to and placements from		,		, ,					, ,
banks and other financial									
institutions	558,656	5,501,801	1,437,700	1,352,288	525,500	-	-	-	9,375,945
Financial liabilities at fair value	,	, ,	, ,	, ,	,				, ,
through profit or loss	-	-	-	444	1,776	151,255	-	-	153,475
Customer deposits	52,572,564	1,719,604	4,346,028	11,606,495	46,462,390	159,482	-	-	116,866,563
Debt securities issued	-	-	3,223,551	5,856,636	2,518,600	2,704,800	-	-	14,303,587
Other financial liabilities	42,490	14,163	-	228,632	100,380	-	-	-	385,665
Total financial liabilities	53,173,710	8,187,989	10,011,525	22,479,718	49,608,646	3,015,537	-	-	146,477,125
Assets									
Cash and balances with									
central bank	5,275,487	-	-	-	-	-	5,935,823	-	11,211,310
Due from and placements with	0,210,101						0,000,010		,,
banks and other financial									
institutions		5,517,664	232,834	-	-	-	-	-	5,750,498
Customer loans		3,371,424	4,365,924	26,340,037	44,113,529	14,540,855	-	464,321	93,196,090
Financial investments –		o,or 1, 12 1	1,000,011	20,010,001	,				,,
credit related financial assets		-	-	1,054,675	2,166,187	-	-	-	3,220,862
Financial investments -				.,,	_,,				0,220,002
fair value through profit or loss	8,174,680	150,973	1,241,943	4,039,117	9,482,020	1,601,854	996	-	24,691,583
Financial investments – FVOCI	-	35,878	700,640	2,533,159	6,631,970	278,267	-	-	10,179,914
Financial investments -				,,	.,,.	-, -			., .,.
amortised cost	-	1,560,851	1,209,493	3,272,574	7,573,415	4,476,279	-	50,571	18,143,183
Other financial assets	-	63,386	13,838	185,599	52,070		-	-	314,893
Total financial assets	13,450,167	7,764,672	7,531,838	37,425,161	70,019,191	20,897,255	5,936,819	514,892	166,708,333
								,	
Net positions	(39,723,543)	(2,246,853)	(2,479,687)	14,945,443	20,410,545	17,881,718	5,936,819	514,892	20,231,208

(All amounts expressed in thousands of RMB unless otherwise stated)

### 3 FINANCIAL RISK MANAGEMENT (Continued)

### 3.3 Liquidity risk (Continued)

# **3.3.3 Non-derivative financial liabilities and assets held for managing liquidity risk** (Continued)

	On	Up to	1-3	3-12	1-5	Over			
	demand	1 month	months	months	years	5 years	No maturity	Overdue	Tota
As at 31 December 2021									
Liabilities									
Due to central bank	-	106,062	235,265	3,256,083	-	-	-	-	3,597,410
Due to and placements from banks and other									
financial institutions	170,985	1,340,618	1,290,639	2,547,839	-	-	-	-	5,350,08
Customer deposits	43,999,127	1,548,778	3,087,228	9,208,464	38,657,075	97,353	-	-	96,598,02
Debt securities issued	-	204,950	4,969,628	11,336,782	2,668,400	2,849,400	-	-	22,029,160
Other financial liabilities	33,954	11,318	-	206,866	76,208	-	-	-	328,34
Total financial liabilities	44,204,066	3,211,726	9,582,760	26,556,034	41,401,683	2,946,753	-	-	127,903,02
Assets									
Cash and balances with central bank	4,589,044	-	-	-	-	-	5,862,247	-	10,451,29
Due from and placements with									
banks and other									
financial institutions	973,637	6,484,191	-	-	-	-	-	-	7,457,82
Customer loans	-	3,461,387	4,625,634	21,287,686	40,791,944	15,562,394	-	205,021	85,934,06
Financial investments – credit related									
financial assets	-	-	-	-	3,333,342	632,501	-	-	3,965,84
Financial investments – fair value									
through profit or loss	-	14,415	918,303	502,870	8,802,003	1,559,648	996	-	11,798,23
Financial investments – FVOCI	-	980,701	459,343	2,386,188	10,964,728	100,363	-	-	14,891,32
Financial investments – amortised									
cost	-	50,922	477,568	3,261,319	10,728,007	5,109,636	-	75,850	19,703,30
Other financial assets	5	130,555	24,630	56,390	28,371	-	-	-	239,95
Total financial assets	5,562,686	11,122,171	6,505,478	27,494,453	74,648,395	22,964,542	5,863,243	280,871	154,441,83

Assets available to repay all of the liabilities include cash, balances with central bank, items in the course of collection and treasury; due from other banks and financial institutions; and customer loans. In the normal course of business, a proportion of customer loans contractually repayable within one year will be extended. In addition, certain debt securities have been pledged for liabilities. The Bank would also be able to meet unexpected net cash outflows by selling securities, using credit commitments from other financial institutions, early termination of borrowings from other financial institutions and repurchase agreements and using the mandatory reserve deposits upon the PBOC's approval.

(All amounts expressed in thousands of RMB unless otherwise stated)

# 3 FINANCIAL RISK MANAGEMENT (Continued)

#### 3.3 Liquidity risk (Continued)

#### 3.3.4 Maturity analysis

The table below analyses the Bank's assets and liabilities into relevant maturity groupings based on the remaining period at the reporting date to the contractual maturity date.

	On	Up to	1-3	3-12	1-5	Over			
	demand	1 month	months	months	years	5 years	No maturity	Overdue	Total
As at 31 December 2022									
Assets									
Cash and balances with									
central bank	5,275,487	-	-	-	-	-	5,935,823	-	11,211,310
Due from and placements with	-,,						0,000,020		,,
banks and other financial									
institutions	-	5,505,903	232,678	-	-	-	-	-	5,738,581
Customer loans	-	3,361,800	4,309,643	25,111,902	37,979,079	8,772,650	-	464,321	79,999,395
Financial investments -		.,,	,,.	., ,	. ,,	., ,		. ,.	.,,
credit related financial assets	-	-	-	985,653	1,657,611	-	-	-	2,643,264
Financial investments - fair value				,,,,,,,,,,,,,,,,,,,,,,,,,,,,,,,,,,,,,,,	,,.				,, ·
through profit or loss	8,174,680	148,867	1,231,191	3,654,007	6,549,780	1,447,402	996	-	21,206,923
Financial investments – FVOCI	-	34,279	675,469	2,328,185	6,039,506	262,361	-	-	9,339,800
Financial investments -		,	,		, ,	,			, ,
amortised cost	-	1,549,255	1,185,787	3,013,804	6,413,495	3,124,788	-	50,571	15,337,700
Other financial assets	-	63,386	13,838	185,599	52,070	-	-	-	314,893
Total financial assets	13,450,167	10,663,490	7,648,606	35,279,150	58,691,541	13,607,201	5,936,819	514,892	145,791,866
Liabilities									
Due to central bank		934,264	992,403	3,369,735	_	_	_	_	5,296,402
Due to and placements from		304,204	332,400	0,003,103	_	_	_	_	5,230,402
banks and other financial									
institutions	558,656	5,500,615	1,406,331	1,317,326	500,390	_	_	_	9,283,318
Financial liabilities at fair value	000,000	0,000,010	1,400,001	1,011,020	000,000				5,200,010
through profit or loss	-	-	-	1,869	-	149,036	-	-	150,905
Customer deposits	52,587,682	1,615,057	3,976,530	10,650,016	40,482,558	133,814	-	-	109,445,657
Debt securities issued	-		3,156,938	5,525,931	2,000,000	2,300,000	-	-	12,982,869
Other financial liabilities	42,490	14,163	-	228,632	100,380	_,	-	-	385,665
	,	,		,	,				,
Total financial liabilities	53,188,828	8,064,099	9,532,202	21,093,509	43,083,328	2,582,850	-	-	137,544,816
Net liquidity gap	(39,723,543)	2,599,391	(1,883,596)	14,185,641	15,608,213	11,024,351	5,936,819	514,892	8,247,050

(All amounts expressed in thousands of RMB unless otherwise stated)

# 3 FINANCIAL RISK MANAGEMENT (Continued)

### 3.3 Liquidity risk (Continued)

#### 3.3.4 Maturity analysis (Continued)

	On	Up to	1-3	3-12	1-5	Over			
	demand	1 month	months	months	years	5 years	No maturity	Overdue	Tota
As at 31 December 2021									
Assets									
Cash and balances with									
central bank	4,589,044	-	-	-	-	-	5,862,247	-	10,451,29
Due from and placements with banks and other									
financial institutions	973,637	6,478,375	-	-	-	-	-	-	7,452,01
Customer loans	-	3,447,969	4,576,799	20,363,488	34,622,297	9,020,618	-	205,021	72,236,192
Financial investments -		0,111,000	.,,	20,000,000	• .,•==,=• .	0,020,010			,00, . 0.
credit related financial assets	-	-	-	-	2,647,986	443,033	-	-	3,091,01
Financial investments – fair value					,- ,	.,			- , , -
through profit or loss	-	13,695	908,598	163,956	7,435,508	1,388,580	996	-	9,911,33
Financial investments – FVOCI	-	955,721	450,962	1,972,228	9,364,281	91,723	-	-	12,834,91
Financial investments -									
amortised cost	-	47,197	451,635	3,023,213	9,408,994	3,363,260	-	75,850	16,370,14
Other financial assets	5	130,555	24,630	56,390	28,371	-	-	-	239,95
Total financial assets	5,562,686	11,073,512	6,412,624	25,579,275	63,507,437	14,307,214	5,863,243	280,871	132,586,86
Liabilities									
Due to central bank	-	105,381	234,763	3,217,187	-	-	-	-	3,557,33
Due to and placements from banks and other financial		,	,	., , , .					- , ,
institutions	170,962	1,340,217	1,264,605	2,478,357				-	5,254,14
Customer deposits	44,011,568	1,537,232	3,034,722	9,021,953	- 37,074,061	- 88,985	_	-	94,768,52
Debt securities issued	-	199,643	4,770,240	10,625,875	2,046,200	2,500,000		_	20,141,95
Other financial liabilities	33,954	11,318	4,770,240	206,866	76,208	2,000,000	_	_	328,34
	00,004	11,010		200,000	10,200				020,04
Total financial liabilities	44,216,484	3,193,791	9,304,330	25,550,238	39,196,469	2,588,985	-	-	124,050,29
Net liquidity gap	(38,653,798)	7,879,721	(2,891,706)	29,037	24,310,968	11,718,229	5,863,243	280,871	8,536,56



(All amounts expressed in thousands of RMB unless otherwise stated)

### 3 FINANCIAL RISK MANAGEMENT (Continued)

#### 3.3 Liquidity risk (Continued)

#### 3.3.5 Off-balance-sheet items

The table below lists the off-balance-sheet statement items of the Bank according to their remaining term to maturity. The financial commitments are listed by the earliest maturity date in its notional principal.

As at 31 December 2022	Up to 1 year	1-5 years	Total
Credit card commitments	537	-	537
Acceptances	638,866	-	638,866
Guarantees	10,778	49,239	60,017
Letter of credit	100,000	-	100,000
Capital expenditure commitments	354,171	81,765	435,936
Total	1,104,352	131,004	1,235,356

As at 31 December 2021	Up to 1 year	1-5 years	Total
Acceptances	581,625	-	581,625
Guarantees	2,777	20,666	23,443
Letter of credit	200,000	-	200,000
Capital expenditure commitments	117,866	80,554	198,420
Total	902,268	101,220	1,003,488

The Bank has no irrevocable loan commitments.

#### 3.4 Fair values of financial assets and liabilities

#### (a) Fair value hierarchy

IFRS 7 specifies the levels of valuation techniques that based on the inputs of valuation techniques that are observable or not. The observable inputs reflect the market data obtained from independent sources. These two inputs lead to the following fair value hierarchy:

- Level 1 Quoted prices (unadjusted) in active markets for identical assets or liabilities. This level includes listed equity securities, debt instruments in house (e.g. Hong Kong Stock Exchange).
- Level 2 Inputs other than quoted prices included within level 1 that are observable for the assets or liabilities, either directly or indirectly. This level includes the debt instruments dealing in the interbank market. For example, the input parameters of bond yield curves and counterparty credit risk from China bond information website and Bloomberg.
- Level 3 Inputs for the assets or liabilities that are not based on observable market data (that is, unobservable inputs). This level includes equity instruments and structural financial instruments.

(All amounts expressed in thousands of RMB unless otherwise stated)

### 3 FINANCIAL RISK MANAGEMENT (Continued)

#### 3.4 Fair values of financial assets and liabilities (Continued)

#### (a) Fair value hierarchy (Continued)

The Bank determines the fair value of the financial instruments by valuation techniques when it is difficult to obtain quotations from the open market.

The main parameters of valuation techniques used in financial instruments includes the price of the bond, interest rate, exchange rate, stock and equity price, volatility level, correlation, prepayment rates, and the credits spreads of counterparty. All of these parameters can be observed and obtained from the open market.

The measurement of the fair value of wealth management products purchased from financial institutions, joint-investment projects and unlisted equity (private equity) held by the Bank adopts unobservable parameters that may have significant impact on the valuations. Thus, the Bank would better classify these financial instruments to the third level. Management has assessed the influence of macroeconomic factors, the valuation by external appraiser, loss coverage, and many other parameters, so as to examine the correlation between the fair value of third level financial instruments and the above parameters. The Bank has established an internal control system to supervise the exposure of the financial instrument above.

Fair values of assets and liabilities are as below.

As at 31 December 2022	Level 1	Level 2	Level 3	Total
Financial assets				
Customer loans – discounted bills	-	822,790	-	822,790
Financial investments – fair value through				
profit or loss	9,261,286	11,890,003	55,634	21,206,923
Financial investments – FVOCI	-	9,339,800	-	9,339,800
Total	9,261,286	22,052,593	55,634	31,369,513
Financial liabilities				
Financial liabilities at fair value through				
profit or loss	-	150,905	_	150,905



(All amounts expressed in thousands of RMB unless otherwise stated)

### 3 FINANCIAL RISK MANAGEMENT (Continued)

3.4 Fair values of financial assets and liabilities (Continued)

(a) Fair value hierarchy (Continued)

As at 31 December 2021	Level 1	Level 2	Level 3	Total
Financial assets				
Customer loans - discounted bills	-	3,612,243	-	3,612,243
Financial investments – fair value through profit or loss	1,560,411	8,293,790	57,132	9,911,333
Financial investments – FVOCI		12,834,915		12,834,915
Total	1,560,411	24,740,948	57,132	26,358,491

Specific valuation techniques used to value financial instruments include:

- Quoted market prices or dealer quotes for similar instruments.
- Other techniques, such as discounted cash flow analysis, are used to determine fair value for the remaining financial instruments.

(All amounts expressed in thousands of RMB unless otherwise stated)

# 3 FINANCIAL RISK MANAGEMENT (Continued)

- 3.4 Fair values of financial assets and liabilities (Continued)
- (a) Fair value hierarchy (Continued)

Movement of Level-3 valuation methodology

	Financial investments – fair value through profit or loss
Balance at 1 January 2022	57,132
Total gains or losses	
- Current profit and loss	(1,498)
Additions	2,998,000
Disposals and settlement	(2,998,000)
Balance at 31 December 2022	55,634
Total gains for the year included in profit and loss for financial assets held as at 31 December 2022	3,433
	Financial
	investments –
	fair value through
	profit or loss
Balance at 1 January 2021	6,135,255
Total gains or losses	
- Current profit and loss	1,350
Additions	2,230,527
Disposals and settlement	(8,310,000)
Balance at 31 December 2021	57,132
Total gains for the year included in profit and loss for	
financial assets held as at 31 December 2021	73,246

(All amounts expressed in thousands of RMB unless otherwise stated)

### 3 FINANCIAL RISK MANAGEMENT (Continued)

#### 3.4 Fair values of financial assets and liabilities (Continued)

#### (a) Fair value hierarchy (Continued)

#### Movement of Level-3 valuation methodology (Continued)

Quantitative information about the significant unobservable inputs used in the fair value measurement of Level 3 for the year ended 31 December 2022 and 31 December 2021 presented as follows:

As at 31 December 2022	Fair Value	Valuation Technique(s)	Unobservable Inputs	Range of discount rate/Net assets value
Financial investments – fair value				
through profit or loss				
<ul> <li>Equity investment(i)</li> </ul>	996	Recent transaction prices	Not applicable	Not applicable
<ul> <li>Equity investment</li> </ul>	54,638	Net assets analysis	Net assets	1.3763
				Range of discount rate/Net
As at 31 December 2021	Fair Value	Valuation Technique(s)	Unobservable Inputs	assets value
Financial investments – fair value				
through profit or loss				
<ul> <li>Equity investment(i)</li> </ul>	996	Recent transaction prices	Not applicable	Not applicable
<ul> <li>Equity investment</li> </ul>	56,136	Net assets analysis	Net assets	1,3800

(i) As at 31 December 2022, unlisted equity investments using recent transaction prices without adjustment amounted to RMB996 thousand (as at 31 December 2021: RMB996 thousand).

(All amounts expressed in thousands of RMB unless otherwise stated)

### 3 FINANCIAL RISK MANAGEMENT (Continued)

#### 3.4 Fair values of financial assets and liabilities (Continued)

#### (b) Financial instruments not measured at fair value

Financial assets and liabilities that are not measured at fair value in the statement of financial position mainly include: balances with central bank, due from other banks and financial institutions, financial assets held under reverse repurchase agreements, customer loans, credit related financial assets, financial investments – amortised cost, due to other banks and financial institutions, financial assets sold under repurchase agreements, customer deposits, debt securities issued. Except for the following financial assets and financial liabilities, the difference between the carrying amounts and fair values of those financial assets and liabilities not presented at their fair value was insignificant. Fair value is measured using a discounted cash flow model.

The table below summarises the financial assets and liabilities that have difference between carrying amounts (include accrued interest) and fair value as at 31 December 2022 and 2021.

	Book value	As at 31 December 2022 Book value Fair value			
	DOOK Value	Level 1	Level 2	Level 3	Total
		Lovor	Lovor L		rotai
Financial assets					
Financial investments					
- amortised cost	15,337,700	-	10,702,184	4,923,950	15,626,134
Financial investments				, ,	, ,
- credit related financial assets	2,643,264	-	-	2,737,737	2,737,737
Financial liabilities					
Debt securities issued	12,982,869	-	12,899,470	-	12,899,470
		As at	31 December 20	)21	
	Book value	Fair value			
		Level 1	Level 2	Level 3	Total
Financial assets					
Financial investments					
– amortised cost	16,370,149	-	9,835,059	6,861,015	16,696,074
Financial investments					
- credit related financial assets	3,091,019	-	-	3,232,836	3,232,836
Financial liabilities					
Debt securities issued	20,141,958	-	20,133,692	-	20,133,692

(All amounts expressed in thousands of RMB unless otherwise stated)

### 3 FINANCIAL RISK MANAGEMENT (Continued)

- 3.4 Fair values of financial assets and liabilities (Continued)
- (b) Financial instruments not measured at fair value (Continued)

#### Financial investments – credit related financial assets

The fair value for financial investments – credit related financial assets is determined based on discounted cash flow model using unobservable discount rates that reflect credit risk and liquidity.

#### Financial investments - amortised cost

The fair value for trust and asset management plans measured at amortised cost is determined based on discounted cash flow model using unobservable discount rates that reflect credit risk and liquidity.

The fair value for bonds measured at amortised cost is based on market prices or broker/dealer price quotations. Where the information is not available, fair value is estimated using quoted market prices for securities with similar credit risk, maturity and yield characteristics.

#### Debt securities issued

The fair value of fixed interest-bearing debt securities issued is calculated using a discounted cash flow model which is based on a current yield curve for the bonds with similar remaining term to maturity.

Other than above, the carrying values of those financial assets and liabilities not presented at their fair value in the statement of financial position are a reasonable approximation of their fair values. Those financial assets and liabilities include balances with central bank, due from other banks and financial institutions, customer loans, due to other banks and financial institutions, customer deposits, etc. and their fair value is measured using a discounted future cash flow model.

#### 3.5 Capital management

The Bank's objectives when managing capital, which is a broader concept than the "equity" on the face of statement of financial position, are:

- To comply with the capital requirements set by the regulators of the Banking markets where the entities within the Bank operate;
- To safeguard the Bank's ability to continue as a going concern so that it can continue to provide returns for shareholders and benefits for other stakeholders; and
- To maintain a strong capital base to support the development of its business.

Capital adequacy ratio and the use of regulatory capital are monitored quarterly by the Bank's management with employing techniques based on the guidelines developed by the Basel Committee, as implemented by the CBIRC, for supervisory purposes. The required information is filed with the CBIRC on a quarterly basis.

The Bank calculated the capital adequacy ratio based on the Rules for Regulating the Capital Adequacy of Commercial Banks (Trial) issued by CBIRC in June 2012. According to the approach, the Bank calculated the credit risk-weighted assets measurement by the weighted method, market risk-weighted assets measurement by the standard method, and operation risk-weighted assets measurement by the basic indicator method.

(All amounts expressed in thousands of RMB unless otherwise stated)

### 3 FINANCIAL RISK MANAGEMENT (Continued)

#### 3.5 Capital management (Continued)

The CBIRC requires commercial banks to meet the requirements of capital adequacy ratios by the end of 2018 in accordance with the Rules for Regulating the Capital Adequacy of Commercial Banks (Trial). For systematically important banks, CBIRC requires minimum core tier-one capital adequacy ratio, tier-one capital adequacy ratio and capital adequacy ratio of 8.50%, 9.50% and 11.50% respectively. For non-systematically important banks, CBIRC requires corresponding minimum ratios of 7.50%, 8.50% and 10.50%, respectively. At present, the Bank is fully compliant with these legal and regulatory requirements.

The capital adequacy ratio of 2022 and 2021 under the Rules for Regulating the Capital Adequacy of Commercial Banks (Trial) is as follows:

	As at 31 December	
	2022	2021
Core capital:	0 400 700	0.005.000
Core Tier 1 Capital total	8,498,792	8,005,333
Other Tier 1 Capital total	1,696,824	1,696,824
Tier 2 Capital total	3,444,745	3,594,848
Net capital	13,623,503	13,297,005
Total Net Core Tier 1 Capital	8,481,934	8,005,333
Total Net Other Tier 1 Capital	1,696,824	1,696,824
Net Tier 1 Capital	10,178,758	9,702,157
Total risk-weighted assets after applying capital base	104,753,548	99,502,890
Core Tier 1 Capital adequacy ratio	8.10%	8.05%
Tier 1 Capital adequacy ratio	9.72%	9.75%
Capital adequacy ratio	13.01%	13.36%

#### 3.6 Fiduciary activities

The Bank provides custody and trustee services to third parties. Those assets that are held in a fiduciary capacity are not included in the condensed statement of financial position.

(All amounts expressed in thousands of RMB unless otherwise stated)

# 4 CRITICAL ACCOUNTING ESTIMATES AND JUDGMENTS IN APPLYING ACCOUNTING POLICIES

The Bank makes estimates and assumptions concerning the future. The resulting accounting estimates will, by definition, seldom equal the related actual results. The estimates and assumptions that have a significant risk of causing a material adjustment to the carrying amounts of assets and liabilities within the next financial year are addressed below.

#### a) ECL allowance of financial assets – IFRS 9

The Bank has adopted IFRS 9 on 1 January 2018 to measure and account for financial instruments. For customer loans, credit related financial assets and financial investments measured at amortised cost, the measurement of expected credit losses uses complex models and a number of assumptions. These models and assumptions relate to future macroeconomic conditions and borrowers' credit behavior (e.g. the probability of default and the corresponding losses).

According to the requirements of accounting standards, the measurement of expected credit losses involves many critical judgements. For example:

- Segmentation of business operations sharing similar credit risk characteristics, selection of appropriate models and determination of relevant key measurement parameters;
- Criteria for determining whether or not there was a significant increase in credit risk, or a default or impairment loss was incurred;
- Selection of economic indicators for forward-looking measurement, and the application of economic scenarios and weightings.
- The estimated future cash flows for loans and advances to customers and financial investments at amortised cost for which DCF model was used to calculate ECL.

For measurement of the expected credit loss of financial assets, please refer to Note 3.1.4.

#### b) Fair value of financial instruments

The fair values of financial instruments that are not quoted in active markets are determined by using valuation models (e.g. discounted cash flow model). To the extent practical, only observable data is used in the discounted cash flow model, such as interest rate yield curves. However, areas such as credit risks (from both parties of transactions), market volatilities and correlations require the management to make estimates. Where market observable inputs are not available, they are estimated using assumptions that are calibrated as closely as possible to market observable data. Changes in assumptions about these factors could affect reported fair value of financial instruments.

#### c) Income taxes

There are certain transactions and activities for which the ultimate tax determination is uncertain during the ordinary course of business. The Bank has made estimates for items of uncertainty and application of new tax legislation taking into account existing tax legislation and past practice. Where the final tax outcomes of these matters are different from the amounts that were initially estimated, such differences will impact the current income tax and deferred income tax in the period during which such a determination is made (Note 13).

(All amounts expressed in thousands of RMB unless otherwise stated)

#### 4 CRITICAL ACCOUNTING ESTIMATES AND JUDGMENTS IN APPLYING ACCOUNTING POLICIES (Continued)

#### d) Consolidation of structured entity

Structured entity, refers that when judging the control side of the entity, the key elements to consider are the contracts which the entities' main activities are based on or the corresponding arrangements rather than the voting rights or similar rights (for example: the voting rights are just associated with administrative matters only).

When the Bank acts as asset manager in a structured entity, the Bank needs to identify whether it controls the entity. There are three considerations: (i) Power to the invested entity; (ii) Exposure to variable remuneration of the invested entity; and (iii) The ability to use the power to influence the amount of remuneration of the invested entity. If there is any indication that the control elements of the above have changed, the Bank will reassess its control over the invested entity. During the evaluation, the Bank considers many factors, such as: the scope of asset manager's decision-making power, rights held by other parties, commission levels as management service provider, and any other arrangements (such as direct investment) which could affect the amount of remuneration.

#### 5 NET INTEREST INCOME

	Year ended 31 December	
	2022	2021
Interest income		
Balances with central bank	109,384	112,748
Due from and placements with banks and other financial institutions	110,599	130,175
Customer loans	5,449,656	4,826,397
Financial investments – credit related financial assets	196,803	237,845
Financial investments	1,628,692	1,642,834
Subtotal	7,495,134	6,949,999
Include: interest income generated from impaired financial assets.	34,132	4,188
Interest expenses		
Due to central bank	(96,661)	(40,544)
Due to and placements form banks and other financial institutions	(132,647)	(169,516)
Customer deposits	(3,479,006)	(3,095,875)
Debt securities issued	(524,347)	(701,643)
Other interest expense	(4,302)	(4,217)
	(1,002)	(,,=17)
Subtotal	(4,236,963)	(4,011,795)
Net interest income	3,258,171	2,938,204

218



(All amounts expressed in thousands of RMB unless otherwise stated)

# 6 NET FEE AND COMMISSION INCOME

	Year ended 31 I	Year ended 31 December	
	2022	2021	
Fee and commission income			
Commission income from settlement services	1,696	2,339	
Commission income from bank card services	1,530	2,023	
Commission income from agency services	3,642	975	
Commission income from guarantees and credit commitments	3,149	5,840	
Commission income from wealth management agency service	102,373	55,790	
Commission income from investment banking services	2,126	-	
Other commission income	268	63	
Total	114,784	67,030	
	114,704	07,000	
Fee and commission expenses	(20,733)	(9,610	
Net fee and commission income	94,051	57,420	

# 7 NET GAINS ON TRADING ACTIVITIES

	Year ended 31 December	
	2022	2021
Debt securities-unrealised fair value change	(128,325)	76,850
Debt securities-realised gains	423,281	499,016
Foreign exchange gains/(losses)	74,200	(19,169)
Total	369,156	556,697

## 8 NET GAINS ON FINANCIAL INVESTMENTS

	Year ended 31 I	Year ended 31 December	
	2022	2021	
Net (losses)/gains arising from derecognition of FVOCI	(51,248)	2,640	
Financial investments at FVPL-unrealised fair value change	14,792	37,638	
Financial investments at FVPL-realised gains	170,943	169,270	
Total	134,487	209,548	

(All amounts expressed in thousands of RMB unless otherwise stated)

# **9 OTHER OPERATING INCOME**

	Year ended 31 December	
	2022	2021
Net gains on disposal of foreclosed assets	1,357	1,898
Net losses on disposal of fixed assets	(71)	(703)
Incentives and subsidies	23,017	4,012
Liquidated damages income	382	1,146
Rental income from investment properties	14,899	3,405
Other miscellaneous income	6,548	4,692
Total	46,132	14,450

## **10 OPERATING EXPENSES**

	Year ended	Year ended 31 December	
	2022	2021	
Staff costs (including directors and supervisors'			
emoluments (allowance inclusive)) (1)	824,249	788,136	
Business and administrative expenses	451,870	418,381	
Depreciation and amortisation	175,763	180,806	
Tax and surcharges	58,642	50,589	
Professional service fees	27,263	30,497	
Expenditures on public welfare donations	5,930	15,300	
Rental fees	769	2,909	
Auditor's remuneration	2,920	2,920	
Other operating expenses	27,777	18,252	
Total	1,575,183	1,507,790	

### (1) STAFF COSTS

	Year ended	Year ended 31 December	
	2022	2021	
Salary and bonus	570,050	558,492	
Defined contribution plans (i)	89,568	76,044	
Other social security and benefit costs	52,753	48,021	
Housing funds	36,975	32,615	
Staff welfare	58,727	53,874	
Staff education and labour union expenses	16,176	19,090	
Total	824,249	788,136	

(All amounts expressed in thousands of RMB unless otherwise stated)

### 10 OPERATING EXPENSES (Continued)

#### (1) STAFF COSTS (Continued)

#### (i) Defined contribution plans

The Bank's defined contribution plans are mainly basic pension insurance, enterprise annuity and unemployment insurance paid for employees.

Employees who retire after 8 November 2016 can voluntarily participate in an annuity plan set up by the Bank pursuant to related state corporate annuity regulations. The Bank contributes to the annuity plan based on certain percentage of the employees' gross salary of previous year and the contribution is recognized in profit or loss as incurred.

The amount recognized in profit or loss is as follows:

		For the year ended 31 December	
	2022	2021	
Expenses incurred for retirement benefit plans and			
unemployment insurance	45,961	36,853	
Expenses incurred for corporate annuity plan	43,607	39,191	
Total	89,568	76,044	

The amount payable at the end of the year is as follows:

	As at 31 E	December
Statement of financial position obligations for:	2022	2021
Expenses incurred for retirement benefit plans and		
unemployment insurance	2,630	2,307
Expenses incurred for corporate annuity plan	204	156
Total	2,834	2,463
	2,004	2,400

(All amounts expressed in thousands of RMB unless otherwise stated)

#### 11 DIRECTORS AND SUPERVISORS' EMOLUMENTS (ALLOWANCE INCLUSIVE)

Top five highest paid individuals' remunerations are shown as below:

	Year ended 3 2022	Year ended 31 December 2022 2021	
Salaries, allowance and benefits	6,667	7,090	
Discretionary bonuses	12,414	12,805	
Contribution to pension schemes	98	89	
	19,179	19,984	

The range of senior managements and individuals' remuneration is shown as below:

	Year ended	Number of individuals Year ended 31 December 2022 2021	
HK\$3,500,001 – HK\$4,000,000	2	-	
HK\$4,000,001 – HK\$4,500,000	1	1	
HK\$4,500,001 – HK\$5,000,000	1	3	
HK\$5,000,001 and above	1	1	
	5	5	

#### Five highest paid individuals

For the year ended 31 December 2022, the five highest paid individuals in the Bank are all marketing personnels (2021: same).

The Bank does not pay any remuneration to any director, supervisor or five individuals with the highest remuneration to compensate them for bonuses or resignations to join or upon joining the Bank.

(All amounts expressed in thousands of RMB unless otherwise stated)

### 11 DIRECTORS AND SUPERVISORS' EMOLUMENTS (ALLOWANCE INCLUSIVE) (Continued)

In accordance with regulations authorised by relevant authorities in the PRC, the compensation package for executive directors and certain supervisors for the current year have not been finalised. Management of the Bank believes that difference in emoluments will not have significant impact on the financial statements of the Bank for the year ended 31 December 2022. The disclosed amount of remuneration is the amount paid in current year, including the emolument of the previous year deferred to the current year.

Details of the directors' and supervisors' emoluments for the year ended 31 December 2022 are as follows:

Name	Fees	Salaries, allowance and benefits	Discretionary bonuses	Contribution to pension schemes	Total
Executive directors					
You Jiang	-	497	967	20	1,484
Liu Shirong	-	496	1,067	20	1,583
Non-executive directors					
Pan Lina	10	-	-	-	10
Xiong Guoming	28	-	-	-	28
Huang Yongqing	304	-	-	-	304
Tang Baoqi	309	-	-	-	309
Zhong Jin	306	-	-	-	306
Liu Qi <sup>(1)</sup>	6	-	-	-	6
Dai Zhiwei <sup>(1)</sup>	5	-	-	-	5
Gu Mingan (1)	245	-	-	-	245
Ye Changqing <sup>(1)</sup>	245	-	-	-	245
Supervisors					
Wu Wei (2)	-	146	218	20	384
Chen Yong	-	266	701	20	987
Liu Yongli	-	232	467	20	719
Duan Xuebin <sup>(2)</sup>	74	-	-	-	74
Guo Bing	87	-	-	-	87
Lyu Hong	14	-	-	-	14
	4 000	4 667	0.400	100	
	1,633	1,637	3,420	100	6,790

(All amounts expressed in thousands of RMB unless otherwise stated)

## 11 DIRECTORS AND SUPERVISORS' EMOLUMENTS (ALLOWANCE INCLUSIVE) (Continued)

- (1) On 20 September 2022, the Board announced that Mr. LIU Qi has retired as a non-executive Director of the Bank, a member of the Development and Strategy Committee and a member of the Consumer Rights Protection Committee of the Board; Mr. DAI Zhiwei has retired as a non-executive Director of the Bank and a member of the Development and Strategy Committee of the Board; Mr. GU Mingan has retired as an independent non-executive Director of the Bank, a member of the Audit Committee, a member of the Nomination and Remuneration Committee and the chairperson of the Related Party (Connected) Transactions Control Committee of the Board; and Mr. YE Changqing has retired as an independent non-executive Director of the Bank, the chairperson of the Audit Committee, a member of the Related Party (Connected) Transactions Control Committee and a member of the Risk Management Committee of the Board.
- (2) On 20 September 2022, the Board announced that Mr. DUAN Xuebin has retired as an external Supervisor and the chairperson of the Nomination Committee under the Board of Supervisors, Mr. WU Wei has been newly elected as a Shareholder Supervisor for the eighth session of the Board of Supervisors of the Bank and as the chairperson for the eighth session of the Board of Supervisors, Mr. LYU Hong has been newly elected as an external Supervisor for the eighth session of the Board of Supervisors of the Bank.

(All amounts expressed in thousands of RMB unless otherwise stated)

#### 11 DIRECTORS AND SUPERVISORS' EMOLUMENTS (ALLOWANCE INCLUSIVE) (Continued)

Details of the directors' and supervisors' emoluments for the year ended 31 December 2021 are as follows:

Name	Fees	Salaries, allowance and benefits	Discretionary bonuses	Contribution to pension schemes	Total
Executive directors					
You Jiang		431	817	18	1,266
Xu Xianzhong <sup>(1)</sup>		215	627	9	851
Liu Shirong	-	432	870	18	1,320
Non-executive directors					
Gu Mingan	297	-	-	-	297
Huang Yongqing	295	-	-	-	295
Tang Baoqi	297	-	-	-	297
Ye Changqing	297	-	-	-	297
Xiong Guoming	27	-	-	-	27
Liu Qi	6	-	-	-	6
Dai Zhiwei	4	-	-	-	4
Pan Lina	8	-	-	-	8
Liu Anyuan	23	-	-	-	23
Zhong Jin	251	-	-	-	251
Supervisors					
Yuan Shihong <sup>(2)</sup>	-	419	839	18	1,276
Chen Yong	-	253	604	18	875
Liu Yongli	-	240	506	18	764
Guo Bing	86	-	-	-	86
Duan Xuebin	86	-	-	-	86
	1,677	1,990	4,263	99	8,029

(1) On 7 June 2021, the Board announced that the resignation of Mr. XU Xianzhong as an executive director, president of the Bank and a member of CRP committee was due to personal reasons.

(2) On 10 January 2022, the Board announced that the resignation of Ms. YUAN Shihong as a supervisor, the chairwoman of the Board of Supervisors, a member of the nomination committee under the Board of Supervisors, a member of the audit and a supervision committee under the Board of Supervisors of the Bank due to internal work adjustments.

(All amounts expressed in thousands of RMB unless otherwise stated)

#### 11 DIRECTORS AND SUPERVISORS' EMOLUMENTS (ALLOWANCE INCLUSIVE) (Continued)

The remuneration shown above represents remuneration received from the Bank by these directors in their capacity as employees of the Bank.

Emolument waived by directors during each of the years ended 31 December 2022 and 2021:

	Year ended 3	Year ended 31 December	
	2022	2021	
Pan Lina	20	20	
Liu Qi	20	20	
Dai Zhiwei	20	20	
Total	60	60	

During each of the years ended 31 December 2022 and 2021, no emoluments were paid by the Bank to the Directors as an inducement to join the Bank or as severance compensation.

#### (a) Directors' retirement benefits

There is no retirement benefits paid to the directors during the year ended 31 December 2022 by defined contribution pension plans operated by the Bank. No other retirement benefits were paid to the directors in respect of their other services in connection with the management of the Bank other than those disclosed above (2021: same).

#### (b) Directors' termination benefits

None of the directors received or will receive any termination benefits during each of the years ended 31 December 2022 and 31 December 2021.

# (c) Consideration provided to third parties for making available directors' services

During each of years ended 31 December 2022 and 31 December 2021, the Bank did not pay any consideration to any third parties for making available the services of themselves as directors of the Bank.

#### (d) Directors' material interests in transactions, arrangements or contracts

In addition to the transactions disclosed in other parts of the notes to prior financial information, the directors of the Bank did not directly or indirectly have significant interests in any other major transactions, arrangements and contracts made by the Bank during the end of the performance record period or at any time during the period.

(All amounts expressed in thousands of RMB unless otherwise stated)

#### 12 EXPECTED CREDIT LOSSES/OTHER ASSETS IMPAIRMENT LOSSES

	Year ended 31	Year ended 31 December	
	2022	2021	
ECL for customer loans at amortised cost (Note 17(b))	971,893	1,029,131	
ECL for customer loans - FVOCI (Note 17(b))	(67,142)	69,691	
ECL for financial investments – credit related financial			
assets (Note 18)	177,706	(9,284	
ECL for financial investments – amortised cost (Note 21)	366,959	141,166	
ECL for financial investments – FVOCI (Note 20)	(146,686)	116,409	
ECL for reverse repurchase agreements, due from other			
banks and financial institutions	4,160	(310	
ECL for guarantee commitments	3,056	(14,623	
Total	1,309,946	1,332,180	

	Year ended 31 December	
	<b>2022</b> 202	
Other assets impairment losses <sup>(1)</sup>	5,936	5,792

(1) Other assets impairment losses is the impairment losses for foreclosed assets and other receivables.

(All amounts expressed in thousands of RMB unless otherwise stated)

## **13 INCOME TAX EXPENSE**

	Year ended 31 December		
	<b>2022</b> 202 <sup>-</sup>		
Current income tax	448,897	387,659	
Deferred income tax (Note 24)	(241,944)	(187,610)	
Total	<b>206,953</b> 200,049		

Current income tax is calculated at the statutory tax rate of 25% based on the taxable income of estimated assessable profit of the Bank for the respective year as stipulated in PRC tax laws.

The difference between the actual income tax charge in the profit or loss and the amounts which would result from applying the enacted tax rate 25% (2021: 25%) to profit before income tax can be reconciled as follows:

	Year ended 31 December 2022 2021	
Profit before income tax	1,014,482	934,306
Tax calculated at a tax rate of 25%	253,621	233,577
Tax effect arising from non-taxable income (a)	(67,627)	(50,880)
Tax effect of expenses that are not deductible for tax purposes (b)	20,959	17,352
Income tax expense	206,953	200,049

- (1) The Bank's non-taxable income mainly represents interest income arising from central government bonds, provincial government bonds and investment return on monetary funds, which are non-taxable in accordance with the PRC tax laws.
- (2) The Bank's expenses that are not tax deductible for tax purposes mainly represent non-deductible losses resulting from the write-off of certain non-performing loans, and marketing and entertainment expenses in excess of the relevant deductible threshold under the relevant PRC tax regulations.

(All amounts expressed in thousands of RMB unless otherwise stated)

#### 14 BASIC AND DILUTED EARNINGS PER SHARE

(a) Basic earnings per share are calculated by dividing the net profit for the year attributable to shareholders of the Bank by the weighted average number of ordinary shares in issue during the year.

Year ended 31 December 2022 2021	
807,529	734,257
2.717.752	2,717,752
	0.24
	2022

(i) The Bank issued non-cumulative perpetual bonds on 18 March 2020 and 11 June 2020 under the terms and conditions as detailed in Note 32.1 Perpetual Bonds. For the purpose of calculating basic earnings per share, distributions on non-cumulative perpetual bonds declared in respect of the period should be deducted from the amounts attributable to shareholders of the Bank. The Bank has declared distributions on perpetual bonds of RMB95,100 thousand for the year ended 31 December 2022.

#### (b) Diluted earnings per share

For the years ended 31 December 2022 and 2021, there was no potential diluted ordinary shares, so the diluted earnings per share was the same as the basic earnings per share.

(All amounts expressed in thousands of RMB unless otherwise stated)

## **15 CASH AND BALANCES WITH CENTRAL BANK**

	As at 31 De	As at 31 December		
	2022	2021		
Orah	00.000	01.000		
Cash	96,098	91,930		
Mandatory reserve deposits with central bank (1)	5,935,823	5,862,248		
Surplus reserve deposits with central bank	4,991,937	4,167,263		
Fiscal deposits with central bank	184,141	326,461		
Accrued interest	3,311	3,389		
Total	11,211,310	10,451,291		

(1) The Bank is required to place mandatory reserve deposits and mandatory reserve for foreign exchange with the People's Bank of China ("PBOC"). These mandatory reserves are not available for use in the daily business of the Bank.

As at 31 December 2022 and 31 December 2021, the mandatory reserve deposits rates of the Bank are as follows:

	As at 31 December	
	<b>2022</b> 202	
Mandatory reserve rate for deposits denominated in RMB	5.25%	6.00%

Surplus reserve deposits are maintained with central bank mainly for liquidity purpose.

(All amounts expressed in thousands of RMB unless otherwise stated)

# 16 DUE FROM AND PLACEMENTS WITH BANKS AND OTHER FINANCIAL INSTITUTIONS

	As at 31 D	As at 31 December	
	2022	2021	
Reverse repurchase agreements – debt securities	5,008,327	6,477,545	
Due from banks and other financial institutions	232,818	973,446	
Placements with banks and other financial institutions	512,131	12,131	
Less:ECL allowance	(16,895)	(12,733)	
Accrued interest	2,200	1,623	
Total	5,738,581	7,452,012	

# **17 CUSTOMER LOANS**

#### (a) Customer loans

	As at 31 D	ecember
	2022	2021
Customer loans at amortised cost		~~ ~~~ ~~~
Corporate loans	69,545,571	60,873,007
Personal loans	12,457,551	10,167,490
Accrued interest	355,257	220,550
Gross amount of loans at amortised cost	82,358,379	71,261,047
Less: ECL allowance	(3,181,774)	(2,637,098)
Net customer loans at amortised cost	79,176,605	68,623,949
Customer loans – FVOCI		
Discounted bills – FVOCI	822,790	3,612,243
Net customer loans - FVOCI	822,790	3,612,243
Net customer loans	79,999,395	72,236,192

(All amounts expressed in thousands of RMB unless otherwise stated)

# 17 CUSTOMER LOANS (Continued)

#### (b) Movements on ECL allowance

Corporate loans	Stage 1 12-month ECL	Stage 2 Lifetime ECL	Stage 3 Lifetime ECL	Total
Loss allowance as at 1 January 2022 New financial assets originated Remeasurement Repayment Written-offs Transfers:	1,155,111 432,912 (74,030) (312,735) –	517,008 _ 532,998 (43,393) _	634,043 – 410,341 (183,365) (378,478)	2,306,162 432,912 869,309 (539,493) (378,478)
Transfer from Stage 1 to Stage 2	(41,426)	41,426	–	-
Transfer from Stage 1 to Stage 3	(3,571)	-	3,571	-
Transfer from Stage 2 to Stage 3	–	(139,488)	139,488	-
Transfer from Stage 3 to Stage 2	–	3,001	(3,001)	-
Unwinding of discount	-	-	25,208	25,208
Exchange differences	60	-	-	60
Loss allowance as at 31 December 2022	1,156,321	911,552	647,807	2,715,680

32

(All amounts expressed in thousands of RMB unless otherwise stated)

## 17 CUSTOMER LOANS (Continued)

#### (b) Movements on ECL allowance (Continued)

Personal loans	Stage 1 12-month ECL	Stage 2 Lifetime ECL	Stage 3 Lifetime ECL	Total
Loss allowance as at 1 January 2022 New financial assets originated Remeasurement Repayment Written-offs Transfers:	195,343 209,140 (12,125) (149,646) –	28,514 _ 41,667 (6,895) _	107,079 _ 141,606 (14,582) (79,982)	330,936 209,140 171,148 (171,123) (79,982)
Transfer from Stage 1 to Stage 2 Transfer from Stage 1 to Stage 3 Transfer from Stage 2 to Stage 3 Transfer from Stage 3 to Stage 2 Transfer from Stage 2 to Stage 1 Transfer from Stage 3 to Stage 1	(2,499) (3,635) – 1,635 1,838	2,499 – (18,845) 455 (1,635) –	- 3,635 18,845 (455) - (1,838)	- - - - -
Recoveries of loans written-off in previous years Unwinding of discount Loss allowance as at 31 December 2022	- - 240,051	- - 45,760	2,042 3,933 180,283	2,042 3,933 466,094

Discounted bills	Stage 1 12-month ECL	Stage 2 Lifetime ECL	Stage 3 Lifetime ECL	Total
<b>As at 1 January 2022</b> New financial assets originated Remeasurement Repayment Transfers:	54,713 11,018 - (54,713)	87,200 - - (66,143)	_ _ 42,696 _	141,913 11,018 42,696 (120,856)
Transfer from Stage 2 to Stage 3	_	(21,057)	21,057	-
As at 31 December 2022	11,018	-	63,753	74,771

(All amounts expressed in thousands of RMB unless otherwise stated)

## 17 CUSTOMER LOANS (Continued)

#### (b) Movements on ECL allowance (Continued)

Corporate loans	Stage 1 12-month ECL	Stage 2 Lifetime ECL	Stage 3 Lifetime ECL	Total
Loss allowance as at 1 January 2021	1,045,114	109,368	702,804	1,857,286
New financial assets originated	573,730	-	-	573,730
Remeasurement	(118,186)	410,441	374,985	667,240
Repayment	(298,422)	(15,872)	(36,913)	(351,207)
Written-offs and disposals	-	_	(448,497)	(448,497)
Transfers:				
Transfer from Stage 1 to Stage 2	(35,207)	35,207	_	_
Transfer from Stage 1 to Stage 3	(14,659)	-	14,659	-
Transfer from Stage 2 to Stage 3	-	(19,395)	19,395	-
Transfer from Stage 2 to Stage 1	2,741	(2,741)	-	-
Recoveries of loans written-off in				
previous years	_	-	11,272	11,272
Unwinding of discount	_	-	(3,662)	(3,662)
Loss allowance as at 31 December 2021	1,155,111	517,008	634,043	2,306,162

(All amounts expressed in thousands of RMB unless otherwise stated)

## 17 CUSTOMER LOANS (Continued)

#### (b) Movements on ECL allowance (Continued)

Personal loans	Stage 1 12-month ECL	Stage 2 Lifetime ECL	Stage 3 Lifetime ECL	Total
Loss allowance as at 1 January 2021	96,514	36,605	48,000	181,119
New financial assets originated	166,853	-	-	166,853
Remeasurement	8,171	22,223	41,096	71,490
Repayment	(75,664)	(14,145)	(9,166)	(98,975)
Written-offs	-	-	(8,178)	(8,178)
Transfers:				
Transfer from Stage 1 to Stage 2	(1,222)	1,222	-	-
Transfer from Stage 1 to Stage 3	(1,256)	-	1,256	-
Transfer from Stage 2 to Stage 3	-	(17,216)	17,216	-
Transfer from Stage 3 to Stage 2	-	1,026	(1,026)	-
Transfer from Stage 2 to Stage 1	1,201	(1,201)	-	-
Transfer from Stage 3 to Stage 1	746	-	(746)	-
Recoveries of loans written-off in				
previous years	-	-	15,194	15,194
Unwinding of discount	_	-	3,433	3,433
Loss allowance as at 31 December 2021	195,343	28,514	107,079	330,936

Discounted bills	Stage 1 12-month ECL	Stage 2 Lifetime ECL	Stage 3 Lifetime ECL	Total
As at 1 January 2021	72,222	_	_	72,222
New financial assets originated	61,613	_	_	61,613
Remeasurement	-	80,300	_	80,300
Repayment	(72,222)	_	_	(72,222)
Transfers:				
Transfer from Stage 1 to Stage 2	(6,900)	6,900	_	-
As at 31 December 2021	54,713	87,200	-	141,913

235

# Notes to the Financial Statements

(All amounts expressed in thousands of RMB unless otherwise stated)

## 17 CUSTOMER LOANS (Continued)

# (c) Movements on gross amount (excluding interest receivable) of customer loans

The following table further illustrates the changes in the gross amounts of the corporate and personal loans portfolios(excluding interest receivable) to explain the impact of these changes on the portfolio's ECL.

Corporate loans	Stage 1	Stage 2	Stage 3	Total
As at 1 January 2022	58,141,105	1,832,832	899,070	60,873,007
New financial assets originated	25,044,703	-	-	25,044,703
Transfers:				
Transfer from Stage 1 to Stage 2	(2,320,303)	2,320,303	-	-
Transfer from Stage 1 to Stage 3	(169,787)	-	169,787	-
Transfer from Stage 2 to Stage 3	-	(500,971)	500,971	-
Transfer from Stage 3 to Stage 2	-	5,492	(5,492)	-
Derecognition of financial assets of				
current year	(15,532,383)	(194,451)	(268,507)	(15,995,341)
Written-offs	-	-	(378,478)	(378,478)
Exchange differences	1,680	-	-	1,680
As at 31 December 2022	65,165,015	3,463,205	917,351	69,545,571
Personal loans	Stage 1	Stage 2	Stage 3	Total
As at 1 January 2022	9,908,845	99,016	159,629	10,167,490
New financial assets originated	8,436,792	-	-	8,436,792
Transfers:				
Transfer from Stage 1 to Stage 2	(134,274)	134,274	-	-
Transfer from Stage 1 to Stage 3	(129,676)	-	129,676	-
Transfer from Stage 2 to Stage 3	-	(78,533)	78,533	-
Transfer from Stage 3 to Stage 2	-	738	(738)	-
Transfer from Stage 2 to Stage 1	9,363	(9,363)	-	-
Transfer from Stage 3 to Stage 1	3,296	-	(3,296)	-
Derecognition of financial assets of				
current year	(6,021,919)	(21,323)	(23,507)	(6,066,749)
Written-offs	-	_	(79,982)	(79,982)
As at 31 December 2022	12,072,427	124,809	260,315	12,457,551
Discounted bills	Stage 1	Stage 2	Stage 3	Total

As at 1 January 2022 New financial assets originated Proceeds received Transfers:	3,239,214 732,960 (3,239,214)	373,029 _ (283,199)	- - -	3,612,243 732,960 (3,522,413)
Transfer from Stage 2 to Stage 3	-	(89,830)	89,830	-
As at 31 December 2022	732,960	-	89,830	822,790

(All amounts expressed in thousands of RMB unless otherwise stated)

# 17 CUSTOMER LOANS (Continued)

(c)

Movements on gross amount (excluding interest receivable) of customer loans (Continued)

Corporate loans	Stage 1	Stage 2	Stage 3	Total
As at 1 January 2021	45,176,538	390,212	1,283,350	46,850,100
New financial assets originated	30,796,532		-	30,796,532
Transfers:	,,			,, -
Transfer from Stage 1 to Stage 2	(1,581,302)	1,581,302	-	_
Transfer from Stage 1 to Stage 3	(601,592)	_	601,592	-
Transfer from Stage 2 to Stage 3	-	(73,698)	73,698	-
Transfer from Stage 2 to Stage 1	9,950	(9,950)	-	-
Derecognition of financial assets of				
current year	(15,659,021)	(55,034)	(67,196)	(15,781,251)
Written-offs and disposals	-	-	(992,374)	(992,374)
As at 31 December 2021	58,141,105	1,832,832	899,070	60,873,007
Personal loans	Stage 1	Stage 2	Stage 3	Total
	Oldgen	Oldge 2	Oldge 0	Total
As at 1 January 2021	7,516,912	133,301	74,216	7,724,429
New financial assets originated	6,956,315	-	-	6,956,315
Transfers:				
Transfer from Stage 1 to Stage 2	(74,263)	74,263	-	-
Transfer from Stage 1 to Stage 3	(57,501)	-	57,501	-
Transfer from Stage 2 to Stage 3	-	(55,187)	55,187	-
Transfer from Stage 3 to Stage 2	-	1,678	(1,678)	-
Transfer from Stage 2 to Stage 1	7,275	(7,275)	-	-
Transfer from Stage 3 to Stage 1	1,255	_	(1,255)	_
Derecognition of financial assets of		<i></i>	<i></i>	
current year	(4,441,148)	(47,764)	(16,164)	(4,505,076)
Written-offs	_	_	(8,178)	(8,178)
As at 31 December 2021	9,908,845	99,016	159,629	10,167,490
	0,000,010	00,010	100,020	10,107,100
Discounted bills	Stage 1	Stage 2	Stage 3	Total
As at 1 January 2021	4,778,348	-	-	4,778,348
New financial assets originated	3,612,243	_	_	3,612,243
Proceeds received Transfers:	(4,778,348)	-	-	(4,778,348)
Transfer from Stage 1 to Stage 2	(373,029)	373,029	_	_
As at 31 December 2021	3,239,214	373,029	_	3,612,243

(All amounts expressed in thousands of RMB unless otherwise stated)

## 17 CUSTOMER LOANS (Continued)

#### (d) Loans listed by assessment method for allowance

As at 31 December 2022	Stage 1	Stage 2	Stage 3	Total
Total customer loans	77,970,402	3,588,014	1,267,496	82,825,912
- Corporate Ioans	65,897,975	3,463,205	1,007,181	70,368,361
- Personal loans	12,072,427	124,809	260,315	12,457,551
Accrued interest	187,928	68,858	98,471	355,257
Less:ECL allowance	(1,396,372)	(957,312)	(828,090)	(3,181,774)
Net customer loans	76,761,958	2,699,560	537,877	79,999,395
	10,101,000	_,,		10,000,000
As at 31 December 2021	Stage 1	Stage 2	Stage 3	Total
Total customer loans	71,289,164	2,304,877	1,058,699	74,652,740
<ul> <li>Corporate loans</li> </ul>	61,380,319	2,205,861	899,070	64,485,250
- Personal Ioans	9,908,845	99,016	159,629	10,167,490
Accrued interest	158,530	4,748	57,272	220,550
Less: ECL allowance	(1,350,454)	(545,522)	(741,122)	(2,637,098)
Net customer loans	70,097,240	1,764,103	374,849	72,236,192

#### 18 FINANCIAL INVESTMENTS - CREDIT RELATED FINANCIAL ASSETS

The Bank's financial investments – credit related financial assets are corporate loans issued through consolidated structured entities (Trust plans).

	As at 31 D	December
	2022	2021
Financial investments – credit related financial assets		
– Trust plans	2,921,600	3,219,100
Accrued interest	157,492	109,284
Gross amount	3,079,092	3,328,384
Less: ECL allowance	(435,828)	(237,365)
Net amount	2,643,264	3,091,019

(All amounts expressed in thousands of RMB unless otherwise stated)

#### 18 FINANCIAL INVESTMENTS – CREDIT RELATED FINANCIAL ASSETS (Continued)

Analysis by type of collateral:

	As at 31 De	cember
	2022	2021
Guaranteed	2,088,350	2,088,350
Pledged	665,250	925,750
Unsecured	168,000	205,000
Total	2,921,600	3,219,100

The movement of ECL of financial investments - credit related financial assets is as follows:

	Financial inves 12-month ECL for Stage 1	stments – cred Lifetime ECL for Stage 2	it related finan Lifetime ECL for Stage 3	cial assets Total
As at 1 January 2022 Remeasurement Repayment Transfers:	43,326 (2,205) (4,480)	194,039 _ _	- 184,391 -	237,365 182,186 (4,480)
Transfer from Stage 2 to Stage 3	-	(194,039)	194,039	-
Unwinding of discount	-	-	20,757	20,757
As at 31 December 2022	36,641	_	399,187	435,828

	Financial inve 12-month ECL for			
	Stage 1	Stage 2	Stage 3	Total
As at 1 January 2021	53,300	193,349	_	246,649
Remeasurement	18	690	-	708
Repayment	(9,992)	_	_	(9,992)
As at 31 December 2021	43,326	194,039	_	237,365

(All amounts expressed in thousands of RMB unless otherwise stated)

#### 18 FINANCIAL INVESTMENTS – CREDIT RELATED FINANCIAL ASSETS (Continued)

The movement on gross amount (excluding interest receivable) of financial investments – credit related financial assets is as follows:

	Financial investments – credit related financial assets			
	Stage 1	Stage 2	Stage 3	Total
As at 1 January 2022 Repayment Transfers:	2,580,750 (297,500)	638,350 -	- -	3,219,100 (297,500)
Transfer from Stage 2 to Stage 3	(638,350)	638,350	-	
As at 31 December 2022	2,283,250	-	638,350	2,921,600

	Financial investments – credit related financial assets			
	Stage 1	Stage 2	Stage 3	Total
As at 1 January 2021	3,258,250	638,350	_	3,896,600
Repayment	(677,500)	-	-	(677,500)
As at 31 December 2021	2,580,750	638,350	-	3,219,100

### 19 FINANCIAL INVESTMENTS – FAIR VALUE THROUGH PROFIT OR LOSS

	As at 31 D	December
	2022	2021
Financial investments – fair value through profit or loss		
<ul> <li>Listed outside Hong Kong <sup>(1)</sup></li> </ul>	6,613,028	5,811,882
– Unlisted <sup>(2)</sup>	14,593,895	4,099,451
Total	21,206,923	9,911,333

(All amounts expressed in thousands of RMB unless otherwise stated)

## 19 FINANCIAL INVESTMENTS – FAIR VALUE THROUGH PROFIT OR LOSS (Continued)

(1) The Bank's bonds listed outside Hong Kong are traded on the Shanghai Stock Exchange or Shenzhen Stock Exchange.

#### (2) Unlisted financial investments measured at fair value through profit or loss are set out below:

	As at 31 December		
	2022	2021	
Financial investments – fair value through profit or loss (Unlisted)			
- Mutual funds	9,261,286	1,560,41	
- Commercial bank bonds	2,919,330	664,35	
- Corporate entity bonds	2,022,068	1,725,63	
- Policy bank bonds	152,163		
- Trust plans	93,387	91,91	
- Central government bonds	90,027		
- Equity investments at fair value	55,634	57,13	
[otal	14,593,895	4,099,45	

The Bank's unlisted bonds are traded in the inter-bank bond market in Mainland China.

As at 31 December 2022, no financial investments measured at fair value through profit or loss of the Bank were pledged to third parties under repurchase agreements (as at 31 December 2021: nil).

Financial investments measured at fair value through profit or loss by the issuer are set out below:

	As at 31 D	ecember
	2022	2021
Financial investments – fair value through profit or loss		
- Corporates	8,728,483	7,629,432
<ul> <li>Other financial institutions</li> </ul>	9,261,286	1,560,411
- Commercial banks	2,919,330	664,358
– Policy banks	152,163	-
- Governments	90,027	-
- Equity investments at fair value	55,634	57,132
Total	21,206,923	9,911,333

(All amounts expressed in thousands of RMB unless otherwise stated)

# 20 FINANCIAL INVESTMENTS – FAIR VALUE THROUGH OTHER COMPREHENSIVE INCOME

	As at 31 December		
	2022	2021	
Financial investments – FVOCI			
<ul> <li>Listed outside Hong Kong</li> </ul>	2,218,641	6,242,629	
– Listed in Hong Kong	34,518	-	
– Unlisted	6,937,718	6,331,339	
Subtotal	9,190,877	12,573,968	
Accrued interest	148,923	260,947	
Total	9,339,800	12,834,915	

Unlisted financial investments measured at fair value through other comprehensive income are set out below:

	As at 31 De	cember
	2022	2021
Financial investments – FVOCI		
<ul> <li>Policy bank bonds</li> </ul>	2,356,853	391,996
<ul> <li>Commercial bank bonds</li> </ul>	2,108,183	1,748,485
<ul> <li>Central government bonds</li> </ul>	1,267,706	1,496,164
<ul> <li>Corporate entity bonds</li> </ul>	1,024,882	2,694,694
<ul> <li>Provincial government bonds</li> </ul>	180,094	
Total	6,937,718	6,331,339

The Bank's unlisted bonds are traded in the inter-bank bond market in Mainland China.

(All amounts expressed in thousands of RMB unless otherwise stated)

#### 20 FINANCIAL INVESTMENTS – FAIR VALUE THROUGH OTHER COMPREHENSIVE INCOME (Continued)

Financial investments measured at fair value through other comprehensive income by the issuer are set out below:

	As at 31 December		
	<b>2022</b> 20		
Financial investments – FVOCI			
- Corporates	3,278,041	8,937,323	
- Commercial banks	2,108,183	1,748,485	
- Governments	1,447,800	1,496,164	
- Policy banks	2,356,853	391,996	
Total	9,190,877	12,573,968	

The movement of ECL allowance of financial investments - FVOCI is as follows:

	Financial investments – FVOCI			
	12-month ECL for Stage 1	Lifetime ECL for Stage 2	Lifetime ECL for Stage 3	Total
As at 1 January 2022 New financial assets originated or	231,996	11,748	-	243,744
purchased	12,114	-	-	12,114
Remeasurement	(7,498)	-	4,839	(2,659)
Repayment Transfer:	(156,141)	-	-	(156,141)
Transfer from Stage 2 to Stage 3	-	(11,748)	11,748	-
As at 31 December 2022	80,471	-	16,587	97,058

	Fin 12-month ECL for Stage 1	ancial investm Lifetime ECL for Stage 2	ents – FVOCI Lifetime ECL for Stage 3	Total
As at 1 January 2021	127,335	_	_	127,335
New financial assets originated or	.,			,
purchased	104,882	-	-	104,882
Remeasurement	2,920	10,942	_	13,862
Repayment	(2,335)	-	-	(2,335)
Transfer:				
Transfer from Stage 1 to Stage 2	(806)	806	-	_
As at 31 December 2021	231,996	11,748	_	243,744

(All amounts expressed in thousands of RMB unless otherwise stated)

# 21 FINANCIAL INVESTMENTS – AMORTISED COST

	As at 31 D	ecember
	2022	2021
Financial investments – amortised cost		
<ul> <li>Listed in Hong Kong</li> </ul>	34,823	31,878
<ul> <li>Listed outside Hong Kong</li> </ul>	1,758,980	1,168,261
– Unlisted	14,080,296	15,434,848
Subtotal	15,874,099	16,634,987
Accrued interest	459,488	364,088
Less: ECL allowance	(995,887)	(628,926)
Total	15,337,700	16,370,149

Unlisted financial investments measured at amortised cost are set out below:

	As at 31 December		
	2022	2021	
Financial investments – amortised cost			
<ul> <li>Policy bank bonds</li> </ul>	5,313,842	4,256,022	
<ul> <li>Corporate entity bonds</li> </ul>	4,634,786	6,139,899	
<ul> <li>Central government bonds</li> </ul>	1,878,006	2,592,465	
- Collective Trust plans	1,331,200	1,086,000	
<ul> <li>Provincial government bonds</li> </ul>	772,462	960,462	
- Industry funds (senior tranche)	150,000	400,000	
Total	14,080,296	15,434,848	

Financial investments – amortised cost by the issuer are set out below:

	As at 31 December		
	2022	2021	
Financial investments – amortised cost			
- Corporate companies	6,428,589	7,340,038	
- Policy banks	5,313,842	4,256,022	
- Governments	2,650,468	3,552,927	
- Trust companies	1,331,200	1,086,000	
- Fund companies	150,000	400,000	
Total	15,874,099	16,634,987	

(All amounts expressed in thousands of RMB unless otherwise stated)

## 21 FINANCIAL INVESTMENTS – AMORTISED COST (Continued)

The movement of ECL allowance of financial investments – amortised cost is as follows:

	Financi 12-month ECL for Stage 1	ECL for ECL for ECL for				
As at 1 January 2022 New financial assets originated or purchased Remeasurement Repayment Transfer:	129,189 23,113 10,906 (34,770)	287,466 _ 403,112 (35,859)	212,271 _ 457 _	628,926 23,113 414,475 (70,629)		
Transfer from Stage 1 to Stage 2	(26,981)	26,981	_	_		
Exchange differences	2	-	-	2		
As at 31 December 2022	101,459	681,700	212,728	995,887		

	Financi 12-month ECL for Stage 1	ial investments Lifetime ECL for Stage 2	- amortised c Lifetime ECL for Stage 3	ost Total
As at 1 January 2021	175,783	106,418	192,741	474,942
New financial assets originated or				
purchased	17,786	-	-	17,786
Remeasurement	7,257	182,792	6,712	196,761
Repayment	(63,416)	(9,965)	-	(73,381)
Transfer:				
Transfer from Stage 1 to Stage 2	(8,221)	8,221	-	-
Unwinding of discount	-	-	12,818	12,818
As at 31 December 2021	129,189	287,466	212,271	628,926

(All amounts expressed in thousands of RMB unless otherwise stated)

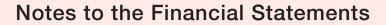
## 21 FINANCIAL INVESTMENTS – AMORTISED COST (Continued)

The movement on gross amount (excluding accrued interest) of financial investments – amortised cost is as follows:

	Financ	Financial investments – amortised cost				
	Stage 1	Stage 1 Stage 2 Stage 3				
As at 1 January 2022 New financial assets originated or	15,467,761	917,226	250,000	16,634,987		
purchased	2,536,717	-	-	2,536,717		
Repayment	(3,191,910)	(108,640)	-	(3,300,550)		
Transfers:	-	-	-	-		
Transfer from Stage 1 to Stage 2	(1,495,850)	1,495,850	-	-		
Exchange differences	2,945	-	-	2,945		
As at 31 December 2022	13,319,663	2,304,436	250,000	15,874,099		

	Financial investments – amortised cost				
	Stage 1	Stage 2	Stage 3	Total	
A	45,000,000	050.000	050.000	45 000 000	
As at 1 January 2021	15,290,832	350,000	250,000	15,890,832	
New financial assets originated or					
purchased	4,244,312	-	-	4,244,312	
Repayment	(3,467,383)	(32,774)	-	(3,500,157)	
Transfers:					
Transfer from Stage 1 to Stage 2	(600,000)	600,000	-	-	
As at 31 December 2021	15,467,761	917,226	250,000	16,634,987	

246



(All amounts expressed in thousands of RMB unless otherwise stated)

# 22 INVESTMENT IN AN ASSOCIATE

	As at 31 D	ecember
	2022	2021
Balance at the beginning of the year	48,924	45,175
Share of profit after tax	3,550	3,749
Balance at the end of the year	52,474	48,924

The Bank invested in Luxian Yuantong Rural Bank Co., Ltd. on 8 April 2009. The registered capital of the invested enterprise was RMB30 million, and the Bank invested RMB9 million, accounting for 30%.

Investment in the associate of the Bank are unlisted company equity interest. Assets, liabilities, revenue and profit of the associate are as follows:

	Place of incorporation	Assets	Liabilities	Revenue	Net profit	Interest held
31 December 2022						
Luxian Yuantong Rural Bank Co., Ltd. (瀘縣元通村鎮銀行)	PRC	1,257,080	1,082,512	41,001	11,834	30%
31 December 2021						
Luxian Yuantong Rural Bank Co., Ltd. (瀘縣元通村鎮銀行)	PRC	1,294,355	1,131,546	37,855	12,495	30%

(All amounts expressed in thousands of RMB unless otherwise stated)

# 23 PROPERTY, PLANT AND EQUIPMENT

	Buildings	Motor vehicles	Electronic equipment		Construction in progress <sup>(1)</sup>	Total
	Bullulliys	venicies	equipment	equipment		TUTAI
Cost						
As at 1 January 2022	780,062	10,438	186,603	55,808	101,312	1,134,223
Additions	41,293	-	13,614	8,811	94,234	157,952
Transfer from/(to) Construction in progress	-	-	731	-	(731)	-
Less: Disposals in the current year	-	-	(2,652)	(399)	-	(3,051
Transfer to amortisation of long-term						
deferred expenses	-	-	-	-	(27,394)	(27,394
Transfer to intangible assets (Note 25)	-	-	-	-	(2,555)	(2,555
As at 31 December 2022	821,355	10,438	198,296	64,220	164,866	1,259,175
	,	.,	,		,	, , .
Accumulated depreciation						
As at 1 January 2022	(136,041)	(5,758)	(117,516)	(24,826)	-	(284,14
Depreciation in the current year	(39,541)	(1,342)	(29,798)	(9,812)	-	(80,493
Disposals	-	-	1,618	364	-	1,982
As at 31 December 2022	(175,582)	(7,100)	(145,696)	(34,274)	-	(362,652
Net book value	645 770	0 000	50,600	00.046	164.066	906 503
As at 31 December 2022	645,773	3,338	52,600	29,946	164,866	896,523
		Motor	Electronic	Office	Construction	
	Buildings	vehicles	equipment	equipment	in progress <sup>(1)</sup>	Tota
Cost						
As at 1 January 2021	654,937	10,438	142,686	42,909	175,795	1,026,76
Additions	16,698	-	44,217	14,569	72,283	147,767
Fransfer from/(to) Construction in progress	108,427	-	1,175	-	(109,602)	
_ess: Disposals in the current year	-	-	(1,475)	(1,670)	-	(3,145
Transfer to amortisation of long-term						
deferred expenses	-	-	-	-	(34,668)	(34,668
deletted expenses	-	-	-	-	(2,496)	(2,496
Fransfer to intangible assets (Note 25)	780,062	10,438	186,603	55,808	101,312	1,134,223
Transfer to intangible assets (Note 25) As at 31 December 2021	780,062	10,438	186,603	55,808	101,312	1,134,220
Transfer to intangible assets (Note 25) As at 31 December 2021 Accumulated depreciation					101,312	
As at 31 December 2021 Accumulated depreciation As at 1 January 2021 Depreciation in the current year	780,062 (105,064) (30,977)	10,438 (4,150) (1,608)	186,603 (94,829) (23,145)	55,808 (17,828) (7,242)	101,312	1,134,223 (221,87 (62,972

Disposals	-	-	458	244	-	702
As at 31 December 2021	(136,041)	(5,758)	(117,516)	(24,826)	-	(284,141)
Net book value						
As at 31 December 2021	644,021	4,680	69,087	30,982	101,312	850,082

(All amounts expressed in thousands of RMB unless otherwise stated)

#### 23 PROPERTY, PLANT AND EQUIPMENT (Continued)

As at 31 December 2022, the net amount of buildings, for which registrations for the property ownership certificates had not been completed, were RMB27,274 thousand (31 December 2021: RMB29,040 thousand). However, the directors are of the view that this does not have significant impact on the rights of the Bank to use these assets.

None of the land or property the Bank owned is located in Hong Kong.

#### (1) Construction in progress are set out below:

	As at 31 De	cember
	2022	2021
Software engineering	76,302	46,341
Business building and decoration projects	64,793	39,446
Others	23,771	15,525
Total	164,866	101,312

#### 24 DEFERRED INCOME TAX ASSETS

Deferred income taxes are calculated on all temporary differences under the liability method using an effective tax rate of 25% for the year ended 31 December 2022 and 31 December 2021 for transactions in the PRC.

Movements in the deferred income tax account are as follows:

	As at 31 D	As at 31 December	
	2022	2021	
Balance at the beginning of the year	777,630	628,037	
Income tax expense (Note 13)	241,944	187,610	
Changes in fair value of financial investments at FVOCI	19,533	8,508	
Changes in ECL allowance of financial investments at FVOCI	53,457	(46,525)	
Balance at the end of the year	1,092,564	777,630	

(All amounts expressed in thousands of RMB unless otherwise stated)

## 24 DEFERRED INCOME TAX ASSETS (Continued)

Deferred income tax assets and liabilities are attributable to the following items:

	As at 31 December			
	20	22 Deferred income	202	21 Deferred income
	Temporary differences	tax assets/ (liabilities)	Temporary differences	tax assets/ (liabilities)
Deferred income tax assets				
Asset impairment allowances Unrealised losses on fair value measurements of financial	3,819,963	954,990	2,807,553	701,887
investments at FVPL	44,365	11,091	-	-
Unrealised losses on fair value measurements of financial				
investments at FVOCI	117,811	29,453	39,679	9,920
Payroll payable	388,118	97,030	333,067	83,267
Subtotal	4,370,257	1,092,564	3,180,299	795,074
<b>Deferred tax liabilities</b> Unrealised losses on fair value				
measurements of financial			(00.775)	(17 444)
investments at FVPL			(69,775)	(17,444)
Subtotal	-	-	(69,775)	(17,444)
Net deferred income tax assets	4,370,257	1,092,564	3,110,524	777,630

## **25 OTHER ASSETS**

	As at 31 [	As at 31 December	
	2022	2021	
Other receivables	89,706	120,297	
Right-of-use assets (1)	117,193	87,913	
Settlement fund <sup>(2)</sup>	68,425	70,597	
Long-term deferred expenses	43,686	69,269	
Office building prepayment	414,435	-	
Prepaid expenses	79,796	67,671	
Interest receivable from customer loans	8,492	28,801	
Intangible assets <sup>(3)</sup>	16,858	14,450	
Foreclosed assets (4)	290,842	41,940	
Less: Impairment allowance (5)	(18,941)	(15,310)	
Investment properties (6)	801	947	
Others	-	6	
Total	1,111,293	486,581	

250

(All amounts expressed in thousands of RMB unless otherwise stated)

# 25 OTHER ASSETS (Continued)

#### (1) Right-of-use assets

		Office	
	Buildings	equipment	Total
Orach			
<b>Cost</b> As at 1 January 2022	126,903	110	127,013
Additions	52,866	-	52,866
Decreases	(5,852)	_	(5,852)
	(3,032)		(3,032)
As at 31 December 2022	173,917	110	174,027
Assumulated depresistion			
Accumulated depreciation As at 1 January 2022	(39,045)	(55)	(39,100)
Charge for the year	(23,564)	(22)	(23,586)
Decreases	5,852	(22)	5,852
	0,002		0,002
As at 31 December 2022	(56,757)	(77)	(56,834)
Net book value			
As at 31 December 2022	117,160	33	117,193
		Office	÷
	Buildings	equipment	Total
Cost			
As at 1 January 2021	79,175	110	79,285
Additions	54,401	-	54,401
Decreases	(6,673)	-	(6,673)
As at 31 December 2021	126,903	110	127,013
Accumulated depreciation			
As at 1 January 2021	(24,163)	(33)	(24,196)
Charge for the year	(21,555)	(22)	(21,577)
	6,673	(==)	6,673

As at 31 December 2021	(39,045)	(55)	(39,100)
Net book value			
As at 31 December 2021	87,858	55	87,913

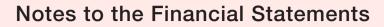
(All amounts expressed in thousands of RMB unless otherwise stated)

# 25 OTHER ASSETS (Continued)

(2) The settlement funds are balances in the large payment system and UnionPay settlement funds.

# (3) Intangible assets

	Software
Cost	
As at 1 January 2022	45,325
Additions	11,889
Transfers from Construction in progress	2,555
Disposals	-
As at 31 December 2022	59,769
Accumulated amortisation	
Accumulated amonisation As at 1 January 2022	(30,875)
Amortisation expense	(12,036)
Disposals	-
As at 31 December 2022	(42,911)
Net book value	16,858
	Software
Cost	
Cost As at 1 January 2021	32,300
Additions	10,529
Transfers from construction in progress	2,496
Disposals	
As at 31 December 2021	45,325
Accumulated amortisation	
As at 1 January 2021	(17,373)
Amortisation expense	(13,502)
Disposals	_
As at 31 December 2021	(30,875)



(All amounts expressed in thousands of RMB unless otherwise stated)

# 25 OTHER ASSETS (Continued)

### (4) Foreclosed assets

	Properties & Plants
As at 1 January 2022	41,940
Additions	251,878
Disposals	(2,976)
As at 31 December 2022	290,842
As at 1 January 2021	48,300
Additions	27,000
Disposals	(33,360)

# (5) Impairment for foreclosed assets

	Properties & Plants
As at 1 January 2022	15,310
Additions	5,030
Disposals	(1,399)
As at 31 December 2022	18,941
As at 1 January 2021	15,855
Additions	5,792
Disposals	(6,337)
As at 31 December 2021	15,310

(All amounts expressed in thousands of RMB unless otherwise stated)

# 25 OTHER ASSETS (Continued)

# (6) Investment properties

	As at 31 December	
	2022	2021
Cost	44.450	11 450
Balance at the beginning of the year	11,453	11,453
Additions Disposals	_	_
Balance at the end of the year	11,453	11,453
Accumulated depreciation		
Balance at the beginning of the year	(10,506)	(10,361)
Charge for the year	(146)	(145)
Disposals	-	-
Balance at the end of the year	(10,652)	(10,506)
Net book value		
Balance at the end of the year	801	947

The analysis of the value of investment properties by remaining leasehold period are as follows:

	As at 31 December	
	2022	2021
Located in the PRC		
Leased out (within 10 years)	393	851
Held for operating lease	408	96
Total	801	947

# Notes to the Financial Statements

(All amounts expressed in thousands of RMB unless otherwise stated)

#### DUE TO AND PLACEMENTS FROM BANKS AND OTHER 26 **FINANCIAL INSTITUTIONS**

	As at 31 D	As at 31 December	
	2022	2021	
Placements from banks and other financial			
institutions	3,476,200	3,315,000	
Repurchase agreements – securities	5,112,100	1,300,000	
Due to banks and other financial institutions	680,183	610,878	
Accrued interest	14,835	28,263	
Total	9,283,318	5,254,141	

#### FINANCIAL LIABILITIES AT FAIR VALUE THROUGH PROFIT 27 **OR LOSS**

	As at 31 De	As at 31 December	
	2,022	2,021	
Short sell of borrowed securities	150,905	-	

#### **CUSTOMER DEPOSITS** 28

	As at 31 December	
	<b>2022</b> 20	
Corporate demand deposits	38,029,877	33,352,878
Including:		
Guarantee deposits	1,560,479	1,383,031
Corporate time deposits	7,450,322	8,092,482
Individual demand deposits	14,434,768	10,616,234
Individual time deposits	47,450,595	41,164,827
Accrued interest	2,080,095	1,542,100
Total	109,445,657	94,768,521

(All amounts expressed in thousands of RMB unless otherwise stated)

# 29 DEBT SECURITIES ISSUED

	As at 31 December	
	2022	2021
Inter-bank certificates of deposit	8,615,706	15,532,576
Fixed rate tier-2-capital debt – 2027 (1)	-	1,000,000
Fixed rate tier-2-capital debt – 2030 (2)	1,500,000	1,500,000
Fixed rate tier-2-capital debt – 2032 (3)	800,000	-
Fixed rate SME debt – 2024 (4)	2,000,000	2,000,000
Accrued interest	67,163	109,382
Total	12,982,869	20,141,958

- (1) The Bank issued RMB1 billion tier-2 capital debt in February 2017. The term of this capital debt lasts for 10 years, and the fixed interest rate is 5.50%. The Bank, as an issuer, can choose to redeem the debt in part or in full at the face value on 14 February 2022, the last day of the interest rate year that is set to redeem in advance in this year, if the capital level of the Bank still meets the CBIRC requirement after exercising the right of redemption and subject to CBIRC Sichuan Bureau approval. The Bank exercised the right of redemption on 14 February 2022 to redeem the bonds in full at par value.
- (2) The Bank issued RMB0.8 billion tier-2 capital debt in September 2020. The term of these capital debt lasts for 10 years, and the fixed interest rate is 5.00%. The Bank has an option to redeem the debt at the par value partially or as a whole on 29 September 2025, the last day of the interest-bearing year with early redemption option embedded, provided that CBIRC Sichuan Bureau's permission is acquired in advance and the Bank's capital structure fulfills the CBIRC requirements on capital if the redemption is exercised.

The Bank issued RMB0.7 billion tier-2 capital debt in November 2020. The term of these capital debt lasts for 10 years, and the fixed interest rate is 4.80%. The Bank has an option to redeem the debt at the par value partially or as a whole on 13 November 2025, the last day of the interest-bearing year with early redemption option embedded, provided that CBIRC Sichuan Bureau's permission is acquired in advance and the Bank's capital structure fulfills the CBIRC requirements on capital if the redemption is exercised.

(3) The Bank issued RMB0.8 billion tier-2 capital debt in November 2022. The term of this capital debt lasts for 10 years, and the fixed interest rate is 4.60%. The Bank has an option to redeem the debt at the par value partially or as a whole on 1 November 2027, the last day of the interest-bearing year with early redemption option embedded, provided that CBIRC Sichuan Bureau's permission is acquired in advance and the Bank's capital structure fulfills the CBIRC requirements on capital if the redemption is exercised.

The tier-2 capital debts the Bank issued have the write-down feature, which allows the Bank to write down the entire principals of the debts when regulatory triggering events as stipulated in the offering documents occur and any accumulated unpaid interest would become not payable. According to the relevant CBIRC regulations, the tier-2 capital debt issued meets the standards of qualified tier-2 capital instruments.

(4) The Bank issued RMB2 billion special financial debt for loans to small and micro enterprises (the "SME debt") in May 2021. The term of this SME debt lasts for 3 years, and the fixed interest rate is 3.85%. The Bank has no option to redeem the bond before maturity.

As at 31 December 2022, the Bank did not have any default in debt issued or certificates of deposit, or any other default (as at 31 December 2021: nil).



(All amounts expressed in thousands of RMB unless otherwise stated)

# **30 OTHER LIABILITIES**

	As at 31 December	
	<b>2022</b> 2021	
Employee benefits payable	388,118	333,067
Other payables	128,910	105,100
Dividends payable	118,557	119,906
Lease liabilities	116,680	86,430
Provisions	20,193	960
Deferred income	13,333	23,299
Security deposits	8,795	8,831
Advances from customers	18	13
Others	12,723	8,080
Total	807,327	685,686

# 31 SHARE CAPITAL AND CAPITAL SURPLUS

All shares of the Bank issued are fully paid ordinary shares. The par value per share is RMB1.00. The Bank's number of shares is as follows:

	As at 31 December	
	2022	2021
Number of shares	2,717,752	2,717,752

The movement of share capital is as follows:

	Year ended 31 December 2022 2021	
Balance at the beginning of the year Capital surplus transferred to share capital	2,717,752 -	2,264,793 452,959
Balance at the end of the year	2,717,752	2,717,752

(All amounts expressed in thousands of RMB unless otherwise stated)

### 31 SHARE CAPITAL AND CAPITAL SURPLUS (Continued)

Generally, transactions of the following nature are recorded in the capital surplus:

- (a) Share premium arising from the issue of shares at prices in excess of their par value;
- (b) Donations received from shareholders; and
- (c) Any other items required by the PRC regulations to be so treated.

Capital surplus can be utilised for increasing capital as approved by the shareholders.

As at 31 December 2022 and 2021, the Bank's capital surplus is shown as follow:

	As at 31 December 2021	Deduction	As at 31 December 2022
Share premium	1,786,355	-	1,786,355

On 25 March 2021, the Board of Directors of the Bank proposed the capitalisation of the capital surplus from the issue of shares at premium by issuing shares in a proportion of 2 shares for every 10 shares being held, resulting in an additional 452,958,677 shares. The share capital changed from RMB2,264,793 thousand to RMB2,717,752 thousand after the capitalisation, which was approved by the CBIRC on 17 August 2021. The capitalisation issue plan have been approved by the shareholders' meeting on 8 June 2021 and completed on 11 October 2021.

(All amounts expressed in thousands of RMB unless otherwise stated)

# **32 OTHER EQUITY INSTRUMENTS**

### 32.1 Perpetual bonds

#### 32.1.1 Perpetual bonds outstanding at the end of the year

	Issue date	Accounting classification	Original interest rate	Issue price	Amount in shares	In local currency (in thousands)	In RMB (in thousands)	Maturity
Perpetual bonds in RMB	18 March 2020	Equity	5.80%	RMB100/bond	10,000,000	1,000,000	1,000,000	No fixed maturity date
Perpetual bonds in RMB	11 June 2020	Equity	5.30%	RMB100/bond	7,000,000	700,000	700,000	No fixed maturity date
Total							1,700,000	-
Less:Issue fees							(3,176)	
Carrying amount							1,696,824	

#### 32.1.2 Main clauses

With the approval of relevant Chinese regulatory authorities, the Bank issued perpetual bonds in the inter-bank bond market on 18 March 2020 and 11 June 2020, with a total face value of RMB1.7 billion and each face value of RMB100. The interest rate of the perpetual bonds does not contain any interest rate step-up mechanism or any other redemption incentives. The coupon rate is determined by a benchmark rate plus a fixed spread, and it will be adjusted every 5 years, the coupon rate for the first 5 years is respectively 5.80% and 5.30%.

The perpetual bonds will continue to be outstanding so long as the Bank's business continues to operate. After five years from the issuance of the perpetual bonds, the Bank may redeem the perpetual bonds in whole or in part on each distribution payment date. Upon the occurrence of Write-down Event, the Bank has the right, subject to the approval of the China Banking and Insurance Regulatory Commission but without the need for the consent of the bondholders, to write down whole or part of the aggregate amount of the perpetual bonds. The claims in respect of the perpetual bonds are subordinated to the claims of depositors, general creditors, and subordinated indebtedness that rank senior to the perpetual bonds; and will rank in priority to all classes of equity shares held by the Bank's shareholders and rank pari passu with the claims in respect of any other Additional Tier 1 Capital instruments of the Bank that rank pari passu with the perpetual bonds.

The distributions on the perpetual bonds are non-cumulative. The Bank shall have the right to cancel, in whole or in part, distributions on the bonds and any such cancellation shall not constitute an event of default. The Bank may, at its sole discretion, use the proceeds from the cancelled distributions to meet other obligations as they fall due. However, the Bank will not distribute income to ordinary shareholders until it decides to start paying full distributions to the bondholders.

The net proceeds from the Bank's issuance of the above bonds, after deducting offering related expenses, will be used to replenish the Additional Tier-1 Capital of the Bank.

(All amounts expressed in thousands of RMB unless otherwise stated)

# **33 OTHER RESERVES**

	Surplus reserve <sup>(1)</sup>	General reserve <sup>(2)</sup>	Revaluation reserve of financial assets at FVOCI	Impairment allowances for financial assets at FVOCI	Total
Balance at 31 December 2021 Other comprehensive income Addition	530,764 - 80,753	1,539,567 - 197,738	(29,760) (58,599) –	289,244 (160,371) –	2,329,815 (218,970) 278,491
Balance at 31 December 2022	611,517	1,737,305	(88,359)	128,873	2,389,336
Balance at 31 December 2020 Other comprehensive income Addition	457,338 - 73,426	1,148,053 - 391,514	(4,236) (25,524) –	149,669 139,575 –	1,750,824 114,051 464,940
Balance at 31 December 2021	530,764	1,539,567	(29,760)	289,244	2,329,815

### (1) Surplus reserve

In accordance with the "Company Law of the People's Republic of China" and the Bank's Articles of Association, 10% of the net distributable profit of the Bank, is required to be transferred to a non-distributable statutory reserve until such time when this reserve represents 50% of the share capital of the Bank. With approval, statutory surplus reserve can be used for making up losses, or increasing the share capital.

### (2) General reserve

The Bank follows "the management methods of financial institutions reserve" (CAIJIN [2012] No. 20) issued by the Ministry of Finance. According to these requirements, the general reserve should not be lower than the 1.5% of the year end risk weighted assets. For financial institutions with difficulty meeting the 1.5% threshold, they can take years to gradually meet this requirement, but principally it should not exceed 5 years.

According to a resolution at the meeting of the Board of Directors dated on 25 March 2021, the Bank appropriated RMB391,514 thousand to the general reserve based on 1.5% of the ending balance of risk weighted assets for the year ended 31 December 2020. The above distribution scheme was approved by the general meeting of shareholders on 8 June 2021.

On 29 March 2022, the Board of Directors of the Bank proposed that 1.5% of the risk weighted assets at the end of 2021 should be appropriated to general risk reserve amounting to RMB197,738 thousand. This proposal was approved by the Annual General Meeting held on 25 May 2021. As at 31 December 2022, the ending balance of general reserve was RMB1,737,305 thousand (as at 31 December 2021: RMB1,539,567 thousand).

(All amounts expressed in thousands of RMB unless otherwise stated)

### 34 **DIVIDENDS**

On March 28, 2023, the Board of Directors of the Bank has proposed to pay the stock dividend and cash dividend for the year ended December 31, 2022 to all shareholders on the basis of 1 Bonus Share for every 10 Shares par value of RMB1 per share and distribute cash dividend of RMB0.3 (tax inclusive) for every 10 shares, totaling RMB353.31 million (tax inclusive), and the dividend payable is not reflected in the liabilities of the financial statements.

The aforesaid scheme will be presented to the Annual General Meeting and the Domestic and H Share Class Shareholders Meeting for consideration. If the above scheme will be approved at the Bank's Annual General Meeting, Domestic Share Class Shareholders Meeting and H Share Class Shareholders Meeting the Bank expects to complete the distribution work of profits in 2 months after annual General Meeting, Domestic Share Class Shareholders Meeting and H Share Class Shareholders Meeting, Domestic Shareholde

As reviewed and approved by the Bank's shareholders' general meeting held on May 25, 2022 and June 8, 2021, no cash dividend distribution are made for 2021 and 2020.

Under the PRC Company Law and the Bank's Articles of Association, the net profit after tax as reported in the PRC statutory financial statements can only be distributed as dividends after allowances for the following:

- (i) Making up prior year's cumulative losses, if any;
- (ii) Allocations to the non-distributable statutory accumulation reserve of 10% of the net profit of the Bank.

In accordance with relevant regulations, after the Bank's initial public offering, the net profit after tax of the Bank for the purpose of profit distribution is deemed to be the lower of (i) the retained profits determined in accordance with the China Accounting Standards and (ii) the retained profit determined in accordance with IFRS.

# **35 STRUCTURED ENTITIES**

### (a) Consolidated structured entities

As at 31 December 2022	Book value	Maximum loss exposure
Financial investments – credit related financial assets	2,643,264	2,643,264
Financial investments – amortised cost	2,113,407	2,113,407
Total	4,756,671	4,756,671
		Maximum
As at 31 December 2021	Book value	loss exposure
Financial investments – credit related financial assets	3,091,019	3,091,019
Financial investments – amortised cost	3,788,622	3,788,622
Total	6,879,641	6,879,641

The Bank's consolidated subsidiaries are only the Bank's consolidated structured entities including trust plans and asset management plans. The underlying assets are debt investments including loans, industry funds and unlisted corporate bonds. The consolidated structured entities are not registered legal entities in the PRC. There are no incorporation or establishment information of such investments.

(All amounts expressed in thousands of RMB unless otherwise stated)

### 35 STRUCTURED ENTITIES (Continued)

### (a) Consolidated structured entities (Continued)

The Bank's interest income obtained from the above-mentioned structured entities are as follows:

	Year ended 31 December 2022 2021		
Interest income	426,710	683,072	

### (b) Unconsolidated structured entities

#### (i) Unconsolidated structured entities managed by the Bank

The unconsolidated structure entities managed by the Bank are mainly wealth management products issued and managed by the Bank acting as asset manager. Based on the analysis and research on the potential targeted clients, the Bank designs and sells wealth management products to targeted clients, and the raised funds are then put into related financial market or invested in related financial products according to the product contracts. Investment returns would be allocated to investors according to the product contracts. The Bank receives corresponding wealth management commission fee income as the asset manager. The Bank has recognized net commission income from asset management service of non-principal-guaranteed wealth management products with the amount of RMB102,373 thousand for the year ended 31 December 2022 (for the year ended 31 December 2021: RMB55,790 thousand). The Bank has not provided any liquidity support to the wealth management products for the year (for the year ended 31 December 2021: nil).

The Bank issues and manages non-principal-guaranteed wealth management. The funds raised from the individual investors are mainly invested in the open market bonds and money market instruments.

The Bank assesses its control on the non-principal-guaranteed wealth management products. The Bank takes a fiduciary role on these wealth management products and has no contractual obligation to repay the principal or interest. The risk exposure of the products is mainly from the fluctuation of the expected return of the bonds market and the performance of trust plans. The risk of loss is borne by the investors. The Bank earns the net fee and commission income from the products.

As at 31 December 2022, the balance of unconsolidated wealth management products issued and managed by the Bank was RMB16,308,990 thousand (as at 31 December 2021: RMB10,041,150 thousand).

(All amounts expressed in thousands of RMB unless otherwise stated)

### 35 STRUCTURED ENTITIES (Continued)

#### (b) Unconsolidated structured entities (Continued)

#### (ii) Unconsolidated structured entities invested by the Bank

In order to increase the return of excessive funds, the Bank invests in the unconsolidated structured entities which mainly included the funds, trust plans and wealth management products issued and managed by third parties. The Bank classified the investments in the unconsolidated structured entities as financial assets at FVPL or amortised cost (for the year ended 31 December 2021: same).

The table below lists the book value (including accrued interest) and maximum credit risk exposure of the assets as a result of the holdings of benefits from unconsolidated structured entities.

As at 31 December 2022	Book value	Maximum risk exposure
Financial investments – amortised cost	1,210,485	1,210,485
Financial investments – fair value through profit or loss	9,354,673	9,354,673
Total	10,565,158	10,565,158
As at 31 December 2021	Book value	Maximum risk exposure
Financial investments – amortised cost	927,990	927,990
Financial investments – fair value through profit or loss	1,652,328	1,652,328
Total	2,580,318	2,580,318

For the years ended 31 December 2022 and 2021, the interest income, net gains on financial investments and fee and commission income from the above unconsolidated structured entities managed and invested by the Bank were:

	Year ended 31 December 2022 2021		
Interest income	65,122	85,426	
Net gains on financial investments	114,554	127,336	
Fee and commission income	102,373	55,790	
Total	282,049	268,552	

For the year ended 31 December 2022, the Bank had not provided any financial or other support to unconsolidated structured entities managed by the Bank (for the year ended 31 December 2021: nil).

(All amounts expressed in thousands of RMB unless otherwise stated)

# 36 FINANCIAL GUARANTEES AND CREDIT RELATED COMMITMENTS, OTHER COMMITMENTS AND CONTINGENT LIABILITIES

### Financial guarantees and credit related commitments

The following tables indicate the contractual amounts of the Bank's financial guarantees and credit related commitments which the Bank commits to extend to customers:

	As at 31 December		
	2022	2021	
Bank acceptance notes	638,866	581,625	
Guarantees	60,017	23,443	
Letters of credit	100,000	200,000	
Credit card commitments	537	-	
Total	799,420	805,068	

### Capital expenditure commitments

	As at 31 [	December
	2022	2021
Contracted but not provided for:		
<ul> <li>Capital expenditure commitments for buildings</li> </ul>	52,698	22,465
<ul> <li>Acquisition of IT system</li> </ul>	106,778	121,190
	159,476	143,655
Authorised but not contracted for:		
<ul> <li>Capital expenditure commitments for buildings</li> </ul>	200,000	4,890
<ul> <li>Acquisition of IT system</li> </ul>	76,460	49,875
	276,460	54,765
Total	435,936	198,420

(All amounts expressed in thousands of RMB unless otherwise stated)

### 36 FINANCIAL GUARANTEES AND CREDIT RELATED COMMITMENTS, OTHER COMMITMENTS AND CONTINGENT LIABILITIES (Continued)

#### Legal proceedings

The Bank has involved as defendants in certain lawsuits arising from its normal business operations. The Bank had no significant outstanding legal claims as at 31 December 2022 (as at 31 December 2021: nil).

# **37 COLLATERALS**

### (a) Assets pledged

Assets pledged by the Bank as collateral are mainly for repurchase agreements and PBOC re-lending. All of these arrangements will be mature within 12 months from the date they take effect (as at 31 December 2021: same). The carrying amount of these collaterals are listed below:

	As at 31 December		
	2022	2021	
Debt securities	8,272,100	4,158,000	
Loans	3,788,420	-	
Total	12,060,520	4,158,000	

#### (b) Collateral accepted

The Bank received debt securities and bills as collateral in connection with the reverse repurchase agreements. The Bank has not accepted collateral that can be resold or repledged. The Bank has the obligations to return the collateral at the agreed return date. The fair value of the collateral is RMB5,351,800 thousand as at 31 December 2022 (as at 31 December 2021: RMB6,838,400 thousand). The Bank did not resell or repledge such collateral.

(All amounts expressed in thousands of RMB unless otherwise stated)

# 38 OTHER COMPREHENSIVE INCOME FOR THE YEAR

	Before tax amount	Tax (expense)/ benefit	Net of tax amount
Year ended 31 December 2022			
Items that may be reclassified subsequently to profit or loss:			
Changes in fair value of financial investments			
measured at FVOCI Expected credit losses of financial investments	(78,132)	19,533	(58,599)
measured at FVOCI	(213,828)	53,457	(160,371)
Other comprehensive income//losses) for the year	(201 060)	72,990	(218.070)
Other comprehensive income/(losses) for the year	(291,960)	72,990	(218,970)
	Before tax	Tax (expense)/	Net of tax
	amount	benefit	amount
Year ended 31 December 2021			
Items that may be reclassified subsequently to profit or loss:			
Changes in fair value of financial investments			
measured at FVOCI	(34,032)	8,508	(25,524)
Expected credit losses of financial investments measured at FVOCI	186,100	(46,525)	139,575
Other comprehensive income/(losses) for the year	152,068	(38,017)	114,051

# **39 NOTES TO STATEMENTS OF CASH FLOWS**

For the purposes of the statements of cash flow, cash and cash equivalents comprise the following balances with original maturities of less than three months used for the purpose of meeting short-term cash commitments:

	Year ended 31 December		
	<b>2022</b> 20		
Cash and balances with central bank	5,088,035	4,259,193	
Due from and placements with banks and other financial institutions	732,780	973,410	
Total	5,820,815	5,232,603	

(All amounts expressed in thousands of RMB unless otherwise stated)

# 40 RELATED PARTY TRANSACTIONS

### 40.1 Related party relationships

The related parties of the Bank mainly include: the major shareholders as well as the entities controlled by them, the key management personnel (including the Bank's directors and senior management) and their family members who have close relationships with them as well as the entities which are controlled, joint controlled or can be significantly influenced by the Bank's key management personnel or their close family members.

As at 31 December 2022 and 31 December 2021. The major shareholders of the Bank, holding 5% or more of the equity interest in the Bank, or holding less than 5% of the equity interest of the Bank but able to exercise significant influence over the operation and management of the Bank, were as follows:

Name of shareholders	Number of shares held (share '000)	Percentage (%)
Luzhou Laojiao Group Co., Ltd.	390,528	14.37
Luzhou Laojiao Co., Ltd.	43,392	1.60
Sichuan Jiale Enterprise Group Co., Ltd.	325,440	11.97
Sichuan Luzhou Jiale Real Estate Co., Ltd.	8,678	0.32
Luzhou Xinfu Mining Group Co., Ltd.	325,440	11.97
Luzhou Finance Bureau	193,854	7.13
Luzhou Industrial Development Investment Group Co., Ltd.	88,155	3.24
Luzhou State Owned Assets Management Co., Ltd.	173,568	6.39
Sichuan Lutianhua Co., Ltd.	13,017	0.03
Lutianhua Group Co., Ltd.	241	0.40
Luzhou Xinglu Investment Group Co., Ltd.	48,659	1.79
Luzhou Xinglu Investment Group Co., Etd.	110,059	4.05
Luzhou Fundamental Infrastructure Construction	110,059	4.05
Investment Co., Ltd.	18 007	0.66
,	18,007	
Luzhou Xinglu Financing Guarantee Group Co., Ltd.	13,495	0.50
Total	1,752,533	64.48

# Notes to the Financial Statements

(All amounts expressed in thousands of RMB unless otherwise stated)

# 40 RELATED PARTY TRANSACTIONS (Continued)

### 40.2 Related party transactions

Transactions between the Bank and related parties are conducted in accordance with general commercial terms and normal business procedures. The pricing principle is consistent with that of an independent third party transaction. The related party transactions of the Bank are as follows:

#### (1) Customer loans (including discounted bills)

	As at 31 [	As at 31 December	
	2022	2021	
Major shareholders	298,980	369,470	
Other related companies	3,566,662	3,116,543	
Related natural persons	33,004	67,399	
Total	3,898,646	3,553,412	

### (2) Loan interest income (including discounted bills)

	Year ended 31 December	
	2022	2021
Major shareholders	21,203	29,012
Other related companies	248,154	223,433
Related natural persons	1,783	3,809
Total	271,140	256,254

### (3) Deposits

	As at 31	As at 31 December	
	2022	2021	
Major shareholders	5,515,091	5,537,817	
Other related companies	1,568,645	1,284,775	
Related natural persons	340,776	468,267	
Total	7,424,512	7,290,859	

#### (4) Deposit interest expense

	Year ended 31 December 2022 2021	
	2022	2021
Major shareholders	221,605	159,937
Other related companies	38,516	22,693
Related natural persons	12,086	18,641
Total	272,207	201,271



(All amounts expressed in thousands of RMB unless otherwise stated)

# 40 RELATED PARTY TRANSACTIONS (Continued)

### 40.2 Related party transactions (Continued)

#### (5) Other receivables and pre-payments

	As at 31	As at 31 December	
	2022	2021	
Major shareholders	70	70	
Other related companies	44,572	44,262	
Total	44,642	44,332	

### (6) Financial investments – fair value through profit or loss

	As at 31 D	As at 31 December	
	2022	2021	
Major shareholders	18,572	131,762	
Other related companies	80,198	91,743	
Total	98,770	223,505	

### (7) Net gains/(losses) on financial investments – fair value through profit or loss

	Year ended	Year ended 31 December	
	2022	2021	
Major shareholders	9,077	20,145	
Other related companies	3,032	4,677	
Total	12,109	24,822	

#### (8) Financial investments – fair value through other comprehensive income

	As at 31	As at 31 December	
	2022	2021	
Major shareholders	9,873	398,239	
Other related companies		423,210	
Total	9,873	821,449	

(All amounts expressed in thousands of RMB unless otherwise stated)

# 40 RELATED PARTY TRANSACTIONS (Continued)

### 40.2 Related party transactions (Continued)

# (9) Interest income from financial investments – fair value through other comprehensive income

	Year ended 31	Year ended 31 December	
	2022	2021	
Major shareholders	25,020	17,395	
Other related companies	33,284	33,025	
Total	58,304	50,420	

### (10) Fees commission and income

	Year ended	Year ended 31 December	
	2022	2021	
Major shareholders	4	4	
Other related companies	40	42	
Related natural persons	2	3	
Total	46	49	

#### (11) Key management compensation

Key management personnel refer to those who have authority and responsibility for planning, directing and controlling the activities of the Bank. The Bank conducts normal banking transactions with key management personnel in its daily operations.

The remuneration of key management personnel during the years are as follows:

	Year ended 31 2022	Year ended 31 December 2022 2021	
Remuneration, salary, allowances and benefits	7,374	5,621	
Discretionary bonuses	12,298	9,276	
Contribution to pension schemes	254	152	
Total	19,926	15,049	

(All amounts expressed in thousands of RMB unless otherwise stated)

# 40 RELATED PARTY TRANSACTIONS (Continued)

### 40.2 Related party transactions (Continued)

### (12) Loans guaranteed provided by related parties to the Bank

	As at 31 December 2022			
	Corporate Ioans	Personal Ioans	Total	
Guaranteed by:				
Luzhou Xinglu Financing Guarantee Group Co., Ltd.	2,527,122	2,600	2,529,722	
Luzhou Xinglu Agricultural Financing				
Guarantee Co., Ltd.	31,818	-	31,818	
Luzhou Jintong Financing Guarantee Co., Ltd.	74,599	27,640	102,239	
Sichuan Hongxin Financing Guarantee Co., Ltd.	71,300	57,400	128,700	
Luzhou Development Financing Guarantee Co., Ltd.	813,510	20,900	834,410	
Luxian Agriculture and SMEs Financing				
Guarantee Co., Ltd.	99,850	-	99,850	
Total	3,618,199	108,540	3,726,739	

	As at 31 December 2021		
	Corporate	Personal	<b>+</b>
	loans	loans	Total
Guaranteed by:			
Luzhou Xinglu Financing Guarantee Group Co., Ltd.	2,801,069	7,620	2,808,689
Luzhou Xinglu Agricultural Financing			
Guarantee Co., Ltd.	70,600	-	70,600
Luzhou Jintong Financing Guarantee Co., Ltd.	92,500	43,640	136,140
Sichuan Hongxin Financing Guarantee Co., Ltd.	213,980	73,400	287,380
Luzhou Development Financing Guarantee Co., Ltd.	523,555	36,200	559,755
Luxian Agriculture and SMEs Financing			
Guarantee Co., Ltd.	102,880	2,800	105,680
		·	
Total	3,804,584	163,660	3,968,244

For the years ended 31 December 2022 and 2021, the fees for the guarantee services provided by the related parties to the borrowers of the Bank are paid by the borrowers, and the Bank does not pay any fees to the related parties.

(All amounts expressed in thousands of RMB unless otherwise stated)

### 40 RELATED PARTY TRANSACTIONS (Continued)

#### 40.2 Related party transactions (Continued)

#### (13) **Property leasing**

Sichuan Kangrun Real Estate Co., Ltd., a related party of the Bank, leases three properties located in Chengdu City, Sichuan Province to the Bank. The lease term is from 1 January 2022 to 31 December 2022. The rent of the 2022 financial year is RMB2,155,145.

Luzhou Xinglu Asset Management Co., Ltd., a related party of the Bank, leases a property located in Luzhou City, Sichuan Province to the Bank for a period of five years from 2 May 2021 to 1 May 2026. The rent of the 2022 financial year is RMB208,320.

Luzhou Development Asset Management Co., Ltd., a related party of the Bank, leases a property located in Luzhou City, Sichuan Province to the Bank. The lease term is from 1 May 2020 to 30 April 2023. The rent of the 2022 financial year is RMB906,164.

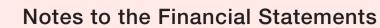
Yijia Real Estate Co., Ltd., a related party of the Bank, leases a property located in Luzhou City, Sichuan Province to the Bank. The lease term is from 1 August 2016 to 31 July 2026. The rent of the 2022 financial year is RMB86,748.

Luzhou Xinglu Jutai Real Estate Co., Ltd., a related party of the Bank, leases a property located in Luzhou City, Sichuan Province to the Bank. The lease term is from 1 September 2014 to 31 August 2022. The Bank renewed the lease in September 2022. The lease term of the new contract is from 1 September 2022 to 31 August 2025. The rent of the 2022 financial year is RMB380,772.

These related party transactions are conducted in accordance with general commercial terms and normal business procedures, and their pricing principles are consistent with those of independent third party transactions.

#### (14) Government related entities

The transactions between the Bank and the government related entities proceed under normal commercial terms and conditions. These transactions mainly include provision of deposits and agency service. The Bank considers that transactions with these entities are activities conducted in the ordinary course of business. The Bank has also established pricing policies for products and services and such pricing policies do not depend on whether or not the customers are government related entities.



(All amounts expressed in thousands of RMB unless otherwise stated)

# 40 RELATED PARTY TRANSACTIONS (Continued)

### 40.2 Related party transactions (Continued)

#### (15) Others

The range of interest rates of the above transactions with related parties is listed as follows:

	As at 31 December 2022 2021		
Customer Ioans Customer deposits Financial investments – fair value through	3.70%-8.50% 0.35%-5.23%	3.28%-9.00% 0.10%-5.23%	
other comprehensive income Financial investments – fair value through profit or loss	5.50-7.50% 5.85%-6.92%	5.50%-8.50% 5.85%-7.00%	

# 41 SEGMENT ANALYSIS

The Bank's operating segments are business units which provide different financial products and service and are engaged in different types of financial transactions. As different operating segments face different clients and counterparties supported by specific techniques and market strategies, they operate independently.

The Bank has 4 operating segments: corporate banking, retailing banking, financial markets, and other categories.

Corporate banking mainly provides corporate customers with financial products and services including deposits and loans.

Retailing banking mainly provides individual customers with financial products and services including deposits and loans.

Financial markets mainly performs inter-bank lending and borrowing, bonds investment and repurchasing activities, etc.

Others are those businesses not included in the above three segments or cannot be allocated with appropriate basis.

(All amounts expressed in thousands of RMB unless otherwise stated)

# 41 SEGMENT ANALYSIS (Continued)

	Year ended 31 December 2022				
	Corporate	Retail Financial			
	Banking	Banking	Markets	Others	Total
Net interest income/(expense) from					
external customers Inter-segment net interest	3,747,220	(1,584,069)	1,095,020	-	3,258,171
income/(expense)	(1,502,060)	2,104,421	(602,361)	-	-
Net interest income	2,245,160	520,352	492,659	-	3,258,171
Net fee and commission income	1,215	91,022	1,660	154	94,051
Net gains on trading activities	-	-	369,156	-	369,156
Net gains arising from					
financial investments	-	-	134,487	-	134,487
Other operating income	-	-	-	46,132	46,132
Operating income	2,246,375	611,374	997,962	46,286	3,901,997
Operating expense	(941,603)	(154,657)	(469,055)	(9,868)	(1,575,183)
- Depreciation and amortisation	(87,356)	(22,180)	(64,921)	(1,306)	(175,763)
- Others	(854,247)	(132,477)	(404,134)	(8,562)	(1,399,420)
Expected credit losses	(702,266)	(209,727)	(403,853)	(36)	(1,315,882)
Share of profit of an associate	-	-	-	3,550	3,550
Profit before income tax	602,506	246,990	125,054	39,932	1,014,482
Capital expenditure	216,659	55,011	161,030	3,236	435,936
As at 31 December 2022 Segment assets	73,870,365	18,756,041	54,898,573	1,104,848	148,629,827
Segment liabilities	(46,610,077)	(63,796,487)	(28,004,296)	(23,351)	(138,434,211)



(All amounts expressed in thousands of RMB unless otherwise stated)

# 41 SEGMENT ANALYSIS (Continued)

	Year ended 31 December 2021				
	Corporate	Retail	Retail Financial		
	Banking	Banking	Markets	Others	Total
Net interest income/(expense) from					
external customers	3,223,688	(1,497,384)	1,211,900	-	2,938,204
Inter-segment net interest income/(expense)	(1,156,087)	1,978,100	(822,013)	-	-
Net interest income	2,067,601	480,716	389,887	-	2,938,204
Net fee and commission income	1,516	51	55,790	63	57,420
Net gains on trading activities	-	-	556,697	-	556,697
Net gains arising from					
financial investments	-	-	209,548	-	209,548
Other operating income	-	-	-	14,450	14,450
Operating income	2,069,117	480,767	1,211,922	14,513	3,776,319
Operating expense	(826,785)	(107,697)	(569,149)	(4,159)	(1,507,790)
- Depreciation and amortisation	(91,069)	(21,191)	(67,497)	(1,049)	(180,806)
– Others	(735,716)	(86,505)	(501,653)	(3,110)	(1,326,984
Expected credit losses	(938,756)	(139,746)	(259,456)	(14)	(1,337,972)
Share of profit of an associate	-	-	-	3,749	3,749
Profit before income tax	303,576	233,324	383,317	14,089	934,306
Capital expenditure	99,941	23,256	74,072	1,152	198,421
As at 31 December 2021					
Segment assets	67,750,275	15,765,426	50,213,664	780,763	134,510,128
Segment liabilities	(42,152,803)	(53,270,634)	(29,376,890)	(7,644)	(124,807,971)

There is no high reliance of the Bank to any of the major external customers.

# 42 SUBSEQUENT EVENTS

Up to the date of this report, the Bank has no material event for disclosure after the reporting date.

# **Unaudited Supplementary Financial Information**

The information set out below does not form part of the audited financial statements, and is included herein for information purpose only.

#### UNAUDITED SUPPLEMENTARY FINANCIAL INFORMATION

(Expressed in thousands of Renminbi, unless otherwise stated)

Liquidity ratios

In accordance with the Hong Kong Listing Rules and Banking (Disclosure) Rules, the Bank discloses the unaudited supplementary financial information as follows:

# **1 LIQUIDITY RATIOS AND LEVERAGE RATIO**

(1)

	As of December 31, 2018
RMB current assets to RMB current liabilities	73.40%
Foreign currency current assets to foreign currency current liabilities	N/A
	As of December 31, 2019
RMB current assets to RMB current liabilities	83.72%
Foreign currency current assets to foreign currency current liabilities	N/A
	As of December 31, 2020
RMB current assets to RMB current liabilities	83.02%
Foreign currency current assets to foreign currency current liabilities	N/A
	As of December 31, 2021
RMB current assets to RMB current liabilities	87.79%
Foreign currency current assets to foreign currency current liabilities	N/A
	As of December 31, 2022
RMB current assets to RMB current liabilities	73.47%
Foreign currency current assets to foreign currency current liabilities	N/A

# **Unaudited Supplementary Financial Information**

### (2) Leverage ratio

		As of December 31,			
	2018	2019	2020	2021	2022
Leverage ratio	6.88%	6.81%	6.77%	7.08%	6.69%

Pursuant to the Leverage Ratio Management of Commercial Banks (Amended) issued by the China Banking Regulatory Commission (the "CBRC") and was effective since April 1, 2015, a minimum leverage ratio of 4% is required.

The above liquidity ratios and leverage ratio were calculated in accordance with the formulas promulgated by the CBRC, and based on the financial information prepared in accordance with Accounting Standards for Business Enterprises issued by the Ministry of Finance in the People's Republic of China.

# Definitions

"Articles of Association" or "Articles"	the articles of association of the Bank, as amended from time to time
"associate(s)"	has the meaning ascribed to it under the Listing Rules
"Bank", "our Bank", "we", "us" or "Luzhou Bank"	Luzhou Bank Co., Ltd. (泸州銀行股份有限公司)
"Board of Supervisors"	the board of Supervisors of the Bank
"Board" or "Board of Directors"	the board of Directors of our Bank
"CBIRC"	China Banking and Insurance Regulatory Commission
"CBRC"	China Banking Regulatory Commission (中國銀行業監督管理委員會)
"China" or "PRC"	the People's Republic of China, but for the purpose of this report, excluding Hong Kong, the Macau Special Administrative Region of the PRC and Taiwan
"CBIRC Sichuan Office"	China Banking and Insurance Regulatory Commission Sichuan Office
"connected transaction(s)"	has the meaning ascribed to it under the Listing Rules
"CSRC"	China Securities Regulatory Commission (中國證券監督管理委員會)
"Director(s)"	the director(s) of our Bank
"Domestic Shares"	ordinary shares in our share capital with a nominal value of RMB1.00 each, which are subscribed for and paid up in Renminbi
"HK\$" or "HKD" or "Hong Kong Dollars"	Hong Kong Dollars, the lawful currency of Hong Kong
"Hong Kong" or "HK"	the Hong Kong Special Administrative Region of the PRC
"Hong Kong Companies Ordinance"	the Companies Ordinance, Chapter 622 of the Laws of Hong Kong, as amended, supplemented or otherwise modified from time to time
"Hong Kong Stock Exchange" or "Stock Exchange"	The Stock Exchange of Hong Kong Limited
"H Shares"	the overseas listed foreign shares in the ordinary share capital of the Bank with a nominal value of RMB1.00 each, which are subscribed for and traded in Hong Kong Dollars and listed and traded on the Hong Kong Stock Exchange

# Definitions

"IAS"	International Accounting Standards and its interpretations
"IFRS"	International Financial Reporting Standards issued by the International Accounting Standards Board
"Listing"	the listing of the H Shares on the Stock Exchange
"Listing Rules"	the Rules Governing the Listing of Securities on the Stock Exchange
"Main Board"	the stock market (excluding the option market) operated by the Stock Exchange, which is independent from and operated in parallel with the GEM of the Stock Exchange
"MOF"	Ministry of Finance of the PRC (中華人民共和國財政部)
"Reporting Period"	the full year from January 1, 2022 to December 31, 2022
"RMB" or "Renminbi"	the lawful currency of the PRC
"SFO"	the Securities and Futures Ordinance, Chapter 571 of the Laws of Hong Kong, as amended, supplemented or otherwise modified from time to time
"Shareholder(s)"	the holder(s) of the Shares
"Shares"	the domestic shares and H shares of the Bank
"State Council"	the State Council of the PRC (中華人民共和國國務院)
"subsidiary(ies)"	has the meaning ascribed to it under Section 2 of the Companies Ordinance
"Supervisor(s)"	the supervisor(s) of the Bank
"U.S."	the United States of America, its territories, its possessions and all areas subject to its jurisdiction
"US\$" or "USD"	United States dollars, the lawful currency of the U.S.

