

東軟熙康控股有限公司 NEUSOFT XIKANG HOLDINGS INC.

(Incorporated in the Cayman Islands with limited liability)

Stock Code: 9686

GLOBAL OFFERING

Sole Sponsor, Sole Overall Coordinator, Joint Global Coordinator, Joint Bookrunner and Joint Lead Manager



Joint Global Coordinator, Joint Bookrunner and Joint Lead Manager



Joint Bookrunners and Joint Lead Managers











IMPORTANT

If you are in any doubt about any of the contents of this prospectus, you should obtain independent professional advice.



NEUSOFT XIKANG HOLDINGS INC.

東軟熙康控股有限公司

(Incorporated in the Cayman Islands with limited liability)

GLOBAL OFFERING

under the Global Offering		133,805,500 Shares (subject to the Over-allotment Option)
Number of Hong Kong Offer Shares	:	13,381,000 Shares (subject to reallocation)
Number of International Offer Shares	:	120,424,500 Shares (subject to reallocation and the Over-allotment Option)
Maximum Offer Price	:	HK\$5.91 per Share plus brokerage of 1.0%, SFC transaction levy of 0.0027%, AFRC transaction levy of 0.00015% and the Stock Exchange trading fee of 0.00565% (payable in full on application, subject to refund)
Nominal value	:	US\$0.0002 per Share

Stock code : 9686

Sole Sponsor, Sole Overall Coordinator, Joint Global Coordinator, Joint Bookrunner and Joint Lead Manager



Joint Global Coordinator, Joint Bookrunner and Joint Lead Manager



Joint Bookrunners and Joint Lead Managers









Hong Kong Exchanges and Clearing Limited, The Stock Exchange of Hong Kong Limited and Hong Kong Securities Clearing Company Limited take no responsibility for the contents of this prospectus, make no representation as to its accuracy or completeness and expressly disclaim any liability whatsoever for any loss howsoever arising from or in reliance upon the whole or any part of the contents of this prospectus.

A copy of this prospectus, having attached thereto the documents specified in "Documents Delivered to the Registrar of Companies and Available on Display" in Appendix V to this prospectus, has been registered by the Registrar of Companies in Hong Kong as required by Section 342C of the Companies (Winding Up and Miscellaneous Provisions) Ordinance (Chapter 32 of the Laws of Hong Kong). The Securities and Futures Commission and the Registrar of Companies in Hong Kong take no responsibility as to the contents of this prospectus or any other document referred to above.

The Offer Price is expected to be fixed by agreement between the Sole Overall Coordinator (for itself and on behalf of the Underwriters) and us on the Price Determination Date. The Price Determination Date is expected to be on or around Thursday, September 21, 2023 (Hong Kong time) and, in any event, not later than Wednesday, September 27, 2023 (Hong Kong time). The Offer Price will be not more than HK\$5.91 per Offer Share and is currently expected to be not less than HK\$4.76 per Offer Share. If, for any reason, the Offer Price is not agreed by Wednesday, September 27, 2023 (Hong Kong time) between the Sole Overall Coordinator (for itself and on behalf of the Underwriters) and us, the Global Offering will not proceed and will lapse.

The Sole Overall Coordinator for itself and on behalf of the Underwriters, and with our consent on working with not proceed and with taped number of Hong Kong Offer Shares and/or the indicative Offer Price range stated in this prospectus (which is HK\$4.76 to HK\$5.91) at any time prior to the morning of the last day for lodging applications under the Hong Kong Public Offering. In such a case, notices of the reduction in the number of Hong Kong Offer Shares and/or the indicative Offer Price range will be published in the South China Morning Post (in English) and the Hong Kong Economic Times (in Chinese) as soon as practicable following the decision to make such reduction, and in any event not later than the morning of the last day for lodging applications under the Hong Kong Public Offering. Such notices will also be available on the website of our Company at www.xikang.com and on the website of the Hong Kong Offer Shares" in this prospectus.

Prior to making an investment decision, prospective investors should consider carefully all of the information set out in this prospectus, including the risk factors set out in "Risk Factors" in this prospectus. The obligations of the Hong Kong Underwriters under the Hong Kong Underwriting Agreement are subject to termination by the Sole Overall Coordinator (for itself and on behalf of the Hong Kong Underwriters) if certain grounds arise prior to 8:00 a.m. on the Listing Date. See "Underwriting – Grounds for Termination" of this prospectus.

The Offer Shares have not been and will not be registered under the U.S. Securities Act or any state securities law in the United States and may not be offered, sold, pledged, or transferred within the United States, except pursuant to an available exemption from, or in a transaction not subject to, the registration requirements of the U.S. Securities Act and applicable U.S. state securities laws. The Offer Shares are being offered and sold solely (i) to qualified institutional buyers as defined in Rule 144A under the U.S. Securities Act pursuant to Rule 144A or another available exemption from registration requirements under the U.S. Securities Act and (ii) outside the United States in offshore transactions in reliance on Regulation S under the U.S. Securities Act. No public Offering of the Offer Shares will be made in the United States.

IMPORTANT NOTICE TO INVESTORS: FULLY ELECTRONIC APPLICATION PROCESS

We have adopted a fully electronic application process for the Hong Kong Public Offering. We will not provide printed copies of this prospectus or printed copies of any application forms to the public in relation to the Hong Kong Public Offering.

This prospectus is available at the website of the Hong Kong Stock Exchange at <u>www.hkexnews.hk</u> under the "*HKEXnews* > *New Listings* > *New Listing Information*" section, and our website at <u>https://www.xikang.com</u>. If you require a printed copy of this prospectus, you may download and print from the website addresses above.

To apply for the Hong Kong Offer Shares, you may:

- (1) apply online through the White Form eIPO service at www.eipo.com.hk;
- (2) apply through the **CCASS EIPO** service to electronically cause HKSCC Nominees to apply on your behalf, including by:
 - i. instructing your **broker** or **custodian** who is a CCASS Clearing Participant or a CCASS Custodian Participant to give **electronic application instructions** via CCASS terminals to apply for the Hong Kong Offer Shares on your behalf; or
 - ii. (if you are an existing CCASS Investor Participant) giving electronic application instructions through the CCASS Internet System (<u>https://ip.ccass.com</u>) or through the CCASS Phone System by calling +852 2979 7888 (using the procedures in HKSCC's "An Operating Guide for Investor Participants" in effect from time to time). HKSCC can also input electronic application instructions for CCASS Investor Participants through HKSCC's Customer Service Centre at 1/F, One & Two Exchange Square, 8 Connaught Place, Central, Hong Kong by completing an input request.

We will not provide any physical channels to accept any application for the Hong Kong Offer Shares by the public. The contents of the electronic version of this prospectus are identical to the printed prospectus as registered with the Registrar of Companies in Hong Kong pursuant to Section 342C of the Companies (Winding Up and Miscellaneous Provisions) Ordinance.

If you are an **intermediary**, **broker** or **agent**, please remind your customers, clients or principals, as applicable, that this prospectus is available online at the website addresses above.

Please refer to the section headed "How to Apply for Hong Kong Offer Shares" for further details of the procedures through which you can apply for the Hong Kong Offer Shares electronically.

IMPORTANT

Your application must be for a minimum of 500 Hong Kong Offer Shares and in one of the numbers set out in the table. You are required to pay the amount next to the number you select.

No. of Hong Kong Offer Shares applied for	Amount payable on application HK\$	No. of Hong Kong Offer Shares applied for	Amount payable on application HK\$	No. of Hong Kong Offer Shares applied for	Amount payable on application HK\$	No. of Hong Kong Offer Shares applied for	Amount payable on application HK\$
500	2,984.80	7,000	41,787.22	50,000	298,480.12	700,000	4,178,721.65
1,000	5,969.60	8,000	47,756.82	50,000 60,000	358,176.13	800,000	4,775,681.88
1,500	8,954.40	9.000	53,726.43	70,000	417,872.16	900,000	5,372,642.11
2,000	11,939.21	10,000	59,696.03	80,000	477,568.19	1,000,000	5,969,602.36
2,500	14,924.00	15,000	89,544.03	90,000	537,264.21	2,000,000	11,939,204.70
3,000	17,908.81	20,000	119,392.05	100,000	596,960.24	3,000,000	17,908,807.06
3,500	20,893.61	25,000	149,240.06	200,000	1,193,920.46	4,000,000	23,878,409.40
	,	,	·				
4,000	23,878.42	30,000	179,088.08	300,000	1,790,880.70	5,000,000	29,848,011.76
4,500	26,863.21	35,000	208,936.08	400,000	2,387,840.95	6,690,500 ⁽¹⁾	39,939,624.52
5,000	29,848.01	40,000	238,784.09	500,000	2,984,801.18		
6,000	35,817.61	45,000	268,632.11	600,000	3,581,761.41		

(1) Maximum number of Hong Kong Offer Shares you may apply for.

No application for any other number of Hong Kong Offer Shares will be considered and any such application is liable to be rejected.

EXPECTED TIMETABLE⁽¹⁾

If there is any change in the following expected timetable of the Hong Kong Public Offering, we will issue an announcement in Hong Kong to be published on the websites of the Stock Exchange at www.hkexnews.hk and our Company at www.xikang.com.

Hong Kong Public Offering commences
Latest time to complete electronic applications under
White Form eIPO service through the designated
website <u>www.eipo.com.hk</u> ⁽²⁾ 11:30 a.m. on Thursday, September 21, 2023
Application lists of the Hong Kong Public Offering open ⁽³⁾ 11:45 a.m. on Thursday, September 21, 2023
Latest time to (a) complete payment of White Form eIPO applications by effecting Internet banking transfer(s) or PPS payment transfer(s) and (b) giving electronic
application instructions to HKSCC ⁽⁴⁾ 12:00 noon on Thursday,
September 21, 2023

If you are instructing your **broker** or **custodian** who is a CCASS Clearing Participant or a CCASS Custodian Participant to give **electronic application instructions** via CCASS terminals to apply for the Hong Kong Offer Shares on your behalf, you are advised to contact your **broker** or **custodian** for the latest time for giving such instructions which may be different from the latest time as stated above.

Announcement of the final Offer Price, the level of indications of interest in the International Offering, the level of applications in the Hong Kong Public Offering and the basis of allocation of the Hong Kong Offer Shares to be published on the websites of the Stock Exchange at <u>www.hkexnews.hk</u> and our Company at <u>www.xikang.com</u> on or before⁽⁶⁾ Wednesday, September 27, 2023

EXPECTED TIMETABLE⁽¹⁾

The results of allocations in the Hong Kong Public Offering (with successful applicants' identification document numbers, where appropriate) to be available through a variety of channels, including:

 in the announcement to be posted on our website and the website of the Hong Kong Stock Exchange at <u>https://www.xikang.com</u> and <u>www.hkexnews.hk</u>, respectively Wednesday, September 27, 2023
 from the designated results of allocations website at www.iporesults.com.hk (alternatively: English https://www.eipo.com.hk/en/Allotment; Chinese https://www.eipo.com.hk/en/Allotment; Chinese https://www.eipo.com.hk/en/Allotment; Chinese https://www.eipo.com.hk/en/Allotment; Chinese https://www.eipo.com.hk/en/Allotment; With a "search by ID" function from
 from the allocation results telephone enquiry by calling +852 2862 8555 between 9:00 a.m. and 6:00 p.m. from
Share certificates in respect of wholly or partially successful applications to be dispatched/collected or deposited into CCASS on or before ⁽⁶⁾ Wednesday, September 27, 2023
White Form e-Refund payment instructions/refund cheques in respect of wholly or partially successful applications (if applicable) or wholly or partially unsuccessful applications to be dispatched/collected on or before ⁽⁸⁾ Wednesday, September 27, 2023
Dealings in Shares on the Stock Exchange to commence on

⁽¹⁾ All times and dates refer to Hong Kong local time and date, except as otherwise stated.

⁽²⁾ You will not be permitted to submit your application through the designated website at <u>www.eipo.com.hk</u> after 11:30 a.m. on the last day for submitting applications. If you have already submitted your application and obtained a payment reference number from the designated website prior to 11:30 a.m., you will be permitted to continue the application process (by completing payment of application monies) until 12:00 noon on the last day for submitting applications, when the application lists close.

⁽³⁾ If there is a typhoon warning signal number 8 or above, an announcement of "extreme conditions" caused by a super typhoon by the Government of Hong Kong in accordance with the revised "Code of Practice in Times of Typhoons and Rainstorms" issued by the Hong Kong Labour Department in June 2019 and/or a "black" rainstorm warning at any time between 9:00 a.m. and 12:00 noon on Thursday, September 21, 2023 the application lists will not open on that day. See "How to Apply for Hong Kong Offer Shares – 10. Effect of Bad Weather on the Opening of the Application Lists" in this prospectus.

EXPECTED TIMETABLE⁽¹⁾

- (4) Applicants who apply for Hong Kong Offer Shares by giving electronic application instructions to HKSCC should refer to "How to Apply for Hong Kong Offer Shares – 6. Applying by Giving Electronic Application Instructions to HKSCC via CCASS" in this prospectus.
- (5) The Price Determination Date is expected to be on or around Thursday, September 21, 2023 and, in any event, not later than Wednesday, September 27, 2023 or such other date as agreed between parties. If, for any reason, the Offer Price is not agreed between the Sole Overall Coordinator (for itself and on behalf of the Underwriters) and our Company by Wednesday, September 27, 2023 or such other date as agreed between parties, the Global Offering will not proceed and will lapse.
- (6) Share certificates are expected to be issued on Wednesday, September 27, 2023 but will only become valid evidence of title provided that the Global Offering has become unconditional in all respects and neither of the Underwriting Agreements has been terminated in accordance with its terms, which is scheduled to be around Thursday, September 28, 2023. Investors who trade Shares on the basis of publicly available allocation details before the receipt of Share certificates and before they become valid evidence of title do so entirely of their own risk.
- (7) None of the websites or any of the information contained on the website forms part of this prospectus.
- (8) e-Refund payment instructions/refund cheques will be issued in respect of wholly or partially unsuccessful applications and in respect of wholly or partially successful applications if the Offer Price is less than the price per Offer Share payable on application. Part of the applicant's Hong Kong identity card number or passport number, or, if the application is made by joint applicants, part of the Hong Kong identity card number or passport number of the first-named applicant, provided by the applicant(s) may be printed on the refund check, if any. Such data would also be transferred to a third party for refund purposes. Banks may require verification of an applicant's Hong Kong identity card number or passport number of the refund check. Inaccurate completion of an applicant's Hong Kong identity card number or passport number or delay encashment of the refund check.
- (9) Applicants who have applied on White Form eIPO for 1,000,000 or more Hong Kong Offer Shares may collect any refund checks (where applicable) and/or Share certificates in person from our Hong Kong Share Registrar, Computershare Hong Kong Investor Services Limited at Shops 1712-1716, 17th Floor, Hopewell Centre, 183 Queen's Road East, Wanchai, Hong Kong from 9:00 a.m. to 1:00 p.m. on Wednesday, September 27, 2023 or such other date as notified by us as the date of dispatch/collection of Share certificates/e-Refund payment instructions/refund checks. Applicants being individuals who are eligible for personal collection may not authorize any other person to collect on their behalf. Individuals must produce evidence of identity acceptable to our Hong Kong Share Registrar at the time of collection.

Applicants who have applied for Hong Kong Offer Shares through CCASS EIPO service should refer to the section headed "How to Apply for Hong Kong Offer Shares – 15. PERSONAL COLLECTION – (ii) If You Apply via Electronic Application Instructions to HKSCC" for details.

Applicants who have applied through the **White Form eIPO** service and paid their applications monies through single bank accounts may have refund monies (if any) dispatched to the bank account in the form of e-Refund payment instructions. Applicants who have applied through the **White Form eIPO** service and paid their application monies through multiple bank accounts may have refund monies (if any) dispatched to the address as specified in their application instructions in the form of refund checks by ordinary post at their own risk.

Share certificates (if applicable) and/or refund checks for applicants who have applied for less than 1,000,000 Hong Kong Offer Shares and any uncollected Share certificates (if applicable) and/or refund checks will be dispatched by ordinary post, at the applicants' risk, to the addresses specified in the relevant applications.

Further information is set out in the sections headed "How to Apply for Hong Kong Offer Shares – 13. Refund of Application Monies" and "How to Apply for Hong Kong Offer Shares – 14. Despatch/Collection of Share Certificates and Refund Monies" in this prospectus.

The above expected timetable is a summary only. You should read carefully the sections headed "Underwriting," "Structure of the Global Offering" and "How to Apply for Hong Kong Offer Shares" in this prospectus for details relating to the structure of the Global Offering, procedures on the applications for Hong Kong Offer Shares and the expected timetable, including conditions, effect of bad weather and the dispatch of refund cheques and Share certificates.

CONTENTS

This prospectus is issued by our Company solely in connection with the Hong Kong Public Offering and the Hong Kong Offer Shares and does not constitute an offer to sell or a solicitation of an offer to subscribe for or buy any security other than the Hong Kong Offer Shares. This prospectus may not be used for the purpose of, and does not constitute, an offer to sell or a solicitation of an offer to subscribe for or buy any security in any other jurisdiction or in any other circumstances. No action has been taken to permit a public offering of the Offer Shares or the distribution of this prospectus in any jurisdiction other than Hong Kong. The distribution of this prospectus and the offering and sale of the Offer Shares in other jurisdictions are subject to restrictions and may not be made except as permitted under the applicable securities laws of such jurisdictions pursuant to registration with or authorization by the relevant securities regulatory authorities or an exemption therefrom.

You should rely only on the information contained in this prospectus and the application forms to make your investment decision. We have not authorized anyone to provide you with information that is different from what is contained in this prospectus. Any information or representation not included in this prospectus must not be relied on by you as having been authorized by us, the Sole Sponsor, the Sole Overall Coordinator, the Joint Global Coordinators, the Joint Bookrunners, the Joint Lead Managers, the Underwriters, any of our or their respective directors, officers, employees, agents or representatives of any of them, or any other person or party involved in the Global Offering. Information contained on our website, located at <u>www.xikang.com</u>, does not form part of this prospectus.

Page

Expected Timetable	iii
Contents	vi
Summary	1
Definitions	30
Glossary of Technical Terms	44
Forward-Looking Statements	47
Risk Factors	49
Waivers from Strict Compliance with the Listing Rules and Exemptions from the Companies (Winding Up and Miscellaneous Provisions) Ordinance.	100

CONTENTS

Information about th	is Prospectus and the Global Offering	108
Directors and Parties	Involved in the Global Offering	113
Corporate Informatio)n	118
Industry Overview		121
Regulatory Overview		143
History, Reorganizati	on and Corporate Structure	178
Relationship with New	usoft Corporation and Neusoft Holdings	199
Business		202
Contractual Arrange	ments	318
Connected Transactio	ons	337
Directors and Senior	Management	354
Substantial Sharehold	ders	369
Share Capital		371
Cornerstone Investor	S	375
Financial Information	n	381
Future Plans and Use	e of Proceeds	445
Underwriting		449
Structure of the Glob	oal Offering	460
How to Apply for Ho	ng Kong Offer Shares	471
Appendix I –	Accountant's Report	I-1
Appendix II –	Unaudited Pro Forma Financial Information	II-1
Appendix III –	Summary of the Constitution of the Company and the Cayman Islands Companies Laws	III-1
Appendix IV –	Statutory and General Information	IV-1
Appendix V –	Documents Delivered to the Registrar of Companies and Available on Display	V-1

This summary aims to give you an overview of the information contained in this prospectus. As this is a summary, it does not contain all the information that may be important to you. You should read the entire document before you decide to invest in the Offer Shares.

There are risks associated with any investment. Some of the risks in investing in the Offer Shares are set out in "Risk Factors" of this prospectus. You should read that section carefully before you decide to invest in the Offer Shares.

OVERVIEW

Our Company

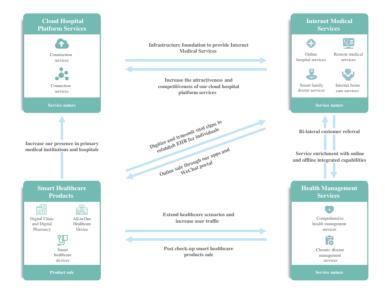
We developed China's first city-specific cloud hospital platform, according to Frost & Sullivan, and nurtured a cloud hospital network that connects local governments, medical institutions, patients and insurers to enable equitable access to medical resources and more effective and efficient delivery of healthcare. Through the cloud hospital network, we facilitate the delivery of Internet medical services, including online hospital services, remote medical services, smart family doctor services and Internet home care services. We also provide health management services and offer smart healthcare products. According to Frost & Sullivan, as of March 31, 2023, we are the largest cloud hospital network in China in terms of the number of cities covered.

Digital healthcare is the integration of information technology with medical resources and practices to create new healthcare service platforms and infrastructure, and to enable stakeholders to deliver more precise and customized care with improved quality and equitable access. Through digital healthcare, we help relevant stakeholders realize healthcare transformation to achieve digital connection between online and offline settings, inside and outside of medical institutions and among medical institutions, and solve diverse and systemic problems facing the healthcare system. We believe that the core value of cloud-based healthcare should reside with empowering all participants in the healthcare system, to align with all relevant stakeholders' interests without disrupting the system as a whole.

As of December 31, 2020 and March 31, 2023, our network grew from 24 to 29 city-specific cloud hospital platforms in China. As of the same dates, 1,796 to 2,500 hospitals were connected to our cloud hospital network, respectively. We believe our cloud hospital platforms can generate strong network effects as more hospitals and other participants join our platforms over time to expand the depth and breadth of medical resources available and the reach to an ever-larger group of healthcare consumers, resulting in a virtuous cycle in sustaining our growth.

Our Solutions

We have created a portfolio of solutions designed to empower the participants in the healthcare system to improve overall efficiency and effectiveness. The following diagram illustrates the relationships among our four business segments and the synergistic effects generated among them:



Our solutions are designed to generate synergistic effects among themselves. Our cloud hospital platform services, serving as the entry point of our solutions, connect the healthcare participants to our cloud infrastructure, thereby allowing them access to our SaaS tools and medical service modules. Our Internet medical services empower medical institutions to offer convenient and one-stop online and offline integrated medical services inside and outside of medical institutions to patients throughout the full healthcare cycle. We also provide offline health management services through our own medical institutions to individuals and institutional clients, so as to enable them or their employees to manage health alongside our Internet medical services. Furthermore, smart healthcare products have enriched the healthcare scenarios so that our solutions can benefit the end patients and healthcare consumers, and created room for us to further enrich our service offerings. We expect our solutions to further attract healthcare participants to our platforms and increase quality medical resources available through our platforms, thereby resulting in a virtuous cycle for our sustainable growth.

Our cloud hospital platforms are an important feature of our solutions, particularly the cloud hospital platform services and Internet medical services. Such city-specific cloud hospital platforms are typically established through the offering of our cloud hospital platform services, and are utilized to facilitate the offering of the Internet medical services, while the maintenance and upgrade of such platforms further drive the growth of our cloud hospital platform services. These platforms can aggregate and organize the health data generated through our healthcare products, along with the EMRs and other health data from our customers of the cloud hospital platform services as well as EHRs from our provision of health management services, to produce more accurate personal health profiles that allow the delivery of more precise and personalized care.

The following table sets forth certain details of our solutions:

Business segment	Business model and target customers	0	ffering	Revenue model
Cloud Hospital Platform Services	Provide technology solutions to local governments and medical institutions	 Platform construction services 	Constructing or upgrading the cloud hospital platforms or independent cloud hospital systems	Revenue recognized from service fees which are priced considering the function requirement and complexity of each construction or upgrade project, and consisting of both one-off and recurring projects
	Provide technology solutions to medical institutions and insurers	 Platform connection services 	Connecting medical institutions to our cloud hospital platforms, allowing them access to a variety of digital healthcare functions	Annual connection fee, while mostly free for primary medical institutions, and consisting of mostly recurring projects
Internet Medical Services	Directly provide or facilitate medical institutions to provide patients with online and offline integrated medical services	- Online hospital services	Smart hospital services, online medical consultation and prescription processing services and value-added follow-up management services, which are not available under the traditional offline hospital setting	Service fees income from patients and institutions on a gross basis for services rendered by the medical professionals at or registered with our own medical institutions; or platform management fees from third-party
		- Remote medical services	Services that help primary medical institutions expand their service capabilities to provide remote diagnosis, remote consultation and bidirectional referral services with the assistance of (specialists from) large hospitals	medical institutions as a percentage of service fees received by the third-party medical institutions from patients on a net basis
		 Smart family doctor services 	Allowing patients and other healthcare consumers to sign up for family doctors to help with their general medical needs	
		 Internet home care services 	Primarily online matching of patients and nurses to conduct professional care services at the patients' premises	

Business segment	Business model and target customers	01	ffering	Revenue model
Health Management Services Provide health management services to individuals and institutional clients (who purchase the services for the benefit of their employees), including government agencies, corporations, banks and insurers	 Comprehensive health management services Chronic disease 	Offline health check-ups through our own medical institutions and online health management services provided by our online health management professionals Chronic disease condition	Typically service fees charged on the scope of services of the health management packages selected, the number of employees of the institutional clients to be	
		management services	monitoring, healthcare news feed services and intervention planning services based on the individuals' chronic disease conditions	covered, and the duration of such package
Smart Healthcare Products	Sell smart healthcare products to local governments and primary medical institutions	 Products embedded with IoT technology that meet the needs of primary medical institutions to enhance their operational efficiency 	Digital Clinic and Digital Pharmacy products, All-in- One Healthcare Devices, among others, to facilitate remote medical consultations, drug delivery and establish EHRs for individuals	Pricing based on purchase price of devices, plus cost of software and services components, if any
	Sell smart healthcare products to corporations and individuals	 Products that meet the needs of individuals for personal health management 	Smart blood pressure monitors, smart blood glucose meters, and smart wearables, among others	

The following table sets forth our revenue breakdown by business line for the periods indicated:

		Yea	ar ended I	December	31,			Three M ended M		
	20	2020 2021 2022			2022		2023			
			(RMB in thousands, except for pe				0	s) dited)		
Cloud hospital platform										
services	78,611	15.6%	127,967	20.8%	122,369	17.8%	13,659	12.8%	9,274	11.3%
Internet medical services .	55,057	11.0%	93,407	15.2%	137,834	20.1%	29,353	27.6%	33,018	40.2%
- Online hospital										
services	49,240	9.8%	80,144	13.0%	117,972	17.2%	25,789	24.2%	25,794	31.4%
- Remote medical										
services	4,325	0.9%	10,248	1.7%	13,871	2.0%	2,321	2.2%	4,915	6.0%
- Smart family doctor										
services ⁽¹⁾	_	_	_	_	_	_	_	_	_	_
- Internet home care										
services	1,492	0.3%	3,015	0.5%	5,991	0.9%	1,243	1.2%	2,309	2.8%
Health management										
services	222,465	44.2%	240,918	39.2%	209,199	30.4%	20,702	19.4%	35,411	43.1%
Smart healthcare										
products	146,875	29.2%	152,010	24.8%	218,013	31.7%	42,781	40.2%	4,466	5.4%
Total	503,008	100.0%	614,302	100.0%	687,415	100.0%	106,495	100.0%	82,169	100.0%

We do not charge fees for smart family doctor services. (1)

We generally leverage the following means to acquire customers for each of our business lines:

Cloud Hospital Platform Services. For cloud hospital platform services, we typically utilize our internal customer resources and designate personnel to source the latest tender and bidding opportunities for obtaining new projects from local governments and hospitals. We acquire most of our customers through tender and bidding process, with historical bidding success rate over 80%. For more details on the tender and bidding process, see "Business – Our Customers – Project Tender and Bidding." In particular, for establishing city-specific cloud hospital platforms, we designate personnel for evaluating the market potential of city candidates in terms of various factors such as the population size, maturity of local medical and information infrastructure, extensiveness of medical networks, regulatory dynamics and public awareness and acceptance of our solutions on a periodic basis, and for continually monitoring tender and bidding opportunities available in different regions. We also regularly communicate with medical institution customers to understand their latest needs for digital healthcare infrastructure related services.

Internet Medical Services. For Internet medical services, we typically acquire customers through traffic brought by connected medical institutions, and synergy from health management services and smart healthcare products.

Health Management Services. For health management services, we typically acquire customers through marketing to institutional customers, traffic brought by offline medical institutions, and synergy from Internet medical services.

Smart Healthcare Products. For smart healthcare products, we typically acquire customers through marketing and business development activities to institutional customers. We regularly communicate with potential customers to gauge their demand for smart healthcare products, and designate personnel for continually monitoring tender and bidding opportunities available in the market.

Meanwhile, we continue to focus on improving customers' satisfaction through optimizing our solutions for purposes of retaining our existing customers.

The following table sets forth some details on our solutions' competitive landscape:

Business segment	Sub-industry	Type of competitors		
Cloud hospital platform services	Digital healthcare infrastructure industry	Healthcare IT solution providers, such as traditional IT solution companies with business footprint in the healthcare industry, as well as specialized health-tech companies		

Business segment	Sub-industry	Type of competitors		
Internet medical services	Digital medical services industry	Digital medical services companies, such as online medical appointment making and consultation platform companies and online prescription processing platform companies		
Health management services	Digital health management industry	Health management service companies, such as franchise of private health check-up companies and the health check-up departments of public hospitals		
Smart healthcare products	Digital consumer healthcare products and services industry	Digital health product companies, such as medical equipment companies and traditional IoT product companies with healthcare offering		

For more details, see "Industry Overview – The PRC Digital Healthcare Services Market – Competitive Landscape."

Our competitive edges for each of our business lines over our peers are as follows:

Cloud Hospital Platform Services. Our competitive edges for cloud hospital platform services mainly include: (i) a comprehensive suite of six function modules developed leveraging our deep understanding of the needs of hospitals accumulated through 35,600 medical institutions as of March 31, 2023 connected to our platform, which caters to the needs of our platform users and can be modified and tailored for different contexts; (ii) economies of scale and reduced development and implementation costs of establishing new cloud hospital platforms, benefiting from years of expertise and experience in developing and operating such platforms, as we developed China's first city-specific cloud hospital platform in Ningbo in 2015; and (iii) solid business development capabilities and relationships with local governments and medical institution customers, given our established market position and first-mover advantages within respective cities.

Internet Medical Services. Our competitive edges for Internet medical services mainly include: (i) rich medical resources connected through city-specific cloud hospital platforms which provide wide geographical coverage of 29 cities and Zhejiang province and adequate supply of medical professionals including 116,500 doctors and 46,000 nurses registered with our cloud hospital platforms as of March 31, 2023; (ii) support from local governments and medical institutions, with Internet medical services payable by social medical insurance such as in Ningbo and Shenyang; (iii) quality services safeguarded by our quality control measures, as well as the three provincial-level Internet healthcare service supervision platforms operated by us in Jiangsu, Liaoning and Yunnan provinces; and (iv) user traffic synergy brought by our health management services operated through our chain of ten self-owned medical institutions, with 480,000 times of health management services Internet medical services after health check-up services.

Health Management Services. Our competitive edges for health management services mainly include: (i) better user experience than with other traditional offline health check-up service providers realized through our offering of Internet medical services, as users of the health management services can store their EHR via an online portal and seek Internet medical services if any health issue is identified; (ii) quality services and well-established reputation in regional markets, through our chain of ten self-owned medical institutions, with an average gross floor area of 3,000 square meters and an average of 50 to 70 employees; and (iii) strong business development capabilities with institutional customers, with over 70% of segment revenue contribution from institutional customers during the Track Record Period.

Smart Healthcare Products. Our competitive edges for smart healthcare products mainly include: (i) quality value-added features of products that can digitize and transmit vital signs and test results to our platforms, and facilitate remote medical consultations by users through our platforms; and (ii) a portfolio of smart healthcare products that target at institutional settings developed with our deep understanding accumulated from 27,900 primary medical institutions where our All-in-One Healthcare Devices were present as of March 31, 2023, among other advantages.

Key Operational Data

The number of medical institutions connected to our platform increased stably during the Track Record Period from 30,885 as of December 31, 2020 to 35,600 as of March 31, 2023. The majority of the primary medical institutions are connected to our platform for free, mostly providing smart family doctor services through our platform. Meanwhile, medical institutions that pay a fee for our platform connection services are largely hospitals. As of December 31, 2020, 2021 and 2022 and March 31, 2023, the total number of medical institutions that contributed revenue to our cloud hospital platform services segment was 242, 138, 145 and 107 respectively. We believe that the primary medical institutions connected to our platform can drive user traffic for the Internet medical services, thus bringing synergistic effects. For more details about the synergistic effects, see "Business – Our Solutions – Cloud Hospital Platform Services – For medical institutions" in this prospectus.

As of March 31, 2023, we had a chain of ten self-owned medical institutions with an average gross floor area of 3,000 square meters and an average of 50 to 70 employees located in nine cities. As of December 31, 2020, 2021 and 2022 and March 31, 2023, we had a team of approximately 61,200, 102,200, 113,000 and 116,500 doctors, respectively, registered with our cloud hospital platforms. As of the same dates, there were approximately 10,300, 16,500, 38,000 and 46,000 nurses, respectively, registered with our cloud hospital platforms.

Internet Medical Services and Health Management Services

The following table summarizes the volumes of the services offered over our cloud hospital platforms for the periods indicated:

	Year e	nded December 3	Three M ended Ma			
	2020	2021	2021 2022		2023	
		(ir	thousands)			
Online consultations	512.9	1,111.4	1,674.0	288.0	374.0	
Prescriptions processed	925.8	787.0 ⁽²⁾	839.0	190.0	$178.0^{(3)}$	
Remote medical services	701.0	860.6	1,067.0	161.0	369.0	
Smart family doctor services ⁽¹⁾ .	1,417.6	2,306.6	5,218.0	146.0	572.0	
Internet home care services	16.4	29.9	54.0	10.0	18.0	
Health management services	475.0	525.9	480.0 ⁽³⁾	53.0	71.0	

- (1) Though we did not charge fees for smart family doctor services and did not generate revenue from such services accordingly during the Track Record Period, we expect the family doctors to act as an entrance point to our solutions for residents.
- (2) The volume of prescriptions processed decreased in 2021 compared to 2020 mainly because most of the prescriptions processed in 2020 arose from pharmacies connected to our platforms which did not arise from online consultations and were uploaded by patients and redeemed upon approval by pharmacists over our platform, and as we deprioritized processing prescriptions arising from pharmacies and switched focus to processing prescriptions arising from online consultations over our cloud hospital platform, for which we charge service fees, the prescriptions processed arising from pharmacies decreased both in absolute amount and as a percentage. In 2020, 2021 and 2022 and the three months ended March 31, 2022 and 2023, there were approximately 150,100, 342,700, 530,000, 115,000 and 105,000 prescriptions arising directly from online consultations processed over our platforms, respectively.
- (3) The volume of prescriptions processed decreased in the three months ended March 31, 2023 compared to the same period of 2022, mainly because the demand for online prescription processing services was higher in the first quarter of 2022 amid the COVID-19 pandemic, whereas in the first quarter of 2023, the demand for online prescription processing services normalized.
- (4) The volume of health management services decreased in 2022 compared to 2021 mainly because we suspended the operations of eight medical institutions for different durations in the first three quarters of 2022 due to the COVID-19 outbreaks in Shanghai, Shenyang, Chongqing, Xi'an, Hefei, Dandong, Fuzhou and Chengdu in such period.

The following table sets forth the common price range charged for (i) the online consultation services and (ii) the prescription processing services arising directly from the provision of the online consultation services during the periods indicated:

	,	Year ended December 3	Three Months ended March 31,		
	2020	2021	2022	2022	2023
			(RMB)		
Online consultation services	5 to 500, depending on the types of consultation provided and the qualifications of doctors	5 to 500, depending on the types of consultation provided and the qualifications of doctors	5 to 500, depending on the type of consultation provided and the qualifications of doctors	5 to 500, depending on the type of consultation provided and the qualifications of doctors	5 to 500, depending on the type of consultation provided and the qualifications of doctors
Prescription processing services arising directly from the online consultation services	20 to 100	50 to 300	50 to 1,000	50 to 1,000	50 to 1,000

Smart Healthcare Products

Our smart healthcare product offerings mainly include Digital Clinic and Digital Pharmacy products and All-in-One Healthcare Devices. Depending on customer needs, we may bundle complementary services that connect Digital Clinic and Digital Pharmacy products to particular health systems or platforms and price such bundle at prices ranging from RMB50,000 to RMB200,000. We price our All-in-One Healthcare Devices at prices ranging from RMB5,000 to RMB20,000. In 2020, 2021 and 2022 and the three months ended March 31, 2022 and 2023, the sales volumes of our Digital Clinic and Digital Pharmacy products were 191, 188, 178, 15 and 13, respectively. In the same years, the sales volume of our All-in-One Healthcare Devices were 1,994, 4,144, 815, 236 and 33, respectively. The decrease in sales volume of our All-in-One Healthcare Devices in 2022 compared to 2021 is mainly due to our securing of more large contracts from institutional clients in 2021, particularly attributable to our cooperation with local health administrations to provide such devices to primary medical institutions. The decrease in sales volume of our All-in-One Healthcare Devices in the three months ended March 31, 2023 compared to the same period of 2022 is mainly due to decreased or delayed effort by customers such as local governments in the provision of smart healthcare products at primary medical institutions. Certain customers reduced purchases of, or postponed project bidding in relation to purchases of, smart healthcare products in the first quarter of 2023, as they allocated less budget to such purchases during the post-pandemic transition. As of March 31, 2023, our All-in-One Healthcare Devices were present at approximately 27,900 primary medical institutions.

City-specific Cloud Hospital Platforms

According to Frost & Sullivan, we are China's first city-specific cloud hospital platform provider. We devote our resources to establishing the presence of our cloud hospital platforms at city level, through which we incorporate our cloud hospital platform services, Internet medical services and health management services to develop end-to-end solutions for specific cities. As of December 31, 2020, 2021 and 2022 and March 31, 2023, our network consisted of 24, 28, 29 and 29 city-specific cloud hospital platforms in China, respectively. The 29 city-specific cloud hospital platforms as of March 31, 2023 are primarily located in three regions, (i) the Yangtze River Delta (such as Ningbo), (ii) Southern China (such as Chongqing) and (iii) Northern China (such as Shenyang). These platforms covered a population of approximately 137.0 million in aggregate and the total medical expenditure in the relevant regions amounted to approximately RMB165.9 billion in 2021.

The development of each city-specific cloud hospital platform progresses at varied paces, depending on a number of factors, including the population size, maturity of local medical and information infrastructure, extensiveness of medical networks, regulatory dynamics, the public awareness and acceptance of our solutions. We tailor development strategies based on such factors, providing different services as different entry points or selecting different types of medical institutions to initiate contact with. For details, see "Business – City-specific Cloud Hospital Platforms."

OUR STRENGTHS

We believe the following competitive strengths contribute to our success and position us for continued growth:

- China's largest cloud hospital network committed to transforming the delivery of care;
- Replicable and scalable cloud hospital platform model;
- Comprehensive solution portfolio to realize continuity through the full cycle of healthcare;
- In-depth understanding of medical specialties to integrate quality medical resources and ensure quality of healthcare delivery; and
- Visionary management team and industry-leading and supportive shareholders.

OUR STRATEGIES

We intend to pursue the following strategies to realize our mission to empower healthcare transformation through information technology:

- Further expand our cloud hospital network;
- Enrich specialized healthcare service offerings and clinical application settings;
- Continually strengthen our technology and data capabilities;
- Improve quality control of healthcare services; and
- Selectively pursue strategic cooperation and mergers and acquisitions.

OUR CUSTOMERS AND SUPPLIERS

The following table sets forth our major types of customers by business line:

Business line	Major types of customers
Cloud hospital platform services	Local governments, medical institutions and insurers
Internet medical services	Individuals, medical institutions and corporations
Health management services	Corporations and individuals
Smart healthcare products	Local governments, medical institutions, insurers,
	corporations and individuals

In 2020, 2021 and 2022 and the three months ended March 31, 2023, our five largest customers accounted for 16.2%, 14.3%, 20.1% and 13.7% of our total revenue, respectively. During the same periods, our largest customer contributed 5.0%, 3.3%, 11.2% and 4.0% of our total revenue, respectively.

We focus on customers in the public sector in the cloud hospital platform services and smart healthcare products segments. We are also exposed to the risk of any payment delay from them. See "Financial Information – Description of Certain Components of Our Consolidated Statements of Financial Position – Trade Receivables."

The following table sets forth our major types of suppliers by business line:

Business line	Major types of suppliers
Cloud hospital platform services	IDC service providers, providers of terminal software and
	hardware equipment, system integration service providers
	and network service providers
Internet medical services	Medical professionals and pharmaceutical companies
Health management services	Medical equipment manufacturers, test kit producers and
	medical specimen delivery companies
Smart healthcare products	Medical equipment manufacturers

In 2020, 2021 and 2022 and the three months ended March 31, 2023, purchases from our five largest suppliers accounted for 41.2%, 33.5%, 34.0% and 50.7%, respectively, of our total purchases. During the same periods, purchases from our single largest supplier accounted for 15.7%, 14.3%, 15.9% and 36.9%, respectively, of our total purchases.

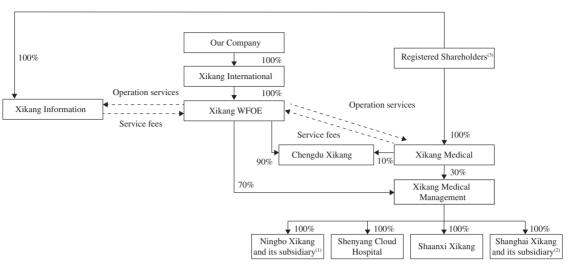
In 2020, 2021 and 2022, Neusoft Corporation was among our five largest suppliers. In the three months ended March 31, 2023, Neusoft Corporation and Neusoft Medical Systems Co., Ltd. (a company in which Neusoft Corporation held 29.94% of equity interests and Neusoft Holdings, the single largest shareholder of Neusoft Corporation, held 15.51% of equity interests) were among our five largest customers. See "Business – Our Customers" and "Business – Our Suppliers."

PRE-IPO INVESTMENT

Since the incorporation of our Company, we have completed two rounds of Pre-IPO Investments. Our Company issued ordinary Shares, Class A Ordinary Shares, Class B Ordinary Shares and Class C Ordinary Shares to the relevant Pre-IPO Investors, namely Kingset Ventures, Noble Investment, Syn Invest, PICC P&C, Alps Alpine and First Care, between 2015 and 2020. For details of the Pre-IPO Investments and background of the Pre-IPO Investors, see "History, Reorganization and Corporate Structure – Pre-IPO Investments."

CONTRACTUAL ARRANGEMENTS

Our Company operates certain businesses that are subject to foreign investment restrictions under current PRC laws and regulations. In order to comply with such laws and regulations, while availing ourselves of international capital markets and maintaining effective control over all of our operations, we control our Consolidated Affiliated Entities through the Contractual Arrangements entered into on May 18, 2021. Pursuant to the Contractual Arrangements, we have effective control over and are entitled to receive all the economic benefits generated by the businesses currently operated by the Consolidated Affiliated Entities. For details, see "Contractual Arrangements" in this prospectus.



The following simplified diagram illustrates our Contractual Arrangements:

denotes direct legal and beneficial ownership in the equity interest

- - - denotes contractual relationships under the Contractual Arrangements

- (1) The subsidiary of Ningbo Xikang refers to Ningbo Cloud Hospital Co., Ltd. (寧波雲醫院有限公司).
- (2) The subsidiary of Shanghai Xikang refers to Shanghai Xikang Clinic Co., Ltd. (上海熙康門診部有限公司).
- (3) As of the Latest Practicable Date, each of Xikang Medical and Xikang Information is held as to 80% by Ms. Zong Wenhong, our executive Director and chief executive officer and 20% by Ms. Wang Shuli, our vice president and chief financial officer. Notwithstanding that each of the Registered Shareholders may hold limited beneficial interest in the Company's issued share capital upon the Listing, the Group has adopted the following safeguards to manage the potential risks arising from the Contractual Arrangements:
 - (A) The Contractual Arrangements enable WFOE to exercise effective control over Xikang Medical and Xikang Information. No event of default has ever occurred since our current contractual arrangements were put in place and we have not experienced any practical difficulties in enforcing the contractual arrangements. The contractual arrangements agreements are binding upon both of the Registered Shareholders, which are in compliant with the requirements of the HKEX-LD43-3;
 - (B) According to the Contractual Arrangements, the Registered Shareholders entered into the Exclusive Option Agreements (defined below), pursuant to which the Registered Shareholders unconditionally and irrevocably agree to grant Xikang WFOE an exclusive option to purchase all or part of the equity interests in our Onshore Holdcos, as the case may be, for the minimum amount of consideration permitted by applicable PRC laws. Further, the Registered Shareholders and Xikang WFOE also entered into the Equity Pledge Agreements (defined below), according to which the Registered Shareholders unconditionally and irrevocably pledged all of the equity interests in the Onshore Holdcos to Xikang WFOE in order to guarantee Onshore Holdcos' and their respective Registered Shareholders' performance of obligations under the Contractual Arrangements; and
 - (C) The Group is managed centrally by the Board and the senior management members as disclosed in "Directors and Senior Management" of the Prospectus, who are primarily responsible for the day-to-day and overall management of the business and operations of the Group. As members of the senior management, Ms. Zong Wenhong and Ms. Wang Shuli, being the Registered Shareholders, are dedicated to carrying out decisions made centrally by the Board and senior management of the Group.

For risks relating to the Contractual Arrangements, see "Risk Factors – Risks Relating to Our Contractual Arrangements."

CONTINUING CONNECTED TRANSACTIONS

We have entered into certain transactions which would constitute non-exempt continuing connected transactions and partially exempt continuing connected transactions under Chapter 14A of the Listing Rules after the Listing. Further particulars about such transactions together with the application for a waiver from strict compliance with the relevant requirements under Chapter 14A of the Listing Rules are set out in "Connected Transactions" of this prospectus.

OUR SUBSTANTIAL SHAREHOLDERS

As of the Latest Practicable Date, Neusoft Corporation indirectly held approximately 28.13% interest of our issued share capital through Neusoft (HK), Neusoft Holdings indirectly held approximately 23.58% interest of our issued share capital through Smartwave, Dongkong International Fifth and Dongkong International Seventh, and PICC P&C directly held approximately 14.41% interest of our issued share capital.

Immediately following completion of the Global Offering presuming the Assumptions, Neusoft Corporation, Neusoft Holdings and PICC P&C will, directly or indirectly, own approximately 23.66%, 19.83% and 12.12%, respectively, of the share capital of our Company. As such, each of Neusoft Corporation, Neusoft Holdings and PICC P&C will constitute a substantial shareholder of the Company under the Listing Rules. For details, see "History, Reorganization and Corporate Structure – Corporate Structure" and "Substantial Shareholders."

Neusoft Corporation does not have any controlling shareholder or actual controller. As of the Latest Practicable Date, Neusoft Holdings was Neusoft Corporation's single largest shareholder, holding approximately 14.36% of its total shares. See "Substantial Shareholders" for details of the shareholding structure of Neusoft Holdings. PICC P&C is a company listed on the Main Board of the Stock Exchange (stock code: 02328) with The People's Insurance Company (Group) of China Limited (中國人民保險集團股份有限公司) being its controlling shareholder.

SHARE OPTION SCHEMES

In order to achieve strategic goals and fuel our development by providing our Directors, senior management and employees with the opportunity to acquire proprietary interests in our Company, we have adopted the Pre-IPO SOS as approved by our Board on March 29, 2019. Meanwhile, in order to provide incentives and rewards to participants for their contributions to, and continuing efforts to promote the interest of, the Company, we have adopted the Post-IPO SOS as approved by our Board on May 27, 2021. The total number of Shares underlying the Pre-IPO SOS shall be no more than 16,320,000 Shares (or 81,600,000 Shares immediately following the Share Subdivision), representing approximately 9.69% of the total issued share capital of the Company immediately after completion of the Global Offering presuming the Assumptions, and the total number of Shares underlying the Post-IPO SOS Shares in issue on the date of the Shares commencing trading on the Stock Exchange. For details, see "Appendix IV – Statutory and General Information – D. Share Option Schemes."

SUMMARY OF HISTORICAL FINANCIAL INFORMATION

The following tables present our summary consolidated financial information for the years or as of the dates indicated. This summary has been derived from our consolidated financial information set forth in the Accountant's Report in Appendix I to this prospectus. The summary consolidated financial data set forth below should be read together with, and is qualified in its entirety by reference to, the consolidated financial information included in the Accountant's Report in Appendix I to this prospectus, including the accompanying notes, and the information set forth in "Financial Information." Our consolidated financial information was prepared in accordance with HKFRS.

	Year er	nded December	Three Months ended March 31,					
	2020	2021	2022	2022	2023			
	(RMB in thousands)							
				(unaudited)				
Revenue from contracts with								
customers	503,008	614,302	687,415	106,495	82,169			
Cost of sales and services	(368,900)	(444,073)	(518,965)	(94,402)	(59,636)			
Gross profit	134,108	170,229	168,450	12,093	22,533			
Selling and marketing expenses Research and development	(96,728)	(135,777)	(126,066)	(30,547)	(22,095)			
expenses	(66,761)	(86,421)	(78,959)	(22,251)	(14,040)			
Administrative expenses	(113,474)	(213,275)	(139,396)	(43,618)	(27,910)			
Operating loss	(155,957)	(253,596)	(195,477)	(73,956)	(39,509)			
Loss before income tax	(203,021)	(292,847)	(238,308)	(83,985)	(46,531)			
Loss for the year/period Loss attributable to:	(198,769)	(294,743)	(243,260)	(84,778)	(47,223)			
Owners of the Company	(196,431)	(296,537)	(241,967)	(83,467)	(47,241)			
Non-controlling interests	(2,338)	1,794	(1,293)	(1,311)	18			

Key Items of Consolidated Statements of Profit or Loss

Non-HKFRS Measures

To supplement our consolidated statements of profit or loss which are presented in accordance with HKFRS, we use adjusted net loss for the year (non-HKFRS measure) and adjusted net loss margin (non-HKFRS measure) as non-HKFRS measures, which are not required by, or presented in accordance with, HKFRS. We believe that the presentation of such non-HKFRS measures when shown in conjunction with the corresponding HKFRS measures provides useful information to potential investors and management in facilitating a comparison of our operating performance from period to period by eliminating potential impacts of certain items, such as share-based compensation expenses and interest expenses for financial liability

for redeemable rights. The use of the non-HKFRS measures has limitations as an analytical tool, and you should not consider it in isolation from, or as a substitute for or superior to, the analysis of our results of operations or financial condition as reported under HKFRS. In addition, the non-HKFRS measures may be defined differently from similar terms used by other companies.

The following table reconciles our adjusted net loss for the year (non-HKFRS measure) to the most directly comparable financial measure in accordance with HKFRS for the periods indicated:

	Year ended December 31,			Three Months ended March 31,		
	2020	2021	2022	2022	2023	
	(RMB in thousands)					
				(unaudited)		
Loss for the year/period Add: Share-based compensation	(198,769)	(294,743)	(243,260)	(84,778)	(47,223)	
expenses	34,044	153,560	79,176	22,754	2,870	
redeemable rights	15,834	15,562	17,162	4,011	274	
Adjusted net loss for the year/period (non-HKFRS						
measure)	(148,891)	(125,621)	(146,922)	(58,013)	(44,079)	

The non-HKFRS measure, adjusted net loss for the year, used by us has been adjusted for (i) share-based compensation expenses and (ii) interest expenses for financial liability for redeemable rights. In particular, the share-based compensation expenses are a non-cash expense arising from granting share-based awards to selected employees. Meanwhile, the redeemable rights arose from an investment agreement entered into by the Company and a certain investor in round C investments, pursuant to which the Company has an obligation to repurchase its ordinary shares issued to this investor in round C investments. The redeemable rights are recognized as a financial liability and will be automatically cancelled upon the Listing. We are not expected to have any additional interest expenses for financial liability for redeemable rights.

	Year ended December 31,			Three Months ended March 31,		
	2020	2020 2021 2022		2022	2023	
			%	(unaudited)		
Adjusted net loss margin (non-HKFRS measure) ⁽¹⁾	(29.6)	(20.4)	(21.4)	(54.5)	(53.6)	

The following table sets forth our adjusted net loss margin (non-HKFRS measure) for the periods indicated:

(1) Adjusted net margin equals adjusted net loss for the year (non-HKFRS measure) divided by revenue for the year and multiplied by 100%. The use of the non-HKFRS measure has limitations as an analytical tool, and you should not consider it in isolation from, or as a substitute for or superior to, the analysis of our results of operations or financial condition as reported under the HKFRS.

Our adjusted net loss (non-HKFRS measure) decreased from RMB148.9 million in 2020 to RMB125.6 million in 2021, and increased to RMB146.9 million in 2022. The increase in our adjusted net loss (non-HKFRS measure) in 2022 was mainly due to a slight decrease in our gross profit and an increase in our net foreign exchange losses, despite decreases in our total operating expenses excluding share-based compensation expenses in 2022 compared to 2021. Our adjusted net loss (non-HKFRS measure) decreased from RMB58.0 million in the three months ended March 31, 2022 to RMB44.1 million in the three months ended March 31, 2023. The decrease in our adjusted net loss (non-HKFRS measure) in the three months ended March 31, 2023 was mainly due to an increase in our gross profit and decreases in the employee benefits expenses of our selling and marketing expenses, research and development expenses and administrative expenses.

Our adjusted net loss margin (non-HKFRS measure) decreased from 29.6% in 2020 to 20.4% in 2021, primarily due to a decrease in the adjusted net loss (non-HKFRS measure) and an increase in the revenue. Our adjusted net loss margin (non-HKFRS measure) increased slightly from 20.4% in 2021 to 21.4% in 2022, mainly due to an increase in the adjusted net loss (non-HKFRS measure), as a result of the reasons stated above. Our adjusted net loss margin (non-HKFRS measure) decreased from 54.5% in the three months ended March 31, 2022 to 53.6% in the three months ended March 31, 2023, primarily due to a decrease in the adjusted net loss (non-HKFRS measure), as a result of reasons stated above.

We were able to achieve revenue growth during the Track Record Period, mainly as the scale of all our four business segments continued to grow, particularly as we experienced increased cooperation with local governments and medical institutions for our cloud hospital platform services and increased service volumes of both our Internet healthcare services and health management services. Meanwhile, we had net loss of RMB198.8 million, RMB294.7 million, RMB243.3 million, RMB84.8 million and RMB47.2 million in 2020, 2021 and 2022 and the three months ended March 31, 2022 and 2023, respectively, primarily because our growing business scale and revenue generated were unable to fully compensate for our various costs and expenses, as we were still at an early stage of monetization and continued to incur significant selling and marketing expenses, research and development expenses and

administrative expenses, particularly employee benefits expenses, share-based compensation expenses, depreciation of property, plant and equipment, depreciation of right-of-use assets and short-term lease expenses, which are relatively fixed costs. In particular, our net loss increased from RMB198.8 million as of December 31, 2020 to RMB294.7 million as of December 31, 2021, mainly attributable to an increase in share-based compensation expenses due to our issuance of Pre-IPO SOS Options to our employees in January 2021. Our net loss decreased to RMB243.3 million as of December 31, 2022, primarily attributable to a decrease in share-based compensation expenses, as well as an increase in net impairment losses on financial assets, and net foreign exchange losses. Our net loss decreased from RMB84.8 million in the three months ended March 31, 2022 to RMB47.2 million in the three months ended March 31, 2023, mainly attributable to an increase in our gross profit and decreases in our selling and marketing expenses, research and development expenses and administrative expenses in the three months ended March 31, 2023. The increase in our gross profit was mainly attributable to the growth of our health management services as we recovered from the COVID-19 pandemic, while the decreases in our selling and marketing expenses, research and development expenses and administrative expenses were mainly attributable to decreases in our share-based compensation expenses and employee benefits expenses. The decrease in our share-based compensation expenses were mainly because we granted Pre-IPO SOS Options before July 2021 and recognized a majority of share-based compensation expenses by the end of 2022, and the decrease in our employee benefits expenses were primarily due to decreases in the number of our selling and marketing personnel, research and development personnel and administrative personnel. For details, see "Financial Information - Consolidated Statements of Comprehensive Income" and "Risk Factors – Risks Relating to Our Business and Industry – We recorded net operating cash outflows throughout the Track Record Period and expect to incur operating losses in the future, and may not be able to achieve or maintain profitability, and we recorded negative equity or net liabilities during the Track Record Period."

		Ye	ar ended Dee	cember 31,				Three M ended Ma		
_	2020		2021		2022		2022		2023	
_	Gross profit	Gross margin (%)								
				(RMB in th	ousands, exce	ept for perc	entages)			
							(unaudit	ed)		
Cloud hospital platform services	29,966	38.1	59,431	46.4	56,539	46.2	6,369	46.6	4,459	48.1
Internet medical services	4,075	7.4	7,369		16,813	12.2	3,829	13.0	4,600	13.9
Health management services	72,170	32.4	88,400	36.7	77,593	37.1	(500)	(2.4)	12,822	36.2
Smart healthcare products	27,897	19.0	15,029	9.9	17,505	8.0	2,395	5.6	652	14.6
Total	134,108	26.7	170,229	27.7	168,450	24.5	12,093	11.4	22,533	27.4

The following table sets forth our gross profit in absolute amounts and as a percentage of revenue, or gross margins, for the periods indicated:

Our cloud hospital platform services segment had relatively high gross margins during the Track Record Period compared to those of the other segments, mainly because the costs of this segment, comprising the costs for development and connection of cloud hospital platforms, are shared among different platforms given the replicability and scalability of our cloud hospital platform model. Our Internet medical services segment had relatively lower gross margins during the Track Record Period, mainly because we adopted competitive pricing strategies to compete in the market. Our health management services segment had generally relatively higher gross margins during the Track Record Period, mainly because we incurred certain costs such as employee benefits expenses of medical professionals, depreciation of medical equipment and lease expenses, which are largely considered as fixed costs. Such fixed costs remained relatively stable regardless of the changes in the scale of our health management services business. Our smart healthcare products segment had relatively low gross margins during the Track Record Period, mainly due to our competitive pricing strategies to increase our market presence among primary medical institutions, which, we believe, will allow us to generate additional synergy from the cloud hospital platform services, Internet medical services and health management services in the long term.

	As	As of March 31,					
	2020	2021	2022	2023			
	(RMB in thousands)						
Total non-current assets	343,120	320,509	298,041	293,942			
Total non-current liabilities	659,430	754,602	920,560	920,759			
Total current assets	611,521	626,338	636,404	540,331			
Total current liabilities	425,617	459,881	460,053	401,087			
Net current assets	185,904	166,457	176,351	139,244			
Total shareholders' deficit	(130,406)	(267,636)	(446,168)	(487,573)			
– Non-controlling interests	2,585	6,909	5,808	5,460			

Key Items of Consolidated Statements of Financial Position

Our net current assets decreased to RMB166.5 million as of December 31, 2021 from RMB185.9 million as of December 31, 2020, primarily due to increased trade payables in line with our business growth which outpaced the increase of trade receivables. Our net current assets further increased to RMB176.4 million as of December 31, 2022, primarily due to increased other current assets, mainly relating to the reclassification of long-term trade receivables due within one year from non-current assets to current assets as of December 31, 2022, partially offset by an increase in trade payables in line with our business growth. Our net current assets decreased to RMB139.2 million as of March 31, 2023 from RMB176.4 million as of December 31, 2022, primarily due to a decrease in cash and cash equivalents, mainly relating to cash used in daily operations.

We had net liabilities of RMB130.4 million, RMB267.6 million, RMB446.2 million and RMB487.6 million as of December 31, 2020, 2021 and 2022 and March 31, 2023, respectively. We recorded net liabilities during the Track Record Period, partly due to our financial liability for redeemable rights. As the redeemable rights will be automatically cancelled upon the

Listing, financial liability for redeemable rights will be re-classified to equity as a result of the automatic conversion into ordinary shares upon the Listing and our net liabilities position will be largely alleviated as a result. Furthermore, as of March 31, 2023, we had RMB93.1 million of payment to eligible employees under other payables and accruals in relation to our restricted share scheme, which is classified as liabilities and will be re-classified to equity upon the Listing. In addition, we expect to turn from a net liabilities to net assets position additionally through increases in shareholder contributions upon receiving proceeds from the Global Offering and improved results of operations. In particular, we intend to continually increase our revenue and gross profit through measures as discussed in "Business – Business Sustainability," while improving the efficiency of selling and marketing, research and development, and administrative activities and our spending on such activities, in order to improve our results of operations.

Meanwhile, our net liabilities increased generally during the Track Record Period, primarily in relation to the accumulated loss attributable to owners of the Company, resulting from continued comprehensive loss during the Track Record Period, as the Company was still loss-making. In particular, our net liabilities increased by RMB137.2 million as of December 31, 2021 compared to December 31, 2020, mainly due to (i) loss for the year of RMB294.7 million, and (ii) contributions from shareholders of RMB157.5 million in 2020, which did not occur in 2021. The increase was partially offset by share-based payments of RMB153.6 million. Our net liabilities further increased by RMB178.5 million as of December 31, 2022 compared to December 31, 2021, mainly due to loss for the year of RMB243.3 million, partially offset by share-based payments of RMB79.2 million. Our net liabilities increased to RMB487.6 million as of March 31, 2023 compared to RMB446.2 million as of December 31, 2022, mainly due to loss for the period of RMB47.2 million, partially offset by share-based payments of RMB2.9 million. For details, see "Financial Information – Description of Certain Components of Our Consolidated Statements of Financial Position" and "Risk Factors - Risks Relating to Our Business and Industry – We recorded net operating cash outflows throughout the Track Record Period and expect to incur operating losses in the future, and may not be able to achieve or maintain profitability, and we recorded negative equity or net liabilities during the Track Record Period."

_	Year ended December 31,			Three Months ended March 31,			
	2020	2021	2022	2022	2023		
	(RMB in thousands)						
				(unaudited)			
Net cash used in operating activities Net cash (used in)/generated from	(17,298)	(83,384)	(73,828)	(136,397)	(57,384)		
investing activities	(195,160)	(5,467)	(8,445)	(2,529)	36		
Net cash generated from/(used in) financing activities	216,288	64,897	64,624	(15,705)	(17,393)		

Selected Consolidated Statements of Cash Flows

	Year ended December 31,			Three Months ended March 31,	
	2020	2021	2022	2022	2023
_		(RM)	B in thousands))	
				(unaudited)	
Net increase/(decrease) in cash and					
cash equivalents	3,830	(23,954)	(17,649)	(154,631)	(74,741)
Cash and cash equivalents at the					
beginning of the year/period	414,297	391,681	364,737	364,737	350,748
Effects of exchange rate changes on cash and cash equivalents	(26,446)	(2,990)	3,660	(248)	(504)
Cash and cash equivalents at the					
end of the year/period	391,681	364,737	350,748	209,858	275,503

We recorded net operating cash outflows of RMB17.3 million, RMB83.4 million, RMB73.8 million, RMB136.4 million and RMB57.4 million in 2020, 2021 and 2022 and the three months ended March 31, 2022 and 2023, respectively, primarily attributable to our loss before income tax, partially offset by adjustments for non-cash and non-operating items, movements in working capital and other cash items.

In particular, our net operating cash outflows increased significantly from RMB17.3 million in 2020 to RMB83.4 million in 2021, mainly due to: (i) an increase of RMB89.8 million in loss before income tax; (ii) a decrease of RMB25.5 million in changes in working capital; (iii) a decrease of RMB22.2 million in adjustments for net gains or losses on disposal of subsidiaries and associates; and (iv) a decrease of RMB21.3 million in adjustments for foreign exchange losses or gains, partially offset by (v) an increase of RMB119.5 million in adjustments for share-based compensation. Our net operating cash outflows decreased by 11.5% from RMB83.4 million in 2021 to RMB73.8 million in 2022, mainly due to: (i) a decrease of RMB54.5 million in loss before income tax; and (ii) an increase of RMB8.0 million in changes in working capital, partially offset by (iii) a decrease of RMB74.4 million in adjustments for share-based compensation. Our net operating cash outflows decreased by 57.9% from RMB136.4 million in the three months ended March 31, 2022 to RMB57.4 million in the same period of 2023, mainly due to: (i) a decrease of RMB37.5 million in loss before income tax; and (ii) an increase of RMB59.6 million in changes in working capital, partially offset by (iii) a decrease of RMB19.9 million in adjustments for share-based compensation. For details, see "Financial Information – Liquidity and Capital Resources – Cash Flows" and "Risk Factors - Risks Relating to Our Business and Industry - We recorded net operating cash outflows throughout the Track Record Period and expect to incur operating losses in the future, and may not be able to achieve or maintain profitability, and we recorded negative equity or net liabilities during the Track Record Period."

KEY FINANCIAL RATIOS

	Year ended December 31,			Three Months ended March 31,	
	2020	2021	2022	2022	2023
			(%)	(unaudited)	
Revenue growth ratio ⁽¹⁾ Gross margin ⁽²⁾	25.9 26.7	22.1 27.7	11.9 24.5	67.9 11.4	(22.8) 27.4

The following table sets forth our key financial ratios for the periods indicated:

(1) Revenue growth ratio equals revenue growth divided by revenue for the last year/period.

(2) Gross margin equals gross profit divided by revenue for the year/period.

BUSINESS SUSTAINABILITY

We had achieved sustained business development but were loss-making during the Track Record Period. Since our inception, we have been pursuing our mission to empower healthcare transformation through information technology by strategically planning for growth and sustainability. Benefiting from the following solid foundation we have built, we believe we are able to maintain sustainability and growth of our business:

- **Revenue.** Revenue generated from each of our business segments witnessed rapid growth during the Track Record Period. We expect that our revenue will continue to grow due to the increase in customer numbers, our deepening relationships with customers and increased average selling prices as we further enhance the quality of our service offerings.
- Gross profit and gross margin. We had positive gross profit and gross margins in 2020, 2021 and 2022. The level of our gross margins is largely affected by our business mix. In general, we expect our gross profit and gross margin to improve as we achieve economies of scale of our cloud hospital platforms and as we continue to enrich our service offerings and provide premium services.
- **Operating expense leverage.** During the Track Record Period, because of the growth of our revenue base, our selling and marketing expenses, research and development expenses, and administrative expenses accounted for a lower percentage of our revenue, despite the increases of these expenses in absolute amounts. We expect to further improve the efficiency of our selling and marketing, research and development, and administrative activities and our spending on such activities.

For details, see "Business - Business Sustainability."

RISK FACTORS

Our business and the Global Offering involve certain risks as set out in "Risk Factors" in this prospectus. You should read that section in its entirety carefully before you decide to invest in our Offer Shares. Some of the major risks we face include: (i) We operate in an emerging and dynamic industry and our historical results of operations and financial performance may not be indicative of future performance; (ii) We are subject to extensive and evolving regulatory requirements, non-compliance with which, or changes in which, may materially and adversely affect our business and prospects; (iii) We may not be able to manage the growth of our business and operations or implement our business strategies on schedule or within our budget, or at all; (iv) The application and scalability of our city-specific cloud hospital platform model in new regions may be affected by factors beyond our control; and (v) We recorded net operating cash outflows throughout the Track Record Period and expect to incur operating losses in the future, and may not be able to achieve or maintain profitability, and we recorded negative equity or net liabilities during the Track Record Period.

DIVIDEND

During the Track Record Period, no dividend was declared or paid by the Company. Our dividend distribution record in the past may not be used as a reference or basis to determine the level of dividends that may be declared or paid by us in the future.

Under the Cayman Islands law, our Company may pay a dividend out of either profit or share premium account, provided that in no circumstances may a dividend be paid if this would result in our Company being unable to pay its debts as they fall due in the ordinary course of business. As advised by our Cayman Islands counsel, subject to the above, there is no restriction under the Cayman Islands law for our Company to declare and pay a dividend despite our accumulated losses. Our Board has complete discretion as to whether to distribute dividends, subject to certain requirements of Cayman Islands law. In addition, our Shareholders may by ordinary resolution declare a dividend, but no dividend may exceed the amount recommended by our Board. A decision to declare or to pay any dividends in the future, and the amount of any such dividends, will depend on a number of factors, including our results of operations, cash flows, financial condition, payments by our subsidiaries of cash dividends to us, business prospects, statutory, regulatory and contractual restrictions on our declaration and payment of dividends and other factors that our Board may consider important. No dividend will be declared or payable except out of our profits and reserves lawfully available for distribution. There can be no assurance that dividends of any amount will be declared or distributed in any year.

USE OF PROCEEDS

Assuming that the Over-allotment Option is not exercised, after deducting the underwriting commissions and other estimated offering expenses payable by us in connection with the Global Offering, and assuming an Offer Price of HK\$5.34 per Share (being the mid-point of the indicative Offer Price range of HK\$4.76 and HK\$5.91), we estimate that we will receive net proceeds of approximately HK\$629.0 million from the Global Offering. We intend to use the proceeds from the Global Offering for the purposes and in the amounts set forth below:

- approximately 30% of the net proceeds, or HK\$188.7 million, for expansion of city-specific cloud hospital platforms to enlarge our medical networks and user base;
- approximately 25% of the net proceeds, or HK\$157.2 million, for enriching our offerings across the industry value chain to provide more professional and diversified healthcare services;
- approximately 25% of the net proceeds, or HK\$157.2 million, for research and development on technology infrastructure and data capabilities;
- approximately 10% of the net proceeds, or HK\$62.9 million, for potential mergers and acquisitions opportunities; and
- approximately 10% of the net proceeds, or HK\$62.9 million, for working capital and other general corporate purposes.

See "Future Plans and Use of Proceeds" in this prospectus for details.

RECENT DEVELOPMENTS

Overseas Listing

On February 17, 2023, with the approval of the State Council, the CSRC released the Trial Administrative Measures of Overseas Securities Offering and Listing by Domestic Companies (境內企業境外發行證券和上市管理試行辦法) (the "Trial Measures") and five supporting guidelines, which came into effect on March 31, 2023. According to the Trial Measures, where a domestic company seeks to indirectly offer and list securities in an overseas market, the issuer shall designate a major domestic operating entity responsible for all filing procedures with the CSRC, and where an issuer makes an application for initial public offering and listing in an overseas market, the issuer shall submit filings with the CSRC within three business days after such application is submitted. On the same day, the CSRC also held a press conference for the release of the Trial Measures and issued the Notice on Administration for the Filing of Overseas Offering and Listing by Domestic Companies (關於境內企業境外發行上市備案管理 安排的通知), which, among others, clarifies that a six-month transition period will be granted

to domestic companies which, prior to the effective date of the Trial Measures, have already obtained the approval from overseas regulatory authorities or stock exchanges (such as the completion of hearing in the market of Hong Kong or the completion of registration in the market of the United States), but have not completed the indirect overseas listing; if such domestic companies complete the overseas listing within such six-month transition period and there is no re-hearing required by the Stock Exchange during such period, they are not subject to the filing procedure with respect to such overseas listing.

We have passed the hearing before March 31, 2023. Our PRC Legal Advisor is of the view that if there is no re-hearing required by the Stock Exchange and this Global Offering can be completed before September 30, 2023, we will not be required to file with the CSRC with respect to this Global Offering. The Company expects to complete this offering and listing before September 30, 2023, and, accordingly, our Directors are of the view that we will not be required to complete the aforesaid filing procedures with the CSRC in connection with this offering and listing. See "Risk Factors – Risks Relating to the PRC – We may be subject to filing procedure and other requirements of the CSRC or other PRC governmental authorities in connection with this offering, future capital raising activities and future major events."

Cybersecurity and Data Privacy

On November 14, 2021, the CAC published for public comment the Draft Administration Regulations on Internet Data Security (《網絡數據安全管理條例(徵求意見稿)》) (the "Draft CAC Regulations on Internet Data Security"). The final version and effective date of such Draft CAC Regulations on Internet Data Security may be subject to change. As of the date of this prospectus, the Draft CAC Regulations on Internet Data Security had not come into effect and we had not received any notices or inquiries from relevant competent authorities requiring us to apply for cybersecurity review. For more details, see "Regulatory Overview – Regulations Relating to Internet Security."

On December 28, 2021, the CAC, together with other regulators, jointly announced the Cybersecurity Review Measures (《網絡安全審查辦法》) (the "Cybersecurity Review Measures"), effective from February 15, 2022. Pursuant to the Cybersecurity Review Measures, besides the procurement of network products and services by critical information infrastructure operators, any data processing activities by network platform operators that affect or may affect national security shall be subject to the cybersecurity review as well. In accordance with the Cybersecurity Review Measures, network platform operators handling personal information of more than one million users must apply to the Cybersecurity Review Office for cybersecurity review when listing abroad (國外上市). As of the date of this prospectus, the Draft CAC Regulations on Internet Data Security had not come into effect and we had not received any notices or inquiries from relevant competent authorities requiring us to apply for cybersecurity review.

Our PRC Legal Advisor, after reviewing relevant materials provided by us and based on our confirmation on certain facts relating to our operation, is of the view that as of the Latest Practicable Date, the measures taken by us in terms of Internet security, data security and personal information protection are not in violation of the Draft CAC Regulations on Internet Data Security in all material aspects, assuming such regulation is implemented in its current form.

On February 7, 2022, the Company's PRC Legal Advisor made a telephone consultation with the China Cybersecurity Review Technology and Certification Center (中國網絡安全審查 技術與認證中心), which is delegated by the CAC to accept applications for cybersecurity review. During the consultation, the Company's PRC Legal Advisor informed the staff regarding the Company's proposed listing plan, and the staff confirmed that currently the Company need not to apply for the cybersecurity review. The Company's PRC Legal Advisor is of the view that the staff consulted and the China Cybersecurity Review Technology and Certification Center are competent to give such confirmations. As of the Latest Practicable Date, we had not received any notice from competent government authorities indicating that we had been or might be identified as critical information infrastructure operators, which is one of the conditions that may lead to the active application for cybersecurity review pursuant to the Cybersecurity Review Measures. Based on the understanding of the Cybersecurity Review Measures and the consultation with the CAC mentioned above, our PRC Legal Advisor is of the view that listing on the Main Board does not fall within the scope of "listing abroad" which triggers cybersecurity review by cyberspace administrations as provided in the Cybersecurity Review Measures currently, because there are currently no official interpretations on the scope of "listing aboard" in the above provisions, and Hong Kong is a part of the PRC. On February 8, 2022, the Sole Sponsor's PRC Legal Advisor made a telephone consultation with the China Cybersecurity Review Technology and Certification Center, the staff of which verbally confirmed that, in accordance with the Cybersecurity Review Measures, a listing in Hong Kong does not need to apply for the cybersecurity review.

Based on (i) the fact that the Draft CAC Regulations on Internet Data Security has not come into effect, (ii) the results of the telephone consultations on the Cybersecurity Review Measures made respectively by the Company's PRC Legal Advisor and the Sole Sponsor's Legal Advisor on February 7 and February 8, 2022, and (iii) the view of the Company's PRC Legal Advisor, our Directors are of the view that, as of the date of this prospectus, the Draft CAC Regulations on Internet Data Security and the Cybersecurity Review Measures do not expect to have any material adverse impact on the Group's business operation and financial performance. Based on the foregoing, as of the date of this prospectus, the Sole Sponsor is not aware of any material matter that indicates the Draft CAC Regulations on Internet Data Security and the Cybersecurity Review Measures will have any material adverse impact on the Group's business operation and financial performance.

In July 2021, the relevant authorities had an inquiry meeting with us regarding certain issues of "Xixin Health" app. We reported the results and our rectifications accordingly. As of the date of this prospectus, we had not received any formal notice from the relevant regulators regarding any subsequent administrative actions or comments on our rectification, nor did we receive any penalties as a result. As of the same date, we were not the subject of any review, inquiry, notice, warning, investigation or sanction by the CAC.

For more details, see "Regulatory Overview – Regulations Relating to Internet Security," "Business – Data Privacy and Protection" and "Risk Factors – Risks Relating to Our Business and Industry – The improper use, disclosure or storage of data over our cloud hospital platforms could harm our reputation as well as have a material adverse effect on our business, financial condition, results of operations and prospects."

No Material Adverse Change

Since April 1, 2023, we have witnessed growth in our business operations, including, but not limited to, increases in the service volumes of both the Internet medical services and health management services in the first seven months of 2023 compared to the same period in 2022. In particular, the service volume of the Internet home care services increased from approximately 26,000 in the seven months ended July 31, 2022 to approximately 57,000 in the same period of 2023, and the service volume of the health management services increased from approximately 153,000 in the seven months ended July 31, 2022 to approximately 218,000 in the seven months ended July 31, 2022 to approximately 218,000 in the seven months ended July 31, 2022 to approximately 218,000 in the seven months ended July 31, 2022 to approximately 218,000 in the seven months ended July 31, 2022 to approximately 218,000 in the seven months ended July 31, 2022 to approximately 218,000 in the seven months ended July 31, 2022 to approximately 218,000 in the seven months ended July 31, 2022 to approximately 218,000 in the seven months ended July 31, 2022 to approximately 218,000 in the seven months ended July 31, 2022 to approximately 218,000 in the seven months ended July 31, 2022 to approximately 218,000 in the seven months ended July 31, 2022 to approximately 218,000 in the seven months ended July 31, 2022 to approximately 218,000 in the seven months ended July 31, 2022 to approximately 218,000 in the seven months ended July 31, 2022 to approximately 218,000 in the seven months ended July 31, 2022 to approximately 218,000 in the seven months ended July 31, 2022 to approximately 218,000 in the seven months ended July 31, 2022 to approximately 218,000 in the seven months ended July 31, 2022 to approximately 218,000 in the seven months ended July 31, 2022 to approximately 218,000 in the seven months ended July 31, 2022 to approximately 218,000 in the seven months ended July 31, 2022 to approximately 218,000 in the seven months ended July 31, 2022 to appr

Our Directors have confirmed that up to the date of this prospectus, there has been no material adverse change in our financial or trading position since March 31, 2023 (being the date of our latest audited financial statements) and there has been no event since March 31, 2023 which would materially affect the information shown in the Accountant's Report set out in Appendix I to this prospectus. We expect to incur net loss for the year ending December 31, 2023, because, despite the expected increase in revenue and gross profit, our gross profit generated was unable to compensate for our operating expenses, including selling and distribution expenses, research and development expenses and administrative expenses. Nonetheless, such expectation is forward-looking in nature and subject to risks, uncertainties and assumptions, some of which are beyond our control. In addition, such forward-looking statement reflects the current views of our Company or our management with respect to future events, and are not a guarantee of future performance.

SUMMARY

COVID-19 IMPACTS

Since late 2019, a novel strain of coronavirus was detected and emerged globally. In response to the pandemic of the contagious coronavirus disease ("COVID-19"), the Chinese government took a number of actions, which included, among other things, compulsory quarantine arrangements, travel restrictions, remote work arrangements and public activities restrictions. The COVID-19 pandemic also resulted in temporary closure of many corporate offices, retail stores, manufacturing facilities and factories across China. For details of the COVID-19 impacts on our business during the Track Record Period, see "Business – COVID-19 Impacts." The Chinese government has adjusted its pandemic prevention policies since late 2022, and with the termination of the "dynamic zero-COVID" policy, economic activities have begun to gradually recover and return to normal nationwide since early 2023.

Since March 31, 2023, there has been no material adverse impact on our business operations and financial performance from the COVID-19 pandemic, and we currently do not anticipate any material deviation from our development and expansion plans due to the COVID-19 pandemic. There can be no assurance, however, that the COVID-19 pandemic will not further escalate or have a material adverse effect on our results of operations, financial position or prospects. For details, see "Risk Factors – Risks Relating to Our Business and Industry – An occurrence of a natural disaster, widespread health pandemic or epidemic or other outbreaks could have a material adverse effect on our business, financial condition and results of operations."

OFFERING STATISTICS

All statistics in the following table are based on the assumptions that (i) the Global Offering has been completed and 133,805,500 Shares are issued pursuant to the Global Offering; (ii) 841,876,805 Shares are issued and outstanding following the completion of the Global Offering saved as disclosed in note (2) below; and (iii) presuming the Assumptions.

	Based on an Offer Price of HK\$4.76	Based on an Offer Price of HK\$5.91
Market capitalization of our Shares ⁽¹⁾	HK\$4,007 million	HK\$4,975 million
Unaudited pro forma adjusted consolidated net tangible assets per Share ⁽²⁾	HK\$0.64 (RMB0.59)	HK\$0.81 (RMB0.75)

The calculation of market capitalization is based on 841,876,805 Shares expected to be in issue immediately upon completion of the Global Offering presuming the Assumptions.

⁽²⁾ The unaudited pro forma adjusted consolidated net tangible assets per Share as of March 31, 2023 is calculated after making the adjustments referred to in Appendix II to this prospectus and on the basis that 841,876,805 Shares are expected to be in issue immediately upon completion of the Global Offering presuming the Assumptions.

SUMMARY

For the calculation of the unaudited pro forma adjusted consolidated net tangible assets per Share attributable to our Shareholders, see "Unaudited Pro Forma Statement of Adjusted Net Tangible Assets" in Appendix II to this prospectus.

LISTING EXPENSES

Listing expenses represent professional fees, underwriting commissions and other fees incurred in connection with the Global Offering. We estimate that our listing expenses will be approximately RMB78.7 million (including (i) underwriting commissions of approximately RMB22.7 million, and (ii) non-underwriting related expenses of approximately RMB56.0 million, which consist of financial and legal advisor fees and expenses of approximately RMB37.0 million and other fees and expenses of approximately RMB19.0 million), assuming an Offer Price of HK\$5.34 per Offer Share (being the mid-point of the indicative Offer Price range) and no exercise of the Over-allotment Option, of which (i) approximately RMB29.9 million is directly attributable to the issue of our Offer Shares and will be deducted from equity, (ii) approximately RMB34.9 million has been expensed in our consolidated statements of profit or loss in 2021, 2022 and the three months ended March 31, 2023, and (iii) approximately RMB13.9 million is expected to be expensed in our consolidated statements of profit or loss after March 31, 2023. Our listing expenses account for 12.0% of the gross proceeds (assuming an Offer Price of HK\$5.34 per Offer Share of the Over-allotment Option).

APPLICATION FOR LISTING ON THE STOCK EXCHANGE

We have applied to the Listing Committee for the granting of listing of, and permission to deal in, the Shares in issue and to be issued pursuant to the Global Offering (including any additional Shares which may be issued pursuant to the exercise of the Over-allotment Option) and any Shares which may be issued pursuant to the Pre-IPO SOS and the Post-IPO SOS, on the basis that we satisfy the market capitalization/revenue test under Rule 8.05(3) of the Listing Rules with reference to (i) our expected market capitalization at the time of Listing, which, based on the low end of the indicative Offer Price range, exceeds HK\$4.0 billion, and (ii) our revenue for the year ended December 31, 2022 being RMB687.4 million (equivalent to approximately HK\$746.69 million), which is over HK\$500.0 million.

In this prospectus, unless the context otherwise requires, the following terms shall have the following meanings. Certain technical terms are explained in "Glossary of Technical Terms" in this prospectus.

"Accountant's Report"	the accountant's report of our Group, the text of which is set out in Appendix I to this prospectus
"affiliate"	with respect to any specified person, any other person, directly or indirectly, controlling or controlled by or under direct or indirect common control with such specified person
"AFRC"	Accounting and Financial Reporting Council
"Alps Alpine"	Alps Alpine Co., Ltd. (阿爾卑斯阿爾派株式會社), one of our Pre-IPO Investors, and further details of which are set out in "History, Reorganization and Corporate Structure – Pre-IPO Investments – Information about the Pre-IPO Investors"
"Articles"/"Articles of Association"	the amended and restated articles of association of our Company, conditionally adopted on September 11, 2023 with effect from the Listing Date, a summary of which is set out in Appendix III to this prospectus
"associate(s)"	has the meaning ascribed thereto under the Listing Rules
"Assumptions"	assuming the Over-allotment Option is not exercised and options granted under the Pre-IPO SOS are not exercised, and no options are granted under the Post-IPO SOS
"Board" or "Board of Directors"	the board of directors of our Company
"business day"	any day (other than a Saturday, Sunday or public holiday in Hong Kong) on which banks in Hong Kong are generally open for normal banking business
"BVI"	the British Virgin Islands
"CAC"	Cyberspace Administration of China (中華人民共和國國家互聯網信息辦公室)

"Capital Market Intermediaries" or "capital market intermediary(ies)" or "CMI(s)"	the capital market intermediaries participating in the Global Offering and has the meaning ascribed thereto under the Listing Rules
"Cayman Companies Act"/"Companies Act"	the Companies Act, Cap. 22 (Law 3 of 1961, as consolidated and revised) of the Cayman Islands, as amended, supplemented or otherwise modified from time to time
"CCASS"	The Central Clearing and Settlement System established and operated by HKSCC
"CCASS Clearing Participant"	a person admitted to participate in CCASS as a direct clearing participant or a general clearing participant
"CCASS Custodian Participant"	a person admitted to participate in CCASS as a custodian participant
"CCASS EIPO"	the application for the Hong Kong Offer Shares to be issued in the name of HKSCC Nominees and deposited directly into CCASS to be credited to your or a designated CCASS Participant's stock account through causing HKSCC Nominees to apply on your behalf, including by (i) instructing your broker or custodian who is a CCASS Clearing Participant or a CCASS Custodian Participant to give electronic application instructions via CCASS terminals to apply for the Hong Kong Offer Shares on your behalf, or (ii) if you are an existing CCASS Investor Participant, giving electronic application instructions through the CCASS Internet System (<u>https://ip.ccass.com</u>) or through the CCASS Phone System (using the procedures in HKSCC's "An Operating Guide for Investor Participants" in effect from time to time). HKSCC can also input electronic application instructions for CCASS Investor Participants through HKSCC's Customer Service Center by completing an input request
"CCASS Investor Participant"	a person admitted to participate in CCASS as an investor participant who may be an individual or joint individuals or a corporation
"CCASS Participant"	a CCASS Clearing Participant, a CCASS Custodian Participant or a CCASS Investor Participant

"China" or the "PRC"	the People's Republic of China, which for the purpose of this Document and for geographical reference only, excludes Hong Kong, the Macau Special Administrative Region of the People's Republic of China and Taiwan
"Class A Ordinary Shares"	the Class A ordinary Shares in the share capital of our Company
"Class B Ordinary Shares"	the Class B ordinary Shares in the share capital of our Company
"Class C Ordinary Shares"	the Class C ordinary Shares in the share capital of our Company
"Companies Ordinance"	the Companies Ordinance (Chapter 622 of the Laws of Hong Kong), as amended, supplemented or otherwise modified from time to time
"Companies (Winding Up and Miscellaneous Provisions) Ordinance"	the Companies (Winding Up and Miscellaneous Provisions) Ordinance (Chapter 32 of the Laws of Hong Kong), as amended, supplemented or otherwise modified from time to time
"Company", "our Company" or "the Company"	NEUSOFT XIKANG HOLDINGS INC. (東軟熙康控股 有限公司), an exempted company incorporated in the Cayman Islands with limited liability on May 12, 2011
"Compliance Advisor"	Somerley Capital Limited
"connected persons(s)"	has the meaning ascribed to it under the Listing Rules
"connected transaction(s)"	has the meaning ascribed to it under the Listing Rules
"Consolidated Affiliated Entity(ies)"	entities controlled by the Company through the Contractual Arrangements and considered as our subsidiaries, namely the Onshore Holdcos and their respective subsidiaries. For further details of these entities, see "Contractual Arrangements" in this prospectus

"Contractual Arrangements"	the Xikang Information Contractual Arrangements and the Xikang Medical Contractual Arrangements, being the series of contractual arrangements entered into between Xikang WFOE, Onshore Holdcos and the Registered Shareholders, details of which are described in "Contractual Arrangements" in this prospectus
"Director(s)"	the director(s) of our Company
"Dongkong International Fifth"	Dongkong International Fifth Investment Inc. (東控國際 第五投資有限公司), a company incorporated under the laws of the BVI on June 23, 2015, and a Shareholder of our Company wholly owned by Neusoft Holdings
"Dongkong International Seventh"	Dongkong International Seventh Investment Inc. (東控國際第七投資有限公司), a company incorporated under the laws of the BVI on June 23, 2015, and a Shareholder of our Company wholly owned by Neusoft Holdings
"Dr. Liu"	Dr. Liu Jiren (劉積仁), the chairman of the Board and a non-executive Director of our Company
"Extreme Conditions"	extreme conditions caused by a super typhoon as announced by the government of Hong Kong
"First Care"	First Care 第一關愛, one of our Pre-IPO Investors, and further details of which are set out in "History, Reorganization and Corporate Structure – Pre-IPO Investments – Information about the Pre-IPO Investors"
"Frost & Sullivan"	Frost & Sullivan (Beijing) Inc., Shanghai Branch Co., an independent market research consultant, which is an Independent Third Party
"Global Offering"	the Hong Kong Public Offering and the International Offering
"GREEN Application Form(s)"	the application form(s) to be completed by the White Form eIPO Service Provider, Computershare Hong Kong Investor Services Limited

"Group," "our Group," "the Group," "we," "us" or "our"	the Company, its subsidiaries and the Consolidated Affiliated Entities or, where the context so requires, in respect of the period prior to our Company becoming the holding company of its present subsidiaries, such subsidiaries as if they were subsidiaries of our Company at the relevant time
"HKFRS"	the Hong Kong Financial Reporting Standards
"HKSCC"	Hong Kong Securities Clearing Company Limited, a wholly-owned subsidiary of Hong Kong Exchanges and Clearing Limited
"HKSCC Nominees"	HKSCC Nominees Limited, a wholly-owned subsidiary of HKSCC
"Hong Kong" or "HK"	the Hong Kong Special Administrative Region of the People's Republic of China
"Hong Kong dollars," "HK dollars," "HKD" or "HK\$"	Hong Kong dollars, the lawful currency of Hong Kong
"Hong Kong Offer Shares"	the 13,381,000 Shares initially being offered for subscription in the Hong Kong Public Offering (subject to reallocation as described in the section headed "Structure of the Global Offering")
"Hong Kong Public Offering"	the offer of the Hong Kong Offer Shares for subscription by the public in Hong Kong, on the terms and subject to the conditions described in this prospectus as further described in the section headed "Structure of the Global Offering – The Hong Kong Public Offering" in this prospectus
"Hong Kong Share Registrar"	Computershare Hong Kong Investor Services Limited
"Hong Kong Stock Exchange" or "Stock Exchange"	The Stock Exchange of Hong Kong Limited
"Hong Kong Underwriters"	the underwriters of the Hong Kong Public Offering listed in the section headed "Underwriting – Hong Kong Underwriters" in this Prospectus

- "Hong Kong Underwriting Agreement" the underwriting agreement dated September 15, 2023 relating to the Hong Kong Public Offering and entered into by our Company, China International Capital Corporation Hong Kong Securities Limited and the Hong Kong Underwriters
- "Independent Third Party(ies)" an individual(s) or a company(ies) who or which is/are not connected person(s) (within the meaning of the Listing Rules) of the Company
- "International Offer Shares" the 120,424,500 Shares being initially offered for subscription at the Offer Price under the International Offering together, where relevant, with any additional Shares that may be issued pursuant to any exercise of the Over-allotment Option, subject to reallocation as described under the section headed "Structure of the Global Offering"

"International Offering" the conditional placing of the International Offer Shares at the Offer Price outside the United States in offshore transactions in reliance on Regulation S and in the United States to QIBs only in reliance on Rule 144A or any other available exemption from the registration requirements under the U.S. Securities Act, in each case on and subject to the terms and conditions of the International Underwriting Agreement, as further described in the section headed "Structure of the Global Offering" in this prospectus

- "International Underwriters" the group of international underwriters that is expected to enter into the International Underwriting Agreement to underwrite the International Offering
- "International Underwriting Agreement" the underwriting agreement expected to be entered into on or around September 21, 2023 by, among others, our Company and the International Underwriters in respect of the International Offering, as further described in the section headed "Underwriting – Underwriting Arrangements – The International Offering" in this Prospectus
- "KangRich"
 KangRich Investments Limited (康瑞馳投資有限公司), a company incorporated under the laws of BVI on July 8, 2015, and an employee shareholding platform and a Shareholder of our Company

"Kingset Ventures"	Kingset Ventures Limited (景建創投有限公司), one of our Pre-IPO Investors, and further details of which are set out in "History, Reorganization and Corporate Structure – Pre-IPO Investments – Information about the Pre-IPO Investors"
"Latest Practicable Date"	September 8, 2023, being the latest practicable date for ascertaining certain information in this prospectus before its publication
"Liaoning Xikang"	Liaoning Neusoft Xikang Healthcare Management Co., Ltd. (遼寧東軟熙康健康管理有限公司), a company incorporated under the laws of the PRC on October 13, 2011, and a wholly-owned subsidiary of Xikang WFOE
"Listing"	the listing of the Shares on the Main Board
"Listing Committee"	the Listing Committee of the Stock Exchange
"Listing Date"	the date expected to be on or about Thursday, September 28, 2023 on which the Shares are listed on the Hong Kong Stock Exchange and from which dealings in the Shares are permitted to commence on the Hong Kong Stock Exchange
"Listing Rules"	the Rules Governing the Listing of Securities on the Stock Exchange of Hong Kong Limited, as amended, supplemented or otherwise modified from time to time
"M&A Rules"	the Regulations on Mergers and Acquisitions of Domestic Enterprises by Foreign Investors (《關於外國投資者併購 境內企業的規定》), jointly issued by the MOFCOM, State-owned Assets Supervision and Administration Commission, the STA, the SAIC, the China Securities Regulatory Commission, and the SAFE on August 8, 2006 and amended by the MOFCOM on June 22, 2009
"Main Board"	the stock market (excluding the option market) operated by the Stock Exchange which is independent from and operated in parallel with the GEM of the Stock Exchange
"Memorandum" or "Memorandum of Association"	the amended and restated memorandum of association of our Company, conditionally adopted on September 11, 2023, with effect from the Listing Date, a summary of which is set out in Appendix III to this prospectus

"MOFCOM"	the Ministry of Commerce of the PRC (中華人民共和國 商務部) or its predecessor, the Ministry of Foreign Trade and Economic Cooperation of the PRC (中華人民共和國 對外經濟貿易部)
"NDRC"	National Development and Reform Commission of the PRC (中華人民共和國國家發展和改革委員會)
"Neusoft (HK)"	Neusoft (HK) Limited (東軟(香港)有限公司), a company incorporated under the laws of Hong Kong on August 25, 2000 and a Shareholder of our Company wholly-owned by Neusoft Corporation
"Neusoft Corporation"	Neusoft Corporation (東軟集團股份有限公司), a company incorporated under the laws of the PRC on June 17, 1991, which is listed on the Shanghai Stock Exchange (stock code: 600718) on June 18, 1996
"Neusoft Holdings"	Dalian Neusoft Holdings Co., Ltd. (大連東軟控股有限公司), a company incorporated under the laws of the PRC on November 15, 2011
"NHC," or formerly known as "NHFPC"	National Health Commission of the PRC (中華人民共和 國國家衛生健康委員會), and formerly known as National Health and Family Planning Commission of the PRC (中 華人民共和國國家衛生和計劃生育委員會)
"NHSA"	National Healthcare Security Administration (國家醫療 保障局)
"Ningbo Cloud Hospital"	Ningbo Cloud Hospital Co., Ltd. (寧波雲醫院有限公司), a company incorporated under the laws of the PRC on June 26, 2015, and a wholly-owned subsidiary of Ningbo Xikang
"Ningbo Xikang"	Ningbo (Neusoft Xikang) Smart Healthcare Research Institute Co., Ltd. (寧波(東軟熙康)智慧健康研究院有限 公司), a company incorporated on July 25, 2014, and a wholly-owned subsidiary of Xikang Medical Management
"NIS"	New Israeli Shekel, the lawful currency of the State of Israel

"Noble Investment"	Noble Investment Holdings Limited, one of our Pre-IPO Investors, and further details of which are set out in "History, Reorganization and Corporate Structure – Pre- IPO Investments – Information about the Pre-IPO Investors"
"Offer Price"	the final offer price per Offer Share (exclusive of brokerage of 1.0%, SFC transaction levy of 0.0027%, AFRC transaction levy of 0.00015% and Hong Kong Stock Exchange trading fee of 0.00565%)
"Offer Shares"	the Hong Kong Offer Shares and the International Offer Shares, being the Shares of the Company, together, where relevant, with any additional Shares to be issued by the Company pursuant to the exercise of the Over-allotment Option
"Onshore Holdcos"	collectively, Xikang Medical and Xikang Information, the financial results of which have been consolidated and accounted for as subsidiaries of our Company by virtue of the Contractual Arrangements
"Over-allotment Option"	the option expected to be granted by us to the International Underwriters, exercisable by the Sole Overall Coordinator (on behalf of the International Underwriters), pursuant to which we may be required to allot and issue up to an aggregate of 20,070,500 additional Shares at the Offer Price to cover over- allocations in the International Offering, if any, detailed in "Structure of the Global Offering – Over-Allotment Option" in the prospectus
"overall coordinator(s)"	has the meaning ascribed thereto under the Listing Rules
"PICC P&C"	PICC Property and Casualty Company Limited (中國人 民財產保險股份有限公司), one of our Pre-IPO Investors and a connected person of our Company, and further details of which are set out in "History, Reorganization and Corporate Structure – Pre-IPO Investments – Information about the Pre-IPO Investors"

"Post-IPO SOS"	the share option scheme adopted by our Company on May 28, 2021, as amended or otherwise modified from time to time, and detailed in "Appendix IV – Statutory and General Information – D. Share Option Schemes – 2. Post-IPO SOS"
"PRC Legal Advisor"	Tian Yuan Law Firm, the PRC legal advisor to our Company
"Pre-IPO Investments"	the pre-IPO investment(s) in our Group undertaken by the Pre-IPO Investors, details of which are set out in "History, Reorganization and Corporate Structure – Pre- IPO Investments"
"Pre-IPO Investors"	Kingset Ventures, Noble Investment, Syn Invest, PICC P&C, Alps Alpine and First Care
"Pre-IPO SOS"	the share option scheme adopted by our Company on March 29, 2019, as amended or otherwise modified from time to time, and detailed in "Appendix IV – Statutory and General Information – D. Share Option Schemes – 1. Pre-IPO SOS"
"Price Determination Date"	the date on which the Offer Price is to be determined
"Principal Share Registrar and Transfer Office"	Maples Fund Services (Cayman) Limited
"prospectus"	this prospectus being issued in connection with the Hong Kong Public Offering
"QIB"	a qualified institutional buyer within the meaning of Rule 144A
"Registered Shareholders"	the registered shareholders of the Onshore Holdcos, namely Ms. Zong Wenhong, our executive Director and chief executive officer and Ms. Wang Shuli, our vice president and chief financial officer
"Regulation S"	Regulation S under the U.S. Securities Act
"Reorganization"	the onshore reorganization as set out in "History, Reorganization and Corporate Structure – Corporate Reorganization"

"RMB" or "Renminbi"	Renminbi, the lawful currency of China
"Rongsheng Insurance"	Rongsheng Property Insurance Co., Ltd. (融盛財產保險 股份有限公司), a company incorporated under the laws of the PRC on July 9, 2018, and a connected person of our Company controlled as to 33.05% by Neusoft Corporation
"Rule 144A"	Rule 144A under the U.S. Securities Act
"SAFE"	the State Administration of Foreign Exchange of the PRC (中華人民共和國國家外匯管理局)
"SAFE Circular 37"	the Circular on Relevant Issues Relating to Domestic Resident's Investment and Financing and Roundtrip Investment through Special Purpose Vehicles (關於境內 居民通過特殊目的公司境外投融資及返程投資外匯管理 有關問題的通知), issued by the SAFE with effect from July 4, 2014
"SAMR", or formerly known as "SAIC"	the State Administration for Market Regulation of the PRC (中華人民共和國國家市場監督管理總局), and formerly known as State Administration of Industry and Commerce of the PRC (中華人民共和國國家工商行政管理總局)
"SFC"	The Securities and Futures Commission of Hong Kong
"SFO"	the Securities and Futures Ordinance (Chapter 571 of the Laws of Hong Kong), as amended, supplemented or otherwise modified from time to time
"Shanghai Clinic"	Shanghai Xikang Clinic Co., Ltd. (上海熙康門診部有限 公司), a company incorporated under the laws of the PRC on September 24, 2015, and a wholly-owned subsidiary of Shanghai Xikang
"Shanghai Xikang"	Shanghai Xikang Healthcare Management Co., Ltd. (上 海熙康健康管理有限公司), a company incorporated under the laws of the PRC on January 11, 2013, and a wholly-owned subsidiary of Xikang Medical Management

"Share(s)"	ordinary share(s) in the share capital of our Company with a par value of US\$0.001 each before share subdivision and with a par value of US\$0.0002 after Share Subdivision
"Share Option Scheme(s)"	Pre-IPO SOS and/or Post-IPO SOS
"Share Subdivision"	the subdivision of the Company's authorised issued and unissued ordinary Shares each into five Shares as approved by the Shareholders by way of a written resolution passed on September 11, 2023
"Shareholder(s)"	holder(s) of our Shares
"Smartwave"	Smartwave Holdings Inc. (斯邁威控股有限公司), a company incorporated under the laws of BVI on March 15, 2011, and a Shareholder of our Company wholly-owned by Neusoft Holdings
"Joint Bookrunners"	the joint bookrunners as named in the section headed "Directors and Parties Involved in the Global Offering" of this prospectus
"Joint Global Coordinators"	the joint global coordinators as named in the section headed "Directors and Parties Involved in the Global Offering" of this prospectus
"Joint Lead Managers"	the joint lead managers as named in the section headed "Directors and Parties Involved in the Global Offering" of this prospectus
"Sole Sponsor", "Sole Overall Coordinator" and "Sponsor-OC"	China International Capital Corporation Hong Kong Securities Limited
"STA"	the State Taxation Administration of the PRC (中華人民 共和國國家税務總局)
"State Council"	the PRC State Council (中華人民共和國國務院)
"Subsidiary(ies)"	has the meaning ascribed to it under the Companies Ordinance, including any Consolidated Affiliated Entity of the Company

"Syn Invest"	Syn Invest Co. Ltd, one of our Pre-IPO Investors, and further details of which are set out in "History, Reorganization and Corporate Structure – Pre-IPO Investments – Information about the Pre-IPO Investors"
"Takeovers Code"	the Code on Takeovers and Mergers issued by the SFC, as amended, supplemented or otherwise modified from time to time
"Track Record Period"	the years ended December 31, 2020, 2021 and 2022 and the three months ended March 31, 2023
"U.S. dollars", "USD" or "US\$"	U.S. dollars, the lawful currency of the United States of America
"U.S. Securities Act"	the United States Securities Act of 1933, as amended from time to time, and the rules and regulations promulgated thereunder
"United States", "U.S." or "US"	the United States of America, its territories and possessions, any State of the United States, and the District of Columbia
"VIE" or "VIEs"	variable interest entity or variable interest entities
"White Form eIPO"	the application for Hong Kong Offer Shares to be issued in the applicant's own name by submitting applications online through the designated website of the White Form eIPO Service Provider, <u>www.eipo.com.hk</u>
"White Form eIPO Service Provider"	Computershare Hong Kong Investor Services Limited
"Xikang Information"	Beijing Neusoft Xikang Information Technology Co., Ltd. (北京東軟熙康信息技術有限公司), a limited liability company incorporated under the laws of the PRC on March 27, 2015, and is one of our Onshore Holdcos and Consolidated Affiliated Entities
"Xikang Information Contractual Arrangements"	the series of contractual arrangements entered into between Xikang WFOE, Xikang Information and the Registered Shareholders, details of which are described in "Contractual Arrangements" in this prospectus

"Xikang International"	Neusoft Xikang International Limited, a company incorporated under the laws of Hong Kong on April 2, 2001, and a wholly-owned subsidiary of our Company
"Xikang Medical"	Beijing Neusoft Xikang Medical Technology Co., Ltd. (北 京東軟熙康醫療科技有限公司), a company incorporated under the laws of the PRC on December 26, 2017, and is one of our Onshore Holdcos and Consolidated Affiliated Entities
"Xikang Medical Contractual Arrangements"	the series of contractual arrangements entered into between Xikang WFOE, Xikang Medical and the Registered Shareholders, details of which are described in "Contractual Arrangements" in this prospectus
"Xikang Medical Management"	Shenyang Neusoft Xikang Medical Enterprise Management Co., Ltd. (瀋陽東軟熙康醫療企業管理有限 公司), a company incorporated under the laws of the PRC on January 24, 2018, and is owned as to 70% by Xikang WFOE and 30% by Xikang Medical
"Xikang Medical System"	Shenyang Neusoft Xikang Medical System Co., Ltd. (瀋 陽東軟熙康醫療系統有限公司), a company incorporated under the laws of the PRC on November 24, 2011, and a wholly-owned subsidiary of Xikang WFOE
"Xikang WFOE"	Neusoft Xikang Healthcare Technology Co., Ltd. (東軟熙 康健康科技有限公司), a company incorporated under the laws of PRC on August 12, 2011 and a wholly-owned subsidiary of Xikang International

Unless otherwise expressly stated or the context otherwise requires, all data in this prospectus is as of the date of this prospectus.

The English names of the PRC entities, PRC laws or regulations, and the PRC governmental authorities referred to in this prospectus are translations from their Chinese names and are for identification purposes. If there is any inconsistency, the Chinese names shall prevail.

Certain amounts and percentage figures included in this prospectus have been subject to rounding adjustments. Accordingly, figures shown as totals in certain tables may not be an arithmetic aggregation of the figures preceding them.

GLOSSARY OF TECHNICAL TERMS

This glossary of technical terms contains explanations of certain technical terms used in this prospectus. As such, these terms and their meanings may not correspond to standard industry meanings or usage of these terms.

"AI"	artificial intelligence, the use of machine to aid or replace human in doing certain tasks by simulating the sight, hearing, senses and thinking of human
"CAGR"	compound annual growth rate
"Class II hospitals"	secondary hospitals that provide comprehensive medical services to a region, which are designated as Class II hospitals by the NHC hospital classification system
"Class III Grade A hospitals"	hospitals of the top grade in the NHC hospital classification system
"Class III hospitals"	multi-regional hospitals with large capacity that provide high-quality professional medical services, undertake higher education and scientific research initiatives, which are designated as Class III hospitals by the NHC hospital classification system
"convalescent care"	refers to nursing care or therapeutic services for patients to help them to recuperate and recover after a surgery or serious illness
"digital healthcare services market"	covers four key components, (i) digital healthcare infrastructure, (ii) digital healthcare services, (iii) digital consumer healthcare products and services, and (iv) digital health management services
"ECG"	electrocardiography, the process of producing a graph of voltage versus time of the electrical activity of the heart using electrodes placed on the skin
"EMR"	electronic medical record
"follow-up"	a vital part of ongoing patient safety. It allows for subsequent investigations to be checked and acted upon, encourages specialist review of patients and ensures that patients with chronic conditions receive the appropriate secondary care input

GLOSSARY OF TECHNICAL TERMS

"GDP"	gross domestic product
"Internet hospitals"	a new type of medical institutions approved by the NHC primarily consists of offshoots of offline medical institutions and online medical platforms. After completing filing on relevant regulatory platforms and registration with the Internet hospitals, doctors usually could provide online consultation and diagnosis, follow-up consultation for some common diseases and chronic diseases, as well as family doctor health management services
"IoT"	Internet of things
"IT"	information technology
"Northern China"	a geographical region in China including cities and provinces located in the northern area of China, including, for example, Beijing, Tianjin, Hebei province, Shandong province, Shanxi province, Liaoning province and Inner Mongolia Autonomous Region
"PACS"	picture archiving and communication system, a medical imaging technology which provides economical storage and convenient access to images from multiple modalities (source machine types)
"primary care"	refers to the medical part of primary healthcare. It is the first point of contact that patients made with their doctors, such as general practitioners
"primary medical institution"	medical institution that provides basic public health and medical services to residents in the local community that it was established to serve
"remote medical service center"	special medical department within hospitals that provide remote medical services
"secondary care"	refers to more specialized and complex medical care which is usually provided in a hospital setting

GLOSSARY OF TECHNICAL TERMS

- "Southern China" a geographical region of China including cities and provinces located in the southern area of China, including, for example, Chongqing, Sichuan province, Yunnan province, Guizhou province, Guangxi Zhuang Autonomous Region, Hunan province and Hubei provinces
- "tender success rate" a percentage calculated as the number of bids won over the number of bids placed multiplied by 100%
- "Yangtze River Delta" a triangle-shaped geographical region of China comprising Shanghai, Jiangsu, Anhui and Zhejiang provinces

FORWARD-LOOKING STATEMENTS

This prospectus includes forward-looking statements. All statements other than statements of historical facts contained in this prospectus, including, without limitation, those regarding our future financial position, our strategy, plans, objectives, goals, targets and future developments in the markets where we participate or are seeking to participate, and any statements preceded by, followed by or that include the words "believe," "expect," "estimate," "predict," "aim," "intend," "will," "may," "plan," "consider," "anticipate," "seek," "should," "could," "would," "continue," or similar expressions or the negative thereof, are forwardlooking statements. These forward-looking statements involve known and unknown risks, uncertainties and other factors, some of which are beyond our control, which may cause our actual results, performance or achievements, or industry results, to be materially different from any future results, performance or achievements expressed or implied by the forward-looking statements. These forward-looking statements are based on numerous assumptions regarding our present and future business strategies and the environment in which we will operate in the future. Important factors that could cause our actual performance or achievements to differ materially from those in the forward-looking statements include, among other things, the following:

- general political and economic conditions, including those related to the PRC;
- our ability to successfully implement our business plans and strategies;
- future developments, trends and conditions in the industry and markets in which we operate or into which we intend to expand;
- our business operations and prospects;
- our capital expenditure plans;
- the actions and developments of our competitors;
- our financial condition and performance;
- capital market developments;
- our dividend policy;
- any changes in the laws, rules and regulations of the central and local governments in the PRC and other relevant jurisdictions and the rules, regulations and policies of the relevant governmental authorities relating to all aspects of our business and our business plans; and
- various business opportunities that we may pursue.

FORWARD-LOOKING STATEMENTS

Additional factors that could cause actual performance or achievements to differ materially include, but are not limited to, those discussed in "Risk Factors" and elsewhere in this prospectus. We caution you not to place undue reliance on these forward-looking statements, which reflect our management's view only as of the date of this prospectus. We undertake no obligation to update or revise any forward-looking statements, whether as a result of new information, future events or otherwise. In light of these risks, uncertainties and assumptions, the forward-looking events discussed in this prospectus might not occur. All forward-looking statements contained in this prospectus are qualified by reference to the cautionary statements set out in this section.

You should carefully consider all of the information in this prospectus, including the risks and uncertainties described below, before making an investment in our Shares. These risks could materially and adversely affect our business, financial condition and results of operations. The trading price of our Shares could significantly decrease due to any of these risks, and you may lose all or part of your investment. You should pay particular attention to the fact that substantially all of our operations are conducted in the PRC, which is governed by a legal and regulatory environment that may differ significantly from that of other countries. For more information concerning the PRC and certain related matters discussed below, see "Regulatory Overview" and "Appendix III – Summary of the Constitution of the Company and the Cayman Islands Companies Laws."

These factors are contingencies that may or may not occur, and we are not in a position to express a view on the likelihood of any such contingency occurring. The information given is as of the Latest Practicable Date unless otherwise stated, will not be updated after the date hereof, and is subject to the cautionary statements in "Forward-looking Statements."

RISKS RELATING TO OUR BUSINESS AND INDUSTRY

We operate in an emerging and dynamic industry and our historical results of operations and financial performance may not be indicative of future performance.

We operate in the emerging and dynamic digital healthcare services market in the PRC. The digital healthcare services market is relatively new, and it is uncertain whether it would achieve and sustain high levels of demand, consumer acceptance and market adoption. Risks and challenges we may face in this emerging and dynamic industry include our ability to, among other things:

- develop and maintain relationships with our existing business partners and attract new business partners to our cloud hospital platforms;
- enhance and maintain the value of our brand;
- navigate an evolving regulatory environment;
- develop and launch diversified and distinguishable products to effectively address the needs of patients and healthcare providers;
- attract more commercial insurers or connect to the social medical insurance systems;
- grow our user base and enhance their engagement and utilization of services in a cost-efficient manner;

- develop or implement additional strategic initiatives to further enhance monetization;
- maintain a reliable, secure, high-performance and scalable technology infrastructure;
- maintain our innovative corporate culture and continue to attract, retain and motivate talented employees; and
- defend ourselves against litigation, regulatory investigation, claims concerning medical practice, intellectual property, privacy or other aspects of our business.

If we fail to address any of the foregoing risks and challenges, our business, financial condition and results of operations may be materially and adversely affected.

Meanwhile, in 2020, 2021 and 2022 and the three months ended March 31, 2022 and 2023, our revenue was RMB503.0 million, RMB614.3 million, RMB687.4 million, and RMB106.5 million and RMB82.2 million, respectively, and we experienced losses of RMB198.8 million, RMB294.7 million, RMB243.3 million, RMB84.8 million and RMB47.2 million, respectively. Though our historical results and growth may not be indicative of our future performance, there can be no assurance that we would be able to generate profits in the future. Our ability to achieve profitability is affected by a variety of factors, many of which are beyond our control, and our results of operations may vary from period to period in response.

We are subject to extensive and evolving regulatory requirements, non-compliance with which, or changes in which, may materially and adversely affect our business and prospects.

Due to the complex nature of our business, we are subject to legal and regulatory requirements of multiple industries in the PRC. These industries primarily include the Internet, healthcare and digital healthcare services industries.

Various regulatory authorities of the PRC government are empowered to promulgate and implement regulations governing broad aspects of the Internet and healthcare industries. In respect of the healthcare industry, in particular, any violation of the relevant laws, rules and regulations may result in harsh penalties and, under certain circumstances, lead to criminal prosecution.

Meanwhile, the regulations of both the Internet industry and digital healthcare services sector are relatively new and evolving, and their interpretation and enforcement may change from time to time. For example, changes in laws and regulations on data, especially data storage on third-party public cloud platform, as well as changes in laws and regulations on internet diagnosis and treatment, such as the verification requirement of internet hospitals, may change from time to time and we are therefore exposed to compliance risks to the evolving regulatory requirements. As a result, under certain circumstances, it may be difficult to

determine what actions or omissions would be deemed in violation of applicable laws and regulations. These risks may materially and adversely affect our business prospects. Our operations may be subject to direct and indirect adoption, expansion or reinterpretation of various laws and regulations. Compliance with these future laws and regulations may require us to change our business models and practices at an undeterminable and possibly significant financial cost. These additional monetary expenditures may increase future overhead, which may, in turn, have a material adverse effect on our business, financial condition and results of operations. We have identified what we believe are the primary areas of government regulation that, if changed, would be costly to us. These areas include, but are not limited to, value-added telecommunications services, administration of medical practitioners and medical institutions, sales, supply, distribution and advertising of pharmaceutical products and medical devices, online medical treatment, Internet advertising as well as cybersecurity and confidentiality of user information. See "Regulatory Overview." For example, in August 2022, NMPA published the Measures for the Supervision and Administration of Online Pharmaceutical Transactions (《藥品網絡銷售監督管理辦法》). Such Measures provide specific and explicit rules for the online pharmaceutical transaction services, which is perceived to be more conducive to online pharmaceutical transaction platform providers, but also presents challenges for them to be in compliance. It remains uncertain that our online pharmaceutical transaction platforms are and will be in full compliance with the relevant laws and regulations or any new laws and regulations that may be promulgated in the future, which are evolving and subject to changes. Any failure to comply with such laws and regulations could subject us to disciplinary warnings and administrative penalties, which may, in turn, materially and adversely affect our business, financial condition, results of operations and prospects. Additionally, we cannot assure you that our scrutiny measures and mechanism will be effective or sufficient. There may be loopholes in our scrutiny measures and such measures may not be able to detect and report the major problems involving pharmaceutical quality and safety to the pharmaceutical administrations effectively and timely, which is required under the Measures for the Supervision and Administration of Online Pharmaceutical Transactions. Failure to effectively inspect the major problems involving pharmaceutical quality and safety could expose us to liability under PRC laws and regulations, which may incur significant liability and our business, financial condition and results of operations could be materially and adversely affected. There could be other laws and regulations applicable to our business that we have not identified or that, if changed, may be costly to us, and we cannot predict all the ways in which implementation of such laws and regulations may affect us.

As the regulatory environment is complex and evolving, we cannot assure you that subsequent laws and regulations would not render our operations non-compliant or that we would always be in full compliance with applicable laws and regulations. If we must remedy any violations, we may be required to modify our business models as well as product and service offerings in a manner that undermines our solution's attractiveness to our users. We may also become subject to fines or other penalties or, if we determine that the requirements to operate in compliance are overly burdensome, we may elect to terminate the non-compliant operations. In each case, our business, financial condition and results of operations may be materially and adversely affected.

Furthermore, the introduction of new services and products may require us to comply with additional, yet undetermined, laws and regulations. Compliance may require obtaining appropriate permits, licenses or certificates as well as expending additional resources to monitor developments in the relevant regulatory environment. The failure to adequately comply with these future laws and regulations may delay, or possibly prevent, some of our products or services from being offered to users, which may have a material adverse effect on our business, financial condition and results of operations.

We may not be able to manage the growth of our business and operations or implement our business strategies on schedule or within our budget, or at all.

Our business has become increasingly complex in terms of both the type and scale of business we operate. Any expansion may increase the complexity of our operations and place a significant strain on our managerial, operational, financial and human resources. Our current and planned personnel, systems, procedures and controls may not be adequate to support our future operations. We cannot assure you that we will be able to effectively manage our growth or to implement all these systems, procedures and control measures successfully. If we are not able to manage our growth effectively, our business and prospects may be materially and adversely affected.

We are also continually executing a number of growth initiatives, strategies and operating plans designed to enhance our business. See "Business – Our Strategies." We expect to further expand our business, which may expose us to additional risks, including, among other things:

- difficulties with managing operations into new geographical regions, including complying with the various local regulatory and legal requirements;
- different approval or licensing requirements;
- recruiting sufficient personnel in these new markets;
- challenges in providing services and products as well as supports in these new markets; and
- challenges in attracting cooperating hospitals and other participants on our cloud hospital platforms as well as users and remaining competitive.

If we are unable to effectively avoid or mitigate these risks, our ability to expand our business will be affected, which could have a material adverse effect on our business, financial condition, results of operations and prospects.

The anticipated benefits from these efforts are based on assumptions that may prove to be inaccurate. Moreover, we may not be able to successfully complete these growth initiatives, strategies and operating plans and realize all of the benefits that we expect to achieve or it may be more costly to do so than we anticipate. If, for any reason, the benefits we realize are less than our estimates or the implementation of these growth initiatives, strategies and operating plans adversely affect our operations or cost more or take longer to effectuate than we expect, or if our assumptions prove inaccurate, our business, financial condition and results of operations may be materially and adversely affected.

The application and scalability of our city-specific cloud hospital platform model in new regions may be affected by factors beyond our control.

We offer cloud hospital platform services to assist local governments in establishing city-specific cloud hospital platforms, and we have a relatively mature city-specific cloud hospital platform in Ningbo. We have applied, and expect to apply, such cloud hospital platform model to other cities in China, and the success of such application, and the scalability of the platforms established or to be established depends on various factors, such as cooperation of local medical institutions and social medical insurance systems, evolving governmental policies, regional competition as well as willingness of residents to utilize digital healthcare services, many of which are beyond our control. For example, we fail to win new projects for building and operating city-specific cloud hospital platforms due to any significant changes in the contracting or fiscal policies of the local public sector, including availability of government funding, public-sector budgetary cycles and the adoption of new laws or regulations or changes to existing laws or regulations, among other things. In particular, any budget adjustments of public sector customers that are unfavorable to us may result in delayed payment from them. See "- Risks Relating to Our Business and Industry - We are subject to the risk of payment delays from public sector customers" and "Financial Information -Description of Certain Components of Our Consolidated Statements of Financial Position -Trade Receivables." Failure to manage these factors may adversely affect our business, financial condition, results of operations and prospects.

We are subject to the risk of payment delays from public sector customers.

We generally focus on customers in the public sector in the cloud hospital platform services and smart healthcare products segments. For example, in 2020, 2021 and 2022, over 50% of our cloud hospital platform services revenue was from public sector customers. Any changes in budget priorities or policy considerations of public sector customers that are unfavorable to us (such as reduction in funding for digital healthcare initiatives by local governments) may result in delayed payment from them. Therefore, we are exposed to the risk of any delayed payment from public sector customers. This might result in slow turnover of our trade receivables and restrict our working capital resources. See "Financial Information – Description of Certain Components of Our Consolidated Statements of Financial Position – Trade Receivables" for more details. There can be no assurance that our public sector customers will make payments in a timely manner, whereas the long collection time for receivables due from public sector customers may adversely affect our working capital and cash flows.

We recorded net operating cash outflows throughout the Track Record Period and expect to incur operating losses in the future, and may not be able to achieve or maintain profitability, and we recorded negative equity or net liabilities during the Track Record Period.

Throughout the Track Record Period, we had experienced net losses and negative cash flows from operations. In 2020, 2021 and 2022 and the three months ended March 31, 2023, we had net losses of RMB198.8 million, RMB294.7 million, RMB243.3 million, and RMB47.2 million, respectively. During the same years, we had accumulated losses attributable to owners of the Company of RMB1,759.1 million, RMB2,055.7 million, RMB2,297.6 million, and RMB2,344.9 million, respectively. Furthermore, in 2020, 2021 and 2022 and the three months ended March 31, 2022 and 2023, we had negative operating cash flows of RMB17.3 million, RMB83.4 million, RMB73.8 million, RMB136.4 million and RMB57.4 million, respectively. We expect our operating expenses to increase in the future as we expand our operations. Furthermore, after the Listing, we may incur additional compliance, accounting, and other expenses that we did not incur as a private company. If our revenue does not grow at a greater rate than our expenses, we may not be able to achieve profitability. We may incur considerable losses in the future for various reasons, many of which may be beyond our control. Additionally, we may encounter unforeseen expenses, operating delays, or other unknown factors that may result in losses in the future. For example, in 2020, 2021 and 2022, over 50% of our cloud hospital platform services revenue was from public sector customers. As we generally focus on customers in the public sector in the cloud hospital platform services and smart healthcare products segments, we are exposed to payment delay risks from such customers, which could adversely affect our cashflows and potentially lead to impairment losses that may adversely affect our results of operations. Meanwhile, as many public sector customers allocated less budget in the first quarter of 2023 as they transition out of the pandemic, we experienced decreases in our cloud hospital platform services and smart healthcare products revenue in the three months ended March 31, 2023 compared to the same period of 2022. Any changes in budget priorities or policy considerations of public sector customers that are unfavorable to us may adversely affect our business with them and revenue streams from them. If our cost of sales and expenses continuously exceed our revenue, our business may be materially and adversely affected and we may not be able to achieve or maintain profitability.

Moreover, we recorded negative equity or net liabilities of RMB130.4 million, RMB267.6 million, RMB446.2 million and RMB487.6 million as of December 31, 2020, 2021 and 2022 and March 31, 2023, respectively. Our net liabilities positions expose us to liquidity risk. Our future liquidity, payment of trade and other payables, capital expenditure plans and repayment of outstanding debt obligations as and when they become due will primarily depend on our ability to maintain adequate cash generated from operating activities and adequate external financing. We may have net liabilities positions in the future, which may limit our working capital for the purpose of operations or capital for our expansion plans and materially and adversely affect our business, financial condition and results of operations.

If we do not succeed in attracting new medical institutions for our solutions or growing revenue from existing medical institutions, we may not be able to achieve our revenue growth goals.

Our ability to attract new medical institutions depends on a number of factors, including our ability to offer solutions and services at competitive prices in response to medical institutions' needs, the evaluation by existing medical institutions on the performance of our solutions, our ability to maintain comparative strengths to our competitors and the effectiveness of our marketing and sales efforts. If we fail to perform well in any of these aspects, our ability to attract new medical institutions could be impeded and, as a result, we may not be able to grow our business as quickly as we anticipate, or at all. In addition, medical institutions may engage third parties in developing healthcare information technology systems or develop such systems on their own, or they may continue to operate offline. Although our network of medical institutions increased steadily during the Track Record Period, however, we cannot assure you that our network of medical institutions will continue to grow at the current pace or at all. Furthermore, the majority of the primary medical institutions are connected to our platform for free, mostly providing smart family doctor services through our platform. We believe that the primary medical institutions connected to our platform can drive user traffic for the Internet medical services, thus bringing synergistic effects. If we cannot grow the number of medical institutions that pay to be connected to our platform, or if the primary medical institutions connected to our platform fail to drive user traffic for the Internet medical services as anticipated, our revenue from the cloud hospital platform services and Internet medical services and hence our results of operations and financial condition may be materially and adversely affected.

Meanwhile, we face challenges in growing revenue from existing medical institutions. If we fail to capture recurring or new demands from existing medical institutions, the future growth of our revenue may be adversely affected. We have been deepening our relationship with these medical institutions through identifying more pressing industry needs and our network effects. However, we cannot assure you that our sales efforts will be as successful as expected, as their effects are impacted by many factors, some of which are beyond our control, such as the liquidity position of the medical institutions.

Our business may be harmed if we fail to maintain users' trust in our platforms and solutions.

Maintaining the trust of our platforms and solutions is crucial for us to attract new, and retain existing, users, which largely depends on our proper management of the quality of services and products provided by the various participants, such as medical institutions, doctors, nurses and pharmacies, over our platforms. As many of such participants are not employed by us, we have limited control over their practice and the quality of their services on our platforms. There can be no assurance that our monitoring of their services would be sufficient to control the quality of their work, or they will strictly adhere to the specified work scope and quality requirements and comply with applicable laws and ethical rules. In the event

that a participant fails to meet our quality and operating standards pursuant to our agreements or as required by relevant PRC laws and regulations or ethical rules, the operations of our Internet medical services and health management services may be disrupted.

For example, we are exposed to the risk of our cooperating medical institutions' potential failure to provide the agreed support under our cooperation agreements, which may result in our failure to launch such services on our platforms as anticipated and cause disruption to the operations of our platforms. In addition, we may not able to renew the cooperation agreements with these hospitals upon expiry or such agreements may be terminated prematurely by the cooperating hospitals. Any such failure may interrupt the operation of our platforms, reduce users' satisfaction and have an adverse effect on our business, reputation, financial condition and results of operations.

Furthermore, because of the contractual relationships, we could be perceived as responsible for the actions of such participants and, as a result, suffer reputational damage and could be brought into legal proceedings that are costly and time consuming to defend, and accordingly materially and adversely affect our business, financial condition and results of operations. See "– We may be subject to medical liability claims or claims under consumer protection laws, including health and safety claims and product liability claims" and "– We may not be able to detect or prevent fraud or other misconduct committed by our employees or third parties."

If we are unable to compete effectively, our business, financial condition and results of operations may be materially and adversely affected.

The PRC digital healthcare services market is, and is expected to be, increasingly competitive. Our competitors may have longer operating histories, greater brand recognition, better supplier relationships, larger customer bases or greater financial, technological or marketing resources than we do. As a result, our competitors may be able to respond more quickly and effectively to new or changing opportunities, technologies, standards or customer requirements than us and may have the ability to initiate or withstand significant regulatory changes and industry evolvement. Competition may also result in continued pricing pressures, which is likely to lead to price declines in certain of our product or service lines, and may, in turn, adversely affect our profitability and market share.

Meanwhile, new competitors that have greater market share, larger customer bases, more widely adopted proprietary technologies, greater marketing expertise, greater financial resources and larger sales forces than us may emerge, which could put us at a competitive disadvantage. In light of these factors, even if our solution is more effective than those of our competitors, current or potential customers may accept competitive solutions in lieu of ours. If we are unable to successfully compete in the digital healthcare services market, our business, financial condition and results of operations may be materially and adversely affected.

The suspension of direct settlement by the social medical insurance system on our cloud hospital platforms may adversely affect our business, financial conditions and results of operations.

Our capacity to enable direct settlement by social medical insurance for our Internet medical services and health management services can increase user stickiness and expand user base at low costs. The medical bills of our Internet medical services and health management services can be directly settled by social medical insurance in Ningbo and Shenyang. However, there can be no assurance that we are able to continue such direct settlement arrangement with relevant government agencies at the current levels or at all in the future, which are subject to many factors beyond our control including local policies regarding social medical insurance. Failure to continue such arrangement may result in the suspension of direct settlement by the social medical insurance system on our platforms, which may lead to loss of users, and, in turn, adversely affect our business, financial condition and results of operations.

We may be subject to medical liability claims or claims under consumer protection laws, including health and safety claims and product liability claims.

We face risks of medical liability claims against the doctors and nurses involved in our solutions. Although we carry insurance covering medical malpractice claims in amounts that we believe are appropriate in light of the risks attendant to our business, successful medical liability claims could result in substantial damage awards that may exceed the limits of our insurance coverage. We carry professional liability insurance for the doctors and nurses in relation to the provision of online consultations and Internet home care services over our cloud hospital platforms. See "Business – Insurance." Professional liability insurance premiums may increase significantly in the future, particularly as we expand our services. As a result, adequate professional liability insurance may not be available to the doctors, nurses or us in the future on commercially acceptable terms, or at all.

Any claims made against us that are not fully covered by insurance or at all could be costly to defend against, result in substantial damage awards against us and divert the attention of our management and the doctors and nurses from our operations, which could have a material adverse effect on our business, financial condition, results of operations and reputation.

In particular, we have received medical claims in amounts of approximately RMB2,820,000, RMB35,000, RMB125,000 and nil, respectively, in 2020, 2021 and 2022 and the three months ended March 31, 2023, in relation to our health management services. We currently do not carry any professional liability insurance for this business. Though such claims did not have a material and adverse impact on our business and financial condition, there can be no assurance that we will not experience similar claims in the future and our insurance coverage may not be sufficient or we may not be covered by insurance at all.

Meanwhile, the PRC government, media outlets and public advocacy groups are increasingly focused on consumer protection. As part of our cloud hospital healthcare business, prescription and OTC drugs as well as other healthcare products and services are offered through our cloud hospital platforms. In addition, we also provide smart healthcare devices for sale and related services. Such activities pose increasing challenges to our internal control and compliance systems and procedures, including our control over and management of third-party service providers or suppliers, and expose us to substantial liability, negative publicity and reputational damage arising from consumer complaints, harms to personal health and safety or accidents involving products or services offered through our platforms or provided by us. Operators of e-commerce platforms are subject to certain provisions of consumer protection laws even where the operator is not the merchant of the product or service purchased by the consumer. In addition, if we do not take appropriate remedial action against the service providers or suppliers for actions they engage in that we know, or should have known, would infringe upon the rights and interests of consumers, we may be held jointly liable for infringement alongside the service provider or supplier. We may also be held jointly liable with the service providers or suppliers under the applicable PRC law if we fail to take necessary actions when we know or should have known that the products or services provided by the service providers on our platforms or suppliers do not meet personal and property security requirements, or otherwise infringe upon consumers' legitimate rights. Moreover, applicable consumer protection laws in China hold that trading platforms will be held liable for failing to meet any undertaking that the platforms make to consumers with regard to products listed on their websites. Furthermore, we may also be held liable if we fail to verify the licenses or qualifications of the service providers on our platforms, or fail to safeguard consumers with respect to the products or services affecting consumers' health or safety.

Evolving and extensive regulatory requirements in the PRC regarding doctor management may affect our business operations and prospects.

The practice of doctors is strictly regulated under PRC laws, rules and regulations. Doctors shall obtain the Practice Certificate for Medical Practitioners to practice upon registration. Generally, under applicable PRC regulations, a doctor shall register the medical institutions where the doctor practices on their licenses with the relevant authorities in the PRC (the "Medical Institution Registration"). In addition, a doctor is allowed to practice in multiple institutions if the doctor has filed with the competent health administration authorities as required by applicable laws and regulations (the "Multi-site Practice Filing"). Nevertheless, under current PRC regulations, it remains unclear in practice whether such filing and registration requirements apply to doctors multi-site practicing in Internet hospitals like ours besides their initial registered practicing medication institutions, and whether and how a doctor shall conduct the registration or filing with health administration authorities, if applicable, under such circumstances. According to our PRC Legal Advisor's telephone consultation with the NHC, when doctors from other medical institutions provide medical services in an Internet hospital, they can practice directly at such Internet hospital without having to conduct the Multi-site Practice Filing or change their initial Medical Institution Registrations. However, we cannot assure you that all doctors practicing in the medical institutions of our network could

continue to fully comply with the above-mentioned requirements from time to time, or new laws, regulations, rules and policies, imposing more stringent requirements, or further interpretations, implementations and enforcements by competent government authorities, at a timely manner, or at all.

If we fail to comply with the above-mentioned requirements, or future regulations, rules or requirements imposed by competent government authorities, the relevant doctors and/or we may be subject to fines, penalties or other regulatory measures. Meanwhile, if doctors practicing in the medical institutions of our network are found to have deficiencies by relevant authorities, they may be disciplined and their practicing licenses may be revoked. In such cases, we may no longer be able to offer certain of our medical services, which could materially and adversely affect our business. In addition, there can be no assurance that we could timely find qualified replacements on commercially reasonable terms, or at all.

We rely on business relationships with major customers and suppliers.

For each period during the Track Record Period, our five largest customers accounted for 16.2%, 14.3%, 20.1%, 30.6% and 13.7% of our total revenue, respectively. For each period during the Track Record Period, our largest customer contributed 5.0%, 3.3%, 11.2%, 9.8% and 4.0% of our total revenue, respectively. Any inability or failure by such customers to meet their payment obligations or contractual commitments or the insolvency or liquidation of our major customers could have a material adverse effect on our business, financial position and results of operations. See "Business – Our Customers."

For each period during the Track Record Period, purchases from our five largest suppliers accounted for 41.2%, 33.5%, 34.0%, 43.1% and 50.7%, respectively, of our total purchases. For each period during the Track Record Period, purchases from our single largest supplier accounted for 15.7%, 14.3%, 15.9%, 21.0% and 36.9%, respectively, of our total purchases. Any significant delay in delivery, the inability of our major suppliers to meet their quantity and/or quality obligations or the unavailability of alternative suppliers could hinder our business plan, which could, in turn, have a material adverse effect on our business, financial condition and results of operations. See "Business – Our Suppliers."

We may not be able to recoup the investments we make in research and development, which, in turn, could adversely impact our financial condition and results of operations.

Our success depends in part on our ability to continually enhance our core capabilities and solutions. If we are unable to respond to rapid technological changes in a cost-effective manner and develop new features and functions that satisfy our customers' demands, our solutions and other services may become less marketable and less competitive, and our business, results of operations may be adversely affected.

We have made, and will continue to make, investments in research and development which we believe to be helpful to our business, such as big data and IoT technologies. Although investments in research and development are critical to our success, they may not yield the desired results. We may experience difficulties that could delay or impede the development, after having expended significant time and financial resources. Even if research and development projects successfully lead to new core capabilities or solutions, they may require lengthy periods of time for testing before commercial launch, and the final solutions we offer to the market may not be well-received by our customers or generate sufficient revenue to cover the expenses incurred. In 2020, 2021 and 2022 and the three months ended March 31, 2022 and 2023, our research and development expenses were RMB66.8 million, RMB86.4 million, RMB79.0 million, RMB22.3 million and RMB14.0 million, respectively.

The potential loss or delay of our large service contracts or of multiple service contracts could adversely affect our results of operations.

Our customers may delay, terminate, fail to perform or reduce the scope of our contracts for a variety of reasons beyond our control, which include, but are not limited to:

- lack of available financing, budgetary limits or changing priorities;
- actions by regulatory authorities;
- unexpected or undesired results for services and products; and
- shift of business to a competitor or internal resources.

In particular, due to stretched financial condition, change in budget priorities or other factors relating to the COVID-19 pandemic, certain pipeline projects were delayed or canceled by our local government and medical institution customers for the cloud hospital platform services. For risks relating to the COVID-19 pandemic, see "– An occurrence of a natural disaster, widespread health pandemic or epidemic or other outbreaks could have a material adverse effect on our business, financial condition and results of operations." There can be no assurance that there will be no further delay or cancellation of a similar nature.

Although some of our contracts provide for termination fees for our customers' failure to perform the contract, such customers may refuse to pay these fees, and even if successfully enforced, these fees may not be sufficient for us to realize the full amount of revenues or profits anticipated under the related service contracts, or recover our costs. In cases where our contracts do not contain such clauses providing for these fees or our customers refuse to pay such fees, we may need to resort to legal proceedings for resolutions. Such proceedings could entail additional legal costs and distract our management. In addition, we will not realize the full benefits of our backlog of contractually committed services if our customers cancel, fail to renew, delay or reduce their commitments under our contracts with them, which may occur if, among other things, a customer decides to shift its business to a competitor or revoke our status as a preferred provider. Furthermore, some of our contracts are short-term and our customers may not renew or extend such short-term contracts with us after such contracts expire. Thus, the loss or delay of a large contract or the loss or delay of multiple contracts could

adversely affect our revenue and profitability. We cannot assure you that we will be able to offset such revenue loss or delay in a timely fashion as large contracts or contracts in the amount we lose may not be available on a regular basis.

An occurrence of a natural disaster, widespread health pandemic or epidemic or other outbreaks could have a material adverse effect on our business, financial condition and results of operations.

Our business could be materially and adversely affected by natural disasters, such as snowstorms, earthquakes, fires or floods, the outbreak of a widespread health epidemic or pandemic, or other events, such as wars, acts of terrorism, environmental accidents, power shortage or communication interruptions. The occurrence of such a disaster or prolonged outbreak of an epidemic or pandemic illness or other adverse public health developments in the PRC or elsewhere could materially disrupt our business and operations. Such events could also significantly affect our industry and cause a temporary closure of the facilities we or our business partners use for our operations, which would severely disrupt our operations and have a material adverse effect on our business, financial condition and results of operations. Our operations could be disrupted if any of our employees or employees of our business partners were suspected of having any of the epidemic or pandemic illnesses, since this could require us or our business partners to quarantine some or all of such employees or disinfect the facilities used for our operations. In addition, our revenue and profitability could be materially reduced to the extent that a natural disaster, health epidemic or pandemic or other outbreak harms the global or PRC economy in general. Our operations could also be severely disrupted if our users or other participants were affected by such natural disasters, health epidemic or pandemics or other outbreaks.

The COVID-19 pandemic resulted in temporary closure of many corporate offices, retail stores, manufacturing facilities and factories across China. Accordingly, certain of our businesses, in particular, our health management business and our own medical institutions, were adversely impacted by the COVID-19 pandemic. Meanwhile, for the cloud hospital platform services, due to stretched financial condition, change in budget priorities or other factors relating to the COVID-19 pandemic, certain pipeline projects were delayed or canceled by our local government and medical institution customers. For the Internet medical services, doctors and nurses of our network of medical institutions in certain cities, such as Ningbo and Shenyang, have had less time that can be devoted to offering Internet medical services through our platforms, due to priorities relating to the COVID-19 pandemic. The global spread of the COVID-19 pandemic in a significant number of countries around the world has resulted in, and may intensify, global economic distress, and the duration and extent of the impact of COVID-19 outbreaks cannot be reasonably estimated at this time. The extent to which it may affect our results of operations, financial condition and cash flow will depend on the future developments of the outbreaks, which are highly uncertain and cannot be predicted. Such uncertainty poses operational challenges to our services offerings. Our operations could also be disrupted if one of our employees is suspected of having COVID-19 or another epidemic in our offices, since it could require our employees to be quarantined and/or our offices to be disinfected. In addition, our results of operations could be adversely affected to the extent that the outbreaks harm the PRC economy in general.

The Chinese government has adjusted its pandemic prevention policies since late 2022. In particular, the PRC governments at all levels have strategically adjusted pandemic prevention policies and significantly lift the restrictive measures aimed at controlling the spread of the COVID-19 since December 2022, and there had been a noticeable uptick in infections within the population, which could result in companies imposing their own alternative working arrangements. If the COVID-19 pandemic persists, or if a significant portion of the population is infected with the virus, which may prompt changes in governmental policies and measures, and our business, results of operations and financial condition could be affected. To the extent that future waves of COVID-19 infections disrupt normal business operations and traveling in China, we may face disrupted market demand and operational challenges with our services. We are closely monitoring the development of the pandemic and continuously evaluating any potential impact on our business, results of operations and financial condition. However, we cannot estimate with any degree of certainty the full impact of the COVID-19 pandemic on our financial condition and future results of operations. The ultimate impact of the COVID-19 pandemic and related mitigation efforts will depend on future developments, including the duration of the COVID-19 pandemic, the acceptance and effectiveness of vaccines, the impact of COVID-19 and related containment and mitigation measures on the participants of our cloud hospital platforms, and other customers, suppliers, business partners and employees, workforce availability, and the timing and extent to which normal economic and operating conditions resume.

If we fail to perform our services in accordance with contractual requirements, we could be subject to significant costs or liability and our reputation could be harmed.

We contract with our customers to provide a wide range of cloud hospital platform services. Such services are complex and subject to contractual requirements, and any mistake or failure to perform in accordance with contractual specifications on our part could result in our customers suing us for breach of contract as well as other adverse consequences. For example, if external network interruptions result in the suspension of our operations of platforms, we may face potential claims and liabilities. Any such mistake or failure to perform in accordance with contractual requirements and standards may harm our reputation and business, result in administrative actions or heavy civil and contractual liabilities, and may deter prospective customers.

Our financial results may be adversely affected if we underprice our service agreements, overrun our cost estimates or fail to convert out-of-scope work or excessive costs into pricing term amendments.

Our service agreements are typically fixed-fee contracts. If we initially underprice our solutions for marketing purposes or otherwise to attract customers or overrun our cost estimates, we may not be able to recover our excessive costs, in which case our profit margin and our results of operations may be adversely impacted. Meanwhile, in certain cases, we may be able to apply an amendment to the pricing terms in case of underpricing occurs, but it is uncertain that we will be able to reach an amendment in a timely manner without incurring

substantial legal and administration costs, or at all. Where we are not successful in converting out-of-scope work or excessive costs into amendments to pricing terms under our current contracts, our profit margin, results of operations, financial condition and cash flows may be adversely affected.

The gross profit margins for certain of our businesses are subject to fluctuations.

We have experienced fluctuations in the gross profit margins of the cloud hospital platform services and smart healthcare products segments. In 2020, 2021 and 2022 and the three months ended March 31, 2022 and 2023, the gross profit margin of the cloud hospital platform services was 38.1%, 46.4%, 46.2%, 46.6% and 48.1%, respectively, and the gross profit margin of the smart healthcare products was 19.0%, 9.9%, 8.0%, 5.6% and 14.6%, respectively.

The gross profit margins of these two segments are subject to fluctuations mainly because such businesses are generally project-based, and the gross profit margin of each project under these two segments can vary greatly due to different pricing strategies adopted by us, which are further based on project evaluation on various aspects including, among other things, time and human resources necessary to complete such project, level of competitiveness in the bidding phase, customer relationship, industry norm, and strategic significance.

Accordingly, our gross profit margins of these segments may continue to be subject to fluctuations, and may not be at the levels recorded during the Track Record Period. Failure to manage the relevant risks may adversely affect our overall profitability and results of operations.

Any lack of requisite approvals, licenses or permits applicable to our business may have a material and adverse effect on our business, financial condition and results of operations.

Our business is subject to governmental supervision and regulation by various PRC governmental authorities, including, but not limited to, the MOFCOM, the MIIT, the NHC, the NMPA, the SAMR, Cyberspace Administration of China and the corresponding local regulatory authorities. Such government authorities promulgate and enforce laws and regulations that cover a variety of business activities that our operations concern, such as online and offline medical services, retail, sales and online operation of pharmaceutical products and medical devices, Internet advertisement, data privacy and security, environmental protection, value-added telecommunications services, fire control, among other things. These regulations in general regulate the entry into, the permitted scope of, as well as approvals, licenses and permits for, the relevant business activities. See "Regulatory Overview." Due to the evolving regulatory environment of the industries in which we operate, there can be no assurance that we have obtained or applied for all the approvals, permits and licenses required for conducting our business in the PRC or would be able to maintain our existing approvals, permits and licenses or obtain any new approvals, permits and licenses or permits required by any future laws or regulations. If we fail to obtain and maintain approvals, licenses or permits required

for our business, we could be subject to liabilities, penalties and operational disruption and our business could be materially and adversely affected. We may also be liable for fines or disgorgement of illegal gains, which may materially and adversely affect our business, financial condition and results of operations.

We may be subject to litigation and regulatory investigations and proceedings, and may not always be successful in defending ourselves against such claims or proceedings.

Our business operations entail substantial litigation and regulatory risks, including the risk of lawsuits and other legal actions relating to medical disputes, fraud and misconduct, sales and customer services, leases, labor disputes, and control procedures deficiencies, as well as the protection of personal and confidential information of our users and business partners, among others. We may be subject to claims and lawsuits in the ordinary course of our business. We may also be subject to inquiries, inspections, investigations and proceedings by relevant regulatory and other governmental agencies relating to advertisement, medical services and taxations, among other things. Actions brought against us may result in settlements, injunctions, fines, penalties or other results adverse to us that could harm our business, financial condition, results of operations and reputation. Even if we are successful in defending ourselves against these actions, the costs of such defense may be significant to us. A significant judgement or regulatory action against us or a material disruption in our business arising from adverse adjudications in proceedings against our Directors, officers or employees would have a material adverse effect on our liquidity, business, financial condition, results of operations, reputation and prospects.

We may not have sufficient insurance coverage to cover our business risks.

We have obtained insurance to cover certain potential risks and liabilities, such as professional liability insurance for the doctors and nurses in connection with their provision of online consultations and Internet home care services over our cloud hospital platforms and product liability insurance for us and our suppliers with respect to products sold on our platforms or smart healthcare devices offered by us. However, we may not be able to acquire any insurance for certain types of risks such as business liability or service disruption insurance for all of our operations in the PRC, and our coverage may not be adequate to compensate for all losses that may occur, particularly with respect to loss of business or operations. For example, we do not maintain business interruption insurance, nor do we maintain key-man life insurance. Any business disruption, litigation, regulatory action, outbreak of epidemic disease or natural disaster could also expose us to substantial costs and diversion of resources. There can be no assurance that our insurance coverage is sufficient to prevent us from any loss or that we will be able to successfully claim our losses under our current insurance policy on a timely basis, or at all. If we incur any loss that is not covered by our insurance policies, or the compensated amount is significantly less than our actual loss, our business, financial condition and results of operations could be materially and adversely affected.

If we fail to keep up with rapid changes in big data, IoT and other technologies, our future success may be adversely affected.

We utilize big data, IoT and other advanced data technology tools to access and aggregate data and develop our solutions. The success of our business will depend, in part, on our ability to adapt and respond effectively to the technology development in big data, IoT and other technologies on a timely basis. Application of big data and IoT technology has been popularized, with cutting-edge improvement in the overall knowledge base, algorithms and blockchain technology. The healthcare sector has also started to improve technology-oriented capabilities and leverage innovative applications to reshape the concept of prevention, diagnosis and treatments, such as AI-assisted diagnostics products and healthcare wearables. If we are unable to design products and solutions that catch up with such trends in a timely manner, our market share may shrink and our financial condition and results of operations may be negatively impacted.

If we are unable to develop new solutions that satisfy our customers and provide enhancements and new features for our existing solutions that keep pace with rapid technological and industrial change, our business, financial condition and results of operations could be adversely affected. If our competitors are able to deliver more efficient, convenient and secure solutions and services at lower prices by using new technologies, it could adversely impact our ability to maintain and increase our market share.

Our cloud hospital platforms and solutions may be launched and used on a variety of hardware, and software platforms, and we need to continually modify and enhance our services and solutions to adapt to changes and innovation in these technologies. Any failure of our platforms and solutions to operate effectively with evolving or new platforms and technologies could reduce the demand for our solutions. We are expected to continue to invest substantial resources in research and development to enhance our technology. If we are unable to respond to these changes in a cost-effective manner, our solutions may become less marketable and less competitive or obsolete, and our business, financial condition and results of operations could be adversely affected.

Our ability to access and aggregate data from various sources could be restricted, which may adversely impact our ability to deliver our services and solutions, our business and results of operations.

The optimal performance of our solutions depends on the breadth and depth of the data that we access and aggregate. We obtain the right to use the de-identified data through our solutions to and cooperation with medical institutions, local governments, insurers, patients, users and other participants in the healthcare system and we organize such data to establish precise and continuous health records to enable more effective and more efficient delivery of healthcare. Our ability to access and aggregate data is limited by a number of factors, including:

• existing laws, regulations, policies and industry standards on access to healthcare data and new developments therein;

- our ability to secure requisite authorization from the relevant healthcare participants to use the data underlying our solutions in a timely manner;
- our relationship with the relevant healthcare participants;
- user choices, including the mobile users' modifications to privacy settings;
- changes in browser or device functionality and settings, and other new technologies, which could make it easier for mobile users to prevent the placement of cookies or other tracking technologies; and
- interruptions, failures or defects in our data aggregation and storage systems.

Any of the above described limitations on our ability to successfully access and aggregate data could materially impair the performance of our solutions, thereby reducing the attractiveness of our solutions and resulting in an adverse effect on our business and results of operations.

The technologies that comprise our data intelligence infrastructure may include design or performance defects and may not achieve their intended results, any of which could materially and adversely affect our business, results of operations and financial performance.

We rely on our big data, IoT and other technologies to deliver our solutions. Our technologies are relatively new, and they may contain design or performance defects that are not detectable even after extensive internal testing and may become apparent only after widespread commercial use. In addition, the data rules and models for quality control may not be comprehensive, and various anomalies in data such as incompleteness and inaccuracy may decrease the results delivered by our solutions. Any defect in those technologies as well as their subsequent alterations and improvements could hinder the effectiveness of our cloud hospital platforms and the reliability of our solutions and discourage existing or potential customers from utilizing our solutions, which would have a material and adverse effect on our reputation, competitiveness and future prospects. In addition, correction of defects or errors could prove to be impossible or impracticable and the costs incurred in correcting any defects or errors may be substantial and could have a material adverse effect on our business, financial condition and results of operations. Our software products are subject to product liability laws of China and may also be subject to product liability laws of other jurisdictions where we provide solutions and services. If the technologies underlying our solutions are found to have design or performance defects, we may be liable for product liability claims in China or such other jurisdictions.

Security breaches and attacks against our systems and network, and any potentially resulting breach or failure to otherwise protect confidential and proprietary information, could damage our reputation and adversely impact our business, as well as materially and adversely affect our financial condition and results of operations.

We rely heavily on technology, particularly the Internet, to provide high-quality online services. However, our technology operations are vulnerable to disruptions arising from human error, natural disasters, power failure, computer viruses, spam attacks, unauthorized access and other similar events. Disruptions to, or instability of, our technology or external technology that allows our customers to use our online services and products could materially harm our business and reputation. In particular, our cloud hospital platform services rely on third party network service providers to ensure Internet stability. We have entered agreements with such providers in typical contract term of one year and pay fixed service fees every six months. However, we cannot assure you that the network of our cloud hospital platform services will be remain stable or at all due to factors beyond our control, which will also materially harm our business and reputation.

Although we have employed significant resources to develop security measures against breaches, our cybersecurity measures may not detect or prevent all attempts to compromise our systems, including distributed denial-of-service attacks, viruses, malicious software, break-ins, phishing attacks, social engineering, security breaches or other attacks and similar disruptions that may jeopardize the security of information stored in and transmitted by our systems or that we otherwise maintain. Breaches of our cybersecurity measures could result in unauthorized access to our systems, misappropriation of information or data, deletion or modification of user information, or a denial-of-service or other interruption to our business operations. As techniques used to obtain unauthorized access to or sabotage systems change frequently and may not be known until launched against us, we may be unable to anticipate, or implement adequate measures to protect against, these attacks. During the Track Record Period and up to the Latest Practicable Date, we had not been subject to these types of attacks that had materially and adversely affected our business operations. However, there can be no assurance that we would not in the future be subject to such attacks that may result in material damages or remediation costs. If we are unable to avert these attacks and security breaches, we could be subject to significant legal and financial liability, our reputation would be harmed and we could sustain substantial revenue loss from lost sales and customer dissatisfaction.

In addition, we may not have the resources or technical sophistication to anticipate or prevent rapidly evolving types of cyber-attacks. Cyber-attacks may target us, our users, hospitals or other participants of our cloud hospital platforms, or the information infrastructure on which we depend. Actual or anticipated attacks and risks may cause us to incur significantly higher costs, including costs to deploy additional personnel and network protection technologies, train employees, and engage third-party experts and consultants. Cybersecurity breaches may harm our reputation and business, and materially and adversely affect our financial condition and results of operations.

The improper use, disclosure or storage of data over our cloud hospital platforms could harm our reputation as well as have a material adverse effect on our business, financial condition, results of operations and prospects.

Our cloud hospital platforms aggregate a large amount of personal, transaction, demographic and behavioral data. Such information includes, but is not limited to, personal information (such as users' names, cell phone numbers, delivery addresses, age and gender), consultation record, order record and activity log. Accordingly, we face risks inherent in handling large volumes of data and in securing and protecting such data. In particular, we face a number of data-related challenges from consultations, transactions and other activities on our platforms, including:

- protecting the data in and hosted on our system, including against attacks on our system by external parties or improper behavior by our employees;
- addressing concerns related to privacy and sharing, safety, security and other factors; and
- complying with applicable laws, rules and regulations relating to the collection, use, disclosure or security of personal information, including any requests from regulatory and government authorities relating to such data.

Any systems failure or security breach or lapse that results in the unauthorized release of our user data could harm our reputation and brand and, consequently, our business and prospects, in addition to exposing us to potential legal liability.

Meanwhile, certain sensitive user information in our business operations is stored with third-party Internet data center providers, whose capacity may need to be expanded as our customer base continues to grow and our customers' demand for services, solution upgrade and operational monitoring continues to increase. We cannot assure you that we will be able to expand the data center facilities to meet the increased infrastructure capacity demand in a timely manner, or on favorable terms, or at all. Furthermore, we do not have sufficient control over the operation of the data center facilities and therefore cannot afford the same level of protection to them as compared to those facilities that are owned by us or located within our premises. The data center facilities leased by us may be vulnerable to damage or interruption from earthquakes, floods, fires, power loss, telecommunications failures, break-ins, sabotage, acts of terrorism, intentional acts of vandalism, operator errors and other similar events or misconducts. Despite precautions taken at these facilities and the disaster recovery plans we maintain, the occurrence of a natural disaster, an act of terrorism or other act of malfeasance, a decision to close the facilities without adequate notice, or other unanticipated problems at these facilities could result in lengthy interruptions in our services and solutions and the loss of data and our business, in which case we may not be able to switch to new data centers or move data from one data center to another on a timely basis, or at all. Our business, financial condition, results of operations and reputation may be materially and adversely affected as a result.

On November 14, 2021, the CAC published for public comment the Draft CAC Regulations on Internet Data Security. The Draft CAC Regulations on Internet Data Security requires that, among others, a data processor must apply to the CAC for cybersecurity review if its listing in Hong Kong affects or may affect national security. However, such draft regulations do not provide specific interpretations on what constitutes as circumstances which affect or may affect national security. Therefore, we are unable to evaluate whether or not we are required to apply for the cybersecurity review and the potential impact of such regulatory changes on us, if any, at this stage. As advised by our PRC Legal Advisor, the criteria for determining "affect or may affect national security," as stipulated in the Draft CAC Regulations on Internet Data Security, is still subject to uncertainty and further observation and elaboration by the CAC. As the Draft CAC Regulations on Internet Data Security had not come into effect and may subject to changes with uncertainties, any failure to comply with the Draft CAC Regulations on Internet Data Security may subject us to administrative penalties including fines. As of the date of this prospectus, the Draft CAC Regulations on Internet Data Security had not come into effect and we had not received any notices or inquiries from relevant competent authorities requiring us to apply for cybersecurity review.

On December 28, 2021, the CAC announced the Cybersecurity Review Measures, effective from February 15, 2022. Pursuant to the Cybersecurity Review Measures, besides the procurement of network products and services by critical information infrastructure operators, any data processing activities by network platform operators that affects or may affect national security shall be subject to the cybersecurity review as well. In accordance with the Cybersecurity Review Measures, operators mastering personal information of more than one million users must apply to the Cybersecurity Review Office for cybersecurity review when listing abroad (國外上市). On February 7, 2022, the Company's PRC Legal Advisor made a telephone consultation with the China Cybersecurity Review Technology and Certification Center, which is delegated by the CAC to accept applications for cybersecurity review. During the consultation, the Company's PRC Legal Advisor informed the staff regarding the Company's proposed listing plan and the staff confirmed that currently the Company need not to apply for the cybersecurity review. The Company's PRC Legal Advisor is of the view that the staff consulted and the China Cybersecurity Review Technology and Certification Center are competent to give such confirmations. Based on the understanding of the Cybersecurity Review Measures and the consultation with the CAC mentioned above, our PRC Legal Advisor is of the view that listing on the Main Board does not fall within the scope of "listing abroad" which triggers cybersecurity review by cyberspace administrations as provided in the Cybersecurity Review Measures currently, because there are currently no official interpretations on the scope of "listing aboard" in the above provisions, and Hong Kong is a part of the PRC. On February 8, 2022, the Sole Sponsor's PRC Legal Advisor made a telephone consultation with the China Cybersecurity Review Technology and Certification Center, the staff of which verbally confirmed that, in accordance with the Cybersecurity Review Measures, a listing in Hong Kong does not need to apply for the cybersecurity review. However, there can be no assurance that the PRC government authorities will take a view in the future that is not contrary to or otherwise different from the opinion of our PRC Legal Advisor stated above, and there is also the possibility that the PRC government authorities may require us to apply for the cybersecurity review for other reasons. In addition, as the Cybersecurity Review Measures

are newly promulgated and the Draft CAC Regulations on Internet Data Security are still draft for public comments, the implementation and interpretation of such regulations are subject to changes and further observation by the CAC. As a result, we cannot assure you that the relevant government authorities will not interpret the regulations in ways that may negatively affect us in the future.

The PRC Internet sector has experienced intense scrutiny over data protection and privacy in recent years. In particular, in June 2021, the Beijing Branch of CAC, jointly with other local authorities, issued a notice that they would perform special regulatory actions on apps' collection and use of personal information in Beijing from June to November in 2021. In July 2021, the relevant authorities had an inquiry meeting with us regarding certain issues of "Xixin Health" app, including (i) the lack of notice of the collection methods, purposes and scope of personal information in the users' consent agreement; (ii) the violation of the necessity principle in collection of personal data; and (iii) the lack of ways for users to delete or modify account information. We have rectified each of the issues by implementing measures including revising the users' consent agreement, ceasing to collect certain data in some business scenarios, and launching deletion settings, and have reported such rectification plans to the relevant regulators. As of the date of this prospectus, we have not received any formal notice from the relevant regulators regarding any subsequent administrative actions or comments on our rectification, nor did we receive any penalties as a result. As of the same date, we were not a subject of any review, inquiry, notice, warning, investigation or sanction by the CAC. We have been continuously enhancing our internal controls over data collection and privacy while working closely with the regulators since then. Further, the newly promulgated Personal Data Protection Law of the PRC (中華人民共和國個人信息保護法) has come into effect on November 1, 2021, which sets out specific personal information protection requirements for all personal information processors. See "Regulatory Overview - Regulations Relating to Personal Information or Data Protection." We are continuously analysing and adjusting our personal information processing procedures and methods in accordance with the requirements in the Personal Data Protection Law.

We expect the regulations over data protection and privacy in the PRC to become increasingly more stringent. Due to the complex and evolving regulatory environment, we cannot assure you that subsequent laws and regulations on data protection and privacy would not render our operations non-compliant in the future or that we would always be in full compliance with applicable laws, regulations and policies. We may become subject to fines or other penalties or be required to modify the functionalities of our app or, terminate certain operations, if we determine that the requirements to operate in compliance are overly burdensome. In each case, our business, financial condition and results of operations may be materially and adversely affected.

We may not be able to prevent others from unauthorized use of our intellectual property, which could harm our business and competitive position.

We regard our trademarks, copyrights, patents, domain names, and similar intellectual property as critical to our success, and we rely on a combination of intellectual property laws and contractual arrangements, including confidentiality agreements with our employees and third parties, to protect our proprietary rights. Despite these measures, any of our intellectual property rights could be challenged, invalidated, circumvented or misappropriated, or such intellectual property may not be sufficient to provide us with competitive advantages. In addition, although we are not aware of any copycat websites or mobile apps that attempt to cause confusion or traffic diversion from us at the moment, we may become an attractive target to such attacks in the future because of our brand recognition in the PRC digital healthcare services market.

In addition, there can be no assurance that our intellectual property applications such as patents and trademarks would be approved. Meanwhile, issued patents may not adequately protect our intellectual property, or such patents may be challenged by third parties or found by a judicial authority to be invalid or unenforceable. Furthermore, the unauthorized reproduction of our trademarks could diminish the value of our brand and market reputation as well as competitive advantages.

Furthermore, when a party files a trademark registration application, it is not able to exclude the possibility that a third party may have filed an application to register the same or a similar trademark before it because such application may not have appeared in the relevant trademark authority's database. If we receive objections from third parties against our trademark registration applications, and the trademark authority grants rulings in favor of any third party, we may be prohibited from using the relevant trademarks in our business operations, and, as a result, we may need to change the name and logo of our mobile app, which may have an adverse effect on our business.

Confidentiality agreements may be breached by counterparties, and there may not be adequate remedies available to us for any such breach. Accordingly, we may not be able to enforce our contractual rights in the PRC. Policing any unauthorized use of our intellectual property is time-consuming and costly and the steps that we take may be inadequate to prevent the infringement or misappropriation of our intellectual property. In the event that we resort to litigation to enforce our intellectual property rights, such litigation could result in substantial costs and a diversion of our managerial and financial resources, and could put our intellectual property at risk of being invalidated or narrowed in scope. There can be no assurance that we would prevail in such litigation, and even if we manage to prevail, we may not obtain a meaningful recovery. In addition, our trade secrets may be leaked or otherwise become available to, or be independently discovered by, our competitors. Any failure in maintaining, protecting or enforcing our intellectual property rights could have a material adverse effect on our business, financial condition and results of operations.

We may be subject to intellectual property infringement claims, which may be expensive to defend and may disrupt our business and operations.

We cannot be certain that our operations or any aspects of our business do not or would not infringe upon or otherwise violate patents, copyrights or other intellectual property rights held by third parties. We have been, and from time to time in the future may be, subject to legal proceedings and claims relating to the intellectual property rights of others. In addition, there may be other third-party intellectual property that is infringed by our products, services or other aspects of our business. There could also be existing patents of which we are not aware that our products may inadvertently infringe. There can be no assurance that holders of patents purportedly relating to some aspect of our cloud hospital platforms or business, if any such holders exist, would not seek to enforce such patents against us in the PRC. Furthermore, the application and interpretation of PRC patent laws and the procedures and standards for granting patents in the PRC are still evolving, and there can be no assurance that PRC courts or regulatory authorities would agree with our analysis. If we are found to have violated the intellectual property rights of others, we may be subject to liability for our infringement activities or may be prohibited from using such intellectual property, and we may incur licensing fees or be forced to develop alternatives of our own. In addition, we may incur significant expenses, and may be forced to divert management's time and other resources from our business and operations to defend against these third-party infringement claims, regardless of their merits. Successful infringement or licensing claims made against us may result in significant monetary liabilities and may materially disrupt our business and operations by restricting or prohibiting our use of the intellectual property in question, which may materially and adversely affect our business, financial condition and results of operations.

We may be subject to liability for content available on our cloud hospital platforms that is alleged to be factually incorrect, socially destabilizing, obscene, defamatory, libelous or otherwise unlawful.

Under PRC laws, we are required to monitor our mobile interfaces for items or content deemed to be factually incorrect, socially destabilizing, obscene, superstitious or defamatory, as well as content, products or services that are illegal to sell online, and promptly take appropriate actions with respect to such content, products or services. We may also be subject to potential liabilities for any unlawful actions of our customers or users of our mobile interfaces or for content that may result in liability to us, and if we are found to be liable, we may be subject to fines, have our relevant business operation licenses revoked, or be prevented from operating our mobile interfaces in the PRC.

In addition, claims may be brought against us for defamation, libel, negligence, copyright, patent or trademark infringement, tort (including personal injury), other unlawful activity or other theories and claims based on the nature and content of information posted on our mobile portals, including news feeds and product reviews, by our participants such as our users and suppliers, among others. Regardless of the outcome of such a dispute or lawsuit, we may suffer from negative publicity and reputational damage as a result, which may adversely affect our business.

We are subject to limitations in promoting healthcare-related services and products.

We are subject to certain limitations in promoting healthcare-related services and products. The doctors, nurses and other relevant parties in the provision of our Internet medical services and health management services through our cloud hospital platforms have to comply with rules and regulations that restrict the promotion or dissemination of information about the professional healthcare services and practice provided by licensed doctors, and the publication or marketing efforts for the predominant purpose of promoting the products or services of doctors and nurses to customers or potential customers. Such restrictions may affect our ability to further enhance our brand recognition or secure new business opportunities in the future.

Furthermore, there can be no assurance that our existing practices of monitoring our information dissemination process and publication would continue to be effective. Should there be any change in the relevant rules and regulations, or change of interpretation thereof, we, the doctors, nurses and other relevant third parties over our cloud hospital platforms may be regarded as breaching the relevant rules and regulations and may be subject to regulatory penalties or disciplinary actions, which may materially and adversely affect our business and reputation.

If we fail to maintain adequate internal controls, we may not be able to effectively manage our business and may experience errors or information lapses affecting our business.

Our success depends on our ability to effectively utilize our standardized management system, information systems, resources and internal controls. As we continue to expand, we will need to modify and improve our financial and managerial controls, reporting systems and procedures and other internal controls and compliance procedures to meet our evolving business needs. If we are unable to improve our internal controls, systems and procedures, they may become ineffective and adversely affect our ability to manage our business and cause errors or information lapses that affect our business. Our efforts in improving our internal control system may not result in eliminating all risks. If we are not successful in discovering and eliminating weaknesses in our internal controls, our ability to effectively manage our business may be affected.

Our performance depends on key management as well as experienced and capable personnel generally, and any failure to attract, motivate and retain our staff could severely hinder our ability to maintain and grow our business.

Our future success is significantly dependent upon the continued service of our management and key personnel. If we lose the services of any member of management or key personnel, we may not be able to locate suitable or qualified replacements, and may incur additional expenses to recruit and train new staff, which could severely disrupt our business and growth, therefore materially and adversely affecting our business, financial condition, results of operations and prospects.

Meanwhile, the size of our cloud hospital platforms and the scope of our solutions may require us to hire and retain a wide range of effective and experienced personnel who can adapt to a dynamic, competitive and challenging business environment. We will need to continue to attract and retain experienced and capable personnel at all levels. Competition for talent in the PRC digital healthcare services market is intense, and the availability of suitable and qualified candidates in the PRC is limited. Competition for these individuals could cause us to offer higher compensation and other benefits to attract and retain them. In addition, even if we were to offer higher compensation and other benefits, there can be no assurance that these individuals would choose to join or continue working for us.

Our key employees are subject to confidentiality terms that prohibit them from disclosing company confidential and proprietary information, but they are not subject to non-competition arrangements. However, we cannot assure you that such arrangements can be fully and legally enforced. If any of our senior management or other key personnel joins or establishes a competing business, we may lose some of our customers, which may have a material adverse effect on our business.

We may not be able to detect or prevent fraud or other misconduct committed by our employees or third parties.

Fraud or other misconduct by our employees, such as unauthorized business transactions, bribery and breach of our internal policies and procedures, or by third parties, such as breach of law, may be difficult to detect or prevent. It could subject us to financial loss and sanctions imposed by governmental authorities while seriously damaging our reputation. This may also impair our ability to effectively attract prospective users, develop customer loyalty, obtain financing on favorable terms and conduct other business activities.

In particular, we may face risks with respect to fictitious or other fraudulent activities over our cloud hospital platforms. For example, our users may engage in fictitious transactions by submitting false prescription to purchase prescription drugs on our platforms. Users may also provide false information to medical professional on our platforms in order to obtain prescriptions that they are not supposed to get. Such fictitious transactions and fraudulent conduct may subject us to lawsuits, regulatory investigations, fines and penalties against us.

Moreover, illegal, fraudulent or collusive activities by our employees, such as fraud, bribery or corruption, could also subject us to liability or negative publicity or cause losses. Negative publicity and user sentiment generated as a result of actual or alleged fraudulent or deceptive conduct on our cloud hospital platforms or by our employees would severely diminish our users' confidence in us, reduce our ability to attract new or retain current users and other participants on our platforms, damage our reputation and diminish the value of our brand names, and materially and adversely affect our business, financial condition and results of operations.

Our risk management systems, information technology systems and internal control procedures are designed to monitor our operations and overall compliance. However, we may be unable to identify non-compliance or suspicious transactions promptly, or at all. Furthermore, it is not always possible to detect and prevent fraud or other misconduct committed by our employees or third parties, and the precautions we take to prevent and detect such activities may not be effective. Therefore, we are subject to the risk that fraud or other misconduct may have previously occurred but was undetected, or may occur in the future. This may materially and adversely affect our business, financial condition and results of operations.

The wide variety of payment methods that we accept subjects us to third-party payment processing related risks.

We accept payments using a variety of methods, which includes online payments through various third-party online payment platforms such as Alipay, WeChat Pay and UnionPay. We may be charged interchange and other fees for certain payment methods, which may increase over time and raise our operating costs and lower our profit margins. We may also be subject to fraud and other illegal activities in connection with the various payment methods we offer, including online payment and cash on delivery options. We are also subject to various rules, regulations and requirements governing electronic funds transfers in China, which could change or be reinterpreted to make it difficult or impossible for us to comply with. For example, in November 2017, the PBOC published a notice, or the PBOC Notice, on the investigation and administration of illegal offering of settlement services by financial institutions and third-party payment service providers to unlicensed entities. The PBOC Notice intended to prevent unlicensed entities from using licensed payment service providers as a conduit for conducting the unlicensed payment settlement services, so as to safeguard fund security and information security. As the laws and regulations in this area are still evolving and subject to interpretation, there can be no assurance that the PBOC or other governmental authorities will not scrutinize our cooperation with third-party online payment service providers. If we fail to comply with these rules or requirements, we may be subject to fines and higher transaction fees and lose our ability to accept credit and debit card payments from our users, process electronic funds transfers or facilitate other types of online payments, and our business, financial condition and results of operations could be materially and adversely affected.

Our business and prospects depend on our ability to build our brand and reputation, which may not be effective, and our brand and reputation could be harmed by negative publicity with respect to us, our services and operations, our management or our business partners.

We believe that maintaining and enhancing our brands is of significant importance to the success of our business. Well-recognized brands are important to enhancing our attractiveness to our customers. Since we operate in a highly competitive market, brand maintenance and enhancement directly affect our ability to maintain our market position. The successful promotion of our brand will depend on the effectiveness of our marketing efforts and amount of word-of-mouth referrals we received from satisfied customers. We may incur extra expenses

in promoting our brand. However, we cannot assure you that these activities are and will be successful or that we can achieve the brand promotion effect we expect. In addition, negative publicity about us, our services and operations, our management or our business partners may adversely affect our brand, reputation and business. Certain of such negative publicity may come from malicious harassment or unfair competition acts by third parties, which are beyond our control.

Failure in full compliance with Social Insurance Law and the Regulations on Management of Housing Fund.

Pursuant to the PRC laws and regulations, we are required to pay the social insurance and housing provident fund for our employees based on employment relationship between the employer and the employee as evidenced by labor contracts. During the Track Record Period, we were not in strict compliance with the requisite requirements by engaging third-party human resource agencies and made contributions to social insurance and housing provident funds for some of our employees through such agencies. As advised by our PRC Legal Advisor, the current PRC laws and regulations do not expressly specify penalties thereof. However, we cannot assure you that we will not be ordered to rectify such non-compliance incidents or subject to penalties imposed by the relevant PRC authorities as a result of such non-compliance incidents. There can be no assurance that such agencies will pay the social insurance housing funds for the relevant employees in full and that there will not be any employee complaint against us in relation to such agencies' failure to make full social insurance and housing provident fund contributions. Any such complaints, orders or penalties may have an adverse effect on our financial conditional and results of operations.

We have built a close business relationship with Neusoft Corporation, and our interests may not be aligned with those of Neusoft Corporation.

We have built a close business relationship with Neusoft Corporation, one of our substantial shareholders and connected persons. During the Track Record Period, we provided health management services, chronic disease management services to Neusoft Corporation and its associates. In the meantime, we, from time to time, entered into property leasing and IT corporation transactions with Neusoft Corporation. We expect these connected transactions to continue immediately following the Listing. For further details, please see "Connected Transactions."

Our interests may not be aligned with those of Neusoft Corporation in a number of areas relating to our ongoing relationships. Neusoft Corporation may from time to time make strategic decisions that they believe are in the best interests of their business and shareholders as a whole. These decisions may be different from the decisions that we would have made on our own, and may not necessarily coincide with our interests and the interests of our other Shareholders.

We may face penalties for the non-registration of our lease agreements in China, and challenges from third parties or government authorities of our certain leased properties in China may force us to relocate and thus incur additional cost.

According to applicable PRC administrative regulations, the lessor and the lessee to a lease agreement are required to file the lease agreement with relevant government authorities within 30 days after the execution of the lease agreement. As of the Latest Practicable Date, we had not filed all of our lease agreements for the properties we leased with the local housing administration authorities as required under PRC laws and regulations. As advised by our PRC Legal Advisor, failure to register such lease agreements with the relevant PRC government authorities does not affect the validity and enforceability of the relevant lease agreements but the relevant PRC government authorities may order us or the lessors to, within a prescribed time limit, register the lease agreements. Failure to do so with the time limit may subject us to a fine ranging from RMB1,000 to RMB10,000 for each non-registered lease, and from RMB26,000 to RMB260,000 for all non-registered leases in aggregate.

As of the Latest Practicable Date, among all 26 leased properties, seven for business and operation uses, for example, two for medical institutions, are not in line with their prescribed usage. In the event that our current use of these properties are challenged as not in compliance with the prescribed usage, we may not be able to continue to use such leased properties and may incur additional expenses for relocation. Given that such leased properties are located in different regions and five of them are used only for offices, and that we are able to find alternatives within a relatively short period of time, our PRC Legal Advisor is of the view that the risk of a large scale eviction to an extent that would have a material adverse effect on us is relatively low.

If we are challenged by third parties or government authorities for any of the circumstances stated above, we may subject to fines and we may be forced to relocate, as the case may be, and as a result, our financial condition and results of operations may be adversely affected.

We rely on assumptions and estimates to calculate certain key operating metrics, and inaccuracies in such metrics may harm our reputation and adversely affect our business.

Certain key operating metrics in this prospectus are calculated using our internal data that have not been independently verified by third parties. While these numbers are based on what we believe to be reasonable calculations for the applicable periods of measurement, there are inherent challenges in measuring usage and user engagement across our large user base. In addition, our key operating metrics are derived and calculated based on different assumptions and estimates, and you should be cautious of such assumptions and estimates when assessing our operating performance.

Our measures of user growth and user engagement may differ from estimates published by third parties or from similarly titled metrics used by our competitors due to differences in data availability, sources and methodology. If third parties do not perceive our user metrics to be accurate representations of our user base or user engagement, or if we discover material inaccuracies in our user metrics, our reputation may be harmed and third parties may be less willing to allocate their resources or spending to us, which could adversely affect our business and operating results.

The government grants that we enjoy in the PRC may be altered or terminated.

During the Track Record Period, we enjoy financial support received from local governments relating to online healthcare service project funds and awards for technological innovation enterprises. Our government grants were RMB32.3 million, RMB13.7 million, RMB17.8 million, RMB2.2 million and RMB0.3 million, respectively, in 2020, 2021 and 2022 and the three months ended March 31, 2022 and 2023. For details, see "Financial Information – Consolidated Statements of Comprehensive Income – Other Income" and note 6 to the Accountant's Report in Appendix I to this prospectus. There can be no assurance that the policies on government grants will not change or that any government grants we enjoy or will be entitled to enjoy will not be terminated. If any change or termination of government grants occurs, our other income in the future may be adversely affected, thereby adversely affecting our results of operations and financial condition.

We are subject to credit risk in respect of our trade receivables.

Our trade receivables represent amounts due from third-party customers for services performed in the ordinary course of business. The carrying amount of trade receivables balance of RMB124.4 million, RMB168.0 million, RMB151.1 million and RMB155.6 million, respectively, as of December 31, 2020, 2021 and 2022 and March 31, 2023, represented our maximum exposure as of the respective dates to credit risk in relation to trade receivables. In 2020, 2021 and 2022, we recognized impairment losses on trade receivables of RMB15.6 million, RMB22.1 million and RMB28.1 million, respectively, through profit or loss. For the three months ended March 31, 2022 and 2023, we recognized reversal of impairment losses on trade receivables of RMB0.8 million and RMB1.2 million, respectively, through profit or loss. We typically grant credit terms of up to 90 days to our customers. However, there can be no assurance that the collection of amounts due from our customers will be timely. In addition, as we focus on customers in the public sector in the cloud hospital platform services and smart healthcare products segments, we are also exposed to the risk of any payment delay from them. This might result in slow turnover of our trade receivables and restrict our working capital resources. See "- Risks Relating to Our Business and Industry - We are subject to the risk of payment delays from public sector customers" and "Financial Information - Description of Certain Components of Our Consolidated Statements of Financial Position - Trade Receivables." If we fail to receive payments from our customers on a timely basis, our cash flows and financial position could be materially and adversely affected.

Our results of operations may be affected by the share of results of an associate.

During the Track Record Period, we had certain investments accounted for using the equity method, amounting to RMB101.3 million, RMB196.7 million, RMB191.9 million and RMB190.8 million, respectively, as of December 31, 2020, 2021 and 2022 and March 31, 2023. Such investments accounted for using the equity method represent our investments in associates. Our results of operations may be adversely affected if our associates fail to turn profitable in the future, which is subject to a number of factors beyond our control. As of December 31, 2020, 2021 and 2022 and March 31, 2023, we recognized share of loss from investments in associates of RMB3.9 million, RMB4.1 million, RMB4.8 million and RMB1.1 million, respectively. See note 12 to the Accountant's Report in Appendix I to this prospectus for details. We may also need to recognize impairment losses if the carrying amount of our investment in an associate exceeds its recoverable amount. In addition, our investments in associates may not be as liquid as other investment products, and there can be no assurance that we would receive any dividend from such associates in the future or at all. This may adversely affect our liquidity position.

If we fail to fulfil our obligations under our contracts with customers, our results of operations and financial condition may be adversely affected.

As of December 31, 2020, 2021 and 2022 and March 31, 2023, we had contract liabilities of RMB41.6 million, RMB50.7 million, RMB51.8 million and RMB47.4 million, respectively, which primarily represent advance payments received from our customers upon which the performance obligations have been established while the underlying services are yet to be provided by us. See note 5 to the Accountant's Report in Appendix I to this prospectus for details.

If we fail to fulfill our obligations under our contracts with customers, we may not be able to convert such contract liabilities into revenue, and our customers may also require us to refund the advance payments we have received, which may adversely affect our cash flow and liquidity condition, our ability to meet our working capital requirements and our results of operations and financial condition. In addition, if we fail to fulfill our obligations under our contracts with customers, our relationship with such customers may worsen, which may also affect our reputation and results of operations in the future.

We recorded net gains or losses on disposal of subsidiaries or associates during the Track Record Period, which were non-recurring in nature.

We recorded net gains on disposal of subsidiaries or associates of RMB17.2 million, RMB8.5 million, RMB8.5 million and nil in 2021 and 2022 and the three months ended March 31, 2022 and 2023. In 2020, we recorded net losses on disposal of subsidiaries or associates of RMB5.0 million. Such gains and losses were recognized in relation to our disposal of subsidiaries or associates in the years and are therefore non-recurring in nature. We may or may not dispose our subsidiaries and/or associates in the future and our results of operations and financial condition may be adversely affected as a result.

RISKS RELATING TO OUR CONTRACTUAL ARRANGEMENTS

If the PRC government finds that the agreements that establish the structure for operating our businesses in China do not comply with applicable PRC laws and regulations, or if these regulations or their interpretations change in the future, we could be subject to severe consequences, including the nullification of the contractual arrangements and the relinquishment of our interest in our Consolidated Affiliated Entities.

Current PRC laws and regulations impose certain restrictions and prohibitions on foreign ownership of companies that engage in the Internet and other related businesses, such as the provision of medical services and Internet information.

We are an exempted company incorporated under the laws of the Cayman Islands, and Xikang WFOE, our PRC subsidiary, is considered a foreign-invested enterprise. To comply with PRC laws and regulations, we conduct a portion of our business in the PRC through our Consolidated Affiliated Entities based on the Contractual Arrangements. For details of the Contractual Arrangements, See "Contractual Arrangements – Our Contractual Arrangements."

Our PRC Legal Advisor is of the opinion that (i) the ownership structure of our Consolidated Affiliated Entities does not violate mandatory provisions of PRC laws and administrative regulations promulgated by the State Counsel currently in effect, (ii) except for certain clauses regarding the liquidation committee and the dispute resolution, see "- We conduct our business operations in the PRC through the Consolidated Affiliated Entities by way of the Contractual Arrangements, but certain of the terms of the Contractual Arrangements may not be enforceable under PRC laws," the Contractual Arrangements, taken individually or collectively, are valid, legally binding and enforceable against each party of such agreements in accordance with their terms, and (iii) each of the Contractual Arrangements entered into by the Group does not violate mandatory provisions of the Civil Code of the PRC (《中華人民共 和國民法典》) or fall within any of the circumstances under which a contract may become null and void pursuant to the Civil Code of the PRC. However, there can be no assurance that the PRC government authorities will take a view in the future that is not contrary to or otherwise different from the opinion of our PRC Legal Advisor stated above, and there is also the possibility that the PRC government authorities may adopt new laws and regulations in the future which may invalidate the Contractual Arrangements. If the PRC government determines that we are in violation of PRC laws or regulations or lack the necessary permits or licenses to operate our business, the relevant PRC regulatory authorities, including the MIIT and the NHC, would have a certain degree of discretion within their scope of authority in dealing with such violations or failures, including, but not limited to:

- revoking our business and operating licenses;
- discontinuing or restricting our operations;

- imposing fines or confiscating any of our income that they deem to have been obtained through illegal operations;
- imposing conditions or requirements with which we or the Consolidated Affiliated Entities may not be able to comply;
- requiring us or the Consolidated Affiliated Entities to restructure the relevant ownership structure or operations;
- restricting or prohibiting our use of the proceeds from the initial public offering or other of our financing activities to finance the business and operations of our Onshore Holdcos and their respective subsidiaries; or
- taking other regulatory or enforcement actions that could be harmful to our business.

Any of these actions could cause significant disruption to our business operations, and may materially and adversely affect our business, financial condition and results of operations. In addition, it is unclear what impact the PRC government actions would have on us and on our ability to consolidate the financial results of the Consolidated Affiliated Entities in our consolidated financial statements, if the PRC governmental authorities find our legal structure and contractual arrangements to be in violation of PRC laws, rules and regulations. If any of these penalties results in our inability to direct the activities of the Consolidated Affiliated Entities that most significantly impact their economic performance and/or our failure to receive the economic benefits from the Consolidated Affiliated Entities, we may not be able to consolidate the Consolidated Affiliated Entities into our consolidated financial statements in accordance with HKFRS.

On February 17, 2023, the China Securities Regulatory Commission (中國證券監督管理 委員會) (the "CSRC") released the Trial Administrative Measures of Overseas Securities Offering and Listing by Domestic Companies (境內企業境外發行證券和上市管理試行辦法) (the "Trial Measures") and five supporting guidelines, which came into effect on March 31, 2023. Pursuant to the Trial Measures, domestic companies that seek to offer or list securities overseas, both directly and indirectly, should fulfill the filing procedure and report relevant information to the CSRC, and in the event of subsequent offering and occurrence of certain major events, domestic companies shall also fulfill relevant filing procedures and report information to the CSRC. The Trial Measures provides that if the issuer both meets the following criteria, the overseas securities offering and listing conducted by such issuer will be deemed as indirect overseas offering by PRC domestic companies: (i) 50% or more of any of the issuer's operating revenue, total profit, total assets or net assets as documented in its audited consolidated financial statements for the most recent fiscal year is accounted for by domestic companies; and (ii) the main parts of the issuer's business activities are conducted in mainland China, or its main place(s) of business are located in mainland China, or the majority of senior management staff in charge of its business operations and management are PRC citizens or have their usual place(s) of residence located in mainland China.

On the same day, the CSRC also held a press conference for the release of the Trial Measures and issued the Notice on Administration for the Filing of Overseas Offering and Listing by Domestic Companies (關於境內企業境外發行上市備案管理安排的通知), which, among others, clarifies that (1) a six-month transition period will be granted to domestic companies which, prior to the effective date of the Trial Measures, have already obtained the approval from overseas regulatory authorities or stock exchanges (such as the completion of hearing in the market of Hong Kong or the completion of registration in the market of the United States), but have not completed the indirect overseas listing; if such domestic companies complete the overseas listing within such six-month transition period and there is no re-hearing required by the Stock Exchange during such period, they are not subject to the filing procedure with respect to such overseas listing; and (2) the CSRC will solicit opinions from relevant regulatory authorities and complete the filing of the overseas listing of such companies if they duly meet the compliance requirements, and support the development and growth of these companies by enabling them to utilize two markets and two kinds of resources.

If we are subject to the filing procedure under the Trial Measures for our future fund raising activities and other major events, and we fail to complete the filing with the CSRC in a timely manner, or at all, due to our adoption of Contractual Arrangements, we may need to restructure our corporate structure and unwind our Contractual Arrangements for the purpose of fulfilling the filing requirement, which may cause additional costs and is time-consuming, and could materially and adversely affect our business, financial condition, results of operations, our ability to raise funds and prospects. If we are determined not in compliance with the requirements under the Trial Measures, and thus are unable to complete the filing with the CSRC, we may need to postpone or terminate our future fund raising activities if any. However, given that the Trial Measures were recently promulgated, and their interpretation, application, and enforcement are subject to changes, it remains uncertain as to how they will affect our operations and our future financing.

Our Contractual Arrangements may not be as effective in providing operational control as direct ownership, and the Consolidated Affiliated Entities may fail to perform their obligations under our Contractual Arrangements.

Due to the PRC restrictions or prohibitions on foreign ownership of Internet and medical businesses in the PRC, we operate a portion of our business in the PRC through our Consolidated Affiliated Entities, in which we have no ownership interest. We rely on a series of contractual arrangements with the Onshore Holdcos or their respective shareholders to control and operate their business. These contractual arrangements are intended to provide us with effective control over our Consolidated Affiliated Entities and allow us to obtain economic benefits from them. See "Contractual Arrangements."

These Consolidated Affiliated Entities may not be as effective in providing control over the Consolidated Affiliated Entities as direct ownership. If the Onshore Holdcos or their respective shareholders fail to perform their respective obligations under the Contractual Arrangements, we may incur substantial costs and expend substantial resources to enforce our rights. All of the Contractual Arrangements are governed by and interpreted in accordance with

PRC laws, and disputes arising from the Contractual Arrangements will be resolved through arbitration or litigation in China. However, there are very few precedents and little official guidance as to how contractual arrangements in the context of a variable interest entity should be interpreted or enforced under PRC laws. There remain significant uncertainties regarding the outcome of arbitration or litigation. Such uncertainties could limit our ability to enforce these contractual arrangements. In the event we are unable to enforce the Contractual Arrangements or we experience significant delays or other obstacles in the process of enforcing the Contractual Arrangements, we may not be able to exert effective control over the Consolidated Affiliated Entities and may lose control over the assets owned by the Consolidated Affiliated Entities. As a result, we may be unable to consolidate the Consolidated Affiliated Entities in our consolidated financial statements, and our ability to conduct our business may be adversely affected.

We may lose the ability to use and enjoy assets held by the Consolidated Affiliated Entities that are material to our business operations if the Consolidated Affiliated Entities declare bankruptcy or become subject to a dissolution or liquidation proceeding.

We do not have priority pledges and liens against the assets of our Consolidated Affiliated Entities. If the Consolidated Affiliated Entities undergo an involuntary liquidation proceeding, third-party creditors may claim rights to some or all of their respective assets and we may not have priority against such third-party creditors on the assets of our Consolidated Affiliated Entities. If our Consolidated Affiliated Entities liquidate, we may take part in the liquidation procedures as a general creditor under the PRC Enterprise Bankruptcy Law and recover any outstanding liabilities owed by the Consolidated Affiliated Entities to the Registered Shareholder under the applicable service agreement.

Under the Contractual Arrangements, the Registered Shareholders covenanted that they shall not sell, transfer, pledge or dispose of in any other manner the legal or beneficial interest in the Onshore Holdcos, or allow the encumbrance thereon of any security interest, except for the Equity Pledge Agreements without the written consent of Xikang WFOE. In addition, the Registered Shareholders covenanted that they shall not request the Onshore Holdcos to in any manner distribute profit or dividends, raise such relevant shareholders' resolution or vote in favor of any such relevant shareholders' resolution without the prior written consent of Xikang WFOE. In the event that they receive any income, profit distribution or dividend, except as otherwise determined by us, they shall promptly transfer or pay, as part of the services fee under the Exclusive Management Consultancy and Business Cooperation Agreements, such income, profit distribution or dividend to us or any other person designated by us to the extent permitted under applicable PRC laws. In the event that the Registered Shareholders breach the relevant covenants, we may need to resort to legal proceedings to enforce the terms of the contractual arrangements. Any such legal proceeding may be costly and may divert our management's time and attention away from the operation of our business, and the outcome of such legal proceeding is uncertain.

The interests of the Registered Shareholders of the Consolidated Affiliated Entities may not align with the interests of our Shareholders, which may materially and adversely affect our business.

We have designated individuals who are PRC nationals to be the Registered Shareholders of the Consolidated Affiliated Entities. These individuals may have conflicts of interest with our Shareholders. As of the Latest Practicable Date, our Registered Shareholders are Ms. Zong Wenhong and Ms. Wang Shuli, and both Onshore Holdcos are held by Ms. Zong Wenhong as to 80% and Ms. Wang Shuli as to 20%. We rely on these individuals to abide by the laws of the Cayman Islands which impose fiduciary duties upon directors and officers of our Company. Such duties include the duty to act bona fide in what they consider to be in the best interest of our Company as a whole and not to place them in a position in which there is a conflict between their duties to our Company and their personal interests. On the other hand, PRC laws also provide that a director or a senior manager owes a loyalty and fiduciary duty to the company in which he or she holds such position. Although that pursuant to the Exclusive Option Agreements, the Registered Shareholders unconditionally and irrevocably agree to grant Xikang WFOE an exclusive option to purchase all or part of the equity interests in our Onshore Holdcos, as the case may be, for the minimum amount of consideration permitted by applicable PRC laws, under circumstances in which Xikang WFOE or its designated third party is permitted under PRC laws to acquire all or part of the equity interests of our Onshore Holdcos, we cannot assure you that when conflicts arise, Registered Shareholders of the Consolidated Affiliated Entities will act in the best interest of our Shareholders or that conflicts will be resolved in our favor. In addition, the Registered Shareholders of the Consolidated Affiliated Entities have limited shareholding interests in our Company. Ms. Zong Wenhong is indirectly interested in approximately 2.57% of the equity interests in our Company immediately after the Global Offering presuming the Assumptions. Neither Ms. Zong Wenhong nor Ms. Wang Shuli owns any direct interest in our Company. As such, the interests of the Registered Shareholders may not align with the interests of the Shareholders in the Company and it is possible that these individuals may breach or cause the Consolidated Affiliated Entities to breach the existing Contractual Arrangements. If we cannot resolve any conflicts of interest or disputes between us and these shareholders, we would have to rely on legal proceedings, which may be expensive, time-consuming and disruptive to our operations. There is also substantial uncertainty as to the outcome of any such legal proceedings.

In addition, although the equity pledge agreement entered into by and between Xikang WFOE, the Onshore Holdcos and their shareholders provide that the pledged equity interest shall constitute continuing security for any and all of the indebtedness, obligations and liabilities under all of the principal service agreements, it is possible that a PRC court could take the position that the amounts listed on the equity pledge registration forms or estimated in the equity pledge agreements represent the full amounts of the collateral that have been registered and perfected. If this were to happen, the obligations that are supposed to be secured in the equity pledge agreements in excess of the amounts listed on the equity pledge registration forms or estimated in the equity pledge agreements where the equity pledge agreements could be deemed unsecured debts by the PRC court, which take the last priority among creditors.

We conduct our business operations in the PRC through the Consolidated Affiliated Entities by way of the Contractual Arrangements, but certain of the terms of the Contractual Arrangements may not be enforceable under PRC laws.

All the agreements which constitute the Contractual Arrangements are governed by PRC laws and provide for the resolution of disputes through arbitration in the PRC. Accordingly, these agreements would be interpreted in accordance with PRC laws and disputes would be resolved in accordance with PRC legal procedures. It is difficult to predict the outcome of any proceeding we brought in the PRC regarding the enforcement of the Contractual Arrangements. In the event that we are unable to enforce the Contractual Arrangements, or if we suffer significant time delays or other obstacles in the process of enforcing them, it would be very difficult to exert effective control over the Consolidated Affiliated Entities, and our ability to conduct our business and our financial condition and results of operations may be materially and adversely affected.

The Contractual Arrangements contain provisions to the effect that the arbitral body may award remedies over the equity interests, assets or properties of the Onshore Holdcos, injunctive relief (for example, for the conduct of business or to compel the transfer of assets) or order the winding up of the Onshore Holdcos. These agreements also contain provisions to the effect that courts of competent jurisdictions are empowered to grant interim relief to a party when requested for the purpose of preserving the assets and properties or enforcement measures, subject to the requirements under the PRC laws. However, under PRC laws, these terms may not be enforceable. Under PRC laws, an arbitral body does not have the power to grant injunctive relief or to issue a provisional or final liquidation order for the purpose of protecting assets of or equity interests in the Onshore Holdcos in case of disputes. In addition, interim remedies or enforcement order granted by overseas courts such as Hong Kong and the Cayman Islands may not be recognizable or enforceable in the PRC. PRC laws do allow the arbitral body to grant an award of transfer of assets of or equity interests in the Onshore Holdcos in favor of an aggrieved party. In the event of non-compliance with such award, enforcement measures may be sought from the court. However, the court may or may not support the award of an arbitral body when deciding whether to take enforcement measures. Therefore, in the event of breach of any agreements constituting the Contractual Arrangements by the Onshore Holdcos and/or its shareholders, and if we are unable to enforce the Contractual Arrangements, we may not be able to exert effective control over the Onshore Holdcos, which could materially and adversely affect our ability to conduct our business.

If we exercise the option to acquire equity ownership and assets of the Consolidated Affiliated Entities, the ownership or asset transfer may subject us to certain limitations and substantial costs.

Pursuant to the Contractual Arrangements, Xikang WFOE or its designated person(s) has the irrevocable and exclusive right to purchase all or any part of the equity interests in the Onshore Holdcos from its shareholders at any time and from time to time in Xikang WFOE's absolute discretion to the extent permitted by PRC laws. The consideration shall be the higher of a nominal price or the lowest price as permitted under applicable PRC laws.

The equity transfer may be subject to the approvals from, or filings with, the MOFCOM, the MIIT, the SAMR and/or their local competent branches. In addition, the equity transfer price may be subject to review and tax adjustment by the relevant tax authorities. The Registered Shareholders should return the equity transfer price amount to Xikang WFOE under the Contractual Arrangements, if such amount is above a nominal price. The amount to be received by the Xikang WFOE under the Contractual Arrangements may also be subject to enterprise income tax, and such tax amounts could be substantial.

Our current corporate structure and business operations may be affected by the Foreign Investment Law.

On March 15, 2019, the National People's Congress promulgated the Foreign Investment Law, which took effect on January 1, 2020. The Foreign Investment Law does not explicitly classify whether variable interest entities that are controlled through contractual arrangements would be deemed as foreign invested enterprises if they are ultimately "controlled" by foreign investors. However, it has a catch-all provision under definition of "foreign investment" that includes investments made by foreign investors in China through other means as provided by laws, administrative regulations or the State Council. Therefore, it still leaves leeway for future laws, administrative regulations or provisions of the State Council to provide for contractual arrangements as a form of foreign investment, until when it remains uncertain whether our contractual arrangements will be deemed to be in violation of the market access requirements for foreign investment in the PRC and if yes, how our contractual arrangements should be dealt with.

The Foreign Investment Law grants national treatment to foreign-invested entities, except for those foreign-invested entities that operate in industries specified as either "restricted" or "prohibited" from foreign investment in the Special Administrative Measures (Negative List) for Foreign Investment Access jointly promulgated by MOFCOM, and the NDRC, and took effect in January 2022. The Foreign Investment Law provides that foreign-invested entities are not allowed to operate in "prohibited" industries and their operating in "restricted" industries shall satisfy certain conditions and will require market entry clearance and other approvals from relevant PRC government authorities. On December 26, 2019, the Supreme People's Court issued the Interpretations on Certain Issues Regarding the Applicable of Foreign Investment Law (the "FIL Interpretation"), which came into effect on January 1, 2020. In accordance with the FIL Interpretations, any claim to invalidate an investment agreement will be supported by courts if such agreement is found to be entered into for purposes of making investments in the "prohibited industries" under the negative list or for purposes of investing in "restricted industries" while failing to satisfy the conditions set out in the negative list. If our control over our VIEs through contractual arrangements are deemed as foreign investment in the future, and any business of our VIEs is "restricted" or "prohibited" from foreign investment under the "negative list" effective at the time, we may be deemed to be in violation of the Foreign Investment Law, the contractual arrangements that allow us to have control over our VIE may be deemed as invalid and illegal, and we may be required to unwind such contractual arrangements and/or restructure our business operations, any of which may have a material adverse effect on our business operations.

Furthermore, if future laws, administrative regulations or provisions mandate further actions to be taken by companies with respect to existing contractual arrangements, we may face substantial uncertainties as to whether we can complete such actions in a timely manner, or at all. Failure to take timely and appropriate measures to cope with any of these or similar regulatory compliance challenges could materially and adversely affect our current corporate structure and business operations.

Our Contractual Arrangements may be subject to scrutiny by the PRC tax authorities, and a finding that we owe additional taxes could substantially reduce our consolidated net income and the value of your investment.

Under PRC laws and regulations, arrangements and transactions among related parties may be subject to audit or challenge by the PRC tax authorities. We could face material and adverse tax consequences if the PRC tax authorities determine that the contractual arrangements among our PRC subsidiaries and our Consolidated Affiliated Entities do not represent an arms-length price and adjust our Consolidated Affiliated Entities' income in the form of a transfer pricing adjustment. A transfer pricing adjustment could, among other things, result in a reduction, for PRC tax purposes, of expense deductions recorded by our Consolidated Affiliated Entities, which could in turn increase their tax liabilities. In addition, the PRC tax authorities may impose late payment fees and other penalties to our PRC variable interest entities for under-paid taxes. Our results of operations may be materially and adversely affected if our tax liabilities increase or if we are found to be subject to late payment fees or other penalties.

RISKS RELATING TO THE PRC

Economic, political and social conditions and government policies in the PRC could affect our business and prospects.

A substantial majority of our revenue is derived from our businesses in the PRC. Accordingly, our financial condition, results of operations and prospects are, to a material extent, subject to economic, political and legal developments in the PRC. The PRC economy differs from the economies of developed countries in many respects, including, among other things, the degree of government involvement, regulation of investment, level of economic development, growth rate, foreign exchange regulation and resource allocation.

Although the PRC economy has been transitioning from a planned economy to a more market-oriented economy for about four decades, a substantial portion of productive assets in the PRC is still owned by the PRC government. In recent years, the PRC government has implemented measures emphasizing the utilization of market forces in economic reform, the reduction of state ownership of productive assets and the establishment of sound corporate governance practices in business enterprises. Some of these measures benefit the overall PRC economy, but may adversely affect us. For example, our financial condition and results of

operations may be adversely affected by government policies on the digital healthcare services market in China or changes in tax regulations applicable to us. If the business environment in the PRC deteriorates, our business in the PRC may also be materially and adversely affected.

The Interpretation and enforcement of PRC laws and regulations may change from time to time, which may subject us to non-compliance due to unexpected changes to laws and regulations applicable to us.

The PRC legal system is based on written statutes. Unlike common law systems, it is a system in which legal cases have limited value as precedents. In the late 1970s, the PRC government began to promulgate a comprehensive system of laws and regulations governing economic matters in general. The overall effect of legislation over the past four decades has significantly increased the protections afforded to various forms of foreign or private-sector investment in China. Our PRC subsidiaries and Consolidated Affiliated Entities are subject to various PRC laws and regulations generally applicable to companies in China. However, since these laws and regulations are relatively new and the PRC legal system continues to evolve, the interpretations and enforcement of many laws, regulations and rules are subject to changes from time to time.

From time to time, we may have to resort to administrative and court proceedings to enforce our legal rights. However, since PRC administrative and court authorities have a certain degree of discretion within their scope of authority in interpreting and implementing statutory and contractual terms, it may be difficult to evaluate the outcome of administrative and court proceedings and the level of legal protection we enjoy. Such uncertainties, including uncertainty over the scope and effect of our contractual, property (including intellectual property) and procedural rights, and any failure to respond to changes in the regulatory environment in China could materially and adversely affect our business and impede our ability to continue our operations, and may further affect the legal remedies and protections available to investors, which may, in turn, adversely affect the value of your investment.

In particular, PRC laws and regulations concerning the digital healthcare services market are developing and evolving. Although we have taken measures to comply with the laws and regulations that are applicable to our business operations and avoid conducting any non-compliant activities under the applicable laws and regulations, the PRC governmental authorities may promulgate new laws and regulations regulating the digital healthcare services market in the future. We cannot assure you that our practice would not be deemed to violate any new PRC laws or regulations relating to digital healthcare. Moreover, developments in the digital healthcare services market may lead to changes in PRC laws, regulations and policies or in the interpretation and application of existing laws, regulations and policies that may limit or restrict digital healthcare platforms like us, which could materially and adversely affect our business and operations.

We may be subject to filing procedure and other requirements of the CSRC or other PRC governmental authorities in connection with this offering, future capital raising activities and future major events.

On February 17, 2023, the CSRC released the Trial Administrative Measures of Overseas Securities Offering and Listing by Domestic Companies (境內企業境外發行證券和上市管理試 行辦法) (the "Trial Measures") and five supporting guidelines, which came into effect on March 31, 2023. Pursuant to the Trial Measures, domestic companies that seek to offer or list securities overseas, both directly and indirectly, should fulfill the filing procedure and report relevant information to the CSRC, and in the event of subsequent offering and occurrence of certain major events, domestic companies shall also fulfill relevant filing procedures and report information to the CSRC. If a domestic company fails to complete the filing procedure, omits any material fact, falsifies any content or contains any misleading statement in its filing documents, such domestic company may be subject to administrative penalties, such as order to rectify, warnings, fines, and its controlling shareholders, actual controllers, the person directly in charge and other directly liable persons may also be subject to administrative penalties, such as warnings and fines. On the same day, the CSRC also held a press conference for the release of the Trial Measures and issued the Notice on Administration for the Filing of Overseas Offering and Listing by Domestic Companies (關於境內企業境外發行上市備案管理 安排的通知), which, among others, clarifies that a six-month transition period will be granted to domestic companies which, prior to the effective date of the Trial Measures, have already obtained the approval from overseas regulatory authorities or stock exchanges (such as the completion of hearing in the market of Hong Kong or the completion of registration in the market of the United States), but have not completed the indirect overseas listing; if such domestic companies complete the overseas listing within such six-month transition period, they are not subject to the filing procedure with respect to such overseas listing. See "Regulatory Overview-Regulations Relating to Overseas Listing." However, since the Trial Measures was newly promulgated, the interpretation, application and enforcement of Trial Measures are subject to changes.

If it is determined that we are subject to any filing or other authorization or requirements of the CSRC or other PRC governmental authorities for future fund raising activities or other major events, and we fail to complete such filing or meet such requirements in a timely manner or at all, we could be subject to sanctions by the CSRC or other PRC regulators authorities. If we are determined not in compliance with the requirements under the Trial Measures, and thus are unable to complete the filing with the CSRC, we may need to postpone or terminate our future fund raising activities if any. Any uncertainties or negative publicity regarding such filing or other requirements stated above could materially and adversely affect our business, prospects, financial condition, reputation, and offering and listing of the Shares.

The M&A Rules and certain other PRC regulations establish complex procedures for some acquisitions of Chinese companies by foreign investors, which could make it more difficult for us to pursue growth through acquisitions in China.

The Regulations on Mergers and Acquisitions of Domestic Companies by Foreign Investors (the "M&A Rules"), adopted by six PRC regulatory agencies in 2006 and amended in 2009 by the MOFCOM, and some other regulations and rules concerning mergers and acquisitions established additional procedures and requirements that could make merger and acquisition activities by foreign investors more time consuming and complex, including requirements in some instances that the MOFCOM be notified in advance of any change-ofcontrol transaction in which a foreign investor takes control of a PRC domestic enterprise. Moreover, the Anti-Monopoly Law requires that the MOFCOM shall be notified in advance of any concentration of undertaking if certain thresholds are triggered. In addition, the security review rules issued by the MOFCOM that became effective in September 2011 specify that mergers and acquisitions by foreign investors that raise "national defense and security" concerns and mergers and acquisitions through which foreign investors may acquire de facto control over domestic enterprises that raise "national security" concerns are subject to strict review by the MOFCOM, and the rules prohibit any activities attempting to bypass a security review, including by structuring the transaction through a proxy or contractual control arrangement. In the future, we may grow our business by acquiring complementary businesses. Complying with the requirements of the above-mentioned regulations and other relevant rules to complete such transactions could be time consuming, and any required approval processes, including obtaining approval from the MOFCOM or its local counterparts may delay or inhibit our ability to complete such transactions, which could affect our ability to expand our business or maintain our market share.

We may be classified as a "PRC resident enterprise" for PRC enterprise income tax purposes, which could result in unfavorable tax consequences to us and our shareholders and have a material adverse effect on our results of operations and the value of your investment.

Under the PRC Enterprise Income Tax Law and its implementation rules, an enterprise established outside of the PRC with a "de facto management body" within the PRC is considered a resident enterprise and will be subject to the enterprise income tax on its global income at the rate of 25%. The implementation rules define the term "de facto management body" as the body that exercises full and substantial control over and overall management of the business, productions, personnel, accounts and properties of an enterprise. In April 2009, the State Administration of Taxation, or SAT, issued a circular, known as Circular 82, which provides certain specific criteria for determining whether the "de facto management body" of a PRC-controlled enterprise that is incorporated offshore is located in China. Although this circular only applies to offshore enterprises controlled by PRC enterprise groups like us, the criteria set forth in the circular may reflect the SAT's general position on how the "de facto management body" test should be applied in determining the tax resident status of all offshore enterprises. According to Circular 82, an offshore incorporated enterprise controlled by a PRC

enterprise or a PRC enterprise group will be regarded as a PRC tax resident by virtue of having its "de facto management body" in China and will be subject to PRC enterprise income tax on its global income only if all of the following conditions are met: (i) the primary location of the day-to-day operational management is in the PRC; (ii) decisions relating to the enterprise's financial and human resource matters are made or are subject to approval by organizations or personnel in the PRC; (iii) the enterprise's primary assets, accounting books and records, company seals, and board and shareholder resolutions, are located or maintained in the PRC; and (iv) at least 50% of voting board members or senior executives habitually reside in the PRC.

However, the tax resident status of an enterprise is subject to determination by the PRC tax authorities and uncertainties remain with respect to the interpretation of the term "de facto management body." As substantially all of our management members are based in China, it remains unclear how the tax residency rule will apply to our case. If the PRC tax authorities determine that our Company or any of our subsidiaries outside of China is a PRC resident enterprise for PRC enterprise income tax purposes, then our Company or such subsidiary could be subject to PRC tax at a rate of 25% on its world-wide income, which could materially reduce our net income. In addition, we will also be subject to PRC enterprise income tax reporting obligations. Furthermore, if the PRC tax authorities determine that we are a PRC resident enterprise for enterprise income tax purposes, dividends paid by us and gains realized on the sale or other disposition of our ordinary shares may be subject to PRC tax, at a rate of 10% in the case of non-PRC enterprises or 20% in the case of non-PRC individuals (in each case, subject to the provisions of any applicable tax treaty), if such dividends or gains are deemed to be from PRC sources. Any such tax on the dividends received by our Shareholders from us may be withheld at source. It is unclear whether non-PRC Shareholders of our Company would be able to claim the benefits of any tax treaties between their country of tax residence and the PRC in the event that we are treated as a PRC resident enterprise. Any such tax may reduce the returns on your investment in our Shares.

Fluctuations in exchange rates could result in foreign currency exchange losses.

The value of Renminbi against the U.S. dollar and other currencies fluctuates, is subject to changes resulting from the PRC government's policies and depends to a large extent on domestic and international economic and political developments as well as supply and demand in the local market. It is difficult to predict how market forces or government policies may impact the exchange rate between Renminbi and the U.S. dollar or other currencies in the future. We experienced net foreign exchange losses of RMB19.6 million and RMB13.0 million in 2020 and 2022, respectively, and net foreign exchange gains of RMB1.7 million, RMB0.5 million and RMB2.0 million in 2021 and the three months ended March 31, 2022 and 2023, which resulted from our holding of U.S. dollars arising from our U.S. dollar denominated assets and liabilities. In 2020, 2021 and 2022 and the three months ended March 31, 2022 and 2023, we also recognized currency translation differences of our Company in our other comprehensive income of negative RMB2.0 million, negative RMB0.1 million, RMB0.8 million, RMB1.8 million and RMB0.2 million respectively, which represented currency

translation differences arising from the consolidation of our subsidiaries' financial statements prepared in currencies different than Renminbi. We are subject to the risk relating to volatility in future exchange rate and PRC government's regulation on currency conversion.

The proceeds from the Global Offering will be received in Hong Kong dollars. As a result, any appreciation of Renminbi against the Hong Kong dollar may result in the decrease in the value of our proceeds from the Global Offering. Conversely, any depreciation of Renminbi may adversely affect the value of, and any dividends payable on, the Shares in foreign currency. In addition, there are limited instruments available for us to reduce our foreign currency risk exposure at reasonable costs. Furthermore, we are also currently required to obtain the SAFE's approval before converting significant sums of foreign currencies into Renminbi. All of these factors could materially and adversely affect our business, financial condition, results of operations and prospects, and could reduce the value of, and dividends payable on, the Shares in foreign currency terms.

The PRC government's regulation of foreign currency conversion may limit our foreign exchange transactions, including dividend payments on our Shares.

The PRC government regulates the convertibility of Renminbi into foreign currencies and, in certain cases, the remittance of currency out of China. We receive substantially all of our revenue in Renminbi. Under our current corporate structure, our Company in the Cayman Islands relies on dividend payments indirectly from our PRC subsidiaries to fund any cash and financing requirements we may have. Under existing PRC foreign exchange regulations, payments of current account items, such as profit distributions and trade and service-related foreign exchange transactions, can be made in foreign currencies without prior approval from SAFE by complying with certain procedural requirements. Therefore, our PRC subsidiaries are able to pay dividends in foreign currencies to us without prior approval from SAFE by complying with certain procedures under PRC foreign exchange regulation. However, approval from or registration with appropriate governmental authorities is required where Renminbi is to be converted into foreign currency and remitted out of China to pay capital expenses such as the repayment of loans denominated in foreign currencies.

In light of the flood of capital outflows of China in 2016 due to the weakening of Renminbi, the PRC government has imposed more foreign exchange policies and a certain degree of scrutiny of major outbound capital movement. Restrictions and vetting process are put in place by SAFE to regulate cross-border transactions falling under the capital account. The PRC government may further restrict access to foreign currencies in the future for current account transactions. If the foreign exchange regulation system prevents us from obtaining sufficient foreign currencies to satisfy our foreign currency demands, we may not be able to pay dividends in foreign currencies to our shareholders.

PRC regulation of loans to and direct investments in PRC entities by offshore holding companies may delay us from using the proceeds of the Global Offering to make loans or additional capital contributions to our PRC subsidiaries, which could materially and adversely affect our liquidity and our ability to fund and expand our business.

Any funds we transfer to our PRC subsidiaries, either as a shareholder loan or as an increase in registered capital, are subject to approval by or registration with relevant governmental authorities in China. According to the relevant PRC regulations on foreign-invested enterprises in China, capital contributions to our PRC subsidiaries are subject to the filing, reporting or registration with relevant governmental authorities in China. In addition, (i) any foreign loan procured by our PRC subsidiaries is required to be registered with SAFE, or its local branches, and (ii) Xikang WFOE may not procure foreign loans which exceed the statutory limits. Any medium or long term loan to be provided by us to our Consolidated Affiliated Entities must be recorded and registered by the National Development and Reform Committee and the SAFE or its local branches. We may not be able to complete such filing or registrations on a timely basis, if at all, with respect to future capital contributions or foreign loans by us directly to our PRC subsidiaries. If we fail to complete such filing or registration, our ability to use the proceeds of this offering and to capitalize our PRC operations may be negatively affected, which could adversely affect our liquidity and our ability to fund and expand our business.

On March 30, 2015, the SAFE promulgated the Circular on Reforming the Management Approach Regarding the Foreign Exchange Capital Settlement of Foreign-Invested Enterprises, or SAFE Circular 19, which took effect as of June 1, 2015. On June 9, 2016, the SAFE promulgated the Circular on Reforming and Standardizing the Administrative Provisions on Capital Account Foreign Exchange, or SAFE Circular 16. SAFE Circular 19 and SAFE Circular 16 continue to prohibit foreign-invested enterprises from, among other things, using Renminbi fund converted from its foreign exchange capitals for expenditure beyond its business scope, investment in securities or investments other than banks' principal-secured products, providing loans to non-affiliated enterprises or constructing or purchasing real estate not for self-use except for real estate enterprises. On October 23, 2019, the SAFE promulgated the Notice for Further Advancing the Facilitation of Cross-border Trade and Investment, or SAFE Circular 28, which, among other things, allows all foreign-invested enterprises to use Renminbi converted from its foreign exchange capitals for expenditure for equity investments in China, as long as the equity investment is genuine, does not violate applicable laws, and complies with the negative list on foreign investment. On December 31, 2020, the People's Bank of China, SAFE and other government authorities jointly issued the Circular on Further Optimizing Cross-border Renminbi Policies to Support the Stabilization of Foreign Trade and Foreign Investment, or the SAFE Circular 330, which, among other things, reiterates the above provisions in Circular 28. However, since the Circular 28 and Circular 330 are relevantly new, it is unclear how SAFE and other government authorities as well as competent banks will carry this out in practice. The above SAFE circulars may significantly limit our ability to transfer to and use in China the net proceeds from this offering, which may adversely affect our business, financial condition and results of operations.

The heightened scrutiny over acquisition transactions by the PRC tax authorities may have a negative impact on our business operations, our acquisition or restructuring strategy or the value of your investment in us.

On February 3, 2015, SAT promulgated the Public Announcement on Several Issues Concerning Enterprise Income Tax for Indirect Transfer of Assets by Non-Resident Enterprises (the "Circular 7"), which heightened the PRC tax authorities' scrutiny on indirect transfers, by a non-resident enterprise, of assets (including equity interests) of a PRC resident enterprise (the "PRC Taxable Assets") and stipulated that tax authorities in the PRC are entitled to reclassify the nature of an indirect transfer of PRC Taxable Assets, when a non-resident enterprise transfers PRC Taxable Assets indirectly by disposing of an equity interest in an overseas holding company which directly or indirectly hold the PRC Taxable Assets, by disregarding the existence of the overseas holding company and considering the transaction to be a direct transfer of PRC Taxable Assets, if such transfer is deemed to have been made for the purpose of evading PRC enterprises income tax and without any reasonable commercial purpose.

The Circular 7 may be determined by the tax authorities to be applicable to our offshore restructuring transactions, future acquisitions or sale of the shares of our offshore subsidiaries, where non-resident enterprise transferors were involved. Furthermore, we, our non-resident enterprises and PRC subsidiaries may be required to spend valuable resources to comply with the Circular 7 or to establish that we and our non-resident enterprises should not be taxed under the Circular 7 for our restructuring or disposal of shares of our offshore subsidiaries, which may have a material adverse effect on our financial condition and results of operations.

We may be subject to penalties, including restriction on our ability to inject capital into our PRC subsidiaries and our PRC subsidiaries' ability to distribute profits to us, if our PRC resident shareholders or beneficial owners fail to comply with relevant PRC regulations.

The SAFE has promulgated several regulations that require PRC residents and PRC corporate entities to register with and obtain approval from local branches of the SAFE in connection with their direct or indirect offshore investment activities. The Circular on Relevant Issues Relating to Domestic Resident's Investment and Financing and Roundtrip Investment through Special Purpose Vehicles, or SAFE Circular 37, was promulgated by the SAFE in July 2014 that requires PRC residents or PRC entities (the "Domestic Residents") to register with the SAFE or its local branch in connection with their establishment or control of an offshore entity established for the purpose of overseas investment or financing, with assets or equity interests of onshore companies or offshore assets or interests held by the Domestic Residents, referred to in SAFE Circular 37 as a "special purpose vehicle."

In addition, SAFE Circular 37 further requires amendment to the previously filed registration with the local branch of the SAFE, with respect to that special purpose vehicle, to reflect any material change including any material change of the special purpose vehicle's Domestic Resident shareholder, name of the special purpose vehicle, term of operation, or any increase or reduction of the special purpose vehicle's registered capital, share transfer or swap, and merger or division. Pursuant to Circular of the State Administration of Foreign Exchange on Further Simplifying and Improving the Direct Investment-related Foreign Exchange Administration Policies, which were promulgated on 13 February 2015 and implemented on 1 June 2015, the foreign exchange registration for establishing or taking control of a special purpose vehicle by Domestic Residents is required to be conducted with a qualified bank, instead of the local SAFE branch.

If our shareholders or beneficial owners who are Domestic Residents do not complete their registration or change of the registration with the local SAFE branches or qualified local banks, or fail to obtain the approval or complete the filing with the NDRC or the MOFCOM or their local counterparts relating to the overseas investment activities, as applicable, Xikang WFOE may be imposed penalties, restrictions on its ability to distribute dividends to us, and restrictions on our ability to inject additional capital into Xikang WFOE.

We have used our best efforts to notify Domestic Residents who directly or indirectly hold shares in our Company, and who are known to us as being Domestic Residents to timely complete the required filings and registrations. However, we cannot assure you that all of our Domestic Residents who directly or indirectly hold shares in our Company will comply with the SAFE, the NDRC and the MOFCOM registration or filing requirements, including updating their registration or filing pursuant to relevant requirements or registration by future beneficial owners who are Domestic Residents, which is out of our control. Any failure by Domestic Residents who directly or indirectly hold shares in our Company to make registration or filing in accordance with relevant regulations or update their filing or registration, or the failure of future beneficial owners who are Domestic Residents to comply with the registration or filing requirements may result in penalties and the prohibition of payments to offshore parents from capital reductions, share transfers or liquidations of our PRC subsidiaries and could materially adversely affect our ownership structure, acquisition strategy, business operations and ability to make dividend payments to our shareholders.

Certain judgments obtained against us by our Shareholders may not be enforceable.

We are an exempted company incorporated in the Cayman Islands and substantially all of our current operations are conducted in China as well. In addition, substantially all of our current Directors and officers are nationals and residents of China. As a result, it may be difficult or impossible for you to effect service of process within Hong Kong upon us or these persons, or to bring an action in Hong Kong against us or against these individuals in the event that you believe that your rights have been infringed under the applicable securities laws or otherwise. Under the PRC Civil Procedures Law, foreign shareholders may originate actions based on PRC law against a company in the PRC for disputes if they can establish sufficient nexus to the PRC for a court of the PRC to have jurisdiction and meet other procedural

requirements. It will be, however, difficult for you to originate actions against us in the PRC in accordance with PRC laws because we are incorporated under the laws of the Cayman Islands and it will be difficult for you, by virtue only of holding our Shares, to establish a connection to the PRC for a court of the PRC to have jurisdiction as required under the PRC Civil Procedures Law. Even if you are successful in bringing an action of this kind, the laws of the Cayman Islands may render you unable to enforce a judgment against our assets or the assets of our Directors and officers.

We may grant employees share options, which may materially impact our results of operations in the future.

We had recorded share-based compensation expenses of RMB34.0 million, RMB153.6 million, RMB79.2 million, RMB22.8 million and RMB2.9 million in 2020, 2021 and 2022 and the three months ended March 31, 2022 and 2023, mainly in relation to the Pre-IPO SOS Options granted to our employees. We adopted the Pre-IPO SOS on March 29, 2019 to achieve strategic goals and fuel the development of our Company by providing our Directors, senior management and employees with the opportunity to acquire proprietary interests in our Company. As of the Latest Practicable Date, the Pre-IPO SOS Options in an aggregate of 15,918,500 Shares (or 79,592,500 Shares immediately following the Share Subdivision) have been granted to the Pre-IPO SOS Grantees (as defined below) pursuant to the Pre-IPO SOS. Further, in order to provide incentives and rewards to participants for their contributions to, and continuing efforts to promote the interest of, the Company, we have adopted the Post-IPO SOS as approved by our Board on May 27, 2021. See "Appendix IV – Statutory and general information – D. Share Option Schemes" for further details. The grant of share options or any issue of award shares would have an adverse impact on our profits. Moreover, any exercise of the share options we have granted or will grant in the future or any issue of award shares will increase the number of our Shares and result in a dilution in the shareholding of the existing Shareholders in our Company. Any sale of additional Shares acquired upon the exercise of the share options or any issue of award shares may adversely affect the market price of our Shares.

RISKS RELATING TO THE GLOBAL OFFERING

There has been no prior public market for the Shares and the liquidity and market price of our Shares may be volatile.

Prior to completion of the Global Offering, there has been no public market for our Shares. There can be no guarantee that an active trading market for our Shares will develop or be sustained after completion of the Global Offering. The Offer Price is the result of negotiations among our Company and the Sole Overall Coordinator (for itself and on behalf of the Underwriters), which may not be indicative of the price at which our Shares will be traded following completion of the Global Offering. The market price of our Shares may drop below the Offer Price at any time after completion of the Global Offering.

The trading price of the Shares may be volatile, which could result in substantial losses to you.

The trading price of our Shares may be volatile and could fluctuate widely in response to factors beyond our control, including general market conditions of the securities markets in Hong Kong, China, the United States and elsewhere in the world. In particular, the performance and fluctuation of the market prices of other companies with business operations located mainly in China that have listed their securities in Hong Kong may affect the volatility in the price of and trading volumes for our Shares. A number of PRC-based companies have listed their securities, and some are in the process of preparing for listing their securities, in Hong Kong. Some of these companies have experienced significant volatility, including significant price declines after their initial public offerings. The trading performances of the securities of these companies listed in Hong Kong and consequently may impact the trading performance of our Shares. These broad market and industry factors may significantly affect the market price and volatility of our Shares, regardless of our actual operating performance.

You will incur immediate and substantial dilution and may experience further dilution in the future.

As the Offer Price of our Shares is higher than the net tangible book value per Share of our Shares immediately prior to the Global Offering, purchasers of our Shares in the Global Offering will experience an immediate dilution. If we issue additional Shares in the future, purchasers of our Shares in the Global Offering may experience further dilution in their shareholding percentage.

There will be a time gap between pricing and trading of our Shares, and the price of our Shares when trading begins could be lower than the Offer Price.

The Offer Price of our Shares sold in the Global Offering is expected to be determined on the Price Determination Date. However, the Shares will not commence trading on the Stock Exchange until they are delivered, which is expected to be five Business Days after the Price Determination Date. As a result, investors may not be able to sell or otherwise deal in the Shares before the commencement of trading. Accordingly, holders of our Shares are subject to the risk that the price of the Shares when trading begins could be lower than the Offer Price as a result of adverse market conditions or other adverse developments that may occur between the time of sale and the time trading begins.

The actual or perceived sale or availability for sale of substantial amounts of our Shares, especially by our Directors, executive officers and substantial Shareholders, could adversely affect the market price of our Shares.

Future sales of a substantial number of our Shares, especially by our Directors, executive officers and substantial Shareholders, or the perception or anticipation of such sales, could negatively impact the market price of our Shares in Hong Kong and our ability to raise equity capital in the future at a time and price that we deem appropriate.

There can be no assurance if and when we will pay dividends in the future.

Distribution of dividends will be at the discretion of our Board and subject to our Shareholders' approval. A decision to declare or pay dividends and the amount of such dividends will depend on our future operations and earnings, capital requirements and surplus, general financial conditions, contractual restrictions and other factors that our Directors consider relevant. See "Financial Information – Dividend." As a result, there can be no assurance whether, when and in what manner we will pay dividends in the future.

The laws of the Cayman Islands relating to the protection of the interests of minority shareholders may be different from those in Hong Kong.

Our corporate affairs are governed by the Articles of Association, the Cayman Companies Act and the common law of the Cayman Islands. The laws of the Cayman Islands relating to the protection of the interests of minority shareholders may differ in some respects from those established under statutes or judicial precedents in existence in Hong Kong. This means that the remedies available to our minority Shareholders may be different from those available under the laws of Hong Kong or other jurisdictions. A summary of the constitution of our Company and the Cayman Islands companies laws is set out in Appendix III to this prospectus.

There can be no assurance of the accuracy or completeness of certain facts, forecasts and other statistics obtained from various independent third-party sources, including the industry expert reports, contained in this prospectus.

This document, particularly the sections headed "Business" and "Industry Overview," contains information and statistics relating to the digital healthcare services market. Such information and statistics have been derived from the report prepared by Frost & Sullivan, which was commissioned by us, various official government publications and other publicly available publications. In particular, we engaged Frost & Sullivan, as the industry expert, to prepare an independent industry report, in connection with the Global Offering. The information from official government sources has not been independently verified by us, the Sole Sponsor, the Sole Overall Coordinator, the Joint Global Coordinators, the Joint Bookrunners, the Joint Lead Managers, the Underwriters, any of their respective directors and advisors, or any other persons or parties involved in the Global Offering, and no representation is given as to its accuracy. Collection methods of such information may be flawed or ineffective, or there may be discrepancies between published information and market practice, which may result in the statistics included in this document being inaccurate or not comparable to statistics produced for other economies. You should therefore not place undue reliance on such information. In addition, we cannot assure you that such information is stated or compiled on the same basis or with the same degree of accuracy as similar statistics presented elsewhere. You should consider carefully the importance placed on such information or statistics.

You should read the entire document carefully and should not rely on any information contained in press articles or other media regarding us and the Global Offering.

We strongly caution you not to rely on any information contained in press articles or other media regarding us and the Global Offering. Prior to the publication of this document, there has been press and media coverage regarding us and the Global Offering. Such press and media coverage may include references to certain information that does not appear in this document, including certain operating and financial information and projections, valuations and other information. We have not authorized the disclosure of any such information in the press or media and do not accept any responsibility for any such press or media coverage or the accuracy or completeness of any such information or publication. We make no representation as to the appropriateness, accuracy, completeness or reliability of any such information or publication. To the extent that any such information is inconsistent or conflicts with the information contained in this document, we disclaim responsibility for it and you should not rely on such information.

In preparation for the Listing, we have sought the following waivers from strict compliance with the relevant provisions of the Listing Rules:

MANAGEMENT PRESENCE IN HONG KONG

Rule 8.12 of the Listing Rules requires that a new applicant applying for a primary listing on the Stock Exchange must have a sufficient management presence in Hong Kong. This normally means that at least two of its executive directors must be ordinarily resident in Hong Kong. Since our core business operations are principally located, managed and conducted in the PRC and will continue to be based in the PRC, our executive Director and senior management members are and will continue to be based in the PRC.

Accordingly, we have applied to the Stock Exchange for, and the Stock Exchange has granted a waiver from strict compliance with the requirements set out in Rule 8.12 of the Listing Rules. In order to maintain effective communication with the Stock Exchange, we have put in place the following measures in order to achieve regular communication with the Stock Exchange:

- (a) The Company has appointed Ms. Zong Wenhong, an executive Director and the chief executive officer of the Company, and Mr. Wong Wai Chiu, one of the joint company secretaries of the Company, as the authorized representatives ("Authorized Representatives") for the purpose of Rule 3.05 of the Listing Rules. They will act as the Company's principal channel of communication with the Stock Exchange. Each of them has confirmed that she or he can be readily contactable by phone, facsimile and email to deal promptly with enquiries from the Stock Exchange. The Company has provided contact details of the two Authorized Representatives to the Stock Exchange and will inform the Stock Exchange as soon as practicable in respect of any change in the Company's authorized representatives. Ms. Zong have confirmed that she possesses valid travel documents to visit Hong Kong and will be able to meet with the Stock Exchange within a reasonable period of time, when required;
- (b) Our Authorized Representatives have means of contacting all Directors (including the independent non-executive Directors) promptly at all times as and when the Stock Exchange proposes to contact a Director with respect to any matters;
- (c) All the Directors who are not ordinarily resident in Hong Kong are able to apply for valid travel documents to visit Hong Kong for business purposes and would be able to meet with the Stock Exchange upon reasonable notice;

- (d) Our Company has appointed Somerley Capital Limited as its compliance advisor (the "Compliance Advisor") in compliance with Rule 3A.19 of the Listing Rules. The Compliance Advisor will, among other things and in addition to the Authorized Representatives, provide our Company with professional advice on continuing obligations under the Listing Rules and act as additional channel of communication of our Company with the Stock Exchange during the period from the Listing Date to the date on which the Company complies with Rule 13.46 of the Listing Rules in respect of its financial results for the first full financial year immediately after the Listing;
- (e) Meetings between the Stock Exchange and our Directors could be arranged through our Authorized Representatives or our Company's Compliance advisor, or directly with our Directors within a reasonable period. Our Company will inform the Stock Exchange as soon as practicable in respect of any change in the Authorized Representatives, the Directors and/or the Compliance advisor of the Company in accordance with the Listing Rules.

WAIVER IN RESPECT OF JOINT COMPANY SECRETARIES

Pursuant to Rules 3.28 and 8.17 of the Listing Rules, a new applicant for listing on the Stock Exchange must appoint a company secretary who, by virtue of his/her academic or professional qualifications or relevant experience, is, in the opinion of the Stock Exchange, capable of discharging the functions of the company secretary.

Pursuant to Note 1 to Rule 3.28 of the Listing Rules, the Stock Exchange considers the following academic or professional qualifications to be acceptable:

- (a) a member of The Hong Kong Institute of Chartered Secretaries;
- (b) a solicitor or barrister (as defined in the Legal Practitioners Ordinance (Chapter 159 of the Laws of Hong Kong)); and
- (c) a certified public accountant (as defined in the Professional Accountants Ordinance (Chapter 50 of the Laws of Hong Kong)).

In addition, pursuant to Note 2 to Rule 3.28 of the Listing Rules, in assessing "relevant experience", the Stock Exchange will consider the individual's:

- (a) length of employment with the issuer and other issuers and the roles he/she played;
- (b) familiarity with the Listing Rules and other relevant laws and regulations including the SFO, Companies Ordinance, Companies (Winding up and Miscellaneous Provisions) Ordinance, and the Takeovers Code;

- (c) relevant training taken and/or to be taken in addition to the minimum requirement under Rule 3.29 of the Listing Rules; and
- (d) professional qualifications in other jurisdictions.

We have appointed Ms. Wang Shuli, and Mr. Wong, as the joint company secretaries of our Company. Ms. Wang is currently the vice president and chief financial officer of the Company. She has extensive experience in financial and business management and corporate governance matters, as well as a sound understanding of the daily operations, internal administration and financial management of our Group. By virtue of Ms. Wang's experience and familiarity with our Group, our Company believe Ms. Wang is capable of discharging the duties as a joint company secretary of our Company and is a suitable person to act as a joint company secretary of our Company. Further, given that our main operation is in the PRC, we believe that it would be in the best interest of our Company and our corporate governance to have Ms. Wang with the relevant background and experience in the PRC to act as our joint company secretary. Ms. Wang presently does not possess the qualifications under Rules 3.28 and 8.17 of the Listing Rules, and may not be able to fulfill the requirements of the Listing Rules on her own. Therefore, our Company has appointed Mr. Wong, a fellow member of The Hong Kong Chartered Governance Institute, who fully meets the requirements stipulated under Rules 3.28 and 8.17 of the Listing Rules to act as the other joint company secretary and provide assistance to Ms. Wang for an initial period of three years from the Listing Date. For further details about Ms. Wang's and Mr. Wong's qualifications and experience, please see "Directors and Senior Management" in this prospectus.

Accordingly, we have applied to the Stock Exchange for, and the Stock Exchange has granted, a waiver from strict compliance with the requirements under Rules 3.28 and 8.17 of the Listing Rules on the basis of the proposed arrangements below:

- (a) Ms. Wang will endeavor to attend relevant training courses, including briefings on the latest changes to the relevant applicable Hong Kong laws and regulations and the Listing Rules which will be organized by our Hong Kong legal advisors on an invitation basis and seminars organized by the Stock Exchange for listed issuers from time to time;
- (b) Both Ms. Wang and Mr. Wong have confirmed that each of them will be attending a total of no less than 15 hours of training courses on the Listing Rules, corporate governance, information disclosure, investors relation as well as the functions and duties of the company secretary of a Hong Kong listed issuer during each financial year as required under Rule 3.29 of the Listing Rules;
- (c) Mr. Wong will assist Ms. Wang to enable her to acquire the relevant experience (as required under Rule 3.28 of the Listing Rules) to discharge the duties and responsibilities as our company secretary;

- (d) Mr. Wong will communicate regularly with Ms. Wang on matters relating to corporate governance, the Listing Rules and any other laws and regulations which are relevant to our Company and its affairs. Mr. Wong will work closely with, and provide assistance for, Ms. Wang in the discharge of her duties as a company secretary, including organizing our Board meetings and Shareholders' general meetings;
- (e) Upon expiry of Ms. Wang's initial term of appointment as the company secretary of our Company, our Company will evaluate her experience in order to determine if she has acquired the qualifications required under Rule 3.28 of the Listing Rules, and whether on-going assistance should be arranged so that Ms. Wang's appointment as the company secretary of the Company continues to satisfy the requirements under Rules 3.28 and 8.17 of the Listing Rules;
- (f) The Company has appointed Somerley Capital Limited as its Compliance Advisor pursuant to Rule 3A.19 of the Listing Rules which will act as the additional communication channel with the Stock Exchange (for a period commencing on the Listing Date and ending on the date on which the Company complies with Rule 13.46 of the Listing Rules in respect of its financial results for the first full financial year after the date of listing, or until the engagement is terminated, whichever is earlier) and provide professional guidance and advice to the Company and Ms. Wang as to the compliance with the Listing Rules and all other applicable laws and regulations; and
- (g) The waiver can be revoked with immediate effect if there are material breaches of the Listing Rules by the Company.

Before the end of the three-year period, we shall liaise with the Stock Exchange to revisit the situation in the expectation that we should then be able to demonstrate to the Stock Exchange's satisfaction that Ms. Wang, having had the benefit of Mr. Wong's assistance for three years, would then have acquired the relevant experience within the meaning of Note 2 to Rule 3.28 of the Listing Rules so that a further waiver would not be necessary.

WAIVER IN RESPECT OF CONTINUING CONNECTED TRANSACTIONS

We have entered into, and are expected to continue certain transactions which will constitute non-exempt continuing connected transactions of our Company under the Listing Rules upon the Listing. Accordingly, we have applied to the Stock Exchange for, and the Stock Exchange has granted, waivers from strict compliance with (where applicable) (i) the announcement requirement, (ii) annual reporting requirement, (iii) independent Shareholders' approval requirement, (iv) the annual cap requirement and (v) the requirement of limiting the term of the continuing connected transactions to three years or less under Chapter 14A of the Listing Rules. For further details in this respect, see "Connected Transactions" in this prospectus.

WAIVER AND EXEMPTION IN RELATION TO THE PRE-IPO SOS

Under Rule 17.02(1)(b) of the Listing Rules, paragraph 27 of Appendix 1A to the Listing Rules, and paragraph 10 of Part I of the Third Schedule to the Companies (Winding Up and Miscellaneous Provisions) Ordinance, this prospectus is required to include, among other things, details of the number, description, and amount of any shares in or debentures of our Company which any person has, or is entitled to be given, an option to subscribe for, together with certain particulars of each option, namely the period during which it is exercisable, the price to be paid for shares or debentures subscribed for under it, the consideration (if any) given or to be given for it or for the right to it, the names and addresses of the persons to whom it was given, and their potential dilution effect on the shareholding upon listing as well as the impact on the earnings per share arising from the exercise of such outstanding options (the "Share Option Disclosure Requirements"). Section 342(1) of the Companies (Winding Up and Miscellaneous Provisions) Ordinance requires all prospectuses to be issued, circulated or distributed in Hong Kong to include, among other information, the matters specified in Part I of the Third Schedule to the Companies (Winding Up and Miscellaneous Provisions) Ordinance. Paragraph 10 of Part I of the Third Schedule to the Companies (Winding Up and Miscellaneous Provisions) Ordinance requires our Company to set out in this prospectus, among other things, details of the number, description and amount of any shares in or debentures of our Company which any person has, or is entitled to be given, an option to subscribe for, together with the certain particulars of the option, namely (a) the period during which it is exercisable, (b) the price to be paid for shares or debentures subscribed for under it, (c) the consideration (if any) given or to be given for it or for the right to it, and (d) the names and addresses of the persons to whom it was given.

Under our Pre-IPO SOS, as of the Latest Practicable Date, we have granted options to 376 persons ("**Grantees**" and each a "**Grantee**"), comprising of: (a) one Director, three members of senior management of the Company; (b) 13 grantees that have been granted Pre-IPO SOS Options to subscribe for 150,000 Shares (being 750,000 Shares immediately following the completion of the Share Subdivision) or above; and (c) 359 other participants (all being employees and supervisors of our Group) to subscribe for an aggregate of 7,461,000 underlying Shares (or 37,305,000 Shares immediately following the Share Subdivision) on the terms summarised in "Statutory and General Information – D. Share Option Schemes – 1. Pre-IPO SOS" of Appendix IV to this prospectus.

We have applied to (i) the Stock Exchange for, a waiver from strict compliance with the disclosure requirements under Rule 17.02(1)(b) of the Listing Rules and paragraph 27 of Appendix 1A to the Listing Rules; and (ii) the SFC for, a certificate of exemption under Section 342A of the Companies (Winding Up and Miscellaneous Provisions) exempting our Company from strict compliance with the disclosure requirements of paragraph 10(d) of Part I of the Third Schedule to the Companies (Winding Up and Miscellaneous Provisions), on the grounds that the waiver and exemption would not prejudice the interests of the investing public and that strict compliance with the Share Option Disclosure Requirements would be unduly burdensome for our Company for the following reasons:

- (a) given that 376 Grantees are involved, strict compliance with the Share Option Disclosure Requirements, including setting out full details of the Grantees (including names, addresses and particulars of the granted options) on an individual basis would require substantial number of pages of additional disclosure and would be unduly burdensome for our Company in light of the significant increase in cost and timing for information compilation, and preparing of this prospectus;
- (b) key information of the options granted under the Pre-IPO SOS to our Directors, senior management of our Company and to those grantees that have been granted Pre-IPO SOS Options to subscribe for 150,000 Shares (being 750,000 Shares immediately following the completion of the Share Subdivision) or above, all being employees of our Company, has already been disclosed in "Statutory and General Information D. Share Option Schemes 1. Pre-IPO SOS" in Appendix IV to this prospectus;
- (c) the key information mentioned in (b) above and set out in "Statutory and General Information – D. Share Option Schemes – 1. Pre-IPO SOS" in Appendix IV to this prospectus is sufficient to provide potential investors with information, to aid their investment decision making process, to make an informed assessment of the potential dilution effect and impact on earnings per Share underlying the options granted under the Pre-IPO SOS;
- (d) the grant and exercise in full of the options granted under the Pre-IPO SOS will not cause any material adverse impact on the financial positions of our Company; and
- (e) the lack of full compliance of the Share Option Disclosure Requirements would not prevent potential investors from making an informed assessment of the activities, assets and liabilities, financial position, management and prospects of our Group and would not prejudice the interest of the investing public.

The Stock Exchange has granted to us a waiver from strict compliance with the disclosure requirements under Rule 17.02(1)(b) of the Listing Rules and paragraph 27 of Appendix 1A to the Listing Rules, on the condition that:

- (a) the following information are disclosed in this prospectus:
 - (i) full details of all options granted by our Company under the Pre-IPO SOS to each of (1) our Directors, senior management, connected persons of our Company, and (2) other grantees who have been granted Pre-IPO SOS Options to subscribe for 150,000 Shares (being 750,000 Shares immediately following the completion of the Share Subdivision) or above, such details to include all the particulars required under Rule 17.02(1)(b) of the Listing Rules and paragraph 27 of Appendix 1A to the Listing Rules;
 - (ii) in respect of the options granted by our Company to the Grantees other than those referred to in (a)(i) above:
 - 1. the aggregate number of Grantees and the number of Shares subject to the Options;
 - 2. the consideration paid for the options granted; and
 - 3. the exercise period and the exercise price for the options granted.
 - (iii) the dilution effect and impact on earnings per Share upon full exercise of the options granted under the Pre-IPO SOS;
 - (iv) the aggregate number of Shares underlying all outstanding options granted by our Company under the Pre-IPO SOS and the percentage of our Company's issued share capital of which this represents;
 - (v) a summary of the material terms of the Pre-IPO SOS;
 - (vi) the particulars of the waiver;
- (b) a full list of all the Grantees (including the persons referred to in (a)(i) above), containing all the details required by the Share Option Disclosure Requirements be made available for public inspection in accordance with the section headed "Documents Delivered to the Registrar of Companies and Available on Display Documents Available for Inspection" in Appendix V to this prospectus; and
- (c) the SFC grants us a certificate of exemption from strict compliance with paragraph 10(d) of Part I of the Third Schedule to the Companies (Winding Up and Miscellaneous Provisions).

The SFC has granted a certificate of exemption under Section 342A of the Companies (Winding Up and Miscellaneous Provisions) exempting our Company from strict compliance with paragraph 10(d) of Part I of the Third Schedule to the Companies (Winding Up and Miscellaneous Provisions) on the condition that:

- (a) the following information are disclosed in this prospectus:
 - (i) full details of all options granted by our Company under the Pre-IPO SOS to each of (1) our Directors, senior management, connected persons of our Company, and (2) other grantees who have been granted Pre-IPO SOS Options to subscribe for 150,000 Shares (being 750,000 Shares immediately following the completion of the Share Subdivision) or above, such details to include all the particulars required under paragraph 10 of Part I of the Third Schedule to the Companies (Winding Up and Miscellaneous Provisions);
 - (ii) in respect of the options granted by our Company to the Grantees other than those referred to in (a)(i) above:
 - 1. the aggregate number of Grantees and the number of Shares subject to the Options;
 - 2. the consideration paid for the options granted; and
 - 3. the exercise period and the exercise price for the options granted.
 - (iii) the particulars of the exemption;
- (b) a full list of all the Grantees (including the persons referred to in (a)(i) above), containing all the details required by the Share Option Disclosure Requirements be made available for public inspection in accordance with the section headed "Documents Delivered to the Registrar of Companies and Available on Display Documents Available for Inspection" in Appendix V to this prospectus; and
- (c) this prospectus be issued on or before September 18, 2023.

For further details of the Pre-IPO SOS, see "Statutory and General Information – D. Share Option Schemes – 1. Pre-IPO SOS" in Appendix IV to this prospectus.

DIRECTORS' RESPONSIBILITY FOR THE CONTENTS OF THIS PROSPECTUS

This prospectus, for which our Directors (including any proposed director who is named as such in this prospectus) collectively and individually accept full responsibility, includes particulars given in compliance with the Companies (Winding Up and Miscellaneous Provisions) Ordinance, the Securities and Futures (Stock Market Listing) Rules (Chapter 571V of the Laws of Hong Kong) and the Listing Rules for the purpose of giving our information to the public with regard to our Group. Our Directors (including any proposed director who is named as such in this prospectus) collectively and individually accept full responsibility for the accuracy of the information contained in this prospectus and, having made all reasonable inquiries confirm that, to the best of their knowledge and belief, the information contained in this prospectus is accurate and complete in all material respects and not misleading or deceptive, and there are no other matters the omission of which would make any statement herein or this prospectus misleading.

THE HONG KONG PUBLIC OFFERING, UNDERWRITING AND THIS PROSPECTUS

This prospectus is published solely in connection with the Hong Kong Public Offering, which forms part of the Global Offering. The Global Offering comprises the Hong Kong Public Offering of initially 13,381,000 Offer Shares and the International Offering of initially 120,424,500 Offer Shares (subject to reallocation and the Over-allotment Option as set out in "Structure of the Global Offering"). For applicants under the Hong Kong Public Offering, this prospectus and the application forms set out the terms and conditions of the Hong Kong Public Offering.

The Hong Kong Offer Shares are offered solely on the basis of the information contained and representations made in this prospectus and the application forms and on the terms and subject to the conditions set out herein and therein. No person is authorized to give any information in connection with the Global Offering or to make any representation not contained in this prospectus, and any information or representation not contained herein must not be relied upon as having been authorized by our Company, the Sole Sponsor, the Sole Overall Coordinator, the Joint Global Coordinators, the Joint Bookrunners, the Joint Lead Managers, any of the Underwriters, any of their respective directors, officers, agents, employees, advisors or representatives or any other party involved in the Global Offering.

Neither the delivery of this prospectus nor any offering, sale or delivery made in connection with the Shares should, under any circumstances, constitute a representation that there has been no change or development reasonably likely to involve a change in our affairs since the date of this prospectus or imply that the information contained in this prospectus is correct as of any date subsequent to the date of this prospectus.

OFFER SHARES FULLY UNDERWRITTEN

The Listing of the Shares on the Hong Kong Stock Exchange is sponsored by the Sole Sponsor and the Global Offering is managed by the Sole Overall Coordinator. The Hong Kong Public Offering is fully underwritten by the Hong Kong Underwriters under the terms of the Hong Kong Underwriting Agreement and is subject to us and the Sole Overall Coordinator (for itself and on behalf of the Underwriters) agreeing on the Offer Price on or before the Price Determination Date. An International Underwriting Agreement relating to the International Offering is expected to be entered into on or around the Price Determination Date, subject to the Offer Price being agreed.

If, for any reason, the Offer Price is not agreed among us and the Sole Overall Coordinator (for itself and on behalf of the Underwriters) on or before the Price Determination Date, the Global Offering will not proceed and will lapse. For further information about the Underwriters and the underwriting arrangements, see "Underwriting" in this prospectus.

PROCEDURES FOR APPLICATION FOR HONG KONG OFFER SHARES

The procedures for applying for Hong Kong Offer Shares are set out in "How to Apply for Hong Kong Offer Shares" in this prospectus and on the relevant application forms.

STRUCTURE OF THE GLOBAL OFFERING

Details of the structure of the Global Offering, including its conditions, are set out in "Structure of the Global Offering" in this prospectus.

OVER-ALLOTMENT OPTION AND STABILIZATION

Details of the arrangements relating to the Over-allotment Option and stabilization are set out in "Structure of the Global Offering" in this prospectus.

RESTRICTIONS ON OFFER AND SALE OF SHARES

Each person acquiring the Hong Kong Offer Shares under the Hong Kong Public Offering will be required to, or be deemed by his acquisition of the Hong Kong Offer Shares to, confirm that he is aware of the restrictions on offers and sales of the Hong Kong Offer Shares described in this prospectus and the application forms.

No action has been taken to permit a public offering of the Offer Shares in any jurisdiction other than Hong Kong, or the distribution of this prospectus and/or the related application forms in any jurisdiction other than Hong Kong. Accordingly, this prospectus and/or the related application forms may not be used for the purpose of, and does not constitute, an offer or invitation in any jurisdiction or in any circumstances in which such an offer or invitation is not authorized or to any person to whom it is unlawful to make such an offer or invitation. The distribution of this prospectus and/or the related application forms and

the offering and sales of the Offer Shares in other jurisdictions are subject to restrictions and may not be made except as permitted under the applicable securities laws of such jurisdictions pursuant to registration with or authorization by the relevant securities regulatory authorities or an exemption therefrom. In particular, the Offer Shares have not been publicly offered or sold, directly or indirectly, in the PRC or the US.

APPLICATION FOR LISTING ON THE HONG KONG STOCK EXCHANGE

We have applied to the Listing Committee of the Hong Kong Stock Exchange for the granting of listing of, and permission to deal in, the Shares in issue and to be issued pursuant to the Global Offering (including any additional Shares which may be issued pursuant to the exercise of the Over-allotment Option) and any Shares which may be issued pursuant to the Pre-IPO SOS and the Post-IPO SOS. Except for our pending application to the Hong Kong Stock Exchange for the listing of, and permission to deal in, the Shares, no part of our share or loan capital is listed on or dealt in on the Hong Kong Stock Exchange or any other stock exchange and no such listing or permission to list is being or proposed to be sought in the near future.

COMMENCEMENT OF DEALINGS IN THE SHARES

Dealings in the Shares on the Main Board of the Hong Kong Stock Exchange are expected to commence on Thursday, September 28, 2023. The Shares will be traded in board lots of 500 Shares each. The stock code of the Shares will be 9686.

SHARES WILL BE ELIGIBLE FOR ADMISSION INTO CCASS

Subject to the granting of listing of, and permission to deal in, the Shares on the Hong Kong Stock Exchange and our compliance with the stock admission requirements of HKSCC, the Shares will be accepted as eligible securities by HKSCC for deposit, clearance and settlement in CCASS with effect from the Listing Date or any other date as determined by HKSCC. Settlement of transactions between Hong Kong Stock Exchange Participants (as defined in the Listing Rules) is required to take place in CCASS on the second settlement day after any trading day. All activities under CCASS are subject to the General Rules of CCASS and CCASS Operational Procedures in effect from time to time. Investors should seek the advice of their stockbroker or other professional advisor for details of the settlement arrangements as such arrangements may affect their rights and interests. All necessary arrangements have been made enabling the Shares to be admitted into CCASS.

SHARE REGISTER AND STAMP DUTY

Our principal register of members will be maintained by our principal registrar, Maples Fund Services (Cayman) Limited, in the Cayman Islands, and our Hong Kong register will be maintained by the Hong Kong Share Registrar, Computershare Hong Kong Investor Services Limited, in Hong Kong.

Dealings in the Shares will be subject to Hong Kong stamp duty. For further details of Hong Kong stamp duty, please seek professional tax advice.

DIVIDENDS PAYABLE TO HOLDERS OF SHARES

Unless determined otherwise by our Company, dividends payable in respect of the Shares will be paid to the Shareholders listed on the Share register of our Company in Hong Kong, by ordinary post, at the Shareholders' risk, to the registered address of each Shareholder of our Company.

PROFESSIONAL TAX ADVICE RECOMMENDED

Potential investors in the Global Offering are recommended to consult their professional advisors if there is any doubt as to the taxation implications of subscribing for, purchasing, holding or disposal of, and/or dealing in the Shares or exercising rights attached to them. None of us, the Sole Sponsor, the Sole Overall Coordinator, the Joint Global Coordinators, the Joint Bookrunners, the Joint Lead Managers, the Underwriters, any of their respective directors, officers, employees, agents, advisors or representatives or any other person or party involved in the Global Offering accepts responsibility for any tax effects on, or liabilities of, any person resulting from the subscription, purchase, holding, disposing of, or dealing in, or the exercise of any rights in relation to, the Shares.

EXCHANGE RATE CONVERSION

Solely for your convenience, this prospectus contains translations of Renminbi amounts into Hong Kong dollars, of Renminbi amounts into US dollars and of Hong Kong dollars into US dollars at specified rates. Unless indicated otherwise, the translation of Renminbi amount into Hong Kong dollars, of Renminbi amount into US dollars and of Hong Kong dollars into US dollars, and vice versa, in this prospectus have made at the following rates:

RMB0.9206 to HK\$1.00 (being the prevailing exchange rate on September 8, 2023 set by the PBOC)

RMB7.2150 to US\$1.00 (being the prevailing exchange rate on September 8, 2023 set by the PBOC)

HK\$7.8373 to US\$1.00

No representation is made that any amounts in Renminbi, Hong Kong dollars or US dollars can be or could have been at the relevant dates converted at the above rates or any other rates or at all.

LANGUAGE

If there is any inconsistency between this prospectus and the Chinese translation of this prospectus, this prospectus shall prevail. Translated English names of Chinese laws and regulations, governmental authorities, departments, entities (including certain of our subsidiaries), institutions, natural persons, facilities, certificates, titles and the like included in this prospectus and for which no official English translation exists are unofficial translations for identification purposes only. In the event of any inconsistency, the Chinese name prevails.

ROUNDING

In this prospectus, where information is presented in hundreds, thousands, ten thousands, millions or hundred millions, certain amounts of less than one hundred, one thousand, ten thousand, one million or hundred million, as the case may be, have been rounded to the nearest hundred, thousand, ten thousand, million or hundred million, respectively. Amounts presented as percentages have, in certain cases, been rounded to the nearest tenth or hundredth of a percent. Any discrepancies in any table or chart between totals and sums of amounts listed therein are due to rounding.

For further information on our Directors, see "Directors and Senior Management" in this prospectus.

DIRECTORS

Name	Address	Nationality		
Chairman and non-executive Director				
Dr. LIU Jiren (劉積仁)	No. 1-1-1 15-1 Wanghu Road Heping District Shenyang PRC	Chinese		
Executive Director				
Ms. ZONG Wenhong (宗文紅)	Room 2002, Building 1 555 Furongjiang Road Changning District Shanghai PRC	Chinese		
Non-executive Directors				
Ms. LU Zhaoxia (盧朝霞)	No. 3-7-2 66 Wenti West Road Heping District Shenyang PRC	Chinese		
Dr. WANG Nan (王楠)	No. 1-3-2 13 Wanghu Road Heping District Shenyang PRC	Chinese		

Name	Address	Nationality
Mr. PU Chengchuan (蒲成川)	No. 602, Unit 5 Building 11, Block 10 Heping Street, Chaoyang District Beijing PRC	Chinese
Dr. CHEN Lianyong (陳連勇)	No. 65, Lane 2001 Longdong Avenue Pudong New Area Shanghai PRC	American

Independent non-executive Directors

Ms. CHEN Yan (陳艷)	No. 2-3-2 178 Lingshui Road Ganjingzi District Dalian PRC	Chinese
Dr. FANG Weiyi (方唯一)	Room 25E No. 18, Lane 1029 Zhaojiabang Road Xuhui District Shanghai PRC	Chinese
Dr. YIN Guisheng (印桂生)	258 Nantong Street Nangang District Harbin PRC	Chinese

Hong Kong

PARTIES INVOLVED IN THE GLOBAL OFFERING

Sole Sponsor, Sole Overall Coordinator,
Sponsor-OC, Joint Global Coordinator
Joint Bookrunner and Joint Lead
Manager

Joint Global Coordinator, Joint Bookrunner and Joint Lead Manager

Joint Bookrunners and Joint Lead Managers China International Capital Corporation Hong Kong Securities Limited 29/F, One International Finance Centre 1 Harbour View Street Central

Valuable Capital Limited RM 3601-06 & 3617-19, 36/F China Merchants Tower, Shun Tak Centre 168-200 Connaught Road Central Hong Kong

Daiwa Capital Markets Hong Kong Limited Level 28, One Pacific Place 88 Queensway Hong Kong

BOCI Asia Limited 26/F, Bank of China Tower 1 Garden Road, Central Hong Kong

Futu Securities International (**Hong Kong**) **Limited** Unit C1-2, 13/F, United Centre No. 95 Queensway Hong Kong

China Galaxy International Securities (Hong Kong) Co., Limited 20F Wing On Centre 111 Connaught Road Central Hong Kong

GF Securities (Hong Kong) Brokerage Limited 29–30/F, Li Po Chun Chambers 189 Des Voeux Road Central Hong Kong

Reporting Accountant and Auditor

Legal Advisors to the Company

PricewaterhouseCoopers

Certified Public Accountants and Registered Public Interest Entity Auditor 22/F, Prince's Building Central Hong Kong

As to Hong Kong and U.S. laws: Clifford Chance 27/F Jardine House One Connaught Place Central Hong Kong

As to PRC law: **Tian Yuan Law Firm** Suite 509, Tower A Corporate Square 35 Financial Street Xicheng District Beijing PRC

As to Cayman Islands law: **Maples and Calder (Hong Kong) LLP** 26th Floor, Central Plaza 18 Harbour Road Wanchai Hong Kong

As to Hong Kong and U.S. laws: Herbert Smith Freehills 23/F, Gloucester Tower 15 Queen's Road Central Hong Kong

As to PRC law:

Commerce & Finance Law Offices 12-14th Floor, China World Office 2 No. 1 Jianguomenwai Avenue Chaoyang District Beijing PRC

Legal Advisors to the Underwriters

Industry Consultant

Frost & Sullivan (Beijing) Inc., Shanghai Branch Co. 2504 Wheelock Square 1717 Nanjing Xi Lu Jing'an District Shanghai PRC

Receiving Bank

Bank of China (Hong Kong) Limited 1 Garden Road

Hong Kong

CORPORATE INFORMATION

Registered Office	PO Box 309 Ugland House Grand Cayman KY1-1104 Cayman Islands
Head Office and Principal Place of Business in China	Room 2070, Building 2, Lane 1800 Xinyang Road Pilot Free Trade Zone Lin-Gang Special Area Shanghai PRC
Principal Place of Business in Hong Kong	40/F, Dah Sing Financial Centre 248 Queen's Road East Wan Chai Hong Kong
Company's website	<u>www.xikang.com</u> (The information on this website does not form part of this prospectus)
Joint Company Secretaries	Ms. WANG Shuli 18 Shaoxing Street Heping District Shenyang PRC
	Mr. WONG Wai Chiu (associate member of The Hong Kong Institute of Chartered Secretaries) 40/F, Dah Sing Financial Centre 248 Queen's Road East Wan Chai

Hong Kong

CORPORATE INFORMATION

Authorized Representatives	Ms. ZONG Wenhong Room 2002, Building 1 555 Furongjiang Road Changning District Shanghai PRC Mr. WONG Wai Chiu 40/F, Dah Sing Financial Centre 248 Queen's Road East Wan Chai Hong Kong
Audit Committee	Ms. CHEN Yan (<i>Chairman</i>) Dr. CHEN Lianyong Dr. YIN Guisheng
Remuneration Committee	Ms. CHEN Yan (<i>Chairman</i>) Dr. LIU Jiren Dr. FANG Weiyi
Nomination Committee	Dr. LIU Jiren (<i>Chairman</i>) Dr. FANG Weiyi Dr. YIN Guisheng
Strategy Committee	Dr. LIU Jiren (<i>Chairman</i>) Ms. ZONG Wenhong Dr. CHEN Lianyong Dr. FANG Weiyi Dr. YIN Guisheng
Compliance Advisor	Somerley Capital Limited 20/F, China Building 29 Queen's Road Central Hong Kong (A licensed corporation carrying out Type 1 (dealing in securities) and Type 6 (advising on corporate finance) regulated activities under the SFO)

CORPORATE INFORMATION

Hong Kong Share Registrar	Computershare Hong Kong Investor Services Limited Shops 1712-1716 17th Floor, Hopewell Centre 183 Queen's Road East Wan Chai Hong Kong
Principal Share Registrar and Transfer Office	Maples Fund Services (Cayman) Limited PO Box 1093, Boundary Hall Cricket Square Grand Cayman, KY1-1102 Cayman Islands
Principal Bankers	Industrial Bank Co., Ltd., Xi'an Road Branch 646 Huanghe Road Shahekou District Dalian PRC China Merchants Bank Co., Ltd., Nanhu Technology Development Area Branch 33 Caita Street

Heping District

Shenyang PRC The information and statistics set out in this section and other sections of this prospectus were extracted from the report prepared by Frost & Sullivan, which was commissioned by us, and from various official government publications and other publicly available publications. We engaged Frost & Sullivan to prepare the Frost & Sullivan Report, an independent industry report, in connection with the Global Offering. The information from official government sources has not been independently verified by us, the Sole Sponsor, the Sole Overall Coordinator, the Joint Global Coordinators, the Joint Bookrunners, the Joint Lead Managers, the Underwriters, any of their respective directors and advisors, or any other persons or parties involved in the Global Offering, and no representation is given as to its accuracy.

THE PRC GENERAL HEALTH AND WELLNESS INDUSTRY

The PRC general health and wellness industry is one of the largest components of the PRC economy, which refers to services and products related to the maintenance, recovery and promotion of health, encompassing healthcare services, pharmaceuticals, nutrition and healthcare products, medical devices, maternal and infant products, as well as other services such as health management and elderly care. According to Frost & Sullivan, the market size of China's general health and wellness industry reached RMB10.1 trillion in 2022, and is expected to increase to RMB20.0 trillion by 2030, at a CAGR of 9.0%.

THE PRC HEALTHCARE SERVICES INDUSTRY

Overview

The PRC healthcare services industry consists primarily of disease prevention, treatment and rehabilitation. According to Frost & Sullivan, China's healthcare expenditure was RMB8.8 trillion in 2022, and is expected to reach RMB12.5 trillion by 2026, and further increase to RMB16.6 trillion by 2030, at a CAGR of 8.3% from 2022 to 2030.

Several factors have driven and are expected to drive the rapid growth of the healthcare market in China. Specifically, increasing per capita disposable income, an aging population and increasing prevalence of chronic diseases are the key drivers that propel the continuing development of the PRC healthcare services industry. According to Frost & Sullivan, the population of China was 1.41 billion in 2022, and the per capita disposable income is expected to increase from RMB36,883 in 2022 to RMB64,745 in 2030, at a CAGR of 7.3%. According to Frost & Sullivan, the healthcare consumption is expected to constitute 27.7% of the total per capita consumption expenditure by 2030. Meanwhile, China has witnessed accelerated growth of its aging population, and the burden of support is increasing gradually. Population aged over 65 accounted for 14.9% of the total population in China in 2022, and such percentage is expected to increase to 19.6% by 2030, according to Frost & Sullivan. Accompanied with the aging demographic, the healthcare expenditure in China is expected to continually grow, according to Frost & Sullivan.

The development of China's healthcare market is falling behind that of many developed countries. According to Frost & Sullivan, the healthcare expenditure of the U.S., Germany and Japan accounted for 17.1%, 14.2% and 11.7% of their GDP in 2019, respectively, whereas China's healthcare expenditure was only 6.2% of its GDP in 2019. Accordingly, the PRC healthcare industry has the potential for significant growth.

Pain Points of the PRC Healthcare Services Industry

Scarcity and Uneven Distribution of Quality Medical Resources

The imbalanced distribution of medical resources has been a severe problem in China. Quality medical resources are primarily concentrated in eastern coastal cities and economically developed large and medium-scaled cities, particularly in Class III hospitals, while the primary healthcare service capabilities in rural regions continue to lag behind. According to Frost & Sullivan, there were only 9.0%, or 3,275, Class III hospitals out of 36,570 hospitals in China, and only fourteen provinces or municipalities have over 100 Class III hospitals in 2021. Additionally, the lack of effective management of patients' medical treatment and the traditional and limited way to provide healthcare services have led to difficulty and high expenses for patients to get medical consultations, which has long been the structural disadvantages impeding the development of the PRC healthcare services industry. As the primary care system and triage mechanism have not been fully established, patients are concentrated in large medical institutions, especially Class III hospitals. According to Frost & Sullivan, Class III hospitals, in aggregate, assumed more than 50% of medical consultations in 2021 in China, while they only accounted for 9.0% of the total number of the PRC hospitals.

Meanwhile, most of Class III hospitals are located in tier one cities such as Beijing and Shanghai as well as more affluent and densely populated eastern coastal provinces, such as Shandong, Jiangsu and Zhejiang provinces, each of which has more than one hundred Class III hospitals, with more than one Class III hospital per million population. In contrast, in less affluent but densely populated provinces such as Hebei, Henan and Hunan provinces, there are less than one hundred Class III hospitals in each province, with less than one Class III hospital per million population.

The significant mismatch of the supply and demand, combined with the relative scarcity of quality medical resources, including primary medical resources, has resulted in inefficient and unnecessary utilization of the medical resources in China.

Poor Healthcare Service Experience for Patients

The mismatch of medical resources supply and demand leads to another pain point of the PRC healthcare services market, namely poor healthcare service experience for patients. According to Frost & Sullivan, a patient in China spent on average three hours on an outpatient visit in 2021, in which the effective time dedicated to the patient's diagnosis only accounted for eight minutes, or 4.4% of the average outpatient visit time.

Potential Deficit of the Social Medical Insurance

China's increasing healthcare demand and expenditure pose challenges not only to healthcare providers, but also to its medical insurance system. At present, the PRC medical insurance system consists primarily of government-sponsored social medical insurance, which includes basic medical insurance and medical aid schemes, as well as commercial medical insurance offered by private insurers. According to Frost & Sullivan, the growth of basic medical insurance's expenditure is expected to outpace that of its revenue in future. A deficit is expected to arise in 2028 and expand to over RMB125.5 billion in 2030, assuming no timely and effective cost control measures are implemented.

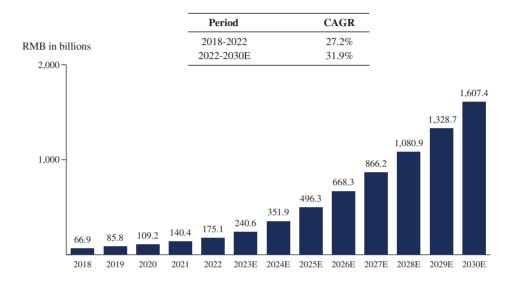
THE PRC DIGITAL HEALTHCARE SERVICES MARKET

Overview

Accompanied by technology advancement and favorable policy support, the concept of digital healthcare emerged. Digital healthcare is value-based healthcare combined with digital medical services. It is not only the digitization of the medical services, consumer healthcare services and health management services, but also the added value resulted from the interconnectivity built upon such services. It is identified as an effective approach to address the pain points of the PRC healthcare services industry.

Currently, the PRC healthcare system is, by and large, still relying on a development model where healthcare businesses are relatively disconnected with low efficiency and low transparency. In contrast, digital healthcare is a more connected, well-organized, collaborative, fully integrated online-to-offline development model with high efficiency and high transparency. The digital healthcare model is expected to create a healthcare ecology without physical boundary, where data and knowledge are shared, and AI, big data, smart wearables and community become new elements of the healthcare system. In this process, digital technology and model innovation play a crucial role. These two factors, while being interdependent, can together contribute to (i) the establishment of a precise, standardized and measurable healthcare service model, (ii) the creation of more medical service resources as a whole where quality hospitals have larger capacity and more doctors can offer quality services, and (iii) the extension of quality healthcare services from hospitals to households.

The PRC digital healthcare services market has developed rapidly in recent years. It covers four key components, (i) digital healthcare infrastructure, (ii) digital medical services, (iii) digital consumer healthcare products and services, and (iv) digital health management. According to Frost & Sullivan, the size of the PRC digital healthcare services market reached RMB175.1 billion in 2022 and is expected to further increase to RMB1,607.4 billion by 2030 at a CAGR of 31.9%. The following diagram sets forth the historical and forecast market size of the PRC digital healthcare services market size of the PRC digital healthcare services market size of the PRC digital healthcare services market from 2018 to 2030:



Source: the Frost & Sullivan report

Market players in each of the four components of the PRC digital healthcare services market are facing challenges. For the digital healthcare infrastructure segment, major challenges include (i) high capital requirements as the size of investment in this segment is relatively large and investment cycle is relatively long; and (ii) the experience and know-how required to apply and operate the digital infrastructure for medical institutions. For the digital medical services segment, major challenges include (i) lack of standardize medical records and prescriptions in primary medical institutions and the lack of market education, making it difficult for market players to provide full-service support; and (ii) implementation of diagnosis-related classification, requiring market players to possess technical capabilities to incorporate functions enabling the use and control of medical insurance budget. For the digital consumer healthcare products and services segment, major challenges are to precisely locate helpful medical information and effectively connect online and offline medical resources. For the digital health management segment, major challenges include (i) the capability of detailed data collection and proper data analysis and management; (ii) the requirement of the speciality and reliability of digital health management services to be provided.

Characteristics of the PRC Digital Healthcare Services Market

The most significant characteristic of the digital healthcare services market in China is the interconnectivity among the participants of this industry, which is reflected in the following aspects:

- Connection between online and offline. Connection between online and offline makes it possible for healthcare services that conventionally take place offline to be enabled online, which allows both healthcare providers and patients to benefit from diversified channels of healthcare services. In particular, from the healthcare provider's end, it helps to reorganize and optimize the utilization of medical resources; from the patient's end, it helps to simplify the onerous procedures when patients are seeking healthcare services. By and large, the connection between online and offline healthcare services promotes the overall efficiency of healthcare system, improving the accessibility of medical resources.
- Connection between inside and outside of medical institutions. Connection between the inside and outside of the medical institutions is to establish the continuity of care for post-discharge patients and address their needs for covalescent care outside the medical institutions. Such connection also focuses on expanding the tracking of personal data from inside of a medical institution to the outside. By connecting EMRs inside of medical institutions with personal health data generated outside of medical institutions, it creates a continuity of personal health data that captures a more accurate and comprehensive health profile for a person, which forms the basis of improving healthcare quality in terms of better healthcare decisions, more coherent health management and efficient expense control. EMRs are electric medical records generated electronically within a medical institution when a patient visits a doctor. Personal health data records, on the other hand, are generated by monitoring body conditions through smart health products in daily life. Digital healthcare services cover both digital medical services and health management services to enable the connection of EMRs and personal health data through an opened digital channel, where doctors can access certain health related data of patients to gain an accurate and comprehensive understanding of the patients' condition.
- **Connection among medical institutions.** Connection among medical institutions is the linkage of different tiers of medical institutions and formation of regional cooperative healthcare service network. Through the sharing of medical information and opening of mutual transfer channels, the healthcare service network can assist with hierarchical diagnosis and treatment, improve convenience of patients to manage chronic diseases, and provide technical infrastructure for telemedicine.

Accelerated Digitization of the PRC Digital Healthcare Services Market

Digitization is a prevailing means to achieve the interconnectivity among the participants of the PRC digital healthcare services market. Benefitting from the development of technologies including communication technology and information technology, digital platforms become easier to be established for digital healthcare service providers to accelerate the digitalization of digital medical service market. The demand of digital healthcare services is driven by upgraded healthcare demands of patients that seek high-quality healthcare services including speedy and convenient online diagnosis or treatment advices.

Drivers of the digitalization of the PRC digital healthcare services market

The digitization of this market is driven by the following factors:

Technology Development and Upgraded Healthcare Demands

With the advancement of technology infrastructure, information technology is further integrated with the traditional healthcare industry, which drives innovation and upgrade of products and service models for digital medical services. Such upgrade is also attributable to the rising demands for high-quality healthcare services. Through the application of information technology, hospitals or doctors of different levels are able to communicate and cooperate smoothly and patients could also access high-quality healthcare services across regions. With the increasing popularity of Internet and the growing health awareness, digital medical services are becoming well-recognized and used by more users.

Favorable Government Policies

The PRC government has always attached great importance to improving the operational efficiency of the healthcare industry by the means of digitization, especially the operational efficiency of social medical insurance funds, in order to effectively address the difficulty and expensiveness in seeking medical consultations by patients. In recent years, the PRC government issued a number of policies to promote the digitization of the industry. For example, it implemented the standards of Internet hospitals, and opened up online access to social medical insurance payment, propelling the development of various forms of "Internet + Healthcare" services and products. In particular, in the backdrop of the COVID-19 pandemic, the PRC government has published a series of favorable policies, including Notice on Strengthening Informationization to Support the Prevention and Control of the COVID-19 (《關於加強信息化支撐新型冠狀病毒感染的肺炎疫情防控工作的通知》) Pandemic and Notice on "Internet + Diagnosis and Treatment" Consultation Services in the Prevention and Control of the Pandemic (《關於在疫情防控中做好互聯網診療諮詢服務工作的通知》) in February 2020, and Guiding Opinions on Promoting "Internet+" Medical Insurance Services in the Prevention of the COVID-19 Pandemic (《關於推進新冠肺炎疫情防控期間開展「互聯網+」 醫保服務的指導意見》) in March 2020. In addition, according to the "Implementation Guideline for Promoting High-Quality Development of Healthcare Industry (2019-2022)" issued by NDRC in 2019, it is encouraged to construct healthcare information platforms within

provinces to connect medical institutions and share medical resources and data through such platforms, promoting the digitalization and balanced distribution of medical sources within provinces. These policies focus on the promotion of the digitization progress of the entire healthcare industry, and particularly the following areas: (i) to promote online voluntary consulting; (ii) to give full play to the role of online consultation in prevention and control, scientifically organize online diagnosis and treatment; and (iii) to cover Internet medical treatment with medical insurance.

COVID-19 Pandemic

During the COVID-19 pandemic, the PRC government implemented strict measures to control the outbreaks in China, including workplace shutdowns and travel restrictions. The disruptive impact of the COVID-19 pandemic has exposed a number of vulnerabilities in the traditional healthcare system and highlighted the need for the whole system to work together.

Faced with significant pressures on the healthcare system, the PRC digital healthcare services market has witnessed an acceleration of digital transformation across many processes of healthcare among multiple healthcare participants. During the COVID-19 pandemic, an increasing number of medical institutions started participating in digital medical platforms and providing online consultations. This has driven more patients to experience digital medical services. The acceptance of digital medical by both patients and doctors has increased significantly, and digital healthcare platforms supplementary to the traditional healthcare services have also been widely recognized by the PRC government for the value it has brought about. According to the NHC, the number of Internet hospitals increased over eight times from 158 in May 2019 to more than 1,700 in June 2022. In the backdrop of the COVID-19 pandemic, the online diagnosis and treatment by third-party platforms increased approximately 17 times in 2020 as compared to 2019.

Since the outbreaks of COVID-19, the National Healthcare Security Administration had introduced "Internet medical service" in the national medical insurance document for the first time and implemented detailed policies to support the development of online follow-up medical services for common and chronic diseases provided by Internet medical institutions for insured persons. Such policies set up specific goals and guidelines to be reached in the future, encouraging the digitalization of healthcare going forward. In addition, in response to the lockdown as affected by the COVID-19 pandemic, healthcare service providers have accelerated the digitalization of medical services. Remote diagnosis and treatment have been accepted and will be more widely used after the pandemic due to its high efficiency and convenience. COVID-19 pandemic leads to the promulgation of relevant government polices and accelerates the application of healthcare digitalization, and therefore, positive effect on the digital healthcare services market is expected to continue in the future after the ease of the COVID-19 pandemic.

Entry Barriers

New market entrants to the PRC digital healthcare services market are confronted with a number of barriers, including those relating to:

- *Capabilities to empower multiple participants.* Market players' capabilities to serve and empower multiple participants in the healthcare system are important to attract participants to their digital healthcare solutions and platforms to achieve growth. New entrants to the market may experience difficulties in establishing platforms that integrate patients, medical institutions, medical insurers and local governments and developing such capabilities in a short period of time.
- Comprehensive healthcare service offerings for the full healthcare cycle. The failure to provide comprehensive healthcare services over digital healthcare platforms that cover the full cycle of healthcare may risk discouraging new and losing existing users, thereby reducing the activeness of such platforms. Existing market players are often equipped with well-established service offerings and may find it easier than new entrants to maintain user satisfaction and attract and retain users.
- *Healthcare quality management capabilities*. The establishment of a comprehensive and effective healthcare quality management system is crucial to the user experience and satisfaction of healthcare services provided, as healthcare services are treatment outcome oriented. New market entrants may not be able to establish such system in an early stage of their business.
- Data accumulation and platform technological capabilities. The access to large volumes of medical data and technological capabilities to ensure the scalability and reliability of digital healthcare platforms are vital to the continuous development of digital healthcare solutions and platforms. In contrast, it is relatively difficult for new market entrants to acquire such access and capabilities within a short period of time.

Competitive Landscape

Among all major players in the PRC digital healthcare services market, diversified cooperation models arise with different contents and methods. As a city has all the key participants of the healthcare system including local health administrations (regulators), medical institutions (healthcare providers), patients (demand) and medical insurers (payers), such cooperation models are typically at a municipal level, thereby forming municipal-based systems. According to Frost & Sullivan, Neusoft Xikang ranked first among the five major players by number of cities with strategic cooperation at municipal level as of March 31, 2023, as illustrated in the following table:

Major Players ⁽¹⁾	Background and Listing Status (if applicable)	Business Model Description	Cities with Strategic Cooperation at Municipal Level as of March 31, 2023	Contents of the Strategic Cooperation
Neusoft Xikang	Mainly focused on the provision of cloud hospital platform services, Internet medical services, health management services and smart healthcare products	Providing cloud hospital platform operation services, Internet medical services, health management services and smart healthcare products	29 Cities	Established city-specific cloud hospital platforms, a digital healthcare infrastructure to facilitate the digitization of the local healthcare landscapes. For details, see "Business – Our Solutions."
Company A	Established and operated the first online hospital in China, with an innovative model of "Internet + Medical Health"; incorporated in 2004	Providing online medical services and health maintenance services	17 Cities	Launched digital chronic disease management service model empowered by Internet hospitals, with direct settlement by public health insurance in China, where city-based digital consultations, treatment and management services to users with certain chronic diseases can be provided

<u>Major Players⁽¹⁾</u> Company B	Background and Listing Status (if applicable) Committed to building a health management platform that takes medicine and health product supply chain as the core, and also concentrated on digital-driven	Business Model Description Providing retail pharmacy operation services and online medical services	Cities with Strategic Cooperation at Municipal Level as of March 31, 2023 10 Cities	Contents of the Strategic Cooperation Established regional Internet hospital to improve accessibility of comprehensive healthcare services including medical consultations, health management, chronic disease management, adopted digitization at primary medical institutions to improve management capability and further utilized big data to
	medical services; listed in Hong Kong in December 2020			cooperate with local medical insurance to better supervise and prevent medical insurance abuse and fraud
Company C	Mainly concentrated on the fields of pharmaceutical e-commerce, medical services and digital healthcare; listed in Hong Kong through asset injection into a then listed company	Providing pharmaceutical direct sales business, pharmaceutical e-commerce platform business, medical and healthcare services business and pharmaceutical products tracking and consumer healthcare	7 Cities	Established cooperation at the municipal level to improve the accessibility of healthcare services including medical consultation, drug prescription and health management, among other things, thereby forming the foundation to manage the residents' health data at a regional level, which helps the region better control the healthcare expenditure, balance the healthcare resources and facilitate commercial healthcare insurance development
Company D	Operated as one of leading companies in the Internet healthcare industry; listed in Hong Kong May 2018	Providing online healthcare services, consumer healthcare services, health e-commerce and health management and wellness services	5 Cities	Formed Internet hospital platform to connect with local medical institutions, which consisted of five modules of services, namely, online diagnosis, prescription circulation, health management, data monitoring and back- office management

Source: the Frost & Sullivan report, public filings of companies

⁽¹⁾ The identities of peer companies are presented in code names. Even though Companies B to D are listed companies, the relevant data was not directly extracted from their respective public filings, and was compiled by Frost & Sullivan based on last available public filings together with subsequent news articles, press releases, and other public sources, as part of the data compilation methodology of Frost & Sullivan. Accordingly, as we had not acquired consent from these companies as of the Latest Practicable Date, unauthorized disclosure may cause potential disputes.

The following table sets forth further details on our competitive landscape of the PRC digital healthcare services market in 2022 or as of December 31, 2022, as appropriate, by sub-industry:

Sub-Industry	Type of market players	Intensity of competition and industry position of our Company
healthcare provide infrastructure traditio industry compar busines healthc	Healthcare IT solution providers, such as traditional IT solution companies with business footprint in the healthcare industry as well as creationed	We face competition from competitors across China and the intensity of competition in this market was rather high. There were roughly dozens of competitors in such market, while only very few of them had established strategic cooperation at the municipal level.
	well as specialized health-tech companies	We ranked first in terms of number of cities with city-specific cloud hospital platforms.
		We ranked third in terms of the total number of medical institutions (including both primary medical institutions and hospitals) connected to digital healthcare platforms. Our network of medical institutions covered 3.4% of the total number of medical institutions in China, while our competitor that ranked first covered 12.6% of the total number of medical institutions in China.
		We were also one of the few companies whose platform network was connected to more than 2,000 hospitals in China. Our network has covered 6.6% of the total number of hospitals in China.
consultation platform companies, online prescription processing platform companies, a other companies providing various	companies, such as	This market is rather crowded as there were around 100 competitors providing digital healthcare platforms.
	appointment making and consultation platform companies, online prescription processing	We were among the top three players in terms of the number of medical institutions connected to the platform, and among the top 15 players in terms of the number of doctors registered with the platform.
	other companies	We ranked 13th among the top 15 players in terms of Internet medical service volume. The annual service volume of the top five players ranged from 84.0 million to 188.1 million.
Digital health management industry	Health management service companies, such as franchise of private health check-up companies and the health check-up departments of public hospitals	Health management service companies can be divided into private ones operated in a chain manner, and public ones mainly provided by public hospitals. The market is relatively scattered, with top three players contributing to less than 15% of the market share in terms of revenue. This is largely due to offline nature of health check-up service with leads to limitations on geographical service coverage. In different regions, the respective market leaders are subject to restrictions on the number of physical check-up centers of such region, therefore exhibiting regional differences.
Digital consumer healthcare products and services industry	Digital health product companies, such as medical equipment companies and traditional IoT product companies with healthcare offering	There are a large number of players in this industry, with different specializations and business focuses. Sub-industries within this industry are diversified, including IoT, home-use medical devices, medical-use devices, and physiotherapy equipment industries, among other things, leading to a scattered market. The sub-industries each have their own parameter and criteria with unique weight assignment to evaluate the top players. For example, some of the leading players in the home-use medical devices industry have had little revenue from sales of medical devices to hospitals, and it will fail to show their competitively advantageous position if they are ranked within the larger digital consumer healthcare products and services industry. Meanwhile, our Company focused on smart healthcare products targeted at institutional settings including primary medical institutions and practitioners in rural communities. Compared to the other players, our business focus is relatively unique and thus there is no direct competitor with similar business focus. Accordingly, there is a lack of unified metrics to qualitatively or quantitatively assess the rankings of specific players in this industry to meaningfully and accurately reflect the competitivel landscape.

landscape.

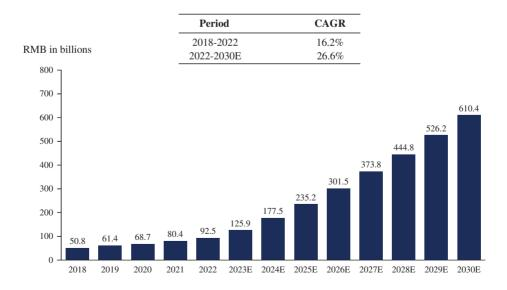
DIGITAL HEALTHCARE INFRASTRUCTURE INDUSTRY

Overview

Digital healthcare infrastructure industry refers to the infrastructure system that uses digital technology as the core and meets healthcare needs through digital means. The digital healthcare infrastructure serves to develop the healthcare industry, enhance national health awareness, and realize universal and equitable access to healthcare. Digital healthcare infrastructure is the base of digital healthcare services. Digital healthcare infrastructure includes a set of fundamental facilities and systems for healthcare purposes that is based on digital technology, network technology, communication technology, electronic technology and information technology. It is an innovative modern service system that is driven by healthcare digitalization.

Benefitting from the development of digital healthcare infrastructure, the digital healthcare platforms have been upgraded to contain extended functions by providing multiple series of healthcare services, as opposed to merely carrying out basic functions such as establishing a hospital information system. In particular, through digital healthcare infrastructure, medical data can be shared among different specialities in medical institutions or even among different medical institutions to diminish the information gap in the healthcare system through such connectivity.

The digital healthcare infrastructure industry is the largest component of the digital healthcare services market in China. According to Frost & Sullivan, the size of the PRC digital healthcare infrastructure industry reached RMB92.5 billion in 2022 and is expected to increase to RMB610.4 billion in 2030, at a CAGR of 26.6%. The following diagram sets forth the historical and forecast market size of the PRC digital healthcare infrastructure industry from 2018 to 2030:



Source: the Frost & Sullivan report

Future Trends

The PRC digital healthcare infrastructure industry has demonstrated the following trends:

- *Expansion and integration.* Various top medical institutions and primary medical institutions are expected to join the digital healthcare platforms, thereby sharing the same pool of resources and patient demands, which is expected to further attract additional medical institutions to the platforms. Meanwhile, various functions are expected to be integrated into digital healthcare platforms to maximize the value of the platforms optimized by information technologies.
- **Standardization.** Standardization is expected to improve the quality of medical data, leading to better cooperation between digital healthcare platforms and hospital information systems, public health systems as well as social medical insurance systems. In addition, the advocacy by the PRC governments in respect of patient sorting is expected to lead to further standardization of the diagnosis and treatment processes. Clinical guidelines are also expected to establish standard treatment paradigms of different diseases.
- **Specialization.** With the increasing demand of realizing the life-cycle management of different diseases and delivering patient-centric care, healthcare services are becoming more specialized. To align with such trend, it is expected that healthcare infrastructure providers will be able to offer corresponding software services to facilitate clinic cooperation and whole process management of certain diseases, enhancing the specialization of healthcare.
- **Data protection.** Protection of patient records and privacy has long been raised as a paramount issue, since it helps to maintain the fundamental fiduciary doctorpatient relationship. Thus, in order to maximize the benefit of such infrastructure, it is expected that infrastructure service providers will enhance data security, addressing privacy issues.

Entry Barriers

New market entrants to the PRC digital healthcare infrastructure industry are confronted with a number of barriers, including those relating to:

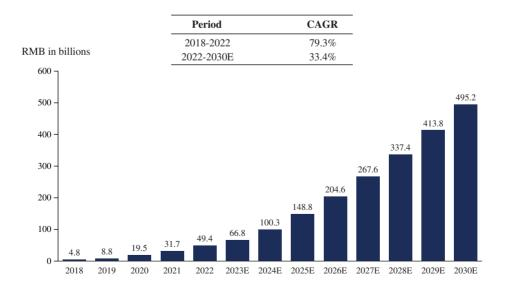
- *Capability to attract customers.* Public medical institutions still dominate China healthcare's system, which means that the digital healthcare infrastructure business heavily relies on public bidding and brand reputation to attract customers. Medical resources, knowledge and experience in healthcare industry, and general client acquisition capabilities are critical to attract new customers.
- *Multi-disciplinary technique.* The application and operation of digital healthcare infrastructure in medical institutions requires software and hardware techniques, and the experience and know-how to integrate into healthcare services are also important for a market player to serve medicals institutions.

- Service coverage. Integration of digital healthcare infrastructure with healthcare services enables offline healthcare services to move online, improving accessibility and convenience. To achieve this, a series of functions including digital connection among different entities to break isolation of a sole medical institution and efficient internal informatization, need to be systematically realized. Market players with one-stop service coverage are preferred due to better compatibility among different function modalities and lower vendor management costs from customers' perspective.
- *First mover advantage.* Platforms providers who establish platforms early, address fundamental demands of customers and build business relationships with stakeholders of the healthcare system are expected to take the lead in the digital healthcare infrastructure market. This is because the complexity of the healthcare system as well as the scale and depth of involvement by various parties make it difficult and costly for existing platform participants to switch to new platforms.

DIGITAL MEDICAL SERVICES INDUSTRY

Overview

Digital medical services could be efficiently delivered through digital healthcare platforms, which connect hospitals and other medical institutions, medical professionals and patients in China to aid the healthcare system to achieve greater productivity and efficiency. In particular, with the advancement of digital technology, healthcare services that conventionally take place offline are enabled online. The entire process from registration to medicine pick-up can be digitized to resolve the current pain points of the PRC healthcare services industry by building up a linkage between online and offline services, controlling medical expenses and breaking information barriers. According to Frost & Sullivan, the size of the PRC digital medical services industry reached RMB49.4 billion in 2022 and is expected to increase to RMB495.2 billion in 2030, at a CAGR of 33.4%. The following diagram sets forth the historical and forecast market size of the PRC digital medical services industry from 2018 to 2030:



Source: the Frost & Sullivan report

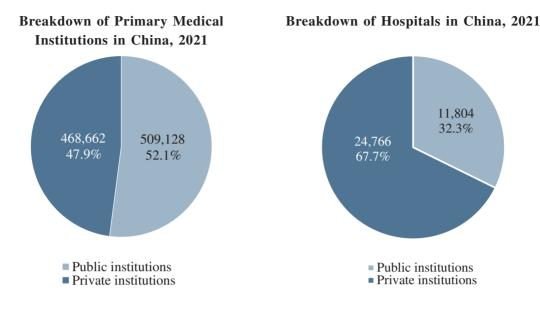
Digital medical services have the following advantages:

- *Improve medical resource distribution.* Digital healthcare platforms can effectively integrate resources and break time and geographical restrictions. On such platforms, doctors can use fragmented spare time to conduct consultations and follow-ups, thereby increasing the supply of medical resources. The platforms can also match the supply and demand, so that patients in remote areas can enjoy quality healthcare services by seeking diagnosis online, overcoming the problem of uneven distribution of medical resources.
- *Optimize medical procedures*. Digital healthcare platforms can help transfer some offline services online, such as appointment registration, result check and payment, which are typically time-consuming and laborious, thereby shortening the waiting time of patients at the hospitals and improving the overall experience.
- Save costs for insurance fund. Digital healthcare platforms can accumulate and store health data. Integrating data and AI technology can provide support for cost savings for medical expenses and insurance funds to potentially alleviate the expected deficit of the social media insurance.
- Weaken the information asymmetry. Information barriers often exist between patients and doctors, and diagnosis and treatment is often based on the doctors' knowledge and experience. Through the digital healthcare platforms, patients can seek experts' advice in different fields concurrently based on their own needs.

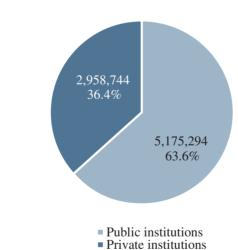
Digital healthcare platforms can effectively collect, store, transmit and integrate the information of patient's personal medical records, as well as health economic information from payers, and incorporates all such information into healthcare database, thereby optimizing the user experience of both patients and payers. Moreover, digital healthcare platforms can regularly handle daily issues of hospital management to improve administration efficiency. Digital healthcare platforms may help integrate patients, providers and payers to form a regional healthcare system at a municipal scale, namely a municipal-based healthcare system. The municipal-based healthcare system typically has the followings features:

- *From the patients' side.* Due to the improved public healthcare accessibility through digital healthcare platforms and services, patients could seek follow-up consultations of chronic diseases in the city they live in, thereby improving convenience and healthcare service experience.
- *From the providers' side.* The municipal-based healthcare system established based on city-level hospital clusters can alleviate the distribution imbalance of medical resources by sharing them with all hospitals in the area.
- *From the payers' side.* The payment from insurance is expected to be approved, processed and controlled at a municipal level through the digital healthcare platforms and services, which may potentially relieve the expected deficit of the social medical insurance.

The following diagrams set forth breakdowns of medical institutions into public and private sectors and a breakdown of patient visits by type of medical institutions in 2021:



Breakdown of Patient Visits at Hospitals and Primary Medical Institutions in China, 2021



Unit: Patient visits in thousands

Source: the Frost & Sullivan report

Note: Primary medical institutions include community healthcare centers, community healthcare stations, township clinics, and other clinics (such as Chinese medicine clinics, and general clinics, among other things). In particular, the community healthcare centers and township clinics mainly fall within the public sector, while other clinics and community healthcare stations mainly fall within the private sector.

Future Trends

The PRC digital medical services industry have demonstrated the following trends:

- *Further improvement in the healthcare service payment system.* Driven by favorable government policies, the integration of digital medical services with social medical insurance in various regions is expected to be accelerated. The publication of such favorable policies is expected to significantly improve the social medical insurance system in the future to cover more types of digital medical services.
- Increased prevalence of health-oriented digital medical service model and rapid expansion of digital chronic disease management model. In the future, the health-oriented digital medical service model is expected to extend to more regions and cover larger populations. Furthermore, the online and offline digital chronic disease management services are expected to develop rapidly in light of the aging population and enhanced health management awareness of the public.
- **Rapid development of healthcare services and specialty healthcare services.** Due to the increase of disposable income per capita and the enhancement of health awareness, the future healthcare services market is expected to further expand to meet the diversified healthcare needs. Customer demand is likely to expand from disease treatment to health management, which focuses on high-end or specialty healthcare services, such as assisted reproductive services and medical tourism.

Entry Barriers

New market entrants to the PRC digital medical services industry are confronted with a number of barriers, including those relating to:

- *First mover advantages.* In order to solve the data silo issue caused by discouraged sharing of information, digital healthcare platforms need to be joined by as many hospitals as possible to gain sufficient scale of healthcare data. As a result, well-developed platforms are able to occupy a large share of the digital medical services market and efficiently lower the operating costs of the platforms.
- *Extensive specialized departments.* Along with the continuous advancement of medical research, the specialized departments of hospitals subdivide, even spin off into separate specialized hospitals. As digital healthcare platforms provide personal healthcare solutions to patients with all sorts of injuries and illnesses, the therapeutic areas of such platforms need to be comprehensive, which is hard to achieve for new entrants.

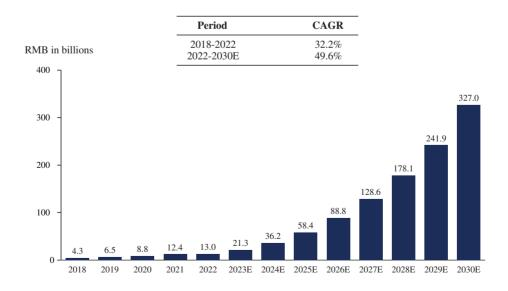
- *Grasping municipal-based access*. Due to the trend of establishing municipal-based healthcare systems, the municipal-based access by market players is becoming critical to their business development. New entrants to the market may experience difficulties in successfully accessing city-based healthcare systems through their platforms.
- **Data protection.** For digital healthcare platforms, huge amounts of data from patients and institutions are collected and stored. Such data are strictly confidential for not only the patients but also the whole nation. New entrants may not be able to achieve the capabilities to ensure the security of the healthcare data on their platforms within a short period of time as the existing market players.

DIGITAL CONSUMER HEALTHCARE PRODUCTS AND SERVICES INDUSTRY

Overview

Digital consumer healthcare products and services effectively integrate online and offline resources by providing non-public funded, non-therapeutic and market-oriented healthcare services including health check-ups, cosmetic medicine, and cancer screening and detection, among other things. Empowered by digital platform technologies, the digital consumer healthcare products and services market is expected to attract more potential consumers and experience sustainable growth.

The digital consumer healthcare products and service industry is the smallest component of digital healthcare services market in China, while it is expected to expand rapidly in the future with phenomenal potential. According to Frost & Sullivan, the size of the PRC digital consumer healthcare products and service industry reached RMB13.0 billion in 2022 and is expected to increase to RMB327.0 billion in 2030, at a CAGR of 49.6%. The following diagram sets forth the historical and forecast market size of the PRC digital consumer healthcare products and service industry from 2018 to 2030:



Source: the Frost & Sullivan report

Future Trends

The PRC digital consumer healthcare products and services industry has demonstrated the following trends:

- **Consolidation of consumer healthcare services.** Offline consumer healthcare services are typically specialized in a specific field, such as specialized health check-ups. The migration of such services to online is expected to accelerate the consolidation of these services by market players to capture the diversified demands from customers.
- Synergy with other segments in the digital healthcare services market. As a supplement to medical services, digital consumer healthcare products and services are expected to generate synergies with the other segments in the digital healthcare services market. Moreover, in light of the improving health awareness of residents, consumer healthcare services are expected to be integrated with other types of digital healthcare services in a more convenient manner.

Entry Barriers

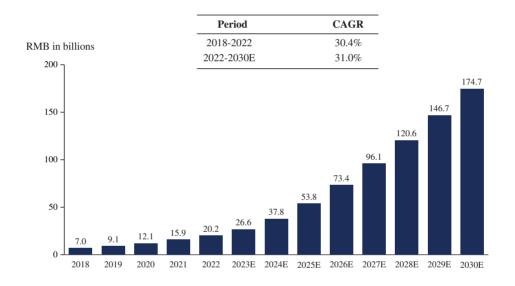
New market entrants to the PRC digital consumer healthcare products and services industry are confronted with a number of barriers, including those relating to:

- *Coverage of preventive care*. The ability to provide service coverage of preventive care is crucial to competing in the digital consumer healthcare products and services market. New market entrants may not be able to accumulate sufficient medical resources to provide such coverage.
- *Ability to establish a continuity of care*. Along with rising health awareness and an aging population, the needs for continuing health management grow significantly, and the ability of market players to address such needs is important to attract customers. New entrants may not have the required resources to acquire such ability.
- *Capability to target and maintain customers*. Existing market players may capitalize on the health profiles of customers generated in the course of their provision of digital consumer healthcare products and services to provide services that more accurately match with the respective customer's needs. However, new market entrants may not be able to achieve the capability within a short period of time.

DIGITAL HEALTH MANAGEMENT INDUSTRY

Overview

Digital health management via smart healthcare products and services refers to (i) healthcare products that are enabled by the Internet and Internet of Things technology, thereby making them digital, people-centric and visualized, and (ii) healthcare services provided based on health monitoring devices with emerging technologies such as Internet of Things, cloud computing and mobile Internet. Smart healthcare products and services can help build a person-centric healthcare management system, thereby enabling customers to effectively and conveniently manage health conditions. According to Frost & Sullivan, the size of the PRC digital health management industry reached RMB20.2 billion in 2022 and is expected to increase to RMB174.7 billion in 2030, at a CAGR of 31.0%. The following diagram sets forth the historical and forecast market size of the PRC digital health management industry from 2018 to 2030:



Source: the Frost & Sullivan report

Future Trends

The PRC digital health management industry has demonstrated the following trends:

• *Application in broader settings*. Driven by the diverse demand of customers for health monitoring and light healthcare services on a daily basis, customers expect smart health products and services to apply to more settings. This is expected to lead to the emergence of more types of smart health products with new functionalities and greater service utilization.

- *Increased connectivity of healthcare data*. Health data generated from smart healthcare products were historically siloed and unable to be automatically stored or integrated into the customers' medical records. In light of the growing customer needs to establish a continuous health profile to allow more precise medical decision-making, health management is expected to be connected to digital healthcare platforms.
- *Emphasis on the value of services*. The increasing use of smart healthcare products is expected to drive the flow of medical data to healthcare providers, and encourage them to provide more value-based personalized healthcare solutions to customers in the long term.

Entry Barriers

New market entrants to PRC digital health management industry are confronted with a number of barriers, including those relating to:

- *Strict supervision and rigorous regulation.* The safety and quality of healthcare products and services are vital as they concern the health of people, and has always been the top priority of supervision and regulation. New entrants may need to incur substantial compliance costs initially, which can be detrimental to their businesses.
- Scaled organization and standardized management. Existing market players are often established players in other health segments with cross-regional presence and may find it easier to create synergies with their digital health management business, which may not be the case for new entrants.
- *Endorsement of medical institutions.* Due to the requirement of precision in the healthcare industry, the quality of data output by many smart healthcare products may not be sufficient to be directly utilized by medical institutions. Accordingly, endorsement from medical institutions is crucial to the development of digital health management, which may be difficult for new market entrants to obtain.
- Data safety and privacy protection. As digital health management directly acts on the customers, providers of such products and services are required by laws and regulations to implement strict protection measures regarding the access to sensitive and confidential user information. New market entrants may incur substantial compliance costs to ensure data security as required.

SOURCES OF THE INDUSTRY INFORMATION

We engaged Frost & Sullivan, an independent market research consultant, to conduct an analysis of, and to prepare a report upon, the general health and wellness, healthcare services and digital healthcare services markets in China for use in this prospectus, which was commissioned by us for a fee of RMB1,080,000. Frost & Sullivan prepared its report based on data released by government institutions and non-government organizations and its primary research.

Forecasts and assumptions included in the Frost & Sullivan report are inherently uncertain because of events or combinations of events that cannot be reasonably foreseen, including, without limitation, the actions of government, individuals, third parties and competitors. Specific factors that could cause actual results to differ materially include, among other things, risks inherent in the general health and wellness, healthcare services and Internet healthcare industries in China, financing risks, labor risks, supply risks, regulatory risks and environmental concerns.

Except as otherwise noted, all of the data and forecasts contained in this section are derived from the Frost & Sullivan report. Our Directors confirm that after taking reasonable care, there is no material adverse change in the overall market information since the date of the Frost & Sullivan report and up to the date of this prospectus that would materially qualify, contradict or have an impact on such information.

REGULATIONS RELATING TO HEALTHCARE SERVICES

General Policies

According to the Guiding Opinions on Vigorously Advancing the "Internet Plus" Action (《國務院關於積極推進「互聯網+」行動的指導意見》) issued by the State Council on July 1, 2015, Internet enterprises are encouraged to cooperate with medical institutions in establishing online medical information platforms, strengthen the integration of regional healthcare service resources, and make full use of the Internet, big data and other means to improve the capability to prevent and control severe diseases and unexpected public health incidents.

Pursuant to the Opinions on Promoting the Development of "Internet Plus Health Care" 《國務院辦公廳關於促進"互聯網+醫療健康"發展的意見》issued by the General Office of the State Council on April 25, 2018, medical institutions are encouraged to apply the Internet and other information technologies to expand the space and content of medical services, and to develop an online-offline integrated medical service model covering stages before, during and after diagnosis. In addition, Internet hospital are permitted to develop on the basis of medical institutions. Medical institutions may adopt Internet hospital as the second name and, on the basis of physical hospitals, provide safe and customized medical services by applying Internet technology. Moreover, medical institutions are allowed to provide online follow-up diagnosis services to patients with some common diseases and chronic diseases. After reviewing documents of the medical records and profiles of patients, doctors are allowed to prescribe online for some common diseases and chronic diseases.

Pursuant to the Circular on Launching the Pilot Program of "Internet Plus Nursing Services" (《國家衛生健康委辦公廳關於開展"互聯網+護理服務"試點工作的通知》) promulgated by the General Office of NHC on January 22, 2019, provinces including Zhejiang are designated as pilot areas, and the local health administrations of which may designate physical medical institutions that have obtained the Practicing License for Medical Institutions and are capable of providing certain relevant services to provide "Internet Plus Nursing Services" in reliance of Internet information technology platform. The Circular on Further Launching the Pilot Program of "Internet Plus Nursing Services" (《國家衛生健康委辦公廳關於進一步推進"互聯網+護理服務"試點工作的通知》), promulgated by the General Office of NHC on December 8, 2020, extends the pilot period to December 2021.

Guiding Opinions on Actively Promoting the Payment with Medical Insurance for "Internet Plus" Medical Services (《國家醫療保障局關於積極推進"互聯網+"醫療服務醫保支 付工作的指導意見》), promulgated by National Healthcare Security Administration on October 24, 2020, aim to steadily expand the payment scope of medical insurance funds, on the basis of the regulated development of "Internet Plus" medical services and the improvement of medical insurance management and payment capacity. The processing of "Internet Plus" prescriptions for follow-up medical treatment is encouraged. On February 28, 2020, National Healthcare Security Administration and the NHC jointly issued the Guiding Opinions on Providing "Internet Plus" Medical Insurance Services during the Period of Prevention and Control of the COVID-19 Pandemic (《國家醫保局、國家衛生健康委關於推進新冠肺炎疫情 防控期間開展"互聯網+"醫保服務的指導意見》), pursuant to which eligible "Internet Plus" medical service charges may be included into the payment scope of medical insurance funds during the period of prevention and control of the COVID-19 Pandemic.

Pursuant to The 13th Five-year Plan for Health and Wellness (《「十三五」衛生與健康 規劃》) (the "Plan"), promulgated by the State Council on December 27, 2016, which aims to strengthen the informatization of healthcare and medical industry and fully implement "Internet Plus" medical and healthcare services for the benefit of the people. The Plan also encourages the establishment of regional online medical service platform and enhances the flow of high-quality healthcare resources to mid-west areas of the PRC as well as the rural areas. On July 17, 2018, the National Health Commission (the "NHC") and the National Administration of Traditional Chinese Medicine jointly promulgated three documents, including the Measures for the Administration of Internet Diagnosis and Treatment (Trial) (《互聯網診療管理辦法(試行)》), the Measures for the Administration of Telemedicine Services (Trial) (《遠程醫療服務管理規範(試行)》). Pursuant to the Measures for the Administration of Internet Hospital (Trial), "Internet hospital" include: (a) Internet hospital adopted as the second name of physical medical institutions, and (b) Internet hospital that are independently established on the basis of physical medical institutions.

Internet Hospital

According to the Measures for the Administration of Internet Hospital (Trial), to apply for establishing an Internet hospital, it is required to submit an application to the competent government authority which the physical medical institution that supports such Internet hospital registers with. Once the application is approved, if such Internet hospital is the second name of a physical medical institution, its original medical institution establishment approval letter will be added a legend indicating such second name; and if such Internet hospital is independently established on the basis of a physical medical institution, an approval for establishment of medical institution will be granted.

The health administrative department of the State Council and the competent departments of traditional Chinese medicine shall be responsible for the supervision and administration of the Internet hospital nationwide, and the local health administrative departments at all levels (including the competent departments of traditional Chinese medicine) shall be responsible for the supervision and management of Internet hospital within their respective jurisdictions. In addition, health administrative department at provincial level shall set up provincial Internet medical service supervision platform, which connects to platforms of Internet hospitals. Through such supervision platform, health administrative department at provincial level may supervise the Internet hospitals, jointly with the registration authorities, focusing on certain aspects including personnel, prescription, medical activities, protection of patient privacy and information security.

In terms of practicing rules on Internet hospital, the Measures for the Administration of Internet Hospital (Trial) provides that where a third-party institution jointly establishes an Internet hospital on the basis of a physical medical institution, it shall provide the physical medical institution with professional personnel including physicians and pharmacists, and information technology services. Such third-party institution and the physical medical institution shall specify rights and obligations between parties on areas including medical

services, information security, and privacy protection through agreements. Moreover, Internet hospital shall adopt information security protection measures for Level 3 information system in accordance with relevant information security laws and regulations, including completion of filings with local public security authorities. Doctors can provide follow-up diagnosis services through Internet hospital only for patients that have been diagnosed with certain common diseases or chronic diseases, unless the patients are in physical hospitals and the doctors in the physical hospital invites other doctors to provide diagnosis services through Internet hospital. The operation of Internet hospital shall also comply with Administrative Regulations on Medical Institutions (《醫療機構管理條例》) and Implementation Measures of the Administrative Regulations on Medical Institutions (《醫療機構管理條例》). Additionally, the Basic Standards for Internet Hospital (Trial) (《互聯網醫院基本標準(試行)》) as attached to the Measures for the Administration of Internet Hospital (Trial) sets forth specific requirements for diagnosis and treatment items, departments, personnel, buildings and device and equipment, and internal rules and systems of Internet hospital.

On February 8, 2022, the NHC and the State Administration of Traditional Chinese Medicine jointly published the Implementation Rules for Supervision of Internet Diagnosis and Treatment (Trial) (the "Implementation Rules") (《互聯網診療監管細則(試行)》), which aim to provide clearer regulatory guidance for Internet diagnosis and treatment under existing regulations including the Measures for the Administration of Internet Diagnosis and Treatment (Trial) (《互聯網診療管理辦法(試行)》) and the Measures for the Administration of Internet Hospital (Trial) (《互聯網醫院管理辦法(試行)》). The Implementation Rules specify requirements on supervision over aspects including medical institutions, medical practitioners, operations, quality and safety of Internet diagnosis and treatment services. For example, (i) provincial health administrations shall set up Internet medical service supervision platforms to supervise local medical institutions providing Internet diagnosis and treatment services, and such medical institutions shall upload certain information such as the Practice License for Medical Institution to the platform; and (ii) Internet hospital adopted as the second name of a physical medical institution shall be examined by local health administration concurrently with the examination of the physical medical institution, and Internet hospital that is independently established on the basis of physical medical institution shall be examined annually by local health administration. In addition, some requirements under the Implementation Rules are not applicable to us as we do not use AI technology to provide consultation services.

Pursuant to the Notice on Effectively Conducting the Internet Medical Service (《浙江省 衛生健康委辦公室關於做好互聯網醫療服務工作的通知》) promulgated by the General Office of Zhejiang Health Commission on January 11, 2019, the Internet hospital and the medical institution which is qualified for the online diagnosis may carry out Internet medical service through Zhejiang Internet hospital platform, a unified platform set up by Zhejiang Health Commission. Physical medical institution which establishes an online medical service platform on its own or through cooperation with a third-party institution, shall set up data interface with the Zhejiang Internet hospital platform.

On October 16, 2019, the Health Commission of Liaoning Province promulgated the Announcement on Matters Concerning Launching the Internet Medical Service Supervision Platform of Liaoning Province (《遼寧省互聯網醫療服務監管平台上線運行公告》) (the "Liaoning Announcement"), which details the requirements of data connection and information security of Internet hospital. Pursuant to the Liaoning Announcement, each Internet hospital in Liaoning shall connect to the provincial supervision platform on Internet medical service and ensure the accuracy and completeness of the healthcare service data uploading to the Provincial Supervision Platform. The Internet Hospital shall strictly comply with the relevant laws and regulations in the PRC on information security and confidentiality of medical data, and appropriately store patients' information, and shall not illegally trade or disclose patients' information.

Medical Institutions

According to the Administrative Regulations on Medical Institutions (Revised in 2016), hospitals, health centers, sanatoriums, out-patient departments, clinics, health clinics, health posts (rooms) and first aid stations are medical institutions. The health administrative departments of the local people's governments at or above the county level shall be responsible for the supervision and administration of the medical institutions within their respective administrative regions. The establishment of medical institutions by entities or individuals shall be subject to the examination and approval of the health administrative department of the local people's governments at or above the county level and obtain the approval for establishment of medical institutions. Furthermore, the practice of medical institutions shall complete the registration and obtain Practicing License for Medical Institution (醫療機構執業 許可證). Where the practicing is without authorization or obtaining the Practicing License for Medical Institution, the health administrative department of the people's government at or above the county level must cease its practicing activities and confiscate the illegal incomes, medicines and medical devices in accordance with the law, and it can be imposed fines less than RMB10,000 in light of the circumstances. Medical institutions must conduct medical diagnosis and treatment activities in accordance with registered and approved subjects and shall not employ non-medical technical personnel in medical and health technical work. The Practicing License for Medical Institution is subject to periodic examinations and verifications by registration authorities pursuant to the Administrative Measures for Verification of Medical Institutions (For Trial Implementation) (《醫療機構校驗管理辦法(試行)》).

License for Radiotherapy

According to Administrative Measures on the Radiotherapy (《放射診療管理規定》), which was promulgated by the MOH on January 24, 2006 and amended on January 19, 2016 by NHFPC, medical institutions engaged in the radio diagnosis and radiotherapy shall have conditions corresponding to the radiological diagnosis and treatment services. Prior to carrying out radiodiagnosis and radiotherapy, medical institutions shall submit relevant materials, including but not limited to the Practicing License for Medical Institution or the approval for establishment of medical institutions, the list of radiodiagnosis and radiotherapy equipment and apply for the License for Radiotherapy (放射診療許可證) issued by the competent public

health administrative authorities. Medical institutions shall be respectively equipped with the corresponding equipment in carrying out different kinds of radiodiagnosis and radiotherapy. After obtaining the License for Radiotherapy, medical institutions shall undertake registration of the relevant diagnosis and treatment items with health administrative and registration authorities, which issued the Practicing License for Medical Institution. The License for Radiotherapy and the Practicing License for Medical Institution shall be verified at the same time.

Radiation Safety License

According to Regulations on the Safety and Protection of Radioisotopes and Radiation emitting Devices (《放射性同位素與射線裝置安全和防護條例》), which was promulgated by the State Council on September 14, 2005 and last amended on March 2, 2019, and Measures for Administration of the Safety Licensing of Radioactive Isotopes and Radioactive Equipment (《放射性同位素與射線裝置安全許可管理辦法》), which was promulgated by the State Environment Protection Administration on January 18, 2006, last amended on January 4, 2021 by the Ministry of Environmental Protection and Ministry of Ecology and Environment respectively, any entity conducts activities of production, sale, and use of radioactive isotopes and radial equipment within the territory of PRC shall obtain the Radiation Safety Licenses (輻 射安全許可證).

Medical Insurance and Medical Liability Insurance for Urban Employees

According to the Interim Measures for the Administration of Medical Insurance Designated Medical Institutions and the Provision of Basic Medical Insurance for Urban Employees (《城鎮職工基本醫療保險定點醫療機構管理暫行辦法》), which was promulgated by the Ministry of Labor and Social Security on May 11, 1999, to provide medical services to urban employees with basic medical insurance, medical institutions shall obtain the license for qualifying as a designated medical institution. However, pursuant to the Decision of the State Council on Canceling the First Batch of 62 Items Subject to Administrative Examination and Approval of Local Governments Designated by the Central Government (《國務院關於第一批 取消62項中央指定地方實施行政審批事項的決定》), which was promulgated by the State Council on October 11, 2015 and the Guiding Opinions of the Ministry of Human Resources and Social Security on Improving the Management of Designated Medical Institutions and Pharmacies of Basic Medical Insurance through Agreements (《人力資源和社會保障部關於完 善基本醫療保險定點醫藥機構協議管理的指導意見》) promulgated on December 2, 2015, the license for qualifying as a designated medical institution to provide medical service to urban employees with basic medical insurance was cancelled. Agencies and the medical institutions should strictly comply with the stipulations in the service agreement and perform the agreement seriously. The defaulting party shall be held liable to the violations of the agreement.

Patient Diagnosis Service

According to the Measures for the Administration of Internet Diagnosis and Treatment (Trial), Internet diagnosis and treatment activities shall be provided by the medical institutions that have obtained a "Practicing License for Medical Institution", and the Internet-based diagnosis services provided by a medical institution shall be consistent with its diagnosis subjects. Physicians and nurses carrying out Internet diagnosis and treatment activities shall be able to be found in the national electronic registration system of physicians and nurses. A medical institution shall conduct electronic real-name verification for the medical staff members carrying out Internet diagnosis and treatment activities.

According to the Measures for the Administration of Internet Hospital (Trial), Internet hospital must inform the patients of the risks and obtain their consents. When a patient receives medical treatment in a physical medical institution and the physician receiving such patient invites other physicians to hold group consultation of physicians through the Internet hospital, the physicians attending the group consultation may issue diagnosis opinions and a prescription; and when a patient does not receive medical treatment in a physical medical institution, a physician may only provide subsequent visits for a patient of some common diseases and chronic diseases through the Internet hospital. Internet hospital may provide contract signing service for family doctors. When a patient's condition changes or there are other circumstances under which online diagnosis and treatment in a physical medical institution. Internet diagnosis and treatment activities shall not be carried out for any patient receiving initial diagnosis.

According to the Interim Provisions of Management of Physical Examination (《健康體 檢管理暫行規定》), which was promulgated by the MOH on August 5, 2009 and came into effect on September 1, 2009, the registration authority shall examine and assess the medical institutions, if the medical institution is eligible for conducting physical examination, permission shall be issued and registration shall be added to remarks column of the counterpart of the Practicing License for Medical Institution.

Medical Practitioners

On June 26, 1998, the Standing Committee of the National People's Congress (the "SCNPC") issued the Law on Licensed Medical Practitioners of the People's Republic of China (the "Licensed Medical Practitioners Law") (《中華人民共和國執業醫師法》), effective on May 1, 1999, and amended on August 27, 2009. According to the Licensed Medical Practitioners Law, when taking medical, preventive or healthcare measures and when signing relevant medical certificate, the licensed medical practitioners shall conduct diagnosis and investigation personally and fill out the medical files without delay as required. No medical practitioners may conceal, forge or destroy any medical files or the relevant data. The Licensed Medical Practitioners Law was repealed by the Law on Doctors of the PRC (中華人民共和國醫師法), which was issued by the SCNPC on 20 August 2021 and came into effective on 1 March 2022.

On November 5, 2014, the National Health and Family Planning Commission of PRC (the "NHFPC", currently known as the NHC), the National Development and Reform Commission (the "NDRC"), the Ministry of Human Resources and Social Security, the State Administration of Traditional Chinese Medicine, and the China Insurance Regulatory Commission (currently known as the National Administration of Financial Regulation), jointly issued Several Opinions on Promoting and Standardizing Multi-Place Practice of Physicians (《關於推進和規 範醫師多點執業的若干意見》), which puts forward to simplify the registration procedure of the multiple place practice and proposes the feasibility of exploring the "record management". According to Administrative Measures for the Registration of Medical Practitioners (《醫師執 業註冊管理辦法》), promulgated by the NHFPC on February 28, 2017, effective on April 1, 2017, medical practitioners shall obtain the Practice Certificate for Medical Practitioners (醫 師執業證書) to practice upon registration. Person who fails to obtain the Practice Certificate for Medical Practitioners shall not engage in medical treatment, prevention and healthcare activities. A medical practitioner who practices for multiple institutions at the same place of practice shall determine one institution as the main practicing institution where he or she practices, and apply for registration to the administrative department of health and family planning approving the practice of such institution; and, for other institutions where the medical practitioner is to practice, respectively apply for recordation to the administrative health and family planning authority approving the practice of such institution, indicating the names of the institutions where he or she is to practice. If a medical practitioner practices in an additional institution not at the registered place of practice, he or she shall apply for registering such addition to the administrative health and family planning authority approving the practice of such institution.

According to Administrative Measures for the Nurse Practice Registration (《護士執業註 冊管理辦法》), nurses may undertake nursing work at the registered place of practice after obtaining the Practice Certificate for Nurses upon practice registration. Furthermore, pursuant to Implementing Measures of Zhejiang Province for the Regional Registration of Nurses (《浙 江省護士區域註冊實施辦法》), when a nurse practices in any medical institution within the administrative region of Zhejiang Province, the practice registration is valid in the whole province, and the nurse may practice in several medical institutions within the administrative region of Zhejiang Province upon filing with government authorities.

Prescription Management

For the purpose of regulating the administration of prescriptions, the Measures for the Administration of Prescriptions (《處方管理辦法》) (the "Measures") was released by the MOH on February 14, 2007 and as effective from May 1, 2007. Under the Measures, a certified medical practitioner shall obtain the corresponding prescription right at the registered practice place and the certified medical practitioner shall issue prescriptions according to the requirements of medical treatment, disease prevention, healthcare, and subject to the treatment standards and drug instructions.

REGULATIONS RELATING TO INTERNET PHARMACEUTICAL TRANSACTION SERVICES

According to Interim Provisions on the Examination and Approval of Internet Pharmaceutical Transaction Services (《互聯網藥品交易服務審批暫行規定》), promulgated by the China Food and Drug Administration (the "CFDA", now known as National Medical Productions Administration, or the "NMPA") on September 29, 2005 and effective since December 1, 2005, the enterprises engaging in the internet pharmaceutical transaction service shall be subject to examination and acceptance, and obtain the Qualification Certificate for Providing Internet Pharmaceutical Transaction Services (互聯網藥品交易服務機構資格證書). The CFDA is in charge of examination and approval of the services provided for Internet pharmaceutical transactions among drug manufacture enterprises, drug distribution enterprises and medical institutions, and the drug administrative departments at provincial level shall conduct the examination and approval of the Internet pharmaceutical transaction services provided by drug manufacture enterprises and drug wholesales enterprises to third-party enterprises through their own websites, as well as by enterprises to individual consumers. After obtaining the Qualification Certificate for Providing Internet Pharmaceutical Transaction Services, the applicant shall obtain the permit for operation of telecommunications services as required by the Administrative Measures on Internet Information Services (《互聯網信息服務 管理辦法》) (the "Internet Measures"), or file with competent authorities. According to the Decision on the Cancelation of the Third Batch of Items Subject to Administrative Permission by Local Governments Designated by the Central Government (《國務院關於第三批取消中央 指定地方實施行政許可事項的決定》), promulgated by the State Council on January 12, 2017, except for the examination and approval of third-party platform, all the examination and approval of Internet pharmaceutical transaction service enterprises conducted by drug administrative departments at provincial level have been cancelled. According to the Decision on the Cancellation of Various Items Subject to Administrative Permission (《國務院關於取消 一批行政許可事項的決定》) by the State Council, on September 22, 2017, the CFDA no longer accepts applications for examination and approval of Internet pharmaceutical transaction service enterprises engaging the business as the third party platform.

In August 2019, the SCNPC promulgated the new Drug Administration Law of the PRC (《中華人民共和國藥品管理法》), which, among others, provides that online pharmaceutical transaction platform providers shall file with the drug administration of the people's government of the province, autonomous region or municipality directly under the Central Government where it is located, in accordance with the regulations issued by NMPA. The Regulations for the Implementation of the Drug Administration Law (《藥品管理法實施條例》), promulgated by the State Council in August 2002, last amended in March 2019, provides that, among others, the administrative measures for Internet pharmaceutical transaction services shall be formulated by the NMPA together with other relevant departments under the State Council.

In August 2022, NMPA published the Measures for the Supervision and Administration of Online Pharmaceutical Transactions (《藥品網絡銷售監督管理辦法》) which provide explicit guidance for online pharmaceutical transaction platform providers like us.

REGULATIONS RELATING TO ONLINE PHARMACEUTICAL INFORMATION SERVICES

According to the Measures Regarding the Administration of Pharmaceutical Information Service over the Internet (《互聯網藥品信息服務管理辦法》), promulgated by State Food and Drug Administration (the "SFDA", currently known as the NMPA) on July 8, 2004 and amended on November 17, 2017, the Internet pharmaceutical information service refers to the activities of providing pharmaceutical information (including information of medical devices) to users through the Internet, and where any website intends to provide Internet pharmaceutical information services, it shall, prior to applying for an operation permit from or filing with the competent telecom authorities, file an application with the provincial drug administration for a Qualification Certificate for Providing Internet Pharmaceutical Information Services. Pursuant to the Measures Regarding the Administration of Pharmaceutical Information Service over the Internet, the Internet pharmaceutical information services are classified into two categories, namely, for-profit services and non-for-profit services. For-profit service refers to activities which provide online users with paid pharmaceutical information and other services, while non-for-profit service refers to activities which provide online users with public and shared pharmaceutical information and other services free of charge. The information relating to pharmaceuticals shall be accurate and scientific in nature, and their provision shall comply with the relevant laws and regulations. No product information of stupefacient, psychotropic drugs, medicinal toxic drugs, radiopharmaceutical, detoxification drugs and pharmaceutics made by medical institutions shall be distributed on the website. In addition, advertisements relating to pharmaceuticals (including medical devices) shall be approved by the NMPA or its competent branches, and such advertisements shall specify the approval document number.

REGULATIONS RELATING TO MEDICAL DEVICES

Production and Operation of Medical Devices

In the PRC, medical devices are classified into three different categories, Class I, Class II and Class III, based on the invasiveness of and risks associated with each medical device. Pursuant to the Regulations on Supervision and Administration of Medical Devices (《醫療器 械監督管理條例》) (the "Medical Devices Regulation") promulgated by the State Council on January 4, 2000, last amended on February 9, 2021, which came into effect on June 1, 2021, Class I medical devices are required to be filed with government authorities, while Class II and Class III devices are required to complete registration procedures. The revised Medical Devices Regulation further classifies the producer and operator of Class II and Class III medical devices as the Registrant Entity, while the producer and operator of Class I medical devices as the Recordation Entity.

To engage in production of Class I medical devices, manufacturers shall file the production with the local branches of NMPA. To engage in production of Class II or III medical devices, manufacturers shall apply for the Medical Device Production License (醫療器械生產 許可證) to the NMPA or its local branches. To engage in the operation of Class II medical devices, an operating enterprise shall make a record-filing with the competent local NMPA. To engage in the operation of Class III medical devices, an operating enterprise shall make a record-filing with the competent local NMPA. To engage in the operation of Class III medical devices, an operating enterprise shall apply for the Medical Device Operation License (醫療器械經營許可證).

In the event that a business operator distributes Class III medical devices without a Medical Device Operation License or distributes Class II or Class III medical devices that are not registered with the NMPA or its local branches, or a manufacturer produces Class II or Class III medical devices without a Medical Device Production License or produces Class II or Class III medical devices that are not registered with the NMPA or its local branches, the competent drug administration may impose fines, confiscate illegal proceeds, such illegally produced or operated medical devices, and tools, equipment and other materials that are used for the illegal production or operation, and, in serious circumstances, the business operation of such operator will be suspended, and the Medical Device Operation License may be revoked, and any new application for a medical device permit filed by the relevant liable person or the business operator will not be accepted within ten years.

The Measures on the Supervision and Administration of the Business Operations of Medical Devices (《醫療器械經營監督管理辦法》) (the "Measures on Medical Devices"), which was promulgated by CFDA on July 30, 2014 and last amended on March 10, 2022, applies to any business activities of medical devices conducted within the territory of the PRC as well as the supervision and administration thereof. Pursuant to the Measures on Medical Devices, CFDA shall be responsible for the supervision and administration of nationwide business operations concerning medical devices.

Online Sales of Medical Devices

On December 20, 2017, the CFDA promulgated the Administration and Supervision Measures of Online Sales of Medical Devices (《醫療器械網絡銷售監督管理辦法》) (the "Online Medical Devices Sales Measures"), which became effective on March 1, 2018. According to the Online Medical Devices Sales Measures, enterprises engaged in online sales of medical devices must be medical device manufacture and operation enterprises with medical devices production licenses or operation licenses or have been filed for record in accordance with laws and regulations, unless such licenses or record-filing is not required by laws and regulations. Pursuant to the Online Medical Devices Sales Measures, enterprises engaged in online sales of medical devices through its own website, and third-party platforms providing online medical devices transaction services shall both obtain the Qualification Certificate for Internet Pharmaceutical Information Services. Either enterprises engaging in online sales of medical devices or enterprises as third-party platforms providing medical devices online transaction services shall take technical measures to ensure the data and materials of medical devices sales online are authentic, completed and retrospective, for example, the records of sales information of medical devices shall be kept for two years after the valid period of the medical devices, and for no less than five years in case of no valid period, or be kept permanently if such medical devices are implanted medical devices. For the enterprises engaged in online sales of medical devices, such enterprises shall display its medical device production and operation license or record-filing certificate on visible place on its homepage, and the information of the medical devices published on the website shall be consistent with the related contents registered or filed for record; in addition, the business scope of such enterprise shall not exceed the scope of its production and operation license or the scope filed for record. For the enterprises as third-party platform providing medical devices online transaction services, such enterprises shall be filed for record with the local provincial drug administration, and shall verify the materials submitted by any enterprise applying for entering the platform.

Deployment and Use of Large-scale Medical Equipment

According to the Administrative Measures on the Deployment and Use of Large-scale (《大型醫用設備配置與使用管理辦法(試行)》) Medical Equipment (Trial) iointly promulgated by the NHC and NMPA on May 22, 2018, the large-scale medical equipment are administered pursuant to the catalogue promulgated by the NHC. Large-scale Medical Equipment are divided into Category A and Category B in the catalog. The large-scale medical equipment of Category A shall be allocated and managed by the NHC and issued with License for Deployment of Large-scale Medical Equipment, while the large-scale medical equipment of Category B shall be allocated and managed by provincial health administrative departments and issued with License for Deployment of Large-scale Medical Equipment. The NHC and provincial health administrative departments shall respectively formulate the implementing rules for the allocation licensing management of Category A and Category B large-scale medical equipment.

REGULATIONS ON ENVIRONMENTAL PROTECTION RELATED TO MEDICAL INSTITUTIONS

Environmental Protection Law of the PRC and Environmental Impact Assessment Law of the PRC

Pursuant to the Environmental Protection Law of the PRC (《中華人民共和國環境保護 法》) promulgated by the SCNPC on December 26, 1989, amended on April 24, 2014, the waste discharge licensing system has been implemented in the PRC and entities that discharge medical sewage to water bodies directly or indirectly shall obtain a waste discharge license. Furthermore, installations for the prevention and control of pollution at a construction project must be designed, built and commissioned together with the principal part of the project. Pollutant-discharging enterprises, public institutions and other manufacturers and operators shall adopt measures to prevent and treat waste gas, wastewater, waste residue, medical waste, radioactive substances and other pollution and hazards caused by environmental pollution generated in manufacturing, construction or other activities.

Pursuant to the Environmental Impact Assessment Law of the PRC (《中華人民共和國環 境影響評價法》) promulgated by the SCNPC on October 28, 2002, last amended on December 29, 2018, the State implements administration by classification on the environmental impact of construction projects according to the level of impact on the environment. The construction entity shall prepare an environmental impact report, or an environmental impact form or complete an environmental impact registration form (the "Environmental Impact Assessment Documents") for reporting and filing purpose. If the Environmental Impact Assessment Documents of a construction project have not been reviewed by the approving authority in accordance with the law or have not been granted approval after the review, the construction entity is prohibited from commencing construction works.

Regulations on the Management of Medical Waste and the Implementation Measures of the Management of Medical Waste

According to the Regulations on the Management of Medical Waste (《醫療廢物管理條例》), which was promulgated by the State Council on June 16, 2003 and amended on January 8, 2011, and the Implementation Measures of the Management of Medical Waste (《醫療衛生 機構醫療廢物管理辦法》), which was promulgated by the MOH on October 15, 2003 and came into effect on the same day, medical or health institution shall register medical wastes, manage medical wastes under classification and undertake management of duplicate forms for transfer of hazardous waste in accordance with the Catalogue of Classified Medical Wastes (《醫療廢物分類目錄》), and deliver medical wastes to an entity for centralized disposal of medical wastes and licensed by a relevant environment protection administrative department for dispose. Sewage generated by any health institution and excretion of its patients or suspected patients of infectious diseases shall be sterilized in strict accordance with the relevant provisions, and shall not be discharged into sewage disposal systems until the discharging standards are met.

REGULATIONS RELATING TO INTERNET SECURITY

Internet information in China is regulated and restricted from a national security standpoint.

The SCNPC, has enacted the Decisions on Maintaining Internet Security (《關於維護互 聯網安全的決定》) on December 28, 2000, amended on August 27, 2009, which may subject violators to criminal punishment in China for any effort to: (i) gain improper entry into a computer or system of strategic importance; (ii) disseminate politically disruptive information; (iii) leak state secrets; (iv) spread false commercial information; or (v) infringe intellectual property rights. The Ministry of Public Security of the PRC has promulgated the Administration Measures on the Security Protection of Computer Information Network with International Connections (《計算機信息網絡國際聯網安全保護管理辦法》) on December 16, 1997 and the State Council of the PRC has amended it on January 8, 2011 to prohibit use of the Internet in ways which, among other things, result in a leakage of state secrets or infringement of the legitimate rights and interests of the state, the society, the community or the citizens. If an Internet information service provider violates these measures, the Ministry of Public Security and the local security bureaus may, when necessary, suggest the issuing or approving government agency to revoke its operating license and shut down its websites.

On November 7, 2016, the SCNPC promulgated the Cyber Security Law of the PRC, or the Cyber Security Law (《網絡安全法》), which became effective on June 1, 2017. The Cyber Security Law requires network operators to comply with laws and regulations and fulfill their obligations to safeguard security of the network when conducting business and providing services. The Cyber Security Law further requires network operators to take all necessary measures in accordance with applicable laws, regulations and compulsory national requirements to safeguard the safe and stable operation of the networks, respond to cyber security incidents effectively, prevent illegal and criminal activities, and maintain the integrity,

confidentiality and usability of network data. On September 14, 2022, the CAC published the Decision of Amending PRC Cybersecurity Law (Draft for Comments) (關於修改《中華人民共 和國網絡安全法》的決定(徵求意見稿)) (the "Draft Amendment to PRC Cybersecurity Law"), which, among other things, aggravated legal liabilities for violations of cybersecurity obligations and critical information infrastructure operators' obligations. The Draft Amendment to PRC Cybersecurity Law was released for public comment only, and its respective provisions and anticipated adoption or effective date may be subject to change with substantial uncertainty. On June 22, 2007, the Ministry of Public Security, the National Administration of State Secrets Protection, the State Cipher Code Administration and the Information Office of the State Council (repealed) promulgated the Administrative Measures for the Graded Protection of Information Security (信息安全等級保護管理辦法) (the "Measures for the Graded Protection"), effective from June 22, 2007, pursuant to which, graded protection of the state information security shall follow the principle of "independent grading and independent protection". The entities operating the information systems shall determine the security protection grade of the information system pursuant to the Measures for the Graded Protection and the Guidelines for Grading of Classified Protection of Cyber Security (網絡安全等級保護定級指南) (the "Guidelines for Grading"), and report the grade to the relevant department for examination and approval. For an information system determined to be Grade II or above, its operator shall make the record filing with relevant public security departments. Pursuant to the Guidelines for Grading, the grading of the classified protection of the information systems are determined based on two elements, namely what can be affected and how serious the consequences would be, if the information systems are damaged. The Guidelines for Grading stipulate the procedures of the grading and specify the methods to grade the information system, including how to determine what can be affected and the degree of impact. In consistent with the provisions set out in the Guidelines for Grading, the Measures for the Graded Protection stipulate that the security protection grade of an information system may be classified into the following five grades: (i) the Grade I information system, the destruction of which will cause damage to the legitimate rights and interests of citizens, legal persons and other organizations, but will cause no damage to national security, social order or public interests; (ii) the Grade II information system, the destruction of which will cause material damage to the legitimate rights and interests of citizens, legal persons and other organizations or cause damage to social order and public interests, but will not cause damage to national security; (iii) the Grade III information system, the destruction of which will cause material damage to social order and public interests or will cause damage to national security; (iv) the Grade IV information system, the destruction of which will cause particularly material damage to social order and public interests or will cause material damage to national security; and (v) the Grade V information system, the destruction of which will cause particularly material damage to national security. The entities operating information systems shall protect information systems pursuant to the Measures for the Graded Protection and the relevant technical standards and the state departments in charge of the supervision and administration of information security shall supervise and administer the graded protection work conducted by such entities. After the security protection grade of an information system is determined, its operator shall, in accordance with the norms for the administration of the graded protection of state information security and the relevant technical standards, use information technology products that conform to the relevant state provisions and satisfy the requirements on the

protection grade for the security construction or reconstruction of the information system. In the process of constructing an information system, its operator shall synchronously construct the information security facilities that satisfy the requirements of the protection grade of the information system pursuant to certain technical standards. The entities operating an information system shall also formulate a security management system satisfying the requirements of the protection grade of the information system. After the information system is completed, the operators shall choose an assessment agency to conduct assessment on the security grade status of the information system on a regular basis and also shall conduct self-inspections on the security status of the information system and the implementation of the security protection system and relevant measures on a regular basis.

On November 14, 2021, the CAC publicly solicited comments on the Draft CAC Regulations on Internet Data Security. The Draft CAC Regulations on Internet Data Security covers a wide range of Internet data security issues, including the supervision and management of data security in the PRC, and applies to the situations using networks to carry out data processing activities. It sets out general guidelines covering subjects including protection of personal information, security of important data, security management of cross-border data transfer, obligations of internet platform operators, supervision and management, and legal liabilities of Internet data security. In particular, it requires a data processor to apply to the CAC for cybersecurity review if its listing in Hong Kong affects or may affect national security. As of the date of this prospectus, the Draft CAC Regulations on Internet Data Security had not come into effect and the public comment period of the Draft CAC Regulations on Internet Data Security ended on December 13, 2021.

On December 28, 2021, the CAC announced the Cybersecurity Review Measures, effective from February 15, 2022. Pursuant to the Cybersecurity Review Measures, besides the procurement of network products and services by critical information infrastructure operators, any data processing activities by network platform operators that affects or may affect national security shall be subject to the cybersecurity review as well. In accordance with the Cybersecurity Review Measures, operators mastering personal information of more than one million users must apply to the Cybersecurity Review Office for cybersecurity review when listing abroad (國外上市).

Our PRC Legal Advisor, after reviewing relevant materials provided by us and based on our confirmation on certain facts relating to our operation, is of the view that as of the Latest Practicable Date, the measures taken by us in terms of Internet security, data security and personal information protection are not in violation of the Draft CAC Regulations on Internet Data Security in all material aspects, assuming such regulation is implemented in its current form. Therefore, our Directors do not foresee any material impediment to comply with the Draft CAC Regulations on Internet Data Security in all material aspects, assuming such regulation is implemented in its current form.

On February 7, 2022, our PRC Legal Advisor made a telephone consultation with the China Cybersecurity Review Technology and Certification Center, which is delegated by the CAC to accept applications for cybersecurity review. During the consultation, our PRC Legal Advisor informed the staff regarding our proposed listing plan and the staff confirmed that currently we need not to apply for the cybersecurity review. As of the Latest Practicable Date, we had not received any notice from competent government authorities indicating that we had been or might be identified as critical information infrastructure operators, which is one of the conditions that may lead to the active application for cybersecurity review pursuant to the Cybersecurity Review Measures; in addition, we had not received any notice from competent government authorities requiring us to actively apply for the cybersecurity review, nor had us been fined, investigated or imposed any other regulatory measures due to failure to actively make such application. Further, our PRC Legal Advisor did not identify those factors expressly set out in Article 10 of the Cybersecurity Review Measures in our business operation in the PRC or would likely to be triggered by the Listing, after its due diligence conducted on our Internet security, data security and personal information protection, as of the Latest Practicable Date. Based on the foregoing, our PRC Legal Advisor is of the view that as of the Latest Practicable Date, pursuant to the current effective PRC laws and regulations, the Listing and our current business operations in the PRC do not trigger active application for cybersecurity review as expressly required in the Cybersecurity Review Measures, however, substantial risks still exist with respect to the evolving regulatory regime. See "Risk Factors – Risks Relating to Our Business and Industry – The improper use, disclosure or storage of data over our cloud hospital platforms could harm our reputation as well as have a material adverse effect on our business, financial condition, results of operations and prospects." Based on the foregoing, our Directors not foresee the Draft CAC Regulations on Internet Data Security and Cybersecurity Review Measures would have a material adverse impact on our business operations or the Listing, assuming Draft CAC Regulations on Internet Data Security is implemented in its current form.

In response to the regulatory requirements, we have implemented comprehensive measures to ensure continuous regulatory compliance and we will continue to pay close attention to the legislations and regulatory developments in data security and comply with the latest regulatory requirements. There had been no material incident of data or personal information leakage, infringement of data protection and privacy laws and regulations or investigation or other legal proceeding against us that will materially and adversely affect our business operations.

REGULATIONS RELATING TO PERSONAL INFORMATION OR DATA PROTECTION

In December 2011, the Ministry of Industry and Information Technology (the "MIIT") issued Several Provisions on Regulating the Market Order of Internet Information Services (《規範互聯網信息服務市場秩序若干規定》), which provides that an Internet information service provider may not collect any user's personal information or provide any such information to third parties without such user's consent. Pursuant to the Several Provisions on Regulating the Market Order of Internet Information services, Internet information service

providers are required to, among others, (i) expressly inform the users of the method, content and purpose of the collection and processing of such users' personal information and may only collect such information necessary for the provision of its services; and (ii) properly maintain the users' personal information, and in case of any leak or possible leak of a user's personal information, online lending service providers must take immediate remedial measures and, in severe circumstances, make an immediate report to the telecommunications regulatory authority.

Pursuant to the Decision on Strengthening the Protection of Online Information (《關於 加強網絡信息保護的決定》), issued by the SCNPC in December 2012, and the Order for the Protection of Telecommunication and Internet User Personal Information (《電信和互聯網用 戶個人信息保護規定》), issued by the MIIT in July 2013, any collection and use of any user personal information must be subject to the consent of the user, and abide to the applicable law, rationality and necessity of the business and fall within the specified purposes, methods and scopes in the applicable laws.

In addition, pursuant to Cyber Security Law of the PRC, the "personal information" refers to all kinds of information recorded by electronic or otherwise that can be used to independently identify or be combined with other information to identify individuals' personal information including but not limited to: individuals' names, dates of birth, ID numbers, biologically identified personal information, addresses and telephone numbers, etc. The Cyber Security Law also provides that: (i) to collect and use personal information, network operators shall follow the principles of legitimacy, rightfulness and necessity, disclose rules of data collection and use, clearly express the purposes, means and scope of collecting and using the information, and obtain the consent of the persons whose data is gathered; (ii) network operators shall neither gather personal information unrelated to the services they provide, nor gather or use personal information in violation of the provisions of laws and administrative regulations or the scopes of consent given by the persons whose data is gathered; and shall dispose of personal information they have saved in accordance with the provisions of laws and administrative regulations and agreements reached with users; (iii) network operators shall not divulge, tamper with or damage the personal information they have collected, and shall not provide the personal information to others without the consent of the persons whose data is collected. However, if the information has been processed and cannot be recovered and thus it is impossible to match such information with specific persons, such circumstance is an exception. Furthermore, under the Cyber Security Law, network operators of key information infrastructure shall store the personal information and important data collected and produced during their operations in the PRC, within the territory of the PRC. On August 22, 2019, the Cyberspace Administration of China (the "CAC") issued the Provisions on the Cyber Protection of Children's Personal Information (《兒童個人信息網絡保護規定》), which became effective on October 1, 2019 and apply to the collection, storage, use, transfer and disclosure of the personal information of the minors under the age of 14, or the Children, via the Internet. On March 6, 2020, the PRC Standardization Administration promulgated the Information Security Technology – Personal Information Security Guidelines (信息安全技 衚 個人信息安全規範) (the "Personal Information Security Guidelines"), which became effective on October 1, 2020 and replaced the former Personal Information Security Guidelines

promulgated in 2017. The Personal Information Security Guidelines are not laws but voluntary national standards widely cited by regulatory authorities as reference in their enforcement activities. Pursuant to the Personal Information Security Guidelines, after collecting the personal information, the controller of the personal information shall immediately conduct the data de-identification, implement the technical and administrative measures to store separately the de-identified data and the data which may be used to recover the identity of the persons.

Pursuant to the Ninth Amendment to the Criminal Law (《刑法修正案(九)》), issued by the SCNPC in August 2015, which became effective in November 2015, any Internet service provider that fails to fulfill its obligations related to Internet information security administration as required under applicable laws and refuses to rectify upon orders shall be subject to criminal penalty. In addition, Interpretations of the Supreme People's Court and the Supreme People's Procuratorate on Several Issues Concerning the Application of Law in the Handling of Criminal Cases Involving Infringement of Personal Information (《最高人民法 院、最高人民檢察院關於辦理侵犯公民個人信息刑事案件適用法律若干問題的解釋》), issued on May 8, 2017 and effective as of June 1, 2017, clarified certain standards for the conviction and sentencing of the criminals in relation to personal information infringement. In addition, on May 28, 2020, the National People's Congress adopted the Civil Code of the PRC (《中華 人民共和國民法典》) (the "Civil Code"), which came into effect on January 1, 2021. Pursuant to the Civil Code, the personal information of a natural person shall be protected by the law. Any organization or individual shall legally obtain such personal information of others when necessary and ensure the safety of such information, and shall not illegally collect, use, process or transmit personal information of others, or illegally purchase or sell, provide or make public personal information of others.

Pursuant to the Regulations for Medical Institutions on Medical Records Management (《醫療機構病歷管理規定》) released on November 20, 2013, and effective from January 1, 2014, the medical institutions and medical practitioners shall strictly protect the privacy information of patients, and any leakage of patients' medical records for non-medical, non-teaching or non-research purposes is prohibited. The NHFPC released the Measures for Administration of Population Health Information (Trial) (《人口健康信息管理辦法(試行)》) on May 5, 2014, which refers the medical health service information as the population healthcare information, and emphasizes that such information cannot be stored in offshore servers, and the responsible institutions shall not host or lease offshore servers. Pursuant to the Management Measures of Standards, Safety and Service of National Health and Medical Big Data (Trial) (《國家健康醫療大數據標準、安全和服務管理辦法(試行)》), promulgated by the NHC on July 12, 2018, the medical institutions should establish relevant safety management systems, operation instructions and technical specifications to safeguard the safety of healthcare big data generated in the process of health management service or prevention and cure service of diseases. And it also stipulates that such healthcare big data should be stored in onshore servers and shall not be provided overseas without safety assessment.

On June 21, 2016, the General Office of the State Council promulgated the Guiding Opinions on Promoting and Regulating the Application and Development of Healthcare Big Data (關於促進和規範健康醫療大數據應用發展的指導意見), which stipulates that the big data on health and medical treatment is a significant fundamental strategic resource and the State is to promote the sharing and disclosure of big data resources on health and medical treatment, encourage medical and health institutions to promote the collection and storage of big data on health and medical treatment, enhance application support and technical support for operation and maintenance, unblock the data resource sharing channels, accelerate the construction and perfection of an underlying database focusing on electronic health records, electronic medical records, and electronic prescriptions of residents, deepen the application of big data on health and medical treatment in all respects, and a mechanism for sharing healthcare big data among various governmental authorities, including health authorities, shall be established. The Data Security Law promulgated by the SCNPC on June 10, 2021 stipulates the measures to support and promote data security and development, to establish and optimise the national data security management system, and to clarify organisations' and individuals' responsibilities in data security. The Data Security Law established a tiered data protection system in terms of their importance to economic development as well as the potential damages to national security, public interests and the legitimate rights of individuals and entities by any illegal data activities. Data categorised as "important data", which was not defined under the Data Security Law but will be determined by local regulators in a form of "important data catalogue", shall be treated with higher level of protection. While it focuses largely on data protection from a national security and sovereignty perspective, and provides mostly generic provisions without specific operational rules and implementing mechanisms, the Data Security Law does require processors of important data to appoint a "data security officer" and a "management department" to take charge of the data security responsibilities. In addition, processors of important data are required to periodically evaluate the risk of its data activities and send risk assessment report to relevant supervising authorities. The Data Security Law became effective from September 1, 2021. "Important data catalogues" are yet to be issued by local regulators.

The Personal Data Protection Law of the PRC (中華人民共和國個人信息保護法) (the "The Personal Data Protection Law"), released by the NPC in August 2021 and effective from November 1, 2021, stipulates the scope of personal information and establishes rules for processing personal information onshore and offshore. The Personal Data Protection Law proposes a slew of specific personal information protection requirements, including but not limited to more specific inform and consent requirements in various contexts, strengthened and classified obligations of personal information processors, and more limitations and rules on process of personal information.

Accompanied with the promulgation of series of laws and regulations related to Internet security and data protection, administrations including MIIT and CAC imposed measures on batches of Apps for their encroach on the rights and interests of users in violation of applicable laws and regulations in recent years, and with higher frequency in 2020 and 2021. These measures including order of rectification and order for temporary removal from App stores. Illegal collection of personal information, forced, frequent and excessive access by Apps and illegal use of personal information are the top reasons for rectification and suspension of Apps.

Our PRC legal advisor is of the view that these administrative measures indicate a trend of stricter supervision and administration on Internet and data security compliance from government agencies, which may impose higher level of compliance requirement on Internet and data security of the Group, on the one hand, and implement the newly promulgated laws and regulations under the regime of Cyber Security Law and Data Security Law and to some extent, provide a clearer guidance to the Group for continued compliance with legal requirements on Internet and data security, on the other hand.

REGULATIONS RELATING TO FOREIGN INVESTMENT

Foreign Investment Law and its Implementation Rules

Investment activities in the PRC by foreign investors are principally governed by the Catalog of Industries for Encouraging Foreign Investment (鼓勵外商投資產業目錄) (the "Encouraging Catalog"), and the Special Management Measures (Negative List) for the Access of Foreign Investment (《外商投資准入特別管理措施(負面清單)》) (the "Negative List"), which were promulgated and are amended from time to time by the Ministry of Commerce of the PRC (the "MOFCOM") and NDRC. The Encouraging Catalog and the Negative List lay out the basic framework for foreign investment in the PRC, classifying businesses into three categories with regard to foreign investment: "encouraged", "restricted" and "prohibited". Industries not listed in the Encouraging Catalog and the Negative List are generally deemed as falling into a fourth category "permitted". The NDRC and MOFCOM promulgated the Catalog of Industries for Encouraging Foreign Investment (2022 Version) (《鼓勵外商投資產業目錄 (2022年版)》) (the "2022 Encouraging Catalog"), on October 26, 2022 with effect from January 1, 2023, and the Special Management Measures (Negative List) for the Access of Foreign Investment (2021 Version) (《外商投資准入特別管理措施(負面清單)(2021年版)》) (the "2021 Negative List"), on December 27, 2021, to replace the previous encouraging catalog and negative list thereunder.

Pursuant to the 2021 Negative List, a domestic enterprise engaged in activities in any field prohibited from foreign investment under the 2021 Negative List shall be subject to review and approval by the relevant competent authorities for overseas listing and trading of shares, and any overseas investor in the enterprise shall not participate in the operation and management of the enterprise, and the equity ratio of overseas investors in the enterprise shall be governed mutatis mutandis by the relevant regulations on the management of domestic securities investments made by overseas investors.

On March 15, 2019, the NPC promulgated the Foreign Investment Law (《外商投資法》) (the "FIL"), which came into effect on January 1, 2020 and replaced the trio of laws regulating foreign investment in the PRC, namely, the PRC Equity Joint Venture Law (《中華人民共和 國中外合資經營企業法》), the Wholly Foreign-Owned Enterprise Law (《中華人民共和國外 資企業法》) and the PRC Cooperative Joint Venture Law (《中華人民共和國中外合作經營企 業法》). The FIL, by means of legislation, establishes the basic framework for the access, promotion, protection and administration of foreign investment in view of investment protection and fair competition.

According to the FIL, foreign investment shall enjoy pre-entry national treatment, except for those foreign invested entities that operate in industries deemed to be either "restricted" or "prohibited" in the "negative list." The FIL provides that foreign invested entities operating in foreign "restricted" or "prohibited" industries will require entry clearance and other approvals. The FIL does not comment on the concept of "de facto control" or contractual arrangements with consolidated affiliated entities, however, it has a catch-all provision under definition of "foreign investment" to include investments made by foreign investors in China through means stipulated by laws or administrative regulations or other methods prescribed by the State Council. Therefore, it still leaves leeway for future laws, administrative regulations, a foreign investment information reporting system shall be established, and foreign investors or foreign-funded enterprises shall submit the investment information to competent departments for commerce through the enterprise registration system and the enterprise credit information publicity system.

Furthermore, the FIL provides that foreign invested enterprises established according to the existing laws regulating foreign investment may maintain their structure and corporate governance within five years after the implementing of the FIL, which means that foreign invested enterprises may be required to adjust the structure and corporate governance in accordance with the current PRC Company Law (《中華人民共和國公司法》) and other laws and regulations governing the corporate governance.

On December 26, 2019, the State Council promulgated the Implementation Rules to the PRC Foreign Investment Law (《中華人民共和國外商投資法實施條例》), which became effective on January 1, 2020. The implementation rules further clarified that the state encourages and promotes foreign investment, protects the lawful rights and interests of foreign investors, regulates foreign investment administration, continues to optimize foreign investment environment, and advances a higher-level opening.

Along with the implementation of FIL and its Implementation Rules, the MOFCOM and State Administration for Market Regulation jointly promulgated the Measures for the Reporting of Foreign Investment Information (《外商投資信息報告辦法》) (the "Foreign Investment Reporting Measures") on December 30, 2019. The Foreign Investment Reporting Measures came into effect on January 1, 2020 and replaced the Interim Administrative Measures for the Record-filing of the Establishment and Modification of Foreign-investment Enterprise. Under the Foreign Investment Reporting Measures, the requirement of record-filing with or approval from the MOFCOM or its local branches is replaced with a reporting requirement, regardless of whether such foreign investment is subject to PRC government's special entry administration measures. Pursuant to the Foreign Investment Reporting Measures, foreign investors or foreign-invested enterprises shall report relevant information to the MOFCOM or its local branches through the online enterprise registration system when the foreign investment takes place or the reported information changes.

Restrictions on Foreign Investment in Medical Institutions

According to Provisions on Guiding the Orientation of Foreign Investment (《指導外商 投資方向規定》) (Order No. 346 of the State Council) ("**the Foreign Investment Orientation Provisions**"), which was promulgated by the State Council on February 11, 2002 and came into effect on April 1, 2002, projects with foreign investment shall fall into four categories, namely, encouraged, permitted, restricted and prohibited. The encouraged, restricted and prohibited projects with foreign investment shall be listed in the Catalog of Industries for Guiding Foreign Investment (《外商投資產業指導目錄》) which may be revised and promulgated by the relevant departments of the State Council from time to time, while any project not listed in the catalog is deemed to be a permitted project for foreign investment. Pursuant to the Catalog of Industries for Guiding Foreign Investment (amended in 2011) (《外商投資產業指導目錄(2011 年修訂)》) (the "2011 Catalog") which was promulgated on December 24, 2011 and came into effect on January 30, 2012, medical institutions are not listed in restricted or prohibited category.

However, the Catalog of Industries for Guiding Foreign Investment (amended in 2015) (《外商投資產業指導目錄(2015年修訂)》) which took effect from April 10, 2015 has replaced the 2011 Catalog and categorized medical institution as an industry that belongs to the restricted category for foreign investment since April 10, 2015. Pursuant to the 2015 Catalog, foreign investment in medical institutions shall be restricted to the form of sino-foreign cooperation or joint venture. The Catalog of Industries for Guiding Foreign Investment (amended in 2017) (《外商投資產業指導目錄(2017年修訂)》) which took effect from July 28, 2017 has replaced the 2015 Catalog and continued the foreign investment restriction for medical institutions under 2015 Catalog. The Special Management Measures (Negative List) for the Access of Foreign Investment (2018 Version) (《外商投資准入特別管理措施(負面清單) (2018年版)》) (the "2018 Negative List") has replaced the special management measures in the Catalog of Industries for Guiding Foreign Investment and stipulated that, other than the more preferential measures for the qualified investors pursuant to the Mainland and Hong Kong Closer Economic Partnership Arrangement (《內地與香港關於建立更緊密經貿關係的安排》) and its supplements, foreign investment in medical institutions shall be restricted to the form of sino-foreign cooperation or joint venture. The Special Management Measures (Negative List) for the Access of Foreign Investment (2019 Version) (《外商投資准入特別管理措施(負 面清單) (2019年版)》) reiterates such restriction in 2018 Negative List. The 2020 and 2021 Negative List stipulate that other than the more preferential measures for the qualified investors pursuant to the Mainland and Hong Kong Closer Economic Partnership Arrangement and its supplements, foreign investment in medical institutions shall be restricted to the form of sino-foreign joint venture.

The Interim Administrative Measures on Sino-Foreign Equity Medical Institutions and Sino-Foreign Cooperative Medical Institutions (《中外合資、合作醫療機構管理暫行辦法》), which was jointly promulgated by the MOH and the Ministry of Foreign Trade and Economic Cooperation on May 15, 2000 and came into effect on July 1, 2000, and its Supplementary Provisions allow foreign investors to partner with Chinese medical entities to establish a medical institution in China by means of equity joint venture or cooperative joint venture.

Establishment of equity joint venture or cooperative joint venture shall meet certain requirements, including the total investment sum shall not be less than RMB20 million and the equity percentage of the Chinese partner in the joint venture shall not be less than 30%. Establishment of equity joint venture or cooperative medical institutions shall be subject to approval by relevant authorities.

Restrictions on Foreign Investment in Value-added Telecommunications Services

Pursuant to the 2021 Negative List, foreign investment in value-added telecommunications services is restricted, and the percentage of foreign ownership cannot exceed 50% (except for e-commerce, domestic multi-party communications, store-and-forward and call center).

Foreign direct investment in telecommunications companies in China is governed by the Regulations for the Administration of Foreign-Invested Telecommunications Enterprises (《外 商投資電信企業管理規定》), which was promulgated by the State Council on December 11, 2001 and amended on September 10, 2008 and February 6, 2016. The Regulations for the Administration of Foreign-Invested Telecommunications Enterprises requires foreign-invested value-added telecommunications enterprises in China to be established as sino-foreign equity joint ventures, which the foreign investors may acquire up to 50% of the equity interests of such enterprise. In addition, the main foreign investor who invests in a foreign-invested value-added telecommunications enterprise operating the value-added telecommunications business in China must demonstrate a good track record and experience in operating a value-added telecommunications business. The State Council recently revised the Regulations for the Administration of Foreign-Invested Telecommunications Enterprises (外商投資電信企 業管理規定) with effect from May 1, 2022 (the "2022 FITE Regulations"). The 2022 FITE Regulations, among others, no longer requires the main foreign investor who invests in a value-added telecommunications business in the PRC to have a good track record and experience in operating a value-added telecommunications business. The 2022 FITE Regulations prescribes that foreign investors are not allowed to hold more than 50% of the equity interests of a company engaged in value-added telecommunications business, except as otherwise stipulated by the state, and that a foreign-invested enterprise must be approved by the MIIT to engage in value-added telecommunications business. In July 2006, the MIIT released the Notice on Strengthening the Administration of Foreign Investment in and Operation of Value-added Telecommunications Business (《信息產業部關於加強外商投資經 營增值電信業務管理的通知》) (the "MIIT Notice"), pursuant to which, domestic telecommunications enterprises are prohibited to rent, transfer or sell a telecommunications business operation license to foreign investors in any form, or provide any resources, premises, facilities and other assistance in any form to foreign investors for their illegal operation of any telecommunications business in China. In addition, under the MIIT Notice, the Internet domain names and registered trademarks used by a foreign-invested value-added telecommunication service operator shall be legally owned by that operator (or its shareholders).

REGULATIONS RELATING TO VALUE-ADDED TELECOMMUNICATION SERVICES

The Telecommunications Regulations of the PRC (《中華人民共和國電信條例》) (the "Telecommunications Regulations"), promulgated by the State Council on September 25, 2000 and last amended on February 6, 2016, provide a regulatory framework for telecommunications services providers in the PRC. The Telecommunications Regulations require telecommunications services providers to obtain an operating license prior to the commencement of their operations. The Telecommunications Regulations categorize telecommunications services into infrastructure telecommunications services and value-added telecommunications services. Pursuant to the Telecommunications Regulations, operators of value-added telecommunications services (增值電信業務) (the "VATS"), must first obtain a Value-added Telecommunications Business Operating License (增值電信業務經營許可證) (the "VATS License"), from the Ministry of Industry and Information Technology of the PRC (\oplus 華人民共和國工業和信息化部) (the "MIIT"), or its provincial level counterparts. On July 3, 2017, the MIIT promulgated the Administrative Measures on Telecommunications Business Operating Licenses (《電信業務經營許可管理辦法》), which set forth more specific provisions regarding the types of licenses required to operate VATS, the qualifications and procedures for obtaining such licenses and the administration and supervision of such licenses. According to the Catalog of Telecommunications Business (《電信業務分類目錄》), attached to the Telecommunications Regulations on February 21, 2003 and amended by the MIIT on December 28, 2015 and June 6, 2019, the Internet information services and the online data processing and transaction processing services fall within the value-added telecommunications services.

The Administrative Measures on Internet Information Services (《互聯網信息服務管理辦 法》) (the "ICP Measures"), promulgated by the PRC State Council (國務院) on September 25, 2000 and most recently amended on January 8, 2011, set forth more specific rules on the provision of internet information services. According to ICP Measures, any company that engages in the provision of commercial internet information services shall obtain a subcategory VATS License for Internet Information Services (互聯網信息服務增值電信業務經營 許可證) (the "ICP License"), from the relevant government authorities before providing any commercial internet information services within the PRC. Pursuant to the above-mentioned regulations, "commercial internet information services" generally refer to provision of specific information content, online advertising, web page construction and other online application services through internet for profit making purpose.

REGULATIONS RELATING TO INTERNET ADVERTISING

The Advertising Law of the People's Republic of China (《中華人民共和國廣告法》) provides that the Internet information service providers shall not publish medical, drugs, medical devices or dietary supplement advertisements in disguised form such as introduction of healthcare and wellness knowledge.

The Interim Measures for Administration of Internet Advertising (《互聯網廣告管理暫行 辦法》) (the "Internet Advertising Measures") regulating the Internet-based advertising activities, were adopted by the SAIC on July 4, 2016. According to the Internet Advertising Measures, Internet advertisers are responsible for the authenticity of the advertisements content. Publishing and circulating advertisements through the Internet shall not affect the normal use of the Internet by users. It is not allowed to induce users to click on the content of advertisements by any fraudulent means, or to attach advertisements or advertising links in the emails without permission.

Pursuant to the Interim Administrative Measures for Censorship of Advertisements for Drugs, Medical Devices, Dietary Supplements and Foods for Special Medical Purpose (《藥 品、醫療器械、保健食品、特殊醫學用途配方食品廣告審查管理暫行辦法》), which were promulgated by the State Administration for Market Regulation on December 24, 2019, effective on March 1, 2020, an enterprise seeking to advertise its drugs, medical devices, dietary supplement or food for special medical purpose must apply for an advertisement approval number. The validity period of the advertisement approval number concerning a drug, medical device, dietary supplement or food for special medical purpose shall be consistent with that of the registration certificate or record-filing certificate or the production license of the product, whichever is the shortest. Where no validity period is set forth in the registration certificate, record-filing certificate or the production license of the approval number shall be valid for two years. The content of an approved advertisement may not be altered without prior approval. Where any alteration to the advertisement is needed, a new advertisement approval shall be obtained.

REGULATIONS RELATING TO MOBILE INTERNET APPLICATIONS INFORMATION SERVICES

Mobile Internet applications (the "APPs") and the Internet application store (the "APP Store") are especially regulated by the Administrative Provisions on Mobile Internet Applications Information Services (《移動互聯網應用程序信息服務管理規定》) (the "APP Provisions"), which was last amended in June 2022 and with effect from August 2022. The APP Provisions regulate the APP information service providers and the APP distribution service providers, while the CAC and local offices of cyberspace administration shall be responsible for the supervision and administration of APP information content at the nationwide or local respectively. The APP information service providers shall acquire relevant qualifications required by laws and regulations and implement the information security management responsibilities strictly and fulfill their obligations provided by the APP Provisions.

REGULATIONS RELATING TO FOOD SAFETY

In accordance with the Food Safety Law of the PRC (《中華人民共和國食品安全法》) (the "Food Safety Law"), and the Implementation Regulations of the Food Safety Law of the PRC (《中華人民共和國食品安全法實施條例》), or the Implementation Regulations, with the purpose of guaranteeing food safety and safe guarding the health and life safety of the public, the PRC sets up a system of the supervision, monitoring and appraisal on the food safety risks,

compulsory adoption of food safety standards. To engage in food production, sale or catering services, the business operators shall obtain a license in accordance with the laws and regulations. Furthermore, the State Council implements strict supervision and administration for special categories of foods such as dietary supplement, special formula foods for medical purposes and infant formula.

Administrative Measures for Food Operation Licensing (《食品經營許可管理辦法》) promulgated by CFDA on August 31, 2015 and amended on November 17, 2017, regulates the food operation licensing activities, strengthens supervision and management of food operation, and ensures food safety. Food operation operators shall obtain the food operation license for each business venue where they engage in food operation activities. The food operation license is valid for five years.

REGULATIONS ON IMPORT AND EXPORT OF GOODS

Pursuant to the Provisions of Customs of the PRC on the Administration of Filing of Customs Declaration Entities (《中華人民共和國海關報關單位備案管理規定》) with effect from January 1, 2022, a customs declaration entity which provides customs declaration services shall file with the customs office.

REGULATIONS RELATING TO CONSUMER PROTECTION AND PRODUCT QUALITY

Consumers Protection

The Consumer Protection Law of the PRC (《中華人民共和國消費者權益保護法》) promulgated by SCNPC, which was latest amended on October 25, 2013 and effective on March 15, 2014, sets out the obligations of business operators and the rights and interests of the consumers in China. Pursuant to this law, business operators must guarantee that the commodities they sell satisfy the requirements for personal or property safety, provide consumers with authentic information about the commodities, and guarantee the quality, function, usage and term of validity of the commodities. Failure to comply with the Consumer Protection Law may subject business operators to civil liabilities such as refunding purchase prices, replacement of commodities, repairing, ceasing damages, compensation, and restoring reputation, and even subject the business operators to criminal penalties. Where the operators of the online trading platforms are unable to provide the real names, addresses and valid contact details of the sellers or service providers, the consumers may also claim damages to the providers of the online trading platforms. Operators of online trading platforms that clearly knew or should have known that sellers or service providers use their platforms to infringe upon the legitimate rights and interests of consumers but fail to take necessary measures must bear joint and several liabilities with the sellers or service providers. Moreover, if business operators deceive consumers, they should not only compensate consumers for their losses, but also pay additional damages equal to three times the price of the goods or services.

Product Quality

The Product Quality Law (《產品質量法》), which effective from December 29, 2018, applies to all production and sale activities in China. Pursuant to this law, products offered for sale must satisfy relevant quality and safety standards. Enterprises may not produce or sell counterfeit products in any fashion, including forging brand labels or giving false information regarding a product's manufacturer. Violations of state or industrial standards for health and safety and any other related violations may result in civil liabilities and administrative penalties, such as compensation for damages, fines, shutdown of business, as well as confiscation of products illegally produced and sold and the proceeds from such sales. Severe violations may subject the responsible individual or enterprise to criminal liabilities. Where a defective product causes physical injury or damage of property, the victim may claim compensation and it is the manufacturer that should bear the liability, the seller has a right of recourse against the manufacturer. Similarly, if the manufacturer pays compensation and it is the seller that should bear the liability, the seller has a right of recourse against the seller.

REGULATIONS RELATING TO ANTI-MONOPOLY IN CHINA

The PRC Anti-monopoly Law (《中華人民共和國反壟斷法》), which took effect on August 1, 2008 and was last amended in June 2022 with effect from August 1, 2022, prohibits monopolistic conduct such as entering into monopoly agreements, abuse of dominant market position and concentration of undertakings that have the effect of eliminating or restricting competition.

A business operator with a dominant market position may not abuse its dominant market position to conduct acts such as selling commodities at unfairly high prices or buying commodities at unfairly low prices, selling products at prices below cost without any justifiable cause, and refusing to trade with a trading party without any justifiable cause. Penalties for the violations of the prohibition on the abuse of dominant market position include an order to cease the relevant activities, confiscation of the illegal gains and fines (from 1% to 10% of sales revenue from the previous year). On June 26, 2019, the SAMR issued the Interim Provisions on the Prohibitions of Acts of Abuse of Dominant Market Positions (《禁止濫用市場支配地位 行為暫行規定》), which took effect on September 1, 2019 and was further amended in March 2022, to further prevent and prohibit the abuse of dominant market positions. The State Administration for Market Regulation, or the SAMR, promulgated on February 7, 2021 the Guideline on Anti-Monopoly of Platform Economy Sector (《關於平台經濟領域的反壟斷指 南 \rangle) (the "Platform Economy Anti- Monopoly Guideline"), which is effective upon the date of promulgation, aiming to improve anti-monopoly administration on online platforms. According to the Platform Economy Anti-Monopoly Guideline, the term "platform" refers to a form of business organization that enables interdependent two or multilateral entities to interact under the rules provided by a specific medium through network information technology, to jointly create value. Antimonopoly law enforcement authorities shall adhere to the following principles when carrying out anti-monopoly supervision and administration over

the platform economy sector: to protect fair market competition, to achieve efficient supervision pursuant to law, to stimulate innovation and to safeguard legitimate rights and interests of various market players.

REGULATIONS RELATING TO TAXATION

Enterprise Income Tax

On March 16, 2007, the NPC promulgated the Enterprise Income Tax Law of the PRC (《中華人民共和國企業所得税法》) which was latest amended on December 29, 2018, and the State Council enacted the Regulations for the Implementation of the Law on Enterprise Income Tax (《企業所得税法實施條例》) which were latest amended on April 23, 2019 (collectively, the "EIT Law"). According to the EIT Law, taxpayers consist of resident enterprises and non-resident enterprises. Resident enterprises are defined as enterprises that are established in China in accordance with PRC laws, or that are established in accordance with the laws of foreign countries but whose actual or de facto control is administered from within the PRC. Non-resident enterprises are defined as enterprises that are set up in accordance with the laws of foreign countries and whose actual administration is conducted outside the PRC, but have established institutions or premises in the PRC, or have no such established institutions or premises but have income generated from inside the PRC. Under the EIT Law and relevant implementing regulations, a uniform corporate income tax rate of 25% is applicable. However, if non-resident enterprises have not formed permanent establishments or premises in the PRC, or if they have formed permanent establishment institutions or premises in the PRC but there is no actual relationship between the relevant income derived in the PRC and the established institutions or premises set up by them, the enterprise income tax is, in that case, set at the rate of 10% for their income sourced from inside the PRC.

Value-Added Tax

Pursuant to the Provisional Regulations of the PRC on Value-Added Tax (《中華人民共和國增值税暫行條例》), which was promulgated by the State Council on December 13, 1993 and latest amended on November 19, 2017, and the Implementation Rules for the Provisional Regulations of the PRC on Value-Added Tax (《中華人民共和國增值税暫行條例實施細則》), which was promulgated by the MOF on December 25, 1993 and latest as amended on October 28, 2011, and became effective on November 1, 2011, entities or individuals engaging in sale of goods, provision of processing services, repairs and replacement services or importation of goods within the territory of the PRC shall pay value-added tax (the "VAT").

According to the Notice on Overall Implementation of the Pilot Program of Replacing Business Tax with Value-added Tax (《財政部、國家税務總局關於全面推開營業税改徵增值 税試點的通知》) (the "Circular 36"), which was promulgated by the MOF and the SAT on March 23, 2016 and came into effective on May 1, 2016, medical services provided by medical institutions shall be exempted from VAT.

On March 20, 2019, the MOF, the SAT and the General Administration of Customs jointly issued the Announcement on Policies for Deepening the VAT Reform (《關於深化增值税改革 有關政策的公告》), or Announcement 39, to further slash value-added tax rates. According to the Announcement 39, (i) for general VAT payers' sales activities or imports that are subject to VAT at an existing applicable rate of 16% or 10%, the applicable VAT rate is adjusted to 13% or 9% respectively; (ii) for the agricultural products purchased by taxpayers to which an existing 10% deduction rate is applicable, the deduction rate is adjusted to 9%; (iii) for the agricultural products or commissioned processing, which are subject to VAT at 13%, the input VAT will be calculated at a 10% deduction rate; (iv) for the exportation of goods or labor services that are subject to VAT at 16%, with the applicable export refund at the same rate, the export refund rate is adjusted to 13%; and (v) for the export refund at the same rate, the export refund rate subject to VAT at 10%, with the export refund at the same rate, the export refund rate is adjusted to 9%. The Announcement 39 came into effect on April 1, 2019 and shall prevail in case of any conflict with existing provisions.

Dividend Withholding Tax

Pursuant to the EIT law, if a non-resident enterprise has not set up an organization or establishment in the PRC, or has set up an organization or establishment but the income derived has no actual connection with such organization or establishment, it will be subject to a withholding tax on its PRC-sourced income at a rate of 10%. Pursuant to the Arrangement between Mainland China and the Hong Kong Special Administrative Region for the Avoidance of Double Taxation and Tax Evasion on Income (《內地和香港特別行政區關於對所得避免雙 重徵税和防止偷漏税的安排》), the withholding tax rate in respect to the payment of dividends by a PRC enterprise to a Hong Kong enterprise is reduced to 5% from a standard rate of 10% if the Hong Kong enterprise directly holds at least 25% of the PRC enterprise.

Pursuant to the Notice of the State Administration of Taxation on the Issues concerning the Application of the Dividend Clauses of Tax Agreements (《國家税務總局關於執行税收協 定股息條款有關問題的通知》), or Circular 81, if the relevant PRC tax authorities determine, in their discretion, that a company benefits from such reduced income tax rate due to a structure or arrangement that is primarily tax-driven, such PRC tax authorities may adjust the preferential tax treatment. Furthermore, the Administrative Measures for Non-Resident Taxpayer to Enjoy Treatments under Tax Treaties (《非居民納税人享受税收協定待遇管理辦 法》), or SAT Circular 60, which became effective in November 2015, require that non-resident enterprises which satisfy the criteria for entitlement to tax treaty benefits may, at the time of tax declaration or withholding declaration through a withholding agent, enjoy the tax treaty benefits, and be subject to ongoing administration by the tax authorities. In the case where the non-resident enterprises do not apply to the withholding agent to claim the tax treaty benefits, or the materials and the information stated in the relevant reports and statements provided to the withholding agent do not satisfy the criteria for entitlement to tax treaty benefits, the withholding agent should withhold tax pursuant to the provisions of the PRC tax laws. The SAT issued the Announcement of State Taxation Administration on Promulgation of the Administrative Measures on Non-resident Taxpayers Enjoying Treaty Benefits (《國家税務

總局關於發佈<非居民納税人享受協定待遇管理辦法>的公告》), or the SAT Circular 35, on October 14, 2019, which became effective on January 1, 2020. The SAT Circular 35 further simplified the procedures for enjoying treaty benefits and replaced the SAT Circular 60. According to the SAT Circular 35, no approvals from the tax authorities are required for a non-resident taxpayer to enjoy treaty benefits, where a non-resident taxpayer self-assesses and concludes that it satisfies the criteria for claiming treaty benefits, it may enjoy treaty benefits at the time of tax declaration or at the time of withholding through the withholding agent, but it shall gather and retain the relevant materials as required for future inspection, and accept follow-up administration by the tax authorities. There are also other conditions for enjoying the reduced withholding tax rate according to other relevant tax rules and regulations. According to the Circular on Several Issues regarding the "Beneficial Owner" in Tax Treaties (《關於税 收協定中"受益所有人"有關問題的公告》), or Circular 9, which was issued on February 3, 2018 by the SAT, effective as of April 1, 2018, when determining the applicant's status of the "beneficial owner" regarding tax treatments in connection with dividends, interests or royalties in the tax treaties, several factors, including without limitation, whether the applicant is obligated to pay more than 50% of its income in twelve months to residents in third country or region, whether the business operated by the applicant constitutes the actual business activities, and whether the counterparty country or region to the tax treaties does not levy any tax or grant tax exemption on relevant incomes or levy tax at an extremely low rate, will be taken into account, and it will be analyzed according to the actual circumstances of the specific cases. This circular further provides that applicants who intend to prove his or her status of the "beneficial owner" shall submit the relevant documents to the relevant tax bureau according to the Administrative Measures for Non-Resident Taxpayer to Enjoy Treatments under Tax Treaties.

REGULATIONS RELATING TO INTELLECTUAL PROPERTY RIGHTS

The PRC has adopted comprehensive legislation governing intellectual property rights, including copyrights, patents, trademarks and domain names.

Copyright. Copyright in the PRC is principally protected under the Copyright Law of the PRC (《中華人民共和國著作權法》) and its implementation rules. Reproducing, distributing, performing, projecting, broadcasting or compiling a work or communicating the same to the public via an information network without permission from the owner of the copyright therein, unless otherwise provided in the Copyright Law of the PRC and related rules and regulations, shall constitute infringements of copyrights. The infringer shall, according to the circumstances of the case, undertake to cease the infringement, eliminate impacts, publicly apologize, and pay damages, etc. In addition, the Regulations on the Protection of Rights to Information Network Communication (《信息網絡傳播權保護條例》) promulgated by the State Council on May 18, 2006 as amended in 2013, provides specific rules on fair use, statutory license, and a safe harbor for use of copyrights and copyright management technology and specifies the liabilities of various entities for violations, including copyright holders, libraries and Internet service providers.

Patent. The Patent Law (《專利法》) provides for three types of patents, "invention", "utility model" and "design". To be patentable, invention or utility models must meet three criteria: novelty, inventiveness and practicability. The National Intellectual Property Administration is responsible for examining and approving patent applications.

Trademark. The Trademark Law (《商標法》) and its implementation rules protect registered trademarks. The Trademark Office of National Intellectual Property Administration is responsible for the registration and administration of trademarks throughout the PRC. The Trademark Law has adopted a "first-to-file" principle with respect to trademark registration.

Domain Name. Domain names are protected under the Administrative Measures on the Internet Domain Names (《互聯網域名管理辦法》) promulgated by the MIIT. Domain name registrations are handled through domain name service agencies established under the relevant regulations, and applicants become domain name holders upon successful registration. In November 2017, the MIIT promulgated the Notice of the Ministry of Industry and Information Technology on Regulating the Use of Domain Names in Providing Internet-based Information Services (《工業和信息化部關於規範互聯網信息服務使用域名的通知》), which became effective on January 1, 2018. Pursuant to the notice, the domain name used by an Internet-based information service provider in providing Internet-based information services must be registered and owned by such provider in accordance with the law. If the Internet-based information service provider is an entity, the domain name registrant must be the entity (or any of the entity's shareholders), or the entity's principal or senior manager.

REGULATIONS RELATING TO FOREIGN EXCHANGE

The principal regulation governing foreign currency exchange in China is the Foreign Exchange Administration Regulations of the PRC (《中華人民共和國外匯管理條例》) which was promulgated by the State Council on January 29, 1996 and was latest amended on August 5, 2008. Pursuant to this regulation and other PRC rules and regulations on currency conversion, Renminbi is freely convertible for payments of current account items, such as trade and service-related foreign exchange transactions and dividend payments, but not freely convertible for capital account items, such as direct investment, loan or investment in securities outside China unless prior approval of the State Administration of Foreign Exchange (the "SAFE") or its local counterpart is obtained.

On February 13, 2015, SAFE promulgated the Notice on Further Simplifying and Improving the Direct Investment-related Foreign Exchange Administration Policies (《關於進一步簡化和改進直接投資外匯管理政策的通知》), according to which, entities and individuals may apply for such foreign exchange registrations from qualified banks. The qualified banks, under the supervision of SAFE, may directly review the applications and conduct the registration. On March 30, 2015, SAFE promulgated the Circular on Reforming the Management Approach regarding the Settlement of Foreign Capital of Foreign-invested Enterprise (《關於改革外商投資企業外匯資本金結匯管理方式的通知》) (the "Circular 19"). According to Circular 19, the foreign exchange capital of foreign-invested enterprises shall be subject to the Discretionary Foreign Exchange Settlement, which means that the foreign exchange capital in the capital account of a foreign-invested enterprise for which the rights and

interests of monetary contribution have been confirmed by the local foreign exchange bureau (or the book-entry registration of monetary contribution by the banks) can be settled at the banks based on the actual operational needs of the foreign-invested enterprise, and if a foreign-invested enterprise needs to make further payment from such account, it still needs to provide supporting documents and proceed with the review process with the banks. Furthermore, Circular 19 stipulates that the use of capital by foreign-invested enterprises shall follow the principles of authenticity and self-use within the business scope of enterprises. The capital of a foreign-invested enterprise and capital in Renminbi obtained by the foreign invested enterprise from foreign exchange settlement shall not be used for the following purposes: (i) directly or indirectly used for payments beyond the business scope of the enterprises or payments as prohibited by relevant laws and regulations; (ii) directly or indirectly used for investment in securities unless otherwise provided by the relevant laws and regulations; (iii) directly or indirectly used for granting entrust loans in Renminbi (unless permitted by the scope of business), repaying inter-enterprise borrowings (including advances by the third-party) or repaying the bank loans in Renminbi that have been sub-lent to third parties; or (iv) directly or indirectly used for expenses related to the purchase of real estate that is not for self-use (except for the foreign-invested real estate enterprises).

The Circular on Reforming and Standardizing the Foreign Exchange Settlement Management Policy of Capital Account (《關於改革和規範資本項目結匯管理政策的通知》) (the "Circular 16"), was promulgated by SAFE on June 9, 2016. Pursuant to Circular 16, enterprises registered in the PRC may also convert their foreign debts from foreign currency to Renminbi on a self-discretionary basis. Circular 16 reiterates the principle that Renminbi converted from foreign currency-denominated capital of a company may not be directly or indirectly used for purposes beyond its business scope or prohibited by PRC Laws, while such converted Renminbi shall not be provided as loans to its non-affiliated entities.

On January 26, 2017, SAFE promulgated the Circular on Further Improving Reform of Foreign Exchange Administration and Optimizing Genuineness and Compliance Verification (《國家外匯管理局關於進一步推進外匯管理改革完善真實合規性審核的通知》), which stipulates several capital control measures with respect to the outbound remittance of profit from domestic entities to offshore entities, including: (i) banks should check board resolutions regarding profit distribution, the original version of tax filing records, and audited financial statements pursuant to the principle of genuine transactions; and (ii) domestic entities should hold income to account for previous years' losses before remitting the profits. Moreover, pursuant to this circular, domestic entities should make detailed explanations of the sources of capital and utilization arrangements, and provide board resolutions, contracts, and other proof when completing the registration procedures in connection with an outbound investment.

On October 23, 2019, the SAFE promulgated the Notice for Further Advancing the Facilitation of Cross-border Trade and Investment (《關於進一步促進跨境貿易投資便利化的 通知》) (the "Circular 28"), which, among other things, allows all FIEs to use Renminbi converted from foreign currency-denominated capital for equity investments in China, as long as the equity investment is genuine, does not violate applicable laws, and complies with the negative list on foreign investment. On December 31, 2020, the People's Bank of China, SAFE

and other government authorities jointly issued the Circular on Further Optimizing Crossborder Renminbi Policies to Support the Stabilization of Foreign Trade and Foreign Investment (《關於進一步優化跨境人民幣政策 支持穩外貿穩外資的通知》) (the "Circular 330"), which, among other things, reiterates the above provisions in Circular 28. However, since the Circular 28 and Circular 330 are relevantly new, it is unclear how SAFE and other government authorities as well as competent banks will carry this out in practice.

According to the Circular of SAFE on Optimizing Foreign Exchange Administration to Support the Development of Foreign-related Business (《國家外匯管理局關於優化外匯管理 支持涉外業務發展的通知》) (the "Circular 8") promulgated and effective on April 10, 2020 by the SAFE, the reform of facilitating the payments of incomes under the capital accounts shall be promoted nationwide. Under the prerequisite of ensuring true and compliant use of funds and compliance and complying with the prevailing administrative provisions on use of income from capital projects, enterprises which satisfy the criteria are allowed to use income under the capital account, such as capital funds, foreign debt and overseas listing, etc., for domestic payment, without the need to provide proof materials for veracity to the bank beforehand for each transaction.

REGULATIONS RELATING TO STOCK INCENTIVE PLAN

SAFE promulgated the Circular of the State Administration of Foreign Exchange on Issues concerning the Administration of Foreign Exchange Used for Domestic Individuals' Participation in Equity Incentive Plans of Companies Listed Overseas (《國家外匯管理局關於 境內個人參與境外上市公司股權激勵計劃外匯管理有關問題的通知》) (the "Stock Option Rules") on February 15, 2012. Under the Stock Option Rules and other relevant rules and regulations, PRC residents who participate in stock incentive plan in an overseas publicly listed company are required to register with SAFE or its local branches and complete certain other procedures. Participants of a stock incentive plan who are PRC residents must retain a qualified PRC agent, which could be a PRC subsidiary of the overseas publicly listed company or another qualified institution selected by the PRC subsidiary, to conduct the SAFE registration and other procedures with respect to the stock incentive plan on behalf of the participants. In addition, the PRC agent is required to amend the SAFE registration with respect to the stock incentive plan if there is any material change to the stock incentive plan, the PRC agent or other material changes. The PRC agent must, on behalf of the PRC residents who have the right to exercise the employee share options, apply to SAFE or its local branches for an annual quota for the payment of foreign currencies in connection with the PRC residents' exercise of the employee share options. The foreign exchange proceeds received by the PRC residents from the sale of shares under the stock incentive plans granted and dividends distributed by the overseas listed companies must be remitted into the bank accounts in China opened by the PRC agents before distribution to such PRC residents.

In addition, the SAT, has issued certain circulars concerning employee share options or restricted shares. Under these circulars, the employees working in China who exercise share options or are granted restricted shares will be subject to PRC individual income tax. The PRC subsidiaries of such overseas listed company have obligations to file documents related to

employee share options or restricted shares with relevant tax authorities and to withhold individual income taxes of those employees who exercise their share options. If the employees fail to pay or the PRC subsidiaries fail to withhold their income taxes according to relevant laws and regulations, the PRC subsidiaries may face sanctions imposed by the tax authorities or other PRC government authorities.

REGULATIONS RELATING TO LABOR

The Labor Contract Law (《勞動合同法》) as promulgated by the SCNPC on June 29, 2007 and amended on December 28, 2012 and effective as from July 1, 2013, and its implementation rules provide requirements concerning employment contracts between an employer and its employees. If an employer fails to enter into a written employment contract with an employee within one year from the date on which the employment relationship is established, the employer must rectify the situation by entering into a written employment contract with the employee and pay the employee twice the employee's salary for the period from the day following the lapse of one month from the date of establishment of the employment relationship to the day prior to the execution of the written employment contract. The Labor Contract Law and its implementation rules also require compensation to be paid upon certain terminations, which significantly affects the cost of reducing workforce for employers. In addition, if an employer intends to enforce a non-compete provision with an employee in an employment contract or non-competition agreement, it has to compensate the employee on a monthly basis during the term of the restriction period after the termination or ending of the labor contract. Employers in most cases are also required to provide a severance payment to their employees after their employment relationships are terminated.

Enterprises in China are required by PRC laws and regulations to participate in certain employee benefit plans, including social insurance funds, namely a pension plan, a medical insurance plan, an unemployment insurance plan, a work-related injury insurance plan and a maternity insurance plan, and a housing provident fund, and contribute to the plans or funds in amounts equal to certain percentages of salaries, including bonuses and allowances, of the employees as specified by the local government from time to time at locations where they operate their businesses or where they are located. According to the Social Insurance Law (《社會保險法》) which was promulgated by the SCNPC on October 28, 2010 and became effective on July 1, 2011 and as amended on December 29, 2018, an employer that fails to make social insurance contributions may be ordered to pay the required contributions within a stipulated time limit and be subject to a late fee. If the employer still fails to rectify the failure to make social insurance contributions within the stipulated deadline, it may be subject to a fine ranging from one to three times the amount overdue. According to the Regulations on Management of Housing Fund (《住房公積金管理條例》) which was promulgated by the State Council on April 3, 1999 and became effective on April 3, 1999 and as amended on March 24, 2019, an enterprise that fails to make housing fund contributions may be ordered to rectify the noncompliance and pay the required contributions within a stipulated time limit; otherwise, an application may be made to a local court for compulsory enforcement.

REGULATIONS RELATING TO LEASING

Pursuant to the Law on Administration of Urban Real Estate (《城市房地產管理法》), when leasing premises, the lessor and lessee are required to enter into a written lease contract, containing such provisions as the leasing term, use of the premises, rental and repair liabilities, and other rights and obligations of both parties. Both lessor and lessee are also required to register the lease with the real estate administration department. If the lessor and lessee fail to go through the registration procedures, both lessor and lessee may be subject to fines.

According to the Civil Code, the lessee may sublease the leased premises to a third party, subject to the consent of the lessor. Where the lessee subleases the premises, the lease contract between the lessee and the lessor remains valid. The lessor is entitled to terminate the lease contract if the lessee subleases the premises without the consent of the lessor. In addition, if the lessor transfers the premises, the lease contract between the lessee and the lessor will still remain valid.

Pursuant to the Civil Code, if a mortgagor leases the mortgaged property and the possession of the mortgaged property has been transferred before the creation of mortgage interest, the previously established leasehold interest will not be affected by the subsequent mortgage.

Regulations Relating to Overseas Listing

On February 17, 2023, with the approval of the State Council, the CSRC released the Trial Administrative Measures of Overseas Securities Offering and Listing by Domestic Companies (境內企業境外發行證券和上市管理試行辦法) (the "Trial Measures") and five supporting guidelines, which came into effect on March 31, 2023. According to the Trial Measures, (1) domestic companies that seek to offer or list securities overseas, both directly and indirectly, should fulfill the filing procedure and report relevant information to the CSRC, and in the event of subsequent offering and occurrence of certain major events, domestic companies shall also fulfill relevant filing procedures and report information to the CSRC; if a domestic company fails to complete the filing procedure, omits any material fact, falsifies any content or contains any misleading statement in its filing documents, such domestic company may be subject to administrative penalties, such as order to rectify, warnings, fines, and its controlling shareholders, actual controllers, the person directly in charge and other directly liable persons may also be subject to administrative penalties, such as warnings and fines; (2) if the issuer meets both of the following conditions, the overseas offering and listing shall be determined as an indirect overseas offering and listing by a domestic company: (i) any of the total assets, net assets, revenues or profits of the domestic operating entities of the issuer in the most recent accounting year accounts for more than 50% of the corresponding figure in the issuer's audited consolidated financial statements for the same period; (ii) its major operational activities are carried out in China or its main places of business are located in China, or the senior managers in charge of operation and management of the issuer are mostly Chinese citizens or are domiciled in China; and (3) where a domestic company seeks to indirectly offer and list securities in an overseas market, the issuer shall designate a major domestic operating entity

responsible for all filing procedures with the CSRC, and where an issuer makes an application for initial public offering and listing in an overseas market, the issuer shall submit filings with the CSRC within three business days after such application is submitted.

On the same day, the CSRC also held a press conference for the release of the Trial Measures and issued the Notice on Administration for the Filing of Overseas Offering and Listing by Domestic Companies (關於境內企業境外發行上市備案管理安排的通知). which. among others, clarifies that (1) prior to the effective date of the Trial Measures, domestic companies that have already submitted valid applications for overseas offering and listing but have not obtained approval from overseas regulatory authorities or stock exchanges may reasonably arrange the timing for submitting their filing applications with the CSRC, and must complete the filing before the completion of their overseas offering and listing; (2) a six-month transition period will be granted to domestic companies which, prior to the effective date of the Trial Measures, have already obtained the approval from overseas regulatory authorities or stock exchanges (such as the completion of hearing in the market of Hong Kong or the completion of registration in the market of the United States), but have not completed the indirect overseas listing; if such domestic companies complete the overseas listing within such six-month transition period and there is no re-hearing required by the Stock Exchange during such period, they are not subject to the filing procedure with respect to such overseas listing; and (3) the CSRC will solicit opinions from relevant regulatory authorities and complete the filing of the overseas listing of companies with contractual arrangements which duly meet the compliance requirements, and support the development and growth of these companies by enabling them to utilize two markets and two kinds of resources.

Furthermore, on February 25, 2023, the CSRC released the Provisions on Strengthening the Confidentiality and Archives Administration Related to the Overseas Securities Offering and Listing by Domestic Enterprises (關於加強境內企業境外發行證券和上市相關保密和檔案 管理工作的規定) (the "Confidentiality and Archives Administration Provisions"), which came into effect on March 31, 2023. The Confidentiality and Archives Administration Provisions require, among others, that PRC domestic enterprises seeking offering and listing of securities in overseas markets, either directly or indirectly, shall establish the confidentiality and archives system, and shall complete approval and filing procedures with competent authorities, if such PRC domestic enterprises or their overseas listing entities provide or publicly disclose documents or materials involving state secrets and work secrets of PRC government agencies to relevant securities companies, securities service institutions, overseas regulatory agencies and other entities and individuals. It further stipulates that providing or publicly disclosing documents and materials which may adversely affect national security or public interests to relevant securities companies, securities service institutions, overseas regulatory agencies and other entities and individuals shall be subject to corresponding procedures in accordance with relevant laws and regulations.

OVERVIEW

Capitalizing on our ability to integrate information technology with medical resources and practices, we have developed and nurtured a replicable and scalable cloud hospital platform model which connects local governments, medical institutions, patients and insurers in China. Our history can be traced back to 2011 when our Company was incorporated as the holding company of our current business. Since then, we have emerged to become a pioneer in the PRC digital healthcare services market offering a number of solutions to help realize continuity across the cycle of healthcare. We developed China's first city-specific cloud hospital platform according to Frost & Sullivan, and as of March 31, 2023, we are the largest cloud hospital network in China in terms of the number of cities covered. Our solutions primarily encompass the following business lines: (i) cloud hospital platform services, (ii) Internet medical services, (iii) health management services and (iv) smart healthcare products.

BUSINESS MILESTONES

The following is a summary of our key business development milestones since our inception:

Year		Event
2011	•	Our Company was incorporated
2012	•	We implemented "Healthy Hainan", a province-wide promotional campaign for our primary health management platform
2013	•	We set up offline our own medical institutions in Shenyang of Liaoning province as well as in Hunan province
2014	•	We started building China's first city-wide cloud hospital platform namely, Ningbo Cloud Hospital, in Ningbo, according to Frost & Sullivan
2015	•	We launched mobile app for our city-wide cloud hospital platform
2016	•	We started to provide Internet home care services on our cloud hospital platforms
2017	•	We were awarded eHealth Champion in the World Summit on the Information Society Prizes 2017 for our Ningbo Cloud Hospital
2020	•	We cooperated with the cardiology department of a Class III Grade A hospital to establish standard processes for post-discharge follow-ups
	•	We completed the construction of a provincial cloud-based supervisory digital healthcare platform in Jiangsu province

Year		Event
2021	•	We helped more than 30 hospitals establish their Internet hospital in Ningbo

• Our three top types of services of Internet home care services became payable by social insurance over the Ningbo Cloud Hospital platform

OUR MAJOR SUBSIDIARIES AND CONSOLIDATED AFFILIATED ENTITIES

As of the Latest Practicable Date, we have 25 intermediate holding companies and Subsidiaries incorporated in the PRC and Hong Kong. We set forth below information about our Group members that we deem significant or made a material contribution to our operating results during the Track Record Period:

Name	Date of establishment	Place of establishment	Ownership as of the Latest Practicable Date	Principal business activities
Xikang WFOE	August 12, 2011	PRC	Wholly owned by Xikang International	Investment holding
Xikang Medical	December 26, 2017	PRC	Owned as to 80% by Ms. Zong Wenhong and 20% by Ms. Wang Shuli, and controlled by Xikang WFOE through the Xikang Medical Contractual Arrangements	Investment holding
Xikang Information	March 27, 2015	PRC	Owned as to 80% by Ms. Zong Wenhong and 20% by Ms. Wang Shuli, and controlled by Xikang WFOE through the Xikang Information Contractual Arrangements	Investment holding
Xikang Medical Management	January 24, 2018	PRC	Owned as to 70% by Xikang WFOE and 30% by Xikang Medical	Investment holding

Date of Place of Ownership as of the Latest Principal business Name establishment establishment **Practicable Date** activities Ningbo Xikang PRC Wholly owned by Xikang Investment holding July 25, 2014 Medical Management company of Ningbo Cloud Hospital Ningbo Cloud PRC June 26, 2015 Wholly owned by Provision of Internet medical services Hospital Ningbo Xikang and health management services Shanghai Xikang January 11, 2013 PRC Wholly owned by Xikang Investment holding Medical Management company of Shanghai Clinic Shanghai Clinic September 24, PRC Wholly owned by Provision of Internet 2015 Shanghai Xikang medical services and health management services Xikang Medical PRC Wholly owned by Provision of smart November 24, healthcare 2011 System Xikang WFOE products Liaoning Xikang October 13, 2011 PRC Wholly owned by Investment holding Xikang WFOE company of Dandong Jinhai Xikang Clinic Co., Ltd. (丹東金海熙 康門診部有限公司) ("Dandong

HISTORY, REORGANIZATION AND CORPORATE STRUCTURE

Clinic")

MAJOR CORPORATE DEVELOPMENT AND SHAREHOLDING CHANGES OF OUR GROUP

Major Shareholding changes

We describe below the major changes in the shareholding of our Group.

Our Company was incorporated as an exempted company with limited liability in the Cayman Islands on May 12, 2011. At the time of incorporation, our Company had an authorized share capital of US\$50,000.00 divided into 50,000 Shares of a nominal value of US\$1.00 each. Immediately after incorporation, one Share of our Company was allotted and issued to an initial subscriber, an Independent Third Party, who on the same day transferred the same to Neusoft (HK). On the same day, our Company alloted and issued 34,999 Shares and 15,000 Shares to Neusoft (HK) and Smartwave, respectively. As a result of the above changes, our Company was held as to 70% by Neusoft (HK) and 30% by Smartwave. Our Company completed a subdivision of Shares of par value of US\$1.00 each into par value of US\$0.001 each in May 2012. The authorized share capital of our Company was subsequently increased and as of the Latest Practicable Date, the authorized share capital of US\$0.001 each.

Since the incorporation of our Company, we have completed several rounds of Pre-IPO Investments. Our Company issued ordinary Shares, Class A Ordinary Shares, Class B Ordinary Shares and Class C Ordinary Shares to the relevant Pre-IPO Investors between 2015 and 2020. See "– Pre-IPO Investments" in this section for further details.

Other investments

As of March 31, 2023, we held investments in three companies in the PRC that are principally engaged in the provision of health management services. We believe these companies have businesses that are complementary to ours. See note 12 to the Accountant's Report set out in Appendix I to this prospectus for further details.

Major Acquisitions, Disposals and Mergers

The Dalian Yunshe Acquisition

On February 17, 2020, Xikang WFOE entered into a capital increase agreement with Dalian Xikang Yunshe Development Co., Ltd. (大連熙康雲舍發展有限公司) ("Dalian Yunshe"), pursuant to which Xikang WFOE subscribed for a registered capital of RMB91.7 million in Dalian Yunshe at a consideration of RMB100 million (the "Dalian Yunshe Acquisition"). The consideration was determined at arm's length negotiations between the parties after taking into account the valuation of Dalian Yunshe at the time of the capital increase, which was conducted based on the audited financial information of Dalian Yunshe by an independent valuer. The Dalian Yunshe Acquisition was fully settled on December 28, 2020. Following the completion of the Dalian Yunshe Acquisition, Xikang WFOE held an equity interest of 11.83% in Dalian Yunshe.

Dalian Yunshe is principally engaged in the operation and management of health preserving hotels. As of the Latest Practicable Date, Dalian Yunshe is owned as to 55.92% by Neusoft Holdings. As such, Dalian Yunshe is an associate of Neusoft Holding and therefore our connected person pursuant to Chapter 14A of the Listing Rules. Through the connection of our cloud hospital platforms with Dalian Yunshe, we provide hotel guests with a series of health management services. As such, Dalian Yunshe serves as a gateway for us to acquire hotel guests as new users of our cloud hospital platforms. In light of the above, our Directors believe that the acquisition of minority interests in Dalian Yunshe could bring synergistic effect to our Group and is conducive to our future development.

The Neusoft Consulting Acquisition

Intending to bring synergistic effect to our Group, Xikang WFOE and Neusoft Corporation entered into an equity transfer agreement on June 1, 2020, pursuant to which Neusoft Corporation transferred 100% equity interest in Neusoft Management Consulting (Shanghai) Co., Ltd. (東軟管理諮詢(上海)有限公司) ("Neusoft Consulting") to Xikang WFOE for a consideration of RMB96.4 million (the "Neusoft Consulting Acquisition"). Neusoft Consulting is mainly engaged in business consulting service, including, among others, medical device. The consideration was determined based on arm's length negotiations between the parties and based on the independent asset valuation of the properties of Neusoft Consulting at the time of such transfer. The consideration was fully settled on September 30, 2020. As the highest applicable percentage ratio as defined under the Listing Rules is less than 25%, the Neusoft Consulting Acquisition does not constitute an acquisition financial information of Neusoft Consulting is not required to be disclosed under Rule 4.05A of the Listing Rules.

As of the Latest Practicable Date, (i) both the Dalian Yunshe Acquisition and the Neusoft Consulting Acquisition have been legally completed, and (ii) all necessary approvals from the relevant authorities for the Dalian Yunshe Acquisition and the Neusoft Consulting Acquisition have been obtained.

Save as disclosed above and in the paragraph headed "– Corporate Reorganization – Restructuring of Onshore Entities" in this section, we did not conduct any major acquisitions, disposals or mergers during the Track Record Period and up to the Latest Practicable Date.

PRE-IPO INVESTMENTS

Overview

Our Group has received two rounds of the Pre-IPO Investments since the commencement of business. The table below sets forth the principal terms of the Pre-IPO Investments:

Pre-IPO Investor	Kingset Ventures	Noble Investment	Syn Invest	PICC P&C	Alps Alpine	First Care		
Date of the share subscription agreement(s)	September 15, 2015 and April 27, 2016	September 15, 2015 and April 27, 2016	September 15, 2015	December 23, 2016	December 23, 2016	December 13, 2019		
Shares in our Company being subscribed for	17,340,000 Class A Ordinary Shares	3,400,000 ordinary Shares	8,500,000 ordinary Shares	20,400,000 Class B Ordinary Shares	1,360,000 Class B Ordinary Shares	12,945,758 Class C Ordinary Shares		
Shares immediately following the Share Subdivision	86,700,000 Class A Ordinary Shares ⁽³⁾	17,000,000 ordinary Shares ⁽³⁾	42,500,000 ordinary Shares ⁽³⁾	102,000,000 Class B Ordinary Shares ⁽³⁾	6,800,000 Class B Ordinary Shares ⁽³⁾	64,728,790 Class C Ordinary Shares ⁽³⁾		
Total consideration paid	US\$51,000,000	US\$10,000,000	US\$25,000,000	US\$60,000,000	US\$4,000,000	U.S. dollar equivalent of RMB350,000,000 (equivalent to approximately US\$49,997,817)		
Date on which investment was fully settled	July 6, 2016	July 4, 2016	December 31, 2015	January 3, 2017	January 10, 2017	January 23, 2020		
Basis of consideration	Investors with refer	The relevant consideration was determined after arm's length negotiations between our Company and the Pre-IPO Investors with reference to the financial performance and the business valuation of our Company, the timing of the investments, the status of our business and operation and our future prospects.						
Cost per share	US\$0.59	US\$0.59	US\$0.59	US\$0.59	US\$0.59	US\$0.77		
Post-money valuation of the Company	US\$359 million	US\$359 million	US\$359 million	US\$359 million	US\$359 million	US\$551 million		
Discount to the Offer Price ⁽¹⁾	13.4%	13.4%	13.4%	13.4%	13.4%	N/A		
Lock-up	Subject to lock-up arrangements ending on the date which is six months after the Listing Date	Not subject to lock-up	Subject to lock-up arrangements ending on the date which is six months after the Listing Date	Not subject to lock-up	Subject to lock-up arrangements ending on the date which is six months after the Listing Date	Subject to lock-up arrangements ending on the date which is six months after the Listing Date		

Use of proceeds The proceeds have been fully utilized for contribution into our Group as investment capital to be used for business expansion, capital expenditures and general working capital requirements.

Pre-IPO Investor	Kingset Ventures	Noble Investment	Syn Invest	PICC P&C	Alps Alpine	First Care
Strategic benefits of the investments brought to the Company	Our Directors are of the Investors' investments in strength and prospects.					
Shareholding in our Company immediately before the Global Offering	12.16%	2.38%	5.96%	14.30%	0.95%	9.08%
Shareholding in our Company immediately after the Global Offering ⁽²⁾	10.30%	2.02%	5.05%	12.12%	0.81%	7.69%

Notes:

(1) Assuming the Global Offering will be conducted at the midpoint of the Offer Price range, being HK\$5.34.

- (3) Ordinary Shares, Class A ordinary Share, Class B ordinary Share and Class C ordinary Shares are the same class of Shares, namely ordinary Shares of our Company which were authorized and issued in different rounds of pre-IPO investments.
- (4)Kingset Ventures, Noble Investment and Syn Invest are financial and passive investors of our Company and their investments in the Company's Shares in September 2015 and April 2016 were based on arm's length negotiation among the parties after taking into consideration of, among others, the financial performance of our Company prior to the date of the respective share subscription agreements, business valuation of our Company, the timing of the investments, the status of business and operation and our future prospects. In the meantime, PICC P&C and Alps Alpine are strategic investors of the Company which were expected to create synergies with our business, and their investment in the Company's Shares in December 2016 have referenced the valuation of the Company in the last round of investment in September 2015 and April 2016, as the cost per share for the subscription of the Company's Shares was determined among the parties in July 2016 in the term sheet entered into by the Company, PICC P&C and Alps Alpine. In addition, PICC P&C and Alps Alpine, as strategic investor of the Company, do not have certain special rights, e.g. divestment rights, enjoyed by our financial investors, as they are expected to have long term cooperation with us in various aspects. In light of the above, the post-money valuations and the discount to the Offer Price were the same among these Pre-IPO Investors based on their commercial negotiation with the Company considering the nature of their investment even though their share subscription agreements were entered into in different time periods.

Special Rights

Pursuant to the Pre-IPO Shareholders' Agreement, some of the Pre-IPO Investors were granted certain special rights in relation to our Company, including, among others, divestment rights, director nomination rights, anti-dilution rights, customary rights of first refusal, co-sale rights, pre-emptive rights and information and inspection rights. Certain special rights (including the divestment rights) have been terminated immediately before our Company's listing application and all remaining special rights will be terminated upon Listing.

⁽²⁾ Presuming the Assumptions.

Information about the Pre-IPO Investors

Save as disclosed herein, (i) each of the Pre-IPO investors does not have any past or present relationship with any other Pre-IPO investors and their respective ultimate beneficial owners; and (ii) each of the Pre-IPO investors does not have any past or present relationships with our Company and subsidiaries, their respective controlling shareholders, directors, senior management or any of their respective associates.

Kingset Ventures

Kingset Ventures, a company incorporated in the BVI, is a group member of Hony Capital. Hony Capital, founded in 2003 and sponsored by Legend Holdings (聯想控股), is a leading investment management firm. It has invested in over 100 companies in areas of pharmaceutical and healthcare, consumer products, food and beverage, entertainment, environmental protection and new energy, as well as machinery and equipment manufacturing. Hony Capital and its group members manage assets on behalf of institutional clients such as foundations, sovereign wealth funds, university endowments and family offices.

Noble Investment

Noble Investment, a company incorporated in the Cayman Islands, is ultimately controlled by The Goldman Sachs Group, Inc., a company incorporated under the laws of Delaware and whose shares are listed on the New York Stock Exchange (ticker symbol: GS). The Goldman Sachs Group, Inc. is a leading global investment banking, securities and investment management firm that provides a wide range of financial services to a substantial and diversified client base that includes corporations, financial institutions, governments and individuals.

Syn Invest

Syn Invest is a company established in the BVI and fully owned by Shenzhen Synergetic Hechuang Investment Management Partnership (Limited Partnership) (深圳市協同禾創投資管 理合夥企業(有限合夥)) ("Synergetic Hechuang"). Synergetic Hechuang is a limited partnership established in the PRC. It is managed by its general partner, Synergetic Innovation Fund Management Co., Ltd. (協同創新基金管理有限公司) ("SIFMC") and owned as to 80% by Shanghai Gopher Xinmian Investment Center (Limited Partnership) (上海歌斐信勉投資中 心(有限合夥)) ("Shanghai Gopher Xinmian") controlled by Chinese investor Ms. Wang Jingbo (汪靜波), 19.8% by Ms. LI Qi (李琦) and 0.2% by Shenzhen Synergetic Heshun Investment Partnership (Limited Partnership) (深圳市協同禾順投資合夥企業(有限合夥)) ("Synergetic Heshun"). SIFMC, a professional investment fund management company, has a registered capital of RMB117.7 million and is headquartered in Shenzhen, with branches in Beijing, Wuhan, and Luxembourg. It specializes in investment management, capital markets operations, mergers and acquisitions, equity investment, incubation services, real estate investment and financing advising and consulting. Both SIFMC and Synergetic Heshun are ultimately beneficially owned by Chinese investor Dr. Wanshou Li (李萬壽).

PICC P&C

PICC P&C, established in the PRC in July 2003, is the largest property and casualty insurance company in the PRC. PICC P&C was listed on the Main Board of the Stock Exchange on November 6, 2003 (stock code: 02328), being the first overseas listed financial company in the PRC.

Alps Alpine

Alps Alpine is a company established in Japan whose shares are listed on the Tokyo Stock Exchange (stock code: 6770). Alps Alpine is a leading manufacturer of electronic components and automotive infotainment systems. Alps Alpine and its affiliates currently operate in 26 countries and regions, supplying approximately 40,000 different products and solutions to around 2,000 companies worldwide. Those offerings include devices such as switches, sensors, data communication modules, touch input panels, actuators and power inductors, as well as systems and services such as digital type keys based on smartphone app and blockchain technology, and remote monitoring.

First Care

First Care is a company incorporated in the Cayman Islands and principally engaged in investment activities. It is owned as to 70% by Suzhou 6 Dimensions Investment Partnership (蘇州通和毓承投資合夥企業(有限合夥)) ("Suzhou 6 Dimensions") and 30% by Suzhou Frontline Phase II Venture Capital Partnership (蘇州通和二期創業投資合夥企業(有限合夥)) ("Suzhou Frontline II"). Suzhou 6 Dimensions and Suzhou Frontline II and their affiliates have an aggregate of approximately RMB3.7 billion of assets under management. Suzhou 6 Dimensions is controlled by its general partner, Suzhou Tongyu Investment Management (蘇州通毓投資管理合夥企業(有限合夥)) ("Suzhou (Limited Partnership) Partnership Tongyu"). Suzhou 6 Dimensions has 13 limited partners, the largest of which is Suzhou Innovative Industry Development Guiding Fund (Limited Partnership) (蘇州市創新產業發展引 導基金 (有限合夥)), a state-owned fund, holding approximately 19.5% of its partnership interest, and each of the other 12 limited partners of Suzhou 6 Dimensions holds less than 15% of its partnership interest. Suzhou Frontline II is controlled by its general partner, Suzhou Fuyan Venture Capital Management Partnership (Limited Partnership) (蘇州富沿創業投資管理 合夥企業(有限合夥)) ("Suzhou Fuyan"). Suzhou Frontline II has 15 limited partners, the largest of which is Suzhou Industrial Park Guochuang Tonghe Equity Investment Partnership (Limited Partnership) (蘇州工業園區國創通和股權投資合夥企業 (有限合夥)), beneficially owned by Aeon Life Insurance Company Limited (百年人壽保險股份有限公司), with Dalian Wanda Group Co., Ltd. (大連萬達集團股份有限公司) being its single largest shareholder holding approximately 11.5% of its equity shares, holding approximately 18.1% of its partnership interest and each of the other 14 limited partners of Suzhou Frontline II holds less than 15% of its partnership interest. Both of Suzhou Tongyu and Suzhou Fuyan are in turn controlled by their general partner, Suzhou Yunchang Investment Consulting Limited (蘇州蘊 長投資諮詢有限公司) ("Suzhou Yunchang"), a company ultimately beneficially owned by Mr. CHEN Ziqing (陳梓卿). Suzhou 6 Dimensions, Suzhou Frontline II, Suzhou Tongyu, Suzhou

Fuyan and Suzhou Yunchang are referred to as "6 Dimensions Entities". 6 Dimensions Entities are global investment platforms with a focus on innovative life science companies in the PRC and the United States. The portfolio companies of 6 Dimensions Entities include, among others, CStone Pharmaceuticals, Hua Medicine, Ocumension Therapeutics, 111, Inc., Kymera Therapeutics, iTeos Therapeutics, Ideaya Biosciences, Fulcrum Therapeutics, TCR² Therapeutics, Viela Bio, Inc., Innovent Biologics, Inc. and Shenzhen Kangtai Biological Products Co., Ltd., all of which are biotech or pharmaceutical companies.

Public Float

Save for PICC P&C and Kingset Ventures, upon completion of the Global Offering and presuming the Assumptions, none of the Pre-IPO investors are core connected persons (as defined under the Listing Rules) of our Company and the subscriptions of the Shares by the Pre-IPO Investors are not financed directly or indirectly by a connected person of our Company. Therefore, save for PICC P&C and Kingset Ventures, the Shares held by the Pre-IPO investors, representing 15.56% of our enlarged issued share capital presuming the Assumptions, will be counted towards public float of our Company.

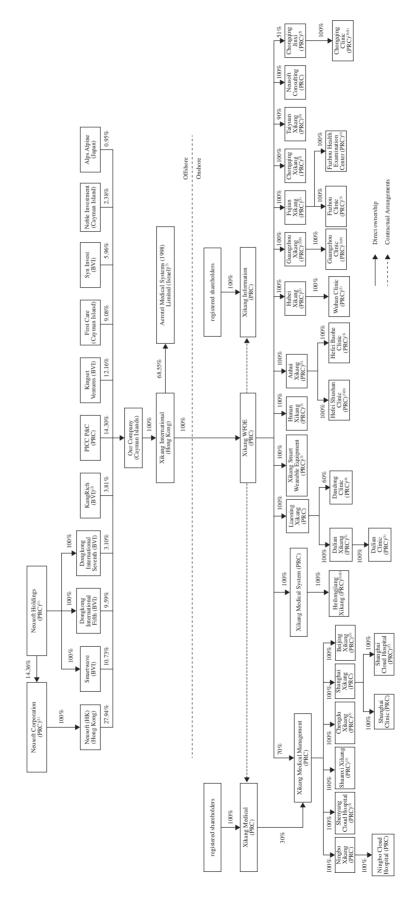
Compliance with Interim Guidance and Guidance Letters

The Sole Sponsor confirm that the Pre-IPO Investments are in compliance with (i) the Interim Guidance on Pre-IPO Investments issued by the Stock Exchange on October 13, 2010 and the Guidance Letter HKEX-GL29-12 reproducing the same issued by the Stock Exchange in January 2012 and updated in March 2017; and (ii) the Guidance Letter HKEX-GL43-12 issued by the Stock Exchange in October 2012 and updated in July 2013 and March 2017.



In preparation for the Global Offering, we have effected the Reorganization as described below.

The following chart illustrates our shareholding structure prior to the Reorganization:



HISTORY, REORGANIZATION AND CORPORATE STRUCTURE

- shareholder holding approximately 14.36% of its total shares. Neusoft Holdings holds 100% equity interests in Smartwave, Dongkong International Fifth and Dongkong Neusoft Corporation does not have any controlling shareholder or actual controller. As of the Latest Practicable Date, Neusoft Holdings was Neusoft Corporation's single largest International Seventh respectively through various intermediary entities. See "Substantial Shareholders" and "Relationship with Neusoft Corporation and Neusoft Holdings" for letails of the shareholding structure of Neusoft Holdings. Ξ
- 商務諧詢有限公司) ("Shenyang Ruiqian"), which is held as to 50% by Ms. Zong Wenhong, our executive Director and chief executive officer, and 50% by Dr. Wang Nan, our benefit of its employees. As of the Latest Practicable Date, all the underlying restricted share units under the 2016 RSU Scheme have been granted to 103 employees of the Company, and held by KangRich as the shareholding platform on behalf of these employees. Since each of Ms. Zong Wenhong and Dr. Wang Nan is able to control 50% of 4,429,000 Shares of the Company before the Reorganization are held by KangRich, which is wholly owned by Beijing Kangji Management Consulting Partnership (Limited non-executive Director, and the limited partners of Beijing Kangji are five limited partners each holding 19.9975% interest in Beijing Kangji (the "Five LPs of Kangji") and Shenyang Ruiqian which is interested in 0.02% in Beijing Kangji. The partners of the Five LPs of Kangji are a total of 103 employees of the Company, including Ms. Zong Wenhong, our Executive Director and chief executive officer. None of the 103 employees of the Company is entitled to significant economic interests in the Five LPs of Kangji. Such 4,429,000 Shares held by KangRich were issued pursuant to a restricted share unit scheme (the "2016 RSU Scheme") of the Company adopted in August 2016 for the the voting power in Shenyang Ruidian, which is the general partner of Beijing Kangji, Ms. Zong Wenhong and Dr. Wang Nan are deemed to be interested in the 4,429,000 Shares Partnership) (北京康驥管理諮詢合夥企業(有限合夥), "Beijing Kangji"). The general partner of Beijing Kangji is Shenyang Ruiqian Business Consulting Co., Ltd. (瀋陽睿前 neld by KangRich. As such, KangRich is not considered as a member of "the public" for the purpose of Rule 8.24 of the Listing Rules. 3
- refers to Dalian Xikang Health Management Consulting Co., Ltd. (大連熙康健康管理諮詢有限公司); (xiii) Hefei Shushan Clinic refers to Hefei Shushan Xikang Health 門診部有限公司); (xvi) Guangzhou Clinic refers to Guangzhou Haizhu Xikang Clinic Co., Ltd. (廣州海珠熙康門診部有限公司); (xvii) Fuzhou Clinic refers to Fuzhou Cangshan Xikang Comprehensive Clinic Co., Ltd. (福州倉山區熙康綜合門診部有限公司); (xviii) Fuzhou Health Examination Center refers to Fuzhou Xikang Health Examination Center Co., Ltd. (福州熙康健康體檢中心有限公司) ("Fuzhou Health Examination Center"); (xix) Chongqing Clinic refers to Chongqing Jinxi Traditional Chinese and Western (i) Xikang Smart Wearable Equipment refers to Neusoft Xikang (Ningbo) Smart Wearable Equipment Co., Ltd. (東軟熙康(寧波)智能可穿戴設備有限公司); (ii) Hunan Xikang refers to Hunan Xikang Health Management Co., Ltd. (湖南熙康健康管理有限公司) ("Hunan Xikang"); (iii) Anhui Xikang refers to Anhui Xikang Health Management Co., Ltd. (安徽熙康健康管理有限公司); (iv) Hubei Xikang refers to Hubei Xikang Health Management Co., Ltd. (湖北熙康健康管理有限公司) ("Hubei Xikang"); (v) Guangzhou Xikang refers to Guangzhou Xikang Health Technology Co., Ltd. (廣州熙康健康科技有限公司) ("Guangzhou Xikang"); (vi) Fujian Xikang refers to Fujian Xikang Health Management Service Co., Ltd. (福建熙康健康管理服務有限公司) ("Fujian Xikang"); (vii) Chongqing Xikang refers to Chongqing Xikang Health Technology Co., Ltd. (重慶 熙康健康科技有限公司); (viii) Beijing Xikang refers to Beijing Neusoft Xikang Health Management Co., Ltd. (北京東軟熙康健康管理有限公司); (ix) Shaanxi Xikang refers to Shaanxi Xikang Health Management Co., Ltd. (陝西熙康健康管理有限公司); (x) Shenyang Cloud Hospital refers to Shenyang Xikang Cloud Hospital Co., Ltd. (瀋陽熙康 霎醫院有限公司); (xi) Chengdu Xikang refers to Chengdu Neusoft Xikang Health Management Service Co., Ltd. (成都東軟熙康健康管理服務有限公司); (xii) Dalian Xikang Examination Outpatient Department Co., Ltd. (合肥蜀山熙康健康體檢門診部有限公司) ("Hefei Shushan Clinic"); (xiv) Hefei Baohe Clinic refers to Hefei Baohe Xikang Comprehensive Clinic Co., Ltd. (合肥包河熙康综合門診部有限公司); (xv) Wuhan Clinic refers to Wuhan Jinghan Xikang Comprehensive Clinic Co., Ltd. (武漢京漢熙康综合 Medicine Clinic Co., Ltd. (重慶金熙中西醫結合門診部有限公司) ("Chongqing Clinic"); (xx) Shanghai Cloud Hospital refers to Shanghai Lingang Xikang Cloud Hospital Co., Ltd. (上海臨港熙康雲醫院有限公司); (xxi) Dalian Clinic refers to Dalian Neusoft Xikang Comprehensive Clinic Co., Ltd. (大連東軟熙康综合門診部有限公司); (xxii) Heilongjiang Xikang refers to Heilongjiang Neusoft Xikang Technology Co., Ltd. (黑龍江東軟熙康科技有限公司) ("Heilongjiang Xikang"). \mathfrak{S}

We underwent the following steps in effecting the Reorganization:

Restructuring of Onshore Entities

To streamline our business operations and optimize our corporate structure for the purpose of the Listing, we transferred the equity interests in certain onshore entities to Jiangsu Lixin Technology Development Co., Ltd. (江蘇立新科技發展有限公司) ("**Jiangsu Lixin**"), an Independent Third Party. Details of the transfers are set out below:

Name	Place of establishment	Ownership prior to the Reorganization	Principal business activities	Transaction
Neusoft Consulting	PRC	Wholly owned by Xikang WFOE	Business operations are yet to commence	On April 20, 2021, Jiangsu Lixin, a company whose principal businesses include property management, engaged in a capital increase of RMB107.1 million in Neusoft Consulting to preserve and increase the value of Neusoft Consulting, following which Neusoft Consulting is owned as to 51% and 49% by Jiangsu Lixin and Xikang WFOE, respectively. The considerations were determined after arm's length negotiations between the parties and based on independent asset valuation of the properties of Neusoft Consulting.
Dalian Xikang	PRC	Wholly owned by Liaoning Xikang	Investment holding	On April 20, 2021, Liaoning Xikang transferred 100% of the equity interest in Dalian Xikang to Jiangsu Lixin at a consideration of RMB13 million. The considerations were determined after arm's length negotiations between the parties and based on independent asset valuation of the properties of Dalian Xikang.
Chongqing Xikang	PRC	Wholly owned by Xikang WFOE	Investment holding	On April 20, 2021, Xikang WFOE transferred 100% of the equity interest in Chongqing Xikang to Jiangsu Lixin at nil consideration.

Name	Place of establishment	Ownership prior to the Reorganization	Principal business activities	Transaction On April 20, 2021, Shanghai Xikang transferred 100% of the equity interest in Shanghai Cloud Hospital to Jiangsu Lixin at a consideration of RMB9.5 million. The considerations were determined after arm's length negotiations between the parties and based on independent asset valuation of the properties of Shanghai Cloud Hospital.		
Shanghai Cloud Hospital	PRC	Wholly owned by Shanghai Xikang	Business operations are yet to commence			
Hefei Baohe Clinic	PRC	An indirect wholly owned subsidiary of Xikang WFOE	Business operations are yet to commence	On April 20, 2021, Anhui Xikang transferred 100% of the equity interest in Hefei Baohe Clinic to Jiangsu Lixin at a consideration of RMB8.2 million. The considerations were determined after arm's length negotiations between the parties and based on independent asset valuation of the properties of Hefei Baohe Clinic.		
Fuzhou Health Examination Center	PRC	An indirect wholly owned subsidiary of Xikang WFOE	Business operations are yet to commence	On April 20, 2021, Fujian Xikang transferred 100% of the equity interest in Fuzhou Health Examination Center to Jiangsu Lixin at nil consideration.		
Beijing Xikang	PRC	Wholly owned by Xikang Medical Management	Business operations are yet to commence	On April 20, 2021, Xikang Medical Management transferred 100% of the equity interest in Beijing Xikang to Jiangsu Lixin at nil consideration.		

None of the above onshore entities were involved in any material non-compliance incidents or legal proceedings/disputes during the Track Record Period.

Transfer of equity interest in Chengdu Xikang by Xikang Medical Management to Xikang WFOE and Xikang Medical

Pursuant to (i) the Catalog of Industries for Guiding Foreign Investment (《外商投資產 業指導目錄》) promulgated in 2015 and 2017; (ii) the Special Management Measures (Negative List) for the Access of Foreign Investment《外商投資准入特別管理措施(負面清 單)》 promulgated in 2018, 2019, 2020 and 2021; (iii) the Interim Administrative Measures on Sino-Foreign Equity Medical Institutions and Sino-Foreign Cooperative Medical Institutions (《中外合資、合作醫療機構管理暫行辦法》); and (iv) the verbal consultation with an officer of the NHC conducted by the respective PRC legal advisors of our Company and the Sole Sponsor, except in Sichuan Province, foreign investors are not allowed to hold, either directly or indirectly, more than 70% equity interest in a "medical institution" established on or after April 10, 2015 in the PRC. Pursuant to the Administrative Measures on Sino-Foreign Equity Medical Institutions and Sino-Foreign Cooperative Medical Institutions of Sichuan Province (《四川省中外合資、合作醫療機構管理辦法》) and based on the telephone consultation with an officer of the Health Commission of Sichuan Province (四川省衛生健康委員會) conducted by the respective PRC legal advisors of our Company and the Sole Sponsor, foreign investors are not allowed to hold, either directly or indirectly, more than 90% equity interest in a medical institution in Sichuan Province ("Less Stringent Foreign Investment Restrictions in Sichuan **Province**"). For details, please see "Contractual Arrangements – Overview."

As advised by our PRC Legal Advisor, Chengdu Neusoft Xikang Health Management Service Co., Ltd. Gaoxin Ronghua North Road Comprehensive Clinic (成都東軟熙康健康管理 服務有限公司高新榮華北路綜合門診部), a branch company of Chengdu Xikang, is considered a "medical institution" in Sichuan Province and is subject to the Less Stringent Foreign Investment Restrictions in Sichuan Province. Prior to the Reorganization and in compliance with the applicable PRC laws and regulations, Chengdu Xikang was wholly owned by Xikang Medical Management, which is in turn owned as to 70% by Xikang WFOE. In order to narrowly tailor the Contractual Arrangements to the maximum extent in preparation for the Listing as required under the Listing Decision LD43-3, on April 30, 2021, Xikang Medical Management transferred 90% and 10% of the equity interest in Chengdu Xikang to Xikang WFOE and Xikang Medical at nil consideration.

Contractual Arrangements

In preparation of the Global Offering, on May 18, 2021, the Company terminated its previous contractual arrangements entered into between Xikang WFOE, each of Xikang Information and Xikang Medical and their respective shareholders (the "**Previous Contractual Arrangements**") and entered into a series of new contractual arrangements by and among (i) Xikang WFOE, Xikang Information, Ms. Zong Wenhong and Ms. Wang Shuli; and (ii) Xikang WFOE, Xikang Medical, Ms. Zong Wenhong and Ms. Wang Shuli, including the exclusive management consultancy and business cooperation agreement, exclusive option agreement, equity pledge agreement, spouse undertakings letter and power of attorney.

As advised by our PRC Legal Advisor, the PRC subsidiaries in our Group have obtained the requisite government approvals in respect of the Reorganization and the Reorganization complies with the relevant laws and regulations in all material respects.

SHARE OPTION SCHEMES

Pre-IPO SOS

The Pre-IPO SOS was adopted by our Board on March 29, 2019. The purpose of the Pre-IPO SOS is to achieve strategic goals and fuel the development of our Company by providing our Directors, senior management and employees with the opportunity to acquire proprietary interests in our Company.

As of the Latest Practicable Date, the options under the Pre-IPO SOS in respect of an aggregate of 15,918,500 Shares (or 79,592,500 Shares immediately following the Share Subdivision), representing approximately 9.45% of the Shares upon completion of the Global Offering presuming the Assumptions, have been granted to 376 Grantees, and all these options are still outstanding and unexercised. See "Statutory and General Information – D. Share Option Schemes – 1. Pre-IPO SOS" in Appendix IV for details.

Post-IPO SOS

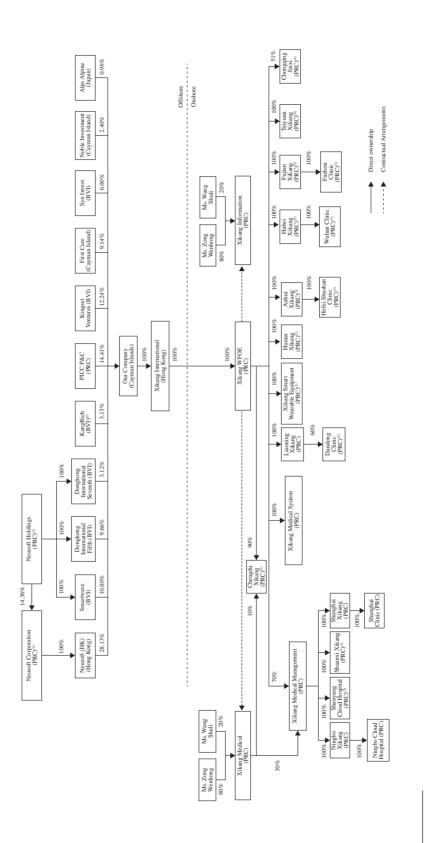
In order to provide incentives and rewards to participants for their contributions to, and continuing efforts to promote the interest of, the Company, we have adopted the Post-IPO SOS as approved by our Board on May 27, 2021. See "Statutory and General Information – D. Share Option Schemes – 2. Post-IPO SOS" in Appendix IV for details.

We will comply with Chapter 14A of the Listing Rules and other applicable Listing Rules when the options granted to connected persons under the Pre-IPO SOS and Post-IPO SOS are exercised.

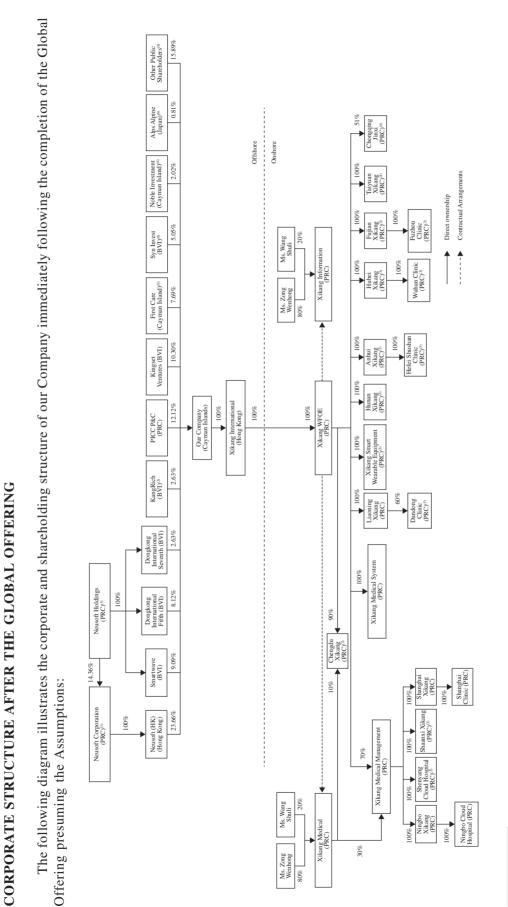


Corporate structure before the Global Offering

The following diagram illustrates the corporate and shareholding structure of our Company after the Reorganization but prior to the completion of the Global Offering:









The Shares held by First Care, Syn Invest, Noble Investment, Alps Alpine will be counted towards public float of our Company. The total public float of our Company upon the completion of the Global Offering will be 31.46% of our enlarged issued share capital of our Company presuming the Assumptions. :(9)

PRC REGULATORY REQUIREMENTS

M&A Rules

According to the Regulations on Mergers and Acquisitions of Domestic Companies by Foreign Investors (《關於外國投資者併購境內企業的規定》) (the "M&A Rules") jointly issued by MOFCOM, the State-owned Assets Supervision and Administration Commission of the State Council, the STA, the CSRC, the SAIC and the SAFE on August 8, 2006, effective as of September 8, 2006 and amended on June 22, 2009, a foreign investor is required to obtain necessary approvals when it (i) acquires the equity of a domestic enterprise so as to convert the domestic enterprise into a foreign-invested enterprise; (ii) subscribes the increased capital of a domestic enterprise so as to convert the domestic enterprise into a foreign-invested enterprise; (iii) establishes a foreign-invested enterprise through which it purchases the assets of a domestic enterprise and operates these assets; or (iv) purchases the assets of a domestic enterprise, and then invests such assets to establish a foreign-invested enterprise.

Our PRC Legal Advisor is of the opinion that, based on its understanding of the current PRC laws and regulations, approval from MOFCOM under the M&A Rules is not required because (i) our Xikang WFOE was not established through a merger or acquisition of equity interest or assets of a PRC domestic company owned by PRC companies or individuals as defined under the M&A Rules that are the beneficial owners of our Company, and (ii) no provision in the M&A Rules clearly classifies contractual arrangements as a type of transaction subject to the M&A Rules.

Foreign Investment into Medical Institutions and our Compliance with Relevant Rules

According to the Foreign Investment Orientation Provisions, which was promulgated by the State Council on February 11, 2002 and came into effect on April 1, 2002, projects with foreign investment shall fall into four categories, namely, encouraged, permitted, restricted and prohibited. The encouraged, restricted and prohibited projects with foreign investment shall be listed in the Catalog of Industries for Guiding Foreign Investment while any project not listed in the catalog is deemed to be a permitted project for foreign investment.

Medical institutions were not listed in restricted or prohibited category under the Catalog of Industries for Guiding Foreign Investment (amended in 2011) (《外商投資產業指導目錄 (2011年修訂)》), effective on January 30, 2012, the "2011 Catalog"). The Catalog of Industries for Guiding Foreign Investment (amended in 2015) (《外商投資產業指導目錄(2015 年修訂)》) (the "2015 Catalog") replaced the 2011 Catalog and categorized medical institution as an industry that falls into the restricted category for foreign investment since April 10, 2015.

We, through Xikang WFOE, established certain of our medical institutions, namely, Liaoning Neusoft Xikang Health Management Co., Ltd. Wenti Road Comprehensive Clinic (遼 寧東軟熙康健康管理有限公司文體路綜合門診部), a branch company of Liaoning Xikang, Hunan Xikang Health Management Co., Ltd. Renshu Xikang Comprehensive Clinic (湖南熙康 健康管理有限公司仁術熙康綜合門診部), a branch company of Hunan Xikang, Wuhan Clinic, Hefei Shushan Clinic and Fuzhou Clinic between January 30, 2011 and April 10, 2015 according to the then effective 2011 Catalog. On April 16, 2021, the respective PRC legal advisors of our Company and of the Sole Sponsor conducted telephone consultation with an officer of the NHC who verbally confirmed that, (i) foreign investors may indirectly establish medical institutions through an ownership structure between January 30, 2011 and April 10, 2015 in the PRC and may hold 100% equity interests of such medical institutions, and (ii) such ownership structure is in compliance with the then effective rules and no need to be further adjusted though the 2015 Catalog was promulgated there after. Accordingly, we may continue owning and operating the medical institutions stated above through Xikang WFOE. Please refer to the "Corporate Structure after the Global Offering" for further details.

Following the issue of the 2015 Catalog, operation of "medical institution" established on or after April 10, 2015 in the PRC falls within the "restricted category" for foreign investment under the PRC laws and we operate our medical institutions through Contractual Arrangement. For further details, please refer to "Contractual Arrangement – Overview".

RELATIONSHIP WITH NEUSOFT CORPORATION AND NEUSOFT HOLDINGS

As of the Latest Practicable Date, (i) Neusoft Corporation, our largest Shareholder, indirectly held approximately 28.13% interest of our issued share capital through Neusoft (HK), and (ii) Neusoft Holdings, our second largest Shareholder, indirectly held approximately 23.58% interest of our issued share capital through Smartwave, Dongkong International Fifth and Dongkong International Seventh.

There is a clear delineation of businesses of Neusoft Corporation, Neusoft Holdings and their respective close associates with those operated by our Group. As of the Latest Practicable Date, each of Neusoft Corporation and Neusoft Holdings and their close associates did not operate business that competes or potentially competes with our Group's business. Please see below main business of Neusoft Corporation and Neusoft Holdings, as well as the shareholding relationships among our Company, Neusoft Corporation and Neusoft Holdings.

Neusoft Corporation

Neusoft Corporation is a company listed on the Shanghai Stock Exchange (stock code: 600718) principally engaged in software and IT service industry. According to Neusoft Corporation's interim report for the first half year of 2023, as of June 30, 2023, Neusoft Corporation is owned by Neusoft Holdings and numerous institutional investors, such as Northeastern University Technology Industry Group Co., Ltd. (東北大學科技產業集團有限公司), Alpine Electronics (China) Co., Ltd. (阿爾派電子(中國)有限公司), Alpine Electronics, Inc., SAP SE, as well as other public shareholders, totaling 73,941 shareholders. Neusoft Holdings was Neusoft Corporation's single largest shareholder holding approximately 14.36% of its total shares, and the shareholding percentages of the other top nine shareholders of Neusoft Corporation ranged from approximately 0.6490% to 6.4845% as of June 30, 2023. Therefore, Neusoft Corporation does not have any controlling shareholder or actual controller. Dr. Liu, the chairman of our Board and a non-executive Director, is also the chairman of Neusoft Corporation.

Neusoft Holdings

Neusoft Holdings is an investment holding company and it invests in four primary industries: education, IT services, medical devices, and healthcare services. As of the Latest Practicable Date, Neusoft Holdings and its close associates did not operate business that competes or potentially competes with that of our Group. Specifically,

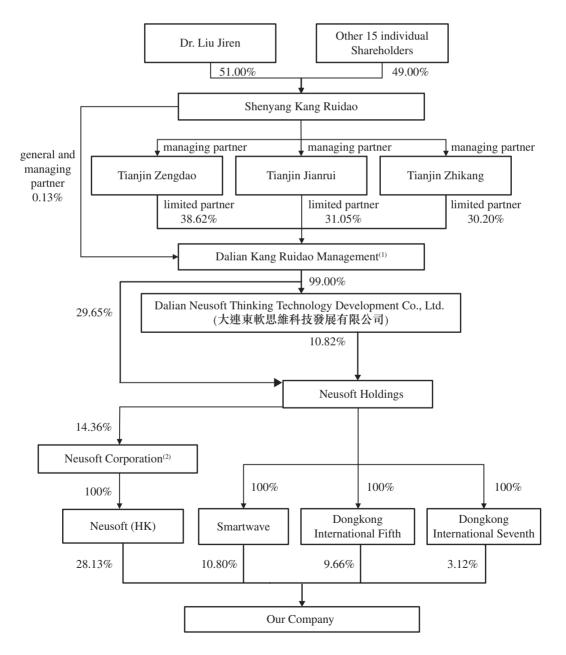
• Neusoft Medical Systems Co., Ltd. (東軟醫療系統股份有限公司) ("Neusoft Medical"), a company in which Neusoft Corporation held 29.94% of equity interests and Neusoft Holdings held 15.51% of equity interests, is a leading provider of medical imaging solutions and services, and mainly provides digital medical devices for diagnosis and treatment, intelligent imaging services, imaging-based clinical solutions and medical image R&D services. Neusoft Medical focuses on developing, manufacturing and distributing a comprehensive range of advanced, technology-enabled imaging, therapeutic and diagnostic products (such as radiographic equipment and diagnostic ultrasound equipment) to healthcare providers. Its customers mainly include hospitals and other medical institutions. Meanwhile, our Group is devoted to offering cloud hospital platform services, Internet medical

RELATIONSHIP WITH NEUSOFT CORPORATION AND NEUSOFT HOLDINGS

services and health management services to our customers. As such, our service can be clearly delineated from the products of Neusoft Medical and there is no competition or potential competition between the business of our Group and that of Neusoft Medical;

• Neusoft Healthcare Management Co., Ltd. (東軟健康醫療管理有限公司) ("Neusoft Healthcare Management"), a wholly-owned subsidiary of Neusoft Holdings. It is mainly engaged in, by itself and through its operating subsidiaries, the establishment and daily management of offline cardiovascular and dental hospitals and the provision of logistic support to these hospitals, all of which do not operate business that competes or potentially competes with that of our Group.

Set forth below is a simplified organizational chart showing the shareholding relationships among our Company, Neusoft Corporation and Neusoft Holdings.



RELATIONSHIP WITH NEUSOFT CORPORATION AND NEUSOFT HOLDINGS

Note:

- As of the Latest Practicable Date, Shenyang Kang Ruidao Consulting Co., Ltd. (瀋陽康睿道諮詢有限公司) (1)("Shenyang Kang Ruidao") is the general and managing partner of Dalian Kang Ruidao Management Consulting Centre (Limited Partnership) (大連康睿道管理諮詢中心(有限合夥)) ("Dalian Kang Ruidao Management"), holding approximately 0.13% of its partnership interest. Other three limited partners, including Tianjin Zengdao Management Consultancy Center (Limited Partnership) (天津增道管理諮詢中心(有 限合夥)) ("Tianjin Zengdao"), Tianjin Jianrui Management Consultancy Center (Limited Partnership) (天津 簡睿管理諮詢中心(有限合夥)) (formerly known as Dalian Jianrui Management Consultancy Center (Limited Partnership) (大連簡睿管理諮詢中心(有限合夥)) ("Tianjin Jianrui") and Tianjin Zhikang Management Consultancy Center (Limited Partnership) (天津智康管理諮詢中心(有限合夥)) (formerly known as Dalian Fukang Engineering Technical Consultancy Center (Limited Partnership) (大連阜康工程技術諮詢中心(有限合 夥)) ("Tianjin Zhikang") held 38.62%, 31.05% and 30.20% of the partnership interests in Dalian Kang Ruidao Management, respectively. Shenyang Kang Ruidao is the managing partner of Tianjin Zengdao, Tianjin Jianrui and Tianjin Zhikang. Dr. Liu held 51% of the total shares of Shenyang Kang Ruidao. As such, Dr. Liu effectively controls Dalian Kang Ruidao Management, which is interested in, directly and indirectly, 40.47% of the total shares of Neusoft Holdings.
- (2) As of the Latest Practicable Date, Dr. Liu directly held 0.39% of equity interests in Neusoft Corporation.

OVERVIEW

Our Company

We developed China's first city-specific cloud hospital platform, according to Frost & Sullivan, and nurtured a cloud hospital network that connects local governments, medical institutions, patients and insurers to enable equitable access to medical resources and more effective and efficient delivery of healthcare. Through the cloud hospital network, we facilitate the delivery of Internet medical services, including online hospital services, remote medical services, smart family doctor services and Internet home care services. We also provide health management services and offer smart healthcare products. According to Frost & Sullivan, as of March 31, 2023, we were the largest cloud hospital network in China in terms of the number of cities covered.

Digital healthcare is the integration of information technology with medical resources and practices to create new healthcare service platforms and infrastructure, and to enable stakeholders to deliver more precise and customized care with improved quality and equitable access. Through digital healthcare, we help relevant stakeholders realize healthcare transformation, to achieve digital connection between online and offline settings, inside and outside of medical institutions and among medical institutions, and solve diverse and systemic problems facing the healthcare system. We believe that the core value of cloud-based healthcare should reside with empowering all participants in the healthcare system, to align with all relevant stakeholders' interests without disrupting the system as a whole.

As of December 31, 2020 and March 31, 2023, our network grew from 24 to 29 city-specific cloud hospital platforms in China. As of the same dates, 1,796 to 2,500 hospitals were connected to our cloud hospital network, respectively. In 2020, 2021 and 2022 and the three months ended March 31, 2022 and 2023, approximately 512,900, 1,111,400, 1,674,000, 288,000 and 374,000 total online consultations took place over our platforms, respectively, and approximately 925,800, 787,000, 839,000, 190,000 and 178,000 prescriptions were processed over our platforms, respectively. During the same years, the volume of our remote medical services was approximately 701,000, 860,600, 1,067,000, 161,000 and 369,000, respectively, the volume of our smart family doctor services was approximately 1,417,600, 2,306,600, 5,218,000, 146,000 and 572,000, respectively, and the volume of Internet home care services was approximately 16,400, 29,900, 54,000, 10,000 and 18,000 over our platforms, respectively. Meanwhile, in 2020, 2021 and 2022 and the three months ended March 31, 2022 and 2023, the volume of our health management services was approximately 475,000, 525,900, 480,000, 53,000 and 71,000, respectively.

We believe our cloud hospital platforms can generate strong network effects as more hospitals and other participants join our platforms over time to expand the depth and breadth of medical resources available and extend their reach to an ever-larger group of healthcare consumers, resulting in a virtuous cycle in sustaining our growth.

In 2020, 2021 and 2022 and the three months ended March 31, 2022 and 2023, our revenue was RMB503.0 million, RMB614.3 million, RMB687.4 million, RMB106.5 million and RMB82.2 million, respectively.

Our Solutions

We have created a portfolio of solutions designed to empower the participants in the healthcare system to improve overall efficiency and effectiveness. In particular, our solutions encompass the following:

Cloud Hospital Platform Services. We provide local governments, medical institutions and insurers with: (i) platform construction services that construct or upgrade cloud hospital platforms for local governments or independent cloud hospital systems for large medical institutions; and (ii) platform connection services that connect medical institutions to our cloud hospital platforms, which enable them to provide Internet medical services.

Our cloud hospital platforms typically offer six function modules, namely the online hospital services module, remote medical services module, family doctor services module, Internet nursing care services module, health management services module and chronic disease management services module. Customers are able to choose one or a bundle of such modules to be implemented in their cloud hospital platforms. These modules are developed by us, and the functions of such modules can be modified and tailored to address various healthcare needs. We generally adopt a cost-plus pricing strategy for the cloud hospital platform services. As of December 31, 2020 and March 31, 2023, our network grew from 24 to 29 city-specific cloud hospital platforms in China. As of the same dates, 1,796 to 2,500 hospitals were connected to our cloud hospital network, respectively. As of March 31, 2023, there were 35,600 medical institutions connected to our platform, the majority of which were in the public sector. In 2020, 2021 and 2022 and the three months ended March 31, 2022 and 2023, we generated 84.4%, 54.8%, 71.0%, 86.6% and 50.6% from our cloud hospital platform services offered via city-specific cloud hospital platforms, respectively.

Internet Medical Services. Supported by our cloud hospital platforms, third-party and our own medical institutions can provide online and offline integrated Internet medical services consisting of online hospital services, remote medical services, smart family doctor services and Internet home care services.

The online hospital services, including smart hospital services, online medical consultation and prescription processing and value-added follow-up management services, mainly focus on patients' consultations and management in respect of chronic diseases and are designed to increase patients' stickiness through high value-added services that are not available in the traditional offline hospital setting, especially through leveraging our participation in specialty medical consortiums.

The remote medical services help primary medical institutions expand their service capabilities to provide remote diagnosis, remote consultation and bidirectional referral services so as to achieve the same coverage and quality of care as large hospitals.

The smart family doctor services help patients and other healthcare consumers to sign up family doctors, which are typically general practitioners of primary medical institutions, to acquire personalized healthcare solutions.

The Internet home care services enable nurses to utilize their fragmented spare time to provide professional care services at the patient's premises, thereby extending nursing care from hospitals to households.

In 2020, 2021 and 2022 and the three months ended March 31, 2022 and 2023, approximately 512,900, 1,111,400, 1,674,000, 288,000 and 374,000 total online consultations took place over our platforms, respectively, and approximately 925,800, 787,000, 839,000, 190,000 and 178,000 prescriptions were processed over our platforms, respectively. During the same years, the volume of our remote medical services was approximately 701,000, 860,600, 1,067,000, 161,000 and 369,000, respectively, the volume of our smart family doctor services was approximately 1,417,600, 2,306,600, 5,218,000, 146,000 and 572,000, respectively, and the volume of Internet home care services was approximately 16,400, 29,900, 54,000, 10,000 and 18,000 over our platforms, respectively. In 2020, 2021 and 2022 and the three months ended March 31, 2022 and 2023, we generated 95.0%, 93.0%, 95.6%, 94.5% and 94.3% from our Internet medical services offered via city-specific cloud hospital platforms, respectively.

• Health Management Services. We provide integrated health management services to institutional and individual clients through our own medical institutions. Our institutional clients typically are government agencies, corporations, banks and insurers, who purchase our services for the benefit of their employees.

In particular, we offer comprehensive health management services, which mainly include offline health check-ups through our own medical institutions and online health management services including virtual well-being tutorials and lifestyle planning recommendations provided by our online health management professionals. Meanwhile, we provide chronic disease management services, which mainly include chronic disease condition monitoring, healthcare news feed services and intervention planning services based on individuals' chronic disease conditions.

In 2020, 2021 and 2022 and the three months ended March 31, 2022 and 2023, the volume of our health management services was approximately 475,000, 525,900, 480,000, 53,000 and 71,000, respectively. During the same periods, the revenue contribution from institutional clients for this segment was 87.0%, 85.5%, 85.7%, 43.4% and 75.5%, respectively.

• Smart Healthcare Products. We mainly offer Digital Clinic and Digital Pharmacy products and All-in-One Healthcare Devices to local governments and primary medical institutions as well as other smart healthcare devices to corporations and individuals to cover various healthcare needs under different settings.

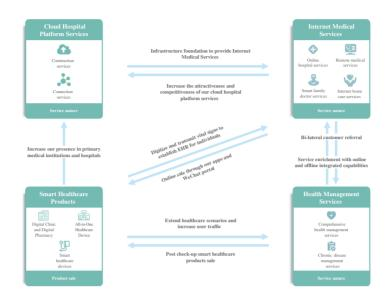
For local government and primary medical institutions, our smart healthcare product offerings mainly include Digital Clinic and Digital Pharmacy products and All-in-One Healthcare Devices, among other things. These products are integrated into our cloud hospital platforms and digitize and transmit vital signs and test results to our platform, to facilitate remote medical consultations, drug delivery and establish EHRs for individuals. In 2020, 2021 and 2022 and the three months ended March 31, 2022 and 2023, the sales volumes of our Digital Clinic and Digital Pharmacy products were 191, 188, 178, 15 and 13, respectively. In the same years, the sales volumes of our All-in-One Healthcare Devices were 1,994, 4,144, 815, 236 and 33, respectively. In general, the sales price of a standard set of our Digital Clinic and Digital Pharmacy products ranges from RMB50,000 to RMB200,000, and the sales price of our All-in-One Healthcare Device products ranges from RMB5,000 to RMB20,000.

We also provide corporations and individuals with our smart healthcare devices, which mainly include smart blood pressure monitors, smart blood glucose meters, and smart wearables, among others. These devices allow patients or healthcare consumers and their family members to better monitor and manage health. We typically have a fixed purchase price for the smart healthcare devices.

The following table sets forth our revenue breakdown by business line for the periods indicated:

	Year ended December 31,					Three Months ended March 31,				
	2020)	2021		2022	!	2022	2	2023	
				(RMB in th	nousands, exc	ept for perce	ntages)			
							(unaudi	ted)		
Cloud hospital platform										
services	78,611	15.6%	127,967	20.8%	122,369	17.8%	13,659	12.8%	9,274	11.3%
Internet medical services	55,057	11.0%	93,407	15.2%	137,834	20.1%	29,353	27.6%	33,018	40.2%
- Online hospital services .	49,240	9.8%	80,144	13.0%	117,972	17.2%	25,789	24.2%	25,794	31.4%
- Remote medical services .	4,325	0.9%	10,248	1.7%	13,871	2.0%	2,321	2.2%	4,915	6.0%
- Smart family doctor										
services	-	-	-	-	-	-	-	-	-	-
- Internet home care										
services	1,492	0.3%	3,015	0.5%	5,991	0.9%	1,243	1.2%	2,309	2.8%
Health management services .	222,465	44.2%	240,918	39.2%	209,199	30.4%	20,702	19.4%	35,411	43.1%
Smart healthcare products	146,875	29.2%	152,010	24.8%	218,013	31.7%	42,781	40.2%	4,466	5.4%
Total	503,008	100.0%	614,302	100.0%	687,415	100.0%	106,495	100.0%	82,169	100.0%

The following diagram illustrates the relationships among our four business segments and the synergistic effects generated among them:



Our solutions are designed to generate synergistic effects among themselves. Our cloud hospital platform services, serving as the entry point of our solutions, connect healthcare participants to our cloud infrastructure, thereby allowing them access to our SaaS tools and medical service modules. The Internet medical services empower medical institutions to offer convenient and one-stop online and offline integrated healthcare services inside and outside of medical institutions to patients. We also provide integrated health management services through our own medical institutions to individuals and institutional clients, so as to enable them or their employees to manage health. Furthermore, the smart healthcare products have enriched the healthcare scenarios so that our solutions can benefit the end patients and healthcare consumers, and created room for us to further enrich our service offerings. We expect our solutions to further attract healthcare participants to our platforms and increase quality medical resources available through our platforms, thereby resulting in a virtuous cycle for our sustainable growth.

CITY-SPECIFIC CLOUD HOSPITAL PLATFORMS

Overview

We help local governments, medical institutions and insurers build their own cloud hospital platforms through our offering of cloud hospital platforms services, in particular by establishing functional modules for local governments and developing independent institutionbased cloud hospital systems for medical institutions. In some cities, such cloud hospital platforms may develop into a city-specific cloud hospital platform, on which one or more of our service offerings under the Internet medical services segment are made available to facilitate the digitization and connection of city-wide medical resources.

The city-specific cloud hospital platform is an important feature of our solutions, concerning the cloud hospital platform services and Internet medical services. It is a regional digital healthcare platform constructed by us based on requirements of the local governments, and may include different platform functions from one another. Over such platform, one or more types of the Internet medical services are enabled to be offered by connected medical institutions. We also help operate and upgrade such infrastructure on an ongoing basis, depending on the terms of the contracts with local governments, thereby generating continual revenue from our cloud hospital platform services.

According to Frost & Sullivan, we are China's first city-specific cloud hospital platform provider. We prefer to establish cloud hospital platforms on a city level because: (i) the supply and demand of medical resources in China are typically arranged at city level and subject to the local city-level governments' overall planning and management and the demand side tends to seek medical resources at city level; (ii) we can identify and match the diversified medical demands and medical resources available in each different city through our city-specific cloud hospital platforms cost-effectively and time-efficiently; and (iii) our strategic focus on establishing city-specific cloud hospital platforms avails ourselves of the favorable government policies promoting the development of "Internet + Healthcare" services. See "Industry Overview – The PRC Digital Healthcare Services Market – Accelerated Digitization of the PRC Digital Healthcare Services Market – Drivers of the Digitalization of the PRC Digital Healthcare Services Market – Favorable Government Policies."

As local governments are usually responsible for ascertaining the generic functions and modules of city-specific cloud hospital platforms, we focus on effective communications and close cooperation with local governments at the early stage of establishing such platforms. Local governments typically recommend medical institutions within their administrative areas to connect to our city-specific cloud hospital platform. Although such recommendations are not mandatory, such medical institutions typically are incentivized to connect with us to enhance their ability to provide Internet medical services. After the initial establishment, the city-specific cloud platform typically only consists of generic functions. Medical institutions, particularly large-scale hospitals, have the need to develop customized modules and establish independent cloud hospital systems on top of the existing functions embedded in the city-specific cloud hospital platforms.

Furthermore, in general, once a city-specific cloud hospital platform is in operation, it is unlikely that such platform will be replaced entirely by technological infrastructure of another company. This has formed a relatively high entry barrier for our peers seeking to enter the digital healthcare market of such city.

In particular, our proven track record in Ningbo and Shenyang demonstrated the sustainability of our cloud hospital platform services after completion of initial platform construction. Specifically, in 2021, we entered into a contract with a local government in Shenyang to help further upgrade its existing cloud hospital platform. In 2021, we also helped more than 30 hospitals in Ningbo to develop and establish their independent cloud hospital systems to connect to the Ningbo Cloud Hospital platform.

	Year ended December 31,			Three M ended Ma			
	2020	2021	2022	2022	2023		
	(RMB in thousands)						
Ningbo							
Cloud hospital platform							
services	5,512	7,088	4,765	38	227		
Internet medical services	45,080	70,922	97,277	21,103	20,901		
Shenyang							
Cloud hospital platform							
services	38,610	16,902	13,844	1,035	940		
Internet medical services	6,545	14,061	27,391	5,107	9,254		

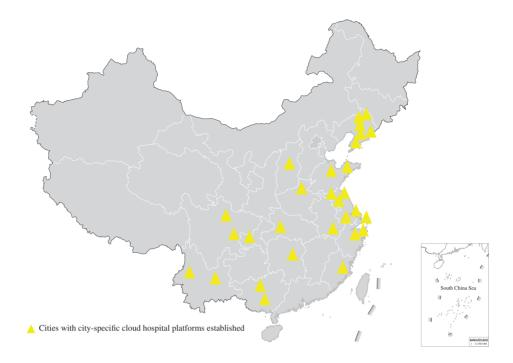
The following table sets forth our revenue of the cloud hospital platform services and Internet medical services generated from our Ningbo and Shenyang Cloud Hospital platforms:

See "- Our Solutions - Internet Medical Services - Case Study: Ningbo" and "- Our Solutions - Internet Medical Services - Case Study: Shenyang" for details.

Platform Network

As of December 31, 2020, 2021 and 2022 and March 31, 2023, our network consisted of 24, 28, 29 and 29 city-specific cloud hospital platforms in China, respectively. The 29 city-specific cloud hospital platforms as of March 31, 2023 are primarily located in three regions, (i) the Yangtze River Delta (such as Ningbo), (ii) Southern China (such as Chongqing) and (iii) Northern China (such as Shenyang). These platforms covered a population of approximately 137.0 million in aggregate and the total medical expenditure in the relevant regions amounted to approximately RMB165.9 billion in 2021. Specifically, our flagship city-specific cloud hospital platforms in Ningbo and Shenyang exemplified how our solutions have been stably and successfully empowered healthcare participants in the delivery of healthcare services to drive our business sustainability. See "– Our Solutions – Internet Medical Services – Case Study: Ningbo" and "– Our Solutions – Internet Medical Services – Case Study: Shenyang" for details.

The following map illustrates the locations of the 29 city-specific cloud hospital platforms in China as of March 31, 2023:



Note: The above 29 cities as of March 31, 2023 comprise Anshan, Baoshan, Chongqing, Dalian, Dandong, Hechi, Huangshan, Kunming, Lianyungang, Liaoyang, Mianyang, Nanjing, Nanning, Nantong, Neijiang, Ningbo, Putian, Shanghai, Shenyang, Suqian, Taiyuan, Tieling, Xiangtan, Xinxiang, Xuzhou, Yantai, Yichang, Zhoushan and Zibo.

We intend to further expand our presence of city-specific cloud hospital platforms to other parts of China such as the Yangtze River Delta, Pearl River Delta, the Beijing-Tianjin-Hebei Metropolitan Region, and Central and Western China. See "– Our Strategies" and "Future Plans and Use of Proceeds." Going forward, we will further monetize our services through the deepened cooperation with local governments as well as medical institutions to help further enhance our capabilities in offering cloud hospital platform services and facilitating Internet medical services across the nation.

We also value the needs in cities in which we have not yet established city-specific cloud hospital platforms and we directly provide customized services to cater to local needs. In cities where we have not yet established city-specific platforms, we provide (i) cloud hospital platform services by establishing functional modules for local governments and developing independent cloud hospital systems for medical institutions; and (ii) Internet medical services after the medical institutions are connected to our cloud hospital platform deployed on a public cloud server. We believe such offerings showcase our service capabilities and lay a solid basis for cooperation potentials for the establishment of city-specific cloud hospital platforms in such cities going forward.

Notably, we generated respectable revenue from cloud hospital platform services in cities other than those with established city-specific cloud hospital platforms as our revenue sources expanded, which proved that we did not solely rely on cities where there are established city-specific cloud hospital platforms. In 2020, 2021 and 2022 and the three months ended March 31, 2022 and 2023, we generated 15.6%, 45.2%, 29.0%, 13.4% and 49.4%, respectively, from cloud hospital platform services and 5.0%, 7.0%, 4.4%, 5.5% and 5.7%, respectively, from Internet medical services offered in cities where we have not yet established city-specific cloud hospital platforms.

Tailored Strategies for Different Cities

The development of each city-specific cloud hospital platform progresses at varied rates, depending on a number of factors, including the population size, maturity of local medical and information infrastructure, extensiveness of medical networks, regulatory dynamics and public awareness and acceptance of our solutions.

We tailor development strategies based on such factors, providing different services as different entry points or selecting different types of medical institutions to initiate contact with. To better serve the unique situations of different cities, we carefully tailor development strategies and design, develop and offer customized modules and services for each city-specific cloud hospital platform based on local situation. For example, if the information technology development level of primary medical institutions in certain cities in Southern China is relatively low, they are more incentivized to connect to our platform to digitalize their operations. Accordingly, we may elect to connect with a large number of primary medical institutions first, and then hospitals in such cities, or the other way around in other cities. Also, we may initially offer different types of services in different cities based on our understanding of the local needs. For cities where local governments focus on solving the problems of long-term care of the elderly, like Kunming, we initially provided Internet home care services, and for cities where local governments intend to strengthen primary healthcare servicing capabilities, like Liaoyang, we initially provided smart family doctor services. As a result, the specific service offerings and revenue growth from the city-specific cloud hospital platforms in different cities may vary significantly, depending on the development strategies we adopt.

Among our 29 city-specific cloud hospital platforms as of March 31, 2023, we have gradually identified and focused on 8 cities with strong potential and favorable local factors for Internet medical services. We actively promote Internet medical services by deploying local operational teams and devoting more resources to these cities, some details of which are set forth below:

City	Time of completion of the platform
Ningbo	2016
Shenyang	2017
Chongqing	2020
Nanjing	2019

City	Time of completion of the platform
Dalian	2020
Nanning	2021
	Still under construction, completion expected
Kunming	in 2023
	Still under construction, completion expected
Shanghai	in 2023

OUR STRENGTHS

We believe the following competitive strengths have contributed to our success and distinguished us from our competitors:

China's largest cloud hospital network committed to transforming the delivery of care

We developed China's first city-specific cloud hospital platform in Ningbo in 2015, according to Frost & Sullivan, and created a unique city-specific cloud hospital platform model rooted in the city context. Leveraging our rapid replications of such model in other cities since then, we have nurtured a cloud hospital network that connects local governments, medical institutions, patients and insurers to enable equitable access to medical resources and more effective and efficient delivery of healthcare. As of March 31, 2023, our network consisted of city-specific cloud hospital platforms in 29 cities in China. According to Frost & Sullivan, as of March 31, 2023, we are the largest cloud hospital network in China in terms of the number of cities covered. In addition, according to Frost & Sullivan, as of December 31, 2021, we ranked third in terms of the total number of medical institutions (including both primary medical institutions and hospitals) connected to digital healthcare platforms. Our network covered 3.4% and 5.8% of the total number of medical institutions and hospitals, respectively, in China as of the same date.

We intend to align with all relevant stakeholders to solve diverse and systemic problems. We believe that the core value of cloud-based healthcare should reside with empowering all participants in the healthcare system, as opposed to displacing the incumbents that could run the risk of conflicts of interest or disrupting the system as a whole. Accordingly, our cloud hospital platform model was designed to bridge the gaps among the participants in the healthcare system to achieve synergistic optimization of city-wide healthcare operations in terms of cost saving, efficiency and patient experience.

For example, the Ningbo Cloud Hospital platform is the dominant role model in Zhejiang province. As China's first city-specific cloud hospital platform according to Frost & Sullivan, it has achieved real-time monitoring, seamless connectivity and evident synergies between offline and online care, driven by a full implementation of EMRs. We aimed to align with all relevant stakeholders in developing and operating the Ningbo Cloud Hospital platform, and continually focused on creating value for all participants including local governments, medical institutions, patients and insurers. All of the public medical institutions in Ningbo had joined

the Ningbo Cloud Hospital platform by December 2020, according to the Health Commission of Ningbo. In 2020, 2021 and 2022 and the three months ended March 31, 2022 and 2023, the penetration rate (calculated as the number of hospitals connected to our platforms as a percentage of the total number of hospitals in 2020 in the respective city) in Ningbo was generally higher than 40%. In particular, the service volume of our Internet home care services increased from 5,900 in 2020 to 11,000 in 2021 and further to 23,000 in 2022, combined with an increase in the number of nurses on the Ningbo Cloud Hospital platform from 5,600 in 2020 to 6,200 in 2021 and further to 8,700 in 2022. The proven success of the Ningbo Cloud Hospital platform exemplified how we helped the local healthcare system achieve efficiency of healthcare services and realize our own rapid business growth and monetization.

Through city-specific cloud hospital platforms, we help certain local governments aggregate and process multisource heterogeneous data from medical institutions and various government agencies at city and provincial levels, so that these data are leveraged to generate insights and evidence for policy making and outcome evaluation, and implement population health management initiatives. As of March 31, 2023, we had established and operated three provincial-level Internet healthcare service supervision platforms in Jiangsu, Liaoning and Yunnan provinces.

Replicable and scalable cloud hospital platform model

Our cloud hospital platform model is replicable and scalable. Augmented by our years of expertise in developing and operating cloud hospital platforms, this model can be rapidly implemented in new cities and is sufficiently flexible to accommodate city-specific particularities, while it is scalable to continually penetrate existing cities to connect more healthcare participants, enhance the breadth and depth of our solutions and incorporate additional functionalities such as integration of insurance systems and advanced models of smart healthcare devices.

We have been continually optimizing our cloud hospital platform model since its inception, for which we have developed a well-proven approach, spanning from identifying the varied demands of different healthcare participants, refining processes of healthcare delivery, and coordinating among the disparate participants, to offering education and operational support in relation to our cloud hospital platforms. Leveraging our in-depth understanding of the pain points facing the PRC healthcare industry and expertise in expanding our city-specific cloud hospital platforms, we analyze and gain insights into the particularities of the local healthcare landscapes and adopt customized approaches to address the more urgent local needs, when applying our model to a new city.

In particular, the number of cities for which we have established city-specific cloud hospital platforms increased from only one in 2014 to 24 as of December 31, 2020, and further increased to 29 as of March 31, 2023. This demonstrates the replicability of our cloud hospital platform model in different cities.

Meanwhile, our cloud hospital platform model is scalable. We first established city-specific cloud hospital platforms in Ningbo in 2014 and Shenyang in 2015. The city-specific cloud hospital platforms in both cities recorded continuously growing revenue from the cloud hospital platform services and Internet medical services after seven and eight years from their platform inception, respectively. Revenue of the cloud hospital platform services and Internet medical services generated from our Ningbo Cloud Hospital platform increased from RMB50.6 million in 2020 to RMB78.0 million in 2021, and further to RMB102.0 million in 2022. Revenue of the cloud hospital platform services generated from our Ningbo Cloud Hospital services generated from our Ningbo Cloud Hospital platform services and Internet medical services generated from services and Internet medical services generated from our Ningbo Cloud Hospital platform services and Internet medical services generated from our Ningbo Cloud Hospital platform services and Internet medical services generated from our Ningbo Cloud Hospital platform remained relatively stable at RMB21.1 million and RMB21.1 million in the three months ended March 31, 2022 and 2023, respectively. Such increases were generally attributable to the increase in the service volumes of the online hospital services.

We replicated this model in Shenyang in 2015. Revenue of the cloud hospital platform services and Internet medical services generated from our Shenyang Cloud Hospital platform decreased from RMB45.2 million in 2020 to RMB31.0 million in 2021, despite general increases in the service volumes of the online hospital services and remote medical services in 2021; it further increased to RMB41.2 million in 2022. Revenue of the cloud hospital platform services and Internet medical services generated from our Shenyang Cloud Hospital platform increased from RMB6.1 million in the three months ended March 31, 2022 to RMB10.2 million in the three months ended March 31, 2023.

In addition, specific government policies encourage the replication of our cloud hospital platform model in other cities. The provincial government of Zhejiang has issued a provinciallevel policy for the expansion of Internet home care services in August 2022, which is expected to significantly and positively affect our prospects within Zhejiang province to provide Internet home care services. Pursuant to such policy, Internet home care services are encouraged by the government to be adopted by all cities in Zhejiang province by 2023, relying on the Internet home care services infrastructure constructed and operated solely by us. As the Ningbo Cloud Hospital platform is deployed via the Internet home care services infrastructure and is referred to as a role model of Zhejiang province by the provincial government of Zhejiang in terms of digital healthcare application, we would be highly likely providing Internet home care services for all cities in Zhejiang province, and Ningbo Cloud Hospital platform will be likely replicated as a role model in other cities without the need to build brand new platforms for each individual city.

The replicability and scalability of our model are also attributable to our strong technological and data capabilities. This model has been developed upon our cloud hospital platform, a cloud-based healthcare infrastructure that integrates technologies in mobile Internet, IoT, cloud computing, big data and AI. These technologies enable us to build functionalities in a modular way, which makes the deployment of our cloud hospital platform model easier and faster, while retaining great flexibility in customization based on the specific circumstances of a city. For details on our cloud hospital platform, see "– Technology and Infrastructure."

As of December 31, 2020 and March 31, 2023, our network grew from 24 to 29 city-specific cloud hospital platforms in China. Recognizing the benefits of our platforms in realizing their healthcare policy goals, local governments may promote our solutions in their own initiatives, which helps us increase penetration in the relevant cities more cost-effectively. As of December 31, 2020 and March 31, 2023, 1,796 and 2,500 hospitals were connected to our cloud hospital network, respectively. As more hospitals join our network over time, we believe that our cloud hospital platforms will attract more local governments, medical institutions, patients and insurers as well as other participants to enjoy the benefits they create, which is expected to expand the depth and breadth of medical resources available and extend their reach to an ever larger group of healthcare consumers, resulting in a virtuous cycle with significant network effects on our business.

Comprehensive solution portfolio to realize continuity through the full cycle of healthcare

We have designed a number of adaptable solutions to achieve continuity through the cycle of healthcare. Our diversified online and offline integrated service offerings empower medical institutions and professionals to serve patients with varied conditions in primary, secondary and convalescent care, and we have also launched health management services to address healthcare consumers' needs for maintaining a healthy lifestyle.

We connect primary care providers such as primary medical institutions and primary care practitioners with top hospital specialists through our remote medical services, which help primary care providers expand their service capabilities so as to achieve the same coverage and quality of care as large hospitals. This can, in turn, improve patients' confidence in primary care providers, and enable more effective distribution of medical resources. As of March 31, 2023, our platforms connected with 35,600 medical institutions, including 33,000 primary medical institutions, with approximately 116,500 registered doctors.

By integrating medical resources at large hospitals over our platforms, we empower secondary care providers to offer a continuum of online and offline integrated healthcare services before, during and after medical consultations. By digitizing appointment making and check-up report inquiries, our smart hospital services facilitate more efficient and pleasant hospital visits for patients, and improves overall hospital operations. Other healthcare services available on our platforms include post-discharge follow-ups, drug delivery and home care, all easily accessible by patients, which are expected to drive positive care outcomes, reduce hospital re-admissions and provide convenience to patients.

We also facilitate Internet home care services for individuals with complex or progressive illnesses or severe disabilities who lack the care they need in the community or at a long-term care facility. Leveraging our close cooperation with a large number of hospitals across China, we are able to precisely identify potential patient groups with needs for continuing care, and, accordingly, convert them to users of our cloud hospital platforms. This also aligns with the interests of the hospitals, as the connectivity of data of patients receiving continuing care through our platforms enables hospitals to have better visibility of bed access and more efficient remote monitoring of individual patients. We commenced the Internet home care

services in Ningbo in 2016, one of earliest in the PRC healthcare industry, according to Frost & Sullivan. As of March 31, 2023, Internet home care services provided by approximately 870 medical institutions were available on our platforms, with approximately 46,000 registered nurses. In 2020, 2021 and 2022 and the three months ended March 31, 2022 and 2023, the volume of the Internet home care services was approximately 16,400, 29,900, 54,000, 10,000 and 18,000 over our platforms, respectively, growing at a CAGR of 81.5% from 2020 to 2022 and a CAGR of 80.0% from the three months ended March 31, 2022 to the three months ended March 31, 2023.

Moreover, we provide offline health management services to institutions and individuals, customized based on customer groups' varied needs. Capitalizing on our own medical institutions, we offer health check-ups, health information as well as related value-added services, and customers can opt to utilize the professional healthcare services available on our cloud hospital platforms. In addition, we provide EMR-based chronic disease management services to patients. They can upload measurement data to our platforms through mobile devices, which is then accessible by doctors to carry out real-time monitoring and intervention. In particular, our chronic disease management services provided to rural hypertension patients in certain regions of China were found to associate with approximately 33.3% risk reduction of cardiovascular disease events and improvement in blood pressure control. We are also proactively working with medical insurers in promoting a managed healthcare project with respect to outpatient chronic disease patients in a city in China.

In-depth understanding of medical specialties to integrate quality medical resources and ensure quality of healthcare delivery

Leveraging our in-depth understanding of medical specialties, we are able to integrate quality medical resources and implement stringent quality control measures to safeguard the quality and security of care delivery.

We team up with renowned medical institutions and top medical groups in China to form "medical specialty consortiums." Collaborating with such consortiums, we have formulated standard medical specialty-based processes, systems and programs in areas such as cardiology, obstetrics, pediatrics, oncology and specialized care. Such programs are designed to optimize the delivery of healthcare, and help other medical institutions offer professional, standardized and specialized medical services. We also built these programs into our cloud hospital platforms, to further empower the healthcare providers in our network, particularly primary medical institutions and primary care practitioners. Such collaborations also enable us to develop diversified service offerings on our platforms to serve the elderly, patients with chronic diseases, women, children and tumor patients, among others.

We have cooperated with the cardiology department of a Class III Grade A hospital in Shanghai to develop standard processes for post-discharge follow-ups, with a view to enhancing recovery of patients with cardiovascular diseases and preventing re-admissions. As of March 31, 2023, standard processes for post-discharge follow-ups were developed for 43 cardiovascular diseases. We have also collaborated with a renowned national medical group of

cardiologists in forming and operating the cardiology consortium, and established a sorting system for patients with cardiovascular diseases based on the capabilities of medical institutions and complexity of treatments to optimize the deployment of medical resources and patient welfare. Through such sorting system, large hospitals are able to focus on intractable medical conditions and urgent and acute cases such as valve and artificial heart surgeries with general hospitals focusing on diagnosis and treatment services for relatively complex medical conditions such as percutaneous coronary intervention treatment and coronary artery bypass surgeries, while primary medical institutions are also responsible for basic healthcare services such as chronic disease management and recovery.

Moreover, we have formed and operate a maternal and child health consortium in Shanxi province through cooperation with a Class III Grade A hospital. As of March 31, 2023, this consortium served 242 alliance hospitals in Shanxi province in organizing a well-rounded maternal and child health practice. We have also founded and operate a reproductive health consortium with medical institutions, including a Class III Grade A hospital in Jilin province, which connected 50 alliance hospitals in 28 cities of four provinces as of March 31, 2023.

Leveraging years of experience gained from operating and managing medical institutions on our own as well as our capabilities in building regulatory supervision platforms for Internet healthcare services, we are equipped with strong abilities to oversee the quality of care delivery. We believe such abilities are the cornerstone of sustainable and long-term growth of our platforms and solutions. For example, for Internet home care services, we strictly require nurses to have more than five years' working experience in accordance with relevant PRC requirements. Before they commence services, all the nurses must complete nursing care training carried out by medical institutions. For certain specialized nursing care projects, such as wound stoma care, peripherally inserted central catheter care, peritoneal dialysis care, pressure ulcer care and T-tube care, nurses must obtain relevant certificates after passing academic training and tests approved by medical institutions. For postpartum rehabilitation, infant rehabilitation and other maternal and child nursing programs, nurses are required to have first-hand nursing experience and relevant nursing qualifications.

Visionary management team and industry-leading and supportive shareholders

Our management team consists of members with in-depth understanding of China's Internet and healthcare industries, and rich management experience or entrepreneur success in big data analytics and delivery of care. On average, our senior management members have 15 years' experience in technology, healthcare, insurance and/or regulatory affairs.

Our Chairman, Dr. Liu Jiren, is a well-regarded leading figure in the PRC software industry, with more than 36 years' experience. As a co-founder of Neusoft Corporation, he has led the growth of Neusoft Corporation since its establishment in 1991. Before then, Dr. Liu was a lecturer and director of the Software Research Center at Northeastern University in China. At present, Dr. Liu serves as vice chairman of the China Software Industry Association and executive council member of the Chinese Association of Automation. Dr. Liu was honored with the 2019 EY Entrepreneur Of The Year Alumni Award for Societal Impact. In 2018, Dr. Liu was

among the "100 Outstanding Entrepreneurs of the Private Sector during the 40 Years since the Chinese Economic Reform" issued by the All-China Federation of Industry and Commerce. In addition, Dr. Liu was recognized as the 2009 CCTV China Economic Person of the Year.

Our CEO, Ms. Zong Wenhong, has over 15 years' management experience in the healthcare industry. She was previously a general practitioner with extensive clinical experience and received intermediate qualifications in obstetrics and gynecology, internal medicine and general medicine from the National Health Commission of the PRC. Ms. Zong also holds a master's degree in software engineering, and previously served at local administrations of health technology and informatization as well as social security.

We also benefit from our industry-leading and strategic shareholders, such as Neusoft Corporation along with its pan-healthcare alliance, and PICC P&C. Their respective wellestablished market positions and expertise in software and insurance can help us better promote our platforms and solutions. We also receive financial investments from leading financial investors including Hony Capital, 6 Dimensions Capital and Goldman Sachs.

In particular, Neusoft Corporation is a large-scale service provider in healthcare solutions and data technology in China, with 30 years' industry experience in software engineering and IT. We have gained valuable insights into the healthcare and technology industries and acquired deeper understanding of the pain points of the PRC healthcare system from the industry experience shared by Neusoft Corporation, and benefitted from the extensive business relations maintained by Neusoft Corporation in our business development activities. Meanwhile, we have also benefited from our participation in a pan-healthcare alliance led by Neusoft Corporation, which alliance was formed among certain Neusoft Corporation's investee companies in the healthcare and related sectors with an aim to create smart and healthy cities with data and technology. Our collaboration with other alliance members has both generated business opportunities and helped strengthen our service capabilities. For example, we have cooperated with members of the pan-healthcare alliance in the integration of social medical insurance into our platforms and development of IT solutions for hospitals, and in respect of a managed healthcare project that aims to control social medical insurance spending relating to chronic diseases.

OUR STRATEGIES

To realize our mission to empower the healthcare transformation through information technology, we plan to pursue the following strategies:

Further expand our cloud hospital network

We plan to further expand our cloud hospital network to new cities and enrich our service offerings and capabilities on our existing city-specific cloud hospital platforms, thereby enlarging our network of medical institutions and attracting new and maintaining existing users. We plan to use approximately 30% of the net proceeds from the Global Offering, approximately HK\$188.7 million, for expansion of city-specific cloud hospital platforms to

enlarge our medical networks and user base. For details, see "Future Plans and Use of Proceeds." In particular, we intend to further expand our presence of city-specific cloud hospital platforms to other affluent and remote parts of China. We aim to form a nationwide network of cloud hospital platforms to achieve more efficient distribution of medical resources in the healthcare system.

With reference to evolving regulatory dynamics, we also intend to focus on the integration of social medical insurance into our platforms to cover more types of eligible services and serve more patients in more cities.

Enrich specialized healthcare service offerings and clinical application settings

We aim to further strengthen our collaborations with medical specialists of different areas at top medical institutions, and enhance and diversify our medical specialty-based service offerings to address the diversified needs of patients, thereby further improving their experience and enlarging the user base of our cloud hospital platforms. Meanwhile, we intend to continually work with medical specialty consortiums to develop medical specialty-based processes, systems and programs to diversify the clinical application settings in which we empower primary medical institutions. Accordingly, we expect to further improve the quality of care delivered at such primary medical institutions and the overall satisfaction of both care providers and patients. In particular, we expect to expand our portfolio of processes, systems and programs to cover medical specialties such as diabetes and oncology. We plan to use approximately 25% of the net proceeds from the Global Offering, approximately HK\$157.2 million, for enriching our offerings across the industry value chain to provide more professional and diversified healthcare services. For details, see "Future Plans and Use of Proceeds."

In addition, we intend to diversify monetization channels through expanding our service coverage to insurance and health management services, while continually exploring the potential of online to offline healthcare services including long-term care management, chronic disease management and elderly care.

Continually strengthen our technology and data capabilities

We plan to continually improve the technology infrastructure of our platforms and our data processing and security capabilities. We intend to increase investments in research and development to enhance the security, reliability and flexibility of our cloud hospital platforms. We also intend to continually integrate big data analytics, AI and blockchain technology into our platforms to further enhance our service capabilities. Specifically, we plan to use blockchain technology to: (i) further enhance the connections between local governments and medical institutions, including the management of patients' medical record and health record; (ii) further strengthen the protection of personal private information; and (iii) enhance the operating efficiency with business partners using blockchain technology to provide more

comprehensive services to individuals going forward. We plan to use approximately 25% of the net proceeds from the Global Offering, approximately HK\$157.2 million, for research and development on technology infrastructure and data capabilities. For details, see "Future Plans and Use of Proceeds."

In addition, we plan to increase cooperation with leading technology companies and attract more talents in healthcare, technology, insurance, big data, AI and other areas to join our workforce.

Improve quality controls of healthcare services

We intend to continually improve quality control of healthcare services on our cloud hospital platforms. Through close cooperation with regulators and professional institutions such as public health agencies, medical associations and nursing societies in major cities, we aim to enhance the quality control systems over quality of care, and reinforce the supervision of services rendered through our cloud hospital platforms. In particular, we expect such cooperation could further increase the servicing capabilities of primary medical institutions to provide professional, standardized and specialized medical services.

Selectively pursue strategic cooperation and mergers and acquisitions

We plan to enrich the healthcare service offerings on our platforms through strategic cooperation and mergers and acquisitions, so as to create additional value for stakeholders of the healthcare system. We prefer (i) companies that focus on servicing particular medical specialties and patients with chronic diseases, (ii) tech companies in AI, data mining and security, among other things, and (iii) smart healthcare device manufacturers as our strategic partners or investment and merger and acquisition candidates, with a view to integrate their capabilities into our cloud hospital platforms and solutions. We also actively seek strategic cooperation opportunities with commercial insurers. We plan to use approximately 10% of the net proceeds from the Global Offering, approximately HK\$62.9 million, in the next three to five years, for potential mergers and acquisitions opportunities. For details, see "Future Plans and Use of Proceeds."

As of the Latest Practicable Date, we have not identified any potential investment or acquisition target or entered into any definite investment or acquisition agreement.

OUR VALUE PROPOSITIONS

Leveraging the integration of technology and data, our cloud hospital platforms connect healthcare providers, medical professionals, patients and insurers in China with a seamless flow of information to aid the healthcare system to achieve greater productivity and efficiency while allowing patients to access sustainable, comprehensive and high-quality care.

We intend to involve all relevant participants to solve diverse and systemic problems. In particular, we work closely with local governments to establish and operate city-specific cloud hospital platforms based on our cloud-based infrastructure, which unites regional medical resources and enables the sharing of data, knowledge and patients' demand among healthcare providers. We also provide management tools to insurers to help them control risks.

Meanwhile, we empower medical institutions to provide convenient online and offline integrated healthcare services to patients throughout the whole cycle of healthcare. Our service offerings cover the typical course of hospital visit, post-discharge care on an ongoing basis, and daily health management to maintain a healthy lifestyle. In addition, we also offer smart healthcare devices and other products to assist healthcare providers and patients in better monitoring patients' health conditions, thereby increasing satisfaction among both providers and patients.

Our cloud hospital platforms have value propositions for each of their participants. Our collective relationship with them is crucial to the continuing strength and value of our platforms. We believe our solution is poised to empower these participants, transform the PRC healthcare industry and enable efficient utilization of healthcare resources.

- Value proposition to local governments: The digitization and standardization of healthcare services enabled through our city-specific cloud hospital platforms can effectively enhance the equitable access to quality care among people in the region and foster meaningful utilization of medical resources to save costs, thereby helping increase the efficiency of healthcare spending (for example, through our online hospital services). This also provides government agencies with visibility into demographic health trends for purposes of strategic planning. The integration of social medical insurance systems into our cloud hospital platforms also gives local governments transparency in the reimbursement of medical bills.
- **Value proposition to healthcare providers:** Our cloud hospital platforms and solutions aggregate and organize healthcare data for healthcare providers, thereby helping them streamline medical processes and improve efficiency. Medical institutions and professionals are empowered by our cloud hospital platforms to provide online and offline integrated healthcare services to individuals, including internet consulting, online prescription processing, value-added follow-up management services, internet nursing services, and premium health management and consultation services provided online or out-of-hospital, to some extent relieving the pressure on the capacity of medical institutions. In particular, primary medical institutions are able to improve their service capabilities through access to specialty-based medical resources on our platforms, through our remote medical services and internet nursing services, so as to offer better quality of care to an aging population. Our smart healthcare products are connected to our platforms and can provide real-time health statistics of patients to healthcare providers to aid efficient clinical decisions and reduce hospital re-admission.

- Value proposition to patients and other healthcare consumers: Our solutions help address the issue of poor healthcare service experience for individuals in the PRC healthcare services industry. Our platforms offer a one-stop portal for individuals to easily access extensive healthcare resources in a cost-effective and convenient manner both online and offline and within- or out-of-hospital through the apps or WeChat accounts of local governments and hospitals, and our own "Xixin Health" channel and our own medical institutions. Individuals also enjoy a user experience that is different from the traditional healthcare experience. Our service offerings cover patients' and other healthcare consumers' needs when they are seeking care for illness and seeking to maintain a healthy lifestyle, and facilitate the continuity of healthcare in primary, secondary and convalescent care. In particular, the Internet home care services extend nursing care from hospitals to households, enabling individuals with complex or progressive illnesses or severe disabilities to receive specialized care. Patients with chronic diseases can also connect their smart healthcare devices to their accounts on our platforms, which allows medical professionals and themselves to track and manage their health.
- **Value proposition to insurers:** We collaborate with commercial medical insurers to provide their policyholders with health management services to promote health behaviors and improve their health conditions, and help these insurers implement standardized review procedures regarding reimbursement of medical bills, thereby facilitating the efficient use of insurance proceeds through improved single hospital service capabilities and better coordination of medical institutions within the region, as well as access to top-tier medical resources outside the region.

OUR SOLUTIONS

Cloud Hospital Platform Services

We provide local governments, medical institutions and insurers with: (i) platform construction services that construct or upgrade the cloud hospital platforms for local governments or independent cloud hospital systems for large medical institutions; and (ii) platform connection services that connect medical institutions to our cloud hospital platforms, which enables them to provide Internet medical services.

The following table sets forth a breakdown of our revenue from the cloud hospital platform services by customer for the periods indicated:

		Yea	ar ended Dec	ember 3	1,			Three M ended M		
	2020	2020		2021 2022		2022		2023		
	Amount	%	Amount	%	Amount	%	Amount	%	Amount	%
	(RMB in thousands, except for percentages)									
Local										
$governments^{(1)}$	57,240	72.8	82,354	64.4	61,171	50.0	6,110	44.7	1,896	20.4
Medical										
institutions	11,718	14.9	29,443	23.0	48,363	39.5	4,259	31.2	7,089	76.5
$Others^{(2)}$	9,653	12.3	16,170	12.6	12,835	10.5	3,290	24.1	289	3.1
Total	78,611	100.0	127,967	100.0	122,369	100.0	13,659	100.0	9,274	100.0

(1) The revenue contribution from local governments decreased as a percentage of the segment revenue from cloud hospital platform services during the Track Record Period, mainly because the local governments or relevant health authorities had devoted many resources to combating COVID-19, which had slowed down the business negotiation or engagement process with us in respect of their cloud hospital platform projects. Even though pandemic prevention policies have ceased to be effective and economic activities have begun to gradually recover and return to normal nationwide since early 2023, our local government customers allocated less budget to the development of digital healthcare infrastructure, and it takes time for them to transition out of the pandemic and pick up the business negotiation or engagement process.

(2) Others mainly refers to corporations such as pharmaceutical suppliers and delivery companies. Meanwhile, we did not charge any fees for our cloud hospital platform services provided to insurers during the Track Record Period. For details, see "- For Insurers."

In 2020, 2021 and 2022, over 50% of our cloud hospital platform services revenue was from public sector customers. We focus on, and expect to continue to focus on, these customers in this segment. Accordingly, we are, and expect to continue to be, exposed to the risk of any payment delay from them. See "Risk Factors – Risks Relating to Our Business and Industry – We are subject to the risk of payment delays from public sector customers," "Risk Factors – Risks Relating to Our Business and Industry – We are subject to the risk of our Business and Industry – We are subject to credit risk in respect of our trade receivables" and "Financial Information – Description of Certain Components of Our Consolidated Statements of Financial Position – Trade Receivables." Meanwhile, in the three months ended March 31, 2023, we generated a relatively smaller portion of cloud hospital platform services revenue from public sector customers compared to 2020, 2021 and 2022. This is because public sector customers generally allocated less budget to development of digital healthcare infrastructure in the first quarter of 2023, as they transition out of the pandemic. For details, see "Financial Information – Consolidated Statements of Comprehensive Income – Revenue from Contracts with Customers."

We generally adopt a cost-plus pricing strategy for cloud hospital platform services. After evaluating the scale and complexity of a potential project, we evaluate the time and human resources needed for undertaking such project and charge a markup to formulate the bidding price. The bidding price may be further adjusted based on various commercial considerations, such as level of competitiveness in the bidding phase, customer relationship, industry norm pricing for similar projects, and whether the project can bring any strategic benefits to us. In 2020, 2021 and 2022 and the three months ended March 31, 2022 and 2023, the percentage of recurring revenue (calculated as the repurchase revenue, regardless of the type of services it relates to, from existing customers of this segment as a percentage of the total segment revenue of that year) remained relatively stable at about 30% of the total revenue of our cloud hospital platform services segment.

We believe the creation of a cohesive architecture for healthcare will diminish the walls between healthcare participants, as information travels seamlessly among care settings.

Our cloud hospital platform is the foundation of our solutions. We started to develop the technological infrastructure for our cloud hospital platform for cloud hospital platform services in 2014, when we were constructing the first city-specific cloud hospital platform in Ningbo, according to Frost & Sullivan. It is a cloud-based digital healthcare platform, which is a patient-centric and provider-centric cloud computing architecture that integrates clinical, financial and management information systems. Designed to scale at a population level, our cloud hospital platform is able to aggregate multiple data sources and organize actionable data for multiple participants in the healthcare system. Based on the cloud hospital platform, we have created a unique city-specific cloud hospital platform model. For details, see "– Technology and Infrastructure."

Local governments and medical institutions are able to choose one or a bundle of several modules in accordance with their specific needs. These modules are developed by us, and the functions of such modules can be modified and tailored for different contexts. We continue to customize solutions to meet the evolving demands for local governments, medical institutions, doctors and nurses on such platforms to address the needs of patients. There are six typical modules available on our cloud hospital platforms, the details of which are set forth below:

• Online hospital services module (互聯網醫院服務模塊). The online hospital services module enables medical institutions to provide a comprehensive array of online hospital services that covers the whole cycle of healthcare. It primarily comprises (i) a smart hospital service system, (ii) an Internet consultation system, and (iii) a follow-up management system. The smart hospital service system has functions such as smart patient-sorting, appointment-making and payment for consultations. The Internet consultation system has functions such as online consultations, follow-up consultations and prescription processing. The follow-up management system has functions such as functions such as functions such as in-patient check-in and follow-up management system has functions.

- Remote medical services module (遠程醫療服務模塊). The remote medical services module comprises a (i) remote diagnosis system, (ii) remote consultation system, (iii) bidirectional referral system, and (iv) remote medical training system. The remote diagnosis system provides functions such as cloud storage, cloud-based picture archiving and communication system (cloud PACS), imaging diagnosis tools and cloud reporting. The remote consultation system provides functions such as collaborative outpatient services and remote clinical consultations. The bidirectional referral system provides functions such as hospital bed information-sharing, referral appointment-making and referrals among medical institutions of all levels. The remote medical training system allows medical experts of large hospitals to provide training to practitioners at primary medical institutions.
- Family doctor services module (家庭醫生服務模塊). The family doctor services module comprises a (i) family doctor sign-up system, and (ii) family doctor service system. The family doctor sign-up system has functions such as resident health record registration and sign-up management. After a resident signs up for a family doctor through our system, he or she can further access the family doctor service system, where online consultation, follow-up consultation and prescription processing services are provided. The family doctor service system can also connect to our smart healthcare products, medical institutions' information systems and local governments' public health management systems.
- Internet nursing care services module (互聯網護理服務模塊). The Internet nursing care services module comprises (i) a home care system, and (ii) an online care inquiry system. The home care system provides functions such as order taking, patient management, order management and consumables management. This system also provides functions such as service recording, privacy protection of calls and service location recording for record-keeping purposes; while it also provides functions such as an emergency SOS and bundled care recorder to ensure the safety of nurses that provide care. The online care inquiry system provides the online inquiry function.
- Health management services module (健康管理服務模塊). The health management services module comprises a (i) health management operation system, (ii) smart check-up system, and (iii) post-check up health management system. The health management operation system provides functions such as service package management, sales management and billing management. The smart check-up system provides functions such as check-up appointment, smart check-up guidance, specialty workstation and check-up report smart analysis. The post-check up health management system provides functions such as report interpretation, follow-up management and health information.

• Chronic disease management services module (慢病管理服務模塊). The chronic disease management services module provides functions such as smart healthcare device management, chronic disease planning management, chronic disease record-keeping, smart monitoring and alerts and medication reminders. This module supports real-time monitoring, uploading and management of personal health data generated from smart healthcare devices produced by a number of mainstream manufacturers in China and overseas. This module covers medical specialties relating to chronic diseases such as hypertension and diabetes.

Our competitive edges for cloud hospital platform services mainly include: (i) a comprehensive suite of six function modules developed leveraging our deep understanding of the needs of hospitals accumulated through 35,600 medical institutions as of March 31, 2023 connected to our platform, which caters to the needs of our platform users and can be modified and tailored for different contexts; (ii) economies of scale and reduced development and implementation costs of establishing new cloud hospital platforms, benefiting from years of expertise and experience in developing and operating such platforms, as we developed China's first city-specific cloud hospital platform in Ningbo in 2015; and (iii) solid business development capabilities and relationships with local governments and medical institution customers, given our established market position and first-mover advantages within respective cities.

For Local Governments

We provide platform construction services to enable local governments to quickly develop digital healthcare infrastructure to facilitate the digitization of the local healthcare landscapes and the standardization of healthcare services. In some cities, we enter into agreements with local governments to establish city-specific cloud hospital platforms, on which one or more of our service offerings under the Internet medical services segment are made available to facilitate the digitization and connection of city-wide medical resources. We construct city-specific cloud hospital platforms based primarily on requirements of the local governments, and may include different platform functions from one another. We also help operate and upgrade such infrastructure on an ongoing basis, depending on the terms of the contracts with local governments.

In 2015, we developed China's first city-specific cloud hospital platform in Ningbo, according to Frost & Sullivan. For details about our Ningbo Cloud Hospital platform, see "– Our Solutions – Case Study: Ningbo." Since then, we have contracted to provide platform construction and platform connection services to several local governments at a municipal or provincial level to build city-specific cloud hospital platforms in cities.

Meanwhile, in other cities, we provide local governments with standalone function modules that help them to build their own cloud hospital platforms as part of their medical information infrastructure.

Regional Supervision Platforms

Through city-specific cloud hospital platforms, we help certain local governments aggregate and process multisource heterogeneous data from medical institutions and various government agencies at city and provincial levels, so that these data are leveraged to generate insights and evidence for policy-making and outcome evaluation. We have also built regulatory supervision platforms for local governments. In accordance with relevant regulations, a hospital seeking to acquire Internet hospital licenses must connect to the provincial-level Internet medical service supervision platform of its location. These regulatory supervision platforms are designed to safeguard the safety and compliance of the provision of Internet healthcare services. The major functions of such platforms include review of Internet hospitals, supervision of operations of Internet hospitals, safety and quality controls and policy-making analysis. As of March 31, 2023, we had established and operated three provincial-level Internet healthcare service supervision platforms including in Jiangsu, Liaoning and Yunnan province. The contract terms of our agreements with the such provincial-level Internet healthcare service supervision platforms range from one to three years. Under such agreements, we charge service fees for the establishment and maintenance of the relevant platforms.

Key Contractual Terms

We provide platform construction services to enable local governments to quickly develop digital healthcare infrastructure to facilitate the digitization of the local healthcare landscapes and the standardization of healthcare services. Such infrastructure is scalable to serve and connect with the population and medical institutions of a whole city. It is able to aggregate and organize data from multiple sources across the entire process of medical care, with a view to creating synergistic optimization of the city-wide healthcare operations in terms of cost saving, efficiency and experience.

We typically go through a tender and bidding process in obtaining contracts with local governments to provide cloud hospital platform services. Our tender success rate with local governments was 83%, 83%, 89% and 100%, respectively, in 2020, 2021 and 2022 and the three months ended March 31, 2023. For more details on the tender and bidding process, see "– Our Customers – Project Tender and Bidding."

We typically enter into long-term master or framework agreements with local governments. After signing such agreements with local governments and completing the construction of city-specific cloud hospital platforms, we focus more on the operation of our city-specific cloud hospital platforms. This may be followed by separately signed individual contracts pursuant to the relevant master or framework agreements on subjects such as connection by medical institutions to the city-specific cloud hospital platforms or continual platform upgrade when the need arises. These individual contracts may have their own respective expiration dates. The terms of such agreements typically range from three to ten years, or the agreements do not specify any expiration year. The following table sets forth a breakdown of the number of city-specific cloud hospital platforms by expiration year of the master or framework agreements as of March 31, 2023:

	As of March 31,
	2023
By 2023	2
Ву 2024	5
By 2025	2
By 2026	1
By 2027	3
By 2028	1
Without specific expiration year	15
Total	29

In addition, these master or framework agreements with local governments typically set out terms including, but not limited to, scope of services and deliverables, contract amount, the length of the agreement (if with expiry dates), milestones and the respective required dates of completion, payment terms, and obligations and liabilities of each party. Furthermore, in general, the payment under such agreements is by installment, and the payment for each installment is subject to the achievement of certain milestones, which is typically evaluated by personnel designated by the relevant local government customer. The terms in each agreement may vary depending on our negotiation with the relevant local governments based on their specific request.

We also help medical professionals to become familiarized with the functions on such platforms to increase user stickiness and conduct suitable marketing activities to increase visibility to patients. We continue to customize solutions to meet evolving demands of local governments, medical institutions, doctors and nurses on such platforms to address the needs of patients.

We believe the likelihood of each of the current agreements of city-specific cloud hospital platforms to be renewed is high, given our satisfactory performance under each agreement, and high switching costs for local government customers not to renew such agreements with us. It is also highly unlikely that multiple local government customers decide not to renew such agreements within the same year. During the Track Record Period, the agreements of four city-specific cloud hospital platforms reached their respective original expiration dates, all of which have been renewed with us. In addition, the agreements for Ningbo Cloud Hospital platform and Shenyang Cloud Hospital platform are without any expiry dates.

Should any of the agreements for the 29 city-specific cloud hospital platforms other than the Ningbo Cloud Hospital platform and the Shenyang Cloud Hospital platform not renewed with us, the maximum adverse impact on our total revenue would be less than 3.0%, based on the maximum revenue of cloud hospital platform services and Internet medical services generated from such other city-specific cloud hospital platforms. Accordingly, we expect there will be no material adverse effect on our operational and financial performance if any of the agreements for the 29 city-specific cloud hospital platforms other than the Ningbo Cloud Hospital platform and the Shenyang Cloud Hospital platform with us is terminated.

For Medical Institutions

We provide platform construction services and platform connection services to medical institutions, enabling them to quickly offer Internet hospital-related services. In particular, by utilizing our cloud hospital platform services, hospitals may find it cost-effective in acquiring Internet hospital licenses in compliance with relevant laws and regulations. In general, hospitals seeking to acquire Internet hospital licenses are required to either establish their own Internet hospital infrastructure or connect to digital healthcare platforms such as our cloud hospital platforms. The former approach typically requires much more capital investment and takes longer to complete than the latter approach. In 2021, we helped more than 30 hospitals establish their Internet hospital platforms in China had obtained the Internet hospital licenses based on such connection. Through the Internet hospitals, it is expected that these hospitals will conduct comprehensive Internet hospital-related services to supplement and optimize their daily operations.

For medical institutions, our platform construction services are fee-charging, whereas, for platform connection services, the majority of the primary medical institutions are connected to our platform for free. Meanwhile, medical institutions that pay a fee for our platform connection services are largely hospitals. After connecting to our cloud hospital platform, medical institutions that pay for such connection can in general access a wider spectrum of functional modules to enjoy a broader scope of Internet medical services than those that do not pay for such connection. For system and operational stability and satisfaction of users served by the large hospitals, it is unlikely such hospitals will choose to reduce or downgrade the scope of Internet medical service offerings only to avoid paying connection fees. During the Track Record Period, none of the large hospitals connected to our platform that paid for the connection subsequently opted for free connection, and none of the medical institutions voluntarily chose to reduce or downgrade the scope of Internet medical service offerings. To

retain these medical institutions as our paying customers, we provide dedicated customer assistance primarily including assistance in maintenance and operational matters. The assistance in maintenance matters is provided to ensure the stable operation of the cloud hospital platforms, and the assistance in operational matters is provided to ensure the smooth provision of Internet medical service assistance in offerings over such platforms. We continually monitor our paying customers' feedback on our services and respond in a timely manner.

In contrast, primary medical institutions connected to our platform for free are allowed to access basic functional modules and mostly provide basic Internet medical services like smart family doctor services after connection. These primary medical institutions contributed a substantial majority of the service volume of smart family doctor services during the Track Record Period. In 2020, 2021 and 2022 and the three months ended March 31, 2022 and 2023, the service volume of the smart family doctor services was 1.4 million, 2.3 million, 5.2 million, 0.1 million and 0.6 million, respectively. We believe that the primary medical institutions connected to our platform can drive user traffic for the Internet medical services, thus bringing synergistic effects. In particular, the utilization of smart family doctor services by patients can introduce them to the Internet medical services. For instance, a primary medical institution that is connected to our platform for free can access the family doctor services module, and a doctor at such primary medical institution can provide smart family doctor services to patients. After a patient signs up with the doctor as a family doctor, he or she may consult the family doctor about common and chronic illnesses, and for conditions and cases that require further examination, the family doctor may refer the patient to the online hospital services, through which the patient can utilize the online medical consultation and prescription processing services. Meanwhile, the family doctor may also suggest that patients seek guidance from specialists of large hospitals through the remote medical services over our platform. Accordingly, the free connection of medical institutions to our platform can drive the service volumes of the Internet medical services and hence the revenue of the Internet medical services segment.

Similar to the overall pricing strategies of cloud hospital platform services, our platform connection services generally adopt a general cost-plus pricing strategy. For the free platform connection services, the majority are primary medical institutions and only provide basic Internet medical services after connection, such as smart family doctor services, and we generally do not incur additional costs for such free platform connection services. For the paid platform connection services, a range from RMB100,000 to RMB250,000 is our most typical price range for annual fees charged to projects. However, each project's individual price also depends on the number and complexity of the functions that the medical institutions wish to use after they are connected. For medical institutions that offer only one or two types of Internet medical services, the connection service fee may be lower than the foregoing range. However, such types of connection projects did not contribute to a significant portion of the revenue of the cloud hospital platform services during the Track Record Period. For medical institutions that offer all types of Internet medical services or further with additional customized services after connection, the connection service fee may be higher than such range. We generally do not expect to change our arrangement with the relevant medical institutions as to free or paid connection services after they are connected.

As of December 31, 2020, 2021 and 2022 and March 31, 2023, there were 30,885, 34,751, 35,500 and 35,600 medical institutions connected to our platform, respectively. The following table sets forth a breakdown of the total number of medical institutions that contributed revenue to our cloud hospital platform services segment as of the dates indicated:

	As o	As of March 31,		
	2020	2021	2022	2023
Outside the city-specific cloud hospital platforms	64	42	52	57
Within the city-specific cloud hospital platforms	178	96	93	50
Total	242	138	145	107

The number of medical institutions that contributed revenue to our cloud hospital platform services segment and the number of those within the city-specific cloud hospital platforms decreased in 2021. The decrease in such numbers was mainly because: (i) in 2020, we focused on small-scale hospitals, mostly non-Class III or Class II, and their connection to modules that only cover part of the Internet medical service offering such as prescription processing services, which were relatively simple projects with relatively small contract values and could be accomplished quickly; and (ii) in 2021, we strategically focused more on large-scale hospitals to help them improve overall Internet hospital-related servicing capabilities via constructing independent Internet hospital infrastructure with access to all or most of the Internet medical service offerings, which were large projects with generally higher contract values, which led to stronger customer stickiness to continually utilize our platform.

Despite such fluctuations, we have recorded improving revenue from both the cloud hospital platform services segment contributed by medical institutions and the Internet medical services segment. In 2020, 2021 and 2022 and the three months ended March 31, 2022 and 2023, revenue from the cloud hospital platform services contributed by medical institutions was RMB11.7 million, RMB29.4 million, RMB48.4 million, RMB4.3 million and RMB7.1 million, respectively. During the same years, revenue from the Internet medical services was RMB55.1 million, RMB93.4 million, RMB137.8 million, RMB29.4 million and RMB33.0 million, respectively. Meanwhile, other than the level of the average service fees, the growth of the Internet medical services segment essentially depends on the growth in service volume, which further depends on the activeness of connected medical institutions to provide, and that of patients to utilize, the Internet medical services over our platform. Accordingly, we do not expect these fluctuations to materially affect the results of the cloud hospital platform services and Internet medical services segments going forward.

The fluctuations in the number of medical institutions that contributed revenue to our cloud hospital platform services segment and the number of those within the city-specific cloud hospital platforms during the Track Record Period were mainly due to changes in our focus on target customers when carrying out our business strategies. As we continue to expand our business and our business model becomes more mature, we do not expect to experience material fluctuations in the number of medical institutions that contributed revenue to our cloud hospital platform services segment and the number of those within the city-specific cloud hospital platforms.

Platform Connection Services

For medical institutions located in cities where city-specific cloud hospital platforms are established, they are able to connect with other medical institutions to streamline the flow of information. By connecting to our city-specific cloud hospital platforms, medical institutions benefit from the sharing of healthcare data upon patients' authorization, which increases the efficiency of medical services.

At present, for a majority of our city-specific cloud hospital platforms, it is not mandatory for medical institutions within the relevant regions to connect to such platforms. Only a small number of cities require mandatory connection by medical institutions to our city-specific cloud hospital platforms in accordance with local policies. Nonetheless, medical institutions typically are encouraged and incentivized to connect with us, as they can use our platform to enhance their ability to provide Internet medical services. Meanwhile, we have formed operational centers in the relevant cities to conduct business development activities to attract all classes of medical institutions.

Platform Construction Services

Certain medical institutions, particularly large-scale hospitals, have the need to establish independent cloud hospital systems. By establishing their own cloud hospital systems, medical institutions are able to enjoy more tailored cloud hospital platforms to provide services as they can decide which modules to implement based on their particular needs. Leveraging our established city-specific cloud hospital platforms, we are well-positioned to compete with other similar cloud hospital platform service providers as we can build up independent cloud hospital systems based on the same technology infrastructure of the existing city-specific cloud hospital platform such medical institutions have already connected to, and thereby enabling us to offer more a competitive price and, at the same time, enabling medical institutions to streamline their access to their medical data and resources on both the city-specific cloud hospital platform and their own independent cloud hospital systems.

Key Contractual Terms

We typically go through a tender and bidding process in obtaining contracts with medical institutions to provide platform construction and platform connection services. Our tender success rate is relatively high due to our cost-effective way of platform construction, technological advantages and well-established reputation, which was 81%, 86%, 97% and 100%, respectively, in 2020, 2021 and 2022 and the three months ended March 31, 2023. For more details on the tender and bidding process, see "– Our Customers – Project Tender and Bidding."

In general, our contracts with medical institutions range from one to three years, and we charge fees depending on factors such as technical complexity and scale of medical institutions, and the scope of modules for development. Our renewal rate of the contracts with the medical institutions (the number of contracts renewed during a year or period as a percentage of the number of contracts expired during that year or period) was 90%, 88%, 89%, 87% and 89% in 2020, 2021, 2022, and the three months ended March 31, 2022 and 2023, respectively.

Under the relevant service contracts that we entered into with medical institutions, we are obliged to implement data protection measures to ensure the security of patients' confidential information, while the medical institutions shall ensure compliance with relevant laws and regulations concerning the provision of services by their medical professionals over our platforms. See "– Data Privacy and Protection."

For Insurers

We provide platform connection services to commercial medical insurers to assist them with cost control. For example, by connecting to our platforms, insurers can utilize the health management services module to help policyholders maintain good health complementary to the insurance products. For insurers, such health management services can potentially improve the health status of the policyholders, and therefore lower the incidence rate and increase the competitiveness of their insurance products. During the Track Record Period, we did not charge any fees for our cloud hospital platform services provided to insurers; rather, we monetized through the health management services. This is because we consider the insurers' connection to our cloud hospital platforms is only a gateway for us to reach their vast number of policyholders and beneficial for the expansion of other services, are what we strategically focus on for continual revenue generation. For details on the health management services that we provide in cooperation with a commercial medical insurer, see "– Health Management Services – Chronic Disease Management Services – Managed Healthcare Project with Rongsheng Insurance."

At present, we are proactively seeking cooperation opportunities with other commercial insurers. We intend to provide rich healthcare service offerings to customers of commercial medical insurers, including online consultations, drug delivery and health management services.

Revenue Breakdown by City

In 2020, 2021 and 2022 and the three months ended March 31, 2022 and 2023, we generated 84.4%, 54.8%, 71.0%, 86.6% and 50.6% from our cloud hospital platform services offered via city-specific cloud hospital platforms, respectively. The following table sets forth a breakdown of revenue of the cloud hospital platform services from our city-specific cloud hospital platforms for the periods indicated, along with their respective year of completion, as applicable:

	-	Year en	ded Decembe	Three Months ended March 31,		
	Year of completion	2020	2021	2022	2022	2023
			(RM)	B in thousand.	s)	
Ningbo	2016	5,512	7,088	4,765	38	227
Shenyang	2017	38,610	16,902	13,844	1,035	940
City A	2020	3,383	6,795	6,264	, 	_
City B	2019	1,408	13,559	15,551	4,044	1,260
City C	2020	5,657	5,943	9,804	267	47
City D	2021	488	521	7,022	278	157
City E	Completion	_	1,083	3,899	90	106
	expected in 2023		,	,		
City F	Completion	_	717	5,478	25	263
	expected in 2023			- ,		
City G	2016	603	211	16	12	_
City H	2017	5,206	5,389	5,323	1,456	1,283
City I	2018	1,832	1,415	943	354	_
City J	2019	1,369	475	46	2	48
City K	2020	343	487	252	_	94
City L	2020	_	202	217	47	75
City M	2020	946	_	-	_	_
City N	2020	-	31	63	24	_
City O	2020	310	90	560	27	33
City P	2020	24	_	382	73	49
City Q	2021	-	2,196	2,524	495	108
City R	2021	-	-	-	-	_
City S	Has not	_	_	_	_	_
	commenced					
City T	Has not	_	_	_	_	-
	commenced					
City U	Has not commenced	_	_	_	_	_

		Year en	ded Decemb	Three Months ended March 31,		
	Year of					
	completion	2020	2021	2022	2022	2023
			(RM	<i>IB</i> in thousand	ds)	
City V	Has not commenced	-	_	-	-	-
City W	Has not commenced	-	-	_	-	_
City X	Has not commenced	642	726	113	28	_
City Y	Completion expected in 2024	_	1,918	3,535	3,535	_
City Z	Completion expected in 2023	-	4,423	3,798	-	_
City AA	Completion expected in 2023	-	-	2,488	-	
Total revenue from city- specific cloud hospital						
platforms		66,333	70,171	86,887	11,830	4,690
Revenue from sources other than city-specific cloud						
hospital platforms ⁽¹⁾		12,278	57,796	35,482	1,829	4,584
Total revenue of the cloud						
hospital platform services		78,611	127,967	122,369	13,659	9,274

(1) The fluctuations in the revenue of cloud hospital platform services from sources other than city-specific cloud hospital platforms during the Track Record Period are mainly due to the relevant business being largely conducted on a single project basis and does not necessarily lead to long-term cooperation, and the revenue is more dependent on our identifying and grasping appropriate business opportunities.

Revenue attributable to cities other than Ningbo and Shenyang showed a growing trend in 2020, 2021 and 2022 and the three months ended March 31, 2022 and 2023, while the percentage of the total revenue generated from our city-specific cloud hospital platforms decreased in 2021 compared to 2020, and increased in 2022 compared to 2021, mainly because: (i) revenue generated from other cities usually fluctuates significantly depending on the specific service offerings we offered as entry points under tailored development strategies; and (ii) we are still in the process of enhancing the performance of the city-specific cloud hospital platforms in cities other than Ningbo and Shenyang.

Revenue of the cloud hospital platform services segment from sources other than city-specific cloud hospital platforms is derived from services in essence of a similar business nature to those provided in respect of the city-specific cloud hospital platforms. Such revenue increased from RMB12.3 million in 2020 to RMB57.8 million in 2021, and decreased to RMB35.5 million in 2022. It increased from RMB1.8 million in the three months ended March 31, 2022 to RMB4.6 million in the three months ended March 31, 2023. Our cloud hospital platform services offered outside of the 29 cities help to expand our customer base and build our brand awareness in new cities. If those are developed successfully to the satisfaction of these customers, the local governments of such cities can potentially enter into further agreements with us to establish city-specific cloud hospital platforms. We generally become acquainted with such customers through existing client referral, offline marketing activities in new cities, and other various business development initiatives.

During the Track Record Period, the city-specific cloud hospital platforms for a number of cities generated only minimal or no revenue, for reasons set out below:

- (i) Low willingness of local governments to develop the platforms. Some platforms were completed prior to the Track Record Period, and the relevant local governments did not have much further upgrade or expansion need for the platform due to their respective own considerations and low willingness to put much effort into developing the platforms. This is the case for Cities G, K, L, M, N, O and P.
- (ii) Historical reasons including backward information infrastructure and regulatory framework. We signed framework or master agreements with a number of local governments around 2018, but have not commenced the construction of the city-specific cloud hospital platforms. These projects emerged with the accelerated development in the Internet healthcare industry pursuant to favorable policies promulgated around then, details of which are as follows:
 - Since the publication of a series of regulations or trial guidelines on online consultations, remote consultations and Internet hospitals, and favorable government policies that promote the integration of Internet and healthcare in 2018, Internet hospital-related services became more prevalent. According to Frost & Sullivan, the number of Internet hospitals in China increased from approximately 20 to over 150 within the year of 2019.

- Meanwhile, Internet hospital-related services became more accepted by more local governments, given the clearer regulatory guidelines and favorable government policies. Accordingly, there emerged a large number of local governments willing to explore, or interested in exploring, the potential development of city-specific cloud hospital platforms in their respective cities, and we actively conducted business development to tap into these opportunities to obtain first-mover advantages.
- However, according to Frost & Sullivan, due to pre-existing backward information infrastructure and regulatory framework in lower-tiered cities, the construction of some of the city-specific cloud hospital platforms was halted or exhibited slow progress.

For these incomplete projects, we have limited the resources devoted to such projects in line with our business strategies. This is the case for Cities X, S, T, U, V and W.

(*iii*) *Exceptional case for City R.* We entered into a framework agreement with the local government for establishing a city-specific cloud hospital platform in 2019. In 2021, the health commission of such local government engaged us after a tender and bidding process to provide 1,252 All-in-One Healthcare Devices and signed a sales agreement of a total amount of RMB8.5 million with us accordingly.

Pursuant to the sales agreement, the delivery of the All-in-One Healthcare Devices was subject to inspection and a trial period. Our pricing of such smart healthcare products is comparable to those sold to other independent customers. The unit price of the All-in-One Healthcare Devices under this contract is RMB6,800, which was within the normal price range that we offer to customers (namely, from RMB5,000 to RMB20,000).

In accordance with the framework agreement, in light of our well-established cooperative relationship with the local government, and to facilitate the synergistic growth of the Internet medical services, we constructed a city-specific cloud hospital platform for City R based on certain standard functional modules of cloud hospital platforms, which enabled some local medical institutions to access the remote medical services module. Accordingly, we did not incur additional costs for such construction. As the terms of the sales agreement do not involve any purchase of cloud hospital platform services from us, we did not allocate any of the revenue received under this agreement to our cloud hospital platform services segment. If all or part of such revenue and the corresponding costs were reallocated to our cloud hospital platform services segment, we would not expect the gross profit margin of this segment to be materially affected.

In light of the foregoing, we have become more selective in obtaining city-specific cloud hospital platform projects. Since 2020, all of our new city-specific cloud hospital platform engagements have begun or completed construction.

Internet Medical Services

Supported by our cloud hospital platforms, third parties and our own medical institutions can provide patients with online and offline integrated medical services throughout the whole diagnosis and treatment cycle. The Internet medical services comprise: (i) online hospital services; (ii) remote medical services; (iii) smart family doctor services; and (iv) Internet home care services. These services are provided by the medical institutions to which we provide cloud hospital platform services. Our competitive edges for Internet medical services mainly include: (i) rich medical resources connected through city-specific cloud hospital platforms which provide wide geographical coverage of 29 cities and Zhejiang province and adequate supply of medical professionals including 116,500 doctors and 46,000 nurses registered with our cloud hospital platforms as of March 31, 2023; (ii) support from local governments and medical institutions, with Internet medical services payable by social medical insurance such as in Ningbo and Shenyang; (iii) quality services safeguarded by our quality control measures, as well as the three provincial-level Internet healthcare service supervision platforms operated by us in Jiangsu, Liaoning and Yunnan provinces; and (iv) user traffic synergy brought by our health management services operated through our chain of ten self-owned medical institutions, with 480,000 times of health management services provided in 2022. Users of the health management services can conveniently access Internet medical services after health check-up services.

		Ye	ar ended Dec	ember 31	,			Three M ended Ma		
	2020		2021		2022		2022		2023	
	Amount	%	Amount	%	Amount	%	Amount	%	Amount	%
			(1	RMB in th	nousands, excep	pt for per	centages)			
Online hospital services	49,240	89.4	80,144	85.8	117,972	85.6	25,789	87.9	25,794	78.1
Remote medical services	4,325	7.9	10,248	11.0	13,871	10.1	2,321	7.9	4,915	14.9
Smart family doctor services ⁽¹⁾	_	_	-	_	-	_	-	_	-	_
Internet home care services	1,492	2.7	3,015	3.2	5,991	4.3	1,243	4.2	2,309	7.0
Total	55,057	100.0	93,407	100.0	137,834	100.0	29,353	100.0	33,018	100.0

The following table sets forth a revenue breakdown by business line of the Internet medical services segment for the periods indicated:

(1) We do not charge fees for smart family doctor services.

As of December 31, 2020, 2021 and 2022 and March 31, 2023, there were 30,885, 34,751, 35,500 and 35,600 medical institutions connected to our platform, respectively. In 2020, 2021 and 2022, the average revenue from Internet medical services per medical institution (calculated as the total revenue generated from Internet medical services in the relevant years divided by the total number of medical institutions connected to our platform at the relevant year-end) was approximately RMB1,800, RMB2,700 and RMB3,900, respectively. During the same years, the average volume of Internet medical services per medical institution was 116, 147 and 249, respectively. In addition, the average revenue from Internet medical services per medical services in the relevant years divided by the total number of doctors and nurses registered with our cloud hospital platforms at the relevant year-end) was approximately RMB770, RMB787 and RMB913 in 2020, 2021 and 2022, respectively.

The Internet medical services can bridge the gap between patients and hospitals through the online hospital services, connect hospitals with primary medical institutions through the remote medical services, link patients with primary care practitioners through the smart family doctor services, and extend nursing care services from hospitals to households via Internet home care services. Together, these service offerings facilitate the continuity of healthcare and meet patients' needs for primary, secondary and convalescent care.

We have been continually making efforts to stimulate the activeness of medical institutions, particularly hospitals, over our cloud hospital platforms. Furthermore, we collaborate with local social medical insurance administrations and currently have achieved online payment for Internet medical services by social medical insurance in Ningbo and Shenyang.

We have also implemented quality control measures over consistency in the quality of healthcare delivery on our platforms, regardless of whether such services are provided by medical professionals at or registered with our own or third-party medical institutions. See "– Risk Management, Internal Control and Compliance Culture – Healthcare Quality and Safety."

Our competitive edges for Internet medical services mainly include: (i) rich medical resources which provide wide geographical coverage and adequate supply of medical professionals; (ii) support from local governments and medical institutions, given the valuable benefits brought to ease the scarcity and uneven distribution of quality medical resources and in accordance with favorable national policies; (iii) quality services safeguarded by our quality control measures, as well as the three provincial-level Internet healthcare service supervision platforms operated by us in Jiangsu, Liaoning and Yunnan provinces; and (iv) user traffic synergy brought by our health management services. Users of our health management services can conveniently access Internet medical services after health check-up services.

Our Service Offerings

Online Hospital Services

The online hospital services mainly focus on patients' consultations and management in respect of chronic diseases, and are designed to increase patients' stickiness through high value-added services that are not available under the traditional offline hospital setting, especially through leveraging our participation in the specialty medical consortiums. These services primarily comprise the following:

- Smart hospital services. The smart hospital services encompass appointment-making for in-patient and check-up services as well as check-up report inquiries, among other things, to facilitate hospital visits within our hospital network.
- Online medical consultation and prescription processing services.

(i) Online medical consultation services. The online medical consultations are offered to individuals, covering a wide range of conditions and cases with a primary focus on common and chronic illnesses. In accordance with relevant PRC rules and regulations, Internet diagnosis and treatment activities shall not be carried out for any patient receiving initial diagnosis. Accordingly, doctors, through our platforms, may only provide diagnosis to patients who had first consultations at medical institutions. The doctors can either review the patients' past EMR if available upon consent or the medical records and prescriptions uploaded by patients as required for their receiving consultation services to make sure that they are not providing initial diagnosis. Patients may start the consultation by describing their symptoms via text, picture or audio. Online consultation services include three types of consultation: (i) free consultations, which are wellness consultations that focus on wellness and well-being issues such as fitness and personal care; (ii) consultation via instant messages, where customers can send pictures and texts to doctors directly for medical consultation ("Instant Message Consultation"); and (iii) consultation via multi-media, where customers can directly talk to doctors through telephone or video ("Multi-media Consultation"). Doctors may prescribe based on historical prescription records for the patients. Upon approval of pharmacists with respect to unredeemed prescriptions, patients may choose to pick up their drugs at offline pharmacies, or request home delivery services.

In 2020, 2021 and 2022 and the three months ended March 31, 2022 and 2023, approximately 512,900, 1,111,400, 1,674,000, 288,000 and 374,000 total online consultations took place over our platforms, respectively. The increases in the volume of online consultations over our platforms during the Track Record Period are mainly due to our continuous efforts to package and provide online consultation

services through our city-specific cloud hospital platforms based on the different situations and needs in different cities. The following table sets forth the service volume of each type of online consultation services we offered during the periods indicated:

	Year en	ded Decemb	Three Months ended March 31,		
	2020	2021	2022	2022	2023
		(i	n thousands)		
Free consultation					â
services Instant message	251	263	1	1	0
consultation Multi-media	254	836	1,649	283	368
consultation	7	12	24	4	6
Online consultation					
services	512	1,111	1,674	288	374

(ii) Prescription processing services. In 2020, 2021 and 2022 and the three months ended March 31, 2022 and 2023, approximately 925,800, 787,000, 839,000, 190,000 and 178,000 prescriptions were processed over our platforms, respectively. We commenced the prescription processing services in connection with the online consultation services in 2020. In 2020, 2021 and 2022 and the three months ended March 31, 2022 and 2023, there were approximately 150,100, 342,700, 530,000, 115,000 and 105,000 prescriptions arising directly from online consultations processed over our platforms, respectively. Other than arising from online consultations, the other prescriptions arose either from pharmacies connected to our platforms or offline channels of Internet hospitals.

(iii) Pricing. We price online consultation services primarily based on the types of consultation we provide, while also considering the qualifications of the doctors who provide the relevant services. In general, we price the services provided by chief and deputy chief doctors higher than the same provided by regular doctors, and price the services provided by doctors from first-class hospitals higher than the same provided by those from primary medical institutions. During the Track Record Period, depending on the qualifications of the relevant doctors, the common price range for Instant Message Consultation and Multi-media Consultation ranged from

nil to RMB20 and RMB20 to RMB500, respectively. According to Frost & Sullivan, the prices we charged for different types of consultation during the Track Record Period are comparable to the prevailing market price.

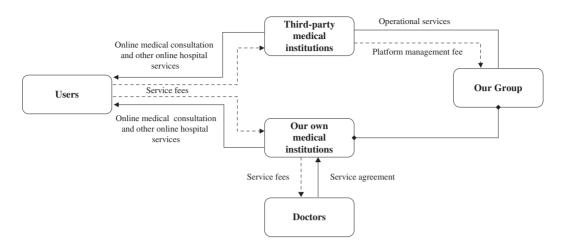
The following table sets forth the common price range charged for (i) online consultation services and (ii) prescription processing services arising directly from the provision of online consultation services during the periods indicated:

	Y	ear ended December	Three Months ended March 31,		
	2020	2021	2022	2022	2023
			(RMB)		
Online consultation services	5 to 500, depending on the type of consultation provided and the qualifications of doctors	5 to 500, depending on the type of consultation provided and the qualifications of doctors	5 to 500, depending on the type of consultation provided and the qualifications of doctors	5 to 500, depending on the type of consultation provided and the qualifications of doctors	5 to 500, depending on the type of consultation provided and the qualifications of doctors
Prescription processing services arising directly from the online consultation services	20 to 100	50 to 300	50 to 1,000	50 to 1,000	50 to 1,000

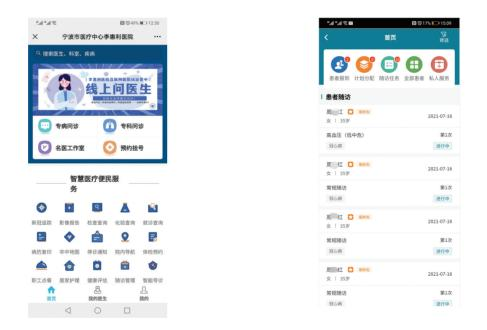
Value-added follow-up management services. The value-added follow-up management services are provided to better manage patients' post-discharge health. These include recovery planning, reminders for follow-up consultations, disease information, health condition monitoring and recovery intervention. For example, we have designed and offered service packages that integrate the offline medical services and functionalities of our cloud hospital platforms to enable medical institutions to provide premium services that they are not able to provide previously. An example of such service packages is the weight loss service package, which spans online appointment making of health check-up, consultation with a medical professional, to exercise schedule planning and diet tracking after the consultation. Another example is the post-surgery home care service package, which allows patients to enjoy professional care at home while freeing the hospital beds for those with more urgent needs. We believe the provision of value-added follow-up management services can substantially increase the engagement of doctors and stickiness of patients to our platforms, enabling us to further monetize our city-specific cloud hospital platforms.

As we continue to optimize value-added services, we expect the stickiness of medical institutions in our cloud hospital network to further increase.

The following flowchart sets forth the transaction flow of our online hospital services:



The following screenshots show some examples of the interface of our online hospital services from the viewpoints of patients (left) and doctors (right):



Remote Medical Services

The remote medical services available under institutional setting through our platforms help primary medical institutions expand their service capabilities so as to achieve the same coverage and quality of care as large hospitals.

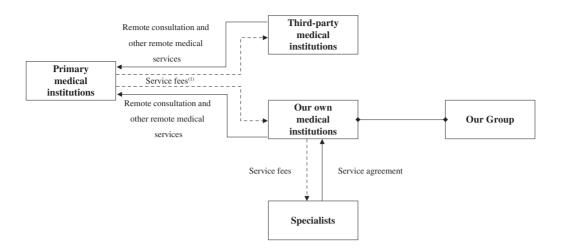
Our remote medical services primarily include remote diagnosis, remote consultation, bidirectional referral, and remote medical training services. In particular, we found a major dilemma for the primary medical institutions is that they are often equipped with advanced medical equipment but lack medical professionals with professional imaging diagnosis capabilities. Accordingly, we have established an imaging center comprising specialists from

departments of imaging, ultrasound and nuclear medicine. After a patient completes a check-up at the primary medical institutions, imaging data are automatically uploaded to our cloud hospital platforms, through which specialists at our imaging center can provide imaging diagnosis recommendations. Such recommendations, upon review and quality control procedures, will be provided to the primary medical institutions to facilitate the healthcare decision-making processes by their doctors. Third-party medical institutions may also offer remote imaging diagnosis services to primary medical institutions through our cloud hospital platforms. In addition, doctors at the primary medical institutions are able to apply for remote consultations with specialists for recommendations and receive training to enhance their service capabilities.

In 2020, 2021 and 2022 and the three months ended March 31, 2022 and 2023, the volume of our remote medical services was approximately 701,000, 860,600, 1,067,000, 161,000 and 369,000, respectively.

Leveraging our extensive relationships with healthcare providers in the PRC healthcare industry, we have established connections with leading experts of various medical specialties across the nation to provide remote clinical support to primary medical institutions. Such collaborations also create a stable source of demand for our remote medical services, and correspond with the national policy that encourages the establishment of specialty medical consortiums in China. Currently, our cloud hospital platforms have integrated medical resources of over 50 specialties including internal medicine, surgery, gynecology, pediatrics and Chinese medicine. We have focused on forming specialty medical consortiums, particularly those with respect to cardiology, oncology and reproductive health, as we pay special attention to serving customer groups such as the elderly, patients with chronic diseases, women and children, and tumor patients. For example, we have liaised with a Class III Grade A hospital in Shanghai and a renowned national medical group of cardiologists to form a cardiology consortium over our platforms. We expect to explore new types of service offerings through participation in specialty medical consortiums and integrate such offerings into our cloud hospital platforms, to further drive our revenue growth.

We typically enter into cooperation agreements with individual specialists or institutions, with a term ranging from one to five years, under which the specialists or institutions charge fixed fees for diagnoses based on the volumes of services rendered. Such fees are typically paid by primary medical institutions to us as our revenue, and we then pay such specialists certain fees for their services rendered. When selecting individual specialists or institutions for cooperation, we consider geographical location, reputation, brand awareness and existing business relationships.



The following flowchart sets forth the transaction flow of our remote medical services:

(1) For remote medical services provided by third-party medical institutions, the service fee is paid directly by the primary medical institution to the third-party medical institutions, and we do not charge any platform management fee during the process. However, to enable the provision of such third-party remote medical services, we provide platform construction or connection services and generate revenue under the cloud hospital platform services segment.

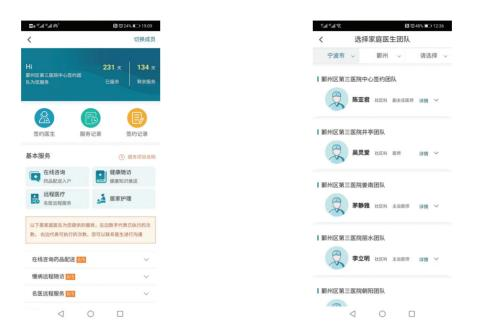
Smart Family Doctor Services

Through our smart family doctor services, patients and other healthcare consumers are able to enroll with family doctors, who are typically general practitioners of primary medical institutions. The family doctors serve as the first point of contact for patients and other healthcare consumers to manage basic and daily healthcare needs such as measuring and monitoring vital signs and other health indicators including pulse and blood pressure, providing guidance on preventing and managing chronic diseases, and advising on improving mental and physical well-being. Through our platform, family doctors can utilize smart tools such as the smart family doctor workstation and access health data from smart healthcare products, medical institutions' information systems and local governments' public health management systems, to help them provide personalized healthcare solutions that can accurately match patients' needs. They may also seek guidance from specialists of large hospitals through our remote medical services.

We do not charge fees for smart family doctor services. Notwithstanding, we believe such services can help introduce patients to our cloud hospital platforms and other solutions, such as smart healthcare products, and accordingly increase their stickiness to our cloud hospital platforms.

In 2020, 2021 and 2022 and the three months ended March 31, 2022 and 2023, the volume of our smart family doctor services was approximately 1,417,600, 2,306,600, 5,218,000, 146,000 and 572,000, respectively.

The following screenshots show some examples of the interface of our smart family doctor services from the viewpoint patients:



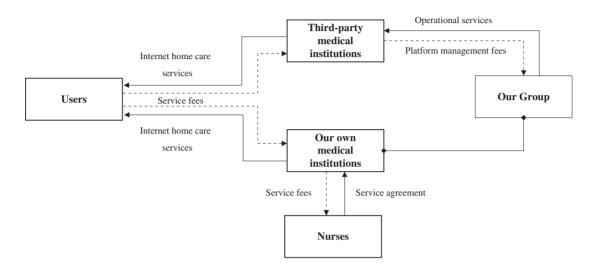
Internet Home Care Services

Our Internet home care services enable nurses to utilize their fragmented spare time to provide professional care services at the patients' location, thereby extending the nursing care from hospitals to households. Our Internet home care service offerings are specialized and diverse, which mainly cover the following five categories: (i) clinical care (such as Foley catheter care and subcutaneous injection); (ii) specialized care (such as peripherally inserted central catheter care and T-tube care); (iii) maternal and infant care (such as treatment of clogged milk ducts and newborn care); (iv) traditional Chinese medicine care (such as scraping treatment and retention enema); and (v) rehabilitation care (such as auricular plaster therapy and acupressure massage).

In 2020, 2021 and 2022 and the three months ended March 31, 2022 and 2023, the volume of the Internet home care services was approximately 16,400, 29,900, 54,000, 10,000 and 18,000 over our platforms, respectively. In relation to the Internet home care services, we also offer online consultations, providing guidance to the elderly, patients with chronic diseases or other complications, as well as pregnant women. The customer retention rate of our Internet home care services is relatively high as patients with demands for Internet home care services often have long-term medical needs. For example, 48% of customers of our Internet home care services in 2021.

We believe quality and safety are the most important requirements for delivering healthcare services; and these are also the core concerns of third-party medical institutions when conducting out-of-hospital services. We are equipped with strong abilities in overseeing the quality of care delivery, leveraging years of experience gained from operating and

managing medical institutions as well as our capabilities in building regulatory supervision platforms for Internet healthcare services. For Internet home care services, we impose strict requirements on the qualifications of nurses based on the different types of nursing care programs and provide training accordingly.



The following flowchart sets forth the transaction flow of our Internet home care services:

The following screenshots show some examples of the interface of our Internet home care services from the viewpoints of patients (left) and nurses (right):



Business Models of Internet Medical Services

According to the Notice for Issuing the Measures for the Administration of Internet Diagnosis and Treatment (for Trial Implementation) and Other Two Documents (《關於印發互聯網診療管理辦法(試行)等3個文件的通知》) by the National Health Commission and the State Administration of Traditional Chinese Medicine, online hospital services can only be provided by medical institutions possessing valid practice licenses for medical institutions (醫療機構執業許可證) with legends of Internet hospital. As of March 31, 2023, we had three medical institutions possessing licenses with such legends, enabling us to provide online hospital services through our cloud hospital platforms.

In general, Internet medical services are either provided by medical professionals at or registered with (i) medical institutions owned by us (the "proprietary model") or (ii) third-party medical institutions (the "platform model"). Medical professionals, whether practicing in or registered with our own or third-party medical institutions, are identically empowered to serve patients. As of March 31, 2023, we had a chain of ten self-owned medical institutions. See "– Medical Resources – Our Own Medical Institutions" for details on our self-owned medical institutions.

The following table sets forth the revenue breakdown from services provided by medical professionals at or registered with our own medical institutions and third-party institutions for the periods indicated:

	Year en	ded Decemb	er 31,	Three Months ended March 31,						
	2020	2021	2022	2022	2023					
	(RMB in millions)									
Services provided under the proprietary model	54.2	92.3	135.0	28.5	32.5					
Services provided under the platform model	0.9	1.1	2.8	0.9	0.5					
Total	55.1	93.4	137.8	29.4	33.0					

- Services Provided under the Proprietary Model

The Internet medical services provided under the proprietary model comprise all types of Internet medical services other than smart family doctor services. We typically receive service fee income from patients and institutions on a gross basis for services rendered under the proprietary model.

Most doctors or nurses involved under this business model are practicing doctors or nurses from third-party medical institutions, with whom we typically enter into platform registration agreements. Pursuant to the platform registration agreements, doctors and nurses shall submit their respective certifications and relevant filings for our review, and are responsible for keeping users' information confidential, while we are able to utilize their information (such as their professional and education background, as well as users' reviews of them) based on actual business needs to the extent reasonable. Except that medical specialists are usually from large hospitals for the provision of remote medical services, other doctors and nurses are typically from primary medical institutions that have not obtained licenses to conduct Internet healthcare services in accordance with PRC laws and regulations.

As of the Latest Practicable Date, our three own medical institutions in Ningbo, Shenyang and Dandong possessed valid practice licenses for medical institutions (醫療機構執業許可證) with legends of Internet hospital. As confirmed by our PRC Legal Advisor, by registering with our own medical institutions that hold the practice licenses for medical institutions with legends of Internet hospital, doctors and nurses who are from primary medical institutions and hospitals possessing licenses without such legends are able to provide online hospital services through our cloud hospital platforms. We are in charge of the controls over the quality of medical services provided. We also enter into service agreements with the doctors or nurses to whom we pay service fees, and separately settle the service fees to be paid to these medical professionals registered with our own medical institutions based on the actual services rendered by them under a standard fee schedule maintained by us on a monthly basis. In addition, a small number of doctors or nurses are our own doctors or nurses, with whom we typically enter into employment contracts.

- Services Provided under the Platform Model

The Internet medical services provided under the platform model comprise all types of Internet medical services. We generate a platform management fee from third-party medical institutions as a percentage of service fees received by them from patients on a net basis for consultation and other services they provide, typically ranging from 5% to 20%. The contract term of our agreements with third-party medical institutions is generally one to three years. Under such agreements, we charge service fees for platform establishment and maintenance services under our cloud hospital platform services segment, and platform management fees under our Internet medical services.

The doctors or nurses involved in the provision of online hospital services, smart family doctor services and Internet home care services under this business model are practicing doctors or nurses from third-party medical institutions licensed to conduct Internet healthcare services, largely hospitals. The relevant third-party medical institutions are in charge of the controls over the quality of medical services provided.

We do not consider the relationship between the two business models is competitive; rather, they are complementary to each other. In particular:

- The two business models cater to the needs of professionals of different types of medical institutions. In relation to services provided through our own medical institutions, the medical professionals are mostly doctors and nurses from primary medical institutions registered with our own medical institutions, as their primary medical institutions are not licensed to perform Internet healthcare services in accordance with PRC laws and regulations. In relation to services provided through third-party medical institutions licensed to conduct Internet healthcare services, the medical professionals are mostly doctors and nurses from hospitals. Our provision of cloud hospital platforms enables them to both improve efficiency in providing medical services and diversify revenue streams.
- The two business models are adopted in respect of different pricing mechanisms that apply to services. In relation to services provided through our own medical institutions, the relevant services rendered are typically those that can be priced at our discretion. In relation to services provided through third-party medical institutions, the relevant services rendered are typically those that are largely subject to guidance prices set by the PRC government.
- The two business models serve different types of end customers. In relation to services provided through our own medical institutions, the target customer groups are typically elderly and patients with chronic diseases, who are mostly residents of local communities served by the relevant primary medical institutions with the doctors and nurses registered with our own medical institutions. In relation to services provided through third-party medical institutions, their customer groups are relatively more diverse.

Revenue Breakdown by City

In 2020, 2021 and 2022 and the three months ended March 31, 2022 and 2023, we generated 95.0%, 93.0%, 95.6%, 94.5% and 94.3% from our Internet medical services offered via city-specific cloud hospital platforms, respectively. The following table sets forth a breakdown of revenue of Internet medical services from our city-specific cloud hospital platforms for the periods indicated:

	Year en	ded Decemb	Three Months ended March 31,		
	2020	2021	2022	2022	2023
		(RM)	B in thousand	ds)	
Ningbo	45,080	70,922	97,277	21,103	20,901
Shenyang	6,545	14,061	27,391	5,107	9,254
City A	83	129	418	203	7
City B	2	77	2,593	607	177
City C	179	278	923	101	197
City D	_	2	51	_	51
City E	_	1	23	4	2
City F	_	257	387	207	1
City G	42	90	167	36	_
City H	218	359	636	152	290
City I	72	394	307	32	106
City J	_	30	7	2	3
City K	2	109	161	34	72
City L	6	24	35	6	24
City M	13	29	36	12	11
City N	_	_	_	_	_
City O	_	_	_	_	_
City P	_	11	55	15	9
City Q	54	74	1,322	120	31
City R	6	6	3	1	1
City S	_	_	_	_	_
City T	_	20	20	5	8
City U	_	_	_	_	_
City V	_	_	_	_	_
City W	_	_	_	_	_
City X	_	_	2	_	_
City Y	_	_	_	_	_
City Z	_	_	_	_	_
City AA					
Total revenue from city- specific cloud hospital platforms	52,302	86,873	131,814	27,747	31,145

	Year en	ded Decemb	er 31,	Three Months ended March 31,		
	2020	2021	2022	2022	2023	
		(RM	ls)			
Revenue from sources other than city-specific cloud hospital platforms ⁽¹⁾	2,755	6,534	6,020	1,606	1,873	
Total revenue of the Internet medical services	55,057	93,407	137,834	29,353	33,018	

(1) The revenue of Internet medical services from sources other than city-specific cloud hospital platforms increased from RMB2.8 million in 2020 to RMB6.5 million in 2021, mainly due to an increase in the volume of remote consultation services in 2021, contributed by certain medical institutions outside the city-specific cloud hospital platforms based on satisfactory experience with the Internet medical services offered.

To better serve the unique situations of different cities, we carefully tailor development strategies and offer packages of Internet medical services for each city-specific cloud hospital platform based on local situations. For example, if the information technology development level of primary medical institutions in certain cities in Southern China is relatively low, they are more incentivized to connect to our platform to digitalize their operations. Accordingly, we may elect to connect with a large number of primary medical institutions first, and then hospitals in such cities, or vice versa in other cities. Also, we may initially offer various types of services in different cities based on our understanding of the local needs. For example, one of the first services we provided through the city-specific cloud hospital platforms in Kunming was the Internet home care services; and in Liaoyang, it was the smart family doctor services. As a result, the specific service offerings and revenue growth from the city-specific cloud hospital platforms in different cities may vary significantly depending on the development strategies we adopt.

Going forward, we intend to further (i) connect with more medical institutions with the expansion of our city-specific cloud hospital platforms to offer a more comprehensive selection of Internet medical services; (ii) advance the construction of our existing city-specific cloud hospital platforms and include more types of service offerings; and (iii) stimulate user interaction and strengthen our relationship with medical institutions by our local operational team.

Revenue of the Internet medical services segment from sources other than city-specific cloud hospital platforms is primarily generated from the provision of Internet medical services by medical institutions via their connecting to our cloud hospital network or establishing institutional-based independent cloud hospital systems in cities where we have not yet begun

construction of any city-specific cloud hospital platform. Such revenue was RMB2.8 million, RMB6.5 million, RMB6.0 million, RMB1.6 million and RMB1.9 million in 2020, 2021 and 2022 and the three months ended March 31, 2022 and 2023, respectively, which was generated under both the proprietary model and the platform model. We generally become acquainted with such customers through various business development activities conducted by our designated local sales and marketing teams, as well as customer referrals.

Case Study: Ningbo

The following sets forth the development history of the Ningbo Cloud Hospital platform:

- In 2015, we developed the first city-specific cloud hospital platform in China, according to Frost & Sullivan, the Ningbo Cloud Hospital platform and established our own hospital in 2015 through which we started to provide Internet medical services on a trial basis. The Ningbo Cloud Hospital platform is among the first in the PRC healthcare industry to integrate cloud computing, IoT, mobile Internet, big data and other technology into its infrastructure.
- From 2014 to 2016, the Ningbo Cloud Hospital platform was under construction, initiated under the direction of local governments. We established the Ningbo Cloud Hospital platform to enable secure and shared access to EHRs and integrate online and offline medical resources.
- From 2016 to 2019, we focused more on providing Internet medical services through the Ningbo Cloud Hospital platform. We started with offering smart family doctor services, enabling patients and other healthcare consumers to sign up for family doctors and obtain healthcare services in real time. Such services have helped us effectively expand our customer base, allowing us to further monetize our platform, and at the same time, introduced to patients our smart healthcare products, through which family doctors can track patients' health data and provide guidance to treat the relevant chronic diseases, and accordingly increased their stickiness to our Ningbo Cloud Hospital platform. Meanwhile, in 2016, we started to provide Internet home care services through the Ningbo Cloud Hospital platform based on local needs. We also proactively focused on the integration of Internet medical services with social and commercial medical insurances over the Ningbo Cloud Hospital platform. In September 2018, we initiated pilot trials at two hospitals in Ningbo and were able to accomplish mobile payment by social medical insurance with respect to 23 chronic diseases and 153 medications. Since April 2019, Internet medical consultations and prescription drug purchases have gradually become payable by social medical insurance online. In addition, we also helped to establish remote medical service centers at hospitals to offer remote medical services to primary medical institutions through the Ningbo Cloud Hospital platform.

- Since 2019, our Ningbo Cloud Hospital platform has continued to drive our business growth. We continue to work with connected medical institutions to further expand the scale of services based on local needs.
- Starting in 2020, we have been taking further steps to empower over 30 large-scale hospitals in Ningbo to establish their own cloud hospital systems connecting to the Ningbo Cloud Hospital platform. Such cloud hospital systems allow such large-scale hospitals to tailor their Internet medical services and provide more value-added services. We believe that hospitals with their own cloud hospital systems connecting to the Ningbo Cloud Hospital platform will drive both service volumes and average service prices, increasing our customer stickiness and enhancing our competitive edge over competitors, and contributing meaningful revenue from Internet medical services going forward.

The following table sets forth the revenue generated from our Ningbo Cloud Hospital platform for the periods indicated:

	Year en	ded Decemb	er 31,	Three Months ended March 31,						
	2020	2021	2022	2022	2023					
	(RMB in thousands)									
Cloud hospital platform	5,512	7.088	4,765	38	227					
Internet medical services	45,080	70,922	97,277	21,103	20,901					
Total	50,592	78,010	102,042	21,141	21,128					

We have been continually expanding our network of medical institutions, optimizing and developing the functional modules of the platform, and developing independent cloud hospital systems for medical institutions. The number of medical institutions connected to our Ningbo Cloud Hospital platform continued to increase from 647 in 2020 to 744 in 2021 and further to 754 in 2022. The number of medical institutions connected to our Ningbo Cloud Hospital platform continued to increase to 756 as of March 31, 2023. By December 2020, all of the medical institutions in Ningbo had become connected to the Ningbo Cloud Hospital platform, according to the Health Commission of Ningbo. In collaboration with medical institutions connected to our Ningbo Cloud Hospital platform, we provide patients with access to approximately 13,000 doctors and 9,700 nurses, serving over 8.5 million residents in 11 districts and counties in Ningbo as of March 31, 2023. As of the same date, the Ningbo Cloud Hospital platform offered 37 types of healthcare services covering 53 medical specialties.

The Internet home care services increased considerably on the Ningbo Cloud Hospital platform during the Track Record Period. The service volume of our Internet home care services increased from 5,900 in 2020 to 11,000 in 2021 and further to 23,000 in 2022, combined with an increase in the number of nurses on the Ningbo Cloud Hospital platform from 5,600 in 2020 to 6,200 in 2021 and further to 8,700 in 2022. In addition, the service volume of our Internet home care services increased from 4,000 in the three months ended March 31, 2022 to 9,000 in the three months ended March 31, 2023. The service volume of Internet home care services of approximately 11,000 in 2021 accounted for approximately 60% of the total service volume in Zhejiang province in the year.

We maintained a high customer retention rate of our Internet home care services in Ningbo with 48% of customers repurchasing such services in 2021. In 2022, among the 49 types of Internet home care services we provide, three top services relating to the peripherally inserted central catheter, urinary catheter and nasogastric tube became payable by social insurance over the Ningbo Cloud Hospital platform. These three top services were provided 700,000 times by hospitals in Ningbo in 2021. We believe the integration of such services with social insurance over the Ningbo Cloud Hospital platform will help to further grow our business going forward. Because of its proven success in delivering home care services, our Ningbo Cloud Hospital platform was selected by the provincial government as an example to promote province-wide Internet home care services.

There has also been growth in the remote medical services on the Ningbo Cloud Hospital platform. As of March 31, 2023, there were 44 remote medical service centers at hospitals offering remote medical services to 273 cloud clinics at primary institutions through the Ningbo Cloud Hospital platform. The 44 remote medical service centers at hospitals also offered remote medical services to cloud clinics at the primary medical institutions outside of Ningbo. In 2020, 2021 and 2022 and the three months ended March 31, 2022 and 2023, the remote medical services provided through the Ningbo Cloud Hospital platform covered approximately 70,000, 82,000, 72,000, 9,000 and 16,000 patients, respectively.

Our Ningbo Cloud Hospital platform gained global attention and was awarded eHealth Champion Prize at the World Summit on the Information Society for its contributions. The proven success of the Ningbo Cloud Hospital platform exemplified how we helped local healthcare system improve the efficiency of healthcare services and achieve a reduction in the costs of delivering care through patient-centric and market-oriented operations.

Case Study: Shenyang

Our Shenyang Cloud Hospital platform is another example of the successful implementation of the city-specific cloud hospital platform with customized strategies and tailored services adapting to specific cities. The following sets forth the development history of the Shenyang Cloud Hospital platform:

- In 2015, we started to build our Shenyang Cloud Hospital platform and established our own hospital.
- . In 2018, the platform construction was completed. We began with addressing the demands for infrastructure at the primary level in Shenyang, and undertook projects to construct and update platforms for governmental bodies at different levels. From 2018 to 2020, we expanded our platform to two more districts in Shenyang to upgrade the medical information infrastructure. Furthermore, in 2019, we helped the Liaoning provincial government to establish a monitoring platform that covered all cities across Liaoning Province, which strengthened our capability and increase our potential to provide services to Shenyang and other cities in Liaoning province. Upon the completion of our city-specific cloud hospital platform, we adopted a strategy of providing healthcare services in Shenyang by prioritizing smart family doctor services and remote medical services at primary level as the entry points. We launched our smart family doctor services in Hunnan district in 2018 and in Yuhong district in 2019. In March 2019, we started cooperating with the Shenyang NHSA to conduct pilot projects for reimbursing medical expenses arising from family doctor subscription services, online consultations, and prescriptions with social medical insurance.

We focused on offering remote medical services after having identified and strategized to match the abundant medical resources at hospital levels and the high demands from primary medical institutions by forming medical specialty consortiums to offer remote medical services, primarily in reproductive medicine and oncology. For example, as of March 31, 2023, our medical specialty consortium in reproductive medicine covered 31 hospitals across the province. Primary medical institutions can identify potential patients for in vitro fertilisation and provide preoperative examinations. Patients can undergo in vitro fertilisation procedures at prestigious large hospitals and return to local primary medical institutions for rehabilitation treatment. This enhances the operational efficiency of hospitals and increases the volume of services provided by primary medical institutions, promoting more efficient cooperation between hospitals and primary medical institutions and concomitantly providing patients with a better medical experience at lower expense. With these medical specialty consortiums, we were also able to extend the scope of our online hospital services offerings to include direct online medical consultation and prescription processing services in February 2019. We also began to implement additional value-added services in the reproductive area, such as routine examination report analysis and embryo report analysis.

	Year en	ded Decemb	er 31,	Three Months ended March 31,						
	2020	2021	2022	2022	2023					
	(RMB in thousands)									
Cloud hospital platform										
services	38,610	16,902	13,844	1,035	940					
Internet medical services	6,545	14,061	27,391	5,107	9,254					
Total	45,155	30,963	41,235	6,142	10,194					

The following table sets forth the revenue generated from our Shenyang Cloud Hospital platform for the periods indicated:

In 2020, 2021 and 2022 and the three months ended March 31, 2022 and 2023, the penetration rate (calculated as the number of hospitals connected to our platforms as a percentage of the total number of hospitals in 2020 in the respective city) of Shenyang was generally higher than 40%. During the same year, remote medical service volume was approximately 218,000, 369,000, 610,000, 86,000 and 233,000, respectively. Our comprehensive health management services volume was approximately 72,000, 93,000, 79,000, 10,000 and 15,000, respectively. We have been continuing to build and implement new service modules to meet the evolving needs of governments, medical institutions, patients, and healthcare consumers. For example, with the Internet home care services as part of our Internet medical services to be implemented on the Shenyang cloud hospital platform. With our proven record with the Shenyang Cloud Hospital platform, we have extended our coverage to additional five cities in Liaoning province since 2016.

Health Management Services

We provide offline health management services through our own medical institutions to institutional and individual clients. Our institutional clients typically are government agencies, corporations, banks and insurers, who purchase our services for the benefit of their employees. Our service offerings include the comprehensive health management services and chronic disease management services, covering the full healthcare life cycle. As of March 31, 2023, we had a chain of ten self-owned medical institutions with an average gross floor area of 3,000 square meters and an average of 50 to 70 employees located in nine cities. See "– Medical Resources – Our Own Medical Institutions" for details.

As of March 31, 2023, our health management services served approximately 6,800 institutional clients, increased from approximately 4,902 as of December 31, 2020. In 2020, 2021 and 2022 and the three months ended March 31, 2022 and 2023, the volume of our health management services was approximately 475,000, 525,900, 480,000, 53,000 and 71,000, respectively.

Our competitive edges for health management services mainly include: (i) better user experience than with other traditional offline health check-up service providers realized through our offering of Internet medical services as users of the health management services can store their EHR via an online portal and seek Internet medical services if any health issue is identified; (ii) quality services and well-established reputation in regional markets, through our chain of ten self-owned medical institutions, with an average gross floor area of 3,000 square meters and an average of 50 to 70 employees; and (iii) strong business development capabilities with institutional customers, with over 70% of segment revenue contribution from institutional customers during the Track Record Period.

The following table sets forth a breakdown of our revenue from health management services by customer for the periods indicated:

		ar ended De	Three Months ended March 31,								
	2020		2021		2022		2022		2023		
	Amount	%	Amount	%	Amount	%	Amount	%	Amount	%	
	(RMB in thousands, except for percentages)										
Institutional clients	193,491	87.0	205,905	85.5	179,372	85.7	15,384	74.3	26,720	75.5	
Individual clients	28,974	13.0	35,013	14.5	29,827	14.3	5,318	25.7	8,691	24.5	
Total	222,465	100.0	240,918	100.0	209,199	100.0	20,702	100.0	35,411	100.0	

In general, we charge service fees for health management services based on factors such as the scope of services of the health management packages selected, the number of employees of the institutional clients to be covered, and the duration of such package.

The revenue of this segment is generally of a recurring nature, as the demand for check-up services normally recurs on an annual basis. We had a strong track record of revenue growth for this segment. Our large base of institutional clients for health management services accounted for more than 70% in terms of revenue contribution of this segment. Such institutional clients are mostly corporations who entered into contracts with us for the provision of health management services to their employees on an annual basis. The relevant contracts typically have a term ranging from one to three years and tend to be renewed upon expiration, as the health check-ups are normally included in the employee benefits pack offered by the corporations and is a recurring need. In 2020, 2021 and 2022, the retention rate of our institutional clients in this segment (calculated as the number of institutional clients who

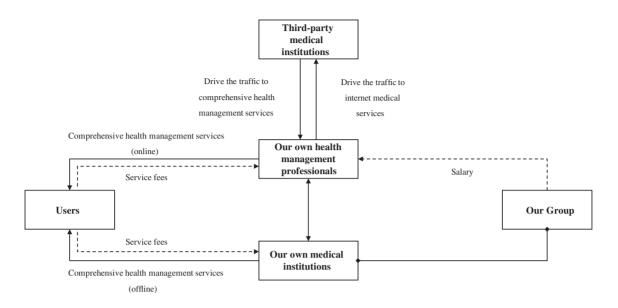
purchased our services in both the current year and the preceding year divided by the total number of institutional clients we served in the preceding year) was 53%, 67% and 68%, respectively. In the same years, the utilization rate (calculated as the volume of health management services divided by the annual theoretical service volume capacity (which is ascertained based on each health management center's gross floor area and operational conditions)) was 53%, 60% and 67%, respectively.

Our competitive edges for health management services mainly include: (i) better user experience than with other traditional offline health check-up service providers realized through our offering of Internet medical services, as users of the health management services can store their EHR via an online portal and seek Internet medical services if any health issue is identified; (ii) quality services and well-established reputation in regional markets; and (iii) strong business development capabilities with institutional customers.

Comprehensive Health Management Services

We offer comprehensive health management services to both individual customers and institutional clients, who purchase package services from us for their employees. Our comprehensive health management services include (i) offline health check-ups through our own medical institutions and (ii) online health management services including virtual well-being tutorials and lifestyle planning recommendations provided by our online health management professionals. In addition, our online health management professionals also conduct follow-up surveys on patients' satisfaction level of our Internet medical services to better cater to their long-term medical needs and ensure the consistency of quality of our services. Consumers who have particular medical demands or who have identified health risks can further seek professional medical advice by purchasing add-on services under our Internet medical services, including smart hospital services and online medical consultations.

As our own medical institutions are directly connected to our cloud hospital platforms, such customers and our on-site medical professionals are able to access the rich offerings and medical resources available on such platforms. For example, after a patient completes a check-up at our own medical institutions, health information and check-up results will be automatically uploaded to our cloud hospital platforms and such customers can receive professional advice over the platforms.



The following flowchart sets forth the transaction flow of our comprehensive health management services:

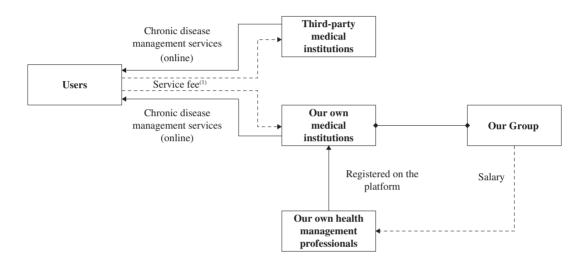
The following screenshots show some examples of the interface of our comprehensive health management services:



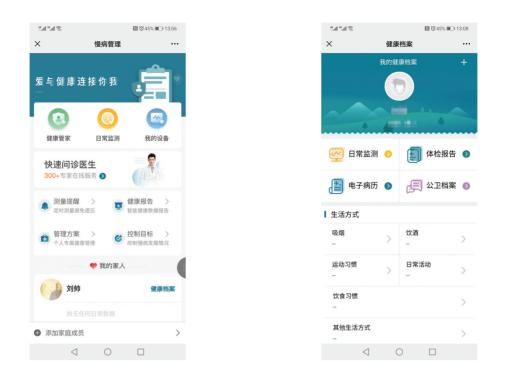
Chronic Disease Management Services

We provide online chronic disease management services to patients based on EMRs and digital health records generated from our smart healthcare products, enabling our own online health management professionals to monitor the patients' chronic disease condition on a real-time basis and formulate healthcare news feed services and intervention plans for the patients based on their chronic disease condition.

The following flowchart sets forth the transaction flow of our chronic disease management services:



⁽¹⁾ For chronic disease management services provided by third-party medical institutions, the service fee is paid directly by the users to the third-party medical institutions, and we do not charge any fee during the process. However, to enable the provision of such chronic disease management services, we provide platform construction or connection services and generate revenue under the cloud hospital platform services segment.



The following screenshots show some examples of the interface of our chronic disease management services:

Managed Healthcare Project with Rongsheng Insurance

During the Track Record Period, we cooperated with Rongsheng Insurance, a commercial medical insurer and an associate of Neusoft Corporation, with respect to a managed healthcare project on chronic disease management in Anshan, under the initiatives of the local branch of the National Healthcare Security Administration ("NHSA"). This managed healthcare project was intended by the Anshan branch of NHSA to explore ways to actively manage the review process of medical bills relating to chronic diseases and facilitate the health management of patients with chronic diseases to reduce medical expenditures, as opposed to passively reimburse them for their expenses.

In particular, we were engaged by Rongsheng Insurance to (i) set up the procedures and standards relating to identification of patients with chronic diseases, the scope and dosage of chronic disease medication and review of prescriptions on chronic diseases, (ii) monitor the implementation of such procedures and standards at outpatient departments of target medical institutions and report any issues discovered. We also help Rongsheng Insurance with prescription reviews and cost saving efforts. With respect to identified patients with chronic diseases at the relevant outpatient departments, we offer health management services and provide health information, including establishing health records and signing up family doctors over our platforms, and periodically reviewing their status. The term of this cooperation is two and half years, subject to a renewal mechanism if both parties agree to continue the cooperation

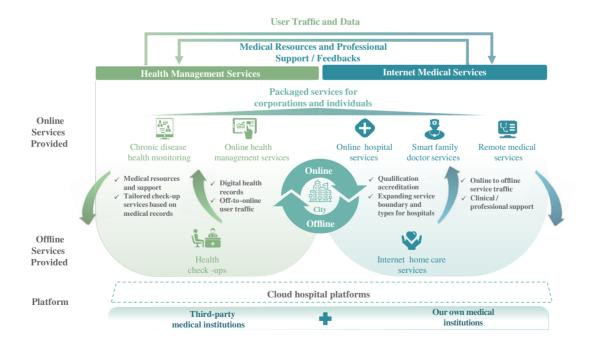
within 30 days before its expiry. We charge project management fees based on the number of patients with chronic diseases under our management, and a lump sum medical service fee. In 2020, revenue generated from Rongsheng Insurance from the managed healthcare project amounted to RMB120,000.

We believe that this managed healthcare project is valuable to patients, medical institutions and local governments, and illustrates how our solutions can be utilized in various settings. In particular, those patients with chronic diseases were given access to our cloud hospital platforms and received chronic disease management services conveniently to manage health and improve treatment results. Through strict implementation of the procedures and standards relating to chronic diseases, we helped medical institutions and local social medical insurance administrations reduce unnecessary medical expenditure and save healthcare costs.

This type of collaboration also represents a new way of how our solutions can contribute to the improved efficiency of medical expenditures and create value for both social medical insurance administrations and commercial medical insurers. Leveraging our in-depth understanding of various medical specialties, we are well positioned to grasp similar cooperative opportunities to establish business relationships and channel patients of particular groups to our cloud hospital platforms and solutions.

Synergy between Internet Medical Services and Health Management Services

The following diagram illustrates the synergies between our Internet medical services and health management services:



The Internet medical services and health management services address the needs of patients who seek medical care and healthcare consumers who seek to maintain a healthy lifestyle, thereby covering the full cycle of healthcare. They are offline and online integrated as such two services can both be directly accessed by patients and other healthcare consumers primarily through local governments' or hospitals' apps, WeChat official accounts and their other channels, or through the "Xixin Health" (熙心健康) app as well as its WeChat official account and WeChat mini program. Users of our Xixin Health app and its WeChat official account and WeChat mini program are able to access most of the medical resources in our platform networks upon authorization by relevant local governments, medical institutions or practitioners to enjoy convenient Internet healthcare services. In addition, they can also enjoy the services available on our cloud hospital platforms through our Digital Clinic product or via practitioners at primary medical institutions who utilize the remote medical services for more precise diagnosis and treatment.

The Internet medical services and health management services have generated considerable synergistic effects. On the one hand, our health management services can effectively enhance our understanding of the local needs for Internet medical services, allowing us to precisely provide Internet medical services in collaboration with local medical institutions.

On the other hand, consumers can receive one-stop healthcare services from healthcare management to professional medical consultation, as (i) our comprehensive health management services can be accessed through the same online portals (for example, our "Xixin Health" channel) as our Internet medical services on the city-specific cloud hospital platforms; and (ii) consumers' electronic health records (the "EHRs") collected from our offering of comprehensive health management services with consent can be stored and retrieved for doctors from our own medical institutions or at third-party medical institutions registered on our platforms, forming a dynamic and comprehensive basis for them to give professional medical advice.

In particular, customers can check their health check-up results on the online portal. If any health issues are identified through the check-up, customers can access our internet medical services, including online hospital services, remote medical services, smart family doctor services, and Internet home care services through our platforms, creating strong synergies with the Company's Internet medical services.

Meanwhile, our Internet medical services can effectively support our provision of chronic disease management services by providing real-time medical resources, professional support and feedback. For example, we are able to recommend doctors at hospitals registered on our platform for patients or healthcare consumers to seek medical advice via remote consultation in specialized area. In cases where high risks are identified, we also refer such patients to third-party medical institutions through our cloud hospital platforms.

Smart Healthcare Products

We offer a variety of smart healthcare products embedded with IoT technology to medical institutions, businesses and individuals to cover the various healthcare needs under settings such as communities, workplaces and households.

Our smart healthcare product offerings mainly include: Digital Clinic (智慧雲診室) and Digital Pharmacy (智慧雲藥房) products for primary medical institutions, All-in-One Healthcare Device (健康一體機) for practitioners in rural communities, and smart healthcare devices for households. Our smart healthcare products are aimed at institutions and individuals. In particular, smart healthcare products are aimed at institutional settings are those that meet the needs of primary medical institutions and doctors to enhance their operational efficiency, including, for example, Digital Clinic and Digital Pharmacy products and All-in-one Healthcare Device. Our smart healthcare products aim at individual settings are those that meet their needs for personal health management, including smart blood pressure monitors, smart blood glucose meters, and smart wearables.

Our smart healthcare products are integrated into our cloud hospital platforms. They supplement the offerings in our Internet medical services and health management business, as these products are able to digitize and transmit vital signs and test results to our platforms, to facilitate remote medical consultations, drug delivery and establish EHRs for individuals. These products also help healthcare providers (for example, family doctors of the smart family doctors services) and family members to continually monitor the patients' health conditions and provide necessary and timely intervention, allowing for more efficient and effective care.

We typically have a fixed purchase price for the smart healthcare devices, but not for Digital Clinic and Digital Pharmacy products and the All-in-One Healthcare Device, which typically also include software and services components. Our customers in this segment primarily include local governments, primary medical institutions and corporations. In particular, we typically go through tender and bidding processes for sales of smart healthcare products to local government and medical institution clients. Meanwhile, for corporate clients, we typically negotiate and set the prices directly with customers. For details with respect to the manufacturing, raw material and inventory, quality control and customer services of our smart healthcare products, see "– Our Suppliers – Manufacturing," "– Our Suppliers – Raw Materials and Inventory," "– Our Suppliers – Quality Control" and "– Our Customers – Customer Support and Services."

We also provide other medical and wellness products to medical institutions and individuals to meet their customized needs, such as ultrasound equipment, surgical consumables and meal replacement products. In particular, in early 2020 we were approached by six overseas companies which purchased pulse oximeters and other healthcare products, as the outbreaks and rapid spread of COVID-19 caused shortages of relevant healthcare devices in certain overseas markets. These companies are mostly foreign-based distributors in the healthcare industry, offering medical and healthcare products such as medical devices and personal hygiene products to medical institutions, practitioners and households. While these

companies resold the medical devices they purchased from us to their respective end customers, we mainly entered into one-off sales and purchase agreements. In 2020, 2021 and 2022 and the three months ended March 31, 2022 and 2023, we generated revenue of RMB40.3 million, RMB2.7 million, nil, nil and nil, respectively, from such sales to overseas companies.

The following table sets forth a breakdown of our revenue from the smart healthcare products by setting for the periods indicated:

		Yea	r ended Dec		Three Months ended March 31,					
	2020		2021		2022		2022		2023	
	Amount	%	Amount	%	Amount	%	Amount	%	Amount	%
	(RMB in thousands, except for percentages)									
Smart healthcare products targeted at institutional settings Smart healthcare products targeted at individual settings	98,829 48,046	67.3 32.7	140,969 11,041 ⁽¹⁾	92.7 7.3	215,930 2,083	99.0 1.0	42,656	99.7 0.3	4,225	94.6 5.4
-										
Total	146,875	100.0	152,010	100.0	218,013	100.0	42,781	100.0	4,466	100.0

(1) Revenue from our smart healthcare products targeted at individual settings decreased in 2021 primarily because we focused more on providing smart healthcare products targeted at institutional settings in 2021.

Our competitive edges for smart healthcare products mainly include: (i) quality value-added features of products that can digitize and transmit vital signs and test results to our platforms, and facilitate remote medical consultations by users through our platforms; and (ii) a portfolio of smart healthcare products that target at institutional settings developed with our deep understanding accumulated from 27,900 primary medical institutions where our All-in-One Healthcare Devices were present as of March 31, 2023, among other advantages.

Digital Clinic (智慧雲診室) and Digital Pharmacy (智慧雲藥房) Products

We provide Digital Clinic and Digital Pharmacy products to empower primary medical institutions in lower tier cities and rural areas of China. Our customers for these products typically include local governments, primary medical institutions and corporations. The Digital Clinic and Digital Pharmacy products are intelligent interactive equipment that provides convenient and accessible self-service healthcare services including testing, remote medical consultations and prescription pick-ups that cater to the customized needs of primary medical institutions. We do not directly operate any Digital Clinic and Digital Pharmacy.

Through our Digital Clinic product, patients are able to measure their basic physical information and vital signs, such as blood pressure, weight, height, blood temperature and pulse rate. Such measurement data are uploaded in real-time to our platforms and stored under the patients' accounts, which they can subsequently access through their mobile devices. The Digital Clinic is also equipped with a computer on which patients can access the Internet medical services over our cloud hospital platforms. As a result, patients can also initiate online medical consultations through our Digital Clinic product, whereby medical professionals can remotely access and analyze the patients' measurement data and make recommendations or issue prescriptions accordingly.

The patients can collect the prescribed drugs through our Digital Pharmacy once the prescription is approved and processed and payment made. The drugs available in our Digital Pharmacy product are typically supplied and sold by the primary medical institutions. To help patients seeking to purchase drugs outside their visiting hours, the primary medical institutions may designate doctors on evening and weekend duty to remotely serve such patients through our Digital Clinic product. Access to Digital Clinic and Digital Pharmacy is controlled by the primary medical institutions, which may also assign medical professionals to guide residents in using such facilities.

We typically enter into sales agreements with customers, principally local governments, primary medical institutions and corporations, to sell our Digital Clinic and Digital Pharmacy products. Depending on the customer needs, we may also offer complementary services that connect such smart healthcare products to particular health systems or platforms; we typically bundle such products and services together for pricing. In general, the sales price of a standard set of our Digital Clinic and Digital Pharmacy products ranges from RMB50,000 to RMB200,000. In addition, we can customize our products based on the customers' specifications such as the size of equipment or the scope of health check-up items at a premium. The sales price of such advanced sets typically ranges from RMB200,000 to RMB500,000. In 2020, 2021 and 2022 and the three months ended March 31, 2022 and 2023, the sales volumes of our Digital Clinic and Digital Pharmacy products were 191, 188, 178, 15 and 13, respectively.

All-in-One Healthcare Device (健康一體機)

Our All-in-One Healthcare Device is a portable smart health measurement device designed to aid practitioners in the rural areas of China. This device can help practitioners establish individual health records for public health purposes, conduct post-treatment follow-up visits, measure vital signs and perform diagnostic tests, and monitor patients with chronic diseases, among other things. Our primary customers for this product are local governments.

The All-in-One Healthcare Device has basic functions of blood pressure measurement, oxygen saturation, electrocardiogram and pulse rate, and can be connected through USB or Bluetooth to a series of add-on devices including blood glucose meter, thermometer gun, urine analyzer, blood lipid analyzer, blood uric acid meter, body fat tester, hematology analyzer, body composition analyzer, spirometer, biochemistry analyzer, fetal heart rate monitor and weight scale. The measurement data can be uploaded via the Internet to our platforms, or the local public health platforms to meet local regulatory requirements.

In general, the sales price of our All-in-One Healthcare Device products ranges from RMB5,000 to RMB20,000. In 2020, 2021 and 2022 and the three months ended March 31, 2022 and 2023, the sales volumes of our All-in-One Healthcare Device products were 1,994, 4,144, 815, 236 and 33, respectively. We had higher sales in 2021 compared with both 2020 and 2022, mainly because we secured more large contracts from institutional clients in 2021, particularly through our cooperation with local health administrations to provide such devices to primary medical institutions. The decrease in sales volume of our All-in-One Healthcare Devices in the three months ended March 31, 2023 compared to the same period of 2022 is mainly due to decreased or delayed effort by customers such as local governments in the provision of smart healthcare products at primary medical institutions. Certain customers reduced purchases of, or postponed project bidding in relation to purchases of, smart healthcare products in the first quarter of 2023, as they allocated less budget to such purchases during the post-pandemic transition. As of March 31, 2023, our All-in-One Healthcare Devices were used in approximately 27,900 primary medical institutions.

Smart Healthcare Devices

We offer a rich portfolio of smart healthcare devices to patients and other healthcare consumers, including smart blood pressure monitors, smart blood glucose meters, smart voice assistant speakers, and smart wearables such as smart bands and ECG patches. These devices allow patients or healthcare consumers and their family members to better monitor and manage health. Our primary customers for smart healthcare devices are corporations and individual customers.

Patients and healthcare consumers can subscribe to our ancillary services for a periodic fee, to establish their EHRs over our platforms based on the measurement data generated from our smart healthcare devices, engage medical professionals to provide health management recommendations and report their interpretations based on the measurement data, and send real-time measurement data or alerts regarding abnormal results to family members.

MEDICAL RESOURCES

Medical Institution Network

As of March 31, 2023, there were 35,600 medical institutions connected to our platform, the majority of which were in the public sector. We have been continually working on the technological integration within our network of medical institutions to maximize the synergies of such collaboration. The number of medical institutions connected to our platform increased consistently during the Track Record Period. The table below sets forth a breakdown of medical institutions connected to our platform as of the dates indicated:

	As o	f December 3	1,	As of March 31,
	2020	2021	2022	2023
Class III hospitals	501	586	700	700
Class II hospitals	892	1,099	1,200	1,200
Other hospitals	403	441	500	600
Subtotal of hospitals ⁽¹⁾	1,796	2,126	2,400	2,500
Primary medical institutions	29,005	32,533	33,000	33,000
Specialized public health institutions ⁽²⁾	84	92	100	100
Total	30,885	34,751	35,500	35,600
-				

⁽¹⁾ According to Frost & Sullivan, as of December 31, 2021, the total number of Class III and Class II hospitals in the PRC was 14,123, 49.6% of which had connected to one or more digital healthcare platforms. As there are 1,685 Class III and Class II hospitals connected to our platform as of the same date, our penetration rate was approximately 24.1% in terms of the number of Class III and Class II hospitals connected to digital healthcare platforms.

(2) Specialized public health institutions include disease control institutions, specialized disease prevention and treatment institutions, and maternal and child health institutions, among others.

As of the Latest Practicable Date, there were 36,000 medical institutions in our network. The majority of the primary medical institutions are connected to our platform for free, mostly providing smart family doctor services through our platform.

As of December 31, 2020, 2021 and 2022 and March 31, 2023, our city-specific cloud hospital platforms were connected with 26.8%, 30.9%, 31.5% and 33.2% of the hospitals available in our network, respectively, and with 19.1%, 19.2%, 19.3% and 19.7% of the primary medical institutions available in our network, respectively. The following table sets forth the number of hospitals and primary medical institutions in our network, including those connected to our city-specific cloud hospital platforms, as of the dates indicated:

				As of March 31,					
	2	020	2	021	2	022	2023		
	Hospitals	Primary medical institutions	Hospitals	Primary medical institutions	Hospitals	Primary medical institutions	Hospitals	Primary medical institutions	
Cities with city-specific cloud hospital platforms									
Ningbo	77	570	109	635	110	650	110	650	
Shenyang	112	997	134	997	140	1,000	140	1,000	
Others	292	3,965	450	4,641	570	4,750	580	4,850	
Subtotal	481	5,532	693	6,273	820	6,400	830	6,500	
Others	1,315	23,473	1,433	26,260	1,580	26,600	1,670	26,500	
Total	1,796	29,005	2,126	32,533	2,400	33,000	2,500	33,000	

Medical Professionals

As of December 31, 2020, 2021 and 2022 and March 31, 2023, we had a team of approximately 61,200, 102,200, 113,000 and 116,500 doctors, respectively, registered with our cloud hospital platforms. As of the same dates, there were approximately 10,300, 16,500, 38,000 and 46,000 nurses, respectively, registered with our cloud hospital platforms. All of these doctors and nurses were registered practitioners with the relevant medical institutions (including our own medical institutions) in our network of medical institutions. We do not enter into any exclusive service arrangements with the doctors and nurses from third-party medical institutions, although we typically enter into platform registration agreements with them.

Our Own Medical Institutions

As of March 31, 2023, we had a chain of ten self-owned medical institutions with an average gross floor area of 3,000 square meters and an average of 50 to 70 employees, comprising two hospitals in Ningbo and Shenyang and eight medical institutions in Shanghai, Shenyang, Changsha, Hefei, Fuzhou, Chengdu, Xi'an and Dandong. These medical institutions offer customized comprehensive health management services for individuals and institutional clients. As of the same date, check-up services at nine of our medical institutions can be reimbursed through social medical insurance.

Integration with Social and Commercial Medical Insurance

We have achieved the integration of our city-specific cloud hospital platforms in Ningbo and Shenyang with social medical insurance. When medical insurance designated medical institutions commence operations on such platforms, the medical costs for the online hospital services offered by them to patients can be conveniently settled via social medical insurance to the extent eligible. These two platforms have accumulated a large number of medical insurance designated medical institutions of different classes.

We conduct rigorous review procedures before payment is settled under medical insurance, including patient ID verification, follow-up visit verification, diagnosis and treatment information, settlement scope management, expenses payment and operation analysis, in order to minimize the risk of fraudulent medical bill settlement.

For commercial medical insurers, we currently cooperate with Rongsheng Insurance in a managed healthcare project in Anshan. For details, see "– Our Solutions – Health Management Services – Chronic Disease Management Services – Managed Healthcare Project with Rongsheng Insurance."

BUSINESS SUSTAINABILITY

We had achieved sustained business development but were loss-making during the Track Record Period. The following table sets forth certain financial data for the periods indicated:

	Year ei	nded Decemt	Three Mon March		
	2020	2021	2022	2022	2023
	(RA	MB in thousa	nds, except j	for percentage. (unaudited)	s)
Revenue	503,008	614,302	687,415	106,495	82,169
Gross profit	134,108	170,229	168,450	12,093	22,533
Gross profit margin	26.7%	27.7%	24.5%	11.4%	27.4%
Net loss	(198,769)	(294,743)	(243,260)	(84,778)	(47,223)
Net loss margin	(39.5)%	(48.0)%	(35.4)%	(79.6)%	(57.5)%
Adjusted net loss margin (non-HKFRS measure)	(29.6)%	(20.4)%	(21.4)%	(54.5)%	(53.6)%

Our loss-making position is primarily due to the following reasons:

- In the early stage following inception, our primary revenue sources were the health management services and smart healthcare products segments. In 2020, revenue from both segments together accounted for 73.4% of our total revenue. The revenue of the cloud hospital platform services and Internet medical services was relatively small both in absolute numbers and as percentages of the total revenue. Our cloud hospital platforms (including city-specific cloud hospital platforms) are deployed based on our cloud hospital platform technology infrastructure. For details, see "-Technology and Infrastructure." We have been enriching and enhancing the standard functions and modules along with the establishment of cloud hospital platforms in more cities and for more medical institutions. Such enrichment and enhancement require continual research and development investment of a significant amount in the early stage, but once such functions and modules are developed, they can be applied towards future engagements. As these functions and modules become more diversified and complete, we encounter fewer customization request from clients when providing platform construction services, thereby obtaining economies of scale.
- The growth of our city-specific cloud hospital platforms is characterized by progressive growth rather than a rapid surge. For example, our first two city-specific cloud hospital platforms, Ningbo and Shenyang Cloud Hospital platforms, completed initial construction in 2015 and 2016, respectively. However, in 2019, the revenue from Ningbo and Shenyang Cloud Hospital platforms (from the cloud hospital platform services and Internet medical services) was RMB20.7 million and RMB3.4 million, respectively, which was relatively small. For the other city-specific cloud hospital platforms, contracts were signed and initial construction has since been or will be completed at different points of time. In general, the organic growth within each of our city-specific cloud hospital platforms as well as the replication of such model in other cities needs several years to materialize.

As a result of our continued efforts to achieve sustainability, our financial performance steadily improved from 2020 to 2022. Our revenue grew from RMB503.0 million in 2020 to RMB687.4 million in 2022, a CAGR of 16.9%. Our gross profit margin improved from 26.7% in 2020 to 27.7% in 2021. Our adjusted net loss margin (non-HKFRS measure) narrowed from 29.6% in 2020 to 20.4% in 2021, and increased slightly to 21.4% in 2022.

Future Plans to Improve Our Business Sustainability

Revenue

Revenues generated from each of our business segments witnessed growth during the Track Record Period. The following table sets forth the development of our revenue by business segment for the periods indicated:

		Yea	rs ended D	ecember		Three Months ended March 31,				
	2020		2021	l	2022		2022		2023	
	Amount	%	Amount	%	Amount	%	Amount	%	Amount	%
			(R	MB in the	ousands, exc	ept for p	ercentages)			
							(unaudi	ted)		
Cloud hospital	50 (11	15.6	105.075	20.0	100 0 (0	15.0	12 (50	10.0	0.054	11.0
platform services Internet medical	78,611	15.6	127,967	20.8	122,369	17.8	13,659	12.8	9,274	11.3
services	55,057	11.0	93,407	15.2	137,834	20.1	29,353	27.6	33,018	40.2
Health management services	222,465	44.2	240,918	39.2	209,199	30.4	20,702	19.4	35,411	43.1
Smart healthcare products	146,875	29.2	152,010	24.8	218,013	31.7	42,781	40.2	4,466	5.4
Total	503,008	100.0	614,302	100.0	687,415	100.0	106,495	100.0	82,169	100.0

Our total revenue increased from RMB503.0 million in 2020 to RMB687.4 million in 2022, realizing an increase by RMB184.4 million or roughly 1.4 times. Among the four segments, the cloud hospital platform services and Internet medical services are the two fastest growing segments in terms of revenue. As compared with the cloud hospital platform services and Internet medical services, health management services and smart healthcare products are relatively mature segments in terms of revenue, especially, with respect to the period prior to 2021; these two segments are our major revenue contributors with stable revenue growth. For details, see "Financial Information – Consolidated Statements of Comprehensive Income – Revenue from Contracts with Customers" and "Financial Information – Results of Operations." Generally, we expect that our revenue will continue to grow due to the increase in customer numbers, our deepening relationships with customers, and increased average selling prices, as we further enhance the quality of our service offerings.

Cloud Hospital Platform Services

The revenue from the cloud hospital platform services increased from RMB78.6 million in 2020 to RMB122.4 million in 2022, realizing an increase by roughly 1.6 times, at a CAGR of 24.8%. We expect our revenue from the cloud hospital platform services to grow as a result of (i) the expansion of our customer base for our cloud hospital platforms, including local governments and medical institutions, among others, (ii) an increase of the number of our city-specific cloud hospital platforms, (iii) efforts to encourage our existing customers to continually upgrade city-specific cloud hospital platforms by equipping more customized modules, and (iv) our development of independent cloud hospital systems for medical institutions. In addition, upon the completion of the platforms or the medical institutions becoming connected, customers are deterred from switching to other service providers as such switching costs are high, thereby driving the growth of our platform connection services.

Our city-specific cloud hospital platforms have continual revenue generating capabilities for this segment after the initial platform construction is complete. In 2020, 2021 and 2022 and the three months ended March 31, 2022 and 2023, the percentage of recurring revenue (calculated as the repurchase revenue, regardless of the type of services it relates to, from existing customers of this segment as a percentage of the total segment revenue of that year) remained relatively stable at about 30% of the total revenue of our cloud hospital platform services segment. For example, our Ningbo and Shenyang Cloud Hospital platforms have concluded their respective initial construction over three years, yet we are still generating considerable revenue from cloud hospital platform services over both platforms. The following table sets forth a revenue breakdown of the Ningbo and Shenyang Cloud Hospital platforms from this segment for the periods indicated:

	Year en	ded Decemb	Three Months ended March 31,							
	2020	2021	2022	2022	2023					
	(RMB in thousands)									
Ningbo Cloud Hospital										
platform	5,512	7,088	4,765	38	227					
Shenyang Cloud Hospital										
platform	38,610	16,902	13,844	1,035	940					
Total	44,122	23,990	18,609	1,073	1,167					

Our strategic focus on establishing city-specific cloud hospital platforms avails us of favorable government policies promoting the development of "Internet + Healthcare" services. In particular, according to the "Implementation Guideline for Promoting High-Quality Development of Healthcare Industry (2019-2022)" issued by the NDRC in 2019, the construction of healthcare information platforms within provinces to connect medical

institutions and share medical resources and data through such platforms, promoting the digitalization and balanced distribution of medical sources within provinces is encouraged. As of December 31, 2020 and March 31, 2023, our network grew from 24 to 29 city-specific cloud hospital platforms.

The business opportunities outside our existing city-specific cloud hospital platforms also constitute an important part of our cloud hospital platform services. In 2020, 2021 and 2022 and the three months ended March 31, 2022 and 2023, 15.6%, 45.2%, 29.0%, 13.4% and 49.4% of the revenue from cloud hospital platform services came from sources other than the city-specific cloud hospital platforms, respectively. We typically provide cloud hospital platform services by establishing functional modules for local governments and developing independent cloud hospital systems for medical institutions.

The business drivers for our cloud hospital platform services mainly include (i) large customer demand for the functional modules of our platform; (ii) strong sales and marketing team and network to address the particular needs of users; (iii) competitiveness of our products and services; and (iv) well-established brand awareness in the industry. We believe that the functional modules established for local governments can lay the groundwork for future engagements with local governments, including the continual provision of platform upgrade services, and with such upgrades, it can be potentially developed into a city-specific cloud hospital platform. We believe such offerings showcase our service capabilities and lay a solid basis for cooperation potential in the establishment of city-specific cloud hospital platforms in such cities in future. Notably, we generated respectable revenue generated from cloud hospital platform services in cities other than those with established city-specific cloud hospital platforms as our revenue sources expanded, which demonstrated that we did not solely rely on cities where there are established city-specific cloud hospital platforms.

Internet Medical Services

The revenue from the Internet medical services increased from RMB55.1 million in 2020 to RMB137.8 million in 2022, realizing an increase by roughly 2.5 times, at a CAGR of 58.2%. We expect that revenue from our Internet medical services will grow significantly due to (i) the growth of service volume attributable to (a) the expansion of our city-specific cloud hospital platform network to cover more cities; (b) the increase in the number of medical institutions connected to our city-specific cloud hospital platforms; and (c) increased user engagement (including by both medical institutions and patients) on our platforms based on our tailored development strategies and dedicated operation teams; and (ii) the increase in average service fees with less promotional efforts and more premium services. For example, as part of our tailored strategies, in some cities we initially offered more free or discounted Internet medical services to attract users, but gradually reduce such efforts over time as we built up our brand awareness.

There have also been significant increases in the service volumes of the Internet medical services during the Track Record Period. In particular, from 2020 to 2022, the service volume of the online hospital services (comprising online consultations and prescriptions processed) increased from 1.4 million to 2.5 million, the service volume of the Internet home care services increased from 16,400 to 54,000, and the service volume of the smart family doctor services (although free of charge) increased from 1.4 million to 5.2 million. The following table summarizes the volumes of the services offered over our cloud hospital platforms for the periods indicated:

	Year ended December 31,			Three Months ended March 31,					
	2020	2021	2022	2022	2023				
	(in thousands)								
Online consultations	512.9	1,111.4	1,674.0	288.0	374.0				
Prescriptions processed	925.8	787.0	839.0	190.0	178.0				
Remote medical services	701.0	860.6	1,067.0	161.0	369.0				
Smart family doctor services	1,417.6	2,306.6	5,218.0	146.0	572.0				
Internet home care services	16.4	29.9	54.0	10.0	18.0				

We have been continually making efforts to stimulate the activeness of medical institutions, particularly hospitals, on our cloud hospital platforms. In 2020, 2021 and 2022, the average volume of the Internet medical services per medical institution was 116, 147 and 249, respectively. The generally increasing trend demonstrates an increase in the activeness of hospitals connected to our cloud hospital platforms. We actively seek to increase the activeness of such hospitals by deploying local operational teams and devoting more resources to them.

We have witnessed a growing number of healthcare participants in our cloud hospital network over the years. As of December 31, 2020, 2021 and 2022 and March 31, 2023, 1,796, 2,126, 2,400 and 2,500 hospitals were connected to our cloud hospital network, respectively.

Historically, revenue breakdown by city-specific cloud hospital platform for this segment fluctuated considerably, largely due to different circumstances in each city. We have identified and focused on 8 cities (including Ningbo and Shenyang) with strong potential and favorable local factors for Internet medical services. We actively promote Internet medical services by deploying local operational teams and devoting more resources to these cities. It took one and three years, respectively, for Ningbo and Shenyang to reach RMB2 million of revenue from Internet medical services after the completion of platform initial construction. We expect the remaining six cities to demonstrate similar growth trajectories. Most of such cities' platform construction was completed in 2020 or shortly afterwards. Accordingly, historically, these cities have not contributed much to the Internet medical services segment in terms of revenue. The city-specific cloud hospital platforms of most of these eight cities (except for Ningbo and Shenyang) were initially constructed or pending completion in or after 2020, hence it is reasonable that they have not yet contributed significant Internet medical services revenue. Among these eight cities, City B's platform construction was completed in 2019, and it had

generated revenue of RMB2.6 million of Internet medical services in 2022, which already significantly exceeded its full year revenue of this segment, or RMB77,000, in 2021. For the other cities of which the initial construction of city-specific cloud hospital platforms was completed in 2020, namely City A and City C, they both demonstrated significant growth trajectories in 2021 and 2022.

Health Management Services

Our health management services contributed a significant portion of our total revenue prior to 2021. It has witnessed a relatively slow yet stable revenue growth, and such trend is expected to continue. The segment revenue in the year ending March 31, 2023 was expected to be adversely affected by the COVID-19 pandemic, which has led to the temporary closure of several of our self-owned medical institutions.

We expect that our revenue will grow moderately in line with an increase in service volume. The revenue of this segment is generally of a recurring nature, as the demand for check-up services normally recurs on an annual basis. Our large base of institutional clients for health management services accounted for more than 70% in terms of revenue contribution of this segment. Such institutional clients are mostly corporations who entered into contracts with us for the provision of health management services to their employees on an annual basis. As of March 31, 2023, our health management services served approximately 6,800 institutional clients, increasing from approximately 4,902 as of December 31, 2020. In 2020, 2021 and 2022, the retention rate of our institutional clients in this segment (calculated as the number of institutional clients who purchased our services in both the current year and the preceding year divided by the total number of institutional clients we served in the preceding year) was 53%, 67% and 68%, respectively. The slightly increased retention rate of our institutional clients we served in the preceding year) was effectively.

Smart Healthcare Products

The smart healthcare products segment was growing slowly in terms of revenue during the Track Record Period, and is expected to maintain such growth rate. We expect our revenue from smart healthcare products to grow as a result of increased sales volume of our smart healthcare products. We expect to benefit from the general expansion of our local government and medical institution client base, and increasing brand awareness as a result of our other service offerings to fuel the expansion of this segment.

Gross Profit and Gross Margin

We had positive gross profit and gross margins in 2020, 2021 and 2022 and the three months ended March 31, 2022 and 2023. The level of our gross margins is largely affected by our business mix. In general, we expect our gross profit and gross margin to improve as we achieve economies of scale of our cloud hospital platforms and as we continue to enrich our service offerings and provide premium services.

Cloud Hospital Platform Services

Our cloud hospital platform services segment had relatively high gross margins during the Track Record Period, mainly because the costs of this segment, comprising the costs for development and connection of cloud hospital platforms, are shared among different platforms given the replicability and scalability of our cloud hospital platform technology infrastructure.

Our gross margin of this segment is also expected to improve due to reduced costs resulting from economies of scale and reduced development and implementation costs of establishing new cloud hospital platforms. This is because once the standard functions and modules are developed, they can be applied towards other engagements in the future, and as the functions and modules over the cloud hospital platforms become more diversified and complete, we encounter fewer customization requests from clients when providing platform construction services.

Internet Medical Services

Our Internet medical services segment had generally relatively lower gross margins compared to other segments during the Track Record Period.

The gross margin of our Internet medical services is also expected to improve as we increase the average service fees and offer more premium Internet medical services. In particular, as part of our tailored strategies, in some cities we offered more free or discounted Internet medical services to attract users to try out and utilize the services offered at an early stage when we first began to promote our services in those cities. As we operate for a longer period of time and build up our brand awareness in such cities, we will gradually reduce the portion of free services or offer fewer discounts. Meanwhile, we expect to enjoy economies of scale as more users and healthcare providers are utilizing our cloud hospital platforms and Internet medical services. In addition, we plan to increase the service volume of the Internet medical services provided by third-party medical institutions and generate platform management fees, which have a higher gross margin.

Health Management Services

Our health management services had generally relatively higher gross margins during the Track Record Period as fixed costs of this segment remained relatively stable regardless of the changes in the scale of our health management services.

We expect the gross margin of our health management services to slightly further improve, as more fixed assets become fully depreciated, and as a result of our continued efforts to proactively improve the operational efficiency of our medical institutions.

Smart Healthcare Products

Our smart healthcare products segment had relatively low gross margins during the Track Record Period, mainly due to our competitive pricing strategies to increase the market presence of our smart healthcare products, which, we believe, will allow us to generate additional synergy with our other business segments in the long term. For details, see "Financial Information – Consolidated Statements of Comprehensive Income – Gross Profit and Gross Margin" and "Financial Information – Results of Operations."

Although the gross margin for our smart healthcare products will not necessarily increase since we plan to continue to implement competitive pricing strategies, we expect to increase our market presence and generate synergy for our other business segments.

Operating Expense Leverage

During the Track Record Period, we were able to achieve rapid growth with strong operating leverage. Because of the growth of our revenue base, our selling and marketing expenses, research and development expenses, and administrative expenses accounted for a lower percentage of our revenue, despite the increases of these expenses in absolute amount. The following table sets forth our selling and marketing expenses, research and development expenses, in each case excluding share-based compensation and listing expense, as a percentage of revenue for the periods indicated:

	Year ended December 31,			Three Months ended March 31,	
	2020	2021	2022	2022	2023
			(%)		
Selling and marketing expenses excluding share-based compensation as a					
percentage of revenue	18.6	17.5	15.7	24.4	26.1
excluding share-based compensation as					
a percentage of revenue	12.7	11.2	10.3	18.2	16.7
Administrative expenses excluding share- based compensation and listing expense					
as a percentage of revenue	17.0	14.3	11.2	21.7	22.2
Total operating expenses excluding share-based compensation and listing					
expense as a percentage of revenue	48.3	43.0	37.2	64.3	65.0

Our operating expenses excluding share-based compensation and listing expense as a percentage of total revenue were 48.3%, 43.0%, 37.2%, 64.3% and 65.0% in 2020, 2021 and 2022 and the three months ended March 31, 2022 and 2023, respectively. We expect to further improve the efficiency of our selling and marketing, research and development, and administrative activities and our spending on such activities. As a result of our continuous business expansion, we expect our operating expenses to increase in absolute amounts but decrease as a percentage of total revenue in the long term due to economies of scale. We have been making efforts to control expenses by adopting more stringent expense controls and budget approval policies.

In the future, we expect to continually rapidly grow our revenue and gradually improve our gross profit margin, and we do not expect to have significant investments in sales and marketing, research and development and administrative matters. The efforts above have contributed and are expected to continue to support our sustainability and improve our profitability.

DATA PRIVACY AND PROTECTION

We have established a comprehensive data security system that provides security protection over management, technology and operation. Our information architecture, the cloud hospital platform, has obtained Level 3 certifications in Chinese classified protection of information system security. In addition, our information systems have been certified by various ISO standards, including ISO/IEC 27001 (Information Security Management System Certification), ISO/IEC 20000 (Information Technology Service Management System Certification), ISO 9001 (Quality Management System Certification), ISO 9001 (Quality Management System Certification), ISO 45001 (Occupational Health and Safety) and ISO 14001 (Environmental Management System Certification). Meanwhile, we have also passed Maturity Level 3 of Capability Maturity Model Integration (CMMI). We continually develop and protect our information security infrastructure from multiple dimensions, including the following aspects:

- **Infrastructure physical security.** Our information infrastructure has been deployed in a professional cloud data center, which is one of the most advanced green data centers in China, equipped with professional protection capacities in physical security, hardware security, software security and network security.
- Network security. To ensure network stability, we have adopted a redundant network structure and installed professional load-balancing equipment. Meanwhile, we created different security zones in our information networks and adopted appropriate network security policies. In addition, we installed intrusion detection and defense equipment in critical locations to monitor and defend against cyberattacks.
- **Application security.** We apply server alarm policies to check for malfunction of each server and fix malfunctions timely. Meanwhile, the multi-factor user password policies and role-based access controls were adopted to secure user login and user access. Moreover, practices such as access authorization and time policies enable us to ensure security of user privacy.
- **Data security.** We apply methods including cloud storage, redundancy policies and backup policies to prevent accidental data loss, and we leverage encryption technology, CA authentication and digital signature to ensure the authenticity, integrity and accountability of the data in the cloud hospital platform.

- **Privacy protection.** We implement hierarchical protection of user information, and apply privacy policies including access authorization, encrypted storage, encrypted transmission and de-identification to prevent the loss or leak of personal privacy information. Meanwhile, we have established a complete privacy management mechanism to provide a full range of personal privacy information protection under different settings such as software development, utilization of systems, daily inspection, and emergency response.
- **Cybersecurity management system.** We have built a unified monitoring system to oversee the operating status of the host and systems, and assign personnel to conduct system inspections, upgrade system patches, and perform virus and vulnerability scans on a regularly basis.
- Auditing and compliance. We have implemented a comprehensive audit procedure and regularly perform audits on major security incidents and conduct comprehensive reviews over the overall condition of platform security and measures and processes taken in security management.

We are responsible for ensuring the accuracy of our deliverables regarding cloud hospital platforms and system data to customers in accordance with relevant agreements. To ensure that the data collected and database formed within the cloud hospital platform are complete, accurate and comply with national and industry standards, we have established internal data protection procedures with respect to data access authorization controls, data encryption and decryption management, data classification management and data de-identification management in accordance with relevant PRC laws and regulations, and obtained various certifications in relation to cybersecurity such as Level 3 certifications in Chinese classified protection of information system security and certifications under various ISO standards. In particular, our data access authorization controls are designed to prevent unauthorized access to data by third parties. Our data encryption and decryption management ensures the confidentiality of data, and allows the recipients of data to ascertain whether data have been altered and the identity of the sources of data. Our data classification management focuses on different levels of protection measures over the three major categories of data. Our data de-identification management further enhances the confidentiality of sensitive personal data, while maintaining data consistency.

For example, we have designated three security categories of data based on confidentiality, completeness and undeniability status, and adopted differentiated measures and technology to restrict access to such data. With respect to public data such as those relating to publicity of our Group and our solutions, and those for purposes of showcasing the service offerings available over the cloud hospital platforms (such as basic information regarding the hospitals and doctors in our network, and service contents), we adopt basic data management measures, which mainly include data authorization controls and basic level of back-up duplicates and disaster recovery clusters. We have in place strict controls over unidentifiable personal information (such as age, gender and location) and basic healthcare data (such as allergies, diagnosis and medication history, vital signs and medical-related activity logs),

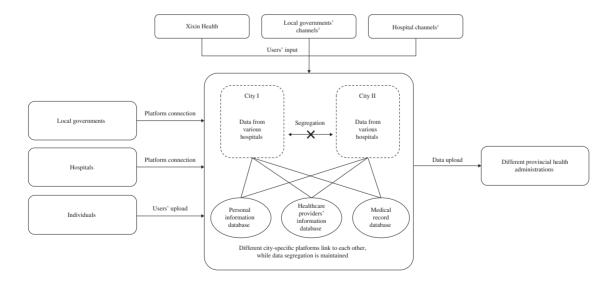
which mainly include web security authentication, whitelisting, authorization management over database access, and local back-ups and remote disaster recovery. We implement even more stringent management over transaction data (such as payment information) and identifiable personal data (such as name, contact number and identification document number). These management measures mainly include web security authentication, whitelisting, authorization management over database access, data encryption and decryption, data de-identification, operation and maintenance fortress machines, measures against cyberattacks, and local back-ups and remote disaster recovery. Our employees shall abide by our data protection policies, which contain detailed safety and security requirements concerning the workplace, office computers, Internet and emails, user account and data and documents. We offer regular training on data protection matters. We have also set up a whistle-blower mechanism and a clear award and penalty system for exemplary behavior or violations of data protection policies by employees.

We have employed data encryption and decryption techniques in the storage, transmission and processing of business data. We de-identify data such as identification document numbers and contact numbers through encrypted storage and data masking techniques to ensure patients' identities and information are protected. We have assigned a unique personal health record code, or PHRCode, to each patient, generated based on special encryption algorithms. No personal identities or information can be deduced from such PHRCode.

We apply Level 3 information security protection management to the cloud hospital platform in accordance with PRC laws and regulations as well as relevant national specifications and technical standards to ensure the security of the cloud hospital platform and the data collected and database formed within the cloud hospital platform are complete, accurate and comply with the relevant standards. We have filed our Level 3 information security protection management of the cloud hospital platform with the governmental public security authority in accordance with PRC laws and regulations. After examination by the governmental public security authority, we have obtained the Level 3 Certification in classified protection of information system security since 2018. In addition, as required by those PRC laws and regulations as well as relevant national specifications and technical standards, we conduct self-evaluation and inspection over our information systems at least once a year, and no material issue concerning the cloud hospital platform has been found as a result. Additionally, we have also obtained certifications under various ISO standards in respect of information security management, which are widely recognized by organizations and entities internationally. We continually integrate the PRC and international standards for information security on which the relevant certifications are based into our own information security management systems, and set up and implement the relevant procedures, including carrying out risk assessment, vulnerability scans and penetration testing on a regular basis, so as to ensure that the data collected and database formed within our cloud hospital platform are complete, accurate and comply with the relevant standards.

The data of the cloud hospital platforms are either stored in public cloud servers owned by us or private cloud servers owned by our customers, and the types of data stored do not differ between private or public cloud servers. Most of the city-specific cloud hospital platforms are based on public cloud servers owned by us, while the rest are based on customers' private cloud servers. In general, public cloud platforms do not differ from private cloud servers in terms of platform functions and development processes. The major difference is that private cloud platforms are deployed in private data centers designated by the relevant local governments. Regardless whether it is based on public or private cloud servers, a city-specific cloud hospital platform shall typically be utilized by medical institutions within that city only, though its access by residents is not limited to those of that particular city. In terms of data privacy and security, we have implemented comprehensive data protection mechanisms over public cloud platforms to realize data segregation between cities and different medical institutions, while the physical separation ensures data protection and segregation over private cloud platforms.

Data stored in the private cloud server is separated from data stored on the public cloud server. On the public cloud servers, data from each city-specific hospital platform is only accessible within the specific city as data from different city-specific platforms are stored separately from each other. For data stored in the public cloud servers, we established security safeguards such as virtual firewalls, virtual private networks and traffic monitoring to prevent data leaks. For data stored in the private cloud servers, data can be accessed and protected by techniques such as data visit controls and authorization, and we help customers to establish and maintain effective data privacy measures. For data stored in the private cloud servers, we use data encryption technology to ensure data from different sources are effectively segregated. For data stored in the public cloud servers, we assign a globally unique identifier ID to each entity so that each entity can only gain limited access to data through the assigned ID.



The following flowchart sets forth the data flows and linkage within the cloud hospital platform:

Note:

⁽¹⁾ Local governments' and hospitals' channels include apps and WeChat official accounts.

We strive to comply with all applicable laws, regulations and industry standards for data arrangements, privacy and security in our operations. In general, according to our terms of service and except as required by relevant laws and regulations, by registration with and logging into our cloud hospital platforms, individual users and healthcare providers acknowledge that they permit and authorize our use of the information we are provided with and the information generated in the course of utilizing our cloud hospital platforms. The individual users also acknowledge under the terms of service that they authorize the relevant healthcare providers to use their information that is necessary for such healthcare providers to provide services to them or to improve their service quality. The individual users have the right to withdraw their consent and authorization at any time pursuant to the terms of service by deleting their accounts from our platforms. We also need to obtain authorization from local governments and medical institutions for utilizing individuals' data sourced from them. We will proactively work with the local governments and medical institutions on agreement renewal before expiry. Upon the expiry of the relevant agreements with particular local governments and medical institutions and in the absence of renewal, we will handle the data sourced from them in accordance with the relevant agreement terms and PRC laws and regulations (for example, return or delete such data). We give the relevant healthcare providers the necessary user information only pursuant to the authorized scope. To ensure the security of user information, we and our healthcare providers owe a duty of confidentiality to the users with respect to such information.

For public data such as those relating to our publicity and our solutions, and those for purposes of showcasing the service offerings available over the cloud hospital platforms (such as basic information concerning the medical institutions and medical professionals in our network, and the service contents), we have the right to utilize such data without consent for as long as we are authorized to do so pursuant to our agreements with the relevant parties. Meanwhile, we do not own the personal information data that are collected or generated in the course of the users' utilization of our cloud hospital platforms, but we have the right to utilize such data in accordance with and subject to the consent and authorization by these users and in accordance with applicable laws and regulations. We do not directly monetize such data. Rather, we organize and transform such data to standardized and structured data, and then facilitate the sharing of the data over our cloud hospital platforms so that the relevant healthcare participants are able to access and make decisions based on such data with prior consent and authorization in rendering their healthcare services, thereby increasing the overall efficiency of the healthcare system.

We have established a data security management committee responsible for devising data security strategies, comprising five members of our senior management in charge of operations and data protection and headed by our CEO, Ms. Zong Wenhong. For details, see "Directors and Senior Management." We have also designated two special teams under this committee, namely the data security incident team and data security management team. The data security incident team is responsible for handling specific data security incidents, which consists of six members from our technology, maintenance security, product, finance, legal and medical service quality departments. The data security management team is responsible for management of data security work in our daily operations, which consists of three members from our maintenance security, finance and legal departments.

Our PRC Legal Advisor, after reviewing relevant materials provided by us and based on our confirmation of certain facts relating to our operations, is of the view that the Internet security, data security and personal information protection involved in the operation of our business in the PRC in all material respects did not violate PRC laws and regulations on Internet security, data security and personal information protection during the Track Record Period and up to the Latest Practicable Date, based on the following:

- In situations where we process personal information as a personal information processor, in all material respects, our processing of personal information does not violate the principles of lawfulness, fairness and necessity and we have fulfilled our obligations to notify individuals and obtained authorization from individuals in accordance with PRC laws and regulations, and our protection of personal information rights does not violate PRC laws and regulations; and in situations where we are entrusted by our cooperating clients to process personal information and other data, we are not in violation of any PRC laws or regulations or agreements with such cooperating clients in all material respects.
- Our processing of data other than personal information does not violate PRC laws and regulations in all material respects.
- The data processed by us in our business operations is stored in the PRC, without involving cross-border data transmission, and is not in violation of PRC laws and regulations related to cross-border data transmission in all material respects.
- We have established an Internet and data security-related organizational system, designated a responsible person and management committee in charge of Internet and data security, and implemented Internet and data security training.
- We have developed and implemented an internal management system and relevant technical measures for Internet and data security.
- Our information platform for conducting our business operations in the PRC has obtained the Level 3 Certification in classified protection of information system security.
- The PRC Internet sector has experienced intense scrutiny over data protection and privacy in recent years. In particular, in June 2021, the Beijing Branch of CAC, jointly with other local authorities, issued a notice that they would perform special regulatory actions on apps' collection and use of personal information in Beijing from June to November in 2021. Accordingly, we have been continuously enhancing our internal controls over data collection and privacy while working closely with the regulators since then. In July 2021, the relevant authorities had an inquiry meeting with us regarding certain issues of "Xixin Health" app, including (i) the lack of notice of the collection methods, purposes and scope of personal information in the users' consent agreement; (ii) the violation of the necessity principle in collection of personal data; and (iii) the lack of ways for users to delete or modify account information. We reported the results and our rectifications accordingly. As of the date of this prospectus, we had not received any formal notice from the relevant

regulators regarding any subsequent administrative actions or comments on our rectification, nor did we receive any penalties as a result. As of the same date, we were not the subject of any review, inquiry, notice, warning, investigation or sanction by the CAC. Except for the foregoing, we have not been subject to any complaint or claim relating to non-compliance issues including Internet security, data security or personal information protection, nor have we been subject to any investigation, penalty, rectification order or other regulatory measure due to Internet security, data security or personal information protection matters.

On November 14, 2021, the CAC published for public comment the Draft Administration Regulations on Internet Data Security (《網絡數據安全管理條例(徵求意見稿)》) (the "Draft CAC Regulations on Internet Data Security"). The final version and effective date of such Draft CAC Regulations on Internet Data Security may be subject to change. As of the date of this prospectus, the Draft CAC Regulations on Internet Data Security had not come into effect and we had not received any notices or inquiries from relevant competent authorities requiring us to apply for cybersecurity review.

On December 28, 2021, the CAC together with other regulators jointly announced the Cybersecurity Review Measures (《網絡安全審查辦法》) (the "Cybersecurity Review Measures"), effective from February 15, 2022. Pursuant to the Cybersecurity Review Measures, besides the procurement of network products and services by critical information infrastructure operators, any data processing activities by network platform operators that affect or may affect national security shall be subject to cybersecurity review as well. In accordance with the Cybersecurity Review Measures, network platform operators handling personal information of more than one million users must apply to the Cybersecurity Review Office for cybersecurity review when listing abroad (國外上市). On February 7, 2022, the Company's PRC Legal Advisor made a telephone consultation with the China Cybersecurity Review Technology and Certification Center (中國網絡安全審查技術與認證中心), which is delegated by the CAC to accept applications for cybersecurity review. During the consultation, the Company's PRC Legal Advisor informed the staff regarding the Company's proposed listing plan, and the staff confirmed that currently the Company need not to apply for the cybersecurity review. The Company's PRC Legal Advisor is of the view that the staff consulted and the China Cybersecurity Review Technology and Certification Center are competent to give such confirmations. Based on the understanding of the Cybersecurity Review Measures and the consultation with the CAC mentioned above, our PRC Legal Advisor is of the view that listing on the Main Board does not fall within the scope of "listing abroad" which triggers cybersecurity review by cyberspace administrations as provided in the Cybersecurity Review Measures currently, because there are currently no official interpretations on the scope of "listing aboard" in the above provisions, and Hong Kong is a part of the PRC. On February 8, 2022, the Sole Sponsor's PRC Legal Advisor made a telephone consultation with the China Cybersecurity Review Technology and Certification Center, the staff of which verbally confirmed that, in accordance with the Cybersecurity Review Measures, a listing in Hong Kong does not need to apply for the cybersecurity review. However, there can be no assurance that the PRC government authorities will take a view in the future that is not contrary to or otherwise different from the opinion of our PRC Legal Advisor stated above, and there is also the possibility that the PRC government authorities may require us to apply for the cybersecurity review for other reasons.

Based on (i) the fact that the Draft CAC Regulations on Internet Data Security has not come into effect, (ii) the results of the telephone consultations on the Cybersecurity Review Measures made respectively by the Company's PRC Legal Advisor and the Sole Sponsor's Legal Advisor on February 7 and February 8, 2022, and (iii) the view of the Company's PRC Legal Advisor, as of the date of this prospectus, the Sole Sponsor is not aware of any material matter that indicates the Draft CAC Regulations on Internet Data Security and the Cybersecurity Review Measures will have any material adverse impact on the Group's business operation and financial performance.

TECHNOLOGY AND INFRASTRUCTURE

We established the first city-specific cloud hospital platform in China in 2015 according to Frost & Sullivan, connecting local governments, medical institutions, insurers and other stakeholders.

Our cloud hospital platform is the core technology and infrastructure of the cloud hospital platforms. It is a set of application systems, constituted by function modules including the online hospital services module, remote medical services module, family doctor services module, Internet nursing care services module, health management services module and chronic disease management services module. For details on these modules, see "– Our Solutions – Cloud Hospital Platform Services – For Medical Institutions." We built and developed our cloud hospital platform using our proprietary technology. The cloud hospital platform provides reliable data security and flexible operational support. Meanwhile, our cloud hospital platform provides the integration of medical resources and the integration of online and offline healthcare services, to further enhance the quality of healthcare services and ultimately help us realize our value propositions.

- **Powerful data integration, processing and analytics capabilities.** Through unified APIs, we integrate the services and data resources from local governments, medical institutions and other participants. We create valuable data assets by utilizing our cloud hospital platform's powerful data processing and analytic abilities, while leveraging data cleaning, data mining, data governance and business intelligence technologies. In particular, we transform raw and disparate data from multiple sources, which are siloed, underutilized and static, and convert them into computable, structured and standardized data through the following techniques:
 - **Data aggregation.** To aggregate data from systems located in multiple networks, we implement data preprocessing in such networks. Through unified APIs and protocol specifications, our data preprocessing can be realized through multiple means including our self-developed ETL (extract, transform, load) tools. We utilize the same storage method for data aggregated to our cloud hospital platforms as for the original raw data to retain their recoverability, so that such data can be adapted to different contexts.

- **Data processing.** Our self-developed ETL tools make visualized data editing possible in data processing, and they can also adapt to various types of raw data processing operations and achieve a variety of cleansing and conversion processes, such as type conversion, and merging and splitting.
- *Quality controls.* To ensure consistency in quality of data sourced from different information systems, we implement ETL functions at the data preprocessing stage to perform preliminary processing and filtering. We have also developed data quality evaluation tools and conduct data cleansing based on the evaluation results.
- **Data analytics and application of AI.** By utilizing AI technology, we conduct data analyzing, data modeling and disease risk predicting and evaluation to assist doctors on our cloud hospital platforms in providing better healthcare services.
- Smart healthcare products and open healthcare IoT platform. Leveraging our IoT capabilities, we developed smart healthcare products that cater to various settings for medical institutions, workplaces, communities and households, which improve the efficiency, quality and accessibility of the delivery of healthcare services.
- Flexible and accurate operational support capabilities. We formed a multitenant, structured and standardized operation support system to provide flexible and accurate service operational support. We enable multiple operational modes and customized visual effects. Meanwhile, we provide precise and flexible operational tools to empower customers.
- **Professional and smart service quality control capabilities.** Based on the requirements of industry standards, service processes and risk control, we have developed professional and smart service quality control capabilities. Through digital signatures and encryption technologies, we provide trusted authentication. We apply AI technology combined with assistance from medical professionals to achieve efficient supervision over service quality.
- Stable and reliable information security assurance capabilities. We have implemented comprehensive and strict data security and privacy procedures to ensure the security, confidentiality, integrity, stability and reliability of data on our cloud hospital platform. For details, see "– Data Privacy and Protection."

Research and Development

We invest substantial resources in research and development to improve our technology, develop new solutions that are complementary to existing ones and find ways to better support our customers. Our research and development activities aim to optimize the functionalities of our solutions. The details of our major research and development activities are as follows:

- *Improve the functionality of cloud hospital platforms.* We continually optimize and refine the service functions of our cloud hospital platforms, utilizing technologies such as mobile Internet, IoT and AI. We conduct in-depth analysis to explore and understand the specific needs of users, and strive to improve their experience via integration of technology.
- **Enhance performance of information infrastructure.** We continue to enhance the security, operational performance and user-friendliness of the non-functional infrastructure of our business information systems. We have adopted dynamic management of standardized and customized modules that are utilized to establish the respective information infrastructure for our business lines, and continually upgrade and enrich the standardized modules to maximize synergy and connectivity among different business lines.
- **Research in machine learning, AI and blockchain technology.** We have increased our research efforts in machine learning, AI and blockchain technology, to aid us in further developing the information infrastructure of our business and enhancing the speed and flexibility of information processing in our information networks.
- Strengthen data safeguarding capabilities. In response to data privacy and protection requirements by local governments and the relevant laws and regulations, we continually develop and upgrade the data safeguarding capabilities of our information infrastructure. In particular, we continue to work on the best solutions in terms of version management of platforms, database sharing and big data analysis.

As of March 31, 2023, our research and development team had 196 personnel, with on average 11 years of working experience in relevant fields. As of the same date, our research and development team comprised (i) 106 software development personnel with on average ten years of working experience, (ii) 34 testing and maintenance personnel with on average 12 years of working experience, and (iii) 56 other research and development personnel with on average 13 years of working experience. In 2020, 2021 and 2022 and the three months ended March 31, 2022 and 2023, our research and development expenses were RMB66.8 million, RMB86.4 million, RMB79.0 million, RMB22.3 million and RMB14.0 million, respectively. For a breakdown of our research and development expenses, see "Financial Information – Consolidated Statements of Comprehensive Income – Research and Development Expenses." We believe maintaining a dedicated and stable team of talents in research and development is crucial to the enhancement of our research and development expenses were attributable to employee benefits expenses and share-based compensation expenses.

COMPETITION

The following table sets forth our major types of competitors by business line:

Business line	Major types of competitors
Cloud hospital platform services	Healthcare IT solution providers, such as traditional IT solution companies with business footprint in the healthcare industry as well as specialized health-tech companies
Internet medical services	Digital medical services companies, such as online medical appointment-making and consultation platform companies and online prescription processing platform companies
Health management services	Health management service companies, such as franchises of private health check-up companies and the health check-up departments of public hospitals
Smart healthcare products	Digital healthcare product companies, such as medical equipment companies and traditional IoT product companies with healthcare offering

We anticipate that the digital healthcare services market will continue to grow in response to rapid technological changes and innovation, rising health awareness, evolving industry standards and shifting customer preferences. We must continually innovate to remain competitive.

AWARDS AND RECOGNITIONS

During the Track Record Period, we had received awards and recognitions for the quality of our services and products. Representative awards and recognitions are set forth below:

Award/Recognition	Award Year	Awarding Institution/Authority
The first batch of online and offline integrated digital business enterprises of the Ministry of Commerce (商務部首批線上線下融合發展 數字商務企業)	2020	Ministry of Commerce (商務部)
Excellent Software Products of 2020 (2020年度優秀軟件產品)	2020	China Software Industry Association (中國軟件行業協會)
2020 China Health Industry Innovation Award- Best Smart Medical Innovation Enterprise (2020中國大健康產業創新獎—最佳智慧醫療 創新企業)	2020	Tianfu Talkative Organizing Committee (天府健談組委會)
Liaoning Medical and Health Big Data Engineering Research Center (遼寧省醫療健 康大數據工程研究中心)	2019	Liaoning Provincial Development and Reform Commission (遼寧省發改委)
China Smart Healthcare Innovation Achievement Award (中國智慧健康醫療創新 成果獎)	2019	Chinese Society of Health Information and Healthcare Big Data (中國衛生信息與健康醫 療大數據學會)

Award/Recognition	Award Year	Awarding Institution/Authority
New Type Information Consumption Demonstration Project of the Ministry of Industry and Information Technology (工信部新型信息消費示範項目)	2018	Ministry of Industry and Information Technology (工業和信息化部)
Smart Health Care Products and Services Promotion Catalog (《智慧健康養老產品及 服務推廣目錄》)	2018	Ministry of Industry and Information Technology, Ministry of Civil Affairs, National Health Commission (工業和信息化 部、民政部、國家衛生健康委員會)
eHealth Champion Prize	2017	World Summit on the Information Society (信息社會世界峰會)

SALES AND MARKETING

We believe that the most effective form of marketing is to continually enhance our user satisfaction, which can generate word-of-mouth referrals and encourage the utilization of our digital healthcare services. Particularly, our sales and marketing strategy is designed to enhance our brand recognition, promote our new and existing solutions, maintain our relationship with business partners and increase user traffic to our platforms.

Our sales and marketing team mainly focuses on expanding our customer base, and increasing customers' satisfaction with our solutions, as well as enhancing business operational efficiency.

We actively participate in large-scale marketing conferences and hold large-scale forums and seminars to expand our brand influence in the medical field. Our marketing campaigns are focused on online live broadcasts, health-related websites, frequently visited Internet portals, and social media to increase our exposure and develop potential customers. We also operate a comprehensive public relationship management system to enhance brand image by cooperating with media, properly handling complaints, and adopting crisis management. In addition, we offer business and product planning, and market operation services to our customers. As of March 31, 2023, our sales and marketing and operational support team comprised 372 experienced professionals.

OUR CUSTOMERS

Our customers consist of individuals and institutions. As of December 31, 2020, 2021 and 2022 and March 31, 2023, there were approximately 38.2 million, 43.7 million, 46.7 million and 47.2 million registered users on our cloud hospital platforms, respectively. Meanwhile, our institutional customers include government agencies, medical institutions, insurers and corporations. The following table sets forth our major types of customers by business line:

Business line	Major types of customers		
Cloud hospital platform services	Individuals, medical institutions and corporations Corporations and individuals		
	corporations and marviduals		

In 2020, 2021 and 2022 and the three months ended March 31, 2023, our five largest customers accounted for 16.2%, 14.3%, 20.1% and 13.7% of our total revenue, respectively. During the same periods, our largest customer contributed 5.0%, 3.3%, 11.2% and 4.0% of our total revenue, respectively.

In the three months ended March 31, 2023, Neusoft Corporation was our largest customer, accounting for 4.0% of our total revenue, and Neusoft Medical Systems Co., Ltd. (a company in which Neusoft Corporation held 29.94% of equity interests and Neusoft Holdings, the single largest shareholder of Neusoft Corporation, held 15.51% of equity interests) was the second largest customer, accounting for 3.2% of our total revenue. For details, see "Relationship with Neusoft Corporation and Neusoft Holdings." Both Neusoft Corporation and Neusoft Medical Systems Co., Ltd. are also our suppliers. In particular, in 2020, 2021 and 2022, Neusoft Corporation was among our top five largest suppliers. For details of our transactions with Neusoft Corporation and Neusoft Medical Systems Co., Ltd., see "Connected Transactions" and note 43 of the Accountant's Report in Appendix I to this prospectus.

Our other five largest customers for each period during the Track Record Period, all of which are Independent Third Parties, primarily included local governments and medical institutions. We have been working with these customers for a period ranging from one to ten years, and the credit terms given to such customers were determined on a case-by-case basis and were typically within 90 days or otherwise based on the acceptance of our deliverables. Payments are generally made via bank transfers. For related risks, see "Risk Factors – Risks Relating to Our Business and Industry – We rely on business relationships with major customers and suppliers."

In addition, during the Track Record Period, a major amount of our revenue from the cloud hospital platform services and smart healthcare products segments was from public sector customers. We focus on, and expect to continue to focus on, these customers in these segments. Accordingly, we are, and expect to continue to be, exposed to the risk of any payment delay from them. See "Risk Factors – Risks Relating to Our Business and Industry –

We are subject to the risk of payment delays from public sector customers," "Risk Factors – Risks Relating to Our Business and Industry – We are subject to credit risk in respect of our trade receivables" and "Financial Information – Description of Certain Components of Our Consolidated Statements of Financial Position – Trade Receivables."

The following table sets forth some details of our five largest customers for each period during the Track Record Period:

Customer ⁽¹⁾	Revenue	% of total revenue	Principal place of business	Customer background	Registered capital (unless otherwise indicated)
	(RMB in millions)				(RMB in millions)
Year ended December 31, 2020					
Customer A	25.2	5.0	Italy	A company established in Italy, which engages in the distribution of medical devices	EUR80.0 million (business scale of 2020)
Customer B	23.9	4.8	Liaoning province	A local branch of the PRC health administration	N/A
Customer C	13.4	2.7	Liaoning province	A local branch of the PRC health administration	N/A
Customer D	9.9	2.0	Sichuan province	A branch of a PRC company in the broadcasting business	N/A
Customer E	8.8	1.8	Liaoning province	A public hospital	191.4 (paid-in capital)
Total	81.3	16.2			
Year ended December 31, 2021					
Customer F	20.5	3.3	Shaanxi province	A public hospital	2,678.4 (paid-in capital)
Customer G	19.8	3.2	Liaoning province	A public hospital	5.2
Customer H	19.2	3.1	Heilongjiang province	A local branch of a state- owned telecommunications company	N/A
Customer I	15.0	2.4	Liaoning province	A public hospital	580.5
Customer E	13.9	2.3	Liaoning province	A public hospital	191.4 (paid-in capital)
Total	88.5	14.3			

Customer ⁽¹⁾	Revenue	% of total revenue	Principal place of business	Customer background	Registered capital (unless otherwise indicated)
	(RMB in millions)				(RMB in millions)
Year ended December 31, 2022					
Customer J	76.7	11.2	Shanxi province	A public hospital	33.5 (paid-in capital)
Customer F	20.8	3.0	Shaanxi province	A public hospital	2,678.4 (paid-in capital)
Customer E	15.4	2.2	Liaoning province	A public hospital	191.4 (paid-in capital)
Customer K	15.0	2.2	Shanghai	A company established in Shanghai, which engages in financial leasing	2,500.0
Customer L	10.4	1.5	Shanxi province	A public hospital	23.8 (paid-in capital)
Total	138.4	20.1			
Three months ended March 31, 2023					
Neusoft Corporation	3.3 ⁽²⁾	4.0	Liaoning province	A large-scale service provider in healthcare solutions and data technology in the PRC	1,242.3
Neusoft Medical Systems Co., Ltd.	2.6 ⁽³⁾	3.2	Liaoning province	A provider of medical imaging solutions and services	2,235.0
Customer M	2.1	2.6	Hunan province	A local branch of the PRC health administration	N/A
Customer N	1.6	2.0	Henan province	A public hospital	161.3 (paid-in capital)
Customer E	1.6	1.9	Liaoning province	A public hospital	191.4 (paid-in capital)
Total	11.2	13.7			

⁽¹⁾ The identities of our top five customers are presented in code names as of the Latest Practicable Date. As we had not acquired consent from these customers as of the Latest Practicable Date, unauthorized disclosure may cause potential disputes.

- ⁽²⁾ We primarily provided software development and technical services related to cloud hospital platforms to Neusoft Corporation in the three months ended March 31, 2023. Neusoft Corporation is a connected person of our Company. For details of these transactions, see "Connected Transactions – Non-Fully Exempt Continuing Connected Transactions – 2. IT Cooperation Framework Agreement."
- ⁽³⁾ We provided remote medical services to Neusoft Medical Systems Co., Ltd., where specialists engaged by us offer remote medical services to physician and medical institution customers of Neusoft Medical Systems Co., Ltd., in the three months ended March 31, 2023. Neusoft Medical Systems Co., Ltd. is not a connected person of our Company.

None of our Directors and, to the knowledge of our Directors, their respective close associates or any Shareholders holding more than 5% of our issued share capital has any interests in any of our five largest customers as of the Latest Practicable Date, except as disclosed in "History, Reorganization and Corporate Structure – Corporate Structure."

Customer Support and Services

We have a team of professional customer support personnel, and we are committed to providing convenient, efficient and quality service experience for our customers.

For our smart healthcare products, in particular, we analyze feedback from our customers and handle any customer complaints with respect to the quality of such products. Quality complaints, both verbal and written, are documented and investigated pursuant to standard procedures. We have also dedicated employees responsible for responding to complaint calls. If any product falls short of the relevant quality standards, we will replace the defective product at our own cost. During the Track Record Period and up to the Latest Practicable Date, we did not experience any material product returns or product liability claims.

Project Tender and Bidding

During the Track Record Period, some of our customers in the cloud hospital platform services segment selected their suppliers through a tender process. These customers, mainly public hospitals and local governments, may publish information on the tender process on their official websites or local public tender websites. Published information typically includes details of the tender projects, the procurement cycle, basic conditions that the suppliers must meet and certain technical and product requirements. Throughout the tender process, we strictly follow the applicable laws and regulations as well as the requirements of the customers. The customers may invite experts in relevant fields to review and evaluate the tendering suppliers. The identity of winners will usually be published on the customers' official websites or local public tender websites. If we win the tender, we will enter into project agreements with the customers and duly discharge our obligations under these agreements. In 2020, 2021 and 2022 and the three months ended March 31, 2023, our tender success rate with local governments to provide cloud hospital platform services was 83%, 83%, 89% and 100%, respectively, and during the same periods, that with medical institutions was 81%, 86%, 97% and 100%, respectively.

OUR SUPPLIERS

The following table sets forth our major types of suppliers by business line:

Business line	Major types of suppliers
Cloud hospital platform services	IDC service providers, providers of terminal software and
	hardware equipment, system integration service providers
	and network service providers
Internet medical services	Medical professionals and pharmaceutical companies
Health management services	Medical equipment manufacturers, test kit producers and
	medical specimen delivery companies
Smart healthcare products	Medical equipment manufacturers

For each year/period during the Track Record Period, purchases from our five largest suppliers accounted for 41.2%, 33.5%, 34.0% and 50.7%, respectively, of our total purchases. For each year/period during the Track Record Period, purchases from our single largest supplier accounted for 15.7%, 14.3%, 15.9% and 36.9%, respectively, of our total purchases. In 2020, 2021 and 2022, Neusoft Corporation was among our five largest suppliers, accounting for 4.0%, 3.4% and 2.7% of our total purchases, respectively. Our other five largest suppliers for each period during the Track Record Period, all of which are Independent Third Parties, primarily included medical equipment manufacturers and a pharmaceutical company. We have been working with these suppliers for a period of up to nine years, and we typically made payments via bank transfers within 60 days after receipt of invoice or based on the completion of milestones of the relevant project schedules. For related risks, see "Risk Factors – Risks Relating to Our Business and Industry – We rely on business relationships with major customers and suppliers."

Supplier ⁽¹⁾	Purchase amount (RMB in millions)	% of total purchase amount		Principal place of business	Supplier background	Registered capital (RMB in millions)
Year ended December 31, 2020						
Supplier A	49.6	15.7	Medical devices	Hebei province	A limited liability company established in the PRC, which engages in the manufacture and sales of medical devices	401.8
Supplier B	39.5	12.5	Pharmaceuticals	Zhejiang province	A limited liability company established in the PRC, which engages in the sales of pharmaceuticals	47.0
Supplier C	14.9	4.7	Medical devices	Hebei province	A limited liability company established in the PRC, which engages in the manufacture and sales of medical devices	54.2
Supplier D	13.6	4.3	Medical software development services and hardware	Liaoning province	A limited liability company established in the PRC, which engages in the development of software and hardware	3.0
Neusoft Corporation	12.7	4.0	Lease and software systems	Liaoning province	A large-scale service provider in healthcare solutions and data technology in the PRC	1,242.3
Total	130.3	41.2				

The following table sets forth some details of our five largest suppliers for each period during the Track Record Period:

Supplier ⁽¹⁾	Purchase amount	purchase	Products/ service received by us	Principal place of business	Supplier background	Registered capital
	(RMB in millions)					(RMB in millions)
Year ended December 31, 2021						
Supplier B	65.2	14.3	Pharmaceuticals	Zhejiang province	A limited liability company established in the PRC, which engages in the sales of pharmaceuticals	47.0
Supplier E	37.2	8.2	Medical devices	Liaoning province	A limited liability company established in the PRC, which engages in the sales of medical devices	2.0
Supplier A	19.9	4.4	Medical devices	Hebei province	A limited liability company established in the PRC, which engages in the manufacture and sales of medical devices	401.8
Neusoft Corporation	15.7	3.4	Lease and software systems	Liaoning province	A large-scale service provider in healthcare solutions and data technology in the PRC	1,242.3
Supplier F	14.3	3.2	Medical devices	Guangdong province	A limited liability company established in the PRC, which engages in the sales of medical devices	62.5
Total	152.2	33.5				

Supplier ⁽¹⁾	Purchase amount	purchase	Products/ service received by us	Principal place of business	Supplier background	Registered capital
	(RMB in millions)					(RMB in millions)
Year ended December 31, 2022						
Supplier B	83.8	15.9	Pharmaceuticals	Zhejiang province	A limited liability company established in the PRC, which engages in the sales of pharmaceuticals	47.0
Supplier G	29.7	5.6	Medical devices	Shanxi province	A limited liability company established in the PRC, which engages in the manufacture and sales of medical devices	15.0
Supplier H	26.2	5.0	Medical devices	Jiangsu province	A limited liability company established in the PRC, which engages in the sales of medical devices	10.0
Supplier E	25.1	4.8	Medical devices	Liaoning province	A limited liability company established in the PRC, which engages in the sales of medical devices	2.0
Neusoft Corporation	14.3	2.7	Lease and software systems	Liaoning province	A large-scale service provider in healthcare solutions and data technology in the PRC	1,242.3
Total	179.1	34.0				

Supplier ⁽¹⁾	Purchase amount (RMB in millions)	purchase	Products/ service received by us	Principal place of business	Supplier background	Registered capital (RMB in millions)
Three months ended March 31, 2023						
Supplier B	21.7	36.9	Pharmaceuticals	Zhejiang province	A limited liability company established in the PRC, which engages in the sales of pharmaceuticals	47.0
Supplier I	3.1	5.3	Lease and medical devices	Liaoning province	A limited liability company established in the PRC, which engages in leasing and sales of medical devices	5.0
Supplier J	2.0	3.4	Labor services	Shanghai	A limited liability company established in the PRC, which engages in corporate management	2.0
Supplier K	1.6	2.7	Medical devices	Liaoning province	A limited liability company established in the PRC, which engages in sales of medical devices	3.0
Supplier L	1.4	2.4	Lease	Zhejiang province	A limited liability company established in the PRC, which engages in leasing	2,600.0
Total	29.8	50.7				

⁽¹⁾ The identities of our top five suppliers are presented in code names as of the Latest Practicable Date. As we had not acquired consent from these suppliers as of the Latest Practicable Date, unauthorized disclosure may cause potential disputes.

None of our Directors and, to the knowledge of our Directors, their respective close associates or any Shareholders holding more than 5% of our issued share capital has any interests in any of our five largest suppliers as of the Latest Practicable Date, except as disclosed in "History, Reorganization and Corporate Structure – Corporate Structure" and "Relationship with Neusoft Corporation and Neusoft Holdings."

Manufacturing

With respect to our All-in-One Healthcare Devices as part of our smart healthcare products, we purchase raw materials, install our software systems and assemble them into goods for sale. Our manufacturing processes are in compliance with ISO 13485, the quality system regulations mandated by applicable rules and regulations for medical devices, and NMPA regulatory requirements on medical devices as we hold the relevant registration certificates for the medical devices and production permits for manufacturing medical devices issued by local branches of the NMPA.

Raw Materials and Inventory

For the production of our All-in-One Healthcare Devices, our principal raw materials are all-in-one machines and software systems. The procurement of our raw materials is driven by demand for our smart healthcare products and depends on supply cycles. We primarily use a limited number of quality suppliers for our principal raw materials. As of the Latest Practicable Date, we had two major suppliers for our principal raw materials in China, from which we purchased on an as-needed basis.

Our raw materials are typically not subject to expiration, except for perishable test kits such as blood glucose test strips with a 24-month effective period. We store our inventories primarily in our warehouses in Shenyang, China. Our products are sold on a first-in-first-out basis. To minimize the risk of building up inventory, we regularly review our inventory levels. We also carry out physical stock counts and stock inspections from time to time to identify damaged products or obsolete or about-to-expire products, which are disposed of or for which provisions are made. Our procurement department manages our inventory levels by monitoring in real time our manufacturers' production activities and our sales orders, and also taking into consideration any emerging trends through discussions with our sales and marketing department. We develop and update production and inventory plans based on demand from our sales contracts, and place orders with manufacturers or raw material suppliers for products. During the Track Record Period and up to the Latest Practicable Date, we did not experience any material shortage of inventory.

Quality Control

We have a quality control team that focuses on the establishment, implementation and maintenance of our quality control system, as well as monitoring the development, production, transportation and inventory management in real time to ensure compliance with the applicable regulatory and industry requirements.

Our quality control team and our warehouse personnel take responsibility and collaborate to help ensure the quality of our inventory of raw materials and products. The quality control team is in charge of inspecting and examining raw materials and products before they are accepted as inventory. The warehouse personnel are responsible for recording the inventory to ensure the traceability of our raw materials and products, the regular storage, maintenance and inspection of the inventory and warehouse maintenance. Designated warehouse personnel inspect the inventory on a regular basis according to the required storage and maintenance conditions of relevant inventory.

HEALTH, SAFETY AND ENVIRONMENTAL MATTERS

We are not subject to significant health, safety or environmental risks. To ensure compliance with applicable laws and regulations, our human resources department would, if necessary and after consultation with our legal advisors, adjust our human resources policies to accommodate material changes to relevant labor and safety laws and regulations. We evaluate the risks involved in the workplace and operations, and take measures to eliminate or reduce such risks. For example, in order to effectively prevent, timely contain and reduce the harm against employees and workplace by the COVID-19 pandemic, we established an emergency team in charge of preparation and management in aspects of human resources, technology, supplies and equipment in times of emergency. During the Track Record Period and up to the Latest Practicable Date, we had not been subject to any fines or other penalties due to non-compliance with health, safety or environmental regulations.

ENVIRONMENTAL, SOCIAL AND CORPORATE GOVERNANCE

We continually pay close attention to the work of environmental, social and corporate governance ("ESG") and the integration of such work into our daily operations. We acknowledge our responsibilities on environmental protection and social responsibilities and believe that ESG is essential to our sustainable business development. We are in the process of establishing an ESG policy (the "ESG Policy") incorporating the following aspects: (i) the appropriate risk governance on ESG matters, including environmental, social and climate-related risks; (ii) identification of key stakeholders and the communication channels to engage with them; (iii) ESG governance structure; (iv) ESG strategy formation procedures; (v) ESG risk management and monitoring; and (vi) the identification of key performance indicators ("KPIs"), the relevant measurements and mitigating measures. Our Board will have overall responsibility for reviewing, approving and adopting the ESG Policy, revising the ESG overall strategies as appropriate and managing other material ESG-related matters.

We are in the process of establishing an ESG working group at the management level. Our ESG working group is expected to be led by our CEO. Our ESG working group is expected to meet and report to the Board semiannually. Under the supervision of our Board, the ESG working group is tasked with the following:

- formulating, reviewing and implementing the ESG policies, the short, medium and long-term ESG targets and strategies to be approved by the Board;
- integrating the ESG Policy into daily business operation;
- identifying, assessing and reporting environmental and social risks and opportunities to the Board;
- preparing the annual ESG reports to be reviewed by the Board;
- monitoring the ESG performance of our subsidiaries regularly;
- supervising and reviewing our corporate social responsibility and sustainable development policies, practices, frameworks and management guidelines, and providing suggestions for improvement; and
- reviewing our public announcements, disclosures and releases on our corporate social responsibility and sustainable development performance.

Understanding stakeholder views and opinions is crucial to our management on environmental and social issues. Therefore, we plan to set up a range of communication channels for engaging stakeholders and thus facilitating mutual communications. As a result, our Directors will be able to review issues that are material to the stakeholders, monitor the impacts of our environmental and social performance, and make business decisions from a more comprehensive perspective.

Strategies in Addressing ESG-related Risks

We plan to conduct a risk assessment once a year to cover the current and potential ESG-related risks faced by our Group, including, but not limited to, the risks arising from ESG aspects and strategic risk around disruptive forces such as climate change. Our Board is expected to assess the overall risks and review our Group's existing strategy, targets and internal controls, and necessary improvement shall be implemented to mitigate the relevant risks. Our Board and the ESG working group shall maintain oversight of our Group's approach to risk management, including climate-related risks, and risks shall be monitored as part of the standard operating processes to ensure the appropriate mitigations are in place as part of regular management reviews. If risk and opportunities are considered to be material, we shall make reference to them in the course of the strategy and financial planning process. Upon periodic review of ESG-related risks, and our Group's performance in addressing the risks, we shall revise and adjust the ESG strategies as appropriate.

ESG Policy

We believe that our future growth is based on the integration of social values into our business. We are committed to working on the environmental, health and safety, employment and community issues that our operations affect, and to working with our stakeholders to promote sustainable development in the industry in which we operate. We undertake all reasonable efforts to ensure compliance with all applicable national and local safety, health, labor and environmental obligations.

In particular, we endeavor to apply all the following measures as part of our environmental policies: (i) continuously design and implement effective and measurable energy management measures; (ii) promote recycling schemes, seek alternative ways of disposing of and reducing waste in environmentally friendly ways, and re-use materials whenever possible; and (iii) review and seek continual improvement on the implementation of environmental management, among other things.

We intend to implement the following measures as part of our social policies: (i) provide equal opportunities in all aspects of employment, including gender, race, nationality, marital status, disability, religious belief, sexual orientation or any other characteristic protected under the law; (ii) encourage our employees to constantly improve their skills and abilities and develop competencies through the taking up of both internal and external training programs; (iii) offer promotion and job opportunities to existing employees and suitable candidates, with selection being based on assessment of work performance of all individuals on merit, qualifications and abilities, and suitability for the position; (iv) protect and respect intellectual property; (v) prohibit all employees from offering or providing corrupt payments and other advantages to or accepting the same from private persons and entities; and (vi) prohibit all employees from giving, promising, offering, or authorizing payment of anything of value to any government official to obtain or retain business, to secure some other improper advantage, or to improperly influence a government official's actions.

Social Responsibility

We are committed to social responsibility and high standards of corporate governance.

We pay close attention to fulfilling our social responsibilities. In particular, we empower participants in the healthcare system with our solutions to address the pain points present in the PRC healthcare services industry, namely scarcity and uneven distribution of quality medical resources, poor healthcare service experience for patients and potential deficit of social medical insurance. For example, our cloud hospital platforms help local governments build healthier cities that allow equitable access to quality medical resources by residents while increasing the efficiency of healthcare spending. We also empower medical institutions to provide convenient and diversified services to patients. For details, see "– Our Value Propositions." In particular, during the COVID-19 outbreaks, we proactively fulfilled our social responsibilities by launching fever clinic online consultation services to the public, which enabled medical professionals within our platform networks to provide convenient and

free of charge online consultations to residents in relation to COVID-19. Meanwhile, we are committed to protecting patients' personal information and privacy. We have established and implemented strict policies and mechanisms on data aggregation and processing. For details, see "– Data Privacy and Protection."

In order to mitigate and manage potential social risks and impacts, we plan to formulate a series of measures and policies:

In terms of equal opportunities, we believe our employees are an integral part of our business and we seek to provide equal opportunities to our employees in respect of recruitment, training and development, job advancement, and compensation and benefits. Our employees shall not be discriminated against or deprived of such opportunities on the basis of gender, ethnic background, religion, color, sexual orientation, age, family status, retirement, disability, pregnancy or any other discrimination prohibited by applicable laws and regulations. We value cultural diversity in the workplace, and shall recruit employees across a wide range of ages, genders and ethnicities. We will strictly abide by the relevant laws and regulations, including, but not limited to, the Labor Law of the PRC and the Labor Contract Law of the PRC.

In terms of development and training, we acknowledge the importance of providing opportunities for development and training to our employees. It is not only essential to the career development of our employees but also ensures and improves the quality of our service offerings. Our training programs are customized to our business needs, equipping our employees with practical knowledge and skills.

In terms of compensation and benefits, the remuneration package for our employees generally includes base salary and bonuses. We determine employee base salary based on factors such as titles, qualifications and experience. The bonus is primarily subject to our regular internal review. We also provide our employees with paid time off, including public holidays, marital leaves, maternity leaves, compassionate leaves and annual leaves according to labor laws and regulations. Employees who meet certain criteria will have their salary raised. We offer our employees a competitive remuneration package which takes into account both external and internal salary benchmarks. Our remuneration structure is annually reviewed so as to ensure that competitive remuneration is offered to our employees.

In terms of prevention of corruption and fraudulent activities, we value business integrity and prohibit fraud, bribery and other corrupt practices, and have designed anti-bribery compliance risk control measures as part of our regulatory compliance management system. We require our employees to conduct business legally and ethically. In addition, we have set up an anti-bribery reporting hotline and all reports received are required to be transferred to an independent department for further investigation.

Environmental Protection

Our business operations are subject to the relevant environmental protection laws and regulations promulgated by the PRC government, a summary of which is set out in the section headed "Regulatory Overview – Regulations on Environmental Protection Related to Medical Institutions" in this prospectus. Given the nature of our business, we believe that our operational activities do not significantly pose negative impact on the environment and we are not aware of any material environmental liability risk or compliance costs arising during the Track Record Period and up to the Latest Practicable Date. Additionally, we do not expect to incur significant costs for compliance with applicable environmental protection rules and regulations in the future.

Measures to Reduce Our Environmental Footprint

As a supporter of environmental protection, we shall comply with all applicable environmental laws and regulations and continuously try to reduce our environmental footprint. We strictly implement classification management for treating medical waste. According to the Medical Waste Classification Catalogue (《醫療廢物分類目錄》) promulgated by the NHC, which helps to standardize storage, collection, handover, transportation and recycling and disposal of medical waste for the safe and effective management of such waste. Medical waste generally can be classified into infectious waste, damaged waste, chemical waste, pathological waste and pharmaceutical waste. Improper management of medical waste poses risks to the environment and safety and health of our staff, patients and local communities. For the three months ended March 31, 2023, the total medical waste and average medical waste per service of our self-owned medical institutions was 6.5 tons and 0.09 kilograms, respectively. Taking 2022 as the baseline year, we target to reduce the average medical waste per service of our self-owned medical institutions by 2% to 5% by 2028. We have designated specialized personnel for supervising medical waste transportation and treatment. We also plan to continually conduct training on legal expertise and professional techniques, safety protection and emergency response for employees. For non-hazardous waste, we intend to adopt various measures centered on sustainable waste management, and actively respond to the national initiatives and requirements for the waste classification system by encouraging employees to reduce, recycle, reuse and classify such waste. In addition, we plan to constantly raise the awareness of environmental protection among our employees, and take account of the resources and materials we use in daily operations. We also intend to continually improve our waste management procedures and promote recycling scheme, seek alternative ways of disposing of and reducing waste in environment friendly ways and in accordance with relevant rules and regulations, and re-use materials whenever possible.

Concern about Our Scope 3 Emissions

Emissions from suppliers are counted as scope 3 emissions in ESG disclosures. Our suppliers include medical professionals, pharmaceutical companies, and medical equipment manufacturers. As scope 3 emissions tend to be reported voluntarily to avoid double counting, our impact on climate change can be heavily underestimated. To mitigate our impact through our suppliers, the following actions are expected to be taken in the future:

- Actively research the carbon footprint of our suppliers. When screening new service providers in the future, low carbon will be our top priority criteria;
- Try to calculate the footprint of our suppliers and remind them to manage their footprint; and
- Upgrade our technology infrastructure to produce a smaller environmental footprint.

Environmental Performance

We are committed to the coexistence of corporate values and environmental protection. We promptly promote the green management philosophy and spread the concept of green development. As of March 31, 2023, we had a chain of ten self-owned medical institutions with an average gross floor area of 3,000 square meters and an average of 50 to 70 employees in nine cities. We believe that the business operation of our self-owned medical institutions did not have any significant impact on the environment and natural resources during the Track Record Period and up to the Latest Practicable Date.

The following tables set forth the water and electricity consumption of our self-owned medical institutions in 2022 and the three months ended March 31, 2023:

	Year ended December 31, 2022	Three months ended March 31, 2023
Water consumption (m ³)	14,142.0	3,141
Electricity consumption (MWh)	2.291.5	500.0

Targets

Strategies	Approaches	Targets for the next five years
Water consumption reduction	Reduce water consumption by improving water-saving methods in our operations	Reduce water consumption by 5% of our self-owned medical institutions based on consumption in 2022
Electricity consumption reduction	Reduce electricity consumption by improving electricity-saving methods in our operations	Reduce electricity consumption by 5% of our self-owned medical institutions based on consumption in 2022

Plans and Measures to Achieve the Consumption Reduction

We intend to further reduce our water and electricity consumption in the foreseeable future through various workspace policies and measures. We expect to continue to promote green and low-carbon self-owned medical institutions by implementing green environment concepts, vigorously promoting online offices and implementing the transformation to an intelligent operational model. Meanwhile, we are also committed to increasing environmental protection and energy-saving design in our self-owned medical institutions.

In addition, we intend to implement the plan of water and electricity consumption reduction through the following measures: (i) establishing policy for energy saving and assigning specific personnel to implement energy saving policy; (ii) conducting regular water pipe leak testing to avoid potential water wastage; (iii) arranging workers to fix dripping taps in a timely manner; (iv) putting up water saving posters and reminders to remind everyone in the self-owned medical institutions to turn off the faucet completely after use; and (v) arranging a security team to turn off lights according to set schedules.

INTELLECTUAL PROPERTY

We rely on a combination of patent, copyright, trademark and trade secret laws and restrictions on disclosure to protect our intellectual property rights. As of the Latest Practicable Date, we had registered 37 and applied for 11 patents, and registered 274 and applied for four trademarks in the PRC. As of the same date, we had registered 123 software copyrights, nine art copyrights and 20 domain names in China. As of the same date, we have applied for four trademarks in Hong Kong. See "Appendix IV – Statutory and General Information – B. Further Information About Our Business – 2. Intellectual Property Rights."

We had not been subject to any material infringement of our intellectual property rights or allegations of infringement by third parties during the Track Record Period and up to the Latest Practicable Date.

EMPLOYEES

We believe that our professional workforce is the foundation of our long-term growth. The following table sets forth a breakdown of our employees by business function as of March 31, 2023:

	Number of	
	Employees	Percentage
Management and administration	177	15.1%
Sales and marketing and operational support	372	31.8%
Research and development	196	16.8%
Health management	425	36.3%
Total	1,170	100.0%

As of March 31, 2023, all of our employees were in China. As of the same date, 651 employees had bachelor's degrees or above, accounting for 55.6% of our total employees.

We are committed to establishing competitive and fair remuneration. In order to effectively motivate our employees, we continually refine our remuneration and incentive policies through market research. We conduct performance evaluation for our employees semiannually to provide feedback on their performance. Compensation for our employees typically consists of basic salary and a performance-based bonus.

We provide social insurance plans and housing provident funds in accordance with applicable PRC laws and regulations to our employees. We pay great attention to our employees' welfare, and continually improve our welfare system. We offer employees additional benefits such as annual leave, stipend, supplementary medical insurance, annuity, health examinations and medical insurance for family members, among other things.

During the Track Record Period and up to the Latest Practicable Date, we did not have any strikes, protests or other material labor conflicts that may materially impair our business and image.

INSURANCE

In relation to online consultation services, we carry professional liability insurance covering a maximum of RMB300,000 per patient per claim for doctors rendering the services. In relation to Internet home care services for nurses rendering the services, we carry professional liability insurance covering a maximum of RMB350,000 per patient per claim. We annually renew our professional liability insurance.

We do not maintain any business interruption insurance or product liability insurance, which are not mandatory under PRC laws. We do not maintain key-man life insurance, insurance policies covering damages to our network infrastructures or information technology systems or any insurance policies for our properties. We also do not maintain insurance policies against risks relating to the Contractual Arrangements.

During the Track Record Period and up to the Latest Practicable Date, we did not make any material insurance claims in relation to our business.

PROPERTIES

Our corporate headquarter is located at Room 2070, Building 2, Lane 1800, Xinyang Road Pilot Free Trade Zone Lin-Gang Special Area Shanghai, China. As of the Latest Practicable Date, we leased 26 properties in the PRC, with an aggregate gross floor area of approximately 33,303 square meters. Our leased properties in the PRC are primarily used for business and office purposes. The relevant lease agreements have lease expiration dates ranging from 2023 to 2040. Our landlords had obtained the relevant property ownership certificates for our leased properties in the PRC. As of the Latest Practicable Date, we had not filed all of our lease agreements for the properties we leased with the local housing administration authorities as required under PRC laws and regulations. As advised by our PRC Legal Advisor, failure to register such lease agreements with the relevant PRC government authorities does not affect the validity and enforceability of the relevant lease agreements, but the relevant PRC government authorities may order us or the lessors to, within a prescribed time limit, register the lease agreements. Failure to do so within the time limit may subject us to a fine ranging from RMB1,000 to RMB10,000 for each non-registered lease, and from RMB26,000 to RMB260,000 for all non-registered leases in aggregate. For risks relating to our leased properties, see "Risk Factors – Risks Relating to Our Business and Industry – We may face penalties for the non-registration of our lease agreements in China, and challenges from third parties or government authorities of our certain leased properties in China may force us to relocate and thus incur additional cost." We did not own any properties in the PRC.

As of March 31, 2023, none of the properties held or leased by us had a carrying amount of 15% or more of our consolidated total assets. According to Chapter 5 of the Hong Kong Listing Rules and section 6(2) of the Companies (Exemption of Companies and Prospectuses from Compliance with Provisions) Notice, this prospectus is exempt from the requirements of section 342(1)(b) of the Companies (Winding up and Miscellaneous Provisions) Ordinance to include all interests in land or buildings in a valuation report as described under paragraph 34(2) of the Third Schedule to the Companies (Winding up and Miscellaneous Provisions) Ordinance.

PERMITS, LICENSES AND APPROVALS

During the Track Record Period and as of the Latest Practicable Date, we had obtained all requisite licenses, approvals and permits from relevant authorities that are material to our operations in China, except as stated below. We renew all such permits and licenses from time to time to comply with the relevant laws and regulations. Our PRC Legal Advisor has advised us that, to their best knowledge, there is no material legal impediment to renewing such permits or licenses, as long as we comply with the relevant legal requirements and provided that we take all necessary steps and submit the relevant applications in accordance with the requirements and schedules prescribed by the applicable laws and regulations of the PRC.

Xikang Information provides Internet Pharmaceutical Transaction Services as a thirdparty platform, offering certain services, such as deal matching and information display to enable two or more parties to carry out Internet pharmaceutical transaction activities on such platform. According to Interim Provisions on the Examination and Approval of Internet Pharmaceutical Transaction Services (《互聯網藥品交易服務審批暫行規定》), promulgated by the CFDA on September 29, 2005 and effective since December 1, 2005, enterprises engaging in Internet pharmaceutical transaction services shall obtain the Qualification Certificate for Providing Internet Pharmaceutical Transaction Services (互聯網藥品交易服務 機構資格證書). However, pursuant to relevant decisions issued by the State Counsel, the administrative approval process to approve a new Qualification Certificates for Providing Internet Pharmaceutical Transaction Services has been cancelled since 2017. According to a telephone consultation conducted by our PRC Legal Advisor and the PRC legal advisor of the Sole Sponsor with the relevant officer of the Beijing Municipal Medical Products Administration (北京市藥品監督管理局), (i) any application for new Qualification Certificate for Providing Internet Pharmaceutical Transaction Services is no longer accepted by Beijing Municipal Medical Products Administration under current regulations; (ii) although Xikang Information does not hold the Qualification Certificate for Providing Internet Pharmaceutical Transaction Services, it may provide individual customers and pharmacies with Internet Pharmaceutical Transaction Services as a third-party platform, given that it holds an effective Qualification Certificate for Providing Internet Pharmaceutical Information Services (forprofit services) and has filed a form of third-party platform providing service for online pharmaceutical transactions to the Second Branch of the Beijing Municipal Drug Administration in accordance with the Notice of the Beijing Municipal Drug Administration on Strengthening the Administration of Online Pharmaceutical Transactions during the Pandemic Period (Jing Yao Jian Fa [2021] No. 22) (《北京市藥品監督管理局關於加強疫情期間藥品網絡 銷售管理工作的通知》) (京藥監發[2021]22號) ("Notice 22"); and (iii) Beijing Municipal Medical Products Administration will not impose any penalties on Xikang Information for its lack of Qualification Certificate for Providing Internet Pharmaceutical Transaction Services.

Moreover, according to the new Drug Administration Law of the PRC (《中華人民共和 國藥品管理法》) and the Regulations for the Implementation of the Drug Administration Law (《藥品管理法實施條例》), the administrative measures for Internet pharmaceutical transaction services are to be formulated by the NMPA together with other relevant departments under the State Council. According to a telephone consultation conducted by our PRC Legal Advisor and the PRC legal advisor of the Sole Sponsor with the relevant officer of the Beijing Municipal Medical Products Administration (北京市藥品監督管理局), there are no detailed rules yet promulgated on Internet pharmaceutical transaction platform services either by the state government authorities or Beijing government authorities to clarify the qualifications that shall be obtained by third-party platforms engaging in online pharmaceutical transaction services, except for the Drug Administrative Law of the PRC and the Notice 22. Our PRC Legal Advisor has confirmed that the officer consulted from the Beijing Municipal Medical Products Administration (北京市藥品監督管理局) is competent and can represent the Beijing Municipal Medical Products Administration (北京市藥品監督管理局) to provide the above confirmations regarding the Qualification Certificate for Providing Internet Pharmaceutical Transaction Services and relevant laws and regulations.

Based on the above, there is currently no access for Xikang Information to apply for the Qualification Certificate for Providing Internet Pharmaceutical Transaction Services and therefore Xikang Information does not hold such certificate. Nevertheless, Xikang Information may continue to provide Internet Pharmaceutical Transaction Services as a third-party platform. Once any specific measures for online pharmaceutical transaction services is promulgated, we will timely apply for applicable licenses or permits for online pharmaceutical transaction services in accordance with such measures, if applicable.

We have established regulatory compliance management policies stipulating internal control measures in response to changes in laws and regulations. We have appointed dedicated compliance personnel to maintain close communications with external supervisory authorities to keep track of the latest developments in laws and regulations, as well as the understanding and implementation of relevant laws and regulations. In addition, our compliance personnel closely monitor the application and renewal of licenses, approvals and permits in a timely manner. Under their supervision, we shall prepare application materials and arrange submissions to the relevant regulatory authorities.

The following table sets out a list of material licenses, approvals and permits currently held by us:

Entity	Name of the License, Approval and Permit	Expiry Date
Beijing Neusoft Xikang Information Technology Co., Ltd. (北京東軟熙康信息技 術有限公司)	Permit for Operation of Value-Added Telecommunication Business (增值電信業務 經營許可證(ICP證))	October 21, 2025
Beijing Neusoft Xikang Information Technology Co., Ltd. (北京東軟熙康信息技 術有限公司)	Permit for Operation of Value-Added Telecommunication Business (增值電信業務 經營許可證(EDI證))	April 27, 2026
Beijing Neusoft Xikang Information Technology Co., Ltd. (北京東軟熙康信息技 術有限公司)	Internet Drug Information Service Qualification Certificate (互聯網藥品信息服務資格證書)	November 6, 2023 ⁽¹⁾
Neusoft Xikang Health Technology Co., Ltd. (東軟熙康健康科技有限公司)	High-Tech Enterprise Certification (高新技術企業證書)	November 15, 2025
Neusoft Xikang Health Technology Co., Ltd. (東軟熙康健康科技有限公司)	Recordation Certificate for Business Activities Involving Class II Medical Devices (第二類 醫療器械經營備案許可憑證)	December 7, 2025
Neusoft Xikang Health Technology Co., Ltd. (東軟熙康健康科技有限公司)	Business License for Medical Devices of Class III Medical Devices (第三類醫療器械 經營許可證)	December 7, 2025

⁽¹⁾ We plan to renew this certificate in due course and our PRC Legal Advisor has advised us that, to their best knowledge, there is no material legal impediment to renewing this certificate, as long as we comply with the relevant legal requirements and provided that we take all necessary steps and submit the relevant applications in accordance with the requirements and schedules prescribed by the applicable laws and regulations of the PRC.

Entity	Name of the License, Approval and Permit	Expiry Date
Shenyang Neusoft Xikang Medical System Co., Ltd. (瀋陽東軟熙康醫療系統有 限公司)	Software Enterprise Certificate (軟件企業證書)	August 27, 2024
Shenyang Neusoft Xikang Medical System Co., Ltd. (瀋陽東軟熙康醫療系統有 限公司)	Recordation Certificate for Business Activities Involving Class II Medical Devices (第二類 醫療器械經營備案許可憑證)	June 9, 2025
Shenyang Neusoft Xikang Medical System Co., Ltd. (瀋陽東軟熙康醫療系統有 限公司)	Business License for Medical Devices of Class III Medical Devices (第三類醫療器械 經營許可證)	August 2, 2027
Shenyang Neusoft Xikang Medical System Co., Ltd. (瀋陽東軟熙康醫療系統有 限公司)	Production and Business Operation License for Medical Devices (醫療器械生產許可證)	July 24, 2027
Ningbo Cloud Hospital Co., Ltd. (寧波雲醫院 有限公司)	Recordation Certificate for Business Activities Involving Class II Medical Devices (第二類 醫療器械經營備案許可憑證)	April 1, 2024
Neusoft Xikang (Ningbo) Smart Wearable Equipment Co., Ltd. (東軟熙康(寧波)智能可 穿戴設備有限公司)	Recordation Certificate for Business Activities Involving Class II Medical Devices (第二類 醫療器械經營備案許可憑證)	September 9, 2026
Shenyang Xikang Cloud Hospital Co., Ltd. (瀋 陽熙康雲醫院有限公司)	Recordation Certificate for Business Activities Involving Class II Medical Devices (第二類 醫療器械經營備案許可憑證)	July 29, 2025

LEGAL PROCEEDINGS AND REGULATORY COMPLIANCE

Legal Proceedings

We may be involved in legal proceedings in the ordinary course of business from time to time. During the Track Record Period and up to the Latest Practicable Date, we had not been and were not a party to any material legal, arbitral or administrative proceedings, and we were not aware of any pending or threatened legal, arbitral or administrative proceedings against us or our Directors that could, individually or in the aggregate, have a material adverse effect on our business, financial condition and results of operations.

Regulatory Compliance

During the Track Record Period and up to the Latest Practicable Date, we had not been and were not involved in any material non-compliance incidents that have led to fines, enforcement actions or other penalties that could, individually or in the aggregate, have a material adverse effect on our business, financial condition and results of operations.

RISK MANAGEMENT, INTERNAL CONTROL AND COMPLIANCE CULTURE

We have devoted ourselves to establishing and maintaining risk management and internal control systems consisting of policies and procedures that we consider to be appropriate for our business operations, and we are dedicated to continually improving these systems.

We continually improve our internal control system and conduct our business in compliance with our established internal control system. We evaluate the operation of our internal control system routinely, and categorize the potential defects identified in the evaluation into high, medium and low levels based on the impact of the defects and determine the rectification time accordingly.

We have been committed to promoting compliance culture and will adopt policies and procedures on various compliance matters, including the Stock Exchange's requirements on corporate governance and environmental, social and governance matters. Our Board will be collectively responsible for our management and operations, including the establishment of such mechanisms. Our Directors will be involved in the formulation of the mechanisms and related policies.

We have adopted and implemented comprehensive risk management policies in various aspects of our business operations such as healthcare quality and safety, operational and regulatory risk management.

Healthcare Quality and Safety

We focus on providing professional healthcare services, and therefore the quality and safety of the care delivered is the lifeline of our business. We have established comprehensive risk management systems and internal control procedures to minimize medical risks arising from our operations. During the Track Record Period and up to the Latest Practicable Date, we did not receive any written notice or penalty for material non-compliance or violation of healthcare quality and safety laws or regulations.

We have adopted stringent procedures to manage quality and safety of care delivery on our platforms, and designated special medical quality control personnel to oversee matters relating to quality of Internet home care services, medical security management, infection controls, medical oversight, medical incident and medical disputes. We perform stringent screening of the qualifications of medical professionals that provide healthcare services over our platforms, strictly monitor the medical processes, activities and results of the relevant services rendered, and closely manage the medical supplies and waste involved in the provision of our Internet home care services. We also carry professional liability insurance covering the medical professionals serving on our platforms. See "– Insurance."

We offer pre-job training for new employees to raise their awareness of healthcare quality and safety, and provide continuous training on a periodic or *ad hoc* basis for medical personnel with respect to quality control, healthcare safety, professional ethics and legal awareness. In addition, we have established a healthcare service quality assessment mechanism that supervises all processes of the healthcare activities over our platforms.

For the Internet medical services:

- **Online consultations.** Only doctors who meet the required conditions and obtain our approval are qualified to carry out online consultation services. Suspension of services will be triggered if the doctor receives a certain number of complaints, violates relevant public health laws or regulations, or gets involved in material medical disputes for his or her misconduct.
- *EMR management.* We have established an EMR information security and confidentiality system by setting up different levels of access and modification authority and imposing varied time limits for reviewing and modifying EMRs. No individual or entity shall view or make copies of the EMRs without express authorization.
- *E-prescription management.* E-prescriptions must be issued by registered doctors providing online consultation services, and reviewed and approved by professional and qualified pharmacists. In particular, an e-prescription shall clearly and completely indicate the patients' general condition and clinical diagnosis, as well as the drug names, dosage, specifications and directions. An e-prescription can only be issued for one patient, and shall be properly stored by Internet hospitals for no less than 15 years.

For Internet home care services, we typically provide training and conduct assessments for nurses before their commencement of services. We also strictly monitor for violative conduct by nurses during the services, and follow up with customers after the services. We retain complete records of the service process. Additionally, we are responsible for handling and coordinating disputes arising from the Internet home care services, and may impose penalties on relevant responsible personnel.

For health management services, we pay special attention to the pre-job training of new employees of all departments at our own medical institutions, and have established an assessment mechanism overseeing the quality of healthcare services rendered and preventing the occurrence of medical accidents. In particular, we monitor closely the departments that are prone to medical accidents, as well as organize investigations to handle adverse medical safety events. Moreover, we hold education sessions and training on medical safety to enhance medical safety awareness. Each department is also responsible for continual data security management in accordance with relevant laws and regulations and ensuring data backup and privacy protection of the information of check-up examinees.

Operational Risk Management

Operational risk refers to the risk of direct or indirect financial loss resulting from incomplete or problematic internal processes, personnel mistakes, IT system failures, or external events. We have established a series of internal procedures to manage such risk.

We take a comprehensive approach with regard to operational risk management, and implement a mechanism with detailed and decentralized responsibilities and clear rewards and punishment systems. Through effective operational risk management, we expect to control operational risks within a reasonable range by identifying, measuring, monitoring and containing operational risks to reduce potential losses. For details regarding our data protection and privacy management, see "– Data Privacy and Protection."

Compliance Risk Management

Compliance risk refers to the risk of being subject to legal and regulatory sanctions, and the risk of major financial and reputational losses as a result of our failure to comply with relevant laws, regulations, rules and guidelines.

Compliance management refers to the dynamic managing processes of our effective identification and management of compliance risks and proactively preventing the occurrence of risk events. Compliance risk management is the core of our risk management activities, the foundation for effective internal controls, and an important aspect of our corporate culture. We have established a sound compliance risk management framework as part of our comprehensive risk management system, to achieve effective identification and management of compliance risk and ensure that our operations are in compliance with applicable laws and regulations.

In particular, we have designed anti-bribery compliance risk control measures as part of our regulatory compliance management system. Specifically, our anti-bribery compliance risk control measures set forth the details of anti-bribery risks, including, for example, the detailed introduction of the identification, evaluation, monitoring and reporting of anti-bribery compliance risks. We also provide anti-bribery compliance training to our employees from time to time. Our business code of conduct management policy also stipulates that all commercial briberies are prohibited, including (1) briberies in cash, in kind, or by providing services, giving price concessions or discounts, and incurring various expenses in business activities; and (2) acceptance from or provision to customers of gifts or catering, entertainment, travelling, shopping and other types of consumer entertainment that exceed general business courtesies in business activities. In addition, we have set up an anti-bribery reporting hotline and all reports received are required to be transferred to an independent department for further investigation.

BUSINESS

COVID-19 IMPACTS

Since late 2019, a novel strain of coronavirus was detected and emerged globally. In response to the pandemic of the contagious coronavirus disease ("COVID-19"), the Chinese government took a number of actions, which included, among other things, compulsory quarantine arrangements, travel restrictions, remote work arrangements and public activities restrictions. The COVID-19 pandemic also resulted in temporary closure of many corporate offices, retail stores, manufacturing facilities and factories across China. Notwithstanding the COVID-19 pandemic, our revenue increased from RMB503.0 million in 2020 to RMB614.3 million in 2021 and further to RMB687.4 million in 2022, mainly attributable to increases in revenue from all of our business segments.

The Chinese government has adjusted its pandemic prevention policies since late 2022, and with the termination of the "dynamic zero-COVID" policy, economic activities have begun to gradually recover and return to normal nationwide since early 2023.

We currently do not anticipate any material deviation from our development and expansion plan due to the COVID-19 pandemic. There can be no assurance, however, that the COVID-19 pandemic will not further escalate or have a material adverse effect on our results of operations, financial position or prospects. For details, see "Risk Factors – Risks Relating to Our Business and Industry – An occurrence of a natural disaster, widespread health pandemic or epidemic or other outbreaks could have a material adverse effect on our business, financial condition and results of operations."

The following sets out some details of the COVID-19 impacts on our business by segment during the Track Record Period:

Cloud Hospital Platform Services

The COVID-19 pandemic has accelerated digital transformation across many processes of healthcare among multiple healthcare participants. During the pandemic, an increasing number of medical institutions started participating in digital healthcare platforms and providing online consultations, driving more patients to experience digital medical services. This general trend has contributed to our increased cooperation with local governments and medical institutions, which has led to increased revenue of our cloud hospital platform services growing from RMB78.6 million in 2020 to RMB128.0 million in 2021. Nonetheless, we have experienced delays in business negotiation and engagement confirmation with customers, mostly government and medical institutions, due to travel restrictions and quarantine requirements. The level of delay varies in different cities, depending on the local evolving COVID-19 pandemic policies. In addition, due to stretched financial condition, change in budget priorities or other factors relating to the COVID-19 pandemic, certain pipeline projects were delayed or canceled by our local government and medical institution customers for the cloud hospital platform services. As a result, the revenue of our cloud hospital platform services decreased slightly from RMB128.0 million in 2021 to RMB122.4 million in 2022.

• Internet Medical Services

Similarly, in light of the digital transformation in the PRC healthcare system accelerated by the COVID-19 pandemic, the online hospital services of our Internet medical services sub-segment experienced increased service volumes in 2020, particularly, the online consultations that took place over our platforms increased from approximately 512,900 in 2020 to 1,111,400 in 2021 and further increased to 1,674,000 in 2022. In contrast, the remote medical services of this sub-segment increased in 2021 compared to 2020, and in 2022 compared to 2021. As a result, revenue generated from our Internet medical services increased from RMB55.1 million in 2020 to RMB93.4 million in 2021 and further to RMB137.8 million in 2022, primarily attributable to the increased volume of our Internet medical services during the Track Record Period. However, doctors and nurses in our network of medical institutions in certain cities, such as Ningbo and Shenyang, have had less time that can be devoted to offering Internet medical services through our platforms, due to priorities relating to the COVID-19 pandemic.

Health Management Services

As affected by the COVID-19 pandemic and pursuant to local government policies, we suspended the operations of our own medical institutions in the first quarter of 2020, which has contributed to a negative gross profit of RMB9.1 million for our health management services in the first half of 2020. We reopened all of our own medical institutions and rescheduled health check-ups that were delayed due to the COVID-19 pandemic from April 2020. As a result, revenue generated from our health management services increased from RMB222.5 million in 2020 to RMB240.9 million in 2021, primarily attributable to the increased volume of our health management services in 2021. Due to the COVID-19 outbreaks in Shanghai and Shenyang in the first three quarters of 2022, we suspended the operations of one medical institution located in Shanghai for 80 days in the first three quarters of 2022 and two medical institutions located in Shenyang for 61 and 31 days, respectively, in the first three quarters of 2022. In addition, we suspended the operations of the medical institutions located in Chongqing, Xi'an, Hefei, Dandong, Fuzhou and Chengdu for an average of 32 days in the first three quarters of 2022 due to the COVID-19 outbreaks in those areas. As of March 31, 2023, we reopened all of our own medical institutions and rescheduled health check-ups that were delayed due to the COVID-19 pandemic. As a result, the revenue generated from our health management services decreased from RMB240.9 million in 2021 to RMB209.2 million in 2022.

• Smart Healthcare Products

We believe that the COVID-19 pandemic did not affect our smart healthcare product business because the demand for such products remained relatively stable during the pandemic as such products digitalize the business process of institutions. Revenue generated from smart healthcare products increased from RMB146.9 million in 2020 to RMB152.0 million in 2021 and further to RMB218.0 million in 2022. Nonetheless, as local governments and medical institutions devoted more resources in COVID-19 prevention and quarantine, their purchasing power for smart healthcare products showed a temporary decrease. In addition, there was also a trend showing that local governments and medical institutions leveraged their bargaining power to negotiate favorable pricing and credit terms for new projects.

PRC REGULATORY BACKGROUND

Overview

Foreign investment activities in the PRC are mainly governed by the Special Management Measures (Negative List) for the Access of Foreign Investment (2021 Version) (《外商投資准入特別管理措施(負面清單)(2021版)》) (the "Negative List") and the Catalog of Industries for Encouraging Foreign Investment (2022 Version) (《鼓勵外商投資產業目錄(2022年版)》) (the "Encouraging Catalog"), which were promulgated and are amended from time to time jointly by the MOFCOM and the NDRC. The Negative List and the Encouraging Catalog divide industries into three categories with regard to foreign investment: "encouraged", "restricted" and "prohibited". Industries not listed in the Encouraging Catalog and the Negative List are generally deemed as falling into a fourth category "permitted". As advised by our PRC Legal Advisor, a summary of our business/operation that is subject to foreign investment restriction in accordance with the Negative List and other applicable PRC laws and on consultations with relevant governmental authorities is set out below (the "Relevant Businesses"):

Our business/operation		
As advised by our PRC Legal Advisor, medical services in the PRC was not subject to any foreign investment restrictions under Catalog of Industries for Guiding Foreign Investment (amended in 2011) (《外商投資產業指 導目錄(2011年修訂)》, the "2011 Catalog"), effective on January 30, 2012, which was subsequently replaced by Catalog of Industries for Guiding Foreign Investment (amended in 2015) (《外商投資產業指導目錄(2015年修 訂)》, the "2015 Catalog"), effective upon April 10, 2015. As such, we own and operate our medical institutions incorporated prior to April 10, 2015 through a foreign ownership structure by Xikang WFOE. For details, please refer to "History, Reorganization and Corporate Structure		
- Foreign Investment into Medical Institutions and Our		
Compliance with Relevant Rules" in this prospectus.		
However, following the issue of the 2015 Catalog, operation of "medical institution" established on or after April 10, 2015 in the PRC falls within the "restricted category" for foreign investment under the PRC laws. Further, according to the Interim Administrative Measures on Sino-Foreign Equity Medical Institutions and Sino-Foreign Cooperative Medical Institutions (《中外合資、合作醫療機構管理暫行辦法》), foreign investors are not allowed to hold more than 70% equity interest in a		

"medical institution".

Categories

Our business/operation

With respect to the foreign investment restriction on medical services, the respective PRC legal advisors of our Company and of the Sole Sponsor conducted verbal consultations with an officer in the Medical Administration Bureau (醫政醫管局) of the NHC who verbally confirmed that, (i) except for medical institutions incorporated in Sichuan Province which are subject to less stringent foreign investment restrictions, foreign investors are not allowed to hold, either directly or indirectly, more than 70% equity interest in a medical institution, and same restrictions also apply to the operation of "internet hospitals" in the PRC; and (ii) the adoption of the Contractual Arrangements does not require any approval from relevant health administrations. Further, based on telephone consultation by respective PRC legal advisors of our Company and of the Sole Sponsor with an officer of the Health Commission of Sichuan Province (四川省衛生 健康委員會), foreign investors are not allowed to hold, either directly or indirectly, more than 90% equity interest in a medical institution in Sichuan Province.

Our PRC Legal Advisor is of the view that the NHC and the Health Commission of Sichuan Province are the competent authorities and the officers consulted are competent to represent the NHC and the Health Commission of Sichuan Province to give such confirmation in respect of foreign investments.

Value-added The provision of telecommunication information services and online data processing and transaction processing telecommunication services services through mobile application and internet engaged by Xikang Information falls within the scope of valueadded telecommunication service under the Telecommunications Regulations of the PRC (《中華人民 共和國電信條例》) promulgated by the State Council on September 25, 2000 and last amended on February 6, 2016, and the Regulations for the Administration of Foreign-Invested Telecommunications Enterprises (《外商投資電 信企業管理規定》) (the **"FITE Regulations**") promulgated by the State Council, taking effect on January 1, 2002 and last amended in March 2022 with effect from May 1, 2022.

Categories

Our business/operation

Pursuant to the Negative List, foreign investors are not allowed to hold more than 50% equity interests in any enterprise conducting value-added telecommunication services (excluding e-commerce, domestic multi-party communication services, store-and-forward services and call center services). According to the 2022 FITE Regulations, foreign investors are permitted to hold up to 50% equity interests in enterprises conducting value-added telecommunication services, except as otherwise stipulated by the state, provided that the foreign investors shall satisfy with some requirements, including the minimum amount of registered capital under the 2022 FITE Regulations. The 2022 FITE Regulations no longer requires the main foreign investor who invests in a value-added telecommunications business in the PRC to have a good track record and experience in operating a value-added telecommunications business.

Xikang Information currently holds a value-added telecommunications business operating license for information services (Internet information services only) ("ICP License"), and a license for value-added telecommunications services with the specification of online data processing and transaction processing business ("EDI License").

The respective PRC legal advisors of the Company and of the Sole Sponsor conducted telephone consultations with the MIIT on foreign investment restriction on value-added telecommunications business, and the Beijing Communications Administration on the adoption of the Contractual Arrangements, respectively. During the consultations, the officers of MIIT and Beijing Communication Administration confirmed that (i) foreign investors are prohibited from holding more than 50% of the equity interests in a company providing value-added telecommunication services (excluding e-commerce, domestic multi-party communication services, store-and-forward services and call center services); (ii) the adoption of the Contractual Arrangements would not be challenged by or require approval from relevant telecommunication administrations and are not subject to any penalties pursuant to current effective regulations; (iii) the value-added telecommunications business operating license currently held by Xikang Information will be revoked by the Beijing Communication Administration if a foreign investor directly or indirectly holds any equity interest in Xikang Information; and (iv) in case of Xikang Information's operating business, due to MIIT's policy requirements, Xikang Information will not be granted a value-added telecommunications business operating license through any foreign investment entity. Our PRC Legal Advisor has confirmed that each of the Beijing Communication Administration and MIIT is authorized and the officers of the Beijing Communication Administration and MIIT consulted are competent to represent MIIT and Beijing Communication Administration to provide such confirmation.

We will also make periodic inquiries with relevant PRC authorities to understand any new regulatory development and assess whether the relevant government authority will grant the value-added telecommunications business operating license to a sino-foreign equity joint venture established by us.

OUR CONTRACTUAL ARRANGEMENTS

Overview

As foreign investment in certain areas of the industry in which we currently operate is subject to restrictions under PRC laws and regulations as outlined above, we do not directly own or wholly own equity interests in our Consolidated Affiliated Entities, as the case may be. Each of Xikang Medical and Xikang Information is held as to 80% by Ms. Zong Wenhong, our executive Director and chief executive officer and 20% by Ms. Wang Shuli, our vice president and chief financial officer. We obtained control over Xikang Medical and Xikang Information via a series of contractual arrangements signed among Xikang WFOE, Xikang Medical, Xikang Information, Ms. Zong Wenhong and Ms. Wang Shuli, where applicable.

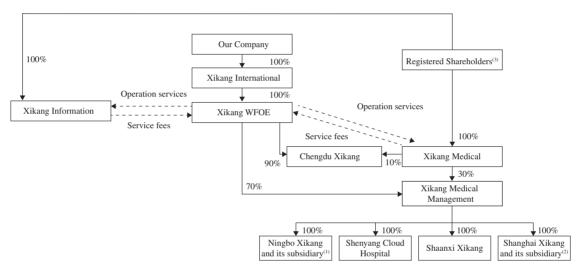
In view of the aforementioned PRC regulatory background, and our PRC Legal Advisor's verbal consultation with the competent authorities as mentioned above, we determined that it was not viable for our Company to (i) hold more than 70% equity interests in Ningbo Xikang and its subsidiary, Shenyang Cloud Hospital, Shaanxi Xikang, and Shanghai Xikang and its subsidiary, respectively, which are engaged in medical services; (ii) hold more than 90% equity interests in Chengdu Xikang which is engaged in medical service; or (iii) hold Xikang Information directly through equity ownership. Instead, we decided that in line with common practice in industries in the PRC subject to foreign investment restrictions, we would gain effective control over, and receive the economic benefits generated by the businesses currently operated by the Consolidated Affiliated Entities through the Contractual Arrangements between Xikang WFOE, on the one hand, and Xikang Medical, Xikang Information and the Registered Shareholders, on the other hand, where applicable.

In order to comply with PRC laws and regulations while availing ourselves of international capital markets and maintaining effective control over all of our operations, we commenced a series of reorganization activities. In connection with the Listing and in order to ensure that our Contractual Arrangements are, and will continue to remain, narrowly tailored in accordance with the Stock Exchange's requirements, (i) Xikang Medical Management transferred 90% and 10% of the equity interest in Chengdu Xikang, a company engaged in medical services which was subject to foreign investment restrictions pursuant to the applicable PRC laws and regulations, to Xikang WFOE and Xikang Medical, respectively on April 30, 2021, and (ii) we entered into the current set of Contractual Arrangements on May 18, 2021 to terminate and replace the Previous Contractual Arrangements entered into between Xikang WFOE, each of Xikang Information and Xikang Medical and their respective shareholders. Xikang WFOE has effective control over the financial and operational performance of the Consolidated Affiliated Entities and has become entitled to all the economic benefits derived from their operations. See the section headed "History, Reorganization and

Corporate Structure – Restructuring of Onshore Entities" in this prospectus for further details. Based on the above, we believe that the Contractual Arrangements are narrowly tailored to minimize the potential conflict with relevant PRC laws and regulations.

Our Directors believe that the Contractual Arrangements are fair and reasonable because: (i) the Contractual Arrangements were freely negotiated and entered into among the parties; (ii) by entering into the Exclusive Management Consultancy and Business Cooperation Agreements with Xikang WFOE, which is our subsidiary incorporated in PRC, our Consolidated Affiliated Entities will enjoy better economic and technical support from us, as well as a better market reputation after the Listing, and (iii) a number of other companies use similar arrangements to accomplish the same purpose.

The following simplified diagram illustrates our Contractual Arrangements:



denotes direct legal and beneficial ownership in the equity interest

Notes:

- (1) The subsidiary of Ningbo Xikang refers to Ningbo Cloud Hospital.
- (2) The subsidiary of Shanghai Xikang refers to Shanghai Clinic.
- (3) As of the Latest Practicable Date, each of Xikang Medical and Xikang Information is held as to 80% by Ms. Zong Wenhong, our executive Director and chief executive officer and 20% by Ms. Wang Shuli, our vice president and chief financial officer. Notwithstanding that each of the Registered Shareholders may hold limited beneficial interest in the Company's issued share capital upon the Listing, the Group has adopted the following safeguards to manage the potential risks arising from the Contractual Arrangements:
 - (A) The Contractual Arrangements enable WFOE to exercise effective control over Xikang Medical and Xikang Information. No event of default has ever occurred since our current contractual arrangements were put in place and we have not experienced any practical difficulties in enforcing the contractual arrangements. The contractual arrangements agreements are binding upon both of the Registered Shareholders, which are compliant with the requirements of the HKEX-LD43-3;

⁻⁻⁻⁻ denotes contractual relationships under the Contractual Arrangements

- (B) According to the Contractual Arrangements, the Registered Shareholders entered into the Exclusive Option Agreements (defined below), pursuant to which the Registered Shareholders unconditionally and irrevocably agree to grant Xikang WFOE an exclusive option to purchase all or part of the equity interests in our Onshore Holdcos, as the case may be, for the minimum amount of consideration permitted by applicable PRC laws. Further, the Registered Shareholders and Xikang WFOE also entered into the Equity Pledge Agreements (defined below), according to which the Registered Shareholders unconditionally and irrevocably pledged all of the equity interests in the Onshore Holdcos to Xikang WFOE in order to guarantee Onshore Holdcos' and their respective Registered Shareholders' performance of obligations under the Contractual Arrangements; and
- (C) The Group is managed centrally by the Board and the senior management members as disclosed in "Directors and Senior Management" of the Prospectus, who is primarily responsible for the day-to-day and overall management of the business and operations of the Group. As members of the senior management, Ms. Zong Wenhong and Ms. Wang Shuli, being the Registered Shareholders, are dedicated to carrying out decisions made centrally by the Board and senior management of the Group.

The table below sets forth the principal business activities of our Consolidated Affiliated Entities:

Consolidated Affiliated Entity	Principal business activities			
Xikang Information	Provision of telecommunication information services and online data processing and transaction processing services through mobile application and internet			
Xikang Medical	Investment holding company of Xikang Medical Management			
Xikang Medical Management	Investment holding company of Ningbo Xikang, Shenyang Cloud Hospital, Shaanxi Xikang and Shanghai Xikang			
Ningbo Xikang	Investment holding company of Ningbo Cloud Hospital			
Ningbo Cloud Hospital	Provision of Internet medical services and health management services			
Shenyang Cloud Hospital	Provision of Internet medical services and health management services			
Shaanxi Xikang	Provision of Internet medical services and health management services			
Shanghai Xikang	Investment holding company of Shanghai Clinic			
Shanghai Clinic	Provision of Internet medical services and health management services			
Chengdu Xikang	Provision of Internet medical services and health management services			

Xikang Information currently holds an ICP License and an EDI License. As advised by our PRC Legal Advisor, the provision of telecommunication information services and online data processing and transaction processing services through mobile application and internet engaged by Xikang Information falls within the scope of value-added telecommunication service under the FITE Regulations. In addition, Xikang Medical, Xikang Medical Management and/or its subsidiaries and Chengdu Xikang operate "medical institutions" established on or after April 10, 2015, which falls within the "restricted category" for foreign investment under the PRC laws. See " – PRC Regulatory Background – Overview" in this section for further details.

For the years ended December 31, 2020, 2021 and 2022 and the three months ended March 31, 2023, the Consolidated Affiliated Entities in aggregate accounted for 31.5%, 35.9%, 37.1% and 60.4% of our revenue, and 8.7%, 3.9%, 3.5% and 4.6% of our loss for the year/period, respectively.

Summary of the agreements under the Contractual Arrangements and other key terms thereunder

A description of each of the specific agreements that comprise the Contractual Arrangements is set out below.

Exclusive Management Consultancy and Business Cooperation Agreements

As part of the Xikang Information Contractual Arrangements and the Xikang Medical Contractual Arrangements, (i) Xikang Information, Xikang WFOE and the Registered Shareholders entered into the exclusive management consultancy and business cooperation agreement on May 18, 2021; and (ii) Xikang Medical, Xikang WFOE and the Registered Shareholders entered into the exclusive management consultancy and business cooperation agreement on May 18, 2021 (collectively, the "Exclusive Management Consultancy and Business Cooperation Agreements"). Pursuant to the Exclusive Management Consultancy and Business Cooperation Agreements, which contain similar terms and conditions, Xikang WFOE has the exclusive right to provide, or designate any third party to provide each of the Onshore Holdcos with corporate management consulting services, intellectual property licencing services as well as technical and business support services. Such services include:

- (i) the provision of advisory services and recommendations on asset and business operation, debt disposal, material contracts (including negotiations, execution and performance of the same), mergers and acquisitions, the development, maintenance and research services on computer system, software and products, employee management training, technology development, transfer and consulting services, public relation services, market survey, research and consulting services, market development and planning services, human resources and internal informatization management, network development, upgrade and ordinary maintenance services, sales of propriety products, licensing software, trademark, domain name and know-how and/or the use of related intellectual property rights, and
- (ii) other additional services as the parties may mutually agree from time to time.

Without Xikang WFOE's prior written consent, none of the Onshore Holdcos may accept services covered by the Exclusive Management Consultancy and Business Cooperation Agreements from any third party. Xikang WFOE owns all intellectual property rights arising out of the performance of the agreements.

In exchange, the Onshore Holdcos agree to pay the entirety of their total income (net of costs, expenses, taxes and payments required by the relevant laws and regulations to be reserved or withheld except the enterprise income tax) to Xikang WFOE as the service fee.

Under the Exclusive Management Consultancy and Business Cooperation Agreements, without prior written approval from Xikang WFOE, the Onshore Holdcos shall not enter into any transaction (save as those transactions entered into in the ordinary course of business) that may affect its assets, obligations, rights or operation, including but not limited to (i) the provision of any security or guarantee in favour of any third party or the creation of any encumbrances in relation to its assets; (ii) the entry into of any loan or debt obligations in favour of any third party; and (iii) in relation to any third party the disposal, acquisition or otherwise dealing of any assets (including but not limited to intellectual properties) with a value higher than RMB500,000.

In addition, under the Exclusive Management Consultancy and Business Cooperation Agreements, without prior written consent of Xikang WFOE, none of the Onshore Holdcos shall change or remove the members of its board of directors who are appointed by Xikang WFOE in accordance with the articles of association of each of the Onshore Holdcos. Xikang WFOE also has the right to appoint the directors, general managers, financial controllers and other senior managers of the Onshore Holdcos. Xikang WFOE has absolute control over the distribution of dividends or any other amounts to the shareholders of the Onshore Holdcos as the Onshore Holdcos and their shareholders have undertaken not to make any distribution without Xikang WFOE's prior written consent.

Exclusive Option Agreements

As part of the Xikang Information Contractual Arrangements and the Xikang Medical Contractual Arrangements, (i) Xikang Information, Xikang WFOE and the Registered Shareholders entered into the exclusive option agreement on May 18, 2021; and (ii) Xikang Medical, Xikang WFOE and the Registered Shareholders entered into the exclusive option agreement on May 18, 2021 (collectively, the "**Exclusive Option Agreements**"). Pursuant to the Exclusive Option Agreements, which contain similar terms and conditions, the Registered Shareholders unconditionally and irrevocably agree to grant Xikang WFOE an exclusive option to purchase all or part of the equity interests in our Onshore Holdcos, as the case may be, for the minimum amount of consideration permitted by applicable PRC laws, under circumstances in which Xikang WFOE or its designated third party is permitted under PRC laws to acquire all or part of the equity interests of our Onshore Holdcos.

Where the purchase price is required by relevant PRC laws and regulations to be an amount other than nil consideration, the Registered Shareholders undertake to return the amount of purchase price they have received to Xikang WFOE or any of its designated third party.

To prevent the flow of the assets and value of the Onshore Holdcos to their respective shareholders, pursuant to the Exclusive Option Agreements, none of the assets of the Onshore Holdcos are to be transferred or otherwise disposed of without the prior written consent of Xikang WFOE. In addition, under the Exclusive Option Agreements, none of the Registered Shareholders may transfer or permit the encumbrance of or allow any guarantee or security to be created on any of the equity interests in our Onshore Holdcos without Xikang WFOE's prior written consent.

In the event that the Registered Shareholders receive any profit distribution or dividend from our Onshore Holdcos, the Registered Shareholders shall immediately pay such amount (subject to the relevant tax payment being made under the relevant laws and regulations) to Xikang WFOE. If Xikang WFOE exercises this option, all or any part of the equity interests in our Onshore Holdcos acquired would be transferred to Xikang WFOE and the benefits of equity ownership would flow to Xikang WFOE and its shareholders.

Equity Pledge Agreements

As part of the Xikang Information Contractual Arrangements and the Xikang Medical Contractual Arrangements, (i) Xikang Information, Xikang WFOE and the Registered Shareholders entered into the equity pledge agreement dated May 18, 2021; (ii) Xikang Medical, Xikang WFOE and the Registered Shareholders entered into the equity pledge agreement dated May 18, 2021 (collectively, the "**Equity Pledge Agreements**"). Pursuant to the Equity Pledge Agreements, which contain similar terms and conditions, the Registered Shareholders unconditionally and irrevocably pledged all of the equity interests in the Onshore Holdcos to Xikang WFOE in order to guarantee Onshore Holdcos' and their respective Registered Shareholders' performance of obligations under the Exclusive Management Consultancy and Business Cooperation Agreements, Exclusive Option Agreements, the Loan Agreements and relevant Powers of Attorney (as defined below).

Under the Equity Pledge Agreements, the Registered Shareholders have agreed to unconditionally and irrevocably pledge all of their respective equity interests in the Onshore Holdcos to Xikang WFOE.

The pledges in respect of our Onshore Holdcos take effect upon completion of registration with the relevant administration for market regulation and shall remain valid until (i) the satisfaction of all contractual obligations of the Onshore Holdcos and the Registered Shareholders in full under the Exclusive Management Consultancy and Business Cooperation Agreements, Exclusive Option Agreements, the Loan Agreements and the Powers of Attorney, or (ii) the nullification or termination of the Exclusive Management Consultancy and Business Cooperation Agreements, the Exclusive Option Agreements, the Loan Agreements and the Powers of Attorney, whichever is later.

We have completed the registration of the Equity Pledge Agreements with the relevant PRC legal authority pursuant to the PRC Laws.

To further enhance our control over our Onshore Holdcos, our Company has taken measures to ensure that our Onshore Holdcos' register of shareholders and share certificates of the Registered Shareholders are properly secured, within full control of Xikang WFOE, and cannot be used by the Onshore Holdcos except for the registration and change of registration procedure necessary for Onshore Holdcos' operation.

Loan Agreements

On May 18, 2021, (i) Xikang WFOE and the Registered Shareholders entered into a loan agreement in respect of the Xikang Information Contractual Arrangements; and (ii) Xikang WFOE and the Registered Shareholders entered into a loan agreement in respect of the Xikang Medical Contractual Arrangements (collectively, the "Loan Agreements"). Pursuant to the Loan Agreements, which contain similar terms and conditions, Xikang WFOE provided interest-free loans in an aggregate amount of RMB10 million and RMB100,000 to the Registered Shareholders for their investments in Xikang Information and Xikang Medical, respectively.

Pursuant to the Loan Agreements, upon repayment of the loans, the Registered Shareholders shall transfer their equity interests in the Onshore Holdcos to Xikang WFOE or its designated third party at a consideration equivalent to the amount of loans being repaid. The maturity date of the loans is on the twentieth anniversary of the date when the Registered Shareholders received the loans. The term of the loans may be extended with the consent of the parties. The loan must be repaid immediately under certain circumstances, including, among others, 30 days after receiving a written notice from Xikang WFOE requesting repayment of the loan.

Powers of Attorney

As part of the Xikang Information Contractual Arrangements and the Xikang Medical Contractual Arrangements, each of the Registered Shareholders has executed a power of attorney on May 18, 2021 (collectively, the "**Powers of Attorney**"). Each of the Registered Shareholders irrevocably appointed Xikang WFOE (or any person designated by Xikang WFOE, provided that this person does not have a conflict of interest with Xikang WFOE or its parent companies) as their exclusive agent and attorney to act on their behalf on all matters concerning the Onshore Holdcos and to exercise all of their rights as a registered shareholder of the Onshore Holdcos. These rights include: (i) the right to propose to convene and attend shareholders' meetings and to execute shareholders' resolutions and meeting minutes; (ii) the right to exercise all the shareholder's rights and the shareholder's voting rights in accordance with law and the constitutional documents of the Onshore Holdcos; (iii) the right to file documents with the relevant registrar of companies; and (iv) the right to nominate and appoint the senior management of the Onshore Holdcos.

Further, pursuant to the Powers of Attorney and to ensure that it does not give rise to a conflict of interest, each of the Registered Shareholders of the Onshore Holdcos irrevocably undertakes that:

- (i) the authorisations under the Powers of Attorney will not lead to any potential conflict of interests between Xikang WFOE and the Registered Shareholders; and
- (ii) if any conflict of interest occurs during the performance of the Contractual Arrangements, Xikang WFOE's interest shall take priority.

The Powers of Attorney remain effective as long as the Registered Shareholders remain shareholders of the Onshore Holdcos, unless Xikang WFOE requests to replace the appointed designee under the Powers of Attorney.

The articles of association of the Onshore Holdcos state that the shareholders, in a shareholders' meeting, have the power to approve its operating strategy and investment plan, appoint the executive director, and review and approve the annual budget and earning distribution plan. Therefore, through the irrevocable power of attorney arrangement, our Company and Xikang WFOE, can exercise effective control over Onshore Holdcos through shareholder votes and, through such votes, to also control the composition of the board of directors for Onshore Holdcos.

Spouse Undertakings

The spouse of each of the Registered Shareholders has signed two sets of letter of undertaking on May 18, 2021 (collectively, the "**Spouse Undertakings**") in respect of the Xikang Information Contractual Arrangements and the Xikang Medical Contractual Arrangements, respectively, to the effect, among others, that:

- (i) each spouse confirmed and agreed that the respective Registered Shareholders is entitled to deal with her own equity interests in the Onshore Holdcos in accordance with the Contractual Arrangements;
- (ii) each spouse confirmed that the respective Registered Shareholders may further amend or terminate the Contractual Arrangements without the need for authorization or consent by the spouse;
- (iii) each spouse will enter into all necessary documents and take all necessary actions to ensure the due performance of Contractual Arrangements as amended from time to time; and
- (iv) each spouse unconditionally and irrevocably waives any right or benefits on such equity interests and assets in accordance with applicable laws and confirms that he will not have any claim on such equity interests and assets; and he has not and does not intend to participate in the operation and management or other voting matters of the Onshore Holdcos.

Other key terms thereunder

Dispute resolution

In the event of any dispute with respect to the interpretation or performance of the provisions, each of the Exclusive Management Consultancy and Business Cooperation Agreements, Exclusive Option Agreements, Loan Agreements and Equity Pledge Agreements stipulates: (i) that the parties shall negotiate in good faith to resolve the dispute, and (ii) in the event the parties fail to reach an agreement on the resolution of the dispute, any party may submit the relevant dispute to the China International Economic and Trade Arbitration Commission for arbitration, in accordance with the then effective arbitration rules. The seat of arbitration is Beijing. The arbitration award shall be final and binding on all parties.

The dispute resolution clause of each of the Contractual Arrangements also provides that, subject to the relevant laws of the PRC, (i) the arbitrator may award remedies over the shares or assets of our Onshore Holdcos, injunctive relief (e.g., for the conduct of business or to compel the transfer of assets) or order the winding up of the Onshore Holdcos, and (ii) the courts of Hong Kong, the Cayman Islands (being the place of incorporation of our Company), the PRC (being the place of incorporation of our Onshore Holdcos) and the place where the principal assets of our Company or Onshore Holdcos are located, have the power to grant interim remedies in support of the arbitration pending formation of the arbitral tribunal or in appropriate cases.

However, our PRC Legal Advisor has advised that the tribunal has no power to grant such injunctive relief, nor will it be able to order the winding up of our Onshore Holdcos pursuant to current PRC laws. In addition, interim remedies or enforcement orders granted by overseas courts such as those of Hong Kong and the Cayman Islands may not be recognizable or enforceable under the current PRC laws.

As a result of the above, if our Onshore Holdcos or the Registered Shareholders breach any of the Contractual Arrangements, we may not be able to obtain sufficient remedies in a timely manner, and our ability to exert effective control over our Consolidated Affiliated Entities and conduct our business could be materially and adversely affected. See section headed "Risk Factors – Risks Relating to Our Contractual Arrangements – We conduct our business operations in the PRC through the Consolidated Affiliated Entities by way of the Contractual Arrangements, but certain of the terms of the Contractual Arrangements may not be enforceable under PRC laws" for details.

Succession

The provisions set out in the Contractual Arrangements are also binding on the successors of the Registered Shareholders, as if the successors were signing parties to the Contractual Arrangements and any breach by the successors would be deemed to be a breach of the Contractual Arrangements. Under the PRC Civil Code (《中華人民共和國民法典》), the statutory successors include the spouse, children, parents, brothers, sisters, paternal

grandparents and the maternal grandparents. In case of a breach, Xikang WFOE can enforce its rights against the successors. Pursuant to the Contractual Arrangements, any inheritor of the Registered Shareholders shall inherit any and all rights and obligations of the Registered Shareholders under the Contractual Arrangements as a result of their loss of capacity, death, bankruptcy (if applicable), divorce, or under other circumstance which would affect their exercise of equity interest in the Onshore Holdcos, as if the inheritor was a signing party to such Contractual Arrangements.

Based on the foregoing, our PRC Legal Advisor is of the view that (i) the Contractual Arrangements provide protection to the Group even in the event of loss of capacity, death, bankruptcy (if applicable), or divorce of the Registered Shareholders; and (ii) the loss of capacity, death, bankruptcy (if applicable) or divorce of the Registered Shareholders would not affect the validity of the Contractual Arrangements, and Xikang WFOE may enforce its rights under the Contractual Arrangements against the successors of such shareholders.

Conflicts of interests

Each of the Registered Shareholders has given their irrevocable undertaking to the Powers of Attorney to address potential conflicts of interests that may arise in connection with the Contractual Arrangements. For further details, see "– Summary of the agreements under the Contractual Arrangements and other key terms thereunder – Powers of Attorney."

Loss sharing

Under relevant PRC laws and regulations, neither our Company nor Xikang WFOE is legally required to share the losses of, or provide financial support to, our Onshore Holdcos. Further, our Onshore Holdcos are limited liability companies and shall be solely liable for their own debts and losses with assets owned by them.

Nevertheless, Xikang WFOE intends to provide continuous assistance to our Onshore Holdcos in obtaining financial support when deemed necessary. In addition, given that our Group conducts a substantial portion of its business operations through the Onshore Holdcos, which hold relevant PRC operational licenses and approvals, and their financial position and results of operations are consolidated into our Group's financial statements under applicable accounting principles, our Company's business, financial position and results of operations would be adversely affected if our Onshore Holdcos suffer losses.

However, the provisions in the agreements underlying the Contractual Arrangements are tailored to limit, to the greatest extent possible, the potential adverse effect on Xikang WFOE and our Company as a result of any loss suffered by our Onshore Holdcos, for instance:

 under the Exclusive Option Agreements, the assets of our Onshore Holdcos are not to be transferred or otherwise disposed of without the prior written consent of our Company;

- (ii) under the Exclusive Option Agreements, none of the Registered Shareholders may transfer or permit the encumbrance of or allow any guarantee or security to be created on any of her equity interests in our Onshore Holdcos without our Company's prior written consent;
- (iii) under the Exclusive Management Consultancy and Business Cooperation Agreements and Powers of Attorney, (i) without prior written consent of Xikang WFOE, our Onshore Holdcos shall not change or remove the members of the boards of directors of each of our Onshore Holdcos; (ii) Xikang WFOE has the right to appoint the directors, financial controllers and other senior managers of our Onshore Holdcos; (iii) Xikang WFOE has absolute control over the distribution of dividends or any other amounts to the shareholders of our Onshore Holdcos; (iv) Xikang WFOE has the right to periodically receive or inspect the accounts of our Onshore Holdcos; and (v) without the written consent of Xikang WFOE, none of the Onshore Holdcos shall enter into, among other things, an acquisition, disposal or dealings in assets, with a third party, that has a value higher than RMB500,000.

Liquidation

Pursuant to the Exclusive Management Consultancy and Business Cooperation Agreements and the Exclusive Option Agreements, the Registered Shareholders have undertaken to appoint a committee designated by Xikang WFOE as the liquidation committee upon the winding up of our Onshore Holdcos to manage their assets. However, in the event of a mandatory liquidation under PRC laws or as a result of insolvency, the provisions above may not be enforceable pursuant to PRC laws.

Insurance

Our Company does not maintain an insurance policy to cover the risks relating to the Contractual Arrangements.

Company's confirmation

As of the Latest Practicable Date, our Company had not encountered any interference or encumbrance from any PRC governing bodies in operating its businesses through the Consolidated Affiliated Entities under the Contractual Arrangements.

Circumstances under which we will adjust or unwind the Contractual Arrangements

We will adjust or unwind (as the case maybe) the Contractual Arrangements as soon as practicable in respect of the operation of the Relevant Business to the extent permissible and we will directly hold the maximum percentage of ownership interests permissible under relevant PRC laws and regulations if the relevant government authority accepts applications for the relevant licenses made by sino-foreign equity joint ventures or wholly-owned foreign investment entities under relevant PRC laws and regulations.

LEGALITY OF THE CONTRACTUAL ARRANGEMENTS

Based on the above, our PRC Legal Advisor is of the opinion that:

- (a) each of Xikang WFOE and the Consolidated Affiliated Entities is a duly incorporated and validly existing company, and their respective establishment is valid, effective and complies with the relevant PRC laws and regulations; each of Ms. Zong Wenhong and Ms. Wang Shuli is a natural person with full civil and legal capacity;
- (b) the parties to each of the Contractual Arrangements are entitled to execute the agreements and perform their respective obligations thereunder;
- (c) none of the Contractual Arrangements violates any provisions of the articles of association of Xikang WFOE or the Consolidated Affiliated Entities;
- (d) pursuant to Articles 146, 153 and 154 of the PRC Civil Code, a contract is void if the civil juristic act: (i) is performed by a person and another person based on a false expression of intent; (ii) is in violation of the mandatory provisions of laws or administrative regulations, unless such mandatory provisions do not lead to invalidity of such a civil juristic act; (iii) offends the public order or good morals; or (iv) is conducted through malicious collusion between a person who performs the act and a counterparty thereof and thus harms the lawful rights and interests of another person. The execution and performance of the Contractual Arrangements does not fall within any of the circumstances under which a contract may become null and void pursuant to the PRC Civil Code;
- (e) the parties to each of the Contractual Arrangements are not required to obtain any approvals or authorizations from the PRC governmental authorities, except that:
 - the exercise of the option by the Xikang WFOE or their respective designee of their respective rights under the Exclusive Option Agreements to acquire all or part of the equity interests in the relevant Onshore Holdcos is subject to the approvals of and/or registration with the PRC regulatory authorities;
 - (ii) any share pledge contemplated under the Equity Pledge Agreements is subject to the registration with local administration bureau for market regulation; and
 - (iii) the arbitration awards/interim remedies provided under the dispute resolution provision of the Contractual Arrangements shall be recognized by PRC courts before compulsory enforcement; and

- (f) each of the Contractual Arrangements is valid, legal and binding under PRC laws, except for the following provisions regarding dispute resolution and the liquidation committee:
 - (i) the Contractual Arrangements provide that any dispute shall be submitted to the China International Economic and Trade Arbitration Commission for arbitration, in accordance with the then effective arbitration rules. The seat of arbitration is Beijing. They also provide that the arbitrator may award interim remedies over the shares or assets of the Onshore Holdcos or injunctive relief (e.g. for the conduct of business or to compel the transfer of assets) or order the winding up of the Onshore Holdcos; and the courts of Hong Kong, the Cayman Islands (being the place of incorporation of our Company) the PRC (being the place of incorporation of our Onshore Holdcos) and the place where the principal assets of our Company or Onshore Holdcos are located, have the power to grant interim remedies in support of the arbitration pending formation of the arbitral tribunal or in appropriate cases. However, our PRC Legal Advisor has advised that interim remedies or enforcement orders granted by overseas courts such as those of Hong Kong and the Cayman Islands may not be recognizable or enforceable in the PRC; and
 - (ii) the Contractual Arrangements provide that the Registered Shareholders undertake to appoint a committee designated by Xikang WFOE as the liquidation committee upon the winding up of the Onshore Holdcos to manage their assets. However, in the event of a mandatory liquidation required by PRC laws or bankruptcy liquidation, these provisions may not be enforceable under PRC Laws.

However, we have been advised by our PRC Legal Advisor that the interpretation and application of current and future PRC laws and regulations are subject to changes from time to time. Accordingly, there can be no assurance that the PRC regulatory authorities will not in the future take a view that is contrary to or otherwise different from the above opinion of our PRC Legal Advisor.

Based on the above analysis and advice from our PRC Legal Advisor, the Directors are of the view that the adoption of the Contractual Arrangements is unlikely to be deemed ineffective or invalid under the applicable PRC laws and regulations. See "Risk Factors – Risks Relating to Our Contractual Arrangements."

DEVELOPMENT IN LEGISLATION ON FOREIGN INVESTMENT IN THE PRC

The Foreign Investment Law

The Foreign Investment Law of the PRC (《中華人民共和國外商投資法》) (the "FIL") was adopted at the Second Session of the Thirteenth National People's Congress of the PRC on March 15, 2019 and came into force on January 1, 2020. The FIL replaced the former foreign investment legal foundation in the PRC consisting of three laws: the Sino-Foreign Equity Joint Venture Enterprise Law, the Sino-Foreign Cooperative Joint Venture Enterprise Law and the Wholly Foreign-Invested Enterprise Law. On December 26, 2019, the State Council released the Implementation Rules to the Foreign Investment Law of the PRC (《中 華人民共和國外商投資法實施條例》) (the "FIL Implementing Regulations"), which took effect on January 1, 2020. For details of the FIL and the FIL Implementing Regulations, see "Regulatory Overview – Regulations Relating to Foreign Investment."

Impact and consequences of the FIL

Conducting operations through contractual arrangements has been adopted by many PRC-based companies, including us, to obtain and maintain necessary licenses and permits in the industries that are currently subject to foreign investment restrictions or prohibitions in the PRC. The FIL, unlike the discussion draft of the proposed Foreign Investment Law of the People's Republic of China (《中華人民共和國外國投資法(草案徵求意見稿)》) published on January 2015 by the MOFCOM, does not explicitly prohibit or restrict a foreign investor to rely on contractual arrangements to control the majority of its business that is subject to foreign investment restrictions or prohibitions in the PRC. Notwithstanding the above, the FIL stipulates that foreign investment includes "investment by foreign investors through such other methods under laws, administrative regulations or provisions prescribed by the State Council." There is the possibility that future laws, administrative regulations or provisions prescribed by the State Council may regard contractual arrangements as a form of foreign investment, at which time it will be uncertain whether our Contractual Arrangements would be deemed in violation of foreign investment laws and regulations and how our Contractual Arrangements would then be handled by relevant PRC authorities. Therefore, there is no guarantee that our Contractual Arrangements, and the business of our Consolidated Affiliated Entities, will not be materially and adversely affected in the future due to changes in PRC Laws. See "Risk Factors - Risks Relating to our Contractual Arrangements - Our current corporate structure and business operations may be affected by the Foreign Investment Law" for further details of risks relating to the FIL. In any event, we will take reasonable steps in good faith to seek compliance with the FIL.

COMPLIANCE WITH THE CONTRACTUAL ARRANGEMENTS

Our Group has adopted the following measures to ensure the effective operation of our Group with the implementation of the Contractual Arrangements and our compliance with the Contractual Arrangements:

- (i) major issues arising from the implementation and compliance with the Contractual Arrangements or any regulatory enquiries from government authorities will be submitted to our Board, if necessary, for review and discussion as and when they arise;
- (ii) our Board will review the overall performance of and compliance with the Contractual Arrangements at least once a year;
- (iii) our Company will disclose the overall performance and compliance with the Contractual Arrangements in our annual reports; and
- (iv) our Company will engage external legal advisors or other professional advisors, if necessary, to assist the Board to review the implementation of the Contractual Arrangements, review the legal compliance of Xikang WFOE and our Consolidated Affiliated Entities to deal with specific issues or matters arising from the Contractual Arrangements.

ACCOUNTING ASPECTS OF THE CONTRACTUAL ARRANGEMENTS

Consolidation of Financial Results of the Consolidated Affiliated Entities

Under the Exclusive Management Consultancy and Business Cooperation Agreement, it was agreed that, in consideration of the services provided by Xikang WFOE, the Onshore Holdcos shall pay services fees to Xikang WFOE. The services fee shall equal to the Onshore Holdcos' consolidated profit before tax excluding the service fees thereunder, after deducting any accumulated losses of the Consolidated Affiliated Entities from the preceding fiscal year, and any costs, expenses, tax and other statutory contribution in relation to the respective fiscal year. Xikang WFOE has the right to periodically receive or inspect the accounts of the Consolidated Affiliated Entities.

In addition, under the Exclusive Option Agreement, Xikang WFOE has absolute contractual control over the distribution of dividends or any other amounts to the Registered Shareholders as Xikang WFOE's prior written consent is required before any distribution can be made. If the Registered Shareholders receive any income, profit distribution or dividend, they shall promptly transfer or pay, as part of the services fees under the Exclusive Management Consultancy and Business Cooperation Agreement, such income, profit distribution or dividend to Xikang WFOE or any other person designated by Xikang WFOE to the extent permitted under applicable PRC laws.

As a result of the Contractual Arrangements among Xikang WFOE, the Onshore Holdcos and the Registered Shareholders, Xikang WFOE is able to effectively control, recognize and receive substantially all the economic benefit of the business and operations of the Consolidated Affiliated Entities. Accordingly, the Consolidated Affiliated Entities are treated as controlled structured entities of our Company and consolidated by our Company. The basis of consolidating the results of the Consolidated Affiliated Entities is disclosed in Note 11 to the Accountant's Report set out in Appendix I.

Upon Listing, transactions between us and our connected persons will constitute our connected transactions or continuing connected transactions under Chapter 14A of the Listing Rules.

OUR CONNECTED PERSONS

We have entered into certain transactions with the following connected persons, which will constitute our continuing connected transactions upon Listing:

Connected Persons	Connected Relationship
Neusoft Holdings	As of the Latest Practicable Date, Neusoft Holdings indirectly held approximately 23.58% interest in our share capital. Immediately following the completion of the Global Offering presuming the Assumptions, Neusoft Holdings will hold approximately 19.83% interest in our share capital, and will therefore be our substantial Shareholder and a connected person pursuant to Chapter 14A of the Listing Rules.
Neusoft Corporation	As of the Latest Practicable Date, Neusoft Corporation indirectly held approximately 28.13% interest in our share capital. Immediately following the completion of the Global Offering presuming the Assumptions, Neusoft Corporation will hold approximately 23.66% interest in our share capital, and will therefore be our substantial Shareholder and a connected person pursuant to Chapter 14A of the Listing Rules.
Rongsheng Insurance	Rongsheng Insurance is a PRC company principally engaged in (among other things) commercial medical insurer, and is controlled by Neusoft Corporation (our substantial shareholder) as to more than 30% of its voting rights at general meetings. Accordingly, Rongsheng Insurance is an associate of Neusoft Corporation and therefore our connected person pursuant to Chapter 14A of the Listing Rules.
PICC P&C	As of the Latest Practicable Date, PICC P&C indirectly held approximately 14.41% interest in our share capital. Immediately following the completion of the Global Offering presuming the Assumptions, PICC P&C will hold approximately 12.12% interest in our share capital, and will therefore be our substantial Shareholder and a connected person pursuant to Chapter 14A of the Listing Rules.

SUMMARY OF OUR CONTINUING CONNECTED TRANSACTIONS

No.	Connected transactions	Applicable Listing Rule(s)	Waiver sought	Proposed annual cap for the year ending December 31, 2023
				(RMB in millions)
Full	y Exempt Continuing Connected Trans	actions		
1.	Provision of services and products by our Group to Neusoft Holdings	14A.76(1)	N/A	N/A
2.	Purchase of products and services by	14A.76(1)	N/A	N/A

A. Continuing Connected Transactions with Neusoft Holdings and its associates

B. Continuing Connected Transactions with Neusoft Corporation and its associates

No.	Connected transactions	Applicable Listing Rule(s)	Waiver sought	Proposed annual cap for the year ending December 31, 2023 (RMB in millions)
				(RMD in millions)
Fully	Exempt Continuing Connected Trans	action		
1.	Chronic disease management services provided by our Group to	14A.76(1)	N/A	N/A
	Rongsheng Insurance			
2.	Lease of property by our Group from Neusoft Corporation	14A.76(1)	N/A	N/A
Parti	ally Exempt Continuing Connected Tr	ansactions		
3.	Health Management Service			
	Framework Agreement			
	Health management service provided by our Group to Neusoft Corporation	14A.76(2)	Announcement requirement under Chapter 14A of the Listing Rules	6
4.	IT Cooperation Framework		-	
	Agreement			
(a)	IT services and products provided by our Group to Neusoft Corporation	14A.76(2)	Announcement requirement under Chapter 14A of the Listing Rules	15
(b)	IT services and products provided by Neusoft Corporation to our Group	14A.76(2)	Announcement requirement under Chapter 14A of the Listing Rules	14

C. Continuing Connected Transaction with PICC P&C

D.

<u>No.</u>	Connected transaction	Applicable Listing Rule(s)	Waiver sought	Proposed annual cap for the year ending December 31, 2023 (RMB in millions)
Fully	y Exempt Continuing Connected Trans	saction		
1.	Health management service provided by our Group to PICC P&C	14A.76(1)	N/A	N/A
Con	tractual Arrangements			
No.	Connected transactions	Applicable Listing Rule(s)	Waiver sought	Proposed annual cap for the year ending December 31, 2023
				(RMB in millions)
1.	Contractual Arrangements	14A.34-36, 14A.49, 14A.52-53, 14A.59, 14A.105	Announcement, circular and independent shareholders' approval, annual cap, term of agreements	N/A

FULLY EXEMPT CONTINUING CONNECTED TRANSACTIONS

Continuing Connected Transactions with Neusoft Holdings and its associates

1. Provision of products and services by our Group to Neusoft Holdings

We will, from time to time, provide various types of products and services to Neusoft Holdings and/or its associates, including, but not limited to, (1) health management services for the benefit of the employees of Neusoft Holdings; and (2) smart healthcare products including (among other things) All-in-One Healthcare Devices and its accessories. The service fees will be determined by the parties at arm's length negotiations with reference to prevailing market rate.

three years

As such provision of services and products by our Group to Neusoft Holdings will be conducted in the ordinary and usual course of business and on normal commercial terms or better, the highest applicable percentage ratio for the service fees payable by Neusoft Holdings to us is expected to be less than 5% on an annual basis and the highest annual cap is less than HK\$3,000,000, such transaction will be fully exempt from all of the reporting, annual review, announcement, circular and independent shareholders' approval requirements under Chapter 14A of the Listing Rules pursuant to Rule 14A.76(1).

2. Purchase of products and services by our Group from Neusoft Holdings

We will, from time to time, purchase various types of products and services from Neusoft Holdings and/or its associates, including, among others, (1) software and IT infrastructure services provided by Neusoft Holdings, including (among other things) software products and infrastructures to support the daily operation of our cloud hospital and healthcare business; and (2) hotel services and conference facilities provided by Neusoft Holdings. The service fees will be determined by the parties at arm's length negotiations with reference to prevailing market rate.

As such purchase of services and products by our Group from Neusoft Holdings will be conducted in the ordinary and usual course of business and on normal commercial terms or better, the highest applicable percentage ratio for the service fees payable by us to Neusoft Holdings is expected to be less than 5% on an annual basis and the highest annual cap is less than HK\$3,000,000, such transaction will be fully exempt from all of the reporting, annual review, announcement, circular and independent shareholders' approval requirements under Chapter 14A of the Listing Rules pursuant to Rule 14A.76(1).

Continuing Connected Transaction with Neusoft Corporation and its associates

3. Chronic disease management services provided by our Group to Rongsheng Insurance

During the Track Record Period, we entered into chronic disease management cooperation with Rongsheng Insurance, an associate of Neusoft Corporation for a period from July 1, 2020 to December 31, 2022. We were engaged by Rongsheng Insurance to (i) set up the procedures and standards relating to identification of patients with chronic diseases, the scope and dosage of chronic disease medication and review of prescriptions on chronic diseases, and (ii) monitor the implementation of such procedures and standards at outpatient departments of target medical institutions and report any issues discovered. We also help Rongsheng Insurance with prescription reviews and cost saving efforts. With respect to identified patients with chronic diseases at the relevant outpatient departments, we offer health management services and provide health information, including establishing health records and signing up family doctors over our platform, and periodically review their status. For details, please refer to "Business – Our Solutions – Health Management Services – Chronic Disease Management Services" in this prospectus. The service fees will be determined by the parties at arm's length negotiations with reference to prevailing market rate.

As chronic disease management services provided by our Group to Rongsheng Insurance will be conducted in the ordinary and usual course of business and on normal commercial terms or better, the highest applicable percentage ratio for the service fee payable by our Group to Rongsheng Insurance is expected to be less than 5% on an annual basis and the highest annual cap is less than HK\$3,000,000, such transaction will be fully exempt from all of the reporting, annual review, announcement, circular and independent shareholders' approval requirements under Chapter 14A of the Listing Rules pursuant to Rule 14A.76(1).

4. Lease of property by our Group from Neusoft Corporation

During the Track Record Period, some of our Subsidiaries and Consolidated Affiliated Entities (the "Lessees"), entered into several lease agreements with Neusoft Corporation, the expiry dates of which ranged between June 30, 2023 to December 31, 2023. The rents were determined by the parties at arm's length negotiations with reference to prevailing market rate.

As the lease agreements between the Lessees and Neusoft Corporation are entered into and have been conducted in the ordinary and usual course of business and on normal commercial terms or better, and the highest applicable percentage ratio for the rents payable by our Group to Neusoft Corporation is expected to be less than 0.1% on an annual basis, such transactions will be fully exempt from all of the reporting, annual review, announcement, circular and independent shareholders' approval requirements under Chapter 14A of the Listing Rules pursuant to Rule 14A.76(1).

Continuing Connected Transaction with PICC P&C and its associates

5. Health management services provided by our Group to PICC P&C

We will, from time to time, provide health management services to PICC P&C for the benefit of their employees. The service fees will be determined by the parties at arm's length negotiations with reference to prevailing market rate.

As provision of health management services to PICC P&C will be conducted in the ordinary and usual course of business and on normal commercial terms or better, the highest applicable percentage ratio for the service fee payable by PICC P&C to us is expected to be less than 5% on an annual basis and the highest annual cap is less than HK\$3,000,000, such transaction will be fully exempt from all of the reporting, annual review, announcement, circular and independent shareholders' approval requirements under Chapter 14A of the Listing Rules pursuant to Rule 14A.76(1).

NON-FULLY EXEMPT CONTINUING CONNECTED TRANSACTIONS

1. Health Management Service Framework Agreement

Principal terms

We entered into a health management service framework agreement with Neusoft Corporation on September 13, 2023 (the "**Health Management Service Framework Agreement**"), pursuant to which we will provide health management services to the employees of Neusoft Corporation and its associates for the benefit of their employees.

The Health Management Service Framework Agreement has an initial term commencing from the Listing Date and ending on December 31, 2023, subject to renewal upon the mutual consent of both parties.

Reasons for and benefit of the transaction

Our Directors consider that the provision of health management services to Neusoft Corporation would benefit our Company for the following reasons:

- since the core business of the Company includes providing medical and healthcare services to individual customers, the provision of check-up and health management services is in line with our ordinary and usual course of business;
- we can further increase our user base through the provision of services to Neusoft Corporation's employees, who may further refer our services to other potential customers; and
- the provision of health management services to Neusoft Corporation will also contribute to the Company's revenue.

Pricing policies

The service fees will be determined by the parties at an arm's length negotiations with reference to (i) number of employees of Neusoft Corporation who are entitled to enjoy such health management services; (ii) specific scope of service included in the relevant health management and check-up plans; and (iii) service fees offered by our Group to independent third party customers at the time of the relevant service, and will be no less favorable to our Group than such fees offered to other Independent Third Parties.

Historical amounts

For the years ended December 31, 2020, 2021 and 2022 and the three months ended March 31, 2023, the aggregate amounts of service fee in connection with health management services paid/payable to our Group by Neusoft Corporation and its associate were approximately RMB4.71 million, RMB4.90 million, RMB5.00 million and RMB0.47 million, respectively.

Annual Cap

In relation to the Health Management Service Framework Agreement, the transaction amount to be paid by Neusoft Corporation and/or its associate to us in respect of the provision of health management services for the year ending December 31, 2023 shall not exceed the proposed annual cap as set out in the table below:

Proposed annual cap for the year ending December 31, 2023

(RMB in millions)

Service fees to be paid by Neusoft Corporation to us

6

Basis of cap

In arriving at the above annual cap, our Directors have considered, among other things, the following factors:

- the historical transaction amounts for the three years ended December 31, 2022 and the three months ended March 31, 2023 between our Company and Neusoft Corporation and/or its associates during the Track Record Period; and
- along with its expansion in scale and business growth, the number of employees of Neusoft Corporation is expected to continue to increase in the year ending December 31, 2023, which will lead to an expected increase in demand for our health management services.

Listing Rules implications

As the highest applicable percentage ratio of the transactions under the Health Management Service Framework Agreement for the year ending December 31, 2023 calculated for the purpose of Chapter 14A of the Listing Rules is expected to exceed 0.1%, but less than 5% on an annual basis, such transactions will, upon Listing, constitute continuing connected transactions of the Company subject to the annual reporting

requirement under Rules 14A.49 and 14A.71 of the Listing Rules and the announcement requirement under Rule 14A.35 of the Listing Rules, but exempt from the independent Shareholders' approval requirement under Rule 14A.36 of the Listing Rules.

2. IT Cooperation Framework Agreement

Principal terms

We entered into an IT product and service cooperation framework agreement with Neusoft Corporation on September 13, 2023 (the "IT Cooperation Framework Agreement"), pursuant to which each of our Group and Neusoft Corporation (together with its associates) have agreed to provide several types of IT products or services to each other. The IT Cooperation Framework Agreement has an initial term commencing from the Listing Date and ending on December 31, 2023, subject to renewal upon the mutual consent of both parties.

Details of the types of IT services or products to be provided, respectively, by the parties under the IT Cooperation Framework Agreement primarily consist of the following:

IT services and products provided by our Group to Neusoft Corporation

Leveraging our expertise in online healthcare, we may, from time to time, be engaged by Neosoft Corporation to provide, for the benefit of its clients, cloud hospital-related software development and technical services for development of customized online healthcare software or operating systems according to the business needs of such client. The relevant products and services generally include healthcarerelated module design, implementation and testing, design of contingency plan, training and security testing, etc.

IT services and products provided by Neusoft Corporation to our Group

Neusoft Corporation may, from time to time, be engaged by us to provide, for the benefit of our clients, hospital software products and/or services for their day-to-day operation. Further, Neusoft Corporation may also, from time to time, provide general IT products and/or maintenance services, including operating system updates and regular preventive maintenance to our Group (as the case may be).

Subject to terms of the IT Cooperation Framework Agreement, each party will enter into specific agreements or place purchase orders with the other to set out specific terms and conditions in respect of the services abovementioned. The consideration payable by our Group or Neusoft Corporations and/or its associates (as the case may be) under the IT Cooperation Framework Agreement will be paid at the time and according to the method agreed in specific agreements and purchase orders.

Reasons for the transaction

We has established a long-term cooperation with Neusoft Corporation and/or its associates, which enabled both our Group and Neusoft Corporation to acquire a comprehensive understanding of each other's business and operational requirements as well as to establish a great foundation for mutual trust. It is expected that, leveraging each other's competitive advantages, Neusoft Corporation could provide quality IT products and/or technology support to our Group's operation and satisfy the needs of our client; while we, on the other hand, could also leverage our expertise in online healthcare business and our technology capabilities and understanding in this regard to provide Neusoft Corporation or its clients with customized technology services.

Pricing policies

For software products and/or services provided by us or Neusoft Corporation (as the case may be) for the benefit of the other party's clients, the fees will be determined by the parties at arm's length negotiations with reference to the total bidding price submitted by us or Neusoft Corporation (as the case may be) to the clients, the prevailing market price and consideration of various factors, including, the number of stages involved in software development and maintenance, the nature and technical features of the software, and the expected timeframe for delivery etc., and will be no less favorable to our Group than the fees offered to or charged by other Independent Third Parties.

With respect to the general IT services provided by Neusoft Corporation to our Group, the fee rates will be determined by the parties at arm's length negotiations with reference to the prevailing market price and consideration of various factors, including, the costs of labor, the costs of maintenance, the nature and technical features of the relevant services provided, etc., and will be no less favorable to our Group than the fees offered to or charged by other Independent Third Parties.

Historical amounts

For the years ended December 31, 2020, 2021 and 2022 and the three months ended March 31, 2023, the aggregate amounts of fees in connection with IT services paid/payable to our Group by Neusoft Corporation and its associates were approximately RMB5.00 million, RMB9.69 million, RMB4.15 million and RMB2.85 million, respectively; while the aggregate amounts of purchase fee in connection with IT services paid/payable to Neusoft Corporation and its associates by our Group were approximately RMB8.92 million, RMB9.20 million, RMB8.58 million and RMB0.19 million, respectively.

Annual Caps

In relation to the IT Cooperation Framework Agreement, the proposed annual caps for the year ending December 31, 2023 are set out in the table below:

	Proposed annual caps for the year ending December 31, 2023	
	(RMB in millions)	
Fees to be paid by Neusoft Corporation to us	15	
Fees to be paid by our Group to Neusoft Corporation	14	

Basis of caps

In arriving at the above annual caps, our Directors have considered, among other things, the following factors:

- the historical transaction amounts for the three years ended December 31, 2022 and the three months ended March 31, 2023 between our Company and Neusoft Corporation and/or its associates during the Track Record Period;
- the expected growth in the operational scale of our Group for the year ending December 31, 2023, which will lead to an increasing need for relevant IT services and/or products; and
- the expected increase of service fee to be charged by our Company or Neusoft Corporation and/or its associates due to the estimated increase of cost of labor for the provision of services.

Listing Rules implications

As the highest applicable percentage ratio of the transactions under the IT Cooperation Framework Agreement for the year ending December 31, 2023 calculated for the purpose of Chapter 14A of the Listing Rules is expected to exceed 0.1%, but less than 5% on an annual basis, such transactions will, upon Listing, constitute continuing connected transactions of the Company subject to the annual reporting requirement under Rules 14A.49 and 14A.71 of the Listing Rules and the announcement requirement under Rule 14A.35 of the Listing Rules, but exempt from the independent Shareholders' approval requirement under Rule 14A.36 of the Listing Rules.

3. Contractual Arrangements

Background

As disclosed in the section headed "Contractual Arrangements" in this prospectus, due to regulatory restrictions on foreign ownership in the PRC, we conduct a substantial portion of our business through our Consolidated Affiliated Entities in the PRC. Both Xikang Medical and Xikang Information are held as to 80% by Ms. Zong Wenhong, our executive Director and chief executive officer and 20% by Ms. Wang Shuli, our vice president and chief financial officer.

See the section headed "Contractual Arrangements" in this prospectus for detailed terms of the Contractual Arrangements.

Listing Rules implications

The transactions contemplated under the Contractual Arrangements constitute continuing connected transactions of our Company under the Listing Rules upon Listing as certain parties to the Contractual Arrangements, namely Ms. Zong Wenhong, is a connected person of the Group. Both Xikang Medical and Xikang Information are owned as to 80% by Ms. Zong Wenhong, and are therefore associates of Ms. Zong Wenhong.

Our Directors (including the independent non-executive Directors) are of the view that the Contractual Arrangements and the transactions contemplated therein are fundamental to our Group's legal structure and business, that such transactions have been and will be entered into in the ordinary and usual course of business of our Group, are on normal commercial terms and are fair and reasonable and in the interests of our Company and our Shareholders as a whole. Accordingly, notwithstanding that the transactions contemplated under the Contractual Arrangements and any new transactions, contracts and agreements or renewal of existing transactions, contracts and agreements to be entered into, among others, by any of our Consolidated Affiliated Entities and any member of our Group ("New Intergroup Agreements" and each of them, a "New Intergroup Agreement") technically constitute continuing connected transactions under Chapter 14A of the Listing Rules, our Directors consider that, given that our Group is placed in a special situation in relation to the connected transactions rules under the Contractual Arrangements, it would be unduly burdensome and impracticable, and would add unnecessary administrative costs to our Company if such transactions are subject to strict compliance with the requirements set out under Chapter 14A of the Listing Rules, including, among others, the annual reporting requirement under Rules 14A.49 and 14A.71 of the Listing Rules, the announcement requirement under Rule 14A.35 of the Listing Rules, the independent Shareholders' approval requirement under Rule 14A.36 of the Listing Rules and the requirement of limiting the term of the Contractual Arrangements to three years or less under Rule 14A.52 of the Listing Rules.

INTERNAL CONTROL PROCEDURES

In order to ensure that the terms under relevant framework agreements for the continuing connected transactions are fair and reasonable, and no less favorable to us than terms available to or from Independent Third Parties, and the connected transactions are carried out under normal commercial terms, we have adopted the following internal control procedures:

- we have adopted and implemented a management system on connected transactions. Under such system, the audit committee under the Board is responsible for the review on compliance with relevant laws, regulations, the Company's policies and the Listing Rules in respect of the continuing connected transactions. In addition, the audit committee under the Board, the Board and various internal departments of the Company (including but not limited to the finance department and legal department) are jointly responsible for evaluating the terms under framework agreements for the continuing connected transactions, in particular, the fairness of the pricing policies and annual caps under each transaction;
- the audit committee under the Board, the Board and various internal departments of the Company also regularly monitor the fulfillment status and the transaction updates under the framework agreements. In addition, the management of the Company also regularly reviews the pricing policies of the framework agreements;
- our independent non-executive Directors and auditors will conduct annual review of the continuing connected transactions under the framework agreements and provide annual confirmation to ensure that, in accordance with the Listing Rules, the transactions are conducted in accordance with the terms of the agreements, on normal commercial terms and in accordance with the pricing policy; and
- when considering the rents, service fees, and other fees provided to us by the above connected persons, the Company will continue to regularly research the prevailing market conditions and practices and make reference to the pricing and terms between the Company and Independent Third Parties for similar transactions, to ensure that the pricing and terms offered by the above connected persons, either from bidding procedures or mutual commercial negotiations (as the case may be), are fair, reasonable and are no less favorable than those offered to Independent Third Parties.

CONFIRMATION BY DIRECTORS

Our Directors (including independent non-executive Directors) are of the view that the non-fully exempt continuing connected transactions set out above have been and will be entered into in the ordinary and usual course of business on normal commercial terms or better which are fair and reasonable and in the interests of our Company and our Shareholders as a whole, and the proposed monetary annual caps in respect of non-fully exempt continuing connected transactions are fair and reasonable and in the interests of our Company and our Shareholders as a whole.

Our Directors (including the independent non-executive Directors) of our Company are of the view that the Contractual Arrangements and the transactions contemplated therein have been entered into and will be entered into during our ordinary and usual course of business on normal commercial terms or better, and are fair and reasonable and in the interests of our Company and the Shareholders as a whole. The Directors are of the view that with respect to the terms of the relevant agreements underlying the Contractual Arrangements, which are of a duration of longer than three years, it is a justifiable and normal business practice for the Contractual Arrangements of this type to be of such duration to ensure that (i) the financial and operational policies of the Consolidated Affiliated Entities can be effectively controlled by Xikang WFOE; (ii) Xikang WFOE can obtain the economic benefits derived from the Consolidated Affiliated Entities, and (iii) any possible leakages of assets and values of the Consolidated Affiliated Entities can be prevented, on an uninterrupted basis.

CONFIRMATION BY THE SOLE SPONSOR

The Sole Sponsor is of the view that the continuing connected transactions set out above have been and will continue to be carried out in the ordinary and usual course of business of the Company on normal commercial terms or better that are fair and reasonable and in the interests of the Company and our Shareholders as a whole, and that the proposed annual caps of the continuing connected transactions are fair and reasonable and in the interests of the Company and our Shareholders as a whole. With respect to the term of the relevant agreements underlying the Contractual Arrangements which are of a duration longer than three years, the Sole Sponsor is of the view that it is a justifiable and normal business practice to ensure that (i) the financial and operation of the Consolidated Affiliated Entities can be effectively controlled by Xikang WFOE; (ii) Xikang WFOE can obtain the economic benefits derived from the Consolidated Affiliated Entities, and (iii) any possible leakages of assets and values of the Consolidated Affiliated Entities can be prevented, or on an uninterrupted basis.

WAIVER GRANTED BY THE STOCK EXCHANGE

Non-fully exempt connected transactions (excluding the Contractual Arrangements)

In respect of the non-fully exempt continuing connected transactions as described above under "Health Management Service Framework Agreement" and "IT Cooperation Framework Agreement", the highest applicable percentage ratio calculated for the purpose of Chapter 14A of the Listing Rules for the year ending December 31, 2023 is expected to be more than 0.1% but less than 5% on an annual basis. Accordingly, the above non-fully exempt continuing connected transactions are subject to the annual reporting requirement under Rules 14A.49 and 14A.71 of the Listing Rules and the announcement requirement under Rule 14A.35 of the Listing Rules, but exempt from the independent Shareholders' approval requirement under Rule 14A.36 of the Listing Rules.

As the above non-fully exempt continuing connected transactions are expected to be carried out on a recurring basis, our Directors consider that strict compliance with the aforesaid announcement and independent Shareholders' approval requirements will be impractical, and such requirements will lead to unnecessary administrative costs and create an onerous burden on us. Accordingly, we have applied to the Stock Exchange for, and the Stock Exchange has granted us, pursuant to Rule 14A.105 of the Listing Rules, waivers from strict compliance with the announcement requirement under Rule 14A.35 of the Listing Rules in respect of the transactions under Health Management Service Framework Agreement and IT Cooperation Framework Agreement, provided that the total amount of transactions ending December 31, 2023 will not exceed the proposed annual caps as set out in this section. The independent non-executive Directors and auditors of the Company will review whether the transactions under the above continuing connected transactions have been entered into pursuant to the principal terms and pricing policies under the relevant framework agreements as disclosed in this section. The confirmation from our independent non-executive Directors and our auditors will be disclosed annually according to the requirements of the Listing Rules.

Contractual Arrangements

In respect of the Contractual Arrangements, we have applied to the Stock Exchange for, and the Stock Exchange has granted, a waiver from strict compliance with (i) the announcement and independent Shareholders' approval requirements under Chapter 14A of the Listing Rules in respect of the transactions contemplated under the Contractual Arrangements pursuant to Rule 14A.105 of the Listing Rules, (ii) the requirement of setting an annual cap for the transactions under the Contractual Arrangements under Rule 14A.53 of the Listing Rules, and (iii) the requirement of limiting the term of the Contractual Arrangements to three years or less under Rule 14A.52 of the Listing Rules, for so long as our Shares are listed on the Stock Exchange, subject, however, to the following conditions:

(a) No change without independent non-executive Directors' approval

No change to the Contractual Arrangements (including with respect to any fees payable to Xikang WFOE) will be made without the approval of our independent non-executive Directors.

(b) No change without independent Shareholders' approval

Save as described in paragraph (d) below, no change to the agreements governing the Contractual Arrangements will be made without our independent Shareholders' approval. Once independent Shareholders' approval of any change has been obtained, no further announcement or approval of our independent Shareholders will be required under Chapter 14A of the Listing Rules unless and until further changes are proposed. The periodic reporting requirement regarding the Contractual Arrangements in the annual reports of our Company (as set out in paragraph (e) below) will, however, continue to be applicable.

(c) Economic benefits and flexibility

The Contractual Arrangements shall continue to enable our Group to receive the economic benefits derived by our Consolidated Affiliated Entities through (i) our Group's option (if and when so allowed under the applicable PRC laws) to acquire all or part of the entire equity interests and assets for nil consideration or the minimum amount of consideration as permitted by applicable PRC laws, (ii) the business structure under which the profit generated by our Consolidated Affiliated Entities is substantially retained by our Group, such that no annual cap shall be set on the amount of service fees payable to Xikang WFOE by our Consolidated Affiliated Entities under the Exclusive Management Consultancy and Business Cooperation Agreement (as defined in "Contractual Arrangements"), and (iii) our Group's right to control the management and operation of, as well as, in substance, the controlling voting rights of our Consolidated Affiliated Entities.

(d) Renewal and reproduction

On the basis that the Contractual Arrangements provide an acceptable framework for the relationship between our Company and its subsidiaries in which our Company has direct shareholding, on the one hand, and our Consolidated Affiliated Entities, on the other hand, that framework may be renewed and/or reproduced (i) upon the expiry of the existing arrangements or (ii) in relation to any existing or new wholly foreign owned enterprise or operating company (including branch company), engaging in the same business as that of our Group which our Group might wish to establish when justified by business expediency, without obtaining the approval of the Shareholders, on substantially the same terms and conditions as the existing Contractual Arrangements. The directors, chief executives or substantial shareholders of any existing or new wholly foreign-owned enterprise or operating company (including branch company) engaging in the same business as that of our Group which our Group may establish will, upon renewal and/or reproduction of the Contractual Arrangements, be treated as connected persons of our Company and transactions between these connected persons and our Company other than those under similar contractual arrangements shall comply with Chapter 14A of the Listing Rules. This condition is subject to relevant PRC laws, regulations and approvals.

All renewed or reproduced framework will be on substantially the same terms and conditions as the existing Contractual Arrangements.

(e) Ongoing reporting and approvals

We will disclose details relating to the Contractual Arrangements on an on-going basis as follows:

 (a) the Contractual Arrangements in place during each financial period will be disclosed in our Company's annual report and accounts in accordance with the relevant provisions of the Listing Rules;

CONNECTED TRANSACTIONS

- (b) our independent non-executive Directors will review the Contractual Arrangements annually and confirm in our Company's annual report and accounts for the relevant year that (i) the transactions carried out during such year have been entered into in accordance with the relevant provisions of the Contractual Arrangements; (ii) no dividends or other distributions have been made by our Consolidated Affiliated Entities to the holders of its equity interests which are not otherwise subsequently assigned or transferred to our Group; and (iii) any new contracts entered into, renewed or reproduced between our Group and our Consolidated Affiliated Entities during the relevant financial period above are fair and reasonable, or advantageous to our Shareholders, as far as our Group is concerned and in the interests of our Shareholders as a whole;
- (c) our Company's auditors will carry out review procedures annually on the transactions carried out pursuant to the Contractual Arrangements and will provide a letter to our Directors with a copy to the Stock Exchange confirming that the transactions have received the approval of our Directors, have been entered into in accordance with the relevant Contractual Arrangements and that no dividends or other distributions have been made by our Consolidated Affiliated Entities to the holders of its equity interests which are not otherwise subsequently assigned or transferred to our Group;
- (d) for the purpose of Chapter 14A of the Listing Rules, and in particular the definition of "connected person", our Consolidated Affiliated Entities will be treated as our Company's subsidiaries, but at the same time, the directors, chief executives or substantial shareholders of the Consolidated Affiliated Entities and its associates will be treated as connected persons of our Company (excluding for this purpose, the Consolidated Affiliated Entities), and transactions between these connected persons and our Group (including for this purpose, the Consolidated Affiliated Entities), other than those under the Contractual Arrangements, will be subject to requirements under Chapter 14A of the Listing Rules;
- (e) our Consolidated Affiliated Entities will undertake that, for as long as the Shares are listed on the Stock Exchange, the Consolidated Affiliated Entities will provide our Group's management and our Company's auditors full access to its relevant records for the purpose of our Company's auditor's review of the connected transactions;
- (f) in addition, we have applied to the Stock Exchange, and the Stock Exchange has granted, a waiver pursuant to Rule 14A.105 of the Listing Rules from strict compliance with (i) the announcement, circular and independent shareholders' approval requirements under Chapter 14A of the Listing Rules in respect of the transactions contemplated in any New Intergroup Agreements (as defined above); (ii) the requirement of setting an annual cap for the fees payable by/to any member of our Group to/from our Consolidated Affiliated Entities in any New Intergroup Agreements; and (iii) the requirement to limit the term of any New Intergroup Agreement to three years or less, for so long as Shares are listed on the Stock

CONNECTED TRANSACTIONS

Exchange. The waiver is subject to the condition that the Contractual Arrangements subsist and that the Consolidated Affiliated Entities will continue to be treated as our Company's subsidiaries, but the directors, chief executives or substantial shareholders of our Consolidated Affiliated Entities and their associates will be treated as our Company's connected persons (excluding for this purpose, our Consolidated Affiliated Entities), and transactions between these connected persons and our Group (including for this purpose, the Consolidated Affiliated Entities), other than those under the Contractual Arrangements, will be subject to requirements under Chapter 14A of the Listing Rules. We will comply with applicable requirements under the Listing Rules and will immediately inform the Stock Exchange if there are any changes to these continuing connected transactions.

DIRECTORS

Upon Listing, our Board will consist of nine Directors, including one executive Director, five non-executive Directors and three independent non-executive Directors. The following table provides certain information about our Directors:

<u>Name</u> Chairman and	_ <u>Age</u> non-exe	Position ecutive Director	Date of joining our Group	Date of appointment as a Director	Roles and responsibilities	Relationship with other Directors and senior <u>management</u>
Dr. LIU Jiren (劉積仁)	67	Chairman of the Board, non-executive Director, chairman of the Nomination Committee and the Strategy Committee, and member of the Remuneration Committee	July 15, 2011	July 15, 2011	Responsible for overall strategic planning, overall management and business direction of the Group	None
Executive Dire	ector					
Ms. ZONG Wenhong (宗文紅)	55	Executive Director, chief executive officer and member of the Strategy Committee	August 3, 2015	December 27, 2019	Responsible for operational management and business based on overall strategy and development of our Group	None

Name	Age	Position	Date of joining our Group	Date of appointment as a Director	Roles and responsibilities	Relationship with other Directors and senior management
Non-executive I	Director	rs (aside from our Cha	irman)			
Ms. LU Zhaoxia (盧朝霞)	65	Non-executive Director	July 15, 2011	July 15, 2011	Responsible for participating in the formulation of business plans, strategies and major decisions through the Board	None
Dr. WANG Nan (王楠)	47	Non-executive Director	November 18, 2015	November 18, 2015	Responsible for participating in the formulation of business plans, strategies and major decisions through the Board	None
Mr. PU Chengchuan (蒲成川)	36	Non-executive Director	December 30, 2022	December 30, 2022	Responsible for participating in the formulation of business plans, strategies and major decisions through the Board	None
Dr. CHEN Lianyong (陳連勇)	60	Non-executive Director, and member of the Audit Committee and the Strategy Committee	December 27, 2019	December 27, 2019	Responsible for participating in the formulation of business plans, strategies and major decisions through the Board	None

Name	Age	Position	Date of joining our Group	Date of appointment as a Director	Roles and responsibilities	Relationship with other Directors and senior management
Independent no	n-execu	utive Directors				
Ms. CHEN Yan (陳艶)	62	Independent non-executive Director and chairman of the Audit Committee and the Remuneration Committee	September 11, 2023	September 11, 2023	Responsible for offering independent advice to the Board on the operations and management of our Group	None
Dr. FANG Weiyi (方唯一)	67	Independent non-executive Director and member of the Remuneration Committee, Nomination Committee and the Strategy Committee	September 11, 2023	September 11, 2023	Responsible for offering independent advice to the Board on the operations and management of our Group	None
Dr. YIN Guisheng (印桂生)	58	Independent non-executive Director and member of the Audit Committee, the Nomination Committee and the Strategy Committee	September 11, 2023	September 11, 2023	Responsible for offering independent advice to the Board on the operations and management of our Group	None

Chairman and non-executive Director

Dr. LIU Jiren (劉積仁), aged 67, has been the chairman of the Board and a non-executive Director of our Company since July 15, 2011. He is a core founding member of our Group.

Dr. Liu is one of the founders of Neusoft Corporation. He served as a director and the general manager of Shenyang Neusoft Software Co., Ltd. (瀋陽東軟軟件股份有限公司) ("Neusoft Software") (formerly known as Shenyang Neu-Alpine Software Co., Ltd (瀋陽東大 阿爾派軟件股份有限公司), the predecessor of Neusoft Corporation), from June 1991 to August 1999, the chairman of the board of Neusoft Software from August 1999 to June 2008, and the chairman of the board and president of the former Neusoft Corporation from May 2003 to June 2008. He has acted as the chairman of the board of Neusoft Corporation since June 2008, and the chief executive officer of Neusoft Corporation from June 2008 to April 2021. Dr. Liu has concurrently served as the chairman of the board of Neusoft Holdings since November 2011. Since August 2018, he has served as a non-executive director and the chairman of the board of Neusoft Education Technology Co., Limited (東軟教育科技有限公司), a company listed on the Hong Kong Stock Exchange (stock code: 9616.HK) mainly engaged in providing private IT higher education services. In addition, Dr. Liu served as a lecturer at Northeastern University (東北大學) (formerly known as Northeastern University of Technology (東北工學 院)) from May 1987 to June 1988, and the vice president of Northeastern University from March 1995 to August 2014.

Dr. Liu received his bachelor's, master's and doctoral degrees in computer science from Northeastern University in the PRC in April 1980, December 1982 and November 1987, respectively. He has been a professor of Northeastern University since June 1988.

Executive Director

Ms. ZONG Wenhong (宗文紅), aged 55, has been the chief executive officer of our Company since December 15, 2015 and the executive Director since December 27, 2019 (previously the vice president and chief medical officer) of our Company. Ms. Zong also holds directorship and senior management position in a number of our Group members, including: (i) the director and the general manager of Xikang Medical, (ii) the director and the general manager of Xikang Medical Management, (iv) the director and the general manager of Xikang, (vi) the director and the general manager of Shanghai Xikang, (vii) the director and the general manager of Ningbo Xikang, and (viii) the director and the general manager of Xikang WFOE. Ms. Zong currently does not hold any executive position in Neusoft Corporation or Neusoft Holdings.

Prior to joining our Group, Ms. Zong worked consecutively as (i) the deputy director of Shanghai Jing'an Community Health Service Management Center (上海市靜安區社區衛生服務管理中心) (formerly known as Shanghai Zhabei Community Health Service Management Center (上海市閘北區社區衛生服務管理中心)) from August 2007 to January 2010 and (ii) the standing deputy director of Shanghai Jing'an Health Technology and Information Center (上海市閘北區衛生和技與信息中心)) from February 2010 to July 2015. She has served as the vice chairman of the Health Records and Regional Health Informatization Professional Committee (健康檔案與區域衛生信息和專業委員會) of the Chinese Medical Information and Big Data Association (中國衛生信息與健康醫療大數據學會) since May 2019.

Ms. Zong obtained her bachelor's degree in clinical medicine in July 2002 from Shanghai Jiao Tong University School of Medicine (上海交通大學醫學院) (formerly known as Shanghai No.2 Medicine University (上海第二醫科大學)) in the PRC, and her master's degree in software engineering from Dalian University of Technology (大連理工大學) in the PRC in January 2009. Ms. Zong received her intermediate qualifications (中級資格) in obstetrics and gynecology, internal medicine and general medicine from National Health Commission of the People's Republic of China (中華人民共和國國家衛生健康委員會) in October 2002, June 2004 and June 2005, respectively. She was granted the title of Chief Physician (主任醫師) in general medicine from Shanghai Municipal Human Resources and Social Security Bureau (上海市人力資源和社會保障局) in November 2013.

Non-executive Directors

Ms. LU Zhaoxia (盧朝霞), aged 65, has been a non-executive Director of our Company since July 15, 2011.

Ms. Lu served as a senior vice president from October 1995 to March 2019 of Neusoft Corporation and the chief operating officer from May 2008 to August 2009. She also served as an executive director of our joint venture company, Lanxi Healthcare Group (藍熙健康管理集 團有限公司) from September 2014 to May 2018 and concurrently held various management positions in several subsidiaries of Lanxi Healthcare Group. Ms. Lu currently is (i) the president of 5G Intelligent Collaborative Innovation Research Institute (東軟集團5G智慧醫院 協同創新研究院) and (ii) the chairman of the board and the chief executive officer of Neusoft Hifly Medical Technology Co., Ltd. (東軟漢楓醫療科技有限公司) since March 2019.

Ms. Lu obtained her bachelor's and master's degree in computer science in July 1982 and in March 1986, respectively, from Northeastern University in the PRC. She received her title of professor at Northeastern University in September 1996.

Dr. WANG Nan (王楠), aged 47, has been a non-executive Director of our Company since November 18, 2015.

Dr. Wang has been working for Neusoft Corporation since August 1995. From August 1995 to May 2011, she served in Neusoft Corporation, in a consecutive order, as (i) the head of Java application department of the software center (軟件中心Java應用部), (ii) the deputy manager and the head of mobile Internet affair department (移動互聯網事業部) of Neusoft Middleware Technology Branch (東軟中間件技術分公司), (iii) the deputy director of Neusoft Automotive Advanced Technology Research Center (東軟汽車電子先行技術研究中心), (iv) the vice president and the director of strategic alliance and overseas business promotion department (戰略聯盟與海外業務推進事業部). She is currently (i) the senior vice president since May 2011, (ii) the secretary to the board since December 2011, and (iii) the chief investment officer since April 2021 in Neusoft Corporation. Aside from being a key member of Neusoft Corporation, Dr. Wang has also served as a non-executive director of Hospital Corporation of China Limited (弘和仁愛醫療集團有限公司), a company listed on the Hong Kong Stock Exchange (stock code: 3869.HK) since May 2017.

Dr. Wang obtained her bachelor's, master's and doctoral degrees in computer science from Northeastern University in the PRC in June 1994, in March 1997 and in July 2009, respectively. She received her title of intermediate computer engineer (中級計算機工程師) from Liaoning Provincial Department of Human Resources and Social Security (遼寧省人力資源和社會保障廳) on June 30, 2006. Dr. Wang became a member of Review Committee of Shanghai Stock Exchange in July 2019.

Mr. PU Chengchuan (蒲成川), aged 36, has been a non-executive Director of our Company since December 2022.

Mr. Pu has worked for Hony Capital since May 2018 with his current position being an investment director of private equity investment department, focusing on the investment in medical and healthcare-related fields. Mr. Pu also serves as an executive director of Hospital Corporation of China Limited, a company listed on the Hong Kong Stock Exchange (stock code: 3869.HK) since June 2021.

Mr. Pu obtained his bachelor's degree in science (physics) in July 2008 from Tsinghua University in the PRC, and his master's degree in finance in June 2012 from Peking University in the PRC.

Dr. CHEN Lianyong (陳連勇), aged 60, has been a non-executive Director of our Company since December 27, 2019.

Dr. Chen started and worked as a scientist in drug development of Schering Plough Research Institute from January 1993 to July 1997. He has been engaged in the consulting and investment activities in the field of biotech ever since. Dr. Chen is currently the founding managing partner and the chief executive officer of 6 Dimensions Capital, L.P. since August 2017. He has been an executive director and the general manager of Frontline BioVentures (Shanghai) Limited (崇凱創業投資諮詢(上海)有限公司) since September 2013. He holds directorships in a number of listed companies, including: (i) a director of Shanghai Hile Bio-Technology Co., Ltd. (上海海利生物技術股份有限公司) (stock code: 603718.SH) since December 2014, (ii) a director of Hua Medicine (華領醫藥) (stock code: 2552.HK) since January 2015, (iii) the chairman of the board and an executive director of Ocumension Therapeutics (歐康維視生物) (stock code: 1477.HK) since May 2018, (iv) a director of CStone Pharmaceuticals (基石藥業) (stock code: 2616.HK) since August 2018, and (v) a director of 111, Inc. (NASDAQ: YI) since May 2019.

Dr. Chen obtained his bachelor's degree in chemistry from Peking University (北京大學) in PRC in July 1984. He received his doctoral degree in chemical sciences from the University of Louvain in Belgium in June 1991 and was a postdoctoral researcher in bioorganic chemistry at Massachusetts Institute of Technology in the United States from August 1991 to December 1992.

Independent non-executive Directors

Ms. CHEN Yan (陳艷), aged 62, has been an independent non-executive Director of our Company since engaged by the Company.

With expertise in accounting and financial management, Ms. Chen has been a lecturer from May 1990 to July 1997, an associate professor from July 1997 to July 2005, a professor since July 2005, and a doctoral supervisor since July 2010 at Dongbei University of Finance and Economics (東北財經大學). From May 2018 till now, Ms. Chen has served as a director of Liaoning SC Technology Co., Ltd. (遼寧思凱科技股份有限公司). She has concurrently served as an independent non-executive director of Wanda Hotel Development Co., Ltd. (萬達 酒店發展有限公司), a company listed on the Hong Kong Stock Exchange (stock code: 169.HK) since March 2019. From May 2019 to September 2020, she served as an independent non-executive director of Zhangzidao Group Co., Ltd. (獐子島集團股份有限公司), a company listed on the Shenzhen Stock Exchange (stock code: 002069.SZ).

Ms. Chen obtained her bachelor's and master's degrees in economics in July 1984 and July 1998, respectively, and her doctoral degree in financial management major in June 2006, from Dongbei University of Finance and Economics (formerly known as Liaoning Institute of Finance and Economics (遼寧財經學院)) in the PRC. Ms. Chen is a former member of the American Accounting Association, a former member of the Association of Certified Fraud Examiners, and a senior member of The Chinese Institute of Certified Public Accountants.

Dr. FANG Weiyi (方唯一), aged 67, has been an independent non-executive Director of our Company since engaged by the Company.

Prior to joining our Group, Dr. Fang worked at The First Affiliated Hospital of Dalian Medical University (大連醫科大學附屬第一醫院), the chief physician (主任醫師) and head of department of cardiology (心內科主任) from June 1995 to November 2003. During his service at The First Affiliated Hospital of Dalian Medical University, Dr. Fang concurrently served as a professor and doctoral supervisor (博士生導師), and as the head of Institute of Cardiovascular Diseases (大連醫科大學附屬第一醫院心血管病研究所), from August 1999 to November 2003. He then served as the head of department of cardiology, the chief physician, a professor, a doctoral supervisor and the head of teaching and research section of internal medicine department (內科教研室主任) from November 2003 to June 2017, and subsequently as the honorary head of department of cardiology from July 2017 to December 2018 at Shanghai Chest Hospital of Shanghai Jiaotong University (上海交通大學附屬胸科醫院). Dr. Fang has served as the chief hospital administrator of Hefei High-Tech Cardiovascular Hospital (合肥高新心血管病醫院) since December 2017 and as the honorary head of department of cardiology of Huadong Hospital Affiliated to Fudan University (復旦大學附屬華東醫院) since January 2019.

Dr. Fang obtained his doctoral degree in clinical cardiovascular medicine from Tongji Medical College of Huazhong University of Science and Technology (華中科技大學同濟醫學 院) (the successor of Tongji Medical University (同濟醫科大學)) in the PRC in June 1990. He received his titles of chief physician in June 1995 and professor in August 1999 from Liaoning Provincial Department of Human Resources and Social Security (遼寧省人力資源和社會保障 廳).

Dr. YIN Guisheng (印桂生), aged 58, has been an independent non-executive Director of our Company since engaged by the Company.

Prior to joining our Group, Dr. Yin has been teaching at College of Computer Science and Technology of Harbin Engineering University (哈爾濱工程大學計算機科學與技術學院) as, in a consecutive order, (i) a lecturer from April 1989 to September 1998, (ii) an associate professor from October 1998 to July 2000, and (iii) a professor since September 2003.

Dr. Yin obtained his bachelor's degree in computer application and technology in July 1986, his master's degree in computer application in April 1989, and his doctoral degree in control theory and control engineering in April 2000 from Harbin Engineering University (哈爾濱工程大學).

Save as disclosed above in this section, none of our Directors held any directorship in public companies, the securities of which are listed on any securities market in Hong Kong or overseas in the last three years immediately preceding the date of this prospectus. Save as disclosed herein, to the best knowledge, information and belief of the Directors having made all reasonable inquiries, there are no other matters with respect to the appointment of the Directors that need to be brought to the attention of our Shareholders and there is no information relating to our Directors that is required to be disclosed pursuant to Rule 13.51(2)(a) to (v) of the Listing Rules.

SENIOR MANAGEMENT

Our senior management is responsible for the day-to-day management of our business. The following table provides information about members of our senior management:

Name	Age	Position	Date of joining our Group	Date of appointment as a senior management	Roles and responsibilities	Relationship with other Directors and senior management
Ms. ZONG Wenhong (宗文紅)	55	Executive Director, chief executive officer and member of the Strategy Committee	August 3, 2015	December 15, 2015	Responsible for operational management and business based on overall strategy and development of our Group	None
Ms. WANG Shuli (王淑力)	50	Vice president and chief financial officer	March 9, 2017	March 14, 2017	Responsible for overall financial planning and management, corporate governance, information disclosure and investor relations management of our Group	None
Mr. YANG Yuanwei (楊元蔚)	47	Vice president	July 3, 2017	July 13, 2017	Responsible for business expansion of our Group	None
Mr. SHAO Shuli (邵樹力)	47	Vice president	February 18, 2021	February 22, 2021	Responsible for operation management of the cloud hospital of our Group	None

Ms. ZONG Wenhong (宗文紅) is an executive Director and the chief executive officer of our Company. See "- Directors" in this section for her biographical details.

Ms. WANG Shuli (王淑力), aged 50, has been the vice president and the chief financial officer of our Company since March 14, 2017.

Ms. Wang worked for Neusoft Corporation from May 1997 to February 2012, including, as the manager of financial center (財務中心), the director of investment management and auditing department (投資管理審計部), the chief accountant, the chief financial officer of Philips and Neusoft Medical Systems Co., Ltd. (東軟飛利浦醫療設備系統有限責任公司), and the director of business development department (企業發展部). From March 2012 to May 2013, Ms. Wang served as the vice president and the chief financial officer of our Group. Subsequently she served as a non-executive director and the chief financial officer from June 2013 to October 2016, and a vice president from June 2013 to February 2017 of Shenyang Machine Tool Co., Ltd. (瀋陽機床股份有限公司), a listed company on Shenzhen Stock Exchange (stock code: 000410.SZ).

Ms. Wang obtained her bachelor's degree in industrial accounting in July 1993 and her master's degree in management engineering in March 1996 from Northeastern University in the PRC. She received her title of Chief Accountant (高級會計師) from Liaoning Provincial Department of Human Resources and Social Security (遼寧省人力資源和社會保障廳) in December 2006. She is also a member of the Chinese Institute of Certified Public Accountants (中國註冊會計師協會) since 1995.

Mr. YANG Yuanwei (楊元蔚), aged 47, has been the vice president of our Company since July 13, 2017. He is also (i) a director of Chongqing Jinxi and (ii) the general manager of Xikang Smart Wearable Equipment.

Mr. Yang served as the vice president of San Meditech Technologies (Huzhou) Co., Ltd. (聖美迪諾醫療科技(湖州)有限公司) from May 2012 to December 2015. From January 2016 to June 2017, he subsequently served as the executive vice president of Zhejiang Helowin Medical Technology Co., Ltd. (浙江好絡維醫療技術有限公司).

Mr. Yang obtained his bachelor's degree in economics from Chongqing Technology and Business University (重慶工商大學) (formerly known as Yuzhou University (渝州大學)) in the PRC in July 1999. He then received his master's degree in business administration from Cheung Kong Graduate School of Business (長江商學院) in the PRC in October 2012.

Mr. SHAO Shuli (邵樹力), aged 47, has been the vice president of our Company since February 22, 2021.

Prior to joining our Group, Mr. Shao served as the chief advisor of government affairs department of Neusoft Corporation and the dean of the Neusoft Institute of Smart Governance (東軟智慧政務研究院) from April 2000 to February 2021. During his service, Mr. Shao acted as a consultant, software architecture designer and project manager and advised on various large-scale projects about informatization sponsored by the State Council and its ministries, commissions and bureaus.

Mr. Shao obtained his bachelor's degree in machine manufacturing technology and equipment in July 1997 and his master's degree in machine design and theory in March 2000 from Northeastern University in the PRC. He received his title of senior information system project manager (高級信息系統項目管理師) from Liaoning Provincial Department of Human Resources and Social Security (遼寧省人力資源和社會保障廳) in May 2013.

Save as disclosed above in this section, none of our senior management held any directorship in public companies, the securities of which are listed on any securities market in Hong Kong or overseas in the last three years immediately preceding the date of this prospectus.

JOINT COMPANY SECRETARIES

Ms. WANG Shuli (王淑力), was appointed as a joint company secretary of our Company on October 5, 2021. See "– Senior Management" in this section for her biographical details.

Mr. WONG Wai Chiu (黃偉超), was appointed as a joint company secretary of our Company on May 27, 2021.

Mr. Wong is the associate director of SWCS Corporate Services Group (Hong Kong) Limited. He has extensive experience in compliance and listed companies secretarial work.

Mr. Wong obtained his bachelor's degree in social science (Honours) from the University of Hong Kong, his Post-Graduate diploma in Hong Kong and the United Kingdom law from the Manchester Metropolitan University in the United Kingdom, his master's degree in corporate governance from the Hong Kong Polytechnic University, his master's degree in arbitration and dispute resolution from City University of Hong Kong and his master's degree in applied science from the University of Technology Sydney in Australia. Mr. Wong is a fellow of The Hong Kong Chartered Governance Institute, a fellow of the Chartered Governance Institute, a member of CPA Australia, a member of the Hong Kong Trustees' Association and a Certified Trust Practitioner.

REMUNERATION OF THE DIRECTORS AND SENIOR MANAGEMENT

The aggregate amount of fees, salaries, allowances, retirement benefits scheme contributions and other benefits we paid to our Directors (without consideration of the employee incentive schemes) in respect of the financial years ended December 31, 2020, 2021 and 2022 and the three months ended March 31, 2023 was RMB2.6 million, RMB2.9 million, RMB2.5 million and RMB0.3 million, respectively. Further information on the remuneration of each Director during the Track Record Period is set out in Appendix I to this prospectus.

In the financial years ended December 31, 2020, 2021 and 2022 and the three months ended March 31, 2023, the total remuneration (including fees, salaries, allowances, retirement benefit scheme contributions and other benefits without taking into consideration of the employee incentive schemes) we paid to the five highest paid individuals amounted to RMB7.2 million, RMB9.9 million, RMB7.6 million and RMB1.2 million, respectively.

Under the arrangement currently in force, we estimate the total remuneration (before tax) payable to Directors for the year ending December 31, 2023 will be RMB3.0 million.

During the Track Record Period, no remuneration was paid to our Directors or the five highest paid individuals as an inducement to join, or upon joining, our Group. During the Track Record Period, no compensation was paid to, or received by, our Directors, former Directors or the five highest paid individuals for the loss of office as director of any member of our Group or of any other office in connection with the management of the affairs of any member of our Group. None of our Directors waived any emoluments during the Track Record Period.

Save as disclosed above, no other payments have been paid or are payable in respect of the Track Record Period to our Directors by our Group.

For the details of the service contracts and appointment letters that we have entered into with our Directors, see the section headed "Statutory and General Information – C. Further Information about our Directors – 1. Directors' service contracts" in Appendix IV to this prospectus.

CORPORATE GOVERNANCE

Board Committees

Audit Committee

We have established an audit committee in compliance with Rule 3.21 of the Listing Rules and the Corporate Governance Code set out in Appendix 14 to the Listing Rules. The primary duties of the audit committee are to review and supervise the financial reporting process and internal controls system of the Group, review the financial information of the Group and consider issues relating to the external auditors and their appointment. Our audit committee comprises one non-executive Director, namely Dr. Chen Lianyong, and two

independent non-executive Directors, namely Ms. Chen Yan and Dr. Yin Guisheng. Ms. Chen Yan, being the chairman of the committee, has appropriate accounting and related financial management expertise as required under Rules 3.10(2) and 3.21 of the Listing Rules.

Remuneration Committee

We have established a remuneration committee in compliance with Rule 3.25 of the Listing Rules and the Corporate Governance Code set out in Appendix 14 to the Listing Rules. The primary duties of the remuneration committee are to make recommendations to the Board on our Group's policy and structure for all remuneration of director and senior management and on the establishment of a formal and transparent procedure for development remuneration policy. Our remuneration committee comprises one non-executive Director, namely Dr. Liu, and two independent non-executive Directors, namely Ms. Chen Yan and Dr. Fang Weiyi, with Ms. Chen Yan being the chairman of the committee.

Nomination Committee

We have established a nomination committee in compliance with the Corporate Governance Code set out in Appendix 14 to the Listing Rules, the primary duties of which are to review the structure, size and composition of the Board, assess the independence of the independent non-executive directors, and make recommendations to the Board on the appointment or reappointment of directors and succession planning for directors. Our nomination committee comprises one non-executive Director, namely Dr. Liu Jiren, and two independent non-executive Directors, namely Dr. Fang Weiyi and Dr. Yin Guisheng. Dr. Liu Jiren has been duly appointed as the chairman of the committee.

Strategy Committee

We have established a strategy committee in compliance with the Corporate Governance Code set out in Appendix 14 to the Listing Rules. The primary duties of such committee are to review and make suggestions for the development strategies and plans, major investments, financing and capital injection, and the major business reorganization, acquisition, merger and asset transfer of our Company. Our strategy committee comprises five Directors, namely Dr. Liu Jiren, Ms. Zong Wenhong, Dr. Chen Lianyong, Dr. Fang Weiyi and Dr. Yin Guisheng with Dr. Liu Jiren being the chairman of the committee.

Share Option Schemes

In order to incentivize our Directors, senior management and other participants for their contribution to our Group and to attract and retain suitable personnel to our Group, we adopted the Share Option Schemes. For further details, see the section headed "Appendix IV – Statutory and General Information – D. Share Option Schemes" in this prospectus.

Board Diversity Policy

Our Company has adopted a board diversity policy which sets out the approach to achieve diversity of the Board. Our Company recognizes and embraces the benefits of having a diverse Board and sees increasing diversity at the Board level, including gender diversity, as an essential element in maintaining the Company's competitive advantage and enhancing its ability to attract, retain and motivate employees from the widest possible pool of available talent. We currently have five male and four female Directors. Pursuant to the board diversity policy, in reviewing and assessing suitable candidates to serve as a director of the Company, the nomination committee will consider a number of aspects, including but not limited to gender, age, cultural and educational background, professional qualifications, skills, knowledge, and industry and regional experience. Pursuant to the board diversity policy, the nomination committee will discuss periodically and when necessary, agree on the measurable objectives for achieving diversity, including gender diversity, on the Board and recommend them to the Board for adoption.

Management Presence

Pursuant to Rule 8.12 of the Listing Rules, our Company must have a sufficient management presence in Hong Kong. This will normally mean that at least two of our executive Directors must be ordinarily resident in Hong Kong.

Since our core business operations are principally located, managed and conducted in the PRC and will continue to base in the PRC, our executive Director and senior management members are and will continue to be based in the PRC. Accordingly, we have applied for, and the Stock Exchange has granted, a waiver from strict compliance with the requirements of Rule 8.12 of the Listing Rules. See "Waivers from Strict Compliance with the Listing Rules and Exemptions from the Companies (Winding Up and Miscellaneous Provisions) Ordinance – Management Presence in Hong Kong" for further details.

COMPLIANCE ADVISOR

We have appointed Somerley Capital Limited as our compliance advisor (the "**Compliance Advisor**") pursuant to Rule 3A.19 of the Listing Rules. Our Compliance Advisor will provide us with guidance and advice as to compliance with the Listing Rules and applicable Hong Kong laws. Pursuant to Rule 3A.23 of the Listing Rules, our Compliance Adviser will advise our Company in certain circumstances including:

- (a) before the publication of any regulatory announcement, circular or financial report;
- (b) where a transaction, which might be a notifiable or connected transaction, is contemplated, including share issues and share repurchases;

- (c) where we propose to use the proceeds of the Global Offering in a manner different from that detailed in this prospectus or where the business activities, developments or results of our Group deviate from any forecast, estimate, or other information in the listing document; and
- (d) where the Exchange makes an inquiry of our Company concerning unusual movements in the price or trading volume of its listed securities or any other matters under Rule 13.10 of the Listing Rules.

The term of appointment of our Compliance Advisor shall commence on the Listing Date and is expected to end on the date on which we comply with Rule 13.46 of the Listing Rules in respect of our financial results for the first full financial year commencing after the Listing Date.

CORPORATE GOVERNANCE CODE

The Company is committed to achieving high standards of corporate governance with a view to safeguarding the interests of our Shareholders. To accomplish this, the Company intends to comply with the corporate governance requirements under the Corporate Governance Code and Corporate Governance Report set out in Appendix 14 to the Listing Rules after the Listing.

SUBSTANTIAL SHAREHOLDERS

SUBSTANTIAL SHAREHOLDERS

So far as our Directors are aware, immediately following the completion of the Global Offering, the following persons are expected to have an interest and/or short positions in the Shares or underlying Shares of our Company which would fall to be disclosed to us pursuant to the provisions of Divisions 2 and 3 of Part XV of the SFO, or, who are, directly or indirectly, interested in 10% or more of the nominal value of any class of our share capital carrying rights to vote in all circumstances at general meetings of our Company:

Name of Shareholder	Nature of Interest			Shares held in following the cor Global Offering Assump	npletion of the presuming the	Shares held immediately following the completion of the Global Offering (assuming the Over-allotment Option is fully exercised and options granted under the Pre-IPO SOS are not exercised, and no options are granted under the Post-IPO SOS)	
		Number of	%	Number of	%	Number of	%
		Shares	(approximate)	Shares	(approximate)	Shares	(approximate)
Neusoft (HK) ⁽¹⁾	Beneficial interest	199,213,210	28.13%	199,213,210	23.66%	199,213,210	23.11%
Smartwave ⁽²⁾	Beneficial interest	76,500,000	10.80%	76,500,000	9.09%	76,500,000	8.88%
Dongkong International Fifth ⁽²⁾	Beneficial interest	68,384,305	9.66%	68,384,305	8.12%	68,384,305	7.93%
PICC P&C	Beneficial interest	102,000,000	14.41%	102,000,000	12.12%	102,000,000	11.83%
Kingset Ventures	Beneficial interest	86,700,000	12.24%	86,700,000	10.30%	86,700,000	10.06%
First Care ⁽³⁾	Beneficial interest	64,728,790	9.14%	64,728,790	7.69%	64,728,790	7.51%
Syn Invest ⁽⁴⁾	Beneficial interest	42,500,000	6.00%	42,500,000	5.05%	42,500,000	4.93%

Notes:

Immediately after the Share Subdivision and before the Global Offering, Neusoft (HK) directly held 199,213,210 Shares of our Company. Neusoft (HK) was a wholly-owned subsidiary of Neusoft Corporation. By virtue of the SFO, Neusoft Corporation was deemed to have an interest in the Shares held by Neusoft (HK).

SUBSTANTIAL SHAREHOLDERS

(2) Immediately after the Share Subdivision and before the Global Offering, Smartwave, Dongkong International Fifth and Dongkong International Seventh directly held 76,500,000 Shares, 68,384,305 Shares and 22,100,000 Shares of our Company, respectively, in an aggregate of 166,984,305 Shares. Since each of Smartwave, Dongkong International Fifth and Dongkong International Seventh is wholly owned by Neusoft Holdings through various intermediary entities, Neusoft Holdings was deemed to have an interest in an aggregate of 166,984,305 Shares of our Company held by Smartwave, Dongkong International Fifth and Dongkong International Seventh by virtue of the SFO.

Neusoft Holdings is a Sino-foreign joint venture with limited liability incorporated in the PRC. As of the Latest Practicable Date, Dalian Kang Ruidao Management was the single largest shareholder of Neusoft Holdings, holding 29.65% of its total shares. Dalian Neusoft Thinking Technology Development Co., Ltd. (大連東軟思 維科技發展有限公司) ("Neusoft Thinking Technology"), the fourth largest shareholder of Neusoft Holdings, held approximately 10.82% of its total shares. Dalian Kang Ruidao Management held 99% of the total shares of Neusoft Thinking Technology. Therefore, Dalian Kang Ruidao Management effectively controlled approximately 40.47% of the total shares of Neusoft Holdings. By virtue of the SFO, Dalian Kang Ruido Management was deemed to be interested in the Shares of the Company held by Smartwave, Dongkong International Fifth and Dongkong International Seventh, which are wholly-owned subsidiaries of Neusoft Holdings.

Dalian Kang Ruidao Management is a limited partnership incorporated in the PRC. As of the Latest Practicable Date, Tianjin Zengdao held 38.62% of the capital contribution by Dalian Kang Ruidao Management. Shenyang Kang Ruidao was the managing partner of both Dalian Kang Ruidao Management and Tianjin Zengdao. Dr. Liu (the Chairman and non-executive Director of the Company) was the representative of managing partner designated by Shenyang Kang Ruidao to Dalian Kang Ruidao Management, and he also held 64.23% partnership interest of Tianjin Zengdao and 51% equity interest in Shenyang Kang Ruidao. By virtue of the SFO, Shenyang Kang Ruidao, Tianjin Zengdao and Dr. Liu were deemed to be interested in the Shares of the Company held by Smartwave, Dongkong International Fifth and Dongkong International Seventh, which are wholly-owned subsidiaries of Neusoft Holdings.

- (3) As of the Latest Practicable Date, First Care is owned as to 70% by Suzhou 6 Dimensions and 30% by Suzhou Frontline II. Suzhou 6 Dimensions is controlled by its general partner, Suzhou Tongyu. Suzhou Frontline II is controlled by its general partner, Suzhou Fuyan. Both of Suzhou Tongyu and Suzhou Fuyan are in turn controlled by Suzhou Yunchang, a company fully owned by Mr. CHEN Ziqing. By virtue of the SFO, Suzhou 6 Dimensions, Suzhou Frontline II, Suzhou Tongyu, Suzhou Fuyan, Suzhou Yunchang and Mr. Chen Ziqing were deemed to be interested in the Shares of the Company held by First Care.
- (4) As of the Latest Practicable Date, Syn Invest is wholly owned by Synergetic Hechuang. Synergetic Hechuang is managed by SIFMC and owned as to 80% by Shanghai Gopher Xinmian. SIFMC and Synergetic Hechuang are ultimately beneficially owned by Dr. Wanshou Li, and Shanghai Gopher Xinmian is controlled by Ms. Jingbo Wang. By virtue of the SFO, Synergetic Hechuang, SIFMC, Dr. Li, Shanghai Gopher Xinmian and Ms. Wang were deemed to be interested in the Shares of the Company held by Syn Invest.

Save as disclosed in this section, our Directors are not aware of any person who will, immediately prior to and following the completion of the Global Offering, have interests or short positions in any Shares or underlying Shares, which would fall to be disclosed to us under the provisions of Divisions 2 and 3 of Part XV of the SFO, or be, directly or indirectly, interested in 10% or more of the nominal value of any class of share capital carrying rights to vote in the circumstances at general meetings of our Company. Our Directors are not aware of any arrangement which may at a subsequent date result in a change of control of our Company.

SHARE CAPITAL

AUTHORISED AND ISSUED SHARE CAPITAL

The following is a description of the authorized and issued share capital of our Company as of the date of this Prospectus and immediately following the completion of the Global Offering presuming the Assumptions:

1. Share capital as of the date of this Prospectus

(a) Authorised share capital

Number	Description	Approximate aggregate nominal value of shares (US\$)
240,334,739	Ordinary Shares of US\$0.001 each	240,334.739
17,340,000	Class A Ordinary Shares of US\$0.001 each	17,340.000
21,760,000	Class B Ordinary Shares of US\$0.001 each	21,760.000
20,565,261	Class C Ordinary Shares of US\$0.001 each	20,565.261
300,000,000	Total	300,000.000

(b) Issued share capital

Number	Description	Approximate aggregate nominal value of shares (US\$)
81,949,000	Ordinary Shares of US\$0.001 each	81,949.000
17,340,000	Class A Ordinary Shares of US\$0.001 each	17,340.000
21,760,000	Class B Ordinary Shares of US\$0.001 each	21,760.000
20,565,261	Class C Ordinary Shares of US\$0.001 each	20,565.261
141,614,261	Total	141,614.261

2. Share capital immediately after the completion of the Share Subdivision and the Global Offering

(a) Authorised share capital

Number	Description	Approximate aggregate nominal value of shares
		(US\$)
1,500,000,000	Ordinary Shares of US\$0.0002 each	300,000.000
1,500,000,000	Total	300,000.000

(b) Issued share capital

Number	Description	Approximate aggregate nominal value of shares
		(US\$)
708,071,305	Ordinary Shares of US\$0.0002 each	141,614.261
133,805,500	Ordinary Shares of US\$0.0002 each to be issued pursuant to the Global Offering presuming the Assumptions	26,761.100
841,876,805	Total	168,375.361

ASSUMPTIONS

The above tables assume that the Global Offering becomes unconditional and the Shares are issued pursuant to the Global Offering. The above tables also do not take into account any Shares which may be issued or repurchased by us under the general mandates granted to our Directors as referred to below.

RANKING

The Offer Shares will rank pari passu in all respects with all Shares in issue or to be issued as mentioned in this prospectus, and will qualify and rank equally for all dividends or other distributions declared, made or paid on the Shares on a record date which falls after the date of this prospectus.

SHARE CAPITAL

CIRCUMSTANCES WHERE GENERAL MEETINGS ARE REQUIRED

Our Company has only one class of Shares, namely ordinary shares, and each ranks *pari passu* with the other Shares.

Pursuant to the Cayman Companies Act and the terms of the Memorandum of Association and Articles of Association, our Company may from time to time by ordinary resolution of shareholders (i) increase its capital; (ii) consolidate and divide its capital into shares of larger amount; (iii) divide its shares into several classes; (iv) subdivide its shares into shares of smaller amount; and (v) cancel any shares which have not been taken. In addition, our Company may subject to the provisions of the Cayman Companies Act reduce its share capital or capital redemption reserve by its shareholders passing a special resolution. See the section headed "Summary of the Constitution of the Company and Cayman Islands Companies Laws – Summary of the Constitution of the Company – 2 Articles of Association – 2.5 Alteration of capital" for further details.

GENERAL MANDATE TO ISSUE SHARES

Subject to the Global Offering becoming unconditional, our Directors have been granted a general unconditional mandate to allot, issue and deal with Shares with an aggregate number of not more than the sum of:

- (i) 20% of the aggregate number of Shares of our Company in issue immediately following the completion of the Global Offering presuming the Assumptions; and
- (ii) the aggregate number of Shares of our Company repurchased by our Company (if any) under the general mandate to repurchase Shares referred to below.

The general mandate to issue Shares will remain in effect until the earliest of:

- the conclusion of our Company's next annual general meeting unless otherwise renewed by an ordinary resolution of our Shareholders in a general meeting, either unconditionally or subject to conditions; or
- (ii) the expiration of period within which our Company is required by any applicable laws or the Articles of Association to hold its next annual general meeting; or
- (iii) the time when the mandate is varied or revoked by an ordinary resolution of our Shareholders in a general meeting.

Further details of this general mandate are set out in the section headed "Appendix IV – Statutory and General Information – A. Further Information about our Group – 4. Resolutions of the Shareholders of Our Company dated September 11, 2023" in this prospectus.

SHARE CAPITAL

GENERAL MANDATE TO REPURCHASE SHARES

Subject to the Global Offering becoming unconditional, our Directors have been granted a general mandate to exercise all the powers of our Company to repurchase shares not exceeding in aggregate 10% of the total number of the Shares of our Company in issue or to be issued immediately following the completion of the Global Offering presuming the Assumptions.

This repurchase mandate only relates to repurchases made on the Stock Exchange, or any other approved stock exchange(s) on which the Shares are listed (and which is recognized by the SFC and the Stock Exchange for this purpose), and which are made in accordance with all applicable laws and/or requirements under the Listing Rules. A summary of the relevant Listing Rules is set out in the section headed "Appendix IV – Statutory and General Information – A. Further Information about our Group – 5. Repurchase of Our Own Securities" in the prospectus.

The general mandate to repurchase Shares will remain in effect until the earliest of:

- (i) the conclusion of our Company's next annual general meeting unless otherwise renewed by an ordinary resolution of our Shareholders in a general meeting, either unconditionally or subject to conditions; or
- (ii) the expiration of period within which our Company is required by any applicable laws or the Articles of Association to hold its next annual general meeting; or
- (iii) the time when the mandate is varied or revoked by an ordinary resolution of our Shareholders in a general meeting.

Further details of this Share repurchase mandate are set out in the section headed "Appendix IV – Statutory and General Information – A. Further Information about our Group – 5. Repurchase of Our Own Securities" in this prospectus.

SHARE OPTION SCHEMES

We adopted the Share Option Schemes for the purpose of incentivizing our Directors, senior management and other employees and to attract and retain suitable personnel to our Group. Further details of the Share Option Schemes are set out in the section headed "Appendix IV – Statutory and General Information – D. Share Option Schemes" in this prospectus.

THE CORNERSTONE PLACING

We, the Sole Sponsor and the Sole Overall Coordinator have entered into cornerstone investment agreements (each a "Cornerstone Investment Agreement" and collectively, the "Cornerstone Investment Agreements") with the cornerstone investors set out below (each a "Cornerstone Investor" and collectively, the "Cornerstone Investors"), pursuant to which the Cornerstone Investors have agreed to, subject to certain conditions, subscribe at the Offer Price for such number of Offer Shares (rounded down to the nearest whole board lot of 500 Shares) that may be purchased for an aggregate amount of US\$30 million or approximately HK\$236 million, calculated based on the conversion rate of US\$1.00 to HK\$7.8373 and the Offer Price of HK\$5.34 per Share (being the mid-point of the indicative Offer Price range) (the "Cornerstone Investors does not include brokerage, SFC transaction levy, AFRC transaction levy and Hong Kong Stock Exchange trading fee which the Cornerstone Investors will pay in respect of the International Offer Shares to be subscribed by them.

Assuming an Offer Price of HK\$4.76 per Share, being the low-end of the indicative Offer Price range set out in this prospectus, the total number of Offer Shares to be subscribed by the Cornerstone Investors would be 46,592,000 Offer Shares, representing approximately 34.82% of the Offer Shares pursuant to the Global Offering and approximately 5.53% of our total issued share capital immediately upon completion of the Global Offering (presuming the Assumptions).

Assuming an Offer Price of HK\$5.34 per Share, being the mid-point of the indicative Offer Price range set out in this prospectus, the total number of Offer Shares to be subscribed by the Cornerstone Investors would be 44,267,500 Offer Shares, representing approximately 33.08% of the Offer Shares pursuant to the Global Offering and approximately 5.26% of our total issued share capital immediately upon completion of the Global Offering (presuming the Assumptions).

Assuming an Offer Price of HK\$5.91 per Share, being the high-end of the indicative Offer Price range set out in this prospectus, the total number of Offer Shares to be subscribed by the Cornerstone Investors would be 42,427,000 Offer Shares, representing approximately 31.71% of the Offer Shares pursuant to the Global Offering and approximately 5.04% of our total issued share capital immediately upon completion of the Global Offering (presuming the Assumptions).

Our Company is of the view that the Cornerstone Placing will help raise the profile of our Company and to signify that such investor has confidence in our business and prospect. Our Company became acquainted with the Cornerstone Investors in its ordinary course of operation through the Group's business network.

The Cornerstone Placing will form part of the International Offering, and the Cornerstone Investors will not acquire any Offer Shares under the Global Offering other than pursuant to the Cornerstone Investment Agreements. The Offer Shares to be subscribed by the Cornerstone Investors will rank *pari passu* in all respects with the fully paid Shares in issue and will be counted towards the public float for the purpose of Rule 8.08 of the Listing Rules. Immediately following the completion of the Global Offering, the Cornerstone Investors will not have any Board representation in our Company; and none of the Cornerstone Investors will become a Substantial Shareholder of our Company. The Cornerstone Investors do not have any preferential rights in the Cornerstone Investment Agreements compared with other public Shareholders, other than a guaranteed allocation of the relevant Offer Shares at the Offer Price.

As confirmed by each of the Cornerstone Investors, there are no side agreements or arrangements between the Company, any member of the Group, or any of their respective affiliates, directors, officers, employees, agents or representatives in the Global Offering and the Cornerstone Investors, any of their respective affiliates, directors, officers, employees, agents or representatives, or any benefit, direct or indirect, conferred on the Cornerstone Investors, any of their respective affiliates, directors, officers, employees, agents or representatives by virtue of or in relation to the Cornerstone Placing other than a guaranteed allocation of the relevant Offer Shares at the Offer Price.

The Cornerstone Investors have agreed to pay for the relevant Offer Shares that they have subscribed before dealings in the Company's Shares commence on the Stock Exchange. There will be no delayed delivery or delayed settlement of the Offer Shares to be subscribed by the Cornerstone Investors. To the best of the knowledge, information and belief of our Company, (i) the Cornerstone Investors and the respective qualified domestic institutional investors are independent of the Company, its connected persons and their respective associates; (ii) none of the Cornerstone Investor is accustomed to take and has not taken instructions from the Company, our Directors, chief executive, substantial Shareholders, existing Shareholders or any of its subsidiaries or their respective close associates in relation to the acquisition, disposal, voting or other disposition of the Offer Shares; and (iii) none of the subscription of the Offer Shares by the Cornerstone Investors is financed by the Company, our Directors, chief executive, substantial Shareholders or any of its subsidiaries or their respective substantial Shareholders or any of the offer Shares by the Cornerstone Investors is financed by the Company, our Directors, chief executive, substantial Shareholders or any of its subsidiaries or their respective close associates or any of its subsidiaries or their respective substantial Shareholders or any of its subsidiaries or their respective substantial Shareholders or any of its subsidiaries or their respective close associates or any of its subsidiaries or their respective substantial Shareholders or any of its subsidiaries or their respective close associates.

The number of Offer Shares to be subscribed by the Cornerstone Investors pursuant to the Cornerstone Placing may be affected by reallocation of the Offer Shares between the International Offering and the Hong Kong Public Offering in the event of over-subscription under the Hong Kong Public Offering as described in the section headed "*Structure of the Global Offering – The Hong Kong Public Offering – Reallocation*." Details of the actual number of Offer Shares to be allocated to the Cornerstone Investors will be disclosed in the allotment results announcement of our Company to be published on or around September 27, 2023.

To the best knowledge of our Company, the Cornerstone Investors make independent investment decisions, and their subscription under the Cornerstone Investment Agreements would be financed by their own internal resources. Each of the Cornerstone Investor has confirmed that all necessary approvals have been obtained with respect to the Cornerstone Placing, and that no specific approval from any stock exchange (if relevant) or its shareholders is required for the relevant cornerstone investment.

THE CORNERSTONE INVESTORS

The information about our Cornerstone Investors set forth below has been provided by our Cornerstone Investors in connection with the Cornerstone Placing.

Ningbo Industrial Fund

Ningbo Industrial Development Fund Co., Ltd. (寧波市產業發展基金有限公司, "Ningbo Industrial Fund") is a limited liability company incorporated in the PRC and is wholly owned by Ningbo Commerce Holdings Group Co., Ltd. (寧波通商控股集團有限公司, "Ningbo Commerce Holdings Group"). Ningbo Commerce Holdings Group is wholly owned by the State-owned Assets Supervision and Administration Commission of Ningbo Municipal Government (寧波市人民政府國有資產監督管理委員會, "Ningbo SASAC"). Ningbo Industrial Fund is principally engaged in equity investment in various industries.

Haishu Investment

Ningbo Haishu Industrial Investment Co., Ltd. (寧波海曙產業投資有限公司, "Haishu Investment") is a limited liability company incorporated in the PRC and is wholly owned by Ningbo Haishu State-owned Capital Investment Operation Group Co., Ltd. (寧波市海曙國有資本投資經營集團有限公司, "Haishu Guotou"). Haishu Guotou is owned as to 90% by the State-owned Assets Management Center of Haishu District of Ningbo Municipal City (寧波市海曙區國有資產管理中心) and 10% by Zhejiang Provincial Finance Development Co., Ltd. (浙江省財務開發有限責任公司), which is in turn wholly owned by Zhejiang Provincial Department of Finance (浙江省財政廳). Haishu Investment is principally engaged in equity investment and direct investment in various industries such as smart manufacturing, new materials, intelligent robots, civil-military integration and semiconductors.

INFO EXPERT

INFO EXPERT SERVICES LIMITED ("INFO EXPERT") is a company incorporated in the BVI and is wholly owned by WISDOM ASCEND VENTURES LIMITED ("WISDOM ASCEND"), which is in turn wholly owned by Mr. Tian Suning (田溯寧). INFO EXPERT is a professional investor principally engaged in equity investment and stock transaction in various industries with an aggregate investment amount of USD1 billion. Mr. Tian has over 20 years of experience in the investment industry. He is the founder and chairman of the board of China Broadband Capital Partners, L.P. and the founder, chairman of the board and the executive director of AsiaInfo Technologies Limited (亞信科技控股有限公司), a company listed on the Stock Exchange (stock code: 1675.HK) and the controlling shareholder of Asiainfo Security Technologies Co.,Ltd. (亞信安全科技股份有限公司), a company listed on the Shanghai Stock Exchange (stock code: 688225.SH).

The table below sets forth the details of the Cornerstone Placing:

Based on the Offer Price of HK\$4.76 (being the low-end of the indicative Offer Price range)

			U	Over-allotment Option not exercised	Assuming the Over-allotment Option is fully exercised	
Cornerstone Investors	Fotal Investment Amount	. (1)	Approximate % of the Offer Shares	Approximate % of our total issued share capital immediately upon completion of the share Subdivision and the Global Offering	Approximate % of the Offer Shares	Approximate % of our total issued share capital immediately upon completion of the Share Subdivision and the Global Offering
	(US\$ in million)					
Ningbo Industrial Fund Haishu	7.65	12,594,000 ⁽²⁾⁽³⁾	9.41%	1.50%	8.18%	1.46%
Investment	7.65	12,594,000 ⁽²⁾⁽³⁾	9.41%	1.50%	8.18%	1.46%
INFO EXPERT	13.00	21,404,000	16.00%	2.54%	13.91%	2.48%
Total	28.30	46,592,000	34.82%	5.53%	30.28%	5.41%

Based on the Offer Price of HK\$5.34 (being the mid-point of the indicative Offer Price range)

			ē	Over-allotment Option is ot exercised	Assuming the Over-allotment Option is fully exercised		
Cornerstone Investors	Total Investment Amount	Number of Offer Shares to be acquired ⁽¹⁾	Approximate % of the Offer Shares	Approximate % of our total issued share capital immediately upon completion of the share Subdivision and the Global Offering	Approximate % of the Offer Shares	Approximate % of our total issued share capital immediately upon completion of the Share Subdivision and the Global Offering	
	(US\$ in million)						
Ningbo Industrial Fund Haishu	8.58	12,594,000 ⁽²⁾⁽³) 9.41%	1.50%	8.18%	1.46%	
Investment	8.58	12,594,000 ⁽²⁾⁽³	9.41%	1.50%	8.18%	1.46%	
INFO EXPERT	13.00	19,079,500	14.26%	2.27%	12.40%	2.21%	
Total	30.16	44,267,500	33.08%	5.26%	28.77%	5.14%	

Based on the Offer Price of HK\$5.91 (being the high-end of the indicative Offer Price range)

			0	Over-allotment Option not exercised	Assuming the Over-allotment Option is fully exercised	
Cornerstone Investors	Total Investment	Number of Offer Shares to be acquired ⁽¹⁾	Approximate % of the Offer Shares	Approximate % of our total issued share capital immediately upon completion of the share Subdivision and the Global Offering	Approximate % of the Offer Shares	Approximate % of our total issued share capital immediately upon completion of the Share Subdivision and the Global Offering
	(US\$ in million)					
Ningbo Industrial Fund Haishu	9.50	12,594,000 ⁽²⁾⁽³⁾	9.41%	1.50%	8.18%	1.46%
Investment	9.50	12,594,000 ⁽²⁾⁽³⁾	9.41%	1.50%	8.18%	1.46%
INFO EXPERT	13.00	17,239,000	12.88%	2.05%	11.20%	2.00%
Total	31.99	42,427,000	31.71%	5.04%	27.57%	4.92%

Notes:

(2) Each of Ningbo Industrial Fund and Haishu Investment will subscribe for a fixed number of 12,594,000 Shares.

(3) The Offer Shares to be subscribed by Ningbo Industrial Fund and Haishu Investment will be aggregated when counting towards the public float of our Company. The Directors confirm that the aggregation of the Offer Shares to be subscribed by Ningbo Industrial Fund and Haishu Investment will not affect the Company's compliance with Rule 8.08(3) of the Listing Rules.

CLOSING CONDITIONS

The obligation of each Cornerstone Investor to acquire the Offer Shares under the respective Cornerstone Investment Agreement is subject to, among other things, the following closing conditions:

(i) the Hong Kong Underwriting Agreement and the International Underwriting Agreement being entered into and having become effective and unconditional (in accordance with their respective original terms or as subsequently waived or varied by agreement of the parties thereto) by no later than the time and date as specified in the Hong Kong Underwriting Agreement and the International Underwriting Agreement, and neither the Hong Kong Underwriting Agreement nor the International Underwriting Agreement having been terminated;

⁽¹⁾ Subject to rounding down to the nearest whole board lot of 500 Shares. Calculated based on the exchange rate set out in the section headed "Information about this Prospectus and the Global Offering – Exchange rate conversion."

- (ii) the Offer Price having been agreed upon between our Company and the Sole Overall Coordinator (for itself and on behalf of the Underwriters);
- (iii) the Listing Committee having granted the approval for the listing of, and permission to deal in, the Shares (including the Shares under the Cornerstone Placing) as well as other applicable waivers and approvals and such approval, permission or waiver having not been revoked prior to the commencement of dealings in the Shares on the Stock Exchange;
- (iv) no laws shall have been enacted or promulgated which prohibits the consummation of the transactions contemplated in the Global Offering or the respective Cornerstone Investment Agreement, and there being no orders or injunctions from a court of competent jurisdiction in effect precluding or prohibiting consummation of such transactions; and
- (v) the representations, warranties, undertakings, acknowledgements and confirmations of the Cornerstone Investors under the respective Cornerstone Investment Agreement are accurate and true in all respects and not misleading and that there is no material breach of the respective Cornerstone Investment Agreement on the part of the relevant Cornerstone Investor.

RESTRICTIONS ON THE CORNERSTONE INVESTORS

Each Cornerstone Investor has agreed that without the prior written consent of our Company, the Sole Sponsor and the Sole Overall Coordinator, it will not, whether directly or indirectly, at any time during the period of 12 months following the Listing Date (the "Lock-up Period"), dispose of, in any way, any of the Offer Shares it has purchased, pursuant to the respective Cornerstone Investment Agreement, save for certain limited circumstances, such as transfers to any of its wholly-owned subsidiaries who will be bound by the same obligations of the Cornerstone Investor, including the Lock-up Period restriction.

The following discussion and analysis should be read in conjunction with our consolidated financial statements included in "Appendix I – Accountant's Report," together with the accompanying notes. Our consolidated financial statements have been prepared in accordance with HKFRS.

The following discussion and analysis contains forward-looking statements that involve risks and uncertainties. These statements are based on assumptions and analysis that we make in light of our experience and perception of historical trends, current conditions and expected future developments, as well as other factors we believe are appropriate under the circumstances. However, our actual results may differ significantly from those projected in the forward-looking statements. Factors that might cause future results to differ significantly from those projected in the forward-looking statements include, but are not limited to, those discussed in "Risk Factors" and "Forward-Looking Statements" and elsewhere in this prospectus.

OVERVIEW

Our solutions encompass the following:

- **Cloud hospital platform services.** We offer platform construction and platform connection services to local governments, medical institutions and insurers.
- **Internet medical services.** Supported by our cloud hospital platforms, third-party and our own medical institutions can provide online and offline integrated Internet medical services consisting of online hospital services, remote medical services, smart family doctor services and Internet home care services.
- **Health management services.** We provide integrated health management services to institutional and individual clients through our own medical institutions.
- **Smart healthcare products.** We offer smart healthcare products embedded with IoT technology to local governments and primary medical institutions as well as other medical and wellness products to corporations and individuals.

Our revenue increased steadily from RMB503.0 million in 2020 to RMB614.3 million in 2021 and further to RMB687.4 million in 2022. Our revenue decreased by 22.8% from RMB106.5 million in the three months ended March 31, 2022 to RMB82.2 million in the same period of 2023. Meanwhile, our gross profit increased from RMB134.1 million in 2020 to RMB170.2 million in 2021 and decreased slightly to RMB168.5 million in 2022. We recorded gross profit of RMB12.1 million and RMB22.5 million in the three months ended March 31, 2022 and 2023, respectively.

BASIS OF PRESENTATION

Our consolidated financial information has been prepared in accordance with Hong Kong Financial Reporting Standards ("HKFRS") issued by the HKICPA. Our consolidated financial information has been prepared under the historical cost convention, as modified by the revaluation of financial assets and financial liabilities at fair value through profit of loss, which are carried at fair value.

The preparation of our consolidated financial information in conformity with HKFRS requires the use of certain critical accounting estimates. It also requires management to exercise its judgement in the process of applying our accounting policies. The areas involving a higher degree of judgement or complexity, or areas where assumptions and estimates are significant to our consolidated financial information are disclosed in note 4 of the Accountant's Report in Appendix I.

MAJOR FACTORS AFFECTING OUR RESULTS OF OPERATIONS

Our results of operations have been, and are expected to continue to be, materially affected by a number of factors, many of which are beyond our control, including the following:

General Factors

Our business and results of operations are affected by general factors affecting the broader digital healthcare services market in China, which include:

- China's overall economic growth and level of per capita disposable income;
- developments in medical reforms, laws and regulations, as well as governmental policies and initiatives affecting the digital healthcare services market in China;
- development in, and general acceptance of, digital healthcare, 5G, IoT, AI and other information technologies; and
- development of the national multi-tiered medical payment systems, including social medical insurance, commercial medical insurance and medical assistance schemes.

Company-Specific Factors

While our business is influenced by factors affecting the digital healthcare services market in China generally, our results of operations are also affected by company-specific factors, which include:

Our Ability to Create Value for Participants in the Healthcare System

Our ability to attract new healthcare participants, including local governments, medical institutions and professionals, insurers, patients and other healthcare consumers, depends on a number of factors, including our ability to offer solutions and services at competitive prices in response to their needs, the evaluation by existing participants on the performance of our solutions, our ability to maintain comparative strengths in relation to our competitors and the effectiveness of our marketing and sales efforts. Meanwhile, we face challenges in growing revenue from existing participants. We need to capture recurring or new demands from existing participants, and maintain our relationship with them through identifying more pressing industry needs and our network effects.

In addition, our ability to create value for the various participants and generate revenue is driven by the breadth and depth of our service and product offerings, the accuracy of our targeted marketing, and our technology capabilities and infrastructure, and our continued ability to develop scalable services and products that adapt to the quickly evolving industry trends and user preferences.

business segment may have a corresponding impact on our overall profitability. The following tables set forth the revenue contribution by segment and the respective gross margins for the periods indicated: Year ended December 31,	t may hav ve gross r	ve a corres nargins fo	pondin r the p	g impact eriods ind Year en	t on our overa ndicated: ended December 31,	srall pro	ofitability	. The follo	owing t	ables set	t on our overall profitability. The following tables set forth the revenue contribution by segment ndicated: ended December 31, The following tables are forth the revenue contribution by segment and the revenue contribution by the revenue contribution by segment and the revenue contribution by the revenue	revenue Months en	the revenue contributi Three Months ended March 31,	tion by sei	gment
		2020			2021			2022			2022			2023	
	Revenue	Revenue contribution	Gross margin	Revenue	Revenue contribution	Gross margin	Revenue	Revenue contribution	Gross margin	Revenue	Revenue contribution	Gross margin	Revenue	Revenue contribution	Gross margin
	(RMB in thousands)	(%)	(0_{0}^{\prime})	(RMB in thousands)	(%)	(%)	(RMB in thousands)	(%)	(%)	(RMB in thousands)	(%) (///////////////////////////////////	(%)	(RMB in thousands)	(%)	(0_{0}^{\prime})
											(unauaitea)				
Cloud hospital platform services	78,611	15.6	38.1	127,967	20.8	46.4	122,369	17.8	46.2	13,659	12.8	46.6	9,274	11.3	48.1
Internet medical services.	55,057	11.0	7.4	93,407	15.2	7.9	137,834	20.1	12.2	29,353	27.6	13.0	33,018	40.2	13.9
Health management services	222,465	44.2	32.4	240,918	39.2	36.7	209,199	30.4	37.1	20,702	19.4	(2.4)	35,411	43.1	36.2
products	146,875	29.2	19.0	152,010	24.8	9.9	218,013	31.7	8.0	42,781	40.2	5.6	4,466	5.4	14.6
Total	503,008	100.0	26.7	614,302	100.0	27.7	687,415	100.0	24.5	106,495	100.0	11.4	82,169	100.0	27.4

Business Mix

Our results of operations are also affected by our business mix. During the Track Record Period, we operated different business lines under

healthcare products. Our profitability varies across different business segments, depending on the type of products and services we offered under our four business segments: (i) cloud hospital platform services; (ii) Internet medical services; (iii) health management services; and (iv) smart

The gross margin represents our gross profit as a percentage of our revenue from contracts with customers. The level of our gross margins is largely affected by our business mix. For details on our gross margins during the Track Record Period, see "– Consolidated Statements of Comprehensive Income – Gross Profit and Gross Margin."

Our Investment in Technology, People and Infrastructure

We have made, and will continue to make, significant investments in our technology infrastructure and data capabilities to attract patients and other healthcare consumers, healthcare providers, local governments, medical insurers and other healthcare participants, enhance service quality and experience and expand the capabilities and scope of our cloud hospital platforms. We expect our investments will include expanding our Internet medical service offerings, increasing sales and marketing efforts as well as executing our expansion strategy. Our operating leverage and margin levels enable us to continue to invest in our people, particularly medical professionals, engineers and product management personnel, as well as in our underlying infrastructure and technology capabilities in mobile Internet, IoT, cloud computing, big data and AI.

CRITICAL ACCOUNTING POLICIES, JUDGMENTS AND ESTIMATES

We have identified certain accounting policies and estimates, which we consider significant in the preparation of our financial statements in accordance with HKFRS. These significant accounting policies are set forth in note 2 to the Accountant's Report in Appendix I to this prospectus, which are important for an understanding of our financial condition and results of operations.

Some of our accounting policies involve subjective assumptions, estimates and judgments that are discussed in note 4 of the Accountant's Report in Appendix I to this prospectus. The preparation of our financial statements requires our management to make judgements, estimates and assumptions that affect the reported amounts of revenues, expenses, assets and liabilities, and their accompanying disclosures. Uncertainty about these assumptions and estimates could result in outcomes that could require a material adjustment to the carrying amounts of the assets or liabilities affected in the future.

Our management has identified below the accounting policies, estimates and judgments that they believe are critical to the preparation of our financial statements.

Revenue Recognition

Revenue is recognized when, or as, the control of the goods or services is transferred to the customer. Depending on the terms of the contract and the applicable laws, control of the goods and services may be transferred over time or at a point in time. Control of the goods and services is transferred over time if our performance:

- provides all the benefits received and consumed simultaneously by the customer;
- creates and enhances an asset that the customer controls as we perform; or
- does not create an asset with an alternative use to us and we have an enforceable right to payment for performance completed to date.

If control of the goods and services transfers over time, revenue is recognized over the period of the contract by reference to the progress towards complete satisfaction of that performance obligation. Otherwise, revenue is recognized at a point in time when the customer obtains the control of goods and services.

The progress towards complete satisfaction of performance obligation, depending on the nature of the good and service to be transferred, is measured based on one of the following methods that best depicts our Group's performance in satisfying the performance obligation:

- direct measurements of the value of individual services transferred by us to the customer; or
- our efforts or inputs to the satisfaction of the performance obligation.

If the contracts involve the sale of multiple goods, goods followed by relevant services, or multiple services, the transaction price will be allocated to each performance obligation based on their relative stand-alone selling prices. If the stand-alone selling prices are not directly observable, they are estimated based on expected cost plus a margin, depending on the availability of observable information.

When either party to a contract has performed, we present the contract in the balance sheets as a contract asset or a contract liability, depending on the relationship between the entity's performance and the customer's payment.

If a customer pays consideration or we have a right to an amount of consideration that is unconditional, before we transfer a good or service to the customer, we present the contract as a contract liability when the payment is made or the receivable is recorded (whichever is earlier). A contract liability is our obligation to transfer goods or services to a customer for which we have received consideration (or an amount of consideration is due) from the customer.

Receivable is recorded when we have an unconditional right to consideration. A right to consideration is unconditional if only the passage of time is required before payment of that consideration is due.

Contract costs are the incremental costs of obtaining a contract with a customer. Incremental costs of obtaining a contract are the costs we would not have incurred if the contract had not been obtained. We capitalize as an asset incremental costs of obtaining a contract with a customer if we expect to recover them, other costs of obtaining a contract are expensed when incurred. Amortization of capitalized contract costs is charged to profit or loss when revenue to which the asset relates is recognized.

Revenue is measured at the transaction price agreed under the contract. Amount disclosed as revenue are net of return, trade allowances and amounts collected on behalf of third parties.

The following is a description of the accounting policy for our principal revenue streams.

Cloud Hospital Platform Services

Cloud hospital platform services consist primarily of project-based platform services for customers including local governments, medical institutions, insurers and enterprises. The project-based platform services are provided through integrating the hardware, software and other services, all of which are highly interdependent and interrelated with each other and represent multiple inputs to a combined output, and the combined output under such circumstances is accounted for as a performance obligation in a contract with the customer. Since none of the following criteria under HKFRS 15 paragraph 35 was satisfied, revenue from project-based platform services is recognized at a point in time when the combined output is inspected and accepted by the customer:

- the customer does not simultaneously receive and consume benefits because another entity would need to substantially re-perform our performance completed to date;
- our performance does not under the customer's control as it is created; and
- although our performance creates an asset without alternative use, we do not have an enforceable right to payment for performance completed to date in accordance with the contracts signed.

In addition, we also provide operation and maintenance services to customers, and revenue is recognized over time on a straight line basis since the customer simultaneously receives and consumes the benefits provided by us.

We recognize an asset in relation to costs to fulfil the cloud hospital platform services contract. The asset is recognized into cost of sales with the relevant revenue of service and recognized at the point of completion.

We record the non-refundable prepayment from customers as contract liabilities.

Internet Medical Services

We provide Internet medical services mainly consisting of online hospital services and remote medical services during the Track Recording Period through our cloud-based information infrastructures to the customer including medical institutions, individual customers and enterprises. Revenue from the Internet medical services is recognized at the point when the services have been fulfilled.

Health Management Services

We provide health management services primarily consisting of the comprehensive health management services (mainly covering health check-ups) either to individual customers or enterprises customers. Health management services revenue is recognized at the point when the relevant service has been fulfilled. We record the prepayment from customers as contract liabilities, while records the outstanding considerations as trade receivables.

Smart Healthcare Products

We provide a variety of smart healthcare products during the Track Record Period to medical institutions, enterprises and individual customers. We are primarily responsible for providing smart healthcare products to the customers being a principal, and revenue is recognized at a point when the smart healthcare products are installed and accepted by the customer. We record the prepayment from customers as contract liabilities, while records the outstanding considerations as trade receivables or contract assets. For certain contracts of which we transfer control of smart healthcare products to the customers in advance of receiving consideration, we record contract assets when the outstanding consideration is subject to certain conditions other than the passage of time. Contract assets become trade receivables when our right to considerations is unconditional if only the passage of time is required before payment of the consideration is due. For some of the smart healthcare products sales, we perform as an agent and has no control to the products before it is transferred to the customers, and the relevant revenue is presented in the net amount.

Impairment Assessment of Trade Receivables, Contract Assets and Long-Term Trade Receivables

The Group applies the HKFRS 9 simplified approach to measuring Expected Credit Loss ("ECL") for the trade receivables, contract assets and long-term trade receivables.

We have used provision matrix to calculate ECL for the trade receivables and contract assets. The provision rates used are based on internal credit ratings as groupings of various debtors that have similar loss patterns. The provision matrix is based on our historical default rates, taking into consideration forward-looking information that is reasonable and supportable, available without undue costs or effort. At every reporting date, the historical observed default rates are reassessed and changes in the forward-looking information are considered. In addition, trade receivables and contract assets with significant balances and credit impaired are assessed for ECL individually.

The ECL for the long-term trade receivables which are used a lifetime expected loss allowance are based on historical experience of the Group and comparable companies for the long-term trade receivables.

The provision of ECL is sensitive to changes in estimates. The information about the ECL and our trade receivables, contract assets and long-term trade receivables is disclosed in note 22, note 5 and note 19 of the Accountant's Report in Appendix I.

Recognition of Share-Based Compensation Expenses

We operate equity-settled, share-based compensation plan, under which the entity receives services from employees as consideration for our equity instruments. The fair value of the employee services received in exchange for the grant of equity instruments is recognized as an expense on the consolidated financial statements. The total amount to be expensed is determined by reference to the fair value of the equity instruments granted:

- including any market performance conditions (for example, the entity's share price);
- excluding the impact of any service and non-market performance vesting conditions (for example, profitability, sales growth targets and remaining an employee of the entity over a specified time period); and
- including the impact of any non-vesting conditions (for example, the requirement for employees to save or hold shares for a specific period of time).

The total expense is recognized over the vesting period, which is the period over which all of the specified vesting conditions are to be satisfied. At the end of each period, the entity revises its estimates of the number of options that are expected to vest based on the service conditions. It recognizes the impact of the revision to original estimates, if any, in profit or loss, with a corresponding adjustment to equity. For details, see note 2.23 of the Accountant's Report in Appendix I.

Our Directors have used the Black-Scholes model to determine the total fair value of the share options and used back-solve method to determine the total fair value of the restricted shares granted to employees, which are to be expensed over the vesting period. Significant estimate on assumptions, such as the risk-free interest rate, expected volatility, estimation of vesting period and dividend yield, is required to be made by our Directors in applying the methods.

Current and Deferred Income Taxes

The income tax expense or credit for the period is the tax payable on the current period's taxable income based on the applicable income tax rate for each jurisdiction adjusted by changes in deferred tax assets and liabilities attributable to temporary differences and to unused tax losses.

Current Income Tax

The current income tax charge is calculated on the basis of the tax laws enacted or substantively enacted at the end of the reporting period in the countries where our Company and its subsidiaries and associates operate and generate taxable income. Management periodically evaluates positions taken in tax returns with respect to situations in which applicable tax regulation is subject to interpretation. It establishes provisions where appropriate on the basis of amounts expected to be paid to the tax authorities.

Deferred Income Tax

Deferred income tax is provided in full, using the liability method, on temporary differences arising between the tax bases of assets and liabilities and their carrying amounts in the consolidated financial statements. However, deferred tax liabilities are not recognized if they arise from the initial recognition of goodwill. Deferred income tax is also not accounted for if it arises from initial recognition of an asset or liability in a transaction other than a business combination that at the time of the transaction affects neither accounting nor taxable profit or loss. Deferred income tax is determined using tax rates (and laws) that have been enacted or substantively enacted by the end of the reporting period and are expected to apply when the related deferred income tax asset is realized or the deferred income tax liability is settled.

Deferred tax assets are recognized only if it is probable that future taxable amounts will be available to utilize those temporary differences and losses.

Deferred tax liabilities and assets are not recognized for temporary differences between the carrying amount and tax bases of investments in foreign operations where the company is able to control the timing of the reversal of the temporary differences and it is probable that the differences will not reverse in the foreseeable future.

Deferred tax assets and liabilities are offset where there is a legally enforceable right to offset current tax assets and liabilities and where the deferred tax balances relate to the same taxation authority. Current tax assets and tax liabilities are offset where the entity has a legally enforceable right to offset and intends either to settle on a net basis, or to realize the asset and settle the liability simultaneously.

Current and deferred tax is recognized in profit or loss, except to the extent that it relates to items recognized in other comprehensive income or directly in equity. In this case, the tax is also recognized in other comprehensive income or directly in equity, respectively.

Financial Liability for Redeemable Rights

Redeemable rights issued by our Company to certain investors contain an obligation to purchase its own shares upon occurrence of certain future events, such redeemable rights will be automatically cancelled upon the Listing.

The potential cash payments related to the redeemable rights are accounted for as financial liabilities. The liabilities are initially recognized at the present value of the redemption amount with a corresponding charge directly to equity. The financial liabilities shall be subsequently measured at amortized cost.

If the redeemable rights expire without delivery, the carrying amount of the financial liability is reclassified to equity.

The Financial liabilities are classified as non-current liabilities if our Company doesn't need to redeem for at least 12 months after the end of the Track Record Period.

CONSOLIDATED STATEMENTS OF COMPREHENSIVE INCOME

The following table summarizes our results of operations for the periods indicated:

	Year er	nded December	31,	Three Months ended March 31,		
	2020	2021	2022	2022	2023	
		(RM	B in thousands)		
				(unaudited)		
Revenue from contracts						
with customers	503,008	614,302	687,415	106,495	82,169	
Cost of sales and services	(368,900)	(444,073)	(518,965)	(94,402)	(59,636)	
Gross profit	134,108	170,229	168,450	12,093	22,533	
Selling and marketing expenses . Research and development	(96,728)	(135,777)	(126,066)	(30,547)	(22,095)	
expenses	(66,761)	(86,421)	(78,959)	(22,251)	(14,040)	
Administrative expenses	(113,474)	(213,275)	(139,396)	(43,618)	(27,910)	
Net impairment (losses)/reversal						
on financial assets	(23,685)	(23,629)	(36,652)	(1,475)	(197)	
Other income	34,265	14,365	18,926	2,861	455	
Other (losses)/gains – net	(23,682)	20,912	(1,780)	8,981	1,745	
Operating loss	(155,957)	(253,596)	(195,477)	(73,956)	(39,509)	
Finance income	1,051	1,209	4,811	1,009	1,405	
Finance costs	(44,206)	(36,312)	(42,880)	(9,694)	(7,301)	
Finance costs – net	(43,155)	(35,103)	(38,069)	(8,685)	(5,896)	
using the equity method	(3,909)	(4,148)	(4,762)	(1,344)	(1,126)	
Loss before income tax	(203,021)	(292,847)	(238,308)	(83,985)	(46,531)	
Income tax credit/(expense)	4,252	(1,896)	(4,952)	(793)	(692)	
Loss for the year/period	(198,769)	(294,743)	(243,260)	(84,778)	(47,223)	

	Year en	ded December	31,	Three Montl March						
	2020	2021	2022	2022	2023					
		(RMB in thousands) (unaudited)								
Loss attributable to: Owners of the Company Non-controlling interests	(196,431) (2,338)	(296,537) 1,794	(241,967) (1,293)	(83,467) (1,311)	(47,241) 18					

Non-HKFRS Measures

To supplement our consolidated statements of profit or loss which are presented in accordance with HKFRS, we use adjusted net loss for the year (non-HKFRS measure) and adjusted net loss margin (non-HKFRS measure) as non-HKFRS measures, which are not required by, or presented in accordance with, HKFRS. We believe that the presentation of such non-HKFRS measures when shown in conjunction with the corresponding HKFRS measures provides useful information to potential investors and management in facilitating a comparison of our operating performance from period to period by eliminating potential impacts of certain items, such as share-based compensation expenses and interest expenses for financial liability for redeemable rights. The use of non-HKFRS measures has limitations as an analytical tool, and you should not consider it in isolation from, or as a substitute for or superior to, the analysis of, our results of operations or financial condition as reported under the HKFRS. In addition, non-HKFRS measures may be defined differently from similar terms used by other companies.

The following table reconciles our adjusted net loss for the year (non-HKFRS measure) with the most directly comparable financial measure in accordance with HKFRS, for the periods indicated:

	Year er	nded December	31,	Three Months ended March 31,						
	2020	2021	2022	2022	2023					
	(RMB in thousands)									
				(unaudited)						
Loss for the year/period Add: Share-based compensation	(198,769)	(294,743)	(243,260)	(84,778)	(47,223)					
expenses	34,044	153,560	79,176	22,754	2,870					
redeemable rights	15,834	15,562	17,162	4,011	274					
Adjusted net loss for the year/period (non-HKFRS										
measure)	(148,891)	(125,621)	(146,922)	(58,013)	(44,079)					

The non-HKFRS measure, adjusted net loss for the year, used by us has been adjusted for (i) share-based compensation expenses and (ii) interest expenses for financial liability for redeemable rights. In particular, the share-based compensation expenses are a non-cash expense arising from granting share-based awards to selected employees. Meanwhile, the redeemable rights arose from an investment agreement entered into by the Company and a certain investor in round C investments, pursuant to which the Company has an obligation to repurchase its ordinary shares issued to this investor in round C investments. The redeemable rights are recognized as a financial liability and will be automatically cancelled upon the Listing. We are not expected to have any additional interest expenses for financial liability for redeemable rights.

The following table sets forth our adjusted net loss margin (non-HKFRS measure) for the periods indicated:

	Year er	nded December	31,	Three Months ended March 31,		
	2020	2021	2022	2022	2023	
			(%)	(unaudited)		
Adjusted net loss margin (non- HKFRS measure) ⁽¹⁾	(29.6)	(20.4)	(21.4)	(54.5)	(53.6)	

(1) Adjusted net margin equals adjusted net loss for the year (non-HKFRS measure) divided by revenue for the year and multiplied by 100%. The use of the non-HKFRS measure has limitations as an analytical tool, and you should not consider it in isolation from, or as a substitute for or superior to, the analysis of our results of operations or financial condition as reported under the HKFRS.

Our adjusted net loss (non-HKFRS measure) decreased from RMB148.9 million in 2020 to RMB125.6 million in 2021, and increased to RMB146.9 million in 2022. The increase in our adjusted net loss (non-HKFRS measure) in 2022 was mainly due to a slight decrease in our gross profit and an increase in our net foreign exchange losses, despite decreases in our total operating expenses excluding share-based compensation expenses in 2022 compared to 2021. Our adjusted net loss (non-HKFRS measure) decreased from RMB58.0 million in the three months ended March 31, 2022 to RMB44.1 million in the same period of 2023. The decrease in our adjusted net loss (non-HKFRS measure) in the three months ended March 31, 2022 to RMB44.1 million in the same period of 2023. The decrease in our adjusted net loss (non-HKFRS measure) in the three months ended March 31, 2023 was mainly due to an increase in our gross profit and decreases in the employee benefits expenses of our selling and marketing expenses, research and development expenses and administrative expenses.

Our adjusted net loss margin (non-HKFRS measure) decreased from 29.6% in 2020 to 20.4% in 2021, primarily due to a decrease in the adjusted net loss (non-HKFRS measure) and an increase in the revenue. Our adjusted net loss margin (non-HKFRS measure) increased slightly from 20.4% in 2021 to 21.4% in 2022, mainly due to an increase in the adjusted net loss (non-HKFRS measure), as a result of the reasons stated above. Our adjusted net loss margin (non-HKFRS measure) decreased from 54.5% in the three months ended March 31, 2022 to 53.6% in the three months ended March 31, 2023, primarily due to a decrease in our net loss.

Revenue from Contracts with Customers

During the Track Record Period, we generated revenue from four business segments, namely: (i) cloud hospital platform services; (ii) Internet medical services; (iii) health management services; and (iv) smart healthcare products.

The following table sets forth a breakdown of our revenue from contracts with customers by business segment for the periods indicated:

		Year ended December 31,							Three Months ended March 31,			
	2020		2021		2022		2022		2023			
	Amount	%	Amount	%	Amount	%	Amount	%	Amount	%		
	(RMB in thousands, except for percentages) (unaudited)											
Cloud hospital platform services	78.611	15.6	127,967	20.8	122,369	17.8	13,659	12.8	9,274	11.3		
Internet medical services	55,057	11.0	93,407	15.2	137,834	20.1	29,353	27.6	33,018	40.2		
Health management services	222,465	44.2	240,918	39.2	209,199	30.4	20,702	19.4	35,411	43.1		
Smart healthcare products	146,875	29.2	152,010	24.8	218,013	31.7	42,781	40.2	4,466	5.4		
Total	503,008	100.0	614,302	100.0	687,415	100.0	106,495	100.0	82,169	100.0		

Our revenue from contracts with customers from each of our business segments generally increased during the Track Record Period, except that: (i) revenue from cloud hospital platform services decreased slightly from RMB128.0 million in 2021 to RMB122.4 million in 2022, mainly because certain milestones were not achieved on time due to adverse impacts by the COVID-19 pandemic in 2022, which delayed the revenue recognition. During the COVID-19 pandemic, we also experienced heightened competition as certain market participants adopted aggressive pricing strategies when faced with difficult market conditions caused by the COVID-19 pandemic; (ii) revenue from cloud hospital platform services decreased by 32.1% from RMB13.7 million in the three months ended March 31, 2023 to RMB9.3 million in the same period of 2022, mainly attributable to fewer project opportunities and delays in project execution with local governments during the recovery period post the COVID-19 pandemic. In particular, the local government customers generally allocated less budget to development of digital healthcare infrastructure in the first quarter of 2023, as they transition out of the pandemic; (iii) revenue from health management services decreased by 13.2% from RMB240.9 million in 2021 to RMB209.2 million, mainly because we suspended the operations of eight medical institutions for different durations in the first three quarters of 2022 due to the COVID-19 outbreaks in Shanghai, Shenyang, Chongqing, Xi'an, Hefei, Dandong, Fuzhou and Chendu in such period. During such period, customer demand for routine health management services such as health check-ups reduced, resulting in more intensive competition for customer base among health management service providers; and (iv) revenue from smart healthcare products decreased by 89.6% from RMB42.8 million in the three months ended March 31, 2023 to RMB4.5 million in the same period of 2022, mainly attributable to the decrease in the number of projects we delivered in the three months ended March 31, 2023.

Such decrease is driven by decreased or delayed effort by customers in the provision of smart healthcare products at the primary medical institutions, while we had also become more selective in project bidding in the first quarter of 2023. Certain customers reduced purchases of, or postponed project bidding in relation to purchases of, smart healthcare products in the first quarter of 2023, as they allocated less budget to such purchases during the post-pandemic transition.

We experienced a gradual change in business mix during the Track Record Period. In 2020, 2021 and 2022 and the three months ended March 31, 2022 and 2023, health management services and smart healthcare products accounted for 73.4%, 64.0%, 62.1%, 59.6% and 48.5% of our total revenue, respectively. Meanwhile, cloud hospital platform services and Internet medical services together accounted for 26.6%, 36.0%, 37.9%, 40.4% and 51.5% of our total revenue, respectively, showing an increasing revenue contribution during the Track Record Period.

Cloud Hospital Platform Services

We provide platform construction and platform connection services to local governments, medical institutions and insurers. In 2020, 2021 and 2022 and the three months ended March 31, 2022 and 2023, our revenue generated from our cloud hospital platform services represented 15.6%, 20.8%, 17.8%, 12.8% and 11.3% of our total revenue, respectively.

Internet Medical Services

We provide Internet medical services to facilitate medical institutions on our platform to better serve patients with convenient and integrated online-to-offline healthcare services. The Internet medical services are either provided by medical professionals at or registered with (i) medical institutions owned by us, or the "proprietary model," or (ii) third-party medical institutions, or the "platform model". We typically receive service fee income from patients on a gross basis for services rendered by the former, while earning a platform management fee as a percentage of consultation and other service fees received by third-party medical institutions from patients through our platforms. In 2020, 2021 and 2022 and the three months ended March 31, 2022 and 2023, our revenue generated from our Internet medical services represented 11.0%, 15.2%, 20.1%, 27.6% and 40.2% of our total revenue, respectively.

Health Management Services

We offer integrated health management services through our own medical institutions directly to individual and institutional clients. Our institutional clients are primarily government agencies, corporations, banks and insurers, who purchase our services for the benefit of their employees. We typically earn service fee revenue for such services.

In 2020, 2021 and 2022 and the three months ended March 31, 2022 and 2023, our revenue generated from our health management services represented 44.2%, 39.2%, 30.4%, 19.4% and 43.1% of our total revenue, respectively.

Smart Healthcare Products

We offer smart healthcare products embedded with IoT technology to medical institutions, businesses and individuals. We also offer third-party medical equipment, devices and other products to medical institutions and individuals. We typically generate revenue from sales of these products. In 2020, 2021 and 2022 and the three months ended March 31, 2022 and 2023, our revenue generated from our smart healthcare products represented 29.2%, 24.8%, 31.7%, 40.2% and 5.4% of our total revenue, respectively.

Cost of Sales and Services

The following table sets forth a breakdown of our cost of sales and services by nature for the periods indicated:

		Ye	ar ended D	ecember 3	Three Months ended March 31,					
	202	0	202	21	2022		2022		2023	
	Amount	% of revenue	Amount	% of revenue	Amount	% of revenue	Amount	% of revenue	Amount	% of revenue
				(RMB in th	ousands, ex	cept for pe	vercentages) (unaudited)			
Cost of sales of hardware, software and others & raw materials used	275,737	54.8	350,891	57.1	449,035	65.3	77,941	73.2	43,853	53.4
Employee benefits expenses	47,133	9.4	61,980	10.1	43,557	6.3	10,505	9.9	9,982	12.1
Depreciation of property, plant and equipment	18,309	3.6	8,745	1.4	6,430	0.9	1,664	1.6	1,326	1.6
Depreciation of right-of- use assets Travelling, entertainment	7,609	1.5	6,133	1.0	5,026	0.7	1,287	1.2	1,367	1.7
and general office expenses	4,197	0.8	3,353	0.5	2,923	0.4	557	0.5	584	0.7
Short-term leases expenses	7,066	1.4	4,452	0.7	7,694	1.1	1,237	1.2	1,464	1.8
Other expenses	8,849	1.8	8,519	1.4	4,300	0.6	1,211	1.1	1,060	1.3
Total	368,900	73.3	444,073	72.2	518,965	75.3	94,402	88.7	59,636	72.6

Our cost of sales primarily consists of cost of sales of hardware, software and others as well as raw materials used and employee benefits expenses.

Cost of sales of hardware, software and others as well as raw materials used mainly refer to direct costs incurred for operating hardware, software and other equipment as well as costs for purchasing raw materials. The cost of sales of hardware, software and others as well as raw materials used contributed to a substantial portion of our cost of sales and services, representing 74.7%, 79.0%, 86.5%, 82.6% and 73.5% of our total cost of sales and services, respectively, in 2020, 2021 and 2022 and the three months ended March 31, 2022 and 2023. Despite increases in 2020, 2021 and 2022, our cost of sales of hardware, software and others & raw materials used decreased in the three months ended March 31, 2023 compared to the same period of 2022, mainly because the cost of sales of our smart healthcare products segment

decreased by 90.6% in the three months ended March 31, 2023 compared to the same period of 2022, and cost of sales of hardware, software and others & raw materials used is a major component of the cost of sales of this segment.

Employee benefits expenses mainly relate to our medical professionals in our health management services.

The following table sets forth a breakdown of our cost of sales by business segment for the periods indicated:

		Ye	ear ended Dece	ember 31		Three Months ended March 31,				
	2020		2021		2022		2022		2023	
	Amount	%	Amount	%	Amount	%	Amount	%	Amount	%
Cloud hospital platform services	48,645	13.2	68,536	15.4	65,830	12.7	7,290	7.7	4,815	8.1
Internet medical services	50,982	13.8	86,038	19.4	121,021	23.3	25,524	27.0	28,418	47.7
Health management services	150,295	40.8	152,518	34.3	131,606	25.4	21,202	22.5	22,589	37.9
Smart healthcare products	118,978	32.2	136,981	30.9	200,508	38.6	40,386	42.8	3,814	6.3
Total	368,900	100.0	444,073	100.0	518,965	100.0	94,402	100.0	59,636	100.0

Gross Profit and Gross Margin

The following table sets forth our gross profit in absolute amounts and as a percentage of revenue, or gross margins, for the periods indicated:

_		Ye	ar ended De	ecember 31		Three Months ended March 31,				
	202	0	202	1	202	2	2022		2023	
	Gross profit	Gross margin (%)	Gross profit	Gross margin (%)	Gross profit	Gross margin (%)	Gross profit	Gross margin (%)	Gross profit	Gross margin (%)
				(RMB in th	ousands, exe	cept for pero	centages) (unaudi	ited)		
Cloud hospital platform services	29,966	38.1	59,431	46.4	56,539	46.2	6,369	46.6	4,459	48.1
Internet medical services	4,075	7.4	7,369	7.9	16,813	12.2	3,829	13.0	4,600	13.9
Health management services	72,170	32.4	88,400	36.7	77,593	37.1	(500)	(2.4)	12,822	36.2
Smart healthcare products	27,897	19.0	15,029	9.9	17,505	8.0	2,395	5.6	652	14.6
Total	134,108	26.7	170,229	27.7	168,450	24.5	12,093	11.4	22,533	27.4

Our gross profit represents our revenue from contracts with customers less our cost of sales and services. Our gross margin represents our gross profit as a percentage of our revenue from contracts with customers. The level of our overall gross margin is largely affected by our business mix.

Our cloud hospital platform services segment had relatively high gross margins during the Track Record Period, mainly because the costs of this segment, comprising the costs for development and connection of cloud hospital platforms, are shared among different platforms given the replicability and scalability of our cloud hospital platform technology infrastructure. We generally adopt a cost-plus pricing strategy for the cloud hospital platform services. For details, see "Business – Our Solutions – Cloud Hospital Platform Services."

Our Internet medical services segment had relatively lower gross margins during the Track Record Period, mainly because we adopted competitive pricing strategies such as free online consultation to compete in the market. As we gradually reduced the portion of free services and offered fewer discounts during the Track Record Period, this has contributed to general increases in the gross profit margin of the Internet medical services segment. Meanwhile, the split between revenue received under the proprietary model and revenue received under the platform model also affects our gross profit margin for this segment. We recognize revenue received under the proprietary model on a gross basis, which generally has lower margins than revenue received under the platform model as it is recognized on a net basis.

Our health management services segment has generally relatively higher gross margins during the Track Record Period, mainly because we incurred certain costs such as employee benefits expenses of medical professionals, depreciation of medical equipment and lease expenses, which are largely considered as fixed costs. Such fixed costs remained relatively stable regardless of the changes in the scale of our health management services business.

Our smart healthcare products segment had relatively low gross margins during the Track Record Period, mainly due to our competitive pricing strategies to increase our market presence with primary medical institutions, which, we believe, will allow us to generate additional synergy from the cloud hospital platform services and Internet medical services and health management services in the long term.

Selling and Marketing Expenses

Our selling and marketing expenses primarily consist of employee benefits expenses, travelling and entertainment and general office expenses. The following table sets forth a breakdown of our selling and marketing expenses for the periods indicated:

		Yea	ar ended Dec	Three M	Ionths e	nded March	31,					
	2020		2021		2022		2022		2023			
	Amount	%	Amount	%	Amount	%	Amount	%	Amount	%		
			(RM	(RMB in thousands, except for percentages) (unaudited)								
Employee benefits expenses	69,233	71.5	79,199	58.3	78,504	62.3	20,661	67.6	18,107	82.0		
Raw materials used	385	0.4	300	0.2	141	0.1	20	0.1	9	0.0		
Share-based compensation expenses Travelling, entertainment and	3,198	3.3	28,244	20.8	18,095	14.4	4,517	14.8	661	3.0		
general office expenses Depreciation of	10,481	10.8	14,377	10.6	10,064	8.0	2,081	6.8	1,074	4.9		
property, plant and equipment	3,536	3.7	3,624	2.7	3,098	2.5	795	2.6	787	3.6		
Depreciation of right- of-use assets	2,491	2.6	2,782	2.1	2,943	2.3	743	2.4	781	3.5		
Short-term leases expenses	2,603	2.7	1,692	1.2	1,388	1.1	293	1.0	252	1.1		
Other expenses	4,801	5.0	5,559	4.1	11,833	9.3	1,437	4.7	424	1.9		
Total	96,728	100.0	135,777	100.0	126,066	100.0	30,547	100.0	22,095	100.0		

Our employee benefits expenses mainly related to our personnel involved in business development and sales and marketing, representing 71.5%, 58.3%, 62.3%, 67.6% and 82.0% of our total selling and marketing expenses, respectively, in 2020, 2021 and 2022 and the three months ended March 31, 2022 and 2023. Our share-based compensation expenses mainly included the Pre-IPO SOS Options granted to our selling and marketing employees. Our travelling, entertainment and general office expenses mainly included fees incurred for business trips and hospitality relating to our business development activities.

Research and Development Expenses

Our research and development expenses primarily consist of employee benefits expenses and travelling, entertainment, service fee and general office expenses. The following table sets forth a breakdown of our research and development expenses for the periods indicated:

		Yea	ar ended Dec	Three Months ended March 31,						
	2020		2021		2022		2022		2023	
	Amount	%	Amount	%	Amount	%	Amount	%	Amount	%
			(RM	AB in the	ousands, exce	ept for po	ercentages) (unaudii	ted)		
Employee benefits expenses	51,905	77.7	55,595	64.3	50,545	64.0	15,071	67.7	11,925	84.9
Raw materials used Share-based compensation	334	0.5	809	0.9	407	0.5	137	0.6	109	0.8
expenses Travelling, entertainment, service fee and general office	2,889	4.3	17,451	20.2	8,445	10.7	2,822	12.7	327	2.3
expenses Depreciation of property, plant and	6,736	10.1	9,238	10.7	16,063	20.3	3,252	14.6	920	6.6
equipment Depreciation of	1,212	1.8	1,002	1.2	551	0.7	203	0.9	64	0.5
right-of-use assets.	-	-	734	0.8	1,818	2.3	456	2.0	455	3.2
Short-term leases expenses	1,857	2.8	1,103	1.3	464	0.6	115	0.5	92	0.7
Other expenses	1,828	2.8	489	0.6	666	0.9	195	1.0	148	1.0
Total	66,761	100.0	86,421	100.0	78,959	100.0	22,251	100.0	14,040	100.0

Our employee benefits expenses mainly relate to our personnel involved in research and development, product operation and technical support, representing 77.7%, 64.3%, 64.0%, 67.7% and 84.9% of our total research and development expenses, respectively, in 2020, 2021 and 2022 and the three months ended March 31, 2022 and 2023. Our share-based compensation expenses mainly include the Pre-IPO SOS Options granted to our research and development employees. Our travelling, entertainment, service fee and general office expenses mainly include fees incurred for business trips by our employees for the purposes of research and development.

Administrative Expenses

Our administrative expenses primarily consist of employee benefits expenses, sharebased compensation expenses and depreciation of right-of-use assets. The following table sets forth a breakdown of our administrative expenses for the periods indicated:

		ar ended Dec	Three M	Ionths en	nded March 3	31,				
	2020		2021		2022		2022		2023	
	Amount	%	Amount	%	Amount	%	Amount	%	Amount	%
			(R	MB in th	ousands, exce	pt for pe	ercentages) (unaudited)			
Employee benefits expenses	42,075	37.1	47,701	22.4	50,900	36.5	15,995	36.7	12,492	44.8
Raw materials used	596	0.5	934	0.4	506	0.4	205	0.5	57	0.2
Share-based compensation										
expenses	27,957	24.6	107,866	50.6	52,636	37.8	15,415	35.3	1,881	6.7
expenses Depreciation of property, plant and	6,423 7,829	5.7 6.9	6,071 4,147	2.8 1.9	4,201 2,059	3.0	986 383	2.3 0.9	815 715	2.9 2.6
equipment	7,029	0.9	4,147	1.9	2,039	1.3	303	0.9	/15	2.0
Depreciation of right-of-use assets	15,298	13.5	13,821	6.5	11,309	8.1	2,891	6.6	3,060	11.0
Short-term leases expenses	5,840	5.1	5,448	2.6	3,592	2.6	1,154	2.6	545	2.0
Listing expenses	-	-	17,630	8.3	9,560	6.9	5,049	11.6	7,748	27.8
Other expenses	7,456	6.6	9,657	4.5	4,633	3.2	1,540	3.5	597	2.0
Total	113,474	100.0	213,275	100.0	139,396	100.0	43,618	100.0	27,910	100.0

Our employee benefits expenses mainly relate to our personnel involved in administrative and support departments, representing 37.1%, 22.4%, 36.5%, 36.7% and 44.8% of our total administrative expenses, respectively, in 2020, 2021 and 2022 and the three months ended March 31, 2022 and 2023. Our share-based compensation expenses mainly include the Pre-IPO SOS Options granted to our administrative employees. Our depreciation of right-of-use assets mainly represents the depreciation of our lease contracts recognized as right-of-use assets under HKFRS 16 relating to general and administrative purposes.

Net Impairment Losses/Reversal on Financial Assets

Our net impairment losses on financial assets mainly refer to provisions for impairment losses or reversal for contract assets, trade receivables, other receivables and long-term trade receivables based on expected credit loss.

Our net impairment losses remained relatively stable in 2020 and 2021, which was primarily a result of increased allowance for impairment of trade receivables in line with the growth of our business, offset by a reversal of the impairment of other receivables.

The increase of net impairment losses in 2022, compared to 2021, was primarily a result of increased allowance for impairment of trade receivables mainly due to the temporary payment delay from government customers of our cloud hospital platform services and smart healthcare products as they prioritized combating COVID-19 in their resource allocation. See "– Description of Certain Components of Our Consolidated Statements of Financial Position – Trade Receivables."

Other Income

Our other income primarily consists of government grants. The following table sets forth a breakdown of our other income for the periods indicated:

	Year en	ded Decembe	r 31,	Three Mont March					
	2020	2021 2022		2022	2023				
	(RMB in thousands)								
				(unaudited)					
Government grants	32,251	13,737	17,811	2,191	349				
Value added tax ("VAT") refund and VAT reduction Investment income on wealth	840	-	775	489	_				
management products	829	306	_	_	_				
Refund of service fee for									
withholding IIT	123	73	106	106	82				
Additional deduction of input VAT	102	207	233	75	24				
Other items	120	42	1						
Total	34,265	14,365	18,926	2,861	455				

Our government grants include funds granted to support the establishment of cloud hospitals and elderly care, among other things, and awards for technological innovation enterprises. The fluctuation in our government grants during the Track Record Period was mainly related to the completion of projects for which we were entitled to government grants. In 2020, 2021 and 2022, we had 11, 6 and 5 completed projects, respectively, for which we recognized government grants in an amount that exceeded RMB100,000 each. The aggregate amount of government grants received in connection with such projects accounted for more than 95% of the total government grants we recognized under other income in each of 2020, 2021 and 2022. However, such government grants are not recurring in nature. See "Risk Factors – Risks Relating to Our Business and Industry – The government grants that we enjoy in the PRC may be altered or terminated" for details on related risks.

We also received investment income arising from wealth management products in 2020 and 2021. We purchase wealth management products with our cash on hand. These products were issued by a large reputable commercial bank in China. The underlying financial assets of the wealth management products in which we invested during the Track Record Period are primarily low-risk fixed-income instrument, and the balance of such wealth management products was not principal-guaranteed, and such products had no fixed maturity and can be redeemed at our preference. We have adopted investment and treasury policies and internal control measures to review and monitor our investment risks. Our investment decisions are made after due and careful consideration of a number of factors, including market and investment conditions, economic developments, investment cost, duration of investment and the risks expected to be involved and the expected returns.

Our wealth management investments were measured at fair value through profit or loss during the Track Record Period. The fair value of our wealth management investments are based on management judgment and are within Level 3 of the fair value hierarchy, and we recognize changes in such fair values through profit or loss.

Details of the fair value measurement of financial assets, particularly the fair value hierarchy, the valuation techniques and key inputs, including significant unobservable inputs, are disclosed in note 3.3 of the Accountant's Report in Appendix I to this prospectus, which was issued by the Reporting Accountant in accordance with the Hong Kong Standard on Investment Circular Reporting Engagement 200 "Accountants' Report on Historical Financial Information in Investment Circulars" issued by the Hong Kong Institute of Certified Public Accountants. The Reporting Accountant's opinion on the Historical Financial Information of our Group for the Track Record Period as a whole is set out on page I-2 of Appendix I to this prospectus.

In relation to the valuation of the Level 3 financial assets, our management has carefully reviewed the valuation-related policies, the financial statements prepared in accordance with HKFRS and other supporting documents, and has had sufficient understanding of the valuation model, methodologies and techniques. In particular, our finance department: (i) manages the valuation of Level 3 instruments for financial reporting purposes, and manages the valuation exercise of the investments on a case-by-case basis; (ii) uses valuation techniques to determine the fair value of our Level 3 instruments at least once a year; and (iii) will engage external valuers when necessary. In addition, the balance of Level 3 wealth management products as of March 31, 2023 was nil. In light of the above, our Directors are satisfied with the valuation for our financial assets categorized within Level 3 of fair value measurement in the historical financial information for the purpose of the preparation of the Accountant's Report as set out in Appendix I to this prospectus.

The Sole Sponsor has performed due diligence work in respect of the valuation analysis on Level 3 financial assets, including, but not limited to: (i) discussed with our Company to understand the nature and details of the financial assets, the internal policies and procedures for the management of the Level 3 financial assets and the key basis, methodology and assumptions for the valuation of the Level 3 financial assets; (ii) reviewed the relevant notes in the Accountant's Report as contained in Appendix I to this prospectus; (iii) discussed with the Reporting Accountant to understand the work it has performed in relation to the valuation of the Level 3 financial assets for the purpose of reporting on the Historical Financial Information of the Group as a whole; and (iv) obtained and reviewed the relevant underlying agreements concerning the corresponding Level 3 financial assets during the Track Record Period. Having considered the work performed by our management and the unqualified opinion on our financial information as a whole issued by the Reporting Accountant in Appendix I to this prospectus, and the relevant due diligence work conducted as stated above, nothing has come to the attention of the Sole Sponsor that would cause it to disagree with the valuation of the Level 3 financial assets.

Other Losses/Gains, Net

Our net other losses or gains primarily consist of (i) gains or losses recognized from the disposal of our subsidiaries in 2020, 2021 and 2022 and the three months ended March 31, 2022 and 2023, (ii) gains or losses recognized from disposal of fixed assets such as medical equipment, electronic equipment and office equipment, and (iii) net foreign exchange losses, mainly relating to the fluctuations of foreign exchange rates affecting our U.S. dollar-denominated assets and liabilities. The following table sets forth a breakdown of our net other losses for the periods indicated:

	Year ended December 31,		31,	Three Months ende March 31,	
	2020	2021	2022	2022	2023
_		(RMI	B in thousands)	
				(unaudited)	
Net (loss)/gain on disposal of subsidiaries or associates	(4,972)	17,194	8,532	8,532	_
Net (loss)/gain on disposal of long-term assets	(542)	2,864	2,549	_	223
Net foreign exchange (losses)/gains	(19,623)	1,709	(13,023)	510	1,957
Others	1,455	(855)	162	(61)	(435)
Total	(23,682)	20,912	(1,780)	8,981	1,745

Finance Income and Costs

Finance income mainly represents interest income from our bank deposits with financial institutions, and finance costs primarily consist of interest expenses of bank borrowings, interests charged to profit or loss over the lease period under certain lease arrangements pursuant to HKFRS 16 and interest expenses relating to our employee incentive plans and financial liability for redeemable rights. The following table sets forth a breakdown of our finance income and costs for the periods indicated:

	Year ended December 31,		31,	Three Montl March	
	2020	2021	2022	2022	2023
		(RMI	B in thousands)	
				(unaudited)	
Finance income					
Interest income	1,051	1,209	4,811	1,009	1,405
Finance costs					
Interest costs on bank borrowings	(17,431)	(16,393)	(23,417)	(4,988)	(6,324)
Interest costs on lease liabilities	(8,723)	(4,357)	(2,301)	(695)	(703)
Interest expenses for payables to					
eligible employees ⁽¹⁾	(2,218)	-	-	-	-
Interest expenses for financial					
liability for redeemable rights ⁽²⁾	(15,834)	(15,562)	(17,162)	(4,011)	(274)
Subtotal	(44,206)	(36,312)	(42,880)	(9,694)	(7,301)
Finance costs, net	(43,155)	(35,103)	(38,069)	(8,685)	(5,896)

⁽¹⁾ Pursuant to our restricted share scheme, we agreed to repurchase the restricted shares we granted to our employees at twice the cash we received from them if such employees resign after three years since the grant date but prior to the Listing. The difference between the grant date present value of the repurchase price and the subscription price paid by grantees is treated as cash-settled share-based payment, and is recognized over the three-year service period after the grant date. The finance cost in connection with the present value of the repurchase price was recorded as interest expenses payable to eligible employees accordingly. See note 31 to the Accountant's Report in Appendix I to this prospectus.

⁽²⁾ The redeemable rights will be automatically cancelled upon the Listing, and we are not expected to incur additional interest expenses for financial liability for redeemable rights thereafter. For details, see note 30 of the Accountant's Report in Appendix I to this prospectus.

Share of Losses from Investments Accounted for Using the Equity Method

Our shares of profit or loss from investment in associates and joint ventures mainly represent the aggregate share of our associates' and joint ventures' net profits or losses attributable to our interests in those associates and joint ventures. In 2020, 2021 and 2022 and the three months ended March 31, 2022 and 2023, our share of losses from investments accounted for using the equity method were RMB3.9 million, RMB4.1 million, RMB4.8 million, RMB1.3 million and RMB1.1 million, respectively. For details, see note 12 of the Accountant's Report in Appendix I to this prospectus.

Income Tax

In the three months ended March 31, 2022 and 2023, our income tax expenses were RMB0.8 million and RMB0.7 million, respectively. In 2021 and 2022, our income tax expenses was RMB1.9 million, and RMB5.0 million, respectively. In 2020, we had income tax credits of RMB4.3 million.

We are subject to income tax on an entity basis on profits arising in or derived from the jurisdictions in which our members are domiciled and operate. We are subject to various rates of income tax under different jurisdictions. The following sets forth our principal applicable taxes and tax rates:

Cayman Islands

Our Company is incorporated as an exempted company with limited liability under the Companies Act of Cayman Islands and is not subject to Cayman Islands income tax.

Mainland China

Our income tax provision in respect of our operations in the PRC was subject to a statutory tax rate of 25% on the assessable profits for the Track Record Period, based on the existing legislation, interpretations and practices in respect thereof.

Enterprises that qualify as "High and New Technology Enterprises" are entitled to a preferential rate of 15% for three years. On December 2, 2019, Neusoft Xikang Healthcare Technology Co., Ltd. was qualified as a High and New Technology Enterprise under the relevant PRC laws and regulations, and such qualification may be renewed every three years. This qualification expired on December 1, 2022, and we are currently in the renewal process and do not expect any material legal impediment to renewing such qualification.

Hong Kong

Our subsidiary incorporated in Hong Kong is subject to Hong Kong profit tax at a rate of 16.5% for taxable income earned in Hong Kong before April 1, 2018. Starting from the financial year commencing on April 1, 2018, the two-tiered profits tax regime took effect, under which the tax rate is 8.25% for assessable profits on the first HK\$2 million and 16.5% for any assessable profits in excess of HK\$2 million.

No Hong Kong profit tax was provided for as there was no estimated assessable profit that was subject to Hong Kong profits tax during the Track Record Period.

RESULTS OF OPERATIONS

Comparisons between the Three Months Ended March 31, 2023 and the Three Months Ended March 31, 2022

Revenue from contracts with customers

Our revenue decreased by 22.8% to RMB82.2 million in the three months ended March 31, 2023 from RMB106.5 million in the same period of 2022, mainly attributable to decreases in the revenue from our cloud hospital platform services and smart healthcare products.

Cloud Hospital Platform Services

Revenue generated from our cloud hospital platform services segment decreased by 32.1% to RMB9.3 million in the three months ended March 31, 2023 from RMB13.7 million in the same period of 2022, mainly attributable to fewer project opportunities and delays in project execution with local governments during the recovery period post the COVID-19 pandemic. In particular, after the Chinese government has adjusted its pandemic prevention policies since late 2022, the local governments allocated less budget to development of digital healthcare infrastructure as they transition out of the pandemic, which has resulted in fewer project opportunities in relation to our cloud hospital platform services. Meanwhile, there had been a noticeable uptick in infections within the population since the policy adjustment, leading to delays in overall project execution timetable that affected the project delivery in the first quarter of 2023.

Internet Medical Services

Revenue generated from our Internet medical services segment increased by 12.5% to RMB33.0 million in the three months ended March 31, 2023 from RMB29.4 million in the same period of 2022, mainly attributable to our marketing and operations efforts, which led to increases in the volume of remote medical services and Internet home care services. The increase in the volume of remote medical services was mainly due to an increase in demand for remote consultations; and the increase in the volume of Internet home care services was mainly as a result of our cooperation with provincial health administrations in expanding coverage of Internet home care services in Zhejiang province.

Health Management Services

Revenue generated from our health management services segment increased by 71.1% to RMB35.4 million in the three months ended March 31, 2023 from RMB20.7 million in the same period of 2022, mainly attributable to the recovery of our health management service business, as we suspended the operations of our health management centers in the first quarter of 2022 as affected by the COVID-19 pandemic, whereas we resumed normal operations at our health management centers in the first quarter of 2023.

Smart Healthcare Products

Revenue generated from our smart healthcare products segment decreased by 89.6% to RMB4.5 million in the three months ended March 31, 2023 from RMB42.8 million in the same period of 2022, mainly attributable to the decrease in the number of projects we delivered in the three months ended March 31, 2023. Such decrease is driven by decreased or delayed effort by customers in the provision of smart healthcare products at the primary medical institutions, while we had also become more selective in project bidding in the first quarter of 2023. Certain customers reduced purchases of, or postponed project bidding in relation to purchases of, smart healthcare products in the first quarter of 2023, as they allocated less budget to such purchases during the post-pandemic transition.

Cost of sales and services

Our cost of sales and services decreased by 36.8% to RMB59.6 million in the three months ended March 31, 2023 from RMB94.4 million in the same period of 2022, mainly in line with the decrease in our revenue from contracts with customers.

Cloud Hospital Platform Services

Cost of sales and services of our cloud hospital platform services segment decreased by 34.0% to RMB4.8 million in the three months ended March 31, 2023 from RMB7.3 million in the same period of 2022, mainly in line with the decrease in our revenue from this business.

Internet Medical Services

Cost of sales and services of our Internet medical services segment increased by 11.3% to RMB28.4 million in the three months ended March 31, 2023 from RMB25.5 million in the same period of 2022, mainly attributable to the increased volume of services we provided, in line with the increase in our revenue from this business.

Health Management Services

Cost of sales and services of our health management services segment remained relatively stable at RMB22.6 million in the three months ended March 31, 2023 and RMB21.2 million in the same period of 2022, since the costs of our health management services segment were largely fixed costs, which remained relatively stable regardless of the changes in the scale of our health management services business.

Smart Healthcare Products

Cost of sales and services of our smart healthcare products segment decreased by 90.6% to RMB3.8 million in the three months ended March 31, 2023 from RMB40.4 million in the same period of 2022, mainly in line with the decrease in our revenue from this business.

Gross profit and gross margin

As a result of the foregoing, our gross profit increased by 86.3% to RMB22.5 million in the three months ended March 31, 2023 from RMB12.1 million in the same period of 2022.

Our gross margin increased to 27.4% in the three months ended March 31, 2023 from 11.4% in the same period of 2022, mainly attributable to the substantial increase in the gross profit of our health management services segment.

Cloud Hospital Platform Services

Gross margin of our cloud hospital platform services segment remained relatively stable at 48.1% in the three months ended March 31, 2023 and 46.6% in the same period of 2022.

Internet Medical Services

Gross margin of our Internet medical services segment remained relatively stable at 13.9% in the three months ended March 31, 2023 and 13.0% in the same period of 2022.

Health Management Services

Gross margin of our health management services segment increased to 36.2% in the three months ended March 31, 2023 from negative 2.4% in the same period of 2022, mainly because the growth of revenue that outpaced the growth of cost of sales. In particular, we achieved an increase in our revenue from this business, as our health management centers resumed normal operations (which means working hours of these centers return to pre-pandemic levels, and health check-up services can be provided according to appointment schedules without substantial delays) in the first quarter of 2023 whereas we suspended the operations of these centers in the first quarter of 2022.

Smart Healthcare Products

Gross margin of our smart healthcare products segment increased to 14.6% in the three months ended March 31, 2023 from 5.6% in the same period of 2022, mainly attributable to our competitive pricing strategies in the first quarter of 2022 to increase our market presence of our smart healthcare products, whereas we had become more selective in project bidding by putting more weight on the potential profitability of projects in the first quarter of 2023.

Selling and marketing expenses

Our selling and marketing expenses decreased by 27.7% to RMB22.1 million in the three months ended March 31, 2023 from RMB30.5 million in the same period of 2022, mainly attributable to decreases in: (i) our share-based compensation, as we granted Pre-IPO SOS Options before July 2021 and recognized a majority of share-based compensation expenses by the end of 2022; and (ii) our employee benefits expenses, primarily due to a decrease in the number of our selling and marketing personnel.

Research and development expenses

Our research and development expenses decreased by 36.9% to RMB14.0 million in the three months ended March 31, 2023 from RMB22.3 million in the same period of 2022, mainly attributable to the decreases in: (i) our employee benefits expenses and travelling, entertainment, service fee and general office expenses, primarily due to a decrease in the number of our research and development personnel; and (ii) our share-based compensation, as we granted Pre-IPO SOS Options before July 2021 and recognized a majority of share-based compensation expenses by the end of 2022.

Administrative expenses

Our administrative expenses decreased by 36.0% to RMB27.9 million in the three months ended March 31, 2023 from RMB43.6 million in the same period of 2022, mainly attributable to the decreases in: (i) our share-based compensation, as we granted Pre-IPO SOS Options before July 2021 and recognized a majority of share-based compensation expenses by the end of 2022; and (ii) our employee benefits expenses, primarily due to a decrease in the number of our administrative personnel and optimization of our compensation packages.

Other income

Our other income decreased by 84.1% to RMB0.5 million in the three months ended March 31, 2023 from RMB2.9 million in the same period of 2022, mainly attributable to decreased government grants.

Other gains, net

Our net other gains decreased by 80.6% to RMB1.7 million in the three months ended March 31, 2023 from RMB9.0 million in the same period of 2022, primarily due to disposal of certain subsidiary in the first quarter of 2022, which did not occur in the first quarter of 2023.

Finance costs, net

Our net finance costs decreased by 32.1% to RMB5.9 million in the three months ended March 31, 2023 from RMB8.7 million in the same period of 2022, mainly attributable to a decrease in interest expenses related to redeemable rights, partially offset by an increase in interest costs on bank borrowings.

Share of losses from investments accounted for using the equity method

Our share of losses from investments accounted for using the equity method remained relatively stable at RMB1.1 million in the three months ended March 31, 2023 and RMB1.3 million in the same period of 2022.

Income tax expense

Our income tax expense decreased by 12.7% to RMB0.7 million in the three months ended March 31, 2023 from RMB0.8 million in the same period of 2022, mainly attributable to a decrease in deferred income tax credit or expense.

Loss for the year

As a result of the foregoing, our loss for the year decreased by 44.3% to RMB47.2 million in the three months ended March 31, 2023 from RMB84.8 million in the same period of 2022.

Comparisons between 2022 and 2021

Revenue from contracts with customers

Our revenue increased by 11.9% to RMB687.4 million in 2022 from RMB614.3 million in 2021, attributable to the increases in the revenue from our Internet medical services and smart healthcare products.

Cloud Hospital Platform Services

Revenue generated from our cloud hospital platform services segment decreased slightly to RMB122.4 million in 2022 from RMB128.0 million in 2021, mainly because certain milestones were not achieved on time due to adverse impacts caused by the COVID-19

pandemic in 2022, which delayed revenue recognition. During the COVID-19 pandemic, we also experienced heightened competition as certain market participants adopted aggressive pricing strategies when faced with difficult market conditions caused by the COVID-19 pandemic.

Internet Medical Services

Revenue generated from our Internet medical services segment increased by 47.6% to RMB137.8 million in 2022 from RMB93.4 million in 2021, primarily as the volume of the Internet medical services we provided increased from approximately 5.1 million in 2021 to approximately 8.9 million in 2022, mainly attributable to our increased efforts on local operations to stimulate the activeness of medical institutions using the Internet medical services.

Health Management Services

Revenue generated from our health management services segment decreased by 13.2% to RMB209.2 million in 2022 from RMB240.9 million in 2021, primarily because we suspended the operations of eight medical institutions for different durations in the first three quarters of 2022 due to the COVID-19 outbreaks in Shanghai, Shenyang, Chongqing, Xi'an, Hefei, Dandong, Fuzhou and Chengdu in the period. During such period, customer demand for routine health management services such as health check-ups reduced, resulting in more intensive competition for customer base among health management service providers.

Smart Healthcare Products

Revenue generated from our smart healthcare products segment increased by 43.4% to RMB218.0 million in 2022 from RMB152.0 million in 2021, primarily due to the delivery of more projects in 2022. We secured a major contract with a medical institution in 2022, under which we provided solutions for customized smart healthcare products, primarily for remote medical services.

Cost of sales and services

Our cost of sales and services increased by 16.9% to RMB519.0 million in 2022 from RMB444.1 million in 2021, which is largely in line with our increase in revenue from contracts with customers.

Cloud Hospital Platform Services

Cost of sales and services of our cloud hospital platform services segment remained relatively stable at RMB65.8 million in 2022 and RMB68.5 million in 2021, respectively, which is in line with our revenue from cloud hospital platform services.

Internet Medical Services

Cost of sales and services of our Internet medical services increased by 40.7% to RMB121.0 million in 2022 from RMB86.0 million in 2021, which is mainly due to the increased volume of services we provided in 2022.

Health Management Services

Cost of sales and services of our health management services segment decreased by 13.7% to RMB131.6 million in 2022 from RMB152.5 million in 2021, primarily due to the decreases in: (i) revenue generated from this segment as we suspended the operations of eight medical institutions in the first three quarters of 2022 due to the COVID-19 outbreaks; (ii) employee benefit costs as we disposed some of our medical institutions in May 2021 and January 2022; and (iii) depreciation of property, plant and equipment as we continue to use the fully depreciated assets.

Smart Healthcare Products

Cost of sales and services of our smart healthcare products segment increased 46.4% to RMB200.5 million in 2022 from RMB137.0 million in 2021, which is largely in line with our increased revenue of this segment.

Gross profit and gross margin

As a result of the foregoing, our gross profit decreased to RMB168.5 million in 2022 from RMB170.2 million in 2021.

Our gross margin decreased slightly to 24.5% in 2022 from 27.7% in 2021, mainly due to a change to our revenue mix. In particular:

Cloud Hospital Platform Services

Gross margin of our cloud hospital platform services segment remained relatively stable at 46.4% in 2021 and 46.2% in 2022.

Internet Medical Services

Gross margin of our Internet medical services segment increased to 12.2% in 2022 from 7.9% in 2021, primarily as (i) we gradually reduced the portion of free services or offered fewer discounts in cities which we have a longer period of operation; and (ii) we generated more platform management fees from third-party medical institutions as a percentage of service fees received by such medical institutions from patients on a net basis, which were higher-margin in nature.

Health Management Services

Gross margin of our health management services segment remained relatively stable at 36.7% in 2021 and 37.1% in 2022.

Smart Healthcare Products

Gross margin of our smart healthcare products segment decreased to 8.0% in 2022 from 9.9% in 2021, primarily due to our competitive pricing strategies facing market competition and customers' increasing bargaining power on pricing.

Selling and marketing expenses

Our selling and marketing expenses decreased by 7.2% to RMB126.1 million in 2022 from RMB135.8 million in 2021, primarily due to a decrease in our share-based compensation expenses due to our issuance of Pre-IPO SOS Options to our selling and marketing employees in January 2021.

Research and development expenses

Our research and development expenses decreased by 8.6% to RMB79.0 million in 2022 from RMB86.4 million in 2021, primarily due to a decrease in our share-based compensation expenses due to our issuance of Pre-IPO SOS Option to our research and development employees in January 2021.

Administrative expenses

Our administrative expenses decreased by 34.6% to RMB139.4 million in 2022 from RMB213.3 million in 2021, primarily due to the decrease in our share-based compensation expenses due to our issuance of Pre-IPO SOS Options to our administrative employees in January 2021, partially offset by a decrease in the listing expenses for the proposed Global Offering.

Other income

Our other income increased by 31.8% to RMB18.9 million in 2022 from RMB14.4 million in 2021, primarily due to increased government grants as we completed a project which was entitled to a relatively large amount of government grants in 2022.

Other losses/gains, net

We recorded net other losses of RMB1.8 million in 2022, changed from net other gains of RMB20.9 million in 2021, primarily because the net foreign exchange losses increased due to the fluctuation of foreign exchange rates in 2022.

Finance costs, net

Our net finance costs remained relatively stable at RMB38.1 million in 2022 and RMB35.1 million in 2021.

Share of losses from investments accounted for using the equity method

Our share of losses from investments accounted for using the equity method remained relatively stable at RMB4.1 million and RMB4.8 million in 2021 and 2022, respectively.

Income tax expense

Our income tax expense increased significantly to RMB5.0 million in 2022 from RMB1.9 million in 2021, primarily attributable to income tax expenses incurred by our subsidiaries that became profitable in 2022.

Loss for the year

As a result of the foregoing, our loss for the year decreased by 17.5% to RMB243.3 million in 2022 from RMB294.7 million in 2021.

Comparisons between 2021 and 2020

Revenue from contracts with customers

Our revenue increased by 22.1% to RMB614.3 million in 2021 from RMB503.0 million in 2020, attributable to the increases in revenue from all of our business segments in 2021.

Cloud Hospital Platform Services

Revenue generated from our cloud hospital platform services segment increased by 62.8% to RMB128.0 million in 2021 from RMB78.6 million in 2020, primarily due to the increased cooperation with local governments and medical institutions.

Internet Medical Services

Revenue generated from our Internet medical services segment increased by 69.7% to RMB93.4 million in 2021 from RMB55.1 million in 2020, primarily as the volume of the Internet medical services we provided increased from approximately 3.6 million in 2020 to approximately 5.1 million in 2021, mainly attributable to our adoption of competitive pricing strategies, such as discounts on online consultation services, and due to an increased number of medical institutions connected to our platforms, which led to increases in the volumes of services.

Health Management Services

Revenue generated from our health management services segment increased by 8.3% to RMB240.9 million in 2021 from RMB222.5 million in 2020 as the volume of such services increased from approximately 0.48 million in 2020 to approximately 0.53 million in 2021.

Smart Healthcare Products

Revenue generated from our smart healthcare products segment remained relatively stable at RMB152.0 million in 2021 and RMB146.9 million in 2020.

Cost of sales and services

Our cost of sales and services increased by 20.4% to RMB444.1 million in 2021 from RMB368.9 million in 2020, which is largely in line with our increase in revenue from contracts with customers.

Cloud Hospital Platform Services

Cost of sales and services of our cloud hospital platform services segment increased by 40.9% to RMB68.5 million in 2021 from RMB48.6 million in 2020, primarily due to an increase in our cost of sales of hardware, software and others as well as raw materials used, which grew at a slower pace compared to the increase in our revenue for this segment.

Internet Medical Services

Cost of sales and services of our Internet medical services segment increased by 68.8% to RMB86.0 million in 2021 from RMB51.0 million in 2020, which is mainly due to the increased volume of services we provided in 2021.

Health Management Services

Cost of sales and services of our health management services segment remained relatively stable at RMB152.5 million in 2021 and RMB150.3 million in 2020, which is primarily due to the increase in our employee benefit expenses, as we enjoyed government relief related to the COVID-19 pandemic in 2020 partially offset by the decrease in depreciation of property, plant and equipment as we continue to use the fully depreciated assets.

Smart Healthcare Products

Cost of sales and services of our smart healthcare products segment increased by 15.1% to RMB137.0 million in 2021 from RMB119.0 million in 2020, primarily due to an increase in our cost of sales of hardware, software and others as well as raw materials used.

Gross profit and gross margin

As a result of the foregoing, our gross profit increased to RMB170.2 million in 2021 from RMB134.1 million in 2020.

Our gross margin increased to 27.7% in 2021 from 26.7% in 2020, primarily due to the substantial increase in the gross profit of our cloud hospital platform services segment and our health management services segment. In particular:

Cloud Hospital Platform Services

Gross margin of our cloud hospital platform services segment increased to 46.4% in 2021 from 38.1% in 2020, primarily due to the gross margin of certain projects which generally improved in 2021 mainly due to stronger brand awareness and higher customer recognition, and these projects accounted for the majority of the total revenue of this segment.

Internet Medical Services

Gross margin of our Internet medical services segment remained relatively stable at 7.9% in 2021 and 7.4% in 2020.

Health Management Services

Gross margin of our health management services segment increased to 36.7% in 2021 from 32.4% in 2020, primarily because the growth of revenue outpaced the growth of cost of sales.

Smart Healthcare Products

Gross margin of our smart healthcare products segment decreased to 9.9% in 2021 from 19.0% in 2020, mainly due to our competitive pricing strategies to increase our market presence in primary medical institutions and hospitals, which we believe will allow us to generate additional synergy from the cloud hospital platform services and Internet medical services in the long term.

Selling and marketing expenses

Our selling and marketing expenses increased by 40.4% to RMB135.8 million in 2021 from RMB96.7 million in 2020, primarily due to the increase in our share-based compensation and increase in employee benefits.

Research and development expenses

Our research and development expenses increased by 29.4% to RMB86.4 million in 2021 from RMB66.8 million in 2020, primarily due to the increase in our share-based compensation.

Administrative expenses

Our administrative expenses increased by 88.0% to RMB213.3 million in 2021 from RMB113.5 million in 2020, primarily due to the increase in our share-based compensation.

Other income

Our other income decreased by 58.1% to RMB14.4 million in 2021 from RMB34.3 million in 2020, primarily due to decreased government grants as we completed fewer projects which were entitled to government grants in 2021.

Other losses/gains, net

We recorded net other gains of RMB20.9 million in 2021, changed from net other losses of RMB23.7 million in 2020, primarily because we recognized gains from the disposal of our subsidiaries in 2021, while we recognized losses from the disposal of our subsidiaries in 2020.

Finance costs, net

Our net finance costs decreased by 18.7% to RMB35.1 million in 2021 from RMB43.2 million in 2020, primarily due to decreases in: (i) interest costs on lease liabilities, as we terminated and modified leasing contracts in relation to our disposal of subsidiaries; (ii) interest expenses for payables to eligible employees, as we do not have new restricted stock plans; and (iii) interest costs on bank borrowings, as we repaid certain of our then-outstanding bank borrowings.

Share of losses from investments accounted for using the equity method

Our share of losses from investments accounted for using the equity method remained relatively stable at RMB3.9 million and RMB4.1 million in 2020 and 2021, respectively.

Income tax expense

Our income tax expense increased significantly to RMB1.9 million in 2021 from a tax credit of RMB4.3 million in 2020, primarily because of the utilization of previously unrecognized tax losses in 2021.

Loss for the year

As a result of the foregoing, our loss for the year increased by 48.3% to RMB294.7 million in 2021 from RMB198.8 million in 2020.

DESCRIPTION OF CERTAIN COMPONENTS OF OUR CONSOLIDATED STATEMENTS OF FINANCIAL POSITION

The following table sets forth the components of our consolidated statements of financial position as of the dates indicated:

	As of December 31,			As of March 31,
_	2020	2021	2022	2023
-		(RMB in thou	isands)	
Non-current assets				
Property, plant and equipment	132,022	33,868	28,789	25,425
Right-of-use assets	100,206	47,098	52,271	54,820
Intangible assets Deferred income tax assets	2,935 5,160	4,428 3,331	3,847	3,596
Investments accounted for using the equity	,	,	1,189	1,182
method	101,344	196,680	191,918	190,792
Long-term trade receivables ⁽¹⁾	-	34,468	19,309	17,395
Prepayments	1,453	636	718	732
Total non-current assets	343,120	320,509	298,041	293,942
Current assets				
Inventories	8,805	21,886	18,453	22,531
Assets recognized from costs to				
fulfil a contract	1,140	7,526	8,768	10,713
Contract assets	7,781	4,773	6,621	4,922
Trade receivables	124,441	167,958	151,143	155,610
profit or loss	27,690	_	_	_
Other receivables	38,694	43,660	31,766	32,125
Prepayments	4,934	11,105	12,059	5,957
Other current assets	4,154	4,522	55,830	31,988
Cash and cash equivalents	391,681	364,737	350,748	275,503
Restricted deposits	495	171	1,016	982
Assets classified as held for sale	1,706			
Total current assets	611,521	626,338	636,404	540,331
Non-current liabilities				
Borrowings	239,870	389,590	509,420	509,360
Other payables	300	_	-	-
Long-term trade payables	-	-	1,900	-
Lease liabilities	101,662	30,451	35,114	40,915
Contract liabilities	_	12,233	10,951	11,364
Deferred income	15,704	11,898	6,680	6,880
Deferred income tax liabilities	477	516	267	489
Financial liability for redeemable rights	301,417	309,914	356,228	351,751
Total non-current liabilities	659,430	754,602	920,560	920,759

⁽¹⁾ The long-term trade receivables are related to the sales of certain smart healthcare products (mainly including computed tomography scanner and digital angiography machine) from us to certain medical institutions. According to the payment terms of the relevant contracts, the total consideration of such sales will be collected within five years. We agreed with the payment term of five years as we plan to leverage the sales of smart healthcare products as an entry point to establish cooperation with such medical institutions and establish and expand our Internet medical services with such medical institutions.

	As of December 31,			As of March 31,
_	2020	2021	2022	2023
_	(RMB in thousands)			
Current liabilities				
Short-term borrowings	71,118	460	280	280
Contract liabilities	41,647	38,496	40,857	36,005
Trade payables	117,274	199,996	234,110	193,829
Other payables and accruals	163,260	186,153	158,263	149,535
Lease liabilities	31,128	34,718	26,510	21,374
Advances from third parties	1,000	_	_	-
Other current liabilities	190	58	33	64
Total current liabilities	425,617	459,881	460,053	401,087

Property, Plant and Equipment

Our property, plant and equipment mainly consists of buildings, electronic equipment, office furniture and others, assets under construction and leasehold improvement.

As of December 31, 2020, 2021 and 2022 and March 31, 2023, our property, plant and equipment was RMB132.0 million, RMB33.9 million, RMB28.8 million and RMB25.4 million, respectively. The decrease in our property, plant and equipment as of December 31, 2021 compared to December 31, 2020 was primarily due to our reduced equity interests in Neusoft Consulting from 100% to 49%, which became an associate of our Group. Our property, plant and equipment decreased slightly from RMB33.9 million as of December 31, 2021 to RMB28.8 million as of December 31, 2022 due to depreciation. The decrease in our property, plant and equipment as of March 31, 2023 compared to December 31, 2022 was primarily due to depreciation.

Investments Accounted Using the Equity Method

The investments accounted for using the equity method mainly represents our investments in associates during the Track Record Period. Since we have seat(s) in or appoint member(s) to the board or investment decision committee of our associates, we are considered to have significant influence but not control over the associates.

We have instituted internal policies regulating our investments, such as setting up joint ventures and holding equity interests in other companies. By carrying out long-term investments compatible with our development strategies, we aim to facilitate the growth of our solutions and create more synergies between our investments and business. Our investment policies mainly focus on serving our cloud hospital platform business. For each investment project, we carefully select suitable members from several departments to conduct research on the feasibility of the project. The investment project research team comprises: (i) experts from the business department with abundant experience and knowledge in the digital healthcare services market; (ii) members from the legal department with legal qualifications and relevant experience; and (iii) members from the finance department with accounting qualifications and relevant experience, among others. If necessary, we will engage independent professional agencies to help us with investment projects.

As of December 31, 2020, 2021 and 2022 and March 31, 2023, our investments accounted for using the equity method were RMB101.3 million, RMB196.7 million, RMB191.9 million and RMB190.8 million, respectively. The increase in our investments accounted for using the equity method as of December 31, 2021 compared to December 31, 2020 was primarily due to our reduced equity interests in Neusoft Consulting from 100% to 49%, which became an associate of our Group. Our investments accounted for using the equity stable as of March 31, 2023, December 31, 2022 and December 31, 2021.

The following table sets forth the movements in our investments accounted for using the equity method for the periods indicated:

	Year en	ded December	31,	Three Mont March	
	2020	2021	2022	2022	2023
		(RM)	B in thousands))	
				(unaudited)	
At beginning of the year/period	7,634	101,344	196,680	196,680	191,918
Additions ⁽¹⁾	100,000	99,484	-	-	_
Share of loss from investments in					
associates	(3,164)	(4,148)	(4,762)	(1,344)	(1,126)
Disposal of associates ⁽²⁾	(3,126)				
At end of the year/period	101,344	196,680	191,918	195,336	190,792

⁽¹⁾ On February 17, 2020, we entered into an investment agreement with Dalian Xikang Yunshe Development Co., Ltd. ("Dalian Yunshe") and we subscribed for 11.83% equity interests of Dalian Yunshe. We fully paid cash consideration equivalent to approximately RMB100.0 million on December 28, 2020. Since we have appointed one member in the board of director of Dalian Yunshe, we are considered to have significant influence but not control over this associate.

On April 20, 2021, Jiangsu Lixin Technology Development Co., Ltd. ("Jiangsu Lixin") entered into an investment agreement with Neusoft Xikang Healthcare Technology Co., Ltd. and Neusoft Consulting. Jiangsu Lixin subscribed for 51% equity interests of Neusoft Consulting through capital increase of RMB98.4 million. As a result, our interest in Neusoft Consulting decreased from 100% to 49%, and Neusoft Consulting became an associate of our Group since then.

(2) We directly hold ordinary shares in Shanghai Lanxi Health Service Co., Ltd. ("Shanghai Lanxi"), Shanghai Shuoyuan Health Management Co., Ltd. ("Shanghai Shuoyuan") and Dalian Yunshe, and are entitled to nominate two members in the board of director of such companies pursuant to the shareholders agreements.

No impairment on our investment in associates was recognized because: (i) our Directors did not identify any impairment indicator and considered not necessary to recognize impairment of our investment in Dalian Yunshe as we invested in Dalian Yunshe based on the valuation report issued by an independent appraiser, and Dalian Yunshe recorded a net cash inflow in operating activities in 2020 and has no adverse changes since our investment. In addition, revenue of Dalian Yunshe increased by 16.2% in 2021 as compared to the same in 2020 and revenue of Dalian Yunshe also increased by 23.5% in 2022 as compared to the same in 2021; (ii) our Directors did not identify any impairment indicator and considered not necessary to recognize impairment of our investment in Shanghai Lanxi because it is estimated that Shanghai Lanxi would achieve improving financial performance in the year ending December 31, 2023; (iii) Shanghai Shuoyuan was liquidated in 2020; and (iv) our directors did not identify any impairment indicator and considered not necessary to recognize impairment of investment in Neusoft Consulting. Jiangsu Lixin subscribed for 51% equity interest of Neusoft Consulting through capital increase of RMB98.4 million in 2021 based on the valuation report issued by an independent appraiser. The business and operation of Neusoft Consulting remained stable. The primary asset of Neusoft Consulting is a real property located in Zhangjiang, Shanghai, the market value of which also remained stable. We therefore believe that there has been no adverse changes since the valuation.

Contract Assets

Our contract assets represent our right to consideration for work we have completed but have not billed to our customers, arising from our cloud hospital platform services, Internet medical services and health management services and smart healthcare products. The following table sets forth our contract assets as of the dates indicated:

	As of December 31,			As of March 31,	
	2020	2021	2022	2023	
Contract assets from					
- Cloud hospital platform services	5,783	1,321	4,694	4,615	
- Internet medical services	-	-	-	-	
– Health management services	-	-	-	-	
- Smart healthcare products	2,786	4,280	4,311	2,335	
Less: allowance for impairment of contract assets	(788)	(828)	(2,384)	(2,028)	
Total	7,781	4,773	6,621	4,922	

As of December 31, 2020, 2021 and 2022 and March 31, 2023, our contract assets were RMB7.8 million, RMB4.8 million, RMB6.6 million and RMB4.9 million, respectively. The decrease in our contract assets as of December 31, 2021 compared to December 31, 2020 was primarily due to the reclassification to trade receivables after fulfilling all performance obligations to customers. The increase in our contract assets as of December 31, 2022 compared to December 31, 2021 was primarily due to an increase in the warranty deposit related to projects of cloud hospital platform services delivered in 2022. The decrease in our contract assets as of March 31, 2023 compared to December 31, 2022 was primarily due to the reclassification to trade receivables after fulfilling all performance.

Of the RMB4.9 million in contract assets after impairment allowance as of March 31, 2023, RMB1.5 million, or 30.5%, had been settled as of July 31, 2023. Among the subsequently settled contract assets of RMB1.5 million as of July 31, 2023, RMB1.0 million or 21.8%, was from our cloud hospital platform services, and RMB0.5 million or 21.3%, was from our smart healthcare products, respectively.

Trade Receivables

Our trade receivables represent amounts due from third-party customers for services performed in the ordinary course of business. The following table sets forth our trade receivables as of the dates indicated:

	As	As of March 31,				
	2020	2021	2023			
	(RMB in thousands)					
Trade receivables from contracts with customers						
– Third parties	162,985	223,001	236,811	236,569		
– Related parties	9,670	14,836	10,971	14,426		
Less: allowance for impairment of						
trade receivables	(48,214)	(69,879)	(96,639)	(95,385)		
Total	124,441	167,958	151,143	155,610		

As of December 31, 2020, 2021 and 2022 and March 31, 2023, our trade receivables were RMB124.4 million, RMB168.0 million, RMB151.1 million and RMB155.6 million, respectively. The increases in our trade receivables as of December 31, 2020 and 2021 were generally in line with our revenue growth. The decrease in our trade receivables as of December 31, 2022 compared to 2021, was primarily due to an increase in the allowance for impairment of trade receivables as of December 31, 2022, mainly due to the temporary payment delay from government customers of our cloud hospital platform services and smart healthcare products as they prioritized combating COVID-19 in their resource allocation. Our trade receivables remained relatively stable as of December 31, 2022 and March 31, 2023.

The credit terms given to trade customers are determined on an individual basis. The normal credit period of trade receivables related to Internal medical services and health management services is mainly within 90 days, while the normal credit period of trade receivables related to cloud hospital platform services and smart healthcare products is mainly within one year. The ageing analysis of our trade receivables based on invoice date is as follows:

	As	As of March 31,		
	2020	2021	2022	2023
		(RMB in thou	sands)	
– Up to 3 months	83,669	118,727	91,131	32,768
- 3 months to 1 year	26,230	37,267	37,510	78,440
– 1-2 years	35,318	33,171	53,334	81,213
– 2-3 years	4,606	23,648	20,793	14,852
– 3-4 years	1,094	2,768	20,999	19,614
– 4-5 years	1,218	532	2,156	2,212
– Over 5 years	20,520	21,724	21,859	21,896
Less: allowance for impairment of				
trade receivables	(48,214)	(69,879)	(96,639)	(95,385)
Total	124,441	167,958	151,143	155,610

Of the RMB155.6 million in trade receivables after impairment allowance as of March 31, 2023, RMB59.0 million, or 37.9%, had been settled as of July 31, 2023. Among the subsequently settled trade receivables of RMB59.0 million as of July 31, 2023, RMB15.8 million, or 48.1%, aged within three months, RMB22.7 million, or 28.9%, aged from three months to one year, RMB16.5 million, or 20.2%, aged from one to two years, RMB1.8 million, or 12.4%, aged from two to three years, and RMB2.2 million, or 11.2%, aged from three to four years, respectively.

During the Track Record Period, most of our trade receivables were outstanding for less than one year. The following table sets forth the turnover days of our trade receivables for the periods indicated:

	Year ended December 31,			Three Months ended March 31,	
	2020	2021	2022	2023	
		(d	ays)		
Trade receivables turnover days ⁽¹⁾ Trade receivables and contract assets	85	86	84	168	
turnover days ^{(2)}	89	89	87	174	

⁽¹⁾ Trade receivables turnover days equal the average of the opening and closing balances of trade receivables divided by total revenue from contracts with customers for the same period and multiplied by 360 days for 2020, 2021 and 2022 or 90 days for the three months ended March 31, 2023.

⁽²⁾ Trade receivables and contract assets turnover days equal the average of the opening and closing balances of trade receivables and contract assets divided by total revenue from contracts with customers for the same period and multiplied by 360 days for 2020, 2021 and 2022 or 90 days for the three months ended March 31, 2023.

Our trade receivables turnover days remained relatively stable at 85, 86 and 84 in 2020, 2021 and 2022, respectively. Our trade receivables turnover days increased to 168 in the three months ended March 31, 2023, mainly because we typically record a relatively lower portion of revenue in the first quarter of a year and government customers typically settle trade receivables towards the end of a year.

Our trade receivables and contract assets turnover days remained relatively stable at 89, 89 and 87 in 2020, 2021 and 2022, respectively. Our trade receivables and contract assets turnover days increased to 174 in the three months ended March 31, 2023, mainly because we typically record a relatively lower portion of revenue in the first quarter of a year and government customers typically settle trade receivables towards the end of a year.

We seek to maintain strict control over our outstanding trade receivables to minimize credit risk. We have established dedicated teams responsible for monitoring and collecting outstanding trade receivables on an ongoing basis, and hold monthly meetings to review the collection process. We have also implemented policies to enhance trade receivables collection, including customer credit ratings and management procedures to minimize our credit risk exposure. For trade receivables, we have applied the simplified approach in HKFRS 9 to measure the loss allowance at lifetime expected credit losses. Trade receivables are grouped based on the days past due to measure the expected credit losses. In determining whether a counterparty has good credit, we make reference to external credit ratings and historical observed default rates over the expected life. We also adjust historical loss rates based on expected changes in factors including the growth rate of China's GDP, the nominal CAGR of China's medical and healthcare industries, the growth rate of China's real government consumption and China's unemployment rate, which we consider to be the most relevant factors. In accordance with HKFRS 9, we have made provision of 3.3%, 29.5%, 100.0%, 100.0%, 100.0% and 100.0% of the trade receivables related to Internet medical services and health management services aged up to one year, from one to two years, from two to three years, from three to four years, from four to five years and over five years as of March 31, 2023, respectively. We have also made provision of 54.8%, 89.5%, 97.4%, 100.0% and 100.0% of the trade receivables related to cloud hospital platform services and smart healthcare products aged from one to two years, from two to three years, from three to four years, from four to five years and over five years as of March 31, 2022, respectively. For details, see note 22 of the Accountant's Report in Appendix I to this Prospectus. Based on the foregoing and the due diligence conducted, our Directors and the Sole Sponsor have found no evidence to suggest that the outstanding trade receivables aged over the credit period are irrecoverable and, as such, are of the view that no further impairment is necessary.

Other Receivables

Our other receivables primarily comprise receivables due from related parties and third parties, deposits, advances to staff and equity transfer receivables. The following table sets forth our prepayments and other receivables as of the dates indicated:

	As	As of March 31,		
	2020	2021	2022	2023
		(RMB in thou	sands)	
Receivables from third parties ⁽¹⁾	28,111	_	_	_
Deposits	16,779	15,766	15,148	15,047
Payments on behalf of other company in relation to purchase of equipment ⁽²⁾	5,588	_	_	_
Advance to staff	2,727	2,515	1,576	1,674
Equity transfer receivables	2,500	30,130	30,130	30,130
Others	1,518	4,165	3,797	4,198
Less: allowance for impairment of other receivables	(18,529)	(8,916)	(18,885)	(18,924)
Total	38,694	43,660	31,766	32,125

⁽¹⁾ To further strengthen our capabilities for delivering quality cardiology healthcare as part of our remote digital clinic services, we purchased a small amount of healthcare products from suppliers starting in 2020 and sold to a total of 13 Chinese distributors, who then resold such healthcare products to several medical institutions that collaborated with us in building and operating cardiology consortiums. The relevant healthcare products are delivered from the suppliers to the distributors directly without our discretion. We charge a surcharge that averaged approximately 3.0%. As such, we were deemed to be acting as an agent in the arrangement, and only the surcharge was recognized as our revenue. In 2020, revenue generated from such arrangement was RMB0.8 million, accounting for approximately 0.6% of the revenue from our smart healthcare products to the relevant distributors, we record receivables from third parties, and payables to third parties that equal the amount of receivables plus the surcharge. We only make payments to the relevant suppliers after our receipt of payments from the relevant distributors. We expect to continue such arrangement in a small size going forward, and believe that its impact on our financial results remained insignificant due to its limited size.

(2) In order to support the development of a primary medical institution in Shenyang for the purposes of accumulating patient base and strengthen the local service capabilities for the potential opportunities to develop our Internet medical services with such medical institution, we purchased medical equipment on behalf of such medical institution in 2020. In 2021, the medical institution suffered financial difficulties and was liquidated. The balance of payments on behalf of other company in relation to purchase of equipment was RMB5.6 million as of December 31, 2020 and no other additional purchases were made in 2021. In 2021, we provided full provision on the relevant outstanding balances of RMB5.6 million as of December 31, 2020.

As of December 31, 2020, 2021 and 2022 and March 31, 2023, our other receivables were RMB38.7 million, RMB43.7 million, RMB31.8 million and RMB32.1 million, respectively. The increase in our other receivables as of December 31, 2021 compared to December 31, 2020 was primarily due to an increase in the equity transfer receivables in relation to our disposal of subsidiaries. The decrease in our other receivables as of December 31, 2022 compared to December 31, 2021 was primarily due to an increase in allowance for impairment of other receivables in relation to expected credit loss. Our other receivables remained relatively stable as of March 31, 2023 compared to December 31, 2022.

As of December 31, 2020, 2021 and 2022 and March 31, 2023, we had equity transfer receivables of RMB2.5 million, RMB30.1 million, RMB30.1 million and RMB30.1 million, respectively. The equity transfer receivables are mainly the consideration of the disposal of our subsidiaries to be paid by third-party purchasers. The increase in our equity transfer receivables as of December 31, 2021 compared to December 31, 2020 was due to a new disposal in 2021.

Our RMB30.1 million, or 100.0%, of equity transfer receivables outstanding as of March 31, 2023 was not yet settled as of July 31, 2023. The payments are not yet due under the terms of the respective transfer agreements. We expect to receive these payments by the end of 2023 based on the terms of the relevant contracts. Accordingly, we do not think there are recoverability issues with regard to such outstanding equity transfer receivables.

Financial Liability for Redeemable Rights

Our financial liability for redeemable rights primarily refers to the ordinary shares with redemption rights issued by our Company to one of the shareholders in December 2019. Pursuant to the agreement, our Company or a third party designated by our Company shall repurchase all such shares held by the shareholder upon certain conditions. For details, see note 29 of the Accountant's Report in Appendix I to this prospectus.

As of December 31, 2020, 2021 and 2022 and March 31, 2023, our financial liability for redeemable rights was RMB301.4 million, RMB309.9 million, RMB356.2 million and RMB351.8 million, respectively. The increase in our financial liability for redeemable rights as of December 31, 2022 compared to December 31, 2021 was primarily due to the fluctuation of foreign exchange rates. Our financial liability for redeemable rights remained relatively stable as of March 31, 2023 compared to December 31, 2022.

As redeemable rights issued by our Company will be automatically cancelled upon the Listing, financial liability for redeemable rights will be reclassified to equity as a result of the automatic reclassification of all the treasury shares upon the initial public offering and our net liabilities position will be largely alleviated as a result.

Trade Payables

Our trade payables represent liabilities for goods and services provided to us that remain unpaid. As of December 31, 2020, 2021 and 2022 and March 31, 2023, our trade payables were RMB117.3 million, RMB200.0 million, RMB234.1 million and RMB193.8 million, respectively. The increases in our trade payables as of December 31, 2020, 2021 and 2022 were primarily due to increases in purchases of goods and services from our suppliers in line with our business growth. The decrease in our trade payables as of March 31, 2023 was primarily due to our settlement of trade payables with our suppliers.

	As	As of March 31,		
	2020	2021	2022	2023
		(RMB in thou	usands)	
– Up to 3 months	78,004	142,431	144,580	49,658
– 3 to 6 months	1,622	18,034	10,613	82,226
– 6 months to 1 year	2,204	22,838	26,838	27,853
- 1 to 2 years	18,892	14,192	40,463	24,661
- 2 to 3 years	6,772	1,517	9,354	9,028
- 3 to 4 years	9,683	467	1,391	_
– 4 to 5 years	5	439	354	324
– over 5 years	92	78	517	79
Total	117,274	199,996	234,110	193,829

The following table sets forth an ageing analysis of our trade payables as of the dates indicated:

Of the RMB193.8 million in trade payables as of March 31, 2023, RMB58.5 million, or 30.2%, had been settled as of July 31, 2023. Among the subsequently settled trade payables of RMB58.5 million as of July 31, 2023, RMB24.2 million, or 48.7%, aged within three months, RMB21.7 million, or 26.4%, aged from three months to six months, RMB9.9 million, or 35.4%, aged from six months to one year, RMB2.2 million, or 9.0%, aged from one to two years, and RMB0.5 million, or 5.7%, aged from two to three years, respectively.

The following table sets forth the turnover days of our trade payables for the periods indicated:

	Year ended December 31,			Three Months ended March 31,
	2020	2021	2022	2023
		(da	iys)	
Trade payables turnover $days^{(1)}$	104	129 ⁽²⁾	151 ⁽²⁾	323

⁽¹⁾ Trade payables turnover days equal the average of the opening and closing balances of trade payables divided by total cost of sales and services for the same period and multiplied by 360 days for 2020, 2021 and 2022 or 90 days for the three months ended March 31, 2023.

⁽²⁾ Our trade payable turnover days increased in 2020, 2021 and 2022 mainly because we adjusted the settlement of trade payables according to our working capital management.

Contract Liabilities

As of December 31, 2020, 2021 and 2022 and March 31, 2023, we had contract liabilities of RMB41.6 million, RMB50.7 million, RMB51.8 million, RMB47.4 million, respectively, which primarily represent advance payments received from our customers upon which the performance obligations have been established while the underlying services are yet to be provided by us. The general increase of our contract liabilities is in line with the growth of our business. Specifically, the increase in our contract liabilities as of December 31, 2021 compared to December 31, 2020 was primarily due to the increase of the prepayments received from health management services. Such prepayments are recognized as revenue upon delivery of health management services. Our contract liabilities remained relatively stable as of December 31, 2021 and 2022 and March 31, 2023.

Of the RMB47.4 million in contract liabilities as of March 31, 2023, RMB17.2 million, or 36.3%, had been recognized as revenue as of July 31, 2023. Among the contract liabilities subsequently recognized as revenue of RMB17.2 million as of July 31, 2023, RMB2.9 million, or 55.9%, was from cloud hospital platform services, RMB0.8 million, or 49.1%, was from Internet medical services, RMB10.6 million, or 29.1%, was from health management services, and RMB2.9 million, or 71.7%, was from smart healthcare products, respectively.

Other Payables and Accruals

Our other payables and accruals mainly represent payment to eligible employees, payroll and welfare payables and others due to related parties. The following table sets forth a breakdown of our other payables and accruals as of the dates indicated:

_	As	As of March 31,		
	2020	2021	2022	2023
		(RMB in thou	isands)	
Others due to related parties	9,008	9,218	_	_
Payables to third parties ⁽¹⁾	28,217	-	_	_
Payroll and welfare payables	42,293	46,759	36,600	33,325
Payables for purchase of property, plant and				
equipment	5,890	2,178	2,067	895
Tax payables	482	9,403	3,447	1,350
Payment to eligible employees ⁽²⁾	65,055	95,864	96,943	93,064
Short-term leases payables	2,451	1,064	2,112	2,276
Accrual expenses	3,710	6,787	7,022	5,436
Listing expenses	_	5,640	6,494	8,922
Others	6,454	9,240	3,578	4,267
Total	163,560	186,153	158,263	149,535

⁽¹⁾ For details on the background of payables to third parties, see "- Other Receivables." As of December 31, 2020, payables to the suppliers were larger than the receivables from third parties, because we had received certain payments from third parties but had not made the corresponding payments to the suppliers in accordance with the applicable credit terms.

(2) We granted restricted shares to eligible employees in 2017, 2018 and 2021. Pursuant to our restricted share scheme, we agree to repurchase the restricted shares granted to our employees with the same amount of cash we received from them in relation to the grant if such employees resign within three years after the grant day, and with twice the cash we received from them in relation to the grant if such employees resign beyond three years after the grant day. Payment to eligible employees are the payables to our eligible employees. Due to such repurchase obligation, the shares issued to KangRich which holds the shares on behalf of these employees are recognised as our treasury shares. See note 28 to the Accountant's Report in Appendix I to this prospectus. In addition, if the eligible employees resign prior to Listing, the payment to eligible employees under other payables will be settled through paying out the cash to them in relation to the grant, while the recognition of the corresponding treasury shares will remain unchanged. Upon Listing, the repurchase obligation of the restricted shares granted to eligible employees who have not resigned will cease to exist, and hence the payment to eligible employees and the corresponding treasury shares will be reversed respectively, while the treasury shares granted to the eligible employees who already resigned prior to the Listing will be fully cancelled, by offsetting share capital and share premium accordingly.

As of December 31, 2020, 2021 and 2022 and March 31, 2023, our other payables and accruals were RMB163.6 million, RMB186.2 million, RMB158.3 million, RMB149.5 million, respectively. The increase in our other payables and accruals as of December 31, 2021 compared to December 31, 2020 was primarily due to the increase in contribution from eligible employees, mainly relating to restricted shares granted to employees. The decrease in our other payables and accruals as of December 31, 2021 was primarily due to the decrease in payroll and welfare payables resulting from stringent cost controls in 2022. The decrease in our other payables and accruals as of March 31, 2023 compared to December 31, 2022 was primarily due to our payment of full year bonus of 2022 in the three months ended March 31, 2023.

	As	of December 31	,	As of March 31,	As of July 31,
	2020	2021	2022	2023	2023
		(RM)	B in thousands	s)	
					(unaudited)
Current assets					
Inventories	8,805	21,886	18,453	22,531	19,663
Assets recognized from costs to fulfil a contract	1,140	7,526	8,768	10,713	8,418
Contract assets	7,781	4,773	6,621	4,922	6,191
Trade receivables	124,441	167,958	151,143	155,610	175,242
Financial assets at fair value through profit or loss	27,690	_	_	_	_
Other receivables	38,694	43,660	31,766	32,125	34,310
Prepayments	4,934	11,105	12,059	5,957	12,076
Other current assets	4,154	4,522	55,830	31,988	27,072
Cash and cash equivalents	391,681	364,737	350,748	275,503	215,775
Restricted deposits	495	171	1,016	982	982
Assets classified as held for sale	1,706				
Total current assets	611,521	626,338	636,404	540,331	499,729

Net Current Assets

	As of December 31,			As of March 31,	As of July 31,
	2020	2021	2022	2023	2023
-		(RMI	(unaudited)		
Current liabilities					
Short-term borrowings	71,118	460	280	280	49,980
Contract liabilities	41,647	38,496	40,857	36,005	32,803
Trade payables	117,274	199,996	234,110	193,829	190,789
Other payables and accruals	163,260	186,153	158,263	149,535	147,936
Lease liabilities	31,128	34,718	26,510	21,374	23,515
Advances from third parties	1,000	_	_	_	_
Other current liabilities	190	58	33	64	64
Total current liabilities	425,617	459,881	460,053	401,087	445,087
Net current assets	185,904	166,457	176,351	139,244	54,642

Our net current assets decreased by 60.8% to RMB54.6 million as of July 31, 2023 from RMB139.2 million as of March 31, 2023, primarily due to decreased cash and cash equivalents, mainly relating to cash expended in daily operations, and an increase in our short-term borrowings, as a result of the reclassification of borrowings that became due within one year from non-current liabilities to current liabilities.

Our net current assets decreased by 21.0% to RMB139.2 million as of March 31, 2023 from RMB176.4 million as of December 31, 2022, primarily due to decreases in cash and cash equivalents mainly used in our operations, partially offset by a decrease in trade payables.

Our net current assets increased by 5.9% to RMB176.4 million as of December 31, 2022 from RMB166.5 million as of December 31, 2021, primarily due to increased other current assets, mainly relating to the reclassification of long-term trade receivables due within one year from non-current assets to current assets as of December 31, 2022, partially offset by an increase in trade payables in line with our business growth.

Our net current assets decreased by 10.5% to RMB166.5 million as of December 31, 2021 from RMB185.9 million as of December 31, 2020, primarily due to our increased trade payables outpacing the increase of trade receivables.

INDEBTEDNESS

	As of December 31,			As of March 31,	As of July 31,
	2020	2021	2022	2023	2023
		(RM	IB in thousand	s)	
					(unaudited)
Current					
Short-term borrowings	71,118	460	280	280	49,980
Lease liabilities	31,128	34,718	26,510	21,374	23,515
Non-current					
Borrowings	239,870	389,590	509,420	509,360	459,580
Lease liabilities	101,662	30,451	35,114	40,915	55,718
Total indebtedness	443,778	455,219	571,324	571,929	588,793

The table below sets forth some details of our indebtedness as of the dates indicated:

As of March 31, 2023 and July 31, 2023, we had utilized RMB509.6 million and RMB509.6 million, respectively, of our banking facilities. As of July 31, 2023, RMB102.4 million of our banking facilities remained unutilized.

Borrowings

As of December 31, 2020, 2021 and 2022 and March 31 and July 31, 2023, the aggregate balance of our borrowings was RMB311.0 million, RMB390.1 million, RMB509.7 million, RMB509.6 million and RMB509.6 million, respectively.

As of March 31, 2023 and July 31, 2023, all of our non-current borrowings and substantially all of our current borrowings were bank loans. The maturity dates of our outstanding borrowings ranged from 2024 to 2025.

The following table sets forth a breakdown of our borrowings based on repayment schedule as of the dates indicated:

	As of December 31,			As of March 31,	As of July 31,
	2020	2021	2022	2023	2023
		(RM	IB in thousand	s)	
					(unaudited)
Within 1 year	71,118	460	280	280	49,980
Between 1 and 2 years	89,950	150,080	239,570	239,520	429,630
Between 2 and 5 years	149,920	239,510	269,850	269,840	29,950
Total	310,988	390,050	509,700	509,640	509,560

Lease Liabilities

Our lease liabilities primarily arise from leases of certain office properties from third parties. As of December 31, 2020, 2021, 2022, March 31, 2023 and July 31, 2023, the aggregate balance of our lease liabilities was RMB132.8 million, RMB65.2 million, RMB61.6 million, RMB62.3 million and RMB79.2 million, respectively. The decrease in our lease liabilities as of December 31, 2021 compared to December 31, 2020 was primarily in relation to our disposal of subsidiaries in 2021. The decrease in our lease liabilities as of December 31, 2021, primarily as we continued to pay rent in 2022, which was partially offset by an increase in the lease liabilities due to the lease renewal of some of our self-owned medical institutions. The increase in our lease liabilities as of July 31, 2023 compared to December 31, 2022 was primarily in relation to the lease renewal of some of our self-owned medical institutions. The increase in our lease liabilities as of July 31, 2023 compared to March 31, 2023, was primarily ue to newly leased property relating to our self-owned medical institutions.

Contingent Liabilities

As of March 31, 2023 and July 31, 2023, we were not involved in any material legal, arbitration or administrative proceedings that were expected to materially and adversely affect our financial condition or results of operations, although there can be no assurance that this will not be the case in the future. Our Directors confirm that there has been no material change in our contingent liabilities since March 31, 2023 to the date of this prospectus.

In addition, we did not have any material mortgages, charges, debentures, loan capital, debt securities, loans, bank overdrafts or other similar indebtedness, finance lease or hire purchase commitments, liabilities under acceptances (other than normal trade bills), acceptance credits, which are either guaranteed, unguaranteed, secured or unsecured, or guarantees or other contingent liabilities as of March 31, 2023 and July 31, 2023.

LIQUIDITY AND CAPITAL RESOURCES

Working Capital Sufficiency

Historically, we have funded our working capital primarily from bank borrowings and equity financing. We expect to use a portion of the proceeds from the Global Offering to fund our working capital requirements. We currently do not have any plans for material additional external financing.

Taking into account the net proceeds from the Global Offering and the financial resources available to us, our Directors believe that we have sufficient working capital for our present requirements, that is, for at least 12 months from the date of this prospectus.

Cash Flows

The following table sets forth selected cash flow statement information for the periods indicated:

	Year ended December 31,			Three Months ended March 31,	
_	2020	2021	2022	2022	2023
-		(RMB	in thousands)		
			((unaudited)	
Operating cash flows before movements					
in working capital	(40,094)	(81,022)	(80,089)	(51,143)	(29,682)
Movements in working capital	22,002	(3,498)	4,547	(85,691)	(26,134)
Interest received	1,051	1,209	1,959	437	614
Income taxes paid	(257)	(73)	(245)	_	(2,182)
Net cash used in operating activities	(17,298)	(83,384)	(73,828)	(136,397)	(57,384)
Net cash (used in)/generated from investing activities Net cash generated from/(used in)	(195,160)	(5,467)	(8,445)	(2,529)	36
financing activities	216,288	64,897	64,624	(15,705)	(17,393)
Net increase/(decrease) in cash and cash equivalents	3,830	(23,954)	(17,649)	(154,631)	(74,741)
		(23,754)	(17,049)	(134,031)	(/4,/41)
Cash and cash equivalents at the beginning of the year/period	414,297	391,681	364,737	364,737	350,748
Effects of exchange rate changes on cash	,	,	*	,	,
and cash equivalents	(26,446)	(2,990)	3,660	(248)	(504)
Cash and cash equivalents at the end					
of the year/period	391,681	364,737	350,748	209,858	275,503

Net Cash Used in Operating Activities

Our cash flows from operating activities reflect: our loss before taxation adjusted for: (i) non-cash and non-operating items (such as depreciation and amortization, share-based compensation, and financial income and costs); (ii) the effects of movement in working capital (such as changes in inventories, provisions, as well as operating assets and liabilities); and (iii) other cash items (such as interest received and income tax paid).

We recorded net operating cash outflows of RMB17.3 million, RMB83.4 million, RMB73.8 million, RMB136.4 million and RMB57.4 million in 2020, 2021 and 2022 and the three months ended March 31, 2022 and 2023, respectively. Going forward, in order to improve our net cashflows from operating activities, we plan to: (i) further expand our business and increase our revenue and profit from operations; (ii) improve cash inflows by enhancing payment collection from our customers and continue to monitor the agreed payment schedules of our customers based on our cash flow position, for example, we have established dedicated teams responsible for monitoring and collecting outstanding trade receivables on an ongoing

basis and hold monthly meetings to review collection process. We have also implemented policies to enhance trade receivable collection, including customer credit ratings and management procedures to minimize our credit risk exposure; and (iii) control cash outflows by controlling our costs through budget planning and approval, negotiation and establishment of strategic relationships with our suppliers.

In the three months ended March 31, 2023, we had net cash used in operating activities of RMB57.4 million, which represents our loss before income tax of RMB46.5 million, as adjusted by non-cash and non-operating items, and movements in working capital of a decrease of RMB23.9 million in other operating liabilities, mainly due to a decrease in trade payables.

In 2022, we had net cash used in operating activities of RMB73.8 million, which represents our loss before income tax of RMB238.3 million, as adjusted by non-cash and non-operating items, and movements in working capital of: (i) an increase of RMB87.1 million in other operating assets, mainly due to the increase in trade receivables and long-term trade receivables as of December 31, 2022; and (ii) an increase of RMB55.8 million in other operating liabilities, mainly due to the increase in trade payables and contract liabilities.

In 2021, we had net cash used in operating activities of RMB83.4 million, which represents our loss before income tax of RMB292.8 million, as adjusted by non-cash and non-operating items, and movements in working capital of: (i) an increase of RMB90.7 million in other operating liabilities, mainly due to the increase in trade payables; and (ii) an increase of RMB94.6 million in other operating assets, mainly due to the increase in trade receivables and other receivables which was in line with the growth of our business.

In 2020, we had net cash used in operating activities of RMB17.3 million, which represents our loss before income tax of RMB203.0 million, as adjusted by non-cash and non-operating items, and movements in working capital of: (i) an increase of RMB64.6 million in other operating assets, mainly due to an increase in other receivables and trade receivables, which were in line with our business growth; and (ii) an increase of RMB49.9 million in other operating liabilities, mainly due to an increase in trade payables, which were in line with our business growth.

Net Cash Used in Investing Activities

Our cash inflows from investing activities primarily consist of proceeds from (i) sales of wealth management products, and (ii) disposal of subsidiaries. Our cash outflows from investing activities primarily consist of payment for purchases of (i) property, plant and equipment, and (ii) wealth management products.

In the three months ended March 31, 2023, we had net cash generated from investing activities of RMB36,000, which was primarily attributable to our purchases and disposals of property, plant and equipment and intangible assets.

In 2022, we had net cash used in investing activities of RMB8.4 million, which was primarily attributable to (i) payment for our purchases for property, plant and equipment and intangible assets of RMB7.3 million, and (ii) net cash outflow from our disposal of subsidiaries of RMB1.4 million, partially offset by proceeds by our disposal of property, plant and equipment of RMB0.3 million.

In 2021, we had net cash used in investing activities of RMB5.5 million, which was primarily attributable to (i) payment for our purchases for property, plant and equipment and intangible assets of RMB18.4 million, and (ii) net cash outflow from our disposal of subsidiaries of RMB16.7 million, partially offset by net proceeds from our sales of wealth management products of RMB28.0 million.

In 2020, we had net cash used in investing activities of RMB195.2 million, which was primarily attributable to (i) payment for our purchases of property, plant and equipment of RMB106.8 million, and (ii) payment for our investments in associates of RMB100.0 million.

Net Cash Generated from Financing Activities

Our cash inflows from financing activities primarily include (i) contributions from shareholders and (ii) proceeds from bank borrowings. Our cash outflows from financing activities primarily include (i) repayment of bank borrowings; (ii) principal elements of lease payments; and (iii) payment for interests.

In the three months ended March 31, 2023, we had net cash used in financing activities of RMB17.4 million, which was primarily attributable to payments of lease liabilities of RMB7.6 million and payments for interests of RMB6.3 million.

In 2022, we had net cash generated from financing activities of RMB64.6 million, which was primarily attributable to net cash inflow from bank borrowings of RMB270.0 million, partially offset by our repayment of bank borrowings of RMB150.2 million and payments of lease liabilities of RMB28.0 million.

In 2021, we had net cash generated from financing activities of RMB64.9 million, which was primarily attributable to net cash inflow from bank borrowings of RMB240.8 million, partially offset by our repayment of bank borrowings of RMB161.0 million.

In 2020, we had net cash generated from financing activities of RMB216.3 million, which was primarily attributable to (i) contributions from shareholders of RMB278.8 million, and (ii) proceeds from bank borrowings of RMB150.0 million, partially offset by repayment of borrowings of RMB100.2 million.

SELECTED FINANCIAL RATIOS

The following table sets forth our key financial ratios for the periods indicated:

_	Year ended December 31,			Three Months ended March 31,	
	2020	2021	2022	2022	2023
				(unaudited)	
			%		
Revenue growth ratio ⁽¹⁾	25.9	22.1	11.9	67.9	(22.8)
Gross margin ⁽²⁾	26.7	27.7	24.5	11.4	27.4

(1) Revenue growth ratio equals revenue growth divided by revenue for the last year/period.

(2) Gross margin equals gross profit divided by revenue for the year/period.

Revenue Growth

For details, see "- Results of Operations."

Gross Margin

For details, see "- Results of Operations."

CAPITAL EXPENDITURES AND CONTRACTUAL COMMITMENTS

Capital Expenditures

During the Track Record Period, we incurred capital expenditures mainly for purchases of property, plant and equipment such as buildings, as well as purchases of intangible assets such as a laboratory information system and a picture archiving and communication system. The following table sets forth a breakdown of our capital expenditures for the periods indicated:

	Year ended December 31,		r 31,	Three Months ended March 31,	
	2020	2021	2022	2022	2023
	(RMB in thousands) (unaudited)				
Purchases for property, plant and equipment and intangible assets	106,836	18,382	7,339	1,179	39

We expect our capital expenditures to increase in the future as our business continues to grow. We expect to fund our future capital expenditures with our available cash resources. We may reallocate the fund to be utilized on capital expenditures based on our ongoing business needs.

Lease Commitments

We have the following future aggregate minimum lease payments due under short-term leases (which are exempted from recognizing the related right-of-use assets and lease liabilities):

	As of December 31,			As of March 31,		
	2020	2021	2022	2023		
	(RMB in thousands)					
Within one year	4,249	92	3	-		

The lease commitments decreased significantly in 2021 mainly due to the lease that met short-term exemption in previous years signed new contracts in 2021. These new contracts meet the requirement of HKFRS 16 to recognize right-of-use assets and lease liabilities.

RELATED PARTY TRANSACTIONS AND BALANCES

During the Track Record Period, we entered into a number of related party transactions, pursuant to which: (i) we purchased goods and services (such as medical consumables and smart healthcare products, as well as technical, maintenance and other services) from certain related parties; (ii) we purchased fixed assets from certain related parties; (iii) we purchased right-of-use assets from certain related parties; (iv) we purchased patented technology from a certain related party; (v) we sold services (such as cloud hospital platform services, Internet medical services, health management services and smart healthcare services) to certain related parties; (vi) we obtained financial support from a certain related party; (vii) we obtained lease and property services from certain related parties; (viii) we disposed of equity interests and transferred such to certain related party; and (ix) we accepted a guarantee from a certain related party, among other things.

Our Directors believe that our transactions with related parties during the Track Record Period were conducted on normal commercial terms and on an arm's length basis and would not distort our results of operations or make our historical results not reflective of our future performance. In particular, the terms of our transactions with related parties during the Track Record Period were comparable to those offered by/to independent third parties, as the relevant prices and contract terms are comparable to those between our related parties and their other independent counterparties in similar transactions or the prices are based on reports issued by qualified independent third-party valuers. For the non-trade amounts due to related parties, our Directors confirm that all of such amounts will be settled prior to the Listing.

For further details, see note 43 of the Accountant's Report in Appendix I to this prospectus.

OFF-BALANCE SHEET ARRANGEMENTS

As of the Latest Practicable Date, we did not have any outstanding off-balance sheet arrangements.

QUANTITATIVE AND QUALITATIVE DISCLOSURES ABOUT FINANCIAL RISKS

Our activities expose us to a variety of financial risks: market risk (including currency risk, cash flow and fair value interest rate risk), credit risk and liquidity risk. Our overall risk management program focuses on the unpredictability of financial markets and seeks to minimize potential adverse effects on our financial performance. Risk management is carried out by our senior management and approved by the executive Directors.

Market Risk

Foreign exchange risk

Foreign exchange risk arises when future commercial transactions or recognized assets and liabilities are denominated in a currency that is not the Group entities' functional currency. The functional currency of our Company and the subsidiaries operating in the PRC is Renminbi. We manage our foreign exchange risk by performing regular reviews of our net foreign exchange exposures and try to minimize these exposures through natural hedges, wherever possible, and may enter into forward foreign exchange contracts, when necessary.

We operate mainly in the PRC with most of the transactions settled in Renminbi. Our management considers that our business is not exposed to any significant foreign exchange risk as we have no significant financial assets or liabilities denominated in currencies other than the respective functional currencies of our entities.

Cash flow and fair value interest rate risk

Our income and operating cash flows are substantially independent of changes in market interest rates and we have no significant interest-bearing assets except for those investments in wealth management products.

Credit Risk

Risk management

We are exposed to credit risk primarily in relation to its cash and cash equivalents placed with banks and financial institutions, as well as contract assets, trade receivables, other receivables and long-term trade receivables. The carrying amount of each class of the above financial assets represents the Group's maximum exposure to credit risk in relation to the corresponding class of financial assets.

To manage this risk, deposits are mainly placed with state-owned or reputable financial institutions in the PRC and reputable international financial institutions outside of the PRC. There has been no recent history of default in relation to these financial institutions.

Impairment of financial assets

We have the following types of financial assets subject to expected credit loss model: (i) contract assets; (ii) trade receivables; (iii) other receivables; and (iv) long-term trade receivables.

While cash and cash equivalents and restricted deposits are also subject to the impairment requirements of HKFRS 9, the expected impairment loss was immaterial.

We apply the HKFRS 9 simplified approach to measuring expected credit losses which uses a lifetime expected loss allowance for all trade receivables, contract assets and long-term trade receivables.

To measure the expected credit losses, trade receivables and contract assets have been grouped based on shared credit risk characteristics and the days past due. The contract assets relate to unbilled work in progress and have substantially the same risk characteristics as the trade receivables for the same types of contracts. The Group has therefore concluded that the expected loss rates for trade receivables are a reasonable approximation of the loss rates for the contract assets.

For other financial assets at amortized cost, our management makes periodic assessments as well as individual assessments on the recoverability based on historical settlement records, experience and forward-looking information on macroeconomic factors affecting the ability of the customers to settle the receivables. The Directors believe that there is no material credit risk inherent in our outstanding balance of other financial assets at amortized cost.

The expected credit losses for the long-term trade receivables which are used a lifetime expected loss allowance are based on historical experience of the Group and comparable companies for the long-term trade receivables.

Liquidity Risk

We aim to maintain sufficient cash to meet operating capital requirements.

The table below analyzes our non-derivative financial liabilities into relevant maturity grouping based on the remaining period at the end of each reporting period to the contractual maturity date. The amounts disclosed in the table are the contractual undiscounted cash flows.

	Less than 1 year	Between 1 and 2 years	Between 2 and 5 years	Over 5 years	Total
		(RM	AB in thousand	ls)	
As of December 31, 2020					
Borrowings	85,564 117,274	98,035	151,440	-	335,039 117,274
and salary and welfare payables)	120,038	300	_	_	120,338
Financial liability for redeemable rights Lease liabilities	40,204	35,855	352,656 58,304	35,241	352,656 169,604
Total	363,080	134,190	562,400	35,241	1,094,911
As of December 31, 2021					
Borrowings	20,322	164,064	249,359	-	433,745
Trade payables	199,996	-	-	-	199,996
Other payables (excluding tax payables and salary and welfare payables) Financial liability for redeemable rights	129,526	_		_	129,526 344,592
Lease liabilities	37,153	15,524	18,049	2,904	73,630
Total	386,997	179,588	612,000	2,904	1,181,489
As of December 31, 2022					
Borrowings	25,695	262,528	276,281	-	564,504
Trade payables	234,110	-	-	-	234,110
Long-term trade payables	-	1,900	-	-	1,900
Other payables (excluding tax payables	110.016				110.016
and salary and welfare payables) Financial liability for redeemable	118,216	_	-	_	118,216
rights	_	376,420	_	_	376,420
Lease liabilities.	28,930	14,704	22,343	2,445	68,422
Total	406,951	655,552	298,624	2,445	1,363,572
As of March 31, 2023					
Borrowings	25,761	259,436	272,979	-	558,176
Trade payables	193,829	-	_	-	193,829
Other payables (excluding tax payables					
and salary and welfare payables)	114,860	-	_	_	114,860
Financial liability for redeemable rights	-	374,835	-	-	374,835
Lease liabilities	23,866	13,356	29,705	2,181	69,108
Total	358,316	647,627	302,684	2,181	1,310,808

We initially recognize financial liability for redeemable rights as financial liabilities at the present value of the redemption amount. We classify the financial liability as subsequently measured at amortized cost. If the redeemable rights expire without delivery, the carrying amount of the financial liability is reclassified to equity. We classify financial liability for redeemable rights as non-current liabilities if we are not required to redeem for at least 12 months after the end of the Track Record Period.

DIVIDEND

During the Track Record Period, no dividend was declared or paid by the Company. Our dividend distribution record in the past may not be used as a reference or basis to determine the level of dividends that may be declared or paid by us in the future. We currently do not have a formal dividend policy or fixed dividend payment ratio.

Under the Cayman Islands law, our Company may pay a dividend out of either profit or share premium account, provided that in no circumstances may a dividend be paid if this would result in our Company being unable to pay its debts as they fall due in the ordinary course of business. As advised by our Cayman Islands counsel, subject to the above, there is no restriction under the Cayman Islands law for our Company to declare and pay a dividend despite our accumulated losses. Our Board has complete discretion as to whether to distribute dividends, subject to certain requirements of Cayman Islands law. In addition, our Shareholders may by ordinary resolution declare a dividend, but no dividend may exceed the amount recommended by our Board. A decision to declare or to pay any dividends in the future, and the amount of any such dividends, will depend on a number of factors, including our results of operations, cash flows, financial condition, payments by our subsidiaries of cash dividends to us, business prospects, statutory, regulatory and contractual restrictions on our declaration and payment of dividends and other factors that our Board may consider important. No dividend will be declared or payable except out of our profits and reserves lawfully available for distribution. There can be no assurance that dividends of any amount will be declared or distributed in any year.

DISTRIBUTABLE RESERVES

Our Company was incorporated in the Cayman Islands on May 12, 2011 and has not carried out any business since the date of its incorporation. As of March 31, 2023, our Company did not have any distributable reserves available for distribution to our shareholders.

UNAUDITED PRO FORMA ADJUSTED CONSOLIDATED NET TANGIBLE ASSETS

The following unaudited pro forma statement of adjusted net tangible assets of the Group prepared in accordance with Rule 4.29 of the Listing Rules is for illustrative purposes only, and is set out below to illustrate the effect of the Global Offering on the net tangible assets of the Group attributable to the equity holders of the Company as of March 31, 2023 as if the Global Offering had taken place on March 31, 2023.

The unaudited pro forma statement of adjusted net tangible assets of the Group has been prepared for illustrative purposes only and because of its hypothetical nature, it may not give a true picture of the net tangible assets of the Group had the Global Offering been completed as at March 31, 2023 or at any future dates following the Global Offering.

	Audited consolidated net tangible liabilities of the Group attributable to the equity holders of the Company as at March 31, 2023	Estimated impact related to the re-designation of financial instruments with redeemable rights and restricted shares granted to eligible employees upon the Listing	Unaudited proforma adjustedforma adjustedconsolidated nettangible assets ofthe GroupEstimated netproceeds fromthe Globalthe Company as atOfferingMarch 31, 2023		Unaudited pro forma adjusted consolidated net tangible assets per Share	
	(Note 1) RMB'000	(Note 2) RMB'000	(Note 3) RMB'000	RMB'000	(Note 4) RMB	(Note 6) HK\$
Based on an Offer Price of HK\$4.76 per Share	(496,629)	444,815	545,409	493,595	0.59	0.64
Based on an Offer Price of HK\$5.91 per Share	(496,629)	444,815	681,389	629,575	0.75	0.81

- (1) The audited consolidated net tangible liabilities of the Group attributable to the equity holders of the Company as at March 31, 2023 is extracted from the Accountant's Report set out in Appendix I to this prospectus, which is based on the audited consolidated net liabilities of the Group attributable to the equity holders of the Company as at March 31, 2023 of approximately RMB493,033,000, with adjustment for intangible assets as at March 31, 2023 of approximately RMB3,596,000.
- (2) Upon the Listing, the financial instruments with redeemable rights and the restricted shares granted to eligible employees will be re-designated from liabilities to equity. Accordingly, for the purpose of the unaudited pro forma financial information, the unaudited pro forma adjusted net tangible assets attributable to the owners of the Company will be increased by RMB444,815,000, being the aggregated carrying amounts of the financial instruments with redeemable rights and the restricted shares granted to eligible employees as of March 31, 2023.
- (3) The estimated net proceeds from the Global Offering are based on the indicative Offer Price of HK\$4.76 and HK\$5.91 per share, being the low and high end of the indicative Offer Price range, respectively, after deduction of the underwriting fees and other related expenses (excluding listing expenses of approximately RMB34,938,000 which have been accounted for in the consolidated statements of comprehensive income of the Group prior to March 31, 2023) paid/payable by the Company, and takes no account of any Shares which may be allotted and issued pursuant to the exercise of the Over-allotment Option, any options which may be granted under the Share Option Scheme or any Shares which may be issued or repurchased by the Company pursuant to the general mandates given to the Directors for issue and allotment of Shares as described in the section headed "Share Capital" in this prospectus.

- (4) The unaudited pro forma net tangible assets per Share is arrived at after the adjustments referred to in the preceding paragraph and on the basis that 841,876,805 Shares were in issue, assuming that the Global Offering and the Share Subdivision have been completed on March 31, 2023 but takes no account of any Shares which may be allotted and issued pursuant to the exercise of the options which may be granted under the Share Option Scheme and any Shares which may be issued or repurchased by the Company pursuant to the general mandates given to the Directors for issue and allotment of Shares as described in the section headed "Share Capital" in this prospectus.
- (5) No adjustment has been made to reflect any trading result or other transactions of the Group entered into subsequent to March 31, 2023.
- (6) For the purpose of this unaudited pro forma adjusted consolidated net tangible assets, the amounts stated in Renminbi are converted into Hong Kong dollars at a rate of RMB1.00 to HK\$1.0862. No representation is made that RMB amounts have been, could have been or may be converted to Hong Kong dollars, or vice versa, at that rate.

DISCLOSURE REQUIRED UNDER THE LISTING RULES

Our Directors confirm that, as of the Latest Practicable Date, there was no circumstance that would give rise to a disclosure requirement under Rules 13.13 to 13.19 of the Listing Rules.

NO MATERIAL ADVERSE CHANGE

Our Directors have confirmed that up to the date of this prospectus there has been no material adverse change in our financial or trading position since March 31, 2023 (being the date of our latest audited financial statements) and there has been no event since March 31, 2023 which would materially affect the information shown in the Accountant's Report set out in Appendix I to this prospectus.

LISTING EXPENSES

Listing expenses represent professional fees, underwriting commissions and other fees incurred in connection with the Global Offering. We estimate that our listing expenses will be approximately RMB78.7 million (including (i) underwriting commissions of approximately RMB22.7 million, and (ii) non-underwriting related expenses of approximately RMB56.0 million, which consist of financial and legal advisor fees and expenses of approximately RMB37.0 million and other fees and expenses of approximately RMB19.0 million), assuming an Offer Price of HK\$5.34 per Offer Share (being the mid-point of the indicative Offer Price range) and no exercise of the Over-allotment Option, of which (i) approximately RMB29.9 million is directly attributable to the issue of our Offer Shares and will be deducted from equity, (ii) approximately RMB34.9 million has been expensed in our consolidated statements of profit or loss in 2021, 2022 and the three months ended March 31, 2023, and (iii) approximately RMB13.9 million is expected to be expensed in our consolidated statements of profit or loss after March 31, 2023. Our listing expenses account for 12.0% of the gross proceeds (assuming an Offer Price of HK\$5.34 per Offer Share (being the mid-point of the indicative Offer Price).

FUTURE PLANS

See "Business – Our Strategies" in this prospectus for a detailed description of our future plans.

USE OF PROCEEDS

Assuming that the Over-allotment Option is not exercised, after deducting the underwriting commissions and other estimated offering expenses payable by us in connection with the Global Offering, and assuming an Offer Price of HK\$5.34 per Share (being the mid-point of the indicative Offer Price range of HK\$4.76 and HK\$5.91), we estimate that we will receive net proceeds of approximately HK\$629.0 million from the Global Offering. We intend to use the proceeds from the Global Offering for the purposes and in the amounts set forth below:

- approximately 30% of the net proceeds, or HK\$188.7 million, for expansion of city-specific cloud hospital platforms to enlarge our medical networks and user base. We plan to further expand our cloud hospital network to new cities and enrich our service offerings and capabilities on our existing city-specific cloud hospital platforms, thereby enlarging our network of medical institutions and attracting new and maintaining existing users. In particular, we plan to allocate:
 - (i) approximately 12% of the net proceeds, or HK\$75.5 million, in the next three to five years, for increasing penetration of our city-specific cloud hospital platforms to more cities such as those in the Yangtze River Delta, Pearl River Delta, the Beijing-Tianjin-Hebei Metropolitan Region, and Central and Western China. For ascertaining the target cities for development, we aim to assess the market potential of cities based on their respective size of population (for example, we typically prefer cities with a population of above 1.0 million, subject to other considerations), economic development status, public acceptance of digital healthcare and residents' consumer behavior for purposes of establishing the city-specific cloud hospital platforms. Meanwhile, we intend to explore market opportunities around cities in which we have established solid market presence. For example, Ningbo Cloud Hospital platform is deployed via the Internet home care services infrastructure and is referred to as a role model of Zhejiang province by the provincial government of Zhejiang in terms of digital healthcare application. Accordingly, we expect to closely monitor any relevant market opportunities arising from Zhejiang province as part of our development strategies. Apart from opportunities in Zhejiang province, we will also leverage our success in Shenyang to further expand to cities nearby. In addition, we will explore expansion to more cities in the three provincial-level Internet healthcare service supervision platforms in Jiangsu, Liaoning and Yunnan provinces;

- (ii) approximately 18% of the net proceeds, or HK\$113.2 million, in the next three to five years, for strengthening our business development capabilities and designing, promoting and implementing cloud hospital platforms, to attract more medical institutions, in particular large hospitals;
- approximately 25% of the net proceeds, or HK\$157.2 million, for enriching our offerings across the industry value chain to provide more professional and diversified healthcare services. We aim to further strengthen our collaborations with medical specialists of different areas at top medical institutions, and enhance and diversify our medical specialty-based service offerings to address the diversified needs of patients, thereby further improving their experience and enlarging the user base of our cloud hospital platforms. In particular, we plan to allocate:
 - (i) approximately 10% of the net proceeds, or HK\$62.9 million, in the next three to five years, for enhancing our collaborations with renowned medical specialists and medical groups to develop more medical specialty-based solutions and services, and recruiting professional operations talents to promote and market our medical specialty-based service offerings. We intend to form medical specialty consortiums in joint efforts with medical specialists and doctor groups, and are willing to explore innovative ways of cooperation with them. We also intend to recruit approximately 100 professional operations talents with relevant industry experience;
 - (ii) approximately 15% of the net proceeds, or HK\$94.3 million, in the next three to five years, for diversifying service offerings to end patients and healthcare consumers and increasing efforts to market and promote our brand and raise awareness of our service offerings, to improve user stickiness and recognition of our cloud hospital platforms;
- approximately 25% of the net proceeds, or HK\$157.2 million, for research and development on technology infrastructure and data capabilities. We plan to continually improve the technology infrastructure of our platforms and our data processing and security capabilities. We intend to increase investments in research and development to enhance the security, reliability and flexibility of our cloud hospital platforms. We also intend to continually integrate big data analytics, AI and blockchain technology to our platforms to further enhance our service capabilities. In particular, we plan to allocate:
 - (i) approximately 10% of the net proceeds, or HK\$62.9 million, in the next three to five years, for continuously investing in and upgrading our cloud-based infrastructure. We intend to upgrade our cloud-based infrastructure through enhancing its security, reliability and flexibility via integration of advanced technology;

- (ii) approximately 10% of the net proceeds, or HK\$62.9 million, in the next three to five years, for recruiting and training top engineers and technical experts, and purchasing and integrating third-party technology, to continuously reinforce our data analytical capabilities, including big data and AI. In particular, we intend to recruit approximately 100 top engineers and technical experts;
- (iii) approximately 5% of the net proceeds, or HK\$31.4 million, in the next three to five years, for development and application of technology to our cloud hospital platforms to improve our medical service quality controls and data security capabilities;
- approximately 10% of the net proceeds, or HK\$62.9 million, in the next three to five years, for potential mergers and acquisitions opportunities. We plan to enrich the healthcare service offerings on our platforms through strategic cooperation and mergers and acquisitions, so as to create additional value for stakeholders of the healthcare system. We favor target companies that (i) have advanced technology capabilities, including, for example, data processing and security capabilities, (ii) can help us develop more medical specialty-based service offering, including, for example, chronic disease management services and smart healthcare products, and (iii) are supplementary to our business and can generate synergistic effects. We may also prudently assess a target's financial condition, management capabilities and compliance history, among other things. As of the Latest Practicable Date, we have not identified any potential investment or acquisition target or entered into any definite investment or acquisition agreement. According to Frost & Sullivan, there are currently more than 1,000 candidates based on the foregoing criteria for potential investment or acquisition in China; and
- approximately 10% of the net proceeds, or HK\$62.9 million, for working capital and other general corporate purposes.

In the event that the Offer Price is set at the maximum Offer Price or the minimum Offer Price of the indicative Offer Price range, the net proceeds of the Global Offering will increase by approximately HK\$73.2 million or decrease by approximately HK\$74.5 million, respectively.

The additional net proceeds that we would receive if the Over-allotment Option were exercised in full would be (i) HK\$113.9 million (assuming an Offer Price of HK\$5.91 per Share, being the maximum Offer Price of the indicative Offer Price range), (ii) HK\$102.9 million (assuming an Offer Price of HK\$5.34 per Share, being the mid-point of the indicative Offer Price range) and (iii) HK\$91.7 million (assuming an Offer Price of HK\$4.76 per Share, being the minimum Offer Price of the indicative Offer Price range).

To the extent that the net proceeds from the Global Offering are either more or less than expected, we will adjust our allocation of the net proceeds for the above purposes on a pro rata basis.

To the extent that the net proceeds of the Global Offering are not immediately used for the above purposes or if we are unable to effect any part of our future development plans as intended, we will hold such funds in short-term deposits with licensed banks or authorized financial institutions (as defined under the Securities and Futures Ordinance or other applicable laws in the PRC) in Hong Kong or the PRC for so long as it is deemed to be in the best interests of the Company. In such event, we will comply with the appropriate disclosure requirements under the Listing Rules.

HONG KONG UNDERWRITERS

China International Capital Corporation Hong Kong Securities Limited Valuable Capital Limited Daiwa Capital Markets Hong Kong Limited BOCI Asia Limited Futu Securities International (Hong Kong) Limited China Galaxy International Securities (Hong Kong) Co., Limited GF Securities (Hong Kong) Brokerage Limited

UNDERWRITING

This Prospectus is published solely in connection with the Hong Kong Public Offering. The Hong Kong Public Offering is fully underwritten by the Hong Kong Underwriters on a conditional basis on the terms and conditions set out in this Prospectus and the Hong Kong Underwriting Agreement. The International Offering is expected to be fully underwritten by the International Underwriters. If, for any reason, the Offer Price is not agreed between the Sole Overall Coordinator (for itself and on behalf of the Underwriters) and us on or before Wednesday, September 27, 2023, or such other date as agreed between the parties, the Global Offering will lapse.

The Global Offering comprises the Hong Kong Public Offering of initially 13,381,000 Hong Kong Offer Shares and the International Offering of initially 120,424,500 International Offer Shares, subject, in each case, to reallocation on the basis as described in the section headed "Structure of the Global Offering" in this prospectus as well as to the Over-allotment Option.

UNDERWRITING ARRANGEMENTS

Hong Kong Public Offering

Hong Kong Underwriting Agreement

Pursuant to the Hong Kong Underwriting Agreement, we are offering Hong Kong Offer Shares for subscription by the public in Hong Kong in accordance with the terms and conditions of this Prospectus relating thereto.

Subject to (i) the Listing Committee granting listing of, and permission to deal in, the Shares to be offered as mentioned in this Prospectus pursuant to the Share Subdivision and the Global Offering (including any additional Shares that may be issued pursuant to the exercise of the Over-allotment Option, the Pre-IPO SOS and the Post-IPO SOS) and (ii) certain other conditions set out in the Hong Kong Underwriting Agreement (including, among others, the Sole Overall Coordinator (for itself and on behalf of the Underwriters) and us agreeing upon the Offer Price), the Hong Kong Underwriters have agreed severally and not jointly to subscribe or procure subscribers for their respective applicable proportions of the Hong Kong Offer Shares now being offered which are not taken up under the Hong Kong Public Offering on the terms and conditions of this Prospectus relating thereto and the Hong Kong Underwriting Agreement.

The Hong Kong Underwriting Agreement is conditional on and subject to, among others, the International Underwriting Agreement having been signed and becoming unconditional and not having been terminated in accordance with its terms.

Grounds for Termination

The obligations of the Hong Kong Underwriters to subscribe or procure subscribers for the Hong Kong Offer Shares under the Hong Kong Underwriting Agreement are subject to termination. If at any time prior to 8:00 a.m. on the day that trading in the Shares commences on the Stock Exchange:

- (1) there develops, occurs, exists or comes into force:
 - any or a series of local, national, regional or international event or (a) circumstance in the nature of force majeure (including any acts of government, declaration of a regional, national or international emergency or war, calamity, crisis, epidemic, pandemic, outbreak or escalation of diseases (including Severe Acute Respiratory Syndrome (SARS), Coronavirus Disease 2019 (COVID-19), H1N1 and H5N1 and such related/mutated forms and the escalation, mutation or aggravation of such diseases), or interruption or delay in transportation, outbreak, escalation, mutation or aggravation of disease, economic sanctions, strikes, labour disputes, lock-outs, fire, explosion, flooding, earthquake, tsunami, volcanic eruption, civil commotion, riots, rebellion, public disorder, acts of war, outbreak or escalation of hostilities (whether or not war is declared), acts of God or acts of terrorism (whether or not responsibility has been claimed)) in or directly or indirectly affecting the Cayman Islands, Hong Kong, the PRC, the United States, the United Kingdom or the European Union (or any member thereof) or any other jurisdiction relevant to the Group or the Global Offering (each a "Relevant Jurisdiction" and collectively, the "Relevant Jurisdictions"); or
 - (b) any change, or any development involving a prospective change, or any event or circumstance or series of events reasonably likely to result in any change or development involving a prospective change, in any local, national, regional or international financial, economic, political, military, industrial, legal, fiscal, regulatory, currency, credit or market matters or conditions, equity securities or exchange control or any monetary or trading settlement system or other financial markets (including conditions in the stock and bond markets, money and foreign exchange markets, the interbank markets and credit markets) in or directly or indirectly affecting any Relevant Jurisdictions; or
 - (c) any moratorium, suspension or restriction (including, without limitation, any imposition of or requirement for any minimum or maximum price limit or price range) in or on trading in securities generally on the SEHK, the Shanghai Stock Exchange, the Shenzhen Stock Exchange, the New York Stock Exchange, the NASDAQ Global Market, the London Stock Exchange or the Singapore Stock Exchange; or

- (d) any general moratorium on commercial banking activities in Hong Kong (imposed by the Financial Secretary or the Hong Kong Monetary Authority or competent Authority), New York (imposed at Federal or New York State level or by any other competent Authority), London, European Union (or any member thereof) or any other Relevant Jurisdiction, or any disruption in commercial banking or foreign exchange trading or securities settlement or clearance services, procedures or matters in or affecting any Relevant Jurisdiction; or
- (e) any new Law, or any change or any development involving a prospective change or any event or circumstance reasonably likely to result in a change or a development involving a prospective change in (or in the interpretation or application by any court or other competent Authority of) existing Laws, in each case, in or affecting any of the Relevant Jurisdictions; or
- (f) the imposition of sanctions, in whatever form, directly or indirectly, by or for any of the Relevant Jurisdictions under any sanction Laws, or regulations in, Hong Kong, the PRC or any other Relevant Jurisdiction; or
- (g) any change or development involving a prospective change in or affecting Taxes or foreign exchange control, currency exchange rates or foreign investment regulations (including a material devaluation of the United States dollar, the Hong Kong dollar or RMB against any foreign currencies, a change in the system under which the value of the Hong Kong dollar is linked to that of the United States dollar), in any of the Relevant Jurisdictions; or
- (h) any litigation, dispute, legal action or claim or regulatory investigation or action of any third party being threatened or instigated or announced against any member of the Group or any Director; or
- (i) any contravention by any member of the Group or any Director of the Listing Rules or of any applicable Laws; or
- (j) non-compliance of this Prospectus (or any other documents used in connection with the contemplated offer and sale of the Offer Shares) or any aspect of the Global Offering with the Listing Rules or any other applicable Laws; or
- (k) the issue or requirement to issue by the Company of any supplement or amendment to this Prospectus (or to any other documents issued or used in connection with the contemplated offer and sale of the Shares) pursuant to the Companies Ordinance or the Companies (Winding Up and Miscellaneous Provisions) Ordinance or the Listing Rules or any requirement or request of the Stock Exchange and/or the SFC; or

- any change, prospective change or development involving a prospective change in, or a materialisation of, any of the risks set out in the section headed "Risk Factors" of this Prospectus; or
- (m) a Director or any member of senior management of the Company as named in this Prospectus vacating his or her office; or
- (n) any order or petition for the winding up or liquidation of any member of the Group, or any composition or arrangement made by any member of the Group (other than the Company) with its creditors or a scheme of arrangement entered into by any member of the Group (other than the Company) or any resolution for the winding-up of any member of the Group (other than the Company) or the appointment of a provisional liquidator, receiver or manager over all or part of the material assets or undertaking of any subsidiaries or consolidated affiliated entities of the Group (other than the Company) or anything analogous thereto occurring in respect of any subsidiaries or consolidated affiliated entities of the Group (other than the Company); or
- (o) a Director or a member of the Company's senior management as named in this Prospectus being charged with an indictable offense or prohibited by operation of Law or otherwise disqualified from taking part in the management or taking directorship of a company or the commencement by any government, political, regulatory body of any action against any Director in his capacity as such or an announcement by any governmental, political regulatory body that it intends to take any such action; or
- (p) an Authority or a political body or organization in any Relevant Jurisdiction commencing any investigation or other action, or announcing an intention to investigate or take other action, against any member of the Group or any Director or a member of the Company's senior management as named in this Prospectus;

which, individually or in the aggregate, in the sole and absolute opinion of the Sole Sponsor and the Sole Overall Coordinator (for itself and on behalf of the Hong Kong Underwriters) (1) has or will have or may have a Material Adverse Change (as defined under the Hong Kong Underwriting Agreement); or (2) has or will have or may have a Material Adverse Change on the success of the Global Offering or the level of applications under the Hong Kong Public Offering or the level of interest under the International Offering; or (3) makes or will make or may make it inadvisable or inexpedient or impracticable or incapable for any part of the Global Offering to proceed or to market the Global Offering or the delivery or distribution of the Offer Shares on the terms and in the manner contemplated by the Offer Related Documents (as defined below); or (4) has or will have or is likely to have the effect of making any part of the Hong Kong Underwriting Agreement (including

underwriting) incapable of performance in accordance with its terms or preventing or delaying the processing of applications and/or payments pursuant to the Global Offering or pursuant to the underwriting thereof; or

- (2) there has come to the notice of the Sole Sponsor and the Sole Overall Coordinator that:
 - (a) any statement contained in any of the Offering Documents (as defined in the Hong Kong Underwriting Agreement) and/or in any notices, announcements, advertisements, communications or other documents issued or used by or on behalf of the Company in connection with the Hong Kong Public Offering (collectively, the "**Offer Related Documents**") (including any supplement or amendment thereto) was, when it was issued, or has become, untrue, incorrect, incomplete in any material respect, or misleading, or that any forecast, estimate, expression of opinion, intention or expectation contained in any of the Offer Related Documents (including any supplement or amendment thereto) is not fair and honest and based on reasonable grounds or, where appropriate, and based on reasonable assumptions with reference to the facts and circumstances then subsisting in any material respect and when taken as a whole; or
 - (b) any matter has arisen or has been discovered which would, had it arisen or been discovered immediately before the date of this Prospectus, constitute a material omission from any of the Offer Related Documents (including any supplement or amendment thereto); or
 - (c) any breach of any of the obligations imposed upon any party to the Hong Kong Underwriting Agreement or the International Underwriting Agreement in any material aspects (other than upon any of the Sole Sponsor, the Sole Overall Coordinator, the Hong Kong Underwriters or the International Underwriters); or
 - (d) any event, act or omission which gives or is likely to give rise to any liability of any of the Indemnifying Parties (as defined under the Hong Kong Underwriting Agreement) pursuant to the indemnities given by any of them under the Hong Kong Underwriting Agreement as applicable; or
 - (e) any Material Adverse Change (as defined under the Hong Kong Underwriting Agreement); or
 - (f) any breach of, or any event or circumstance rendering untrue or incorrect, incomplete or misleading, in any aspects, any of the Warranties (as defined under the Hong Kong Underwriting Agreement); or

- (g) a prohibition on the Company for whatever reason from offering, allotting, issuing or selling any of the Shares (including pursuant to any exercise of the Over-allotment Option) pursuant to the terms of the Global Offering; or
- (h) the approval by the Listing Committee of the Stock Exchange of the listing of, and permission to deal in, the Shares to be issued or sold under the Global Offering (including any additional Shares that may be issued pursuant to the exercise of the Over-allotment Option) is refused or not granted, other than subject to customary conditions, on or before the Listing Date, or if granted, the approval is subsequently withdrawn, cancelled, qualified (other than by customary conditions), revoked or withheld; or
- (i) the Company withdraws any of the Offer Related Documents or the Global Offering; or
- (j) any expert (as named in this Prospectus and other than the Sole Sponsor) has withdrawn its consent to being named as an expert in this Prospectus or the issue of any of the Hong Kong Public Offering Documents with the inclusion of its reports, letters and/or legal opinions (as the case may be); or
- (k) any order or petition for the winding-up or liquidation of the Company or any composition or arrangement made by any member of the Group with its creditors or a scheme of arrangement entered into by the Company or any resolution for the winding-up of the Company or the appointment of a provisional liquidator, receiver or manager over all or part of the material assets or undertaking of the Company or anything analogous thereto occurring in respect of the Company; or
- (1) that a material portion of the orders placed or confirmed in the bookbuilding process, or of the investment commitments made by any cornerstone investors under agreements signed with such cornerstone investors, have been withdrawn, terminated or cancelled.

Undertakings pursuant to the Listing Rules and the Hong Kong Underwriting Agreement

Undertakings by the Company

Pursuant to Rule 10.08 of the Listing Rules, we have undertaken to the Hong Kong Stock Exchange that we will not issue any further Shares or securities convertible into equity securities (whether or not of a class already listed) or enter into any agreement to such issue within six months from the date on which our securities first commence dealings on the Hong Kong Stock Exchange (whether or not such issue of Shares or securities will be completed within six months from the commencement of dealings), except pursuant to the Global Offering, the Over-allotment Option, the Share Option Schemes or any of the circumstances provided under Rule 10.08 of the Listing Rules.

Except for the issue, offer and sale of the Shares pursuant to the Global Offering (including pursuant to the Over-allotment Option) and the Pre-IPO SOS and the Post-IPO SOS, the Company has undertaken to each of the Sole Sponsor, the Sole Overall Coordinator, the Joint Global Coordinators, the Joint Bookrunners, the Joint Lead Managers, the Capital Market Intermediaries and the Hong Kong Underwriters that, at any time after the date of the Hong Kong Underwriting Agreement up to and including the date falling six months after the Listing Date (the "**First Six-Month Period**"), it will not, without the prior written consent of the Sole Sponsor and the Sole Overall Coordinator (for itself and on behalf of the Hong Kong Underwriters) and unless in compliance with the requirements of the Listing Rules:

- (a) allot, issue, sell, accept subscription for, offer to allot, issue or sell, contract or agree to allot, issue or sell, hypothecate, lend, grant or sell any option, warrant, contract or right to subscribe for or purchase, grant or purchase any option, warrant, contract or right to allot, issue or sell, or otherwise transfer or dispose of or create a mortgage, charge, pledge, lien or other security interest or any option, restriction, right of first refusal, right of pre-emption or other third party claim, right, interest or preference or any other encumbrance of any kind or an agreement, arrangement or obligation to create any of the foregoing (an "Encumbrance") over, either directly or indirectly, conditionally or unconditionally, any legal or beneficial interest in any Shares or other equity securities of the Company, as applicable, or any interest in any of the foregoing (including any securities convertible into or exchangeable or exercisable for or that represent the right to receive, or any warrants or other rights to purchase, any securities of the Company, as applicable), or deposit any securities of the Company with a depositary in connection with the issue of depositary receipts; or
- (b) enter into any swap or other arrangement that transfers to another, in whole or in part, any of the economic consequences of ownership (legal or beneficial) of any securities of the Company, as applicable, or any interest in any of the foregoing (including any securities convertible into or exchangeable or exercisable for or that represent the right to receive, or any warrants or other rights to purchase, any securities of the Company); or
- (c) enter into any transaction with the same economic effect as any transaction specified in (a) or (b) above; or
- (d) offer to or agree to do any of the foregoing or announce any intention to do so,

in each case, whether any of the foregoing transactions is to be settled by delivery of such Shares or other equity securities, in cash or otherwise (whether or not the issue of such Shares or other equity securities will be completed within the First Six-Month Period).

Undertakings by the Existing Shareholders

Each of Neusoft (HK), Smartwave, Dongkong International Fifth, Dongkong International Seventh, KangRich, Kingset Ventures, First Care, Syn Invest and Alps Alpine (the "**Existing Shareholders**") has entered into a lock-up undertaking letter (the "**Lock-up Undertakings**") in favor of the Company, the Sole Sponsor and the Sole Overall Coordinator (for itself and on behalf of the Underwriters). Pursuant to the Lock-up Undertakings, the Existing Shareholders are subject to lock-up arrangements for a period of six months from the Listing Date, subject to certain exceptions.

Hong Kong Underwriters' Interests in the Company

Except for its obligations under the Hong Kong Underwriting Agreement and save as disclosed in this Prospectus, none of the Hong Kong Underwriters has any shareholding interest in the Company or any right or option (whether legally enforceable or not) to subscribe for or nominate persons to subscribe for securities in the Company.

Following the completion of the Global Offering, the Hong Kong Underwriters and their affiliated companies may hold a certain portion of the Shares as a result of fulfilling their obligations under the Hong Kong Underwriting Agreement.

The International Offering

International Underwriting Agreement

In connection with the International Offering, it is expected that we will enter into the International Underwriting Agreement with, among others, the International Underwriters. Under the International Underwriting Agreement, subject to the conditions set out therein, it is expected that the International Underwriters would, severally and not jointly, agree to procure purchasers for, or failing which to purchase, Offer Shares being offered pursuant to the International Offering. It is expected that the International Underwriting Agreement may be terminated on similar grounds as the Hong Kong Underwriting Agreement. Potential investors are reminded that in the event that the International Underwriting Agreement is not entered into, the Global Offering will not proceed.

Over-allotment Option

We expect to grant the Over-allotment Option to the International Underwriters, exercisable by the Sole Overall Coordinator on behalf of the International Underwriters for up to 30 days after the last day for the lodging of applications under the Hong Kong Public Offering, to require the Company to allot and issue up to an aggregate of 20,070,500 additional Shares, representing approximately 15% of the Offer Shares initially available under the Global Offering, at the Offer Price to cover over-allocations, if any, in the International Offering.

Commissions and Expenses

The Underwriters and the Capital Market Intermediaries will receive a commission of 3% of the aggregate Offer Price of all the Offer Shares, including Offer Shares to be issued pursuant to the Over-allotment Option (the "**Fixed Fees**"), out of which they will pay any sub-underwriting commissions. Our Company may also in our sole discretion pay to one or more Underwriters or Capital Market Intermediaries an incentive fee of up to 1% of the Offer Price of all the Offer Shares (including Offer Shares to be issued pursuant to the Over-allotment Option) (the "**Discretionary Fees**"). The ratio of Fixed Fees and Discretionary Fees payable to all Underwriters is therefore 75:25.

For unsubscribed Hong Kong Offer Shares reallocated to the International Offering, we will pay the underwriting commission attributable to such reallocated Hong Kong Offer Shares to the Sole Overall Coordinator and the relevant International Underwriters (but not the Hong Kong Underwriters). The underwriting commission was determined between the Company and the Underwriters after arm's length negotiations with reference to current market conditions.

The aggregate commissions and fees, together with Hong Kong Stock Exchange listing fees, SFC transaction levy, AFRC transaction levy and Hong Kong Stock Exchange trading fee, legal and other professional fees and printing and all other expenses relating to the Global Offering, which are estimated to amount in aggregate to approximately HK\$85.5 million (assuming (i) an Offer Price of HK\$5.34 per Offer Share (being the mid-point of the indicative Offer Price range stated in this Prospectus), (ii) the full payment of the discretionary incentive fee, and (iii) the Over-allotment Option is not exercised at all), are payable and borne by the Company.

Sole Sponsor's Fee

An amount of US\$500,000 is payable by the Company to the Sole Sponsor as sponsor's fee.

Other Services Provided by the Underwriters

The Sole Overall Coordinator and the Underwriters may in their ordinary course of business provide financing to investors subscribing for the Offer Shares offered by this Prospectus. The Sole Overall Coordinator and Underwriters may enter into hedges and/or dispose of such Offer Shares in relation to the financing which may have a negative impact on the trading price of the Shares.

Indemnity

We have agreed to indemnify, among others, the Sole Sponsor, the Sole Overall Coordinator, the Joint Global Coordinators, the Joint Bookrunners, the Joint Lead Managers and the Hong Kong Underwriters for certain losses which they may suffer, including, among other matters, losses arising from the performance of their obligations under the Hong Kong Underwriting Agreement and any breach by us of the Hong Kong Underwriting Agreement as the case may be.

INDEPENDENCE OF THE SOLE SPONSOR

The Sole Sponsor satisfies the independence criteria applicable to sponsors set out in Rule 3A.07 of the Listing Rules.

ACTIVITIES BY SYNDICATE MEMBERS

The underwriters of the Hong Kong Public Offering and the International Offering (together, the "**Syndicate Members**") and their affiliates may each individually undertake a variety of activities (as further described below) which do not form part of the underwriting or stabilizing process.

The Syndicate Members and their affiliates are diversified financial institutions with relationships in countries around the world. These entities engage in a wide range of commercial and investment banking, brokerage, funds management, trading, hedging, investing and other activities for their own account and for the account of others. In relation to the Shares, those activities could include acting as agent for buyers and sellers of the Shares, entering into transactions with those buyers and sellers in a principal capacity, proprietary trading in the Shares, and entering into over-the-counter or listed derivative transactions or listed and unlisted securities transactions (including issuing securities such as derivative warrants listed on a stock exchange) which have as their underlying assets, assets including the Shares. Those activities may require hedging activity by those entities involving, directly or indirectly, the buying and selling of the Shares. All such activities could occur in Hong Kong and elsewhere in the world and may result in the Syndicate Members and their affiliates holding long and/or short positions in the Shares, in baskets of securities or indices including the Shares, in units of funds that may purchase the Shares, or in derivatives related to any of the foregoing.

In relation to issues by Syndicate Members or their affiliates of any listed securities having the Shares as their underlying securities, whether on the Hong Kong Stock Exchange or on any other stock exchange, the rules of the exchange may require the issuer of those securities (or one of its affiliates or agents) to act as a market maker or liquidity provider in the security, and this will also result in hedging activity in the Shares in most cases.

All such activities may occur both during and after the end of the stabilizing period described in the section headed "Structure of the Global Offering" in this prospectus. Such activities may affect the market price or value of the Shares, the liquidity or trading volume in the Shares and the volatility of the price of the Shares, and the extent to which this occurs from day to day cannot be estimated.

It should be noted that when engaging in any of these activities, the Syndicate Members will be subject to certain restrictions, including the following:

- (a) the Syndicate Members (other than the Stabilizing Manager or its affiliates or any person acting for it) must not, in connection with the distribution of the Offer Shares, effect any transactions (including issuing or entering into any option or other derivative transactions relating to the Offer Shares), whether in the open market or otherwise, with a view to stabilizing or maintaining the market price of any of the Offer Shares at levels other than those which might otherwise prevail in the open market; and
- (b) the Syndicate Members must comply with all applicable laws and regulations, including the market misconduct provisions of the SFO, such as the provisions prohibiting insider dealing, false trading, price rigging and stock market manipulation.

THE GLOBAL OFFERING

This Prospectus is published in connection with the Hong Kong Public Offering as part of the Global Offering. The Global Offering comprises:

- the Hong Kong Public Offering of 13,381,000 Shares (subject to reallocation as mentioned below) in Hong Kong as described below in the section headed "Structure of the Global Offering – The Hong Kong Public Offering" below; and
- (2) the International Offering of 120,424,500 Shares (subject to reallocation and the Over-allotment Option as mentioned below) to be offered (i) in the United States to QIBs in reliance on Rule 144A or another available exemption from the registration requirements of the U.S. Securities Act and (ii) outside the United States to investors in offshore transactions in reliance on Regulation S and the applicable laws of the jurisdiction where those offers and sales occur.

Investors may apply for Hong Kong Offer Shares under the Hong Kong Public Offering or apply for or indicate an interest for International Offer Shares under the International Offering, but may not do both.

The Offer Shares will represent approximately 15.89% of the enlarged issued share capital of the Company immediately after completion of the Share Subdivision and the Global Offering, presuming the Assumptions. If the Over-allotment Option is exercised in full, the Offer Shares will represent approximately 17.85% of the enlarged issued share capital immediately after completion of the Share Subdivision and the Global Offering, without taking into account of any Shares which may be issued pursuant to the Pre-IPO SOS and the Post-IPO SOS. The exercise of the Over-allotment Option as set out in the section headed "Structure of the Global Offering – The International Offering – Over-allotment Option" below.

The number of Offer Shares to be offered under the Hong Kong Public Offering and the International Offering may be subject to reallocation as described in the section headed "Structure of the Global Offering – The Hong Kong Public Offering – Reallocation" below.

References in this Prospectus to applications, GREEN Application Forms, application monies or the procedure for application relate solely to the Hong Kong Public Offering.

THE HONG KONG PUBLIC OFFERING

Number of Offer Shares Initially Offered

The Company is initially offering 13,381,000 Shares for subscription by the public in Hong Kong at the Offer Price, representing approximately 10% of the total number of Offer Shares initially available under the Global Offering. The Hong Kong Offer Shares will represent approximately 1.59% of the Company's enlarged share capital immediately after completion of the Share Subdivision and the Global Offering, presuming the Assumptions.

The Hong Kong Public Offering is open to members of the public in Hong Kong as well as to institutional and professional investors. Professional investors generally include brokers, dealers, companies (including fund managers) whose ordinary business involves dealing in shares and other securities and corporate entities which regularly invest in shares and other securities.

Completion of the Hong Kong Public Offering is subject to the conditions as set out in the section headed "Structure of the Global Offering – Conditions of the Global Offering" below.

Allocation

Allocation of the Hong Kong Offer Shares to investors under the Hong Kong Public Offering will be based solely on the level of valid applications to be received under the Hong Kong Public Offering. The basis of allocation may vary, depending on the number of Hong Kong Offer Shares validly applied for by applicants. Such allocation could, where appropriate, consist of balloting, which would mean that some applicants may receive a higher allocation than others who have applied for the same number of Hong Kong Offer Shares, and those applicants who are not successful in the ballot may not receive any Hong Kong Offer Shares.

The total number of the Hong Kong Offer Shares available under the Hong Kong Public Offering (after taking account of any reallocation referred to below) is to be divided into two pools for allocation purposes: pool A and pool B. The Hong Kong Offer Shares in pool A will be allocated on an equitable basis to applicants who have applied for the Hong Kong Offer Shares with an aggregate price of HK\$5 million (excluding the brokerage, SFC transaction levy, AFRC transaction levy and Hong Kong Stock Exchange trading fee payable) or less. The Hong Kong Offer Shares in pool B will be allocated on an equitable basis to applicate the Hong Kong Offer Shares in pool B will be allocated on an equitable basis to applicants who have applied for the Hong Kong Offer Shares with an aggregate price of more than HK\$5 million (excluding the brokerage, SFC transaction levy, AFRC transaction levy and Hong Kong Stock Exchange trading fee payable) and up to the total value in pool B. Investors should be aware that applications in pool A and applications in pool B may receive different allocation ratios. If the Hong Kong Offer Shares will be transferred to the other pool to satisfy demand in this other pool and be allocated accordingly.

For the purpose of this paragraph only, the "price" for Offer Shares means the price payable on application therefor (without regard to the Offer Price as finally determined). Applicants can only receive an allocation of Offer Shares from either pool A or pool B but not from both pools. Multiple or suspected multiple applications and any application for more than 6,690,500 Hong Kong Offer Shares are liable to be rejected.

Reallocation

The allocation of the Offer Shares between the Hong Kong Public Offering and the International Offering is subject to reallocation under the Listing Rules. Paragraph 4.2 of Practice Note 18 of the Listing Rules requires a clawback mechanism to be put in place which would have the effect of increasing the number of Offer Shares under the Hong Kong Public Offering to a certain percentage of the total number of Offer Shares offered under the Global Offering if certain prescribed total demand levels are reached on the following basis:

- If the number of the Shares validly applied for in the Hong Kong Public Offering represents 15 times or more but less than 50 times of the number of Shares initially available under the Hong Kong Public Offering, then Shares will be reallocated to the Hong Kong Public Offering from the International Offering, so that the total number of Offer Shares available under the Hong Kong Public Offering approximately 30% of the Shares initially available under the Global Offering.
- If the number of the Shares validly applied for in the Hong Kong Public Offering represents 50 times or more but less than 100 times of the number of the Shares initially available under the Hong Kong Public Offering, then the number of Shares to be reallocated to the Hong Kong Public Offering from the International Offering will be increased so that the total number of the Shares available under the Hong Kong Public Offering approximately 40% of the Shares initially available under the Global Offering.
- If the number of the Shares validly applied for in the Hong Kong Public Offering represents 100 times or more of the number of the Shares initially available for subscription under the Hong Kong Public Offering, then the number of Shares to be reallocated to the Hong Kong Public Offering from the International Offering will be increased, so that the total number of the Shares available under the Hong Kong Public Offering approximately 50% of the Shares initially available under the Global Offering.

In each case, the additional Offer Shares reallocated to the Hong Kong Public Offering will be allocated between pool A and pool B and the number of Offer Shares allocated to the International Offering will be correspondingly reduced in such manner as the Sole Overall Coordinator deems appropriate.

In addition, the Sole Overall Coordinator may reallocate Offer Shares from the International Offering to the Hong Kong Public Offering to satisfy valid applications under the Hong Kong Public Offering. In accordance with Guidance Letter HKEx-GL91-18 issued by the Stock Exchange, if (i) the International Offering is not fully subscribed and the Hong Kong Public Offering is fully subscribed or oversubscribed; or (ii) the International Offering is fully subscribed or oversubscribed or oversubscri

Offering representing less than 15 times of the number of Shares initially available for subscription under the Hong Kong Public Offering, the Sole Overall Coordinator has the authority to reallocate International Offer Shares originally included in the International Offering to the Hong Kong Public Offering in such number as they deem appropriate, provided that the total number of Offer Shares available under the Hong Kong Public Offering following such reallocation shall be not more than 26,762,000 Offer Shares (representing approximately 20% of the total number of Offer Shares initially available under the Global Offering), and the final Offer Price shall be fixed at the low-end of the indicative Offer Price range (i.e., HK\$4.76 per Offer Share) stated in this Prospectus.

If the Hong Kong Public Offering is not fully subscribed for, the Sole Overall Coordinator has the authority to reallocate all or any unsubscribed Hong Kong Offer Shares to the International Offering, in such proportions as the Sole Overall Coordinator deems appropriate.

In the event that both the Hong Kong Public Offering and International Offering are undersubscribed, the Global Offering will not proceed unless the Underwriters would subscribe or procure subscribers for their respective applicable proportions of the Offer Shares being offered which are not taken up under the Global Offering on the terms and conditions of this Prospectus, the **GREEN** Application Form and the Underwriting Agreements.

Applications

Each applicant under the Hong Kong Public Offering will also be required to give an undertaking and confirmation in the application submitted by him/her/it that he/she/it and any person(s) for whose benefit he/she/it is making the application have not applied for or taken up, or indicated an interest for, and will not apply for or take up, or indicate an interest for, any Offer Shares under the International Offering, and such applicant's application is liable to be rejected if the said undertaking and/or confirmation is breached and/or untrue (as the case may be) or he/she/it has been or will be placed or allocated Offer Shares under the International Offering.

The listing of the Shares on the Hong Kong Stock Exchange is sponsored by the Sole Sponsor. Applicants under the Hong Kong Public Offering are required to pay, on application, the maximum price of HK\$5.91 per Hong Kong Offer Share in addition to any brokerage, SFC transaction levy, AFRC transaction levy and Hong Kong Stock Exchange trading fee payable on each Hong Kong Offer Share. If the Offer Price, as finally determined in the manner described in the section headed "Structure of the Global Offering – Pricing of the Global Offering" below, is less than the maximum price of HK\$5.91 per Hong Kong Offer Share, appropriate refund payments (including the brokerage, SFC transaction levy, AFRC transaction levy and Hong Kong Stock Exchange trading fee attributable to the surplus application monies) will be made to successful applicants, without interest. Further details are set out below in the section entitled "How to Apply for Hong Kong Offer Shares" in this prospectus.

References in this Prospectus to applications, application monies or the procedure for application relate solely to the Hong Kong Public Offering.

THE INTERNATIONAL OFFERING

Number of Offer Shares Offered

Subject to reallocation as described above, the International Offering will consist of an initial offering of 120,424,500 International Offer Shares representing approximately 90% of the Offer Shares under the Global Offering and approximately 14.30% of the Company's enlarged share capital immediately after the completion of the Share Subdivision and the Global Offering, presuming the Assumptions.

Allocation

The International Offering will include selective marketing of the International Offer Shares to institutional and professional investors and other investors anticipated to have a sizeable demand for such International Offer Shares. Professional investors generally include brokers, dealers, companies (including fund managers) whose ordinary business involves dealing in shares and other securities and corporate entities which regularly invest in shares and other securities. Allocation of the International Offer Shares pursuant to the International Offering will be effected in accordance with the "book-building" process described in the section headed "Structure of the Global Offering – Pricing of the Global Offering" below and based on a number of factors, including the level and timing of demand, the total size of the relevant investor's invested assets or equity assets in the relevant sector and whether or not it is expected that the relevant investor is likely to buy further Offer Shares, and/or hold or sell the Offer Shares, after the listing of the Offer Shares on the Hong Kong Stock Exchange. Such allocation is intended to result in a distribution of the Offer Shares on a basis which would lead to the establishment of a solid professional and institutional shareholder base to the benefit of the Company and our Shareholders as a whole.

The Sole Overall Coordinator (for itself and on behalf of the Underwriters) may require any investor who has been offered the International Offer Shares under the International Offering, and who has made an application under the Hong Kong Public Offering to provide sufficient information to the Sole Overall Coordinator so as to allow them to identify the relevant application under the Hong Kong Public Offering and to ensure that he/she/it is excluded from any application of the Hong Kong Offer Shares under the Hong Kong Public Offering.

Reallocation

The total number of Offer Shares to be issued or sold pursuant to the International Offering may change as a result of the clawback mechanism described in the sub-section headed "– The Hong Kong Public Offering – Reallocation" above, the exercise of the Over-allotment Option in whole or in part and/or any reallocation or unsubscribed Offer Shares originally included in the Hong Kong Public Offering.

Over-allotment Option

In connection with the Global Offering, we expect to grant an Over-allotment Option to the International Underwriters exercisable by the Sole Overall Coordinator on behalf of the International Underwriters.

Pursuant to the Over-allotment Option, the Sole Overall Coordinator have the right, exercisable for up to 30 days after the last day for the lodging of applications in the Hong Kong Public Offering, to require the Company to allot and issue up to an aggregate of 20,070,500 additional Offer Shares, representing approximately 15% of the initial number of Offer Shares to be offered in the Global Offering, at Offer Price to cover over-allocation in the International Offering, if any. If the Over-allotment Option is exercised in full, the additional Offer Shares will represent approximately 2.3% of the Company's enlarged share capital immediately following the completion of the Share Subdivision and the Global Offering, without taking into account of any Share which may be issued pursuant to the Pre-IPO SOS and the Post-IPO SOS. In the event that the Over-allotment Option is exercised, an announcement will be made.

STABILIZATION

Stabilization is a practice used by underwriters in some markets to facilitate the distribution of securities. To stabilize, the underwriters may bid for, or purchase, the securities in the secondary market, during a specified period of time, to retard and, if possible, prevent, any decline in the market price of the securities below the Offer Price. In Hong Kong and certain other jurisdictions, the price at which stabilization is effected is not permitted to exceed the Offer Price.

In connection with the Global Offering, the Stabilizing Manager or its affiliates or any person acting for it, on behalf of the Underwriters, may over-allocate or effect short sales or any other stabilizing transactions with a view to stabilizing or maintaining the market price of the Shares at a level higher than that which might otherwise prevail in the open market for a limited period after the Listing Date. Short sales involve the sale by the Stabilizing Manager of a greater number of Shares than the Underwriters are required to purchase in the Global Offering. "Covered" short sales are sales made in an amount not greater than the Overallotment Option. The Stabilizing Manager may close out the covered short position by either exercising the Over-allotment Option to purchase additional Shares or purchasing Shares in the open market. In determining the source of the Shares to close out the covered short position, the Stabilizing Manager will consider, among others, the price of Shares in the open market as compared to the price at which they may purchase additional Shares pursuant to the Over-allotment Option. Stabilizing transactions consist of certain bids or purchases to be made for the purpose of preventing or retarding a decline in the market price of the Shares while the Global Offering is in progress. Any market purchases of the Shares may be effected on any stock exchange, including the Hong Kong Stock Exchange, any over-the-counter market or otherwise, provided that they are made in compliance with all applicable laws and regulatory requirements. However, there is no obligation on the Stabilizing Manager or its affiliates or any

person acting for it to conduct any such stabilizing activity, which if commenced, will be done at the absolute discretion of the Stabilizing Manager and may be discontinued at any time. Any such stabilizing activity is required to be brought to an end within 30 days of the last day for the lodging of applications under the Hong Kong Public Offering.

The number of the Shares that may be over-allocated will not exceed the number of the Shares that may be sold under the Over-allotment Option, namely, 20,070,500 Shares, which is approximately 15% of the number of Offer Shares initially available under the Global Offering, in the event that the whole or part of the Over-allotment Option is exercised.

In Hong Kong, stabilizing activities must be carried out in accordance with the Securities and Futures (Price Stabilizing) Rules. Stabilizing actions permitted pursuant to the Securities and Futures (Price Stabilizing) Rules include:

- (a) over-allocation for the purpose of preventing or minimizing any reduction in the market price;
- (b) selling or agreeing to sell the Shares so as to establish a short position in them for the purpose of preventing or minimizing any deduction in the market price;
- (c) subscribing, or agreeing to subscribe, for the Shares pursuant to the Over-allotment Option in order to close out any position established under (a) or (b) above;
- (d) purchasing, or agreeing to purchase, the Shares for the sole purpose of preventing or minimizing any reduction in the market price;
- (e) selling the Shares to liquidate a long position held as a result of those purchases; and
- (f) offering or attempting to do anything described in (b), (c), (d) and (e) above.

Stabilizing actions by the Stabilizing Manager, or its affiliates or any person acting for it, will be entered into in accordance with the laws, rules and regulations in place in Hong Kong on stabilization.

As a result of effecting transactions to stabilize or maintain the market price of the Shares, the Stabilizing Manager, or its affiliates or any person acting for it, may maintain a long position in the Shares. The size of the long position, and the period for which the Stabilizing Manager, or its affiliates or any person acting for it, will maintain the long position is at the discretion of the Stabilizing Manager and is uncertain. In the event that the Stabilizing Manager liquidates this long position by making sales in the open market, this may lead to a decline in the market price of the Shares.

Stabilizing action by the Stabilizing Manager, or its affiliates or any person acting for it, is not permitted to support the price of the Shares for longer than the stabilizing period, which begins on the day on which trading of the Shares commences on the Hong Kong Stock Exchange and ends on the thirtieth day after the last day for the lodging of applications under the Hong Kong Public Offering. The stabilizing period is expected to end on the 30th day after the last day for lodging applications under the Hong Kong Public Offering. As a result, demand for the Shares, and their market price, may fall after the end of the stabilizing period. These activities by the Stabilizing Manager may stabilize, maintain or otherwise affect the market price of the Shares. As a result, the price of the Shares may be higher than the price that otherwise may exist in the open market. Any stabilizing action taken by the Stabilizing Manager, or its affiliates or any person acting for it, may not necessarily result in the market price of the Shares staying at or above the Offer Price either during or after the stabilizing period. Bids for or market purchases of the Shares by the Stabilizing Manager, or its affiliates or any person acting for it, may be made at a price at or below the Offer Price and therefore at or below the price paid for the Shares by applicants. A public announcement in compliance with the Securities and Futures (Price Stabilizing) Rules will be made within seven days of the expiration of the stabilizing period.

PRICING OF THE GLOBAL OFFERING

The International Underwriters will be soliciting from prospective investors' indications of interest in acquiring the International Offer Shares in the International Offering. Prospective professional and institutional investors will be required to specify the number of the International Offer Shares under the International Offering they would be prepared to acquire either at different prices or at a particular price. This process, known as "book-building," is expected to continue up to, and to cease on or around, the last day for lodging applications under the Hong Kong Public Offering.

Pricing for the Offer Shares for the purpose of the various offerings under the Global Offering will be fixed on the Price Determination Date, which is expected to be on or around Thursday, September 21, 2023 and in any event on or before Wednesday, September 27, 2023 by agreement between the Sole Overall Coordinator (on behalf of the Underwriters) and us and the number of Offer Shares to be allocated under various offerings will be determined shortly thereafter.

The Offer Price will not be more than HK\$5.91 per Offer Share and is expected to be not less than HK\$4.76 per Offer Share unless to be otherwise announced, as further explained below, not later than the morning of the last day for lodging applications under the Hong Kong Public Offering. Prospective investors should be aware that the Offer Price to be determined on the Price Determination Date may be, but is not expected to be, lower than the indicative Offer Price range stated in this Prospectus.

The Sole Overall Coordinator, on behalf of the Underwriters, may, where considered appropriate, based on the level of interest expressed by prospective professional and institutional investors during the book-building process, and with these consent of the Company, reduce the number of Offer Shares offered in the Global Offering and/or the indicative Offer Price stated below in this Prospectus at any time on or prior to the morning of the last day for lodging applications under the Hong Kong Public Offering. In such a case, the Company will, as soon as practicable following the decision to make such reduction, and in any event not later than the morning of the day which is the last day for lodging applications under the Hong Kong Public Offering, cause there to be posted on the website of the Hong Kong Stock Exchange (www.hkexnews.hk) and on the website of the Company https://www.xikang.com notices of the reduction. As soon as practicable of such reduction of the number of Offer Shares and/or the indicative Offer Price range, the Company will also issue a supplemental prospectus updating investors of such reduction together with an update of all financial and other information in connection with such change and, where appropriate, extend the period under which the Hong Kong Public Offering was open for acceptance, and give potential investors who had applied for the Offer Shares the right to withdraw their applications. Upon issue of such a notice, the number of Offer Shares offered in the Global Offering and/or the revised Offer Price range will be final and conclusive and the Offer Price, if agreed upon by the Sole Overall Coordinator, on behalf of the Underwriters, and the Company, will be fixed within such revised Offer Price range. Applicants should have regard to the possibility that any announcement of a reduction in the number of Offer Shares being offered under the Global Offering and/or the indicative Offer Price range may not be made until the day which is the last day for lodging applications under the Hong Kong Public Offering. Such notice will also include confirmation or revision, as appropriate, of the Global Offering statistics as currently set out in this Prospectus, and any other financial information which may change as a result of such reduction. In the absence of any such notice so published, the Offer Price, if agreed upon with the Company and the Sole Overall Coordinator, will under no circumstances be set outside the Offer Price range as stated in this Prospectus.

In the event of a reduction in the number of Offer Shares being offered under the Global Offering, the Sole Overall Coordinator may at its discretion reallocate the number of Offer Shares to be offered under the Hong Kong Public Offering and the International Offering, provided that the number of the initial Hong Kong Offer Shares shall not be less than 10% of the total number of Offer Shares in the Global Offering. The International Offer Shares to be offered in the International Offering and the Offer Shares to be offered in the Hong Kong Public Offering may, in certain circumstances, be reallocated as between these offerings at the discretion of the Sole Overall Coordinator.

The net proceeds of the Global Offering accruing to the Company (after deduction of underwriting commissions and other expenses in relation to the Global Offering, assuming the Over-allotment Option is not exercised) are estimated to be approximately HK\$629.0 million, assuming an Offer Price of HK\$5.34, being the mid-point of the indicative Offer Price range, (or if the Over-allotment Option is exercised in full, approximately HK\$731.9 million, assuming an Offer Price of HK\$5.34, being the mid-point of the indicative offer Offer Price range, The Offer Price of HK\$5.34, being the mid-point of the indicative offer Offer Price range). The Offer Price under the Global Offering is expected to be announced on Wednesday,

September 27, 2023. The indications of interest in the Global Offering, the results of applications and the basis of allotment of the Hong Kong Offer Shares available under the Hong Kong Public Offering, are expected to be announced on Wednesday, September 27, 2023 on the website of the Hong Kong Stock Exchange (<u>www.hkexnews.hk</u>) and on the website of the Company <u>https://www.xikang.com</u>.

HONG KONG UNDERWRITING AGREEMENT

The Hong Kong Public Offering is fully underwritten by the Hong Kong Underwriters under the terms of the Hong Kong Underwriting Agreement and is conditional upon the International Underwriting Agreement being signed and becoming unconditional.

The Company expects to enter into the International Underwriting Agreement relating to the International Offering on or around the Price Determination Date.

These underwriting arrangements, and the respective Underwriting Agreements, are summarized in the section headed "Underwriting" in this prospectus.

ADMISSION OF THE SHARE INTO CCASS

All necessary arrangements have been made enabling the Shares to be admitted into CCASS.

If the Hong Kong Stock Exchange grants the listing of, and permission to deal in, the Shares and the Company complies with the stock admission requirements of HKSCC, the Shares will be accepted as eligible securities by HKSCC for deposit, clearance and settlement in CCASS with effect from the date of commencement of dealings in the Shares on the Hong Kong Stock Exchange or any other date HKSCC chooses. Settlement of transactions between participants of the Hong Kong Stock Exchange is required to take place in CCASS on the second settlement day after any trading day.

All activities under CCASS are subject to the General Rules of CCASS and CCASS Operational Procedures in effect from time to time.

DEALING

Assuming that the Hong Kong Public Offering becomes unconditional at or before 8:00 am in Hong Kong on Thursday, September 28, 2023, it is expected that dealings in the Shares on the Hong Kong Stock Exchange will commence at 9:00 a.m. on Thursday, September 28, 2023. Our Shares will be traded in board lots of 500 Shares each and the stock code of our Shares will be 9686.

CONDITIONS OF THE GLOBAL OFFERING

Acceptance of all applications for Hong Kong Offer Shares pursuant to the Hong Kong Public Offering will be conditional on:

- (a) the Listing Committee granting listing of, and permission to deal in, the Offer Shares being offered pursuant to the Global Offering (including the additional Offer Shares which may be made available pursuant to the exercise of the Over-allotment Option) (subject only to allotment) and such listing permission not subsequently having been revoked prior to the commencement of dealing in the Shares on the Hong Kong Stock Exchange;
- (b) the Offer Price having been fixed on or around the Price Determination Date;
- (c) the execution and delivery of the International Underwriting Agreement on or around the Price Determination Date; and
- (d) the obligations of the Underwriters under each of the respective Underwriting Agreements becoming and remaining unconditional and not having been terminated in accordance with the terms of the respective agreements.

If, for any reason, the Offer Price is not agreed between the Sole Overall Coordinator (for itself and on behalf of the Underwriters) and us on or before Wednesday, September 27, 2023, the Global Offering will not proceed and will lapse.

The consummation of each of the Hong Kong Public Offering and the International Offering is conditional upon, among other things, the other offering becoming unconditional and not having been terminated in accordance with its terms.

If the above conditions are not fulfilled or waived prior to the times and dates specified, the Global Offering will lapse and the Hong Kong Stock Exchange will be notified immediately. Notice of the lapse of the Hong Kong Public Offering will be posted on the website of the Hong Kong Stock Exchange (<u>www.hkexnews.hk</u>) and on the website of the Company <u>https://www.xikang.com</u>. In such eventuality, all application monies will be returned, without interest, on the terms set out in the section headed "How to Apply for Hong Kong Offer Shares" in this prospectus. In the meantime, all application monies will be held in separate bank account(s) with the receiving banks or other licensed bank(s) in Hong Kong licensed under the Banking Ordinance (Chapter 155 of the Laws of Hong Kong) (as amended).

Share certificates for the Offer Shares are expected to be issued on Wednesday, September 27, 2023 but will only become valid evidence of title at 8:00 a.m. on Thursday, September 28, 2023 provided that (i) the Global Offering has become unconditional in all respects and (ii) the right of termination as described in the section headed "Underwriting – Underwriting Arrangements – Hong Kong Public Offering – Grounds for Termination" in this prospectus has not been exercised.

IMPORTANT NOTICE TO INVESTORS: FULLY ELECTRONIC APPLICATION PROCESS

We have adopted a fully electronic application process for the Hong Kong Public Offering. We will not provide any printed copies of this prospectus or any printed copies of any application forms for use by the public.

This prospectus is available at the website of the Hong Kong Stock Exchange at <u>www.hkexnews.hk</u> under the "HKEXnews > New Listings > New Listing Information" section, and our website at <u>https://www.xikang.com</u>. If you require a printed copy of this prospectus, you may download and print from the website addresses above.

The contents of the electronic version of the prospectus are identical to the printed prospectus as registered with the Registrar of Companies in Hong Kong pursuant to Section 342C of the Companies (Winding Up and Miscellaneous Provisions) Ordinance.

Set out below are procedures through which you can apply for the Hong Kong Offer Shares electronically. We will not provide any physical channels to accept any application for the Hong Kong Offer Shares by the public.

If you are an intermediary, broker or agent, please remind your customers, clients or principals, as applicable, that this prospectus is available online at the website addresses above.

A. APPLICATIONS FOR THE HONG KONG OFFER SHARES

1. How to Apply

We will not provide any printed application forms for use by the public.

To apply for the Hong Kong Offer Shares, you may:

- (1) apply online through the White Form eIPO service at www.eipo.com.hk; or
- (2) apply through **CCASS EIPO** service to electronically cause HKSCC Nominees to apply on your behalf, including by:
 - (i) instructing your broker or custodian who is a CCASS Clearing Participant or a CCASS Custodian Participant to give electronic application instructions via CCASS terminals to apply for the Hong Kong Offer Shares on your behalf; or

(ii) (if you are an existing CCASS Investor Participant) giving electronic application instructions through the CCASS Internet System (<u>https://ip.ccass.com</u>) or through the CCASS Phone System by calling +852 2979 7888 (using the procedures in HKSCC's "An Operating Guide for Investor Participants" in effect from time to time). HKSCC can also input electronic application instructions for CCASS Investor Participants through HKSCC's Customer Service Center at 1/F, One & Two Exchange Square, 8 Connaught Place, Central, Hong Kong by completing an input request.

If you apply through channel (1) above, the Hong Kong Offer Shares successfully applied for will be issued in your own name.

If you apply through channels (2)(i) or (2)(ii) above, the Hong Kong Offer Shares successfully applied for will be issued in the name of HKSCC Nominees and deposited directly into CCASS to be credited to your or a designated CCASS Participant's stock account.

None of you or your joint applicant(s) may make more than one application, except where you are a nominee and provide the required information in your application.

We, the Sole Overall Coordinator, the **White Form eIPO** Service Provider and our and their respective agents may reject or accept any application, in full or in part, for any reason at our or their discretion.

2. Who Can Apply

You can apply for Hong Kong Offer Shares if you or the person(s) for whose benefit you are applying:

- are 18 years of age or older;
- have a Hong Kong address;
- are outside the United States or a person described in paragraph (h)(3) of Rule 902 of Regulation S; and
- are not a legal or natural person of the PRC.

If an application is made by a person under a power of attorney, the Sole Overall Coordinator may accept it at its discretion and on any conditions it thinks fit, including evidence of the attorney's authority.

The number of joint applicants may not exceed four and they may not apply by means of **White Form eIPO** service for the Hong Kong Offer Shares.

Unless permitted by the Listing Rules and guidance letters issued by the Stock Exchange, or any relevant waivers that have been granted by the Stock Exchange, you cannot apply for any Hong Kong Offer Shares if you:

- are an existing beneficial owner of Shares in the Company and/or any its subsidiaries;
- are a Director or chief executive officer of the Company and/or any of its subsidiaries;
- are a close associate (as defined in the Listing Rules) of any of the above;
- have been allocated or have applied for or indicated an interest in any International Offer Shares or otherwise participate in the International Offering.

If you apply for the Hong Kong Offer Shares online through the White Form eIPO service, you must:

- have a valid Hong Kong identity card number; and
- provide a valid e-mail address and a contact telephone number.

If you are applying for the Hong Kong Offer Shares online by instructing your **broker** or **custodian** who is a CCASS Clearing Participant or a CCASS Custodian Participant to give **electronic application instructions** via CCASS terminals, please contact them for the items required for the application.

3. Terms and Conditions of an Application

By applying through the application channels specified in this Prospectus, you:

- (i) undertake to execute all relevant documents and instruct and authorize the Company and/or the Sole Overall Coordinator (or their agents or nominees), as agents of the Company, to execute any documents for you and to do on your behalf all things necessary to register any Hong Kong Offer Shares allocated to you in your name or in the name of HKSCC Nominees as required by the Articles of Association;
- (ii) agree to comply with the Companies Ordinance, the Companies (Winding Up and Miscellaneous Provisions) Ordinance, the Cayman Companies Act and the Articles of Association;
- (iii) **confirm** that you have read the terms and conditions and application procedures set out in this Prospectus and agree to be bound by them;

- (iv) confirm that you have received and read this Prospectus and have only relied on the information and representations contained in this Prospectus in making your application and will not rely on any other information or representations except those in any supplement to this Prospectus;
- (v) **confirm** that you are aware of the restrictions on the Global Offering in this Prospectus;
- (vi) agree that none of the Company, the Sole Sponsor, the Sole Overall Coordinator, the Joint Global Coordinators, the Joint Bookrunners, the Joint Lead Managers, the Capital Market Intermediaries, the Underwriters, their respective directors, officers, employees, partners, agents, advisors and any other parties involved in the Global Offering, and the White Form eIPO Service Provider, is or will be liable for any information and representations not in this Prospectus (and any supplement to it);
- (vii) **undertake** and **confirm** that you or the person(s) for whose benefit you have made the application have not applied for or taken up, or indicated an interest for, and will not apply for or take up, or indicate an interest for, any International Offer Shares under the International Offering nor participated in the International Offering;
- (viii) **agree** to disclose to the Company, our Hong Kong Share Registrar, the receiving banks, the Sole Sponsor, the Sole Overall Coordinator, the Joint Global Coordinators, the Joint Bookrunners, the Joint Lead Managers, the Capital Market Intermediaries, the Underwriters and/or their respective advisors and agents any personal data which they may require about you and the person(s) for whose benefit you have made the application;
- (ix) if the laws of any place outside Hong Kong apply to your application, **agree** and **warrant** that you have complied with all such laws and none of the Company, the Sole Sponsor, the Sole Overall Coordinator, the Joint Global Coordinators, the Joint Bookrunners, the Joint Lead Managers, the Capital Market Intermediaries and the Underwriters nor any of their respective officers or advisors will breach any law outside Hong Kong as a result of the acceptance of your offer to purchase, or any action arising from your rights and obligations under the terms and conditions contained in this Prospectus;
- (x) **agree** that once your application has been accepted, you may not rescind it because of an innocent misrepresentation;
- (xi) agree that your application will be governed by the laws of Hong Kong;
- (xii) represent, warrant and undertake that (i) you understand that the Hong Kong Offer Shares have not been and will not be registered under the U.S. Securities Act; and (ii) you and any person for whose benefit you are applying for the Hong Kong Offer Shares are outside the United States (as defined in Regulation S) or are a person described in paragraph (h)(3) of Rule 902 of Regulation S;

- (xiii) warrant that the information you have provided is true and accurate;
- (xiv) **agree** to accept the Hong Kong Offer Shares applied for, or any lesser number allocated to you under the application;
- (xv) authorize the Company to place your name(s) or the name of the HKSCC Nominees, on the Company's register of members as the holder(s) of any Hong Kong Offer Shares allocated to you, and the Company and/or its agents to send any share certificate(s) and/or any e-Refund payment instructions and/or any refund check(s) to you or the first-named applicant for joint application by ordinary post at your own risk to the address stated on the application, unless you have fulfilled the criteria mentioned as set out in "- 15. Personal Collection" of this Prospectus to collect the share certificate(s) and/or refund check(s) in person;
- (xvi) **declare** and **represent** that this is the only application made and the only application intended by you to be made to benefit you or the person for whose benefit you are applying;
- (xvii) **understand** that the Company and the Sole Overall Coordinator will rely on your declarations and representations in deciding whether or not to make any allotment of any of the Hong Kong Offer Shares to you and that you may be prosecuted for making a false declaration;
- (xviii) (if the application is made for your own benefit) **warrant** that no other application has been or will be made for your benefit by giving **electronic application instructions** to HKSCC or to the **White Form eIPO Service Provider** by you or by any one as your agent or by any other person; and
- (xix) (if you are making the application as an agent for the benefit of another person) warrant that (i) no other application has been or will be made by you as agent for or for the benefit of that person or by that person or by any other person as agent for that person by giving **electronic application instructions** to HKSCC; and (ii) you have due authority give **electronic application instructions** on behalf of that other person as their agent.

For the avoidance of doubt, we and all other parties involved in the preparation of this prospectus acknowledge that each applicant and CCASS Participant who gives or causes to give **electronic application instructions** is a person who may be entitled to compensation under Section 40 of the Companies (Winding Up and Miscellaneous Provisions) Ordinance (as applied by Section 342E of the Companies (Winding Up and Miscellaneous Provisions) Ordinance).

4. Minimum Application Amount and Permitted Numbers

Your application through the **White Form eIPO** service or the **CCASS EIPO** service must be for a minimum of 500 Hong Kong Offer Shares and in one of the numbers set out in the table. You are required to pay the amount next to the number you select.

No. of Hong Kong Offer Shares applied for	Amount payable on application	No. of Hong Kong Offer Shares applied for	Amount payable on application	No. of Hong Kong Offer Shares applied for	Amount payable on application	No. of Hong Kong Offer Shares applied for	Amount payable on application
	HK\$		HK\$		HK\$		HK\$
500	2,984.80	7,000	41,787.22	50,000	298,480.12	700,000	4,178,721.65
1,000 1,500	5,969.60 8,954.40	8,000 9,000	47,756.82 53,726.43	60,000 70,000	358,176.13 417,872.16	800,000 900,000	4,775,681.88 5,372,642.11
2,000	11,939.21	10,000	59,696.03	80,000	477,568.19	1,000,000	5,969,602.36
2,500 3,000	14,924.00 17,908.81	15,000 20,000	89,544.03 119,392.05	90,000 100,000	537,264.21 596,960.24	2,000,000 3,000,000	11,939,204.70 17,908,807.06
3,500	20,893.61	25,000	149,240.06	200,000	1,193,920.46	4,000,000	23,878,409.40
4,000 4,500	23,878.42 26,863.21	30,000 35,000	179,088.08 208,936.08	300,000 400,000	1,790,880.70 2,387,840.95	5,000,000 $6,690,500^{(1)}$	29,848,011.76 39,939,624.52
5,000	29,848.01	40,000	238,784.09	500,000	2,984,801.18	, -,	, ,- ·-
6,000	35,817.61	45,000	268,632.11	600,000	3,581,761.41		

Note:

(1) Maximum number of Hong Kong Offer Shares you may apply for.

No application for any other number of the Hong Kong Offer Shares will be considered and any such application is liable to be rejected.

5. Applying Through White Form eIPO Service

General

Individuals who meet the criteria in "2. Who can apply" section, may apply through the **White Form eIPO** service for the Hong Kong Offer Shares to be allotted and registered in their own names through the designated website at **www.eipo.com.hk**.

Detailed instructions for application through the **White Form eIPO** service are on the designated website. If you do not follow the instructions, your application may be rejected and may not be submitted to the Company. If you apply through the designated website, you authorize the **White Form eIPO Service Provider** to apply on the terms and conditions in this Prospectus, as supplemented and amended by the terms and conditions of the **White Form eIPO** service.

Time for Submitting Applications under the White Form eIPO

You may submit your application to the **White Form eIPO Service Provider** at **www.eipo.com.hk** (24 hours daily, except on the last application day) from 9:00 a.m. on Monday, September 18, 2023 until 11:30 a.m. on Thursday, September 21, 2023 and the latest time for completing full payment of application monies in respect of such applications will be 12:00 noon on Thursday, September 21, 2023 or such later time under the section headed "– 10. Effect of Bad Weather on the Opening of the Application Lists" in this section.

No Multiple Applications

If you apply by means of **White Form eIPO**, once you complete payment in respect of any **electronic application instruction** given by you or for your benefit through the **White Form eIPO** service to make an application for Hong Kong Offer Shares, an actual application shall be deemed to have been made. For the avoidance of doubt, giving an **electronic application instruction** under **White Form eIPO** service more than once and obtaining different application reference numbers without effecting full payment in respect of a particular reference number will not constitute an actual application.

If you are suspected of submitting more than one application through the **White Form eIPO** service or by any other means, all of your applications are liable to be rejected.

Section 40 of the Companies (Winding up and Miscellaneous Provisions) Ordinance

For the avoidance of doubt, the Company and all other parties involved in the preparation of this Prospectus acknowledge that each applicant who gives or causes to give **electronic application instructions** is a person who may be entitled to compensation under Section 40 of the Companies (Winding up and Miscellaneous Provisions) Ordinance (as applied by Section 342E of the Companies (Winding up and Miscellaneous Provisions) Ordinance).

6. Applying by giving Electronic Application Instructions to HKSCC via CCASS

General

CCASS Participants may give **electronic application instructions** to apply for the Hong Kong Offer Shares and to arrange payment of the money due on application and payment of refunds under their participant agreements with HKSCC and the General Rules of CCASS and the CCASS Operational Procedures.

If you are a CCASS Investor Participant, you may give these **electronic application instructions** through the CCASS Phone System by calling +852 2979 7888 or through the CCASS Internet System (<u>https://ip.ccass.com</u>) (using the procedures in HKSCC's "An Operating Guide for Investor Participants" in effect from time to time).

HKSCC can also input electronic application instructions for you if you go to:

Hong Kong Securities Clearing Company Limited Customer Service Center 1/F, One & Two Exchange Square, 8 Connaught Place, Central, Hong Kong

and complete an input request form.

If you are not a CCASS Investor Participant, you may instruct your broker or custodian who is a CCASS Clearing Participant or a CCASS Custodian Participant to give **electronic application instructions** via CCASS terminals to apply for the Hong Kong Offer Shares on your behalf.

You will be deemed to have authorized HKSCC and/or HKSCC Nominees to transfer the details of your application to the Company, the Sole Overall Coordinator and our Hong Kong Share Registrar.

Giving Electronic Application Instructions to HKSCC via CCASS

Where you have given **electronic application instructions** to apply for the Hong Kong Offer Shares and an application is made by HKSCC Nominees on your behalf:

- (i) HKSCC Nominees will only be acting as a nominee for you and is not liable for any breach of the terms and conditions of this Prospectus;
- (ii) HKSCC Nominees will do the following things on your behalf:
 - agree that the Hong Kong Offer Shares to be allotted shall be issued in the name of HKSCC Nominees and deposited directly into CCASS for the credit of the CCASS Participant's stock account on your behalf or your CCASS Investor Participant's stock account;
 - agree to accept the Hong Kong Offer Shares applied for or any lesser number allocated;
 - undertake and confirm that you have not applied for or taken up, will not apply for or take up, or indicate an interest for, any International Offer Shares under the International Offering;
 - (if the electronic application instruction are given for your benefit) declare that only one set of **electronic application instructions** has been given for your benefit;

- (if you are an agent for another person) declare that you have only given one set of **electronic application instructions** for the other person's benefit and are duly authorized to give those instructions as their agent;
- confirm that you understand that the Company, the Directors and the Sole Overall Coordinator will rely on your declarations and representations in deciding whether or not to make any allotment of any of the Hong Kong Offer Shares to you and that you may be prosecuted if you make a false declaration;
- authorize the Company to place HKSCC Nominees' name on the Company's register of members as the holder of the Hong Kong Offer Shares allocated to you and to send share certificate(s) and/or refund monies under the arrangements separately agreed between us and HKSCC;
- confirm that you have read the terms and conditions and application procedures set out in this Prospectus and agree to be bound by them;
- confirm that you have received and/or read a copy of this Prospectus and have relied only on the information and representations in this Prospectus in causing the application to be made, save as set out in any supplement to this Prospectus;
- agree that none of the Company, the Sole Sponsor, the Sole Overall Coordinator, the Joint Global Coordinators, the Joint Bookrunners, the Joint Lead Managers, the Capital Market Intermediaries, the Underwriters, their respective directors, officers, employees, partners, agents, advisors and any other parties involved in the Global Offering, is or will be liable for any information and representations not contained in this Prospectus (and any supplement to it);
- agree to disclose your personal data to the Company, our Hong Kong Share Registrar, receiving banks, the Sole Sponsor, the Sole Overall Coordinator, the Joint Global Coordinators, the Joint Bookrunners, the Joint Lead Managers, the Capital Market Intermediaries, the Underwriters and/or its respective advisors and agents;
- agree (without prejudice to any other rights which you may have) that once HKSCC Nominees' application has been accepted, it cannot be rescinded for innocent misrepresentation;

- agree that any application made by HKSCC Nominees on your behalf is irrevocable before the fifth day after the time of the opening of the application lists (excluding any day which is Saturday, Sunday or public holiday in Hong Kong), such agreement to take effect as a collateral contract with us and to become binding when you give the instructions and such collateral contract to be in consideration of the Company agreeing that it will not offer any Hong Kong Offer Shares to any person before the fifth day after the time of the opening of the application lists (excluding any day which is Saturday, Sunday or public holiday in Hong Kong), except by means of one of the procedures referred to in this Prospectus. However, HKSCC Nominees may revoke the application before the fifth day after the time of the opening of the application lists (excluding for this purpose any day which is a Saturday, Sunday or public holiday in Hong Kong) if a person responsible for this Prospectus under Section 40 of the Companies (Winding Up and Miscellaneous Provisions) Ordinance (as applied by Section 342E of the Companies (Winding Up and Miscellaneous Provisions) Ordinance) gives a public notice under that section which excludes or limits that person's responsibility for this Prospectus;
- agree that once HKSCC Nominees' application is accepted, neither that application nor your **electronic application instructions** can be revoked, and that acceptance of that application will be evidenced by the Company's announcement of the Hong Kong Public Offering results;
- agree to the arrangements, undertakings and warranties under the participant agreement between you and HKSCC, read with the General Rules of CCASS and the CCASS Operational Procedures, for the giving **electronic application instructions** to apply for Hong Kong Offer Shares;
- agree with the Company, for itself and for the benefit of each Shareholder (and so that the Company will be deemed by its acceptance in whole or in part of the application by HKSCC Nominees to have agreed, for itself and on behalf of each of the Shareholders, with each CCASS Participant giving **electronic application instructions**) to observe and comply with the Companies Ordinance, the Companies (Winding Up and Miscellaneous Provisions) Ordinance and the Articles of Association;

- agree with the Company, for itself and for the benefit of each of the Shareholder and each director, supervisor, manager and other senior officer of the Company (and so that the Company will be deemed by its acceptance in whole or in part of this application to have agreed, for itself and on behalf of each of the Shareholder and each director, supervisor, manager and other senior officer of the Company, with each CCASS Participant giving electronic application instructions):
 - (a) to refer all differences and claims arising from the Articles of Association or any rights or obligations conferred or imposed by the PRC Company Law or other relevant laws and administrative regulations concerning the affairs of the Company to arbitration in accordance with the Articles of Association;
 - (b) that any award made in such arbitration shall be final and conclusive; and
 - (c) that the arbitration tribunal may conduct hearings in open sessions and publish its award;
- agree with the Company (for the Company itself and for the benefit of each shareholder of the Company) that the Shares are freely transferable by their holders;
- authorize the Company to enter into a contract on its behalf with each director and officer of the Company whereby each such director and officer undertakes to observe and comply with his obligations to shareholders stipulated in the Articles of Association; and
- agree that your application, any acceptance of it and the resulting contract will be governed by the Laws of Hong Kong.

Effect of Giving Electronic Application Instructions to HKSCC via CCASS

By giving **electronic application instructions** to HKSCC or instructing your broker or custodian who is a CCASS Clearing Participant or a CCASS Custodian Participant to give such instructions to HKSCC, you (and, if you are joint applicants, each of you jointly and severally) are deemed to have done the following things. Neither HKSCC nor HKSCC Nominees shall be liable to the Company or any other person in respect of the things mentioned below:

• instructed and authorized HKSCC to cause HKSCC Nominees (acting as nominee for the relevant CCASS Participants) to apply for the Hong Kong Offer Shares on your behalf;

- instructed and authorized HKSCC to arrange payment of the maximum Offer Price, brokerage, SFC transaction levy, AFRC transaction levy and the Hong Kong Stock Exchange trading fee by debiting your designated bank account and, in the case of a wholly or partially unsuccessful application and/or if the Offer Price is less than the maximum Offer Price per Offer Share initially paid on application, refund of the application monies (including brokerage, SFC transaction levy, AFRC transaction levy and the Hong Kong Stock Exchange trading fee) by crediting your designated bank account; and
- instructed and authorized HKSCC to cause HKSCC Nominees to do on your behalf all the things stated in this Prospectus.

Time for Inputting Electronic Application Instructions⁽¹⁾

CCASS Clearing/Custodian Participants can input **electronic application instructions** at the following times on the following dates:

Monday, September 18, 2023	-	9:00 a.m. to 8:30 p.m.
Tuesday, September 19, 2023	_	8:00 a.m. to 8:30 p.m.
Wednesday, September 20, 2023	_	8:00 a.m. to 8:30 p.m.
Thursday, September 21, 2023	_	8:00 a.m. to 12:00 noon

These times in this sub-section are subject to change as HKSCC may determine from time to time with prior notification to CCASS Clearing/Custodian Participants and/or CCASS Investor Participants.

CCASS Investor Participants can input **electronic application instructions** from 9:00 a.m. on Monday, September 18, 2023 until 12:00 noon on Thursday, September 21, 2023 (24 hours daily, except on the last application day (Thursday, September 21, 2023)).

The latest time for inputting your **electronic application instructions** will be 12:00 noon on Thursday, September 21, 2023, the last application day or such later time as described in the section headed "– 10. Effect of Bad Weather on the Opening of the Application Lists" in this section.

If you are instructing your **broker** or **custodian** who is a CCASS Clearing Participant or a CCASS Custodian Participant to give **electronic application instructions** via CCASS terminals to apply for the Hong Kong Offer Shares on your behalf, you are advised to contact your **broker** or **custodian** for the latest time for giving such instructions which may be different from the latest time as stated above.

No Multiple Applications

If you are suspected of having made multiple applications or if more than one application is made for your benefit, the number of Hong Kong Offer Shares applied for by HKSCC Nominees will be automatically reduced by the number of Hong Kong Offer Shares for which you have given such instructions and/or for which such instructions have been given for your benefit. Any **electronic application instructions** to make an application for the Hong Kong Offer Shares given by you or for your benefit to HKSCC shall be deemed to be an actual application for the purposes of considering whether multiple applications have been made.

Section 40 of the Companies (Winding up and Miscellaneous Provisions) Ordinance

For the avoidance of doubt, the Company and all other parties involved in the preparation of this Prospectus acknowledge that each CCASS Participant who gives or causes to give **electronic application instructions** is a person who may be entitled to compensation under Section 40 of the Companies (Winding Up and Miscellaneous Provisions) Ordinance (as applied by Section 342E of the Companies (Winding Up and Miscellaneous Provisions) Ordinance).

Personal Data

The following Personal Information Collection Statement applies to any personal data held by us, the Hong Kong Share Registrar, the receiving bank and the Relevant Persons about you in the same way as it applies to personal data about applicants other than HKSCC Nominees. By applying through CCASS EIPO service, you agree to all of the terms of the Personal Information Collection Statement below.

Personal Information Collection Statement

This Personal Information Collection Statement informs applicant for, and holder of, the Hong Kong Offer Shares, of the policies and practices of us and our Hong Kong Share Registrar in relation to personal data and the Personal Data (Privacy) Ordinance (Chapter 486 of the Laws of Hong Kong).

Reasons for the collection of your personal data

It is necessary for applicants and registered holders of the Hong Kong Offer Shares to supply correct personal data to us or our agents and the Hong Kong Share Registrar when applying for the Hong Kong Offer Shares or transferring the Hong Kong Offer Shares into or out of their names or in procuring the services of the Hong Kong Share Registrar.

Failure to supply the requested data may result in your application for the Hong Kong Offer Shares being rejected, or in delay or the inability of us or our Hong Kong Share Registrar to effect transfers or otherwise render their services. It may also prevent or delay registration or transfers of the Hong Kong Offer Shares which you have successfully applied for and/or the dispatch of Share certificate(s) to which you are entitled.

It is important that the holders of the Hong Kong Offer Shares inform us and the Hong Kong Share Registrar immediately of any inaccuracies in the personal data supplied.

Purposes

Your personal data may be used, held, processed, and/or stored (by whatever means) for the following purposes:

- processing your application and e-Refund payment instructions/refund check, where applicable, verification of compliance with the terms and application procedures set out in this prospectus and announcing results of allocation of the Hong Kong Offer Shares;
- compliance with applicable laws and regulations in Hong Kong and elsewhere;
- registering new issues or transfers into or out of the names of the holders of our Shares including, where applicable, HKSCC Nominees;
- maintaining or updating our Register of Members;
- verifying identities of the holders of our Shares;
- establishing benefit entitlements of holders of our Shares, such as dividends, rights issues, bonus issues, etc.;
- distributing communications from us and our subsidiaries;
- compiling statistical information and profiles of the holder of our Shares;
- disclosing relevant information to facilitate claims on entitlements; and
- any other incidental or associated purposes relating to the above and/or to enable us and the Hong Kong Share Registrar to discharge our or their obligations to holders of our Shares and/or regulators and/or any other purposes to which the securities' holders may from time to time agree.

Transfer of personal data

Personal data held by us and our Hong Kong Share Registrar relating to the holders of the Hong Kong Offer Shares will be kept confidential but we and our Hong Kong Share Registrar may, to the extent necessary for achieving any of the above purposes, disclose, obtain or transfer (whether within or outside Hong Kong) the personal data to, from or with any of the following:

- our appointed agents such as financial advisors, receiving banks and overseas principal share registrar;
- where applicants for the Hong Kong Offer Shares request a deposit into CCASS, HKSCC or HKSCC Nominees, who will use the personal data for the purposes of operating CCASS;
- any agents, contractors or third-party service providers who offer administrative, telecommunications, computer, payment or other services to us or the Hong Kong Share Registrar in connection with their respective business operation;
- the Stock Exchange, the SFC and any other statutory regulatory or governmental bodies or otherwise as required by laws, rules or regulations; and
- any persons or institutions with which the holders of the Hong Kong Offer Shares have or propose to have dealings, such as their bankers, solicitors, accountants or stockbrokers etc.

Retention of personal data

We and our Hong Kong Share Registrar will keep the personal data of the applicants and holders of the Hong Kong Offer Shares for as long as necessary to fulfill the purposes for which the personal data were collected. Personal data which is no longer required will be destroyed or dealt with in accordance with the Personal Data (Privacy) Ordinance.

Access to and correction of personal data

Holders of the Hong Kong Offer Shares have the right to ascertain whether we or the Hong Kong Share Registrar hold their personal data, to obtain a copy of that data, and to correct any data that is inaccurate. We and the Hong Kong Share Registrar have the right to charge a reasonable fee for the processing of such requests. All requests for access to data or correction of data should be addressed to us, at our registered address disclosed in the section headed "Corporate Information" or as notified from time to time, for the attention of the secretary, or our Hong Kong Share Registrar for the attention of the privacy compliance officer.

7. Warning for Electronic Applications

The subscription of the Hong Kong Offer Shares by giving electronic application instructions to HKSCC is only a facility provided to CCASS Participants. Similarly, the application for Hong Kong Offer Shares through the White Form eIPO service is also only a facility provided by the White Form eIPO Service Provider to public investors. Such facilities are subject to capacity limitations and potential service interruptions and you are advised not to wait until the last application day in making your electronic applications. The Company, the Directors, the Sole Sponsor, the Sole Overall Coordinator, the Joint Global Coordinators, the Joint Bookrunners, the Joint Lead Managers, the Capital Market Intermediaries and the Underwriters take no responsibility for such applications and provide no assurance that any CCASS Participant or person applying through the White Form eIPO service will be allotted any Hong Kong Offer Shares.

To ensure that CCASS Investor Participants can give their **electronic application instructions**, they are advised not to wait until the last minute to input their instructions to the systems.

In the event that CCASS Investor Participants have problems in the connection to CCASS Phone System/CCASS Internet System for submission of **electronic application instructions**, they should go to HKSCC's Customer Service Centre to complete an input request form for **electronic application instructions** before 12:00 noon on Thursday, September 21, 2023, the last day for applications, or such later time as described in "– 10. Effect of Bad Weather on the Opening of the Application Lists" below.

8. How Many Applications Can You Make

Multiple applications for the Hong Kong Offer Shares are not allowed except by nominees.

All of your applications will be rejected if more than one application through the CCASS EIPO service (directly or indirectly through your broker or custodian) or through the White Form eIPO service is made for your benefit (including the part of the application made by HKSCC Nominees acting on electronic application instructions), and the number of Hong Kong Offer Shares applied by HKSCC Nominees will be automatically reduced by the number of Hong Kong Offer Shares for which you have given such instructions and/or for which such instructions have been given for your behalf.

For the avoidance of doubt, giving an **electronic application instruction** under the **White Form eIPO** service more than once and obtaining different application reference numbers without effecting full payment in respect of a particular reference number will not constitute an actual application. However, any **electronic application instructions** to make an application for the Hong Kong Offer Shares given by you or for your benefit to HKSCC will be deemed to be an actual application for the purposes of considering whether multiple applications have been made. If an application is made by an unlisted company and:

- the principal business of that company is dealing in securities; and
- you exercise statutory control over that company,

then the application will be treated as being for your benefit.

"**Unlisted company**" means a company with no equity securities listed on the Hong Kong Stock Exchange.

"Statutory control" means you:

- control the composition of the board of directors of the company;
- control more than half of the voting power of the company; or
- hold more than half of the issued share capital of the company (not counting any part of it which carries no right to participate beyond a specified amount in a distribution of either profits or capital).

9. How Much are the Hong Kong Offer Shares

The maximum Offer Price is HK\$5.91 per Offer Share. You must also pay brokerage of 1.0%, SFC transaction levy of 0.0027%, AFRC transaction levy of 0.00015% and Stock Exchange trading fee of 0.00565%. This means that for one board lot of 500 Hong Kong Offer Shares, you will pay HK\$2,984.80.

You must pay the maximum Offer Price, brokerage, SFC transaction levy, AFRC transaction levy and the Hong Kong Stock Exchange trading fee in full upon application for the Hong Kong Offer Shares.

You may submit an application through the **White Form eIPO** service or the **CCASS EIPO** service in respect of a minimum of 500 Hong Kong Offer Shares. If you make an **electronic application instruction** for more than 500 Hong Kong Offer Shares, the number of Hong Kong Offer Shares you apply for must be in one of the specified numbers set out in the section "– 4. Minimum Application Amount and Permitted Numbers".

If your application is successful, brokerage will be paid to the Exchange Participants, and the SFC transaction levy, AFRC transaction levy and the Hong Kong Stock Exchange trading fee are paid to the Hong Kong Stock Exchange (in the case of the SFC transaction levy and AFRC transaction levy, collected by the Hong Kong Stock Exchange on behalf of the SFC and the AFRC, respectively).

For further details on the Offer Price, see the section headed "Structure of the Global Offering – Pricing of the Global Offering" in this prospectus.

10. Effect of Bad Weather on the Opening of the Application Lists

The application lists will not open if there is/are:

- a typhoon warning signal number 8 or above;
- an announcement of "extreme conditions" caused by a super typhoon by the Government of Hong Kong in accordance with revised "Code of Practice in Times of Typhoons and Rainstorms" issued by the Hong Kong Labour Department in June 2019; and/or
- a "black" rainstorm warning,

in force in Hong Kong at any time between 9:00 a.m. and 12:00 noon on Thursday, September 21, 2023. Instead they will open between 11:45 a.m. and 12:00 noon on the next Business Day which does not have either of those warnings in Hong Kong in force at any time between 9:00 a.m. and 12:00 noon.

If the application lists do not open and close on Thursday, September 21, 2023 or if there is a typhoon warning signal number 8 or above, an announcement of "extreme conditions" caused by a super typhoon by the Government of Hong Kong in accordance with revised "Code of Practice in Times of Typhoons and Rainstorms" issued by the Hong Kong Labour Department in June 2019, and/or a "black" rainstorm warning signal in force in Hong Kong that may affect the dates mentioned in the section headed "Expected Timetable" in this prospectus, an announcement will be made in such event.

11. Publication of Results

The Company expects to announce the final Offer Price, the level of indications of interest in the International Offering, the level of applications in the Hong Kong Public Offering and the basis of allocation of the Hong Kong Offer Shares on Wednesday, September 27, 2023 on the Company's website at <u>https://www.xikang.com</u> and the website of the Hong Kong Stock Exchange at <u>www.hkexnews.hk</u>.

The results of allocations and the Hong Kong identity card/passport/Hong Kong business registration numbers of successful applicants under the Hong Kong Public Offering will be available at the times and date and in the manner specified below:

- in the announcement to be posted on the Company's website at <u>https://www.xikang.com</u> and the Hong Kong Stock Exchange's website at <u>www.hkexnews.hk</u> by no later than 8:00 a.m. on Wednesday, September 27, 2023;
- from the designated results of allocations website at <u>www.iporesults.com.hk</u> (alternatively: English <u>https://www.eipo.com.hk/en/Allotment</u>; Chinese <u>https://www.eipo.com.hk/zh-hk/Allotment</u>) with a "search by ID" function on a 24-hour basis from 8:00 a.m. on Wednesday, September 27, 2023 to 12:00 midnight on Tuesday, October 3, 2023;
- by telephone enquiry line by calling 2862 8555 between 9:00 a.m. and 6:00 p.m. from Wednesday, September 27, 2023 to Tuesday, October 3, 2023 (excluding Saturday, Sunday and public holiday).

If the Company accepts your offer to purchase (in whole or in part), which it may do by announcing the basis of allocations and/or making available the results of allocations publicly, there will be a binding contract under which you will be required to purchase the Hong Kong Offer Shares if the conditions of the Global Offering are satisfied and the Global Offering is not otherwise terminated. Further details are contained in the section headed "Structure of the Global Offering" in this prospectus.

You will not be entitled to exercise any remedy of rescission for innocent misrepresentation at any time after acceptance of your application. This does not affect any other right you may have.

12. Circumstances in Which You Will Not Be Allotted Offer Shares

You should note the following situations in which the Hong Kong Offer Shares will not be allotted to you:

(i) If Your Application is Revoked:

By giving **electronic application instructions** to HKSCC or to **White Form eIPO Service Provider**, you agree that your application or the application made by HKSCC Nominees on your behalf cannot be revoked on or before the fifth day after the time of the opening of the application lists (excluding for this purpose any day which is Saturday, Sunday or public holiday in Hong Kong). This agreement will take effect as a collateral contract with the Company.

Your application or the application made by HKSCC Nominees on your behalf may only be revoked on or before such fifth day if a person responsible for this Prospectus under Section 40 of the Companies (Winding Up and Miscellaneous Provisions) Ordinance (as applied by Section 342E of the Companies (Winding Up and Miscellaneous Provisions) Ordinance) gives a public notice under that section which excludes or limits that person's responsibility for this Prospectus.

If any supplement to this Prospectus is issued, applicants who have already submitted an application will be notified that they are required to confirm their applications. If applicants have been so notified but have not confirmed their applications in accordance with the procedure to be notified, all unconfirmed applications will be deemed revoked.

If your application or the application made by HKSCC Nominees on your behalf has been accepted, it cannot be revoked. For this purpose, acceptance of applications which are not rejected will be constituted by notification in the press of the results of allocation, and where such basis of allocation is subject to certain conditions or provides for allocation by ballot, such acceptance will be subject to the satisfaction of such conditions or results of the ballot respectively.

(ii) If the Company or Its Agents Exercise Their Discretion to Reject Your Application:

The Company, the Sole Overall Coordinator, the **White Form eIPO Service Provider** and their respective agents and nominees have full discretion to reject or accept any application, or to accept only part of any application, without giving any reasons.

(iii) If the Allotment of Hong Kong Offer Shares is Void:

The allotment of Hong Kong Offer Shares will be void if the Listing Committee does not grant permission to list the Shares either:

- within three weeks from the closing date of the application lists; or
- within a longer period of up to six weeks if the Listing Committee notifies the Company of that longer period within three weeks of the closing date of the application lists.

(*iv*) If:

- you make multiple applications or suspected multiple applications;
- you or the person for whose benefit you are applying have applied for or taken up, or indicated an interest for, or have been or will be placed or allocated (including conditionally and/or provisionally) Hong Kong Offer Shares and International Offer Shares;

- your **GREEN** Application Form is not completed in accordance with the stated instructions;
- your electronic application instructions through the White Form eIPO service are not completed in accordance with the instructions, terms and conditions on the designated website;
- your payment is not made correctly or the check or banker's cashier order paid by you is dishonored upon its first presentation;
- the Underwriting Agreements do not become unconditional or are terminated;
- the Company, the Sole Overall Coordinator believe that by accepting your application, it or they would violate applicable securities or other laws, rules or regulations; or
- your application is for more than 6,690,500 Hong Kong Offer Shares.

13. Refund of Application Monies

If an application is rejected, not accepted or accepted in part only, or if the Offer Price as finally determined is less than the maximum Offer Price (excluding brokerage, SFC transaction levy, AFRC transaction levy and the Hong Kong Stock Exchange trading fee thereon), or if the conditions of the Hong Kong Public Offering are not fulfilled in accordance with "Structure of the Global Offering – Conditions of the Global Offering" in this prospectus or if any application is revoked, the application monies, or the appropriate portion thereof, together with the related brokerage, SFC transaction levy, AFRC transaction levy and the Hong Kong Stock Exchange trading fee, will be refunded, without interest or the check or banker's cashier order will not be cleared.

Any refund of your application monies will be made on or before Wednesday, September 27, 2023.

14. Despatch/Collection of Share Certificates and Refund Monies

You will receive one share certificate for all Hong Kong Offer Shares allotted to you under the Hong Kong Public Offering (except pursuant to applications made on by **electronic application instructions** to HKSCC via CCASS where the share certificates will be deposited into CCASS as described below).

No temporary document of title will be issued in respect of the Shares. No receipt will be issued for sums paid on application.

Subject to arrangement on dispatch/collection of share certificates and refund monies as mentioned below, any refund checks and share certificates are expected to be posted on or before Wednesday, September 27, 2023. The right is reserved to retain any share certificate(s) and any surplus application monies pending clearance of check(s) or banker's cashier's order(s).

Share certificates will only become valid evidence of title at 8:00 a.m. on Thursday, September 28, 2023 provided that the Global Offering has become unconditional and the right of termination described in the section headed "Underwriting" in this Prospectus has not been exercised. Investors who trade the Shares prior to the receipt of Share certificates or the Share certificates becoming valid evidence of title do so at their own risk.

15. Personal Collection

(i) If You Apply through the White Form eIPO Service

If you apply for 1,000,000 Hong Kong Offer Shares or more and your application is wholly or partially successful, you may collect your Share certificate(s) from Computershare Hong Kong Investor Services Limited at Shops 1712-1716, 17th Floor, Hopewell Centre, 183 Queen's Road East, Wan Chai, Hong Kong, from 9:00 a.m. to 1:00 p.m. on Wednesday, September 27, 2023, or such other date as notified by the Company in the newspapers as the date of despatch/collection of Share certificates/e-Refund payment instructions/refund checks.

If you do not collect your Share certificate(s) personally within the time specified for collection, they will be sent to the address specified in your application instructions by ordinary post at your own risk.

If you apply for less than 1,000,000 Hong Kong Offer Shares, your Share certificate(s) (where applicable) will be sent to the address specified in your application instructions on or before Wednesday, September 27, 2023 by ordinary post at your own risk.

If you apply and pay the application monies from a single bank account, any refund monies will be despatched to that bank account in the form of e-Refund payment instructions. If you apply and pay the application monies from multiple bank accounts, any refund monies will be despatched to the address as specified in your application instructions in the form of refund check(s) by ordinary post at your own risk.

(ii) If You Apply via Electronic Application Instructions to HKSCC

Allocation of Hong Kong Offer Shares

For the purposes of allocating Hong Kong Offer Shares, HKSCC Nominees will not be treated as an applicant. Instead, each CCASS Participant who gives **electronic application instructions** or each person for whose benefit instructions are given will be treated as an applicant.

Deposit of Share Certificates into CCASS and Refund of Application Monies

- If your application is wholly or partially successful, your Share certificate(s) will be issued in the name of HKSCC Nominees and deposited into CCASS for the credit of your designated CCASS Participant's stock account or your CCASS Investor Participant stock account on Wednesday, September 27, 2023, or, on any other date determined by HKSCC or HKSCC Nominees.
- The Company expects to publish the application results of CCASS Participants (and where the CCASS Participant is a broker or custodian, the Company will include information relating to the relevant beneficial owner), your Hong Kong identity card number/passport number or other identification code (Hong Kong business registration number for corporations) and the basis of allotment of the Hong Kong Public Offering in the manner specified in "Publication of Results" above on Wednesday, September 27, 2023. You should check the announcement published by the Company and report any discrepancies to HKSCC before 5:00 p.m. on Wednesday, September 27, 2023 or such other date as determined by HKSCC or HKSCC Nominees.
- If you have instructed your broker or custodian to give **electronic application instructions** on your behalf, you can also check the number of Hong Kong Offer Shares allotted to you and the amount of refund monies (if any) payable to you with that broker or custodian.
- If you have applied as a CCASS Investor Participant, you can also check the number of Hong Kong Offer Shares allotted to you and the amount of refund monies (if any) payable to you via the CCASS Phone System and the CCASS Internet System (under the procedures contained in HKSCC's "An Operating Guide for Investor Participants" in effect from time to time) on Wednesday, September 27, 2023. Immediately following the credit of the Hong Kong Offer Shares to your stock account and the credit of refund monies to your bank account, HKSCC will also make available to you an activity statement showing the number of Hong Kong Offer Shares credited to your CCASS Investor Participant stock account and the amount of refund monies (if any) credited to your designated bank account.

• Refund of your application monies (if any) in respect of wholly and partially unsuccessful applications and/or difference between the Offer Price and the maximum Offer Price per Offer Share initially paid on application (including brokerage, SFC transaction levy, AFRC transaction levy and the Hong Kong Stock Exchange trading fee but without interest) will be credited to your designated bank account or the designated bank account of your broker or custodian on Wednesday, September 27, 2023.

16. Admission of the Shares Into CCASS

If the Hong Kong Stock Exchange grants the listing of, and permission to deal in, the Shares and we comply with the stock admission requirements of HKSCC, the Shares will be accepted as eligible securities by HKSCC for deposit, clearance and settlement in CCASS with effect from the date of commencement of dealings in the Shares or any other date HKSCC chooses. Settlement of transactions between Exchange Participants (as defined in the Listing Rules) is required to take place in CCASS on the second settlement day after any trading day.

All activities under CCASS are subject to the General Rules of CCASS and CCASS Operational Procedures in effect from time to time.

Investors should seek the advice of their stockbroker or other professional advisor for details of the settlement arrangement as such arrangements may affect their rights and interests.

All necessary arrangements have been made enabling the Shares to be admitted into CCASS.

APPENDIX I

ACCOUNTANT'S REPORT

The following is the text of a report set out on pages I-1 to I-3, received from the Company's reporting accountant, PricewaterhouseCoopers, Certified Public Accountants, Hong Kong, for the purpose of incorporation in this prospectus. It is prepared and addressed to the directors of the Company and to the Sole Sponsor pursuant to the requirements of HKSIR 200 Accountants' Reports on Historical Financial Information in Investment Circulars issued by the Hong Kong Institute of Certified Public Accountants.



羅兵咸永道

ACCOUNTANT'S REPORT ON HISTORICAL FINANCIAL INFORMATION TO THE DIRECTORS OF NEUSOFT XIKANG HOLDINGS INC., AND CHINA INTERNATIONAL CAPITAL CORPORATION HONG KONG SECURITIES LIMITED

Introduction

We report on the historical financial information of NEUSOFT XIKANG HOLDINGS INC. (the "Company") and its subsidiaries (together, the "Group") set out on pages I-4 to I-115, which comprises the consolidated statements of financial position as at 31 December 2020, 2021 and 2022 and 31 March 2023, the company statements of financial position as at 31 December 2020, 2021 and 2022 and 31 March 2023, and the consolidated statements of comprehensive income, the consolidated statements of changes in equity and the consolidated statements of cash flows for each of the years ended 31 December 2020, 2021 and 2022 and the three months ended 31 March 2023 (the "Track Record Period") and material accounting policy information and other explanatory information (together, the "Historical Financial Information"). The Historical Financial Information set out on pages I-4 to I-115 forms an integral part of this report, which has been prepared for inclusion in the prospectus of the Company dated 18 September 2023 (the "Prospectus") in connection with the initial public offering of shares of the Company on the Main Board of The Stock Exchange of Hong Kong Limited.

Directors' responsibility for the Historical Financial Information

The directors of the Company are responsible for the preparation of Historical Financial Information that gives a true and fair view in accordance with the basis of preparation set out in Note 2.1 to the Historical Financial Information, and for such internal control as the directors determine is necessary to enable the preparation of Historical Financial Information that is free from material misstatement, whether due to fraud or error.

Reporting accountant's responsibility

Our responsibility is to express an opinion on the Historical Financial Information and to report our opinion to you. We conducted our work in accordance with Hong Kong Standard on Investment Circular Reporting Engagements 200, *Accountants' Reports on Historical Financial Information in Investment Circulars* issued by the Hong Kong Institute of Certified Public Accountants ("HKICPA"). This standard requires that we comply with ethical standards and plan and perform our work to obtain reasonable assurance about whether the Historical Financial Information is free from material misstatement.

Our work involved performing procedures to obtain evidence about the amounts and disclosures in the Historical Financial Information. The procedures selected depend on the reporting accountant's judgement, including the assessment of risks of material misstatement of the Historical Financial Information, whether due to fraud or error. In making those risk assessments, the reporting accountant considers internal control relevant to the entity's preparation of Historical Financial Information that gives a true and fair view in accordance with the basis of preparation set out in Note 2.1 to the Historical Financial Information in order to design procedures that are appropriate in the circumstances, but not for the purpose of expressing an opinion on the effectiveness of the entity's internal control. Our work also included evaluating the appropriateness of accounting policies used and the reasonableness of accounting estimates made by the directors, as well as evaluating the overall presentation of the Historical Financial Information.

We believe that the evidence we have obtained is sufficient and appropriate to provide a basis for our opinion.

Opinion

In our opinion, the Historical Financial Information gives, for the purposes of the accountant's report, a true and fair view of the financial position of the Company as at 31 December 2020, 2021 and 2022 and 31 March 2023 and the consolidated financial position of the Group as at 31 December 2020, 2021 and 2022 and 2022 and 31 March 2023 and of its consolidated financial performance and its consolidated cash flows for the Track Record Period in accordance with the basis of preparation set out in Note 2.1 to the Historical Financial Information.

Review of stub period comparative financial information

We have reviewed the stub period comparative financial information of the Group which comprises the consolidated statement of comprehensive income, the consolidated statement of changes in equity and the consolidated statement of cash flows for the three months ended 31 March 2022 and other explanatory information (the "Stub Period Comparative Financial Information"). The directors of the Company are responsible for the preparation of the Stub Period Comparative Financial Information in accordance with the basis of preparation set out in Note 2.1 to the Historical Financial Information. Our responsibility is to express a

ACCOUNTANT'S REPORT

conclusion on the Stub Period Comparative Financial Information based on our review. We conducted our review in accordance with Hong Kong Standard on Review Engagements 2410, *Review of Interim Financial Information Performed by the Independent Auditor of the Entity* issued by the HKICPA. A review consists of making inquiries, primarily of persons responsible for financial and accounting matters, and applying analytical and other review procedures. A review is substantially less in scope than an audit conducted in accordance with Hong Kong Standards on Auditing and consequently does not enable us to obtain assurance that we would become aware of all significant matters that might be identified in an audit. Accordingly, we do not express an audit opinion. Based on our review, nothing has come to our attention that causes us to believe that the Stub Period Comparative Financial Information, for the purposes of the accountant's report, is not prepared, in all material respects, in accordance with the basis of preparation set out in Note 2.1 to the Historical Financial Information.

Report on matters under the Rules Governing the Listing of Securities on The Stock Exchange of Hong Kong Limited (the "Listing Rules") and the Companies (Winding Up and Miscellaneous Provisions) Ordinance

Adjustments

In preparing the Historical Financial Information, no adjustments to the Underlying Financial Statements as defined on page I-4 have been made.

Dividends

We refer to Note 45 to the Historical Financial Information which states that no dividends have been paid by NEUSOFT XIKANG HOLDINGS INC. in respect of the Track Record Period.

No statutory financial statements for the Company

No statutory financial statements have been prepared for the Company since its date of incorporation.

PricewaterhouseCoopers

Certified Public Accountants Hong Kong 18 September 2023

I HISTORICAL FINANCIAL INFORMATION OF THE GROUP

Preparation of Historical Financial Information

Set out below is the Historical Financial Information which forms an integral part of this accountant's report.

The financial statements of the Group for the Track Record Period, on which the Historical Financial Information is based, were audited by PricewaterhouseCoopers in accordance with Hong Kong Standards on Auditing issued by the HKICPA ("Underlying Financial Statements").

The Historical Financial Information is presented in Renminbi ("RMB") and all values are rounded to the nearest thousand (RMB'000) except when otherwise indicated.

CONSOLIDATED STATEMENTS OF COMPREHENSIVE INCOME

-	I cui cu	ded 31 Decem	lber	31 Mai	rch
otes	2020	2021	2022	2022	2023
-	RMB'000	RMB'000	RMB'000	RMB'000 (Unaudited)	RMB'000
5	503 008	614 302	687 415	106 405	82,169
	(368,900)	(444,073)	(518,965)	(94,402)	(59,636)
-	134,108	170,229	168,450	12,093	22,533
8	(96,728)	(135,777)	(126,066)	(30,547)	(22,095)
8	(66,761)	(86,421)	(78,959)	(22,251)	(14,040)
8	(113,474)	(213,275)	(139,396)	(43,618)	(27,910)
	(23,685)	(23,629)	(36,652)	(1,475)	(197)
6	34,265	14,365	18,926	2,861	455
7 _	(23,682)	20,912	(1,780)	8,981	1,745
-	(155,957)	(253,596)	(195,477)	(73,956)	(39,509)
	1,051	1,209	4,811	1,009	1,405
-	(44,206)	(36,312)	(42,880)	(9,694)	(7,301)
10	(43,155)	(35,103)	(38,069)	(8,685)	(5,896)
12	(3,909)	(4,148)	(4,762)	(1,344)	(1,126)
-	(203,021)	(292,847)	(238,308)	(83,985)	(46,531)
13	4,252	(1,896)	(4,952)	(793)	(692)
-	(198,769)	(294,743)	(243,260)	(84,778)	(47,223)
_	(196,431) (2,338)	(296,537) 1,794	(241,967) (1,293)	(83,467) (1,311)	(47,241)
_	(198,769)	(294,743)	(243,260)	(84,778)	(47,223)
	5 5,8 - 8 8 8 8 8 8 8	$\begin{array}{c c} \hline RMB'000 \\ \hline RMB'000 \\ \hline \\ \hline \\ \\ 5,8 \\ \hline \\ (368,900) \\ \hline \\ \\ \hline \\ \\ \hline \\ \\ \\ \\ \\ \\ \\ \\ \\ \\ \\ $	$\begin{array}{ c c c c c c c c c c c c c c c c c c c$	$\begin{array}{ c c c c c c c c c c c c c c c c c c c$	$\begin{array}{ c c c c c c c c c c c c c c c c c c c$

ACCOUNTANT'S REPORT

		Year en	ded 31 Decen	nber	Three mont 31 Ma	
	Notes	2020	2021	2022	2022	2023
			RMB'000	RMB'000	RMB'000 (Unaudited)	RMB'000
Other comprehensive income:						
Items that will be reclassified to profit or loss:						
Currency translation differences of the						
Company's subsidiaries		(2,032)	(88)	778	1,774	216
Items that will not be reclassified to profit or loss:						
Currency translation differences of the Company		14,965	4,041	(15,226)	645	2,732
unreferees of the company				(13,220)		2,152
Other comprehensive income/(loss) for the year, net						
of tax		12,933	3,953	(14,448)	2,419	2,948
Total comprehensive loss for the year/period		(185,836)	(290,790)	(257,708)	(82,359)	(44,275)
Total comprehensive loss for the year/period attributable to:						
Owners of the Company		(183,476)	(292,511)	(256,415)	(81,048)	(44,293)
Non-controlling interests		(2,360)	1,721	(1,293)	(1,311)	18
		(185,836)	(290,790)	(257,708)	(82,359)	(44,275)
Loss per share, basic and diluted (RMB)	14	(1.58)	(2.39)	(1.95)	(0.67)	(0.38)

CONSOLIDATED STATEMENTS OF FINANCIAL POSITION

		As a	at 31 Decemb	er	As at 31 March
	Notes	2020	2021	2022	2023
		RMB'000	RMB'000	RMB'000	RMB'000
Assets					
Non-current assets					
Property, plant and equipment	15	132,022	33,868	28,789	25,425
Right-of-use assets	16	100,206	47,098	52,271	54,820
Intangible assets	17	2,935	4,428	3,847	3,596
Deferred income tax assets	37	5,160	3,331	1,189	1,182
Investments accounted for using the equity					
method	12	101,344	196,680	191,918	190,792
Long-term trade receivables	19,20	_	34,468	19,309	17,395
Prepayments	18	1,453	636	718	732
Total non-current assets		343,120	320,509	298,041	293,942
Current assets					
Inventories	23	8,805	21,886	18,453	22,531
Assets recognized from costs to		0,000	_1,000	10,100	,001
fulfil contracts	5	1,140	7,526	8,768	10,713
Contract assets	5	7,781	4,773	6,621	4,922
Trade receivables	20,22	124,441	167,958	151,143	155,610
Financial assets at fair value through	,	,			,
profit or loss	20,24	27,690	_	_	_
Other receivables	20,21	38,694	43,660	31,766	32,125
Prepayments	18	4,934	11,105	12,059	5,957
Other current assets	26	4,154	4,522	55,830	31,988
Cash and cash equivalents	20,25	391,681	364,737	350,748	275,503
Restricted deposits	20,25	495	171	1,016	982
Assets classified as held for sale		1,706			
Total current assets		611,521	626,338	636,404	540,331
Total assets		954,641	946,847	934,445	834,273

		As	at 31 Decemb	er	As at 31 March
	Notes	2020	2021	2022	2023
		RMB'000	RMB'000	RMB'000	RMB'000
Shareholders' deficit Deficit attributable to owners of					
the Company					
Share capital	27	940	940	940	940
Share premium	27	1,929,226	1,928,654	1,928,654	1,928,654
Treasury shares	28	(368,913)	(368,913)	(368,913)	(368,913)
Other reserves	29	64,887	220,442	284,978	291,162
Accumulated losses		(1,759,131)	(2,055,668)	(2,297,635)	(2,344,876)
		(132,991)	(274,545)	(451,976)	(493,033)
Non-controlling interests		2,585	6,909	5,808	5,460
Total shareholders' deficit		(130,406)	(267,636)	(446,168)	(487,573)
		(150,100)	(201,030)	(110,100)	(107,575)
Liabilities					
Non-current liabilities					
Borrowings	20,35	239,870	389,590	509,420	509,360
Other payables	20,33	300			
Long-term trade payables	20,00		_	1,900	_
Lease liabilities	16,20	101,662	30,451	35,114	40,915
Contract liabilities	5		12,233	10,951	11,364
Deferred income	34	15,704	11,898	6,680	6,880
Deferred income tax liabilities	37	477	516	267	489
Financial liability for redeemable rights	20,30	301,417	309,914	356,228	351,751
Total non-current liabilities		659,430	754,602	920,560	920,759
Current liabilities					
Short-term borrowings	20,35	71,118	460	280	280
Contract liabilities	20,00 5	41,647	38,496	40,857	36,005
Trade payables	20,32	117,274	199,996	234,110	193,829
Other payables and accruals	20,33	163,260	186,153	158,263	149,535
Lease liabilities	16,20	31,128	34,718	26,510	21,374
Advances from third parties	10,20	1,000	-		
Other current liabilities		190	58	33	64
Total current liabilities		425,617	459,881	460,053	401,087
Total liabilities		1,085,047	1,214,483	1,380,613	1,321,846
Total shareholders' deficit and liabilities		954,641	946,847	934,445	834,273

COMPANY STATEMENTS OF FINANCIAL POSITION

		As at 31 December			As at 31 March
	Notes	2020	2021	2022	2023
		RMB'000	RMB'000	RMB'000	RMB'000
Assets Non-current assets					
Investments in subsidiaries	36	1,851,837	2,005,398	2,111,977	2,090,588
Other receivables	21	206,190	204,917	220,026	217,862
Total non-current assets		2,058,027	2,210,315	2,332,003	2,308,450
Current assets					
Other receivables	21	12,463	14,090	12,258	12,094
Prepayments		,	6,089	8,438	3,774
Other current assets		839	896	_	_
Cash and cash equivalents	25	59,335	38,051	29,285	28,166
Total current assets		72,637	59,126	49,981	44,034
Total assets		2,130,664	2,269,441	2,381,984	2,352,484
Shareholders' equity					
Share capital		940	940	940	940
Share premium		1,932,070	1,932,070	1,932,070	1,932,070
Treasury shares	28	(305,170)	(305,170)	(305,170)	(305,170)
Other reserves	29	67,156	224,757	320,142	300,493
Retained earnings		96,504	64,723	31,821	24,550
Total shareholders' equity		1,791,500	1,917,320	1,979,803	1,952,883
LIABILITIES					
Non-current liabilities					
Financial liability for redeemable rights	30	301,417	309,914	356,228	351,751
			200.014	256 220	251 551
Total non-current liabilities		301,417	309,914	356,228	351,751
Current liabilities					
Other payables and accruals	33	37,747	42,207	45,953	47,850
Total liabilities		339,164	352,121	402,181	399,601
Total equity and liabilities		2,130,664	2,269,441	2,381,984	2,352,484

CONSOLIDATED STATEMENTS OF CHANGES IN EQUITY

		Attributable to owners of the Company							
		Share capital	Share premium	Treasury shares	Other reserves	Accumulated losses	Subtotal	Non- controlling interests	Total
	Notes	RMB'000	RMB'000	RMB'000	RMB'000	RMB'000	RMB'000	RMB'000	RMB'000
Balance at 1 January 2020		867	1,650,768	(247,607)	24,241	(1,562,700)	(134,431)	13,327	(121,104)
Comprehensive losses Loss for the year Currency translation differences	29				12,955	(196,431)	(196,431) 12,955	(2,338) (22)	(198,769) 12,933
Total comprehensive losses for the year					12,955	(196,431)	(183,476)	(2,360)	(185,836)
Transactions with owners Contributions from shareholders Capital injection from	27,28	73	278,728	(121,306)	-	_	157,495	_	157,495
non-controlling interests Share-based payments	29	-	-	-	27,691	-	27,691	2,868 517	2,868 28,208
Transactions with non-controlling interests Disposal/liquidation of subsidiaries	41	-	(270)		_	-	(270)	(3,230) (8,537)	(3,500) (8,537)
Total transactions with owners		73	278,458	(121,306)	27,691		184,916	(8,382)	176,534
Balance at 31 December 2020		940	1,929,226	(368,913)	64,887	(1,759,131)	(132,991)	2,585	(130,406)
Balance at 1 January 2021		940	1,929,226	(368,913)	64,887	(1,759,131)	(132,991)	2,585	(130,406)
Comprehensive losses Loss for the year Currency translation differences	29				4,026	(296,537)	(296,537) 4,026	1,794 (73)	(294,743) 3,953
Total comprehensive losses for the year					4,026	(296,537)	(292,511)	1,721	(290,790)
Transactions with owners Share-based payments Transactions with non-controlling	29	-	-	-	151,529	-	151,529	2,031	153,560
interests			(572)				(572)	572	
Total transactions with owners			(572)		151,529		150,957	2,603	153,560
Balance at 31 December 2021		940	1,928,654	(368,913)	220,442	(2,055,668)	(274,545)	6,909	(267,636)

		Attributable to owners of the Company							
		Share capital	Share premium	Treasury shares	Other reserves	Accumulated losses	Subtotal	Non- controlling interests	Total
	Notes	RMB'000	RMB'000	RMB'000	RMB'000	RMB'000	RMB'000	RMB'000	RMB'000
Balance at 1 January 2022		940	1,928,654	(368,913)	220,442	(2,055,668)	(274,545)	6,909	(267,636)
Comprehensive losses Loss for the year Currency translation differences	29	-		-	(14,448)	(241,967)	(241,967) (14,448)	(1,293)	(243,260) (14,448)
Total comprehensive losses for the year					(14,448)	(241,967)	(256,415)	(1,293)	(257,708)
Transactions with owners Share-based payments	29	-	-	-	78,984	-	78,984	192	79,176
Total transactions with owners					78,984		78,984	192	79,176
Balance at 31 December 2022		940	1,928,654	(368,913)	284,978	(2,297,635)	(451,976)	5,808	(446,168)
Balance at 1 January 2023		940	1,928,654	(368,913)	284,978	(2,297,635)	(451,976)	5,808	(446,168)
Comprehensive losses Loss for the period Currency translation differences	29			-	2,948	(47,241)	(47,241) 2,948		(47,223) 2,948
Total comprehensive losses for the period					2,948	(47,241)	(44,293)	18	(44,275)
Transactions with owners Share-based payments	29	-	-	_	3,236	-	3,236	(366)	2,870
Total transactions with owners					3,236		3,236	(366)	2,870
Balance at 31 March 2023		940	1,928,654	(368,913)	291,162	(2,344,876)	(493,033)	5,460	(487,573)
Balance at 1 January 2022		940	1,928,654	(368,913)	220,442	(2,055,668)	(274,545)	6,909	(267,636)
Comprehensive losses Loss for the period Currency translation differences	29				2,419	(83,467)	(83,467) 2,419	(1,311)	(84,778) 2,419
Total comprehensive losses for the period					2,419	(83,467)	(81,048)	(1,311)	(82,359)
Transactions with owners Share-based payments	29	-	_	_	22,433	-	22,433	321	22,754
Total transactions with owners					22,433		22,433	321	22,754
Balance at 31 March 2022 (Unaudited)		940	1,928,654	(368,913)	245,294	(2,139,135)	(333,160)	5,919	(327,241)

CONSOLIDATED STATEMENTS OF CASH FLOWS

		Year en	ded 31 Decer	nber	Three mont 31 Ma	
	Notes	2020	2021	2022	2022	2023
		RMB'000	RMB'000	RMB'000	RMB'000 (Unaudited)	RMB'000
Cash flows from operating activities						
Cash used in operations	38	(18,092)	(84,520)	(75,542)	(136,834)	(55,816)
Interest received		1,051	1,209	1,959	437	614
Income taxes paid		(257)	(73)	(245)		(2,182)
Net cash used in operating						
activities		(17,298)	(83,384)	(73,828)	(136,397)	(57,384)
Cash flows from investing activities Purchases for property, plant and equipment and						
intangible assets		(106,836)	(18,382)	(7,339)	(1,179)	(39)
Proceeds from disposal of property, plant and equipment Purchase of wealth management		582	185	331	87	75
products Proceeds from sale of wealth		(27,900)	(4,500)	-	_	-
management products		33,590	32,190	-	_	-
Receipt of investments income on wealth management products Net proceeds/(payments) from		829	306	-	-	_
disposal of subsidiaries Payments for investments in	41	1,448	(16,716)	(1,437)	(1,437)	_
associates Proceeds from disposal of		(100,000)	-	-	_	-
investments in associates		3,127	1,450			
Net cash (used in)/generated from						
investing activities		(195,160)	(5,467)	(8,445)	(2,529)	36

ACCOUNTANT'S REPORT

		Year en	ded 31 Decen	nber	Three mont 31 Ma	
	Notes	2020	2021	2022	2022	2023
		RMB'000	RMB'000	RMB'000	RMB'000 (Unaudited)	RMB'000
Cash flows from financing activities						
Contributions from shareholders Contributions from non-controlling		278,800	_	_	_	_
interests Proceeds from restricted shares		2,868	-	-	_	-
issued to employees Refund of restricted shares	31	-	33,255	-	-	-
subscription paid by employees Payment for acquisition of equity	31	(5,980)	(739)	(2,250)	(763)	(3,354)
from non-controlling interests		(3,500)	_	_	-	-
Proceeds from bank borrowings		150,000	240,804	270,000	_	_
Repayments of bank borrowings		(100,169)	(161,040)	(150,170)	(80)	(60)
Repayments of shareholders'		(5(400)	(70()			
borrowings Deumonte for interests		(56,400)	(706)	(22,029)	(4.957)	(6.269)
Payments for interests		(17,631)	(15,790)	(23,038)	(4,857)	(6,268)
Payments of lease liabilities		(31,700)	(26,731)	(28,000)	(9,980)	(7,646)
Prepayments of listing expenses			(4,156)	(1,918)	(25)	(65)
Net cash generated from/(used in)						
financing activities		216,288	64,897	64,624	(15,705)	(17,393)
Net increase/(decrease) in cash						
and cash equivalents		3,830	(23,954)	(17,649)	(154,631)	(74,741)
Cash and cash equivalents at the						
beginning of the year/period Effects of exchange rate changes on		414,297	391,681	364,737	364,737	350,748
cash and cash equivalents		(26,446)	(2,990)	3,660	(248)	(504)
Cash and cash equivalents at the						
end of the year/period		391,681	364,737	350,748	209,858	275,503

II. NOTES TO THE HISTORICAL FINANCIAL INFORMATION

1 GENERAL INFORMATION

1.1 General information

NEUSOFT XIKANG HOLDINGS INC. (the "Company") was incorporated in the Cayman Islands on 12 May 2011 as an exempted company with limited liability under the Companies Act (Cap. 22, Law 3 of 1961 as consolidated and revised) of the Cayman Islands. The address of the Company's registered office is PO Box 309, Ugland House, Grand Cayman, KY1-1104, Cayman Islands.

The Company, an investment holding company and its subsidiaries (together, the "Group") are principally engaged in provision of the following services: (i) Cloud hospital platform services; (ii) Internet medical services; (iii) Health management services; and (iv) Smart healthcare products in the People's Republic of China (the "PRC").

2 SUMMARY OF MATERIAL ACCOUNTING POLICY INFORMATION

This note provides a list of material accounting policy information adopted in the preparation of the Historical Financial Information. These policies have been consistently applied throughout the Track Record Period, unless otherwise stated. The Historical Financial Information is for the Group consisting of the Company and its subsidiaries.

2.1 Basis of Preparation

(i) Contractual arrangements

The Group's wholly-owned subsidiary, Neusoft Xikang Healthcare Technology Co., Ltd. ("Xikang China") has entered into a series of contractual arrangements, including but not limited to the exclusive business cooperation agreement, exclusive option agreement, equity interest pledge agreement, spousal consent letter and power of attorney (collectively, the "Previous Contractual Arrangements") with Beijing Neusoft Xikang Information Technology Co., Ltd. ("Xikang Information"), Beijing Neusoft Xikang Medical Technology Co., Ltd. ("Xikang Medical") (together, "Variable Interest Entity companies", or "VIE companies") and their respective equity holders on 7 March and 8 March 2018 due to regulatory restrictions on foreign ownership in the medical services and value-added telecommunication services in the PRC.

One of the equity holders of VIE companies resigned from the Group on 28 February 2021. The resigned equity holder was replaced by a new equity holder who is an employee of the Group, and the Previous Contractual Arrangements were terminated on 18 May 2021, accordingly. Xikang China, VIE companies and their respective equity holders re-entered into a series of contractual arrangements on the same day, including but not limited to the exclusive business cooperation agreement, exclusive option agreement, equity interest pledge agreement, spousal consent letter and power of attorney (collectively, the "Current Contractual Arrangement").

Pursuant to the Previous Contractual Arrangements and the Current Contractual Arrangements, Xikang China are able to:

- Exercise effective financial and operational control over VIE companies;
- Exercise equity holders' voting rights of VIE companies;
- Receive substantially all of the economic interest returns generated by VIE companies in consideration for the business support, technical and consulting services provided by Xikang China;
- Obtain an irrevocable and exclusive right to purchase all or part of equity interests in VIE companies from the respective equity holders at a minimum purchase price permitted under PRC laws and regulations. Xikang China may exercise such options at any time until they have acquired all equity interests and/or all assets of VIE companies. In addition, VIE companies are not allowed to sell, transfer, or dispose of any assets, or make any distributions to their equity holders without prior consent of Xikang China; and

Obtain a pledge over the entire equity interest of VIE companies from their equity holders as collateral security for payments of VIE companies due to Xikang China and to secure performance of VIE companies' obligations under the Contractual Arrangements.

Nevertheless, there are still uncertainties regarding the interpretation and application of current and future PRC laws and regulations. The directors of the Company, based on the advice of its legal counsel, consider that the use of Contractual Arrangements is currently enforceable in the PRC except for certain provisions and does not constitute a breach of the relevant laws and regulations.

(ii) Going Concern

For the years ended 31 December 2020, 2021, 2022 and for the three months ended 31 March 2023, the Group incurred net loss of approximately RMB198.8 million, RMB294.7 million, RMB243.3 million and RMB47.2 million respectively. As at 31 March 2023, the Group had net liabilities of approximately RMB487.6 million, including the financial liability for redeemable rights of RMB351.8 million and other payables to eligible employees of RMB93.1 million (Note 33) which are classified as liabilities and would be re-classified to equity upon the Listing, the net liabilities position will change to net assets as a result.

In view of the net current assets position and based on the Group's available funds and banking facilities, the directors of the Company believe that the Group will have sufficient working capital to support its operation, debt repayments and capital expenditure for the twelve months from the period end date of the Historical Financial Information, and hence have prepared the Historical Financial Information on a going concern basis.

(iii) Compliance with HKFRS

The Historical Financial Information of the Company has been prepared in accordance with Hong Kong Financial Reporting Standards ("HKFRS") issued by the HKICPA.

The preparation of Historical Financial Information in conformity with HKFRS requires the use of certain critical accounting estimates. It also requires management to exercise its judgement in the process of applying the Group's accounting policies. The areas involving a higher degree of judgement or complexity, or areas where assumptions and estimates are significant to the Historical Financial Information are disclosed in Note 4.

(iv) Historical cost convention

The Historical Financial Information has been prepared on a historical cost convention, as modified by the revaluation of financial assets at fair value through profit or loss.

(v) New and amended standards adopted by the Group

All effective standards, amendments to standards and interpretations, which are mandatory for the financial year beginning on or after 1 January 2020 are consistently applied to the Group throughout the Track Record Period.

ACCOUNTANT'S REPORT

(vi) New standards and interpretations not yet adopted

Standards, amendments and interpretations that have been issued but not yet effective and not been early adopted by the Group during the Track Record Period are as follows:

		Effective for accounting periods beginning on or after
Amendments to HKAS 1	Classification of liabilities as current or non-current	1 January 2024
Amendments to HKAS 1	Non-current liabilities with covenants	1 January 2024
Amendments to HKFRS 16	Lease liability in a sale and leaseback	1 January 2024
Amendments to HKAS 7 and HKFRS 7	Supplier finance arrangements	1 January 2024
Hong Kong Interpretation 5 (Revised)	Presentation of Financial Statements	1 January 2024
Amendments to HKFRS 10 and HKAS 28	Sale or contribution of assets between an investor and its associate or joint venture	To be determined

The directors of the Company anticipate that the application of the above new standard, amendments and annual improvements will have no material impact on the Group's consolidated financial statements in the foreseeable future.

2.2 Principles of consolidation and equity accounting

(i) Subsidiaries

Subsidiaries are all entities (including VIE companies and the companies indirectly controlled by the Group pursuant to the employee incentive plans) over which the Group has control. The Group controls an entity where the Group is exposed to, or has rights to, variable returns from its involvement with the entity and has the ability to affect those returns through its power to direct the activities of the entity. Subsidiaries are fully consolidated from the date on which control is transferred to the Group. They are deconsolidated from the date that control ceases.

The acquisition method of accounting is used to account for business combinations by the Group (refer to Note 2.3).

Inter-company transactions, balances and unrealised gains on transactions between group companies are eliminated. Unrealised losses are also eliminated unless the transaction provides evidence of an impairment of the transferred asset. Accounting policies of subsidiaries have been changed where necessary to ensure consistency with the policies adopted by the Group.

Non-controlling interests in the results and equity of subsidiaries are shown in the consolidated statements of comprehensive income, consolidated balance sheets, and consolidated statements of changes in equity respectively.

(ii) Associates

Associates are all entities over which the Group has significant influence but not control or joint control. This is generally the case where the Group holds between 20% and 50% of the voting rights. Investments in associates are accounted for using the equity method of accounting (see (iii) below), after initially being recognised at cost.

(iii) Equity method

Under the equity method of accounting, the investments are initially recognised at cost and adjusted thereafter to recognise the Group's share of the post-acquisition profits or losses of the investee in profit or loss, and the Group's share of movements in other comprehensive income of the investee in other comprehensive income. Dividends received or receivable from associates are recognised as a reduction in the carrying amount of the investment.

Where the Group's share of losses in an equity-accounted investment equals or exceeds its interest in the entity, including any other unsecured long-term trade receivables, the Group does not recognise further losses, unless it has incurred obligations or made payments on behalf of the other entity.

Unrealised gains on transactions between the Group and its associates are eliminated to the extent of the Group's interest in these entities. Unrealised losses are also eliminated unless the transaction provides evidence of an impairment of the asset transferred. Accounting policies of equity-accounted investees have been changed where necessary to ensure consistency with the policies adopted by the Group.

The carrying amount of equity-accounted investments is tested for impairment in accordance with the policy described in Note 2.9.

(iv) Changes in ownership interests

The Group treats transactions with non-controlling interests that do not result in a loss of control as transactions with equity owners of the Group. A change in ownership interest results in an adjustment between the carrying amounts of the controlling and non-controlling interests to reflect their relative interests in the subsidiary. Any difference between the amount of the adjustment to non-controlling interests and any consideration paid or received is recognised in a separate reserve within equity attributable to owners of the Company.

When the Group ceases to consolidate or equity account for an investment because of a loss of control, or significant influence, any retained interest in the entity is remeasured to its fair value with the change in carrying amount recognised in profit or loss. This fair value becomes the initial carrying amount for the purposes of subsequently accounting for the retained interest as an associate or financial asset. In addition, any amounts previously recognised in other comprehensive income in respect of that entity are accounted for as if the Group had directly disposed of the related assets or liabilities. This may mean that amounts previously recognised in other comprehensive income are reclassified to profit or loss or transferred to another category of equity as specified/permitted by applicable HKFRS.

If the ownership interest in an associate is reduced but joint control or significant influence is retained, only a proportionate share of the amounts previously recognised in other comprehensive income are reclassified to profit or loss where appropriate.

2.3 Business combinations

The acquisition method of accounting is used to account for all business combinations, regardless of whether equity instruments or other assets are acquired. The consideration transferred for the acquisition of a subsidiary comprises the:

- fair values of the assets transferred
- liabilities incurred to the former owners of the acquired business
- equity interests issued by the Group

- fair value of any asset or liability resulting from a contingent consideration arrangement, and
- fair value of any pre-existing equity interest in the subsidiary.

Identifiable assets acquired and liabilities and contingent liabilities assumed in a business combination are, with limited exceptions, measured initially at their fair values at the acquisition date. The Group recognises any non-controlling interest in the acquired entity on an acquisition-by-acquisition basis either at fair value or at the non-controlling interest's proportionate share of the acquired entity's net identifiable assets.

Acquisition-related costs are expensed as incurred.

The excess of the:

- consideration transferred,
- amount of any non-controlling interest in the acquired entity, and
- acquisition-date fair value of any previous equity interest in the acquired entity over the fair value of the net identifiable assets acquired is recorded as goodwill. If those amounts are less than the fair value of the net identifiable assets of the business acquired, the difference is recognised directly in profit or loss as a bargain purchase.

Where settlement of any part of cash consideration is deferred, the amounts payable in the future are discounted to their present value as at the date of exchange. The discount rate used is the entity's incremental borrowing rate, being the rate at which a similar borrowing could be obtained from an independent financier under comparable terms and conditions. Contingent consideration is classified either as equity or a financial liability. Amounts classified as a financial liability are subsequently remeasured to fair value with changes in fair value recognised in profit or loss.

If the business combination is achieved in stages, the carrying value of the acquirer's previously held equity interest in the acquiree at the acquisition date is remeasured to fair value at the acquisition date; any gain or loss arising from such remeasurement is recognised in profit or loss.

The Group uses the concentration test, a simplified assessment to identify whether an acquired set of activities and assets is not a business. The concentration test is met if substantially all of the fair value of the gross assets acquired is concentrated in a single identifiable asset or group of similar identifiable assets. For the concentrate test:

- gross assets acquired shall exclude cash and cash equivalents, deferred tax assets, and goodwill resulting from the effects of deferred tax liabilities;
- the fair value of the gross assets acquired shall include any consideration transferred in excess of the fair value of net identifiable assets acquired;
- a single identifiable asset shall include any asset or group of assets that would be recognised and measured as a single identifiable asset in a business combination;
- if a tangible asset is attached to, and cannot be physically removed and used separately from, another tangible asset, those assets shall be considered a single identifiable asset;
- when assessing whether assets are similar, an entity shall consider the nature of each single identifiable asset and the risks associated with managing and creating outputs from the assets.

2.4 Separate financial statements

Investments in subsidiaries are accounted for at cost less impairment. Cost includes direct attributable costs of investment. The results of subsidiaries are accounted for by the Company on the basis of dividend received and receivable.

Impairment testing of the investments in subsidiaries is required upon receiving a dividend from these investments if the dividend exceeds the total comprehensive income of the subsidiary in the period the dividend is declared or if the carrying amount of the investment in the separate financial statements exceeds the carrying amount in the consolidated financial statements of the investee's net assets including goodwill.

2.5 Segment reporting

Operating segments are reported in a manner consistent with the internal reporting provided to the chief operating decision maker ("CODM"). The chief operating decision maker, who is responsible for allocating resources and assessing performance of the operating segments, has been identified as the executive directors of the Company.

2.6 Foreign currency translation

(a) Functional and presentation currency

Items included in the financial statements of each of the Group's entities are measured using the currency of the primary economic environment in which the entity operates ("the functional currency"). The function currency of the Company is United States Dollar ("USD"). The Company's primary subsidiaries were incorporated in the PRC, Hong Kong and Israel, and these subsidiaries considered RMB, HKD and NIS as their functional currencies respectively. As the major operations of the Group are within the PRC, the Group determined to present the Historical Financial Information in RMB.

(b) Transactions and balances

Foreign currency transactions are translated into the functional currency using the exchange rates at the dates of the transactions. Foreign exchange gains and losses resulting from the settlement of such transactions and from the translation of monetary assets and liabilities denominated in foreign currencies at year end exchange rates are generally recognised in profit or loss. They are deferred in equity if they are attributable to part of the net investment in a foreign operation.

Foreign exchange gains and losses that relate to borrowings are presented in the statement of comprehensive income, within finance costs. All other foreign exchange gains and losses are presented in the statement of comprehensive income on a net basis within other gains/(losses).

Non-monetary items that are measured at fair value in a foreign currency are translated using the exchange rates at the date when the fair value was determined. Translation differences on assets and liabilities carried at fair value are reported as part of the fair value gain or loss. For example, translation differences on non-monetary assets and liabilities such as equities held at fair value through profit or loss are recognised in profit or loss as part of the fair value gain or loss and translation differences on non-monetary assets such as equities classified as fair value through other comprehensive income are recognised in other comprehensive income.

(c) Group companies

The results and financial position of all the Group entities (none of which has the currency of a hyperinflationary economy) that have a functional currency different from the presentation currency are translated into the presentation currency as follows:

- assets and liabilities for balance sheets presented are translated at the closing rate at the date of that balance sheets;
- income and expenses for statements of comprehensive income are translated at average exchange rates (unless this is not a reasonable approximation of the cumulative effect of the rates prevailing on the transaction dates, in which case income and expenses are translated at the dates of the transactions); and
- all resulting exchange differences are recognised in other comprehensive income.

On consolidation, exchange differences arising from the translation of any net investment in foreign entities are recognised in other comprehensive income. When a foreign operation is sold or any borrowings forming part of the net investment are repaid, the associated exchange differences are reclassified to profit or loss, as part of the gain or loss on sale.

Goodwill and fair value adjustments arising on the acquisition of a foreign operation are treated as assets and liabilities of the foreign operation and translated at the closing rate.

(d) Disposal of foreign operation and partial disposal

On the disposal of a foreign operation (that is, a disposal of the group's entire interest in a foreign operation, or a disposal involving loss of control over a subsidiary that includes a foreign operation, a disposal involving loss of joint control over a joint venture that includes a foreign operation, or a disposal involving loss of significant influence over an associate that includes a foreign operation), all of the currency translation differences accumulated in equity in respect of that operation attributable to the owners of the company are reclassified to profit or loss.

In the case of a partial disposal that does not result in the group losing control over a subsidiary that includes a foreign operation, the proportionate share of accumulated currency translation differences is re-attributed to non-controlling interests and are not recognised in profit or loss. For all other partial disposals (that is, reductions in the group's ownership interest in associates or joint ventures that do not result in the group losing significant influence or joint control), the proportionate share of the accumulated exchange difference is reclassified to profit or loss.

2.7 Property, plant and equipment

Property, plant and equipment are stated at historical cost less accumulated depreciation and impairment losses (if any). Historical cost includes expenditure that is directly attributable to the acquisition of the items.

Subsequent costs are included in the asset's carrying amount or recognised as a separate asset, as appropriate, only when it is probable that future economic benefits associated with the item will flow to the Group and the cost of the item can be measured reliably. The carrying amount of any component accounted for as a separate asset is derecognised when replaced. All other repairs and maintenance are charged to profit or loss during the reporting period in which they are incurred.

Depreciation is calculated using the straight-line method to allocate their cost, net of their residual values, over their estimated useful lives or, in the case of leasehold improvements as follows:

_	Building	29 years
_	Electronic equipment	3-5 years
_	Office furniture and others	3-5 years
_	Leasehold improvements	Shorter of remaining lease term or estimated useful life

The assets' residual values and useful lives are reviewed, and adjusted if appropriate, at the end of each reporting period.

An asset's carrying amount is written down immediately to its recoverable amount if the asset's carrying amount is greater than its estimated recoverable amount (Note 2.9).

Gains and losses on disposals are determined by comparing proceeds with carrying amount. These are included in profit or loss.

2.8 Intangible assets

(a) Software

Software is initially recorded at historical cost. They have the finite useful lives and is subsequently carried at cost less accumulated amortization and impairment losses (if any).

Intangible assets are amortised over their estimated useful lives (generally 10 years based on management's expectation on the technological lives of the computer software), using the straight-line method which reflects the pattern in which the intangible asset's future economic benefits are expected to be consumed.

(b) Patents

Separately acquired patents are shown at historical cost. Patents have a finite useful life and are subsequently carried at cost less accumulated amortisation and impairment losses. Patents are amortized over their estimated useful lives (generally 10 years) using the straight-line method, which represent the time periods that the Group expects these assets will generate economic benefits to internet medical services and health management services.

(c) Research and development

Research expenditure and development expenditure that do not meet below criteria are recognised as an expense as incurred. Development costs previously recognised as an expense are not recognised as an asset in a subsequent period.

Development costs that are directly attributable to the design and testing of identifiable and unique software products controlled by the Group are recognised as intangible assets where the following criteria are met:

- it is technically feasible to complete the software so that it will be available for use;
- management intends to complete the software and use or sell it;
- the ability to use or sell the software;
- it can be demonstrated how the software will generate probable future economic benefits;
- the availability of adequate technical, financial and other resources to complete the development project and use or sell the software; and
- the expenditure attributable to the software during its development can be reliably measured.

2.9 Impairment of non-financial assets

Assets are tested for impairment whenever events or changes in circumstances indicate that the carrying amount may not be recoverable. An impairment loss is recognised for the amount by which the asset's carrying amount exceeds its recoverable amount. The recoverable amount is the higher of an asset's fair value less costs of disposal and value in use. For the purposes of assessing impairment, assets are grouped at the lowest levels for which there are separately identifiable cash inflows which are largely independent of the cash inflows from other assets or groups of assets (cash-generating units). Non-financial assets that suffered an impairment are reviewed for possible reversal of the impairment at the end of each reporting period.

2.10 Non-current assets held for sale

Non-current assets are classified as held for sale if their carrying amount will be recovered principally through a sale translation rather than through continuing use and a sale is considered highly probable. They are measured at the lower of their carrying amount and fair value less costs to sell, except for assets such as deferred tax assets, assets arising from employee benefits, financial assets and investment property that are carried at fair value and contractual rights under insurance contracts, which are specifically exempt from this requirement.

An impairment loss is recognized for any initial or subsequent write-down of the asset to fair value less costs to sell. A gain is recognized for any subsequent increases in fair value less costs to sell of an asset, but not in excess of any cumulative impairment loss previously recognized. A gain or loss not previously recognized by the date of the sale of the non-current assets is recognized at the date of derecognition.

2.11 Financial assets

(a) Classification

The Group classifies its financial assets in the following measurement categories:

- those to be measured subsequently at fair value (either through other comprehensive income ("OCI"), or through profit or loss), and
- those to be measured at amortised cost.

The classification depends on the entity's business model for managing the financial assets and the contractual terms of the cash flows.

For assets measured at fair value, gains and losses will either be recorded in profit or loss or OCI. For investments in equity instruments that are not held for trading, this will depend on whether the Group has made an irrevocable election at the time of initial recognition to account for the equity investment at fair value through other comprehensive income (FVOCI).

The Group reclassifies debt investments when and only when its business model for managing those assets changes.

(b) Recognition and derecognition

Regular way purchases and sales of financial assets are recognised on trade-date, the date on which the Group commits to purchase or sell the asset. Financial assets are derecognised when the rights to receive cash flows from the financial assets have expired or have been transferred and the Group has transferred substantially all the risks and rewards of ownership.

(c) Measurement

At initial recognition, the Group measures a financial asset at its fair value plus, in the case of a financial asset not at fair value through profit or loss (FVPL), transaction costs that are directly attributable to the acquisition of the financial asset. Transaction costs of financial assets carried at FVPL are expensed in profit or loss.

Financial assets with embedded derivatives are considered in their entirety when determining whether their cash flows are solely payment of principal and interest.

Debt instruments

Subsequent measurement of debt instruments depends on the Group's business model for managing the asset and the cash flow characteristics of the asset. There are three measurement categories into which the Group classifies its debt instruments:

- Amortised cost: Assets that are held for collection of contractual cash flows where those
 cash flows represent solely payments of principal and interest are measured at amortised
 cost. Interest income from these financial assets is included in finance income using the
 effective interest rate method. Any gain or loss arising on derecognition is recognised
 directly in profit or loss and presented in other gains/(losses) together with foreign
 exchange gains and losses. Impairment losses are presented as separate line item in the
 statement of comprehensive income.
- FVOCI: Assets that are held for collection of contractual cash flows and for selling the financial assets, where the assets' cash flows represent solely payments of principal and interest, are measured at FVOCI. Movements in the carrying amount are taken through OCI, except for the recognition of impairment gains or losses, interest income and foreign exchange gains and losses which are recognised in profit or loss. When the financial asset is derecognised, the cumulative gain or loss previously recognised in OCI is reclassified from equity to profit or loss and recognised in other gains/(losses). Interest income from these financial assets is included in finance income using the effective interest rate method. Foreign exchange gains and losses are presented in other gains/(losses) and impairment expenses are presented as separate line item in the statement of profit or loss.
- FVPL: Assets that do not meet the criteria for amortised cost or FVOCI are measured at FVPL. A gain or loss on a debt investment that is subsequently measured at FVPL is recognised in profit or loss and presented net within other gains/(losses) in the period in which it arises.

Equity instruments

The Group subsequently measures all equity investments at fair value. Where the Group's management has elected to present fair value gains and losses on equity investments in OCI, there is no subsequent reclassification of fair value gains and losses to profit or loss following the derecognition of the investment. Dividends from such investments continue to be recognised in profit or loss as other income when the Group's right to receive payments is established.

Changes in the fair value of financial assets at FVPL are recognised in profit or loss and presented within other gains/(losses) in the statement of comprehensive income as applicable. Impairment losses (and reversal of impairment losses) on equity investments measured at FVOCI are not reported separately from other changes in fair value.

During the Track Record Period, no amount is recognised in respect of financial assets at fair value through other comprehensive income.

(d) Impairment

The Group assesses on a forward-looking basis the expected credit loss associated with its debt instruments carried at amortised cost. The impairment methodology applied depends on whether there has been a significant increase in credit risk.

For trade receivables, contract assets and long-term trade receivables, the Group applies the simplified approach permitted by HKFRS 9, which requires expected lifetime losses to be recognised from initial recognition of the receivables, see Note 22, Note 5 and Note 19 for further details.

For other receivables, the Group keep considers whether there has been any significant increase in credit risk since initial recognition, see Note 21 for further details.

2.12 Offsetting financial instruments

Financial assets and liabilities are offset and the net amount reported in the consolidated balance sheets where the Group currently has a legally enforceable right to offset the recognise amounts and there is an intention to settle on a net basis or realise the asset and settle the liability simultaneously.

2.13 Inventories

Inventories are stated at the lower of cost and net realisable value. Cost is determined using the first-in, first-out (FIFO) method. Costs of purchased inventory are determined after deducting rebates and discounts. Net realisable value is the estimated selling price in the ordinary course of business less the estimated costs of completion and the estimated costs necessary to make the sale.

2.14 Trade receivables

Trade receivables are amounts due from customers for goods sold or services performed in the ordinary course of business. They are generally due for settlement within one year and therefore all classified as current.

Trade receivables are recognised initially at the amount of consideration that is unconditional unless they contain significant financing components, when they are recognised at fair value. The Group holds the trade receivables with the objective of collecting the contractual cash flows and therefore measures them subsequently at amortised cost using the effective interest method. See Note 22 for further information about the Group's accounting for trade receivables and Note 2.11 for a description of the Group's impairment policies.

2.15 Cash and cash equivalents

For the purpose of presentation in the statement of cash flows, cash and cash equivalents includes cash on hand, deposits held at call with financial institutions, other short-term, highly liquid investments with original maturities of three months or less that are readily convertible to known amounts of cash and which are subject to an insignificant risk of changes in value.

2.16 Share capital and shares held for employee share scheme

Ordinary shares are classified as equity (Note 27).

Incremental costs directly attributable to the issue of equity instruments are shown in equity as a deduction, net of tax, from the proceeds.

Where any group company purchases the Company's equity instruments, for example as the result of a share buy-back or a share-based payment plan, the consideration paid, including any directly attributable incremental costs (net of income taxes), is deducted from equity attributable to the owners of the Company as treasury shares until the shares are cancelled or reissued. Where such ordinary shares are subsequently reissued, any consideration received, net of any directly attributable incremental transaction costs and the related income tax effects, is included in equity attributable to the owners of the Company.

Shares held by the Company's employee option plan are disclosed as treasury shares and deducted from contributed equity.

2.17 Trade and other payables

These amounts represent liabilities for goods and services provided to the Group prior to the end of financial year which are unpaid. The amounts are unsecured and are usually paid within 180 days of recognition. Trade and other payables are presented as current liabilities unless payment is not due within 12 months after the reporting period. They are recognised initially at their fair value and subsequently measured at amortised cost using the effective interest method.

2.18 Financial liability for redeemable rights

Redeemable rights issued by the Company to certain investors contains an obligation to purchase its own shares upon occurrence of certain future events, such redeemable rights will be automatically cancelled upon the initial public offering.

The potential cash payments related to the redeemable right are accounted for as financial liabilities. The liabilities are initially recognised at the present value of the redemption amount with a corresponding charge directly to equity. The financial liabilities shall be subsequently measured at amortised cost.

If the redeemable rights expire without delivery, the carrying amount of the financial liability is reclassified to equity.

The Financial liability are classified as non-current liabilities if the Company doesn't need to redeem for at least 12 months after the end of the reporting period.

2.19 Borrowings

Borrowings are initially recognised at fair value, net of transaction costs incurred. Borrowings are subsequently measured at amortised cost. Any difference between the costs and the redemption amount is recognised in profit or loss over the period of the borrowings using the effective interest method. Fees paid on the establishment of loan facilities are recognised as transaction costs of the loan to the extent that it is probable that some or all of the facility will be drawn down. In this case, the fee is deferred until the draw-down occurs. To the extent there is no evidence that it is probable that some or all of the facility will be drawn down, the fee is capitalised as a prepayment for liquidity services and amortised over the period of the facility to which it relates.

Borrowings are classified as current liabilities unless the Group has an unconditional right to defer settlement of the liability for at least 12 months after the reporting period.

2.20 Borrowing costs

General and specific borrowing costs that are directly attributable to the acquisition, construction or production of a qualifying asset are capitalised during the period of time that is required to complete and prepare the asset for its intended use or sale. Qualifying assets are assets that necessarily take a substantial period of time to get ready for their intended use or sale.

Investment income earned on the temporary investment of specific borrowings pending their expenditure on qualifying assets is deducted from the borrowing costs eligible for capitalisation.

Other borrowing costs are expensed in the period in which they are incurred.

2.21 Current and deferred income tax

The income tax expense or credit for the period is the tax payable on the current period's taxable income based on the applicable income tax rate for each jurisdiction adjusted by changes in deferred tax assets and liabilities attributable to temporary differences and to unused tax losses.

(a) Current income tax

The current income tax charge is calculated on the basis of the tax laws enacted or substantively enacted at the end of the reporting period in the countries where the Company and its subsidiaries and associates operate and generate taxable income. Management periodically evaluates positions taken in tax returns with respect to situations in which applicable tax regulation is subject to interpretation. It establishes provisions where appropriate on the basis of amounts expected to be paid to the tax authorities.

(b) Deferred income tax

Deferred income tax is provided in full, using the liability method, on temporary differences arising between the tax bases of assets and liabilities and their carrying amounts in the consolidated financial statements. However, deferred tax liabilities are not recognised if they arise from the initial recognition of goodwill. Deferred income tax is also not accounted for if it arises from initial recognition of an asset or liability in a transaction other than a business combination that at the time of the transaction affects neither accounting nor taxable profit or loss. Deferred income tax is determined using tax rates (and laws) that have been enacted or substantively enacted by the end of the reporting period and are expected to apply when the related deferred income tax asset is realised or the deferred income tax liability is settled.

Deferred tax assets are recognised only if it is probable that future taxable amounts will be available to utilise those temporary differences and losses.

Deferred tax liabilities and assets are not recognised for temporary differences between the carrying amount and tax bases of investments in foreign operations where the company is able to control the timing of the reversal of the temporary differences and it is probable that the differences will not reverse in the foreseeable future.

Deferred tax assets and liabilities are offset where there is a legally enforceable right to offset current tax assets and liabilities and where the deferred tax balances relate to the same taxation authority. Current tax assets and tax liabilities are offset where the entity has a legally enforceable right to offset and intends either to settle on a net basis, or to realise the asset and settle the liability simultaneously.

Current and deferred tax is recognised in profit or loss, except to the extent that it relates to items recognised in other comprehensive income or directly in equity. In this case, the tax is also recognised in other comprehensive income or directly in equity, respectively.

2.22 Employee benefits

(a) Short-term obligations

Liabilities for wages and salaries, including non-monetary benefits and accumulating sick leave that are expected to be settled wholly within 12 months after the end of the period in which the employees render the related service are recognised in respect of employees' services up to the end of the reporting period and are measured at the amounts expected to be paid when the liabilities are settled. The liabilities are presented as current employee benefit obligations in the balance sheets.

(b) Post-employment obligations

(i) Pension obligations

The Group has only defined contribution plan in which the Group pays contributions to publicly or privately administered pension insurance plans on a mandatory, contractual or voluntary basis. The Group has no further payment obligations once the contributions have been paid. The contributions are recognised as employee benefit expense when they are due.

(ii) Medical and other benefits

The Group makes monthly contributions for medical and other benefits to the local authorities in accordance with relevant local regulations for the employees. The Group's liability in respect of employee medical benefits is limited to the contributions payable in each period.

(iii) Housing benefits

The employees of the Group are entitled to participate in various government-sponsored housing funds. The Group contributes on a monthly basis to these funds based on certain percentages of the salaries of the employees. The Group's liability in respect of these funds is limited to the contributions payable in each period.

(c) Termination benefits

Termination benefits are payable when employment is terminated by the Group before the normal retirement date, or when an employee accepts voluntary redundancy in exchange for these benefits. The Group recognises termination benefits when the Group can no longer withdraw the offer of those benefits. In the case of an offer made to encourage voluntary redundancy, the termination benefits are measured based on the number of employees expected to accept the offer. Benefits falling due more than 12 months after the end of the reporting period are discounted to present value.

2.23 Share-based payments

(a) Equity-settled share-based payment transaction

The Group operates share incentive plan, under which it receives services from employees as consideration for equity instruments (restricted share units ("RSUs") and options) of the Company. The fair value of the services received in exchange for the grant of the equity instruments (RSUs and options) is recognized as an expense on the consolidated income statement with a corresponding increase in equity.

In terms of RSUs and options awarded to employees, the total amount to be expensed is determined by reference to the fair value of equity instruments (RSUs and options) granted:

- including any market performance conditions;
- excluding the impact of any service and non-market performance vesting conditions; and
- including the impact of any non-vesting conditions.

Service and non-marketing performance conditions are included in calculation of the number of options that are expected to vest. The total amount expensed is recognized over the vesting period, which is the period over which all of the specified vesting conditions are to be satisfied.

At the end of each Track Record Period, the Group revises its estimates of the number of options that are expected to vest based on the non-marketing performance and service conditions. It recognizes the impact of the revision to original estimates, if any, in the consolidated statements of comprehensive income, with a corresponding adjustment to equity.

In some circumstances, employees may provide services in advance of the grant date and therefore the grant date fair value is estimated for the purposes of recognizing the expense during the period between service commencement period and grant date.

When the options are exercised, the Company issues new ordinary shares. The proceeds received net of any directly attributable transaction costs are credited to share capital and share premium. Where there is any modification of terms and conditions which increases the fair value of the equity instruments granted, the Group includes the incremental fair value granted in the measurement of the amount recognised for the services received over the remainder of the vesting period. The incremental fair value is the difference between the fair value of the modified equity instrument and that of the original equity instrument, both estimated as at the date of the modification. An expense based on the incremental fair value is recognised over the period from the modification date to the date when the modified equity instruments vest in addition to any amount in respect of the original instrument, which should continue to be recognised over the remainder of the original vesting period.

(b) Cash-settled RSUs

Under the RSUs scheme of the Company, the Group commits to refund all of the cash received from the employees who were granted the RSUs but would be resigned within three years after the grant day. The Group recorded the full amount of cash received ("Subscription price") as liabilities at the grant day.

For the employees who were granted the RSUs but would be resigned in between the three years after the granted day and the date of initial public offering, the Group commits to refund twice of the cash received from these employees. The difference between the grant date present value of the repurchase price at USD2.94 and the Subscription price at USD1.47 paid by Grantees A and Grantees B is treated as cash-settled share-based payment, and is recognized over the three-year service period after the grant date.

2.24 Provisions

Provisions for legal claims, service warranties and make good obligations are recognised when the Group has a present legal or constructive obligation as a result of past events, it is probable that an outflow of resources will be required to settle the obligation and the amount can be reliably estimated. Provisions are not recognised for future operating losses.

Where there are a number of similar obligations, the likelihood that an outflow will be required in settlement is determined by considering the class of obligations as a whole. A provision is recognised even if the likelihood of an outflow with respect to any one item included in the same class of obligations may be small.

Provisions are measured at the present value of management's best estimate of the expenditure required to settle the present obligation at the end of the reporting period. The discount rate used to determine the present value is a pre-tax rate that reflects current market assessments of the time value of money and the risks specific to the liability. The increase in the provision due to the passage of time is recognised as interest expense.

2.25 Revenue recognition

Revenues are recognised when, or as, the control of the goods or services is transferred to the customer. Depending on the terms of the contract and the laws applicable, control of the goods and services may be transferred over time or at a point in time. Control of the goods and services is transferred over time if the Group's performance:

- provides all the benefits received and consumed simultaneously by the customer; or
- creates and enhances an asset that the customer controls as the Group performs; or
- does not create an asset with an alternative use to the Group and the Group has an enforceable right to payment for performance completed to date.

If control of the goods and services transfers over time, revenue is recognised over the period of the contract by reference to the progress towards complete satisfaction of that performance obligation. Otherwise, revenue is recognised at a point in time when the customer obtains control of the goods and services.

The progress towards complete satisfaction of performance obligation, depending on the nature of the good and service to be transferred, is measured based on one of the following methods that best depicts the Group's performance in satisfying the performance obligation:

- direct measurements of the value of individual services transferred by the Group to the customer; or
- the Group's efforts or inputs to the satisfaction of the performance obligation.

If contracts involve the sale of multiple goods, goods followed by related services, or multiple services, the transaction price will be allocated to each performance obligation based on their relative stand-alone selling prices. If the stand-alone selling prices are not directly observable, they are estimated based on expected cost plus a margin, depending on the availability of observable information.

When either party to a contract has performed, the Group presents the contract in the balance sheets as a contract asset or a contract liability, depending on the relationship between the entity's performance and the customer's payment.

If a customer pays consideration or the Group has a right to an amount of consideration that is unconditional, before the Group transfers a good or service to the customer, the Group presents the contract as a contract liability when the payment is made or the receivable is recorded (whichever is earlier). A contract liability is the Group's obligation to transfer goods or services to a customer for which the Group has received consideration (or an amount of consideration is due) from the customer.

A receivable is recorded when the Group has an unconditional right to consideration. A right to consideration is unconditional if only the passage of time is required before payment of that consideration is due.

Contract costs are the incremental costs of obtaining a contract with a customer. Incremental costs of obtaining a contract are those costs the Group would not have incurred if the contract had not been obtained. The Group capitalizes as an asset incremental costs of obtaining a contract with a customer if the Group expects to recover them, other costs of obtaining a contract are expensed when incurred. Amortization of capitalized contract costs is charged to profit or loss when the revenue to which the asset relates is recognized.

The revenue is measured at the transaction price agreed under the contract. Amount disclosed as revenue are net of return, trade allowances and amounts collected on behalf of third parties.

The following is a description of the accounting policy for the principal revenue streams of the Group.

(a) Cloud hospital platform service

Cloud hospital platform services consist primarily of project-based platform service for the customer including local governments, medical institutions, insurers and enterprises.

The project-based platform services are provided through integrating the hardware, software and other services, all of which are highly interdependent and interrelated with each other and represent multiple inputs to a combined output, the combined output under such circumstances is accounted for as a performance obligation in a contract with the customer. Since none of the following criteria under HKFRS 15 paragraph 35 was satisfied, the revenue of project-based platform services recognized at a point in time when the combined output is inspected and accepted by the customer:

- the customer does not simultaneously receive and consume benefits because another entity would need to substantially re-perform the Group's performance completed to date;
- (ii) the Group's performance does not under the customer's control as it is created; and
- (iii) although the Group's performance creates an asset without alternative use, the Group does not have an enforceable right to payment for performance completed to date in accordance with the contracts signed.

In addition, the Group also provide operation and maintenance service to the customer, revenue is recognized over time on straight line basis since the customer simultaneously receives and consumes the benefits provided by the Group's performance as the Group performs is meet.

The Group recognized an asset in relation to costs to fulfil the cloud hospital platform services contract. The asset is recognized into cost of sales with the related revenue of service and recognized at the point of completion.

The Group recorded the non-refundable prepayment from customers as contract liabilities.

(b) Internet medical services

The Group provides medical services mainly consisting of online hospital services and remote medical services during the Track Recording Period through the Group's cloud-based information infrastructures to the customer including medical institutions, individual customers and enterprises. The revenue from medical services is recognized at the point when the services have been fulfilled.

(c) Health management services

The Group provides health management services primarily consisting of the comprehensive health management services (mainly covering health check-ups) either to individual customers or enterprises customers. Health management services revenue is recognized at the point when related service has been fulfilled. The Group recorded the prepayment from customers as contract liabilities, while recorded the outstanding considerations as trade receivables.

(d) Smart healthcare products

The Group provides a variety of smart healthcare products during the Track Record Period to medical institutions, enterprises and individual customers. The Group is primarily responsible for providing the smart healthcare products to the customers being a principal, and the revenue is recognized at a point when the smart healthcare products are installed and accepted by the customer. The Group records the prepayment from customers as contract liabilities, while records the outstanding considerations as trade receivables or contract assets. For certain contracts of which the Group transfers control of smart healthcare products to the customers in advance of receiving consideration, the Group records contract assets when the outstanding consideration is subject to certain conditions other than the passage of time. Contract assets become trade receivables when the Group's right to consideration is unconditional if only the passage of time is required before payment of the consideration is due.

For some of the smart healthcare products sales, the Group performs as an agent and has no control to the products before it is transferred to the customers, and the related revenue is presented in the net amount.

2.26 Earnings/(loss) per share

(a) Basic earnings/(loss) per share

Basic earnings/(loss) per share is calculated by dividing:

- the profit/(loss) attributable to owners of the company, excluding any costs of servicing equity other than ordinary shares,
- by the weighted average number of ordinary shares outstanding during the financial year, adjusted for bonus elements in ordinary shares issued during the year and excluding treasury shares.

(b) Diluted earnings/(loss) per share

Diluted earnings/(loss) per share adjusts the figures used in the determination of basic earnings/(loss) per share to take into account:

- the after-income tax effect of interest and other financing costs associated with dilutive potential ordinary shares, and
- the weighted average number of additional ordinary shares that would have been outstanding assuming the conversion of all dilutive potential ordinary shares.

2.27 Leases

The Group leases buildings as lessee. Rental contracts are typically made for fixed periods of 2 to 10 years.

Leases are recognised as a right-of-use asset and a corresponding liability at the date at which the leased asset is available for use by the Group.

Contracts may contain both lease and non-lease components. The Group allocates the consideration in the contract to the lease and non-lease components based on their relative stand-alone prices.

Lease terms are negotiated on an individual basis and contain a wide range of different terms and conditions. The lease agreements do not impose any covenants other than the security interests in the leased assets that are held by the lessor. Leased assets may not be used as security for borrowing purposes.

Assets and liabilities arising from a lease are initially measured on a present value basis. Lease liabilities include the net present value of the following lease payments:

- fixed payments (including in-substance fixed payments), less any lease incentives receivable
- variable lease payment that are based on an index or a rate, initially measured using the index or rate as at the commencement date

- amounts expected to be payable by the group under residual value guarantees
- the exercise price of a purchase option if the group is reasonably certain to exercise that option, and
- payments of penalties for terminating the lease, if the lease term reflects the group exercising that option.

Lease payments to be made under reasonably certain extension options are also included in the measurement of the liability.

The lease payments are discounted using the interest rate implicit in the lease. If that rate cannot be readily determined, which is generally the case for leases in the group, the lessee's incremental borrowing rate is used, being the rate that the individual lessee would have to pay to borrow the funds necessary to obtain an asset of similar value to the right-of-use asset in a similar economic environment with similar terms, security and conditions.

To determine the incremental borrowing rate, the Group:

- where possible, uses recent third-party financing received by the individual lessee as a starting point, adjusted to reflect changes in financing conditions since third party financing was received
- uses a build-up approach that starts with a risk-free interest rate adjusted for credit risk for leases held by the Group, which does not have recent third-party financing, and
- makes adjustments specific to the lease, e.g. term, country, currency and security.

If a readily observable amortising loan rate is available to the individual lessee (through recent financing or market data) which has a similar payment profile to the lease, then the group entities use that rate as a starting point to determine the incremental borrowing rate.

The Group is exposed to potential future increases in variable lease payments based on an index or rate, which are not included in the lease liability until they take effect. When adjustments to lease payments based on an index or rate take effect, the lease liability is reassessed and adjusted against the right-of-use asset.

Lease payments are allocated between principal and finance cost. The finance cost is charged to profit or loss over the lease period so as to produce a constant periodic rate of interest on the remaining balance of the liability for each period.

Right-of-use assets are measured at cost comprising the following:

- the amount of the initial measurement of lease liability
- any lease payments made at or before the commencement date less any lease incentives received
- any initial direct costs, and
- restoration costs.

Right-of-use assets are generally depreciated over the shorter of the asset's useful life and the lease term on a straight-line basis. If the Group is reasonably certain to exercise a purchase option, the right-of-use asset is depreciated over the underlying asset's useful life.

Payments associated with short-term leases of equipment and vehicles and all leases of low-value assets are recognised on a straight-line basis as an expense in profit or loss. Short-term leases are leases with a lease term of 12 months or less without a purchase option. Low-value assets comprise IT equipment and small items of office furniture.

Initial direct costs incurred in obtaining a lease are added to the carrying amount of the underlying asset and recognised as expense over the lease term on the same basis as lease income. The right-of-use assets and the lease liabilities are present separately on the consolidated statement of financial position.

2.28 Dividend distribution

Dividend distribution to the shareholders is recognized as a liability in the consolidated financial statements in the year in which the dividends are approved by the entities' shareholders or directors, where appropriate.

2.29 Government grants

Grants from the government are recognised at their fair value where there is a reasonable assurance that the grant will be received, and the Group will comply with all attached conditions.

Government grants relating to costs are deferred and recognised in the profit or loss over the period necessary to match them with the costs that they are intended to compensate.

Government grants relating to the purchase of property, plant and equipment are included in non-current liabilities as deferred income and are credited to profit or loss on a straight-line basis over the expected lives of the related assets. Note 6 provides further information on how the Group accounts for government grants.

2.30 Interest income

Interest income from financial assets at FVPL is included in the net fair value gains/(losses) on these assets, see Note 24 below.

Interest income on financial assets at amortised cost and financial assets at FVOCI calculated using the effective interest method is recognised in profit or loss as part of other income.

Interest income is presented as finance income where it is earned from financial assets that are held for cash management purposes, see Note 10 below. Any other interest income is included in other income.

Interest income is calculated by applying the effective interest rate to the gross carrying amount of a financial asset except for financial assets that subsequently become credit-impaired. For credit-impaired financial assets the effective interest rate is applied to the net carrying amount of the financial asset (after deduction of the loss allowance).

3 FINANCIAL RISK MANAGEMENT

3.1 Financial risk factors

The Group's activities expose it to a variety of financial risks: market risk (including currency risk, cash flow and fair value interest rate risk), credit risk and liquidity risk. The Group's overall risk management programme focuses on the unpredictability of financial markets and seeks to minimise potential adverse effects on the Group's financial performance. Risk management is carried out by the senior management of the Group and approved by the executive directors.

(a) Market risk

(i) Foreign exchange risk

Foreign exchange risk arises when future commercial transactions or recognized assets and liabilities are denominated in a currency that is not the Group entities' functional currency. The functional currency of the Company and the subsidiaries operate in the PRC are USD and RMB, respectively. The Group manages its foreign exchange risk by performing regular reviews of the Group's net foreign exchange exposures and tries to minimize these exposures through natural hedges, wherever possible, and may enter into forward foreign exchange contracts, when necessary.

The Group's exposure to foreign currency risk for the years ended 31 December 2020, 2021, 2022 and the three months ended 31 March 2023, expressed in RMB, was as follows:

	As	As at 31 March		
	2020	2021	2022	2023
	RMB'000	RMB'000	RMB'000	RMB'000
USD – Cash and bank				
 balances Trade receivables 	151,665 4,083	10,112	1,290	1,259

For the years ended 31 December 2020, 2021, 2022 and the three months ended 31 March 2023, the relationship between loss before income tax and USD to RMB exchange rate is as follows:

	А	s at 31 Decembe	r	As at 31 March
	2020	2021	2022	2023
	RMB'000	RMB'000	RMB'000	RMB'000
USD to RMB exchange rate				
strengthened/weakened	7,787	506	65	9
by 5%	Lower/higher	Lower/higher	Lower/higher	Lower/higher

Other than aforementioned, management considers that the business is not exposed to any other significant foreign exchange risk relating to loss before income tax for the years ended 31 December 2020, 2021, 2022 and the three months ended 31 March 2023.

(ii) Cash flow and fair value interest rate risk

The Group's income and operating cash flows are substantially independent of changes in market interest rates and the Group has no significant interest-bearing assets except for those investments in wealth management products.

The exposure of the Group's borrowings to interest rate changes for the years ended 31 December 2020, 2021, 2022 and the three months ended 31 March 2023 are as follows:

			As at 31 D	ecembei	ſ		As at 31	March
	2020	0	2021		2022		2023	
	RMB'000	%	RMB'000	%	RMB'000	%	RMB'000	%
Variable rate borrowings Less than 1								
year	71,118	23%	460	0%	280	0%	280	0%
1-5 years	239,870	77%	389,590	100%	509,420	100%	509,360	100%
	310,988	100%	390,050	100%	509,700	100%	509,640	100%

(b) Credit risk

(i) Risk management

The Group is exposed to credit risk primarily in relation to its cash and cash equivalents placed with banks and financial institutions, as well as contract assets, trade receivables, other receivables and other current assets. The carrying amount of each class of the above financial assets represents the Group's maximum exposure to credit risk in relation to the corresponding class of financial assets.

To manage this risk, deposits are mainly placed with state-owned or reputable financial institutions in the PRC and reputable international financial institutions outside of the PRC. There has been no recent history of default in relation to these financial institutions.

(ii) Impairment of financial assets

The Group has the following types of financial assets subject to expected credit loss model:

- contract assets
- trade receivables
- other receivables
- long-term trade receivables

While cash and cash equivalents and restricted deposits are also subject to the impairment requirements of HKFRS 9, the expected impairment loss was immaterial.

The Group applies the HKFRS 9 simplified approach to measuring expected credit losses which uses a lifetime expected loss allowance for all trade receivables, contract assets and long-term trade receivables.

To measure the expected credit losses, trade receivables and contract assets have been grouped based on shared credit risk characteristics and the days past due. The contract assets relate to unbilled work in progress and have substantially the same risk characteristics as the trade receivables for the same types of contracts. The Group has therefore concluded that the expected loss rates for trade receivables are a reasonable approximation of the loss rates for the contract assets.

(iii) Net impairment losses on financial assets recognised in profit or loss

During the year/period, the following losses were recognised in profit or loss in relation to impaired financial assets:

	Year ended 31 December				
_	2020	2021	2022		
_	RMB'000	RMB'000	RMB'000		
Impairment losses					
Impairment losses on trade					
receivables (Note 22)	(15,561)	(22,114)	(28,072)		
Impairment losses on contract assets					
(Note 5)	(640)	(40)	(1,556)		
Impairment (losses)/reversal on					
long-term trade receivables					
(Note 19)	-	(5,318)	3,264		
Impairment (losses)/reversal on					
other receivables (Note 21)	(7,484)	3,843	(10,288)		
Net impairment losses on					
financial assets	(23,685)	(23,629)	(36,652)		

ACCOUNTANT'S REPORT

	Three months ended 31 March		
	2022	2023	
	RMB'000 (Unaudited)	RMB'000	
Impairment losses			
Reversal on trade receivables (Note 22)	821	1,242	
Impairment (losses)/reversal on contract assets			
(Note 5)	(585)	356	
Impairment losses on long-term trade receivables			
(Note 19)	(1,438)	(1,756)	
Impairment losses on other receivables (Note 21)	(273)	(39)	
Net impairment losses on financial assets	(1,475)	(197)	

(c) Liquidity risk

The Group aims to maintain sufficient cash to meet operating capital requirements.

The table below analyses the Group's non-derivative financial liabilities into relevant maturity grouping based on the remaining period at the end of each reporting period to the contractual maturity date. The amounts disclosed in the table are the contractual undiscounted cash flows.

	Less than 1 year	Between 1 and 2 years	Between 2 and 5 years	Over 5 years	Total
	RMB'000	RMB'000	RMB'000	RMB'000	RMB'000
As at 31 December 2020					
Borrowings	85,564	98,035	151,440	_	335,039
Trade payables	117,274	_	_	_	117,274
Other payables (excluding tax payables and salary and welfare payables)	120,038	300			120,338
Financial liability for redeemable rights	120,038	500	_	_	120,558
(Note 30)	_	_	352,656	_	352,656
Lease liabilities	40,204	35,855	58,304	35,241	169,604
Total	363,080	134,190	562,400	35,241	1,094,911

ACCOUNTANT'S REPORT

	Less than 1 year	Between 1 and 2 years	Between 2 and 5 years	Over 5 years	Total
	RMB'000	RMB'000	RMB'000	RMB'000	RMB'000
As at 31 December 2021					
Borrowings Trade payables Other payables (excluding	20,322 199,996	164,064 _	249,359	-	433,745 199,996
tax payables and salary and welfare payables) Financial liability for redeemable rights	129,526	-	-	-	129,526
(Note 30)	-	15 504	344,592	-	344,592
Lease liabilities	37,153	15,524	18,049	2,904	73,630
Total	386,997	179,588	612,000	2,904	1,181,489
As at 31 December 2022					
Borrowings	25,695	262,528	276,281	_	564,504
Trade payables	234,110	-	-	-	234,110
Long-term trade payables Other payables (excluding tax payables and salary	-	1,900	_	_	1,900
and welfare payables) Financial liability for redeemable rights	118,216	_	_	_	118,216
(Note 30)	_	376,420	_	_	376,420
Lease liabilities	28,930	14,704	22,343	2,445	68,422
Total	406,951	655,552	298,624	2,445	1,363,572
As at 31 March 2023					
Borrowings	25,761	259,436	272,979	_	558,176
Trade payables	193,829	_	-	-	193,829
Other payables (excluding tax payables and salary and welfare payables)	114,860	_	_	_	114,860
Financial liability for redeemable rights	11,000				
(Note 30)	-	374,835	-	-	374,835
Lease liabilities	23,866	13,356	29,705	2,181	69,108
Total	358,316	647,627	302,684	2,181	1,310,808

3.2 Capital management

The Group's objectives on managing capital are to safeguard the Group's ability to continue as a going concern and support the sustainable growth of the Group in order to provide returns for shareholders and benefits for other stakeholders and to maintain an optimal capital structure to enhance equity holders' value in the long term.

The Group monitors capital by regularly reviewing the capital structure. The Group may adjust the amounts of dividends paid to shareholders, provide returns for shareholders, issue new shares or sell assets to reduce debt.

The Group monitors capital on basis of the gearing ratio. This ratio is calculated as net debt divided by deficits on total equity. Net debt calculated as total liabilities which are considered as borrowings less cash and cash equivalents. As of 31 December 2020, 31 December 2021, 31 December 2022 and 31 March 2023, the Group has a net debt position and the gearing ratio is 250%, 150%, 129% and 133%, respectively.

	As	at 31 December		As at 31 March
	2020	2021	2022	2023
	RMB'000	RMB'000	RMB'000	RMB'000
Net debt (Note 38(b))	325,824	400,396	576,804	648,177
Deficits on total equity	(130,406)	(267,636)	(446,168)	(487,573)
Gearing ratio	250%	150%	129%	133%

3.3 Fair value estimation

(i) Fair value hierarchy

This section explains the judgements and estimates made in determining the fair values of the financial instruments that are recognised and measured at fair value in the consolidated financial statements. To provide an indication about the reliability of the inputs used in determining fair value, the Group has classified its financial instruments into the three levels prescribed under the accounting standards. An explanation of each level follows underneath the table.

		As at 31 Decer	nber 2020	
	Level 1	Level 2	Level 3	Total
	RMB'000	RMB'000	RMB'000	RMB'000
Financial assets				
Wealth management products			27,690	27,690
		As at 31 Decer	nber 2021	
	Level 1	Level 2	Level 3	Total
	RMB'000	RMB'000	RMB'000	RMB'000
Financial assets Wealth management products				

		As at 31 Decei	nber 2022	
	Level 1	Level 2	Level 3	Total
	RMB '000	RMB'000	RMB'000	RMB'000
Financial assets				
Wealth management products				_
		As at 31 Ma	rch 2023	
	Level 1	Level 2	Level 3	Total
	RMB '000	RMB'000	RMB'000	RMB'000
Financial assets				
Wealth management products				

- Level 1: The fair value of financial instruments traded in active markets is based on quoted market prices at the end of the reporting period. The quoted market price used for financial assets held by the group is the current bid price. These instruments are included in level 1.
- Level 2: The fair value of financial instruments that are not traded in an active market is determined using valuation techniques which maximise the use of observable market data and rely as little as possible on entity-specific estimates. If all significant inputs required to fair value an instrument are observable, the instrument is included in level 2.
- Level 3: If one or more of the significant inputs is not based on observable market data, the instrument is included in level 3.

(ii) Valuation techniques used to determine fair values

Specific valuation techniques used to value financial instruments include:

- Quoted market prices or dealer quotes for similar instruments;
- Discounted cash flow model and unobservable inputs mainly including assumptions of expected future cash flows and discount rate; and
- A combination of observable and unobservable inputs, including risk-free rate, expected volatility, discount rate for lack of marketability, market multiples, etc.

ACCOUNTANT'S REPORT

(iii) Fair value measurements using significant unobservable inputs (level 3)

The following table presents the changes in level 3 items for the years ended December 31, 2020, 2021, 2022 and the three months ended 31 March 2022 and 2023:

	Financial assets at fair value through profit or loss
	RMB'000
Opening balance as at 1 January 2020	33,380
Acquisitions Redemption	27,900 (33,590)
Closing balance as at 31 December 2020	27,690
Acquisitions Disposals	4,500 (32,190)
Closing balance as at 31 December 2021	
Acquisitions/redemption	
Closing balance as at 31 December 2022	
Acquisitions/redemption	
Closing balance as at 31 March 2023	
Opening balance as at 1 January 2022	-
Acquisitions/redemption	
Closing balance as at 31 March 2022 (Unaudited)	

There were no transfers between level 1, 2 and 3 of fair value hierarchy classifications during the years ended December 31, 2020, 2021 and 2022, and the three months ended 31 March 2022 and 2023.

		Fair Value at	lue at				Range of inputs	inputs		
		December 31		March 31,	Unobservable		December 31		March 31,	Relationship of unobservable innuts to fair
Description	2020	2021	2022	2023	inputs	2020	2021	2022	2023	value
	RMB'000	RMB'000	RMB '000	RMB'000						
Wealth management products	27,690	I	I	I	Expected rate of return	2.00% – 3.70%	I	I	1	The higher the expected rate of return, the higher the fair value
If the fair values of wealth management products r for the year ended December 31, 2020 would have been	wealth mana£ er 31, 2020 [,]	gement product would have be	ts measured en approxim	at fair value 1ately RMB1	neasured at fair value through profit or loss held by the Grou approximately RMB1.38 million higher/lower, respectively.	ır loss held by ıer/lower, resj	v the Group had pectively.	d been 5%	lower/higher	If the fair values of wealth management products measured at fair value through profit or loss held by the Group had been 5% lower/higher, the loss before income tax betore ended December 31, 2020 would have been approximately RMB1.38 million higher/lower, respectively.
The Group's wealth management products can be management products are minimum throughout the Trac December 2022 and 31 March 2023.	management ninimum thro trch 2023.	products can b ughout the Tr _i	e redeemed ack Record]	on demand, a Period. And	and the interest i there is no outst	ncome is sett anding balan	led at least qua ce for the weal	urterly. The lth manager	fair value ch nent product	The Group's wealth management products can be redeemed on demand, and the interest income is settled at least quarterly. The fair value changes of the Group's wealth management products are minimum throughout the Track Record Period. And there is no outstanding balance for the wealth management products by 31 December 2021, 31 December 2022 and 31 March 2023.
(iv) Valuation processes										
The finance departm	ent of the G	roup manages	the valuation	ns of level 3	instruments for	· financial rep	orting purpose	es. The tear	n manages tl	The finance department of the Group manages the valuations of level 3 instruments for financial reporting purposes. The team manages the valuation exercise of the

investments on a case by case basis. At least once a year, the team uses valuation techniques to determine the fair value of the Group's level 3 instruments. External valuers will be involved when necessary.

APPENDIX I

4 CRITICAL ACCOUNTING ESTIMATES AND JUDGEMENTS

Estimates and judgements are continually evaluated and are based on historical experience and other factors, including expectations of future events that are believed to be reasonable under the circumstances.

The Group makes estimates and assumptions concerning the future. The resulting accounting estimates will, by definition, seldom equal the related actual results. The estimates and assumptions that have a significant risk of causing a material adjustment to the carrying amounts of assets and liabilities within the next financial year are addressed below.

(a) Impairment assessment of trade receivables, other receivables, contract assets and long-term trade receivables

The Group has used provision matrix to calculate Expected Credit Loss ("ECL") for the trade receivables, other receivables, contract assets and long-term trade receivables. The provision rates are based on internal credit ratings as groupings of various debtors that have similar loss patterns. The provision matrix is based on the Group's historical default rates, taking into consideration forward-looking information that is reasonable and supportable, available without undue costs or effort. At every reporting date, the historical observed default rates are reassessed and changes in the forward-looking information are considered. In addition, trade receivables, other receivables, contract assets and long-term trade receivables with significant balances and credit impaired are assessed for ECL individually.

The provision of ECL is sensitive to changes in estimates. The information about the ECL and the Group's trade receivables, other receivables, contract assets and long-term trade receivables is disclosed in Note 22, Note 21, Note 5 and Note 19.

(b) Revenue recognition

(i) Identify the performance obligations

The promise is accounted for as a single performance obligation when the customer can benefit from the good or service either on its own or together with other resources that are readily available to the customer; and the promise to transfer the good or service to the customer is separately identifiable from other promises in the contract.

(ii) Principal versus agent considerations

Determining whether the Group is acting as a principal or as an agent in the provision of certain services to its clients requires judgment and consideration of all relevant facts and circumstances. In evaluation of the Group's role as a principal or agent, the Group considers, individually or in combination, whether the Group controls the specified goods or services before they are transferred to the client, is primarily responsible for meeting client specifications, is subject to the risk associated with inventory, and has discretion in establishing prices.

(c) Recognition of share-based compensation expenses

As mentioned in Note 31, equity-settled share-based compensation plans were granted to the employees. The directors have used the Black-Scholes model to determine the total fair value of the share options and used back-solve method to determine the total fair value of the restricted shares granted to employees, which are to be expensed over the vesting period. Significant estimate on assumptions, such as the risk-free interest rate, expected volatility, estimation of vesting period and dividend yield, is required to be made by the directors in applying the methods.

(d) Financial liability for redeemable rights

As mentioned in Note 30, the Company has issued ordinary shares with redeemable rights to certain investor in round C investments, the potential cash payments related to the redeemable rights are accounted for as financial liabilities. The liabilities are initially recognized at present value of the redemption amount, which is determined by the management in accordance with the terms under investment agreement and involved the use of significant accounting estimates and judgments.

5 SEGMENT INFORMATION

(a) Disaggregation of revenue from contracts with customers

Management has determined the operating segments based on the reports reviewed by CODM. The CODM, who is responsible for allocating resources and assessing performance of the operating segment, has been identified as the executive directors of the Group. As a result of this evaluation, the Group determined that it has operating segments as follows:

- Cloud hospital platform services
- Internet medical services
- Health management services
- Smart healthcare products

CODM assesses the performance of the operating segments mainly based on segment revenue and gross profit of each operating segment which is used by management as a basis for the purpose of resource allocation and assessment of segment performance. The selling and marketing expenses, administrative expenses, research and development expenses, other income, other (losses)/gains – net, finance (costs)/income – net, shares of (loss)/profit from investments in associates and income tax expense are not allocated to individual operating segments.

Revenues from external customers reported to CODM are measured as segment revenue, which is derived from the customers in each segment. Cost of revenue primarily comprises cost for purchasing of hardware and software, cost of development services, salary and compensation expenses, and others.

The segment information provided to CODM is measured in a manner consistent with that applied in these financial statements. There was no information on separate segment assets and segment liabilities provided to CODM, as CODM does not use such information to allocate resources to or evaluate the performance of the operating segments.

		Year er	nded 31 Decembe	er 2020	
	Cloud hospital platform services	Internet medical services	Health management services	Smart healthcare products	Total
	RMB '000	RMB '000	RMB'000	RMB'000	RMB'000
Revenue from contracts with customers Cost of sales and services	78,611 (48,645)	55,057 (50,982)	222,465 (150,295)	146,875 (118,978)	503,008 (368,900)
Cost of sales and services	(48,045)	(30,982)	(130,293)	(110,970)	(308,900)
Gross profit	29,966	4,075	72,170	27,897	134,108

The revenue segment information reported to CODM for the Track Record Period is as follows:

		Ital th	lucu 31 Decembe	1 2021	
	Cloud hospital platform services	Internet medical services	Health management services	Smart healthcare products	Total
	RMB'000	RMB'000	RMB'000	RMB'000	RMB'000
Revenue from contracts					
with customers	127,967	93,407	240,918	152,010	614,302
Cost of sales and services	(68,536)	(86,038)	(152,518)	(136,981)	(444,073)
Gross profit	59,431	7,369	88,400	15,029	170,229

Year ended 31 December 2021

		Year en	ded 31 Decembe	r 2022	
	Cloud hospital platform services	Internet medical services	Health management services	Smart healthcare products	Total
	RMB'000	RMB'000	RMB'000	RMB'000	RMB'000
Revenue from contracts with customers	122,369	137,834	209,199	218,013	687,415
Cost of sales and services	(65,830)	(121,021)	(131,606)	(200,508)	(518,965)
Gross profit	56,539	16,813	77,593	17,505	168,450

		Three mor	ths ended 31 Ma	arch 2023	
	Cloud hospital platform services	Internet medical services	Health management services	Smart healthcare products	Total
	RMB'000	RMB'000	RMB'000	RMB'000	RMB'000
Revenue from contracts with customers Cost of sales and services	9,274 (4,815)	33,018 (28,418)	35,411 (22,589)	4,466 (3,814)	82,169 (59,636)
Gross profit	4,459	4,600	12,822	652	22,533

		Three mor	nths ended 31 M	arch 2022	
	Cloud hospital platform services	Internet medical services	Health management services	Smart healthcare products	Total
	RMB'000 (Unaudited)	RMB'000 (Unaudited)	RMB'000 (Unaudited)	RMB'000 (Unaudited)	RMB'000 (Unaudited)
Revenue from contracts with customers Cost of sales and services	13,659 (7,290)	29,353 (25,524)	20,702 (21,202)	42,781 (40,386)	106,495 (94,402)
Gross profit	6,369	3,829	(500)	2,395	12,093

ACCOUNTANT'S REPORT

The Company is domiciled in the Cayman Islands while the Group mainly operates its businesses in the PRC and earns majority of the revenues from external customers located in the PRC.

As at 31 December 2020, 2021, 2022, and three months ended 31 March 2022 and 2023 substantially all of the non-current assets of the Group were located in the PRC.

The Group derives revenue from the transfer of goods and services over time and at a point in time as follows.

	Year e	nded 31 Decem	ıber	Three mont 31 Ma	
	2020	2021	2022	2022	2023
	RMB'000	RMB'000	RMB'000	RMB'000 (Unaudited)	RMB'000
Segment revenue – recognized over time – recognized at a point in	15,748	15,889	19,700	3,140	2,910
time	487,260	598,413	667,715	103,355	79,259
	503,008	614,302	687,415	106,495	82,169

The major customers which contributed more than 5% of the total revenue of the Group for the years ended 31 December 2020, 2021 and 2022 and three months ended 31 March 2022 and 2023 are listed as below:

	Year end	ed 31 Decemb	er	Three months 31 Marc	
	2020	2021	2022	2022	2023
				(Unaudited)	
Percentage of revenue from the major customers to the total revenue of the Group					
Client A (Smart healthcare products)	5.01%	*	*	*	*
Client B (Smart healthcare products)	*	*	11.20%	*	*
Client C (Smart healthcare products)	*	*	*	9.81%	*
Client D (Smart healthcare products)	*	*	*	7.37%	*
Client E (Smart healthcare products)	*	*	*	6.45%	*

* represents that the amount of aggregate revenue from such customer is less than 5% of the total revenue for respective year/period.

(b) Contract related assets and contract liabilities

The Group has recognized the following contract related assets and liabilities:

	As	at 31 December		As at 31 March
	2020	2021	2022	2023
	RMB'000	RMB'000	RMB'000	RMB'000
Contract assets (i)				
Cloud hospital platform services	5,783	1,321	4,694	4,615
Smart healthcare products	2,786	4,280	4,311	2,335
Less: allowance for impairment of				
contract assets	(788)	(828)	(2,384)	(2,028)
	7,781	4,773	6,621	4,922
				As at
		at 31 December		31 March
	2020	2021	2022	2023
	RMB'000	RMB'000	RMB'000	RMB'000
Contract liabilities (ii)				
Cloud hospital platform services Internet medical services	3,436 1,812	4,513 2,113	5,156 2,485	5,215 1,546
Health management services	31,407	38,800	41,448	36,561
Smart healthcare products	4,992	5,303	2,719	4,047
Less: contract liabilities-non- current		(12,233)	(10,951)	(11,364)
	41,647	38,496	40,857	36,005
		(11 D)		As at
		at 31 December		31 March
	2020	2021 	2022 RMB'000	2023
	RMB'000	RMB 000	RMB 000	RMB'000
Assets recognized from costs to fulfil contracts (<i>iii</i>)				
Cloud hospital platform services	1,140	7,526	8,768	10,713

(i) Contract assets are the Company's right to consideration in exchange for goods or services that the Company has transferred to the customer.

⁽ii) Contract liabilities mainly arise from the advanced payments from customers of the i) cloud hospital platform services, ii) internet medical services, iii) health management services, and iv) smart healthcare products upon which the performance obligations have been established while the underlying services are yet to be provided.

⁽iii) The costs relate directly to the contract, generate resources that will be used in satisfying the contract and are expected to be recovered. They were therefore recognized as asset from costs to fulfil contracts. For the years ended 31 December 2020, 2021, 2022 and three months ended 31 March 2022 and 2023, assets recognized as cost are RMB45.55 million, RMB45.75 million, RMB47.9 million, RMB5.1 million and RMB2.4 million, respectively.

ACCOUNTANT'S REPORT

(c) Revenue recognized in relation to contract liabilities

The following table shows how much of the revenue recognized in the current reporting period relates to carried-forward contract liabilities.

	Year e	nded 31 Decem	ber	Three mont 31 Ma	
	2020	2021	2022	2022	2023
	RMB'000	RMB'000	RMB'000	RMB'000 (Unaudited)	RMB'000
Cloud hospital platform					
services	7,327	3,210	4,107	2,278	2,204
Internet medical services	494	1,391	1,641	769	628
Health management					
services	25,419	22,717	15,864	5,194	7,533
Smart healthcare products	3,195	4,319	4,376	3,202	1,700
Total	36,435	31,637	25,988	11,443	12,065

(d) Unsatisfied performance obligations

The following table shows unsatisfied performance obligations as at 31 December 2020, 2021, 2022 and 31 March 2023:

	As	at 31 December		As at 31 March
	2020	2021	2022	2023
	RMB'000	RMB'000	RMB'000	RMB'000
Cloud hospital platform services	100,344	85,131	86,282	89,942
Internet medical services	7,696	847	795	377
Health management services	3,551	_	_	-
Smart healthcare products	254,297	187,715	54,001	52,794
Total	365,888	273,693	141,078	143,113

Management expects that 30%, 30%, 30%, 30% of the transaction price allocated to the unsatisfied contracts as at December 31, 2020, 2021, 2022 and 31 March 2023 will be recognized as revenue within one year. The remaining 70%, 70%, 70%, 70% will be recognized over one to eight years.

(e) Impairment and risk exposure

The Group applies the HKFRS 9 simplified approach to measuring expected credit losses which uses a lifetime expected loss allowance for all contract assets.

On the basis as described in Note 2.11(d), the loss allowance for contract assets as at 31 December 2020, 2021, 2022 and 31 March 2023, are determined as follows.

(*i*) As at 31 December 2020, 2021, 2022 and 31 March 2023, the loss allowance of impaired contract assets is determined as follows:

		As at	31 December		As at 31 March
		2020	2021	2022	2023
		RMB'000	RMB'000	RMB'000	RMB'000
Expected loss rate		9%	15%	26%	29%
Gross carrying amount contract assets	-	8,569	5,601	9,005	6,950
Loss allowance		(788)	(828)	(2,384)	(2,028)
	No more than 1 year	1 year to 2 years	2 years to 3 years	3 years to 4 years	Total
At 31 December 2020					
Expected loss rate Gross carrying amount – contract	8%	31%	-	-	9%
assets	8,284	285	_	-	8,569
Loss allowance	(701)	(87)	-	-	(788)
At 31 December 2021					
Expected loss rate Gross carrying amount – contract	12%	41%	41%	-	15%
assets	5,129	369	103	-	5,601
Loss allowance	(635)	(151)	(42)	-	(828)
At 31 December 2022					
Expected loss rate Gross carrying amount – contract	18%	36%	100%	100%	26%
assets	5,300	3,541	154	10	9,005
Loss allowance	(932)	(1,288)	(154)	(10)	(2,384)
At 31 March 2023					
Expected loss rate Gross carrying amount – contract	16%	52%	100%	100%	29%
assets	4,599	2,230	111	10	6,950
Loss allowance	(737)	(1,170)	(111)	(10)	(2,028)

As disclosed in Note 3.1(b)(ii), to measure the expected credit loss, contract assets have been grouped based on shared credit risk characteristics and the aging.

(*ii*) The movements on the provision for impairment of contract assets are as follows:

	Year e	nded 31 Decen	nber	Three mont 31 Ma	
	2020	2021	2022	2022	2023
		RMB'000		RMB'000 (Unaudited)	RMB'000
At beginning of the year/period (Provision for)/reversal	(148)	(788)	(828)	(828)	(2,384)
of impairment of contract assets	(640)	(40)	(1,556)	(585)	356
At end of the year/period	(788)	(828)	(2,384)	(1,413)	(2,028)

6 OTHER INCOME

	Year e	nded 31 Decen	nber	Three mont 31 Ma	
	2020	2021	2022	2022	2023
	RMB'000	RMB'000	RMB'000	RMB'000 (Unaudited)	RMB'000
Government grants (<i>i</i>) Value added tax ("VAT") refund and	32,251	13,737	17,811	2,191	349
VAT reduction Investment income on wealth management	840	-	775	489	_
products Refund of service fee for	829 306		-	-	-
withholding IIT Additional deduction of	123	73	106	106	82
input VAT	102	207	233	75	24
Other items	120	42	1		
	34,265	14,365	18,926	2,861	455

(i) Government grants

Government grants are mainly for online healthcare service project funds and awards for technological innovation enterprises.

7 OTHER (LOSSES)/GAINS – NET

	Year e	nded 31 Decem	ber	Three mont 31 Ma	
	2020	2021	2022	2022	2023
		RMB'000	RMB'000	RMB'000 (Unaudited)	RMB'000
Net (losses)/gains on disposal of subsidiaries			8,532		
or associates (<i>Note 41</i>) Net (losses)/gains on disposal of long-term	(4,972)	17,194	8,532	-	
assets	(542)	2,864	2,549	_	223
Net foreign exchange					
(losses)/gains	(19,623)	1,709	(13,023)	510	1,957
Other items	1,455	(855)	162	(61)	(435)
	(23,682)	20,912	(1,780)	8,981	1,745

8 EXPENSES BY NATURE

Expenses included in cost of sales and services, selling and marketing expenses, administrative expense and research and development expenses are further analysed as follows:

	Year e	ended 31 Decem	ıber	Three mont 31 Ma	
	2020	2021	2022	2022	2023
	RMB'000	RMB'000	RMB'000	RMB'000 (Unaudited)	RMB'000
Employee benefits					
expenses (Note 9)	210,346	244,476	223,506	62,232	52,505
Cost of sales of hardware,					
software, raw materials					
and others	277,053	353,063	450,100	78,305	44,028
Share-based compensation					
expenses (Note 9)	34,044	153,560	79,176	22,754	2,870
Travelling, entertainment,					
service fee and				<pre></pre>	
general office expenses	27,837	33,039	33,251	6,876	3,393
Depreciation of property,	20.007	15 510	10 100	2.045	2 002
plant and equipment	30,886	17,518	12,138	3,045	2,892
Depreciation of right-of-	25 200	22 470	21.000	5 277	5 ((2)
use assets	25,398 698	23,470 2,340	21,096 1,140	5,377 550	5,663 51
Taxes and surcharges	098	2,340	1,140	550	51
Amortization of intangible assets	598	710	786	194	188
Auditors' remuneration	1,155	1,233	516	194	100
– Audit services	977	1,255	455	_	_
– Non-audit services	178	70	455 61	_	_
Other professional services	170	70	01	-	_
expenses	1,962	3,511	2,352	48	40
Short-term leases expenses	4,479	1,530	5,293	31	1,094
Other property service	-,-//	1,550	5,275	51	1,074
expenses	12,887	11,165	7,845	2,768	1,259
Promotion and advertising	12,007	11,100	7,010	2,700	1,209
expenses	2,859	2,845	8,783	464	120
Listing expenses	_,,	17,630	9,560	5,049	7,748
Others	15,661	13,456	7,844	3,125	1,830
	645,863	879,546	863,386	190,818	123,681
	045,005	019,340	805,580	190,010	123,001

9 EMPLOYEE BENEFITS EXPENSES

	Year e	ended 31 Decem	ber	Three mont 31 Ma	
	2020	2021	2022	2022	2023
	RMB'000	RMB'000	RMB'000	RMB'000 (Unaudited)	RMB'000
Wages, salaries and					
bonuses	179,270	49,839	40,177		
Share-based compensation			- ,		
expenses (Note 31)	34,044	153,560	79,176	22,754	2,870
Social security costs and					
housing benefits	26,746	42,222	43,892	11,236	10,528
Other employee benefits	4,330	4,634	5,702	1,157	1,800
	244,390	398,036	302,682	84,986	55,375

(i) Employees of the Group are members of a state-managed pension scheme operated by the local government. The Group is required to contribute a specified percentage of payroll costs as determined by local government authority to the pension obligations to fund the benefits. The only obligation of the Group with respect to the retirement benefits scheme is to make the specified contribution under the scheme.

(ii) The five individuals whose emoluments were the highest in the Group for the years ended December 31, 2020, 2021, 2022 and for the three months ended March 31, 2022 and 2023 include 1, 1, 1, 1 and 1 director respectively whose emoluments are reflected in the analysis shown in Note 44.

(iii) Employee benefits expenses by function

	Year e	nded 31 Decem	ber	Three mont 31 Ma	
	2020	2021	2022	2022	2023
	RMB'000	RMB'000	RMB'000	RMB'000 (Unaudited)	RMB'000
Cost of sales and					
services	47,133	61,980	43,557	10,505	9,982
Selling and marketing expenses	72,431	107,443	96,599	25,178	18,768
Research and					
development expenses	54,794	73,046	58,990	17,893	12,252
Administrative					
expenses	70,032	155,567	103,536	31,410	14,373
	244,390	398,036	302,682	84,986	55,375

10 FINANCE INCOME AND COSTS

	Year e	nded 31 Decem	ber	Three montl 31 Ma	
	2020	2021	2022	2022	2023
	RMB'000	RMB'000	RMB'000	RMB'000 (Unaudited)	RMB'000
Finance income					
- Interest income	1,051	1,209	4,811	1,009	1,405
Finance costs					
- Interest costs on bank					
borrowings	(17,431)	(16,393)	(23,417)	(4,988)	(6,324)
- Interest costs on lease					
liabilities	(8,723)	(4,357)	(2,301)	(695)	(703)
 Interest expenses for payables to eligible 					
employees	(2,218)	-	-	-	-
 Interest expenses for financial liability for 					
redeemable rights	(15,834)	(15,562)	(17,162)	(4,011)	(274)
	(44,206)	(36,312)	(42,880)	(9,694)	(7,301)
Finance costs – net	(43,155)	(35,103)	(38,069)	(8,685)	(5,896)

Place of incorporation and type of logal entity	Place of incorporation and type of legal entity	Date of incorporation	Principal activities and place of operation	Paid in capital	Attri	butable equi	ty interest of	Attributable equity interest of the Group as at	t	Note
					31	31 December		31 March	data of	
					2020	2021	2022	2023	report	
				RMB	%	%	%	%	%	
Directly held – Neusoft Xikang International Co., Ltd	Hong Kong Limited liability company	19/05/2011	Investment holding Hong Kong	1,791,251,000	100	100	100	100	100	(b)(i)
Indirectly held - Aerotel Medical Systems (1998) Limited	ISRAEL T invited T ideality, Comments	02/03/1998	Medical device sales	45,101,565	68.55	68.55	I	I	I	(ii)(d)
Neusoft Xikang Healthcare Technology Co., Ltd.	PRC PRC Limited Liability Company	12/08/2011	Computer technology R&D	1,746,794,900	100	100	100	100	100	(b)(i)
Liaoning Neusoft Xikang Healthcare	PRC	13/10/2011	Healthcare	50,000,000	100	100	100	100	100	(b)(i)
Management Co., Lud Dalian Xikang Health Management Consulting Co., Ltd. (Dalian Neusoft Xikang Yida Healthcare Management Co.,	Limited Liability Company PRC Limited Liability Company	08/11/2012	гкс Healthcare PRC	50,000,000	100	I	I	I	I	(v)(iv)
Dalian Neusoft Xikang Comprehensive Clinic	PRC	27/02/2019	Healthcare	7,600,000	100	I	I	I	I	(v)(d)
Co., Lto. Dandong Jinhai Xikang Clinic Co., Ltd.	Limited Liability Company PRC	28/08/2015	FRC Healthcare	20,000,000	09	09	09	60	60	(i)(i)
Shenyang Neusoft Xikang Medical System	Limited Liability Company PRC I imited I jobility Company	24/11/2011	Medical device sales	150,000,000	100	100	100	100	100	(i)(i)
eon, p.a. Heilongjiang Neusoft XiKang Technology Co., Ltd.	PRC PRC Limited Liability Company	22/10/2014	Technology service PRC	5,000,000	100	100	100	100	I	(b)(i)

SUBSIDIARIES

11

Name of entity	Place of incorporation and type of legal entity	Date of incorporation	Principal activities and place of operation	Paid in capital	Attri	outable equity	y interest of t	Attributable equity interest of the Group as at	t	Note
					31	31 December		31 March	date of	
					2020	2021	2022	2023	report	
				RMB	%	%	%	%	%	
Harbin XiKang Antarctic Comprehensive	PRC I imited I isbility Company	04/11/2016	Healthcare	3,800,000	100	I	I	I	I	(b)(iv)
Shenyang Neusoft Xikang Medical Enterprise Management Co. 1 td	PRC I imited Liability Company	24/01/2018	Technology service	30,000,000	100	100	100	100	100	(b)(i)
Manageurent Co., Lue. Ningbo (Neusoft XiKang) Smart Healthcare Research Institute Co. 1 td	Limited Liability Company Limited Liability Company	25/07/2014	Technology service PRC	1,000,000	100	100	100	100	100	(b)(i)
Ningbo Cloud Hospital	PRC I imited I isbility Commany	26/06/2015	Healthcare	35,000,000	100	100	100	100	100	(i)(d)
Co., Lud. Shanghai Xikang Healthcare Management Co. 1 rd	PRC PRC I imited I isbility Company	11/01/2013	Healthcare	35,000,000	100	100	100	100	100	(b)(i)
Shanghai Xikang Clinic Co., Ltd.	PRC PRC Limited Liability Company	24/09/2015	Healthcare	10,000,000	100	100	100	100	100	(b)(i)
Shanxi XiKang Healthcare Management Co., Ltd	PRC Limited Liability Company	04/05/2014	Healthcare	5,000,000	100	100	100	100	100	(b)(i)
Chengdu Neusoft XiKang Health Management Service Co., Ltd.	PRC Limited Liability Company	14/05/2014	Healthcare	5,000,000	100	100	100	100	100	(b)(i)
Shenyang Xikang Cloud Hospital Co., Ltd.	PRC Limited Liability Company	21/09/2015	Healthcare PRC	5,000,000	100	100	100	100	100	(b)(i)
Beijing Neusoft Xikang Health Management Co Ltd.	PRC Limited Liability Company	14/06/2018	Healthcare	I	100	I	I	I	I	(vi)(d)
Neusoft XiKang (Ningbo) Smart Wearable Equipment Co., Ltd.	PRC Limited Liability Company	21/10/2015	Medical device sales PRC	I	100	100	100	100	100	(b)(i)
Hunan Xikang Health Management Co., Ltd.	PRC Limited Liability Company	28/04/2012	Healthcare PRC	10,100,000	100	100	100	100	100	(i)(d)
Hubei Xikang Health Management Co., Ltd.	PRC Limited Liability Company	30/05/2012	Healthcare PRC	1,000,000	100	100	100	100	100	(iii)(q)
Wuhan Jinghan XiKang Comprehensive Clinic Co., Ltd.	PRC Limited Liability Company	03/11/2014	Healthcare PRC	5,000,000	100	100	100	100	100	(b)(iii)

Name of entity	Place of incorporation and type of legal entity	Date of incorporation	Principal activities and place of operation	Paid in capital	Attril	outable equity	Attributable equity interest of the Group as at	e Group as a		Note
					31	31 December		31 March	date of	
					2020	2021	2022	2023	report	
				RMB	%	%	%	%	%	
Anhui Xikang Health Management Co., Ltd.	PRC I imited I ishility Commany	09/05/2012	Healthcare	1,000,000	100	100	100	100	100	(i)(q)
Hefei Shushan XiKang Health Examination	PRC	24/11/2014	Healthcare	30,000,000	100	100	100	100	100	(i)(d)
Ourpatient Department Co., Ltd. Hefei Baohe Xikang Comprehensive Clinic	Limited Liability Company PRC I imited I ishility Company	27/12/2018	FRC Healthcare	13,500,000	100	I	I	I	Ι	(b)(iv)
Hainan XiKang Health Management Co., Ltd.	PRC PRC Limited Liability Company	13/07/2012	Healthcare	5,000,000	100	100	I	I	I	(iii)(q)
Guangzhou Xikang Health Technology Co., Ltd.	PRC Limited Liability Company	20/09/2012	Healthcare	1,000,000	100	I	I	I	I	(b)(iv)
Guangzhou Haizhu XiKang Clinic Co., Ltd.	PRC Limited Liability Company	05/08/2014	Healthcare PRC	11,000,000	100	I	I	I	I	(b)(iv)
Fujian XiKang Health Management Co., Ltd.	PRC Limited Liability Company	18/04/2014	Healthcare PRC	5,000,000	100	100	100	100	100	(p)(i)
Fuzhou Cangshan Xikang Comprehensive Clinic Co., Ltd.	PRC Limited Liability Company	18/11/2014	Healthcare PRC	35,000,000	100	100	100	100	100	(i)(d)
Chongqing Jinxi Health Management Co., Utd	PRC Limited Liability Comnany	04/07/2016	Healthcare PRC	20,000,000	51	51	51	51	51	(iii)(q)
Chongqing Jinxi Traditional Chinese and Western Medicine Clinic Co., Ltd.	PRC Limited Liability Company	07/12/2017	Healthcare	15,000,000	51	51	51	51	51	(iii)(q)
Taiyuan XiKang Cloud Hospital Management Co., Ltd.	PRC Limited Liability Company	05/12/2016	Healthcare PRC	1,000,000	90	100	100	100	100	(p)(i)
Qigihar XiKang Cloud hospital management services Co., Ltd.	PRC Limited Liability Company	19/04/2017	Healthcare PRC	I	72	I	I	I	I	
Handan Xikang Cloud Hospital Management Co., Ltd	PRC Limited Liability Company	19/03/2018	Healthcare PRC	21,040,816	I	I	I	I	I	
Handan Xikang Hospital Co., Ltd	PRC Limited Liability Company	10/08/2018	Healthcare PRC	12,600,000	I	I	I	I	I	

Name of entity	Place of incorporation and type of legal entity	Date of incorporation	Principal activities and place of operation	Paid in capital	Attril	outable equity	interest of	Attributable equity interest of the Group as at		Note
					31	31 December		31 March	date of	
					2020	2021	2022	2023	report	
				RMB	%	%	%	%	%	
Chongqing Xikang Health Technology Co., 1 td	PRC I imited I ishility Commeny	24/12/2019	Technology service	I	100	I	I	I	I	
Neusoft Management Consulting (Shanghai)	PRC T imited Liability Company	07/01/2015	Technology service	94,547,238	100	49	49	49	49	(iii)
Shanghai Lingang Xikang Cloud Hospital	PRC T ::	30/09/2020	Healthcare	4,500,000	100	I	I	I	I	(b)(iii)
Co., Lud. Fuzhou Xikang Healthcare Examination Center Co., Ltd	Limited Liability Company PRC Limited Liability Company	15/12/2020	FRC Healthcare PRC	50,000,000	100	I	I	I	I	(2)
Indirectly controlled by the Company pursuant to the Contractual Agreements Xikang Information 1 imited Liability Comments	nt to the Contractual Agreements PRC Timitad Tishility Commany	- 27/03/2015	Technology service	10,000,000	100	100	100	100	100	(i)(q)
Xikang Medical	PRC Limited Liability Company	26/12/2017	Investment holding PRC	100,000	100	100	100	100	100	(b)(i)
Indirectly controlled by the Company pursuant to the employee incentive plan (Note 31) – KangRich Investments Limited BVI 08/07/201:	nt to the employee incentive plan BVI	(Note 31) – 08/07/2015	Employee stock ownership plans special purpose vehicle ("ESOP	I	I	I	I	I	I	<i>(a)</i>
Heli Investments Co., Ltd. Shanghai Kangji Investments Center	BVI PRC	11/08/2015 18/11/2015	SPV) ESOP SPV ESOP SPV	1 1	1 1	1 1	1 1	1 1	1 1	(a) (a)
(Limited Partnership) Beijing Kangji Management Consulting	Limited Partnership PRC	25/02/2021	ESOP SPV	I	I	I	I	I	I	<i>(a)</i>
Partnership (Limited Partnership) Tianjin Kangqian Enterprise Management	Limited Partnership PRC	07/04/2016	ESOP SPV	I	I	I	I	I	I	<i>(a)</i>
Center (Limited Partnership) Tianjin Kangcheng Enterprise Management Center (Limited Partnership)	Limited Partnership PRC Limited Partnership	07/04/2016	ESOP SPV	I	I	I	I	I	I	<i>(a)</i>

ACCOUNTANT'S REPORT

Name	Name of entity	Place of incorporation and type of legal entity	Date of incorporation	Principal activities and place of operation	Paid in capital	Attribu	ıtable equity	interest of 1	Attributable equity interest of the Group as at		Note
						31 I	31 December		31 March	date of	
						2020	2021	2022	2023	report	
					RMB	%	%	%	%	%	
Tianji	Tianjin Kangjin Enterprise Management	PRC	01/04/2016	ESOP SPV	I	I	I	I	I	I	(a)
Tianji	Center (Lumted Partnership) Tianjin Kangxiu Enterprise Management	Limited Partnership PRC	07/04/2016	ESOP SPV	I	I	I	I	I	I	(a)
Tianji	Center (Limited Parmersnip) Tianjin Kangfa Enterprise Management Center	PRC	07/04/2016	ESOP SPV	I	I	I	I	I	I	(a)
XiRic	(Lumited Fattuersnip) XiRich Investments Limited	Limited Fattnersnip BVI	24/03/2021	ESOP SPV	I	I	Ι	I	I	I	<i>(a)</i>
(a)	No audited financial statements were issued for these companies as they are not required to issue audited financial statements under the statutory requirements of their respective places of incorporation.	were issued for these comp	anies as they a	e not required to issue	audited financial	statements u	nder the st	atutory rec	quirements o	f their res	pective
(q)	The statutory auditors of these companies for the Track		tecord Period v	Record Period were as follows:							
	(i) The statutory financial st	The statutory financial statements were audited by	Pricewaterhous	PricewaterhouseCoopers Zhong Tian LLP for the years ended December 31, 2020, 2021 and 2022.	LLP for the year	s ended Deco	ember 31,	2020, 202	21 and 2022.		
	(ii) The financial statement v	The financial statement was audited by RSM Shiff	Hazenfatz&Co	Hazenfatz&Co. C.P.A. for the years ended December 31, 2020 and 2021.	ended December	31, 2020 and	1 2021.				
	(iii) The statutory financial st	The statutory financial statements were audited by	Pricewaterhous	PricewaterhouseCoopers Zhong Tian LLP for the years ended December 31, 2020 and 2021.	LLP for the year	s ended Deco	ember 31,	2020 and	2021.		
	(iv) The statutory financial st	The statutory financial statements were audited by	Pricewaterhous	PricewaterhouseCoopers Zhong Tian LLP for the year ended December 31, 2020.	LLP for the year	ended Dece	mber 31, 2	2020.			
(c)	No audited financial statements were issued for these companies as they are not operated	were issued for these com-	npanies as they	are not operated.							
(p)	The English names of certain subsidiaries referred herein represent the management's best effort at translating the Chinese names of these companies as no English names have been registered.	bsidiaries referred herein r	epresent the ma	anagement's best effort	at translating the	Chinese nan	nes of thes	e compan	ies as no Eng	glish nam	es have
(e)	As at 31 December 2021, the Group's interest in Neusoft Management Consulting (Shanghai) Co., Ltd. decreased from 100% to 49%, and Neusoft Management Consulting (Shanghai) Co., Ltd. became an associate of the Group (Note 12(b)(i)).	Jroup's interest in Neusoft associate of the Group (N	Management (Vote 12(b)(i)).	Consulting (Shanghai)	Co., Ltd. decreas	ed from 100	% to 49%	, and Neu	soft Manage	ment Con	sulting
(f)	On January 2, 2022, the Group transferred 68.55% equity (1998) Limited had a net liabilities of RMB11.6 million, debts and any legal liability of Aerotel Medical Systems	ransferred 68.55% equity ii ties of RMB11.6 million, a Aerotel Medical Systems (nterest in Aero and the Group I (1998) Limited	interest in Aerotel Medical Systems (1998) Limited to Aerotel Ltd. As at the date of transfer, Aerotel Medical Systems and the Group paid USD219,999 as the consideration to Aerotel Ltd. After this transaction, Aerotel Ltd. will bear all (1998) Limited that have occurred and are likely to occur in future (Note 41).	998) Limited to A e consideration to d are likely to oc	erotel Ltd. A Aerotel Ltd cur in future	s at the da After thi (Note 41	te of trans s transacti).	fer, Aerotel] on, Aerotel]	Medical S Ltd. will I	ystems Dear all

	Year e	nded 31 Decem	ber	Three mont 31 Ma	
	2020	2021	2022	2022	2023
	RMB'000	RMB'000	RMB'000	RMB'000 (Unaudited)	RMB'000
At beginning of the					
year/period	7,634	101,344	196,680	196,680	191,918
Additions (a)	100,000	99,484	_	_	-
Share of loss from					
investments in associates	(3,164)	(4,148)	(4,762)	(1,344)	(1,126)
Disposal of associates					
((b)(ii))	(3,126)				
At end of the year/period	101,344	196,680	191,918	195,336	190,792

12 INVESTMENTS ACCOUNTED FOR USING THE EQUITY METHOD

(a) Additions

(i) Dalian Xikang Yunshe Development Co., Ltd. ("Dalian Yunshe")

On 17 February 2020, the Group entered into an investment agreement with Dalian Yunshe and the Group subscribed for 11.83% equity interests of Dalian Yunshe. The cash consideration equivalent to approximately RMB100 million was fully paid by the Group on 28 December 2020.

Since the Group has appointed one member in the Board of Directors (the "BOD") of Dalian Yunshe, the Group is considered to have significant influence but not control over this associate.

(ii) Neusoft Management Consulting (Shanghai) Co., Ltd. ("Neusoft Management")

On 20 April 2021, Jiangsu Lixin Technology Development Co., Ltd. ("Jiangsu Lixin") entered into an investment agreement with the Group and Neusoft Management. Jiangsu Lixin subscribed for 51% equity interests of Neusoft Management through capital increase of RMB98.41 million. As a result, the Group's interest in Neusoft Management decreased from 100% to 49%, and Neusoft Management became an associate of the Group since then. There was gain of RMB3.6 million arising from disposal of the 51% equity interest of Neusoft Management.

(b) Set out below are the joint venture and associates of the Group as at 31 December 2020, 2021, 2022 and 31 March 2023. The entities listed below have share capital consisting solely of ordinary shares, which are held directly by the Group. The country of incorporation or registration is also their principal place of business, and the proportion of ownership interest is the same as the proportion of voting rights held.

	Place of business/ country of	% 0	f ownersh	ip interes	st as at	Nature of	Measurement		Carrying a	imount as at	t
Name of entity	incorporation	31	Decembe	r	31 March	relationship	method	3	31 Decembe	r	31 March
		2020	2021	2022	2023			2020	2021	2022	2023
		%	%	%	%			RMB'000	RMB'000	RMB'000	RMB'000
Shanghai Lanxi Health Service Co., Ltd. ("Shanghai Lanxi") (i)	PRC	16.92	16.92	16.92	16.92	Associate	Equity method	2,427	1,753	599	335
Shanghai Shuoyuan Health Management Co., Ltd. ("Shanghai Shuoyuan") (<i>ii</i>)	PRC	-	-	-	-	Joint Venture	Equity method	-	-	-	-
Dalian Xikang Yunshe Development Co., Ltd. ("Dalian Yunshe") (<i>iii</i>)	PRC	11.83	11.83	11.83	11.83	Associate	Equity method	98,917	95,703	92,560	91,761
Neusoft Management Consulting (Shanghai) Co., Ltd. ("Neusoft Management") (Note 12(a)(ii))	PRC	-	49.00	49.00	49.00	Associate	Equity method		99,224	98,759	98,696
Total equity account investments								101,344	196,680	191,918	190,792

 (i) In accordance with the Shareholders Agreement of Shanghai Lanxi, the Group is entitled to nominate 2 directors to Shanghai Lanxi's board of directors which consisted of a total of 5 directors. The other 3 directors are the representatives as nominated by the other investors of Shanghai Lanxi.

- (ii) In accordance with the Shareholders Agreement of Shanghai Shuoyuan, the Group is entitled to nominate 3 directors to Shanghai Shuoyuan's board of directors which consisted of a total of 6 directors. The other 3 directors are the representatives as nominated by the other investors of Shanghai Shuoyuan. On 17 March 2020, Shanghai Shuoyuan was liquidated.
- (iii) In accordance with the Shareholders Agreement of Dalian Yunshe, the Group is entitled to nominate 1 director to Dalian Yunshe's board of directors which consisted of a total of 7 directors. The other 6 directors are the representatives as nominated by the other investors of Dalian Yunshe.

Although above joint venture and associates have been in loss performance during the track record period, they are at development and expansion stage in operating health related business with potential growth. The directors of the Company did not identify any impairment indicator.

(iv) Individually immaterial associates

The group has interests in a number of individually immaterial associates that are accounted for using the equity method.

	Year e	nded 31 Decen	nber	Three mont 31 Ma	
	2020	2021	2022	2022	2023
	RMB'000	RMB'000	RMB'000	RMB'000 (Unaudited)	RMB'000
Aggregate carrying amount of individually immaterial associates Aggregate amounts of the group's share of:	101,344	196,680	191,918	195,336	190,792
 profit or loss from continuing operations Post-tax profit or loss from discontinued 	(3,164)	(4,148)	(4,762)	(1,344)	(1,126)
operations	_	-	_	-	-
Other comprehensive incomeTotal comprehensive	_	-	-	-	_
income	(3,164)	(4,148)	(4,762)	(1,344)	(1,126)

13 INCOME TAX (CREDIT)/EXPENSE

	Year e	ended 31 Decem	ber	Three month 31 Ma	
	2020	2021	2022	2022	2023
	RMB'000	RMB'000	RMB'000	RMB'000 (Unaudited)	RMB'000
Current income tax expense/(credit) Deferred income tax	61	28	3,059	(5)	463
(credit)/expense	(4,313)	1,868	1,893	798	229
	(4,252)	1,896	4,952	793	692

(a) The Group's principal applicable taxes and tax rates are as follows:

Cayman Islands

The Company is incorporated as an exempted company with limited liability under the Companies Act of the Cayman Islands and is not subject to Cayman Islands income tax.

Hong Kong

Subsidiary incorporated in Hong Kong is subject to Hong Kong profits tax at a rate of 16.5% for taxable income earned in Hong Kong before 1 April 2018. Starting from the financial year commencing on 1 April 2018, the two-tiered profits tax regime took effect, under which the tax rate is 8.25% for assessable profits on the first HK\$2 million and 16.5% for any assessable profits in excess of HK\$2 million.

No Hong Kong profit tax was provided for as there was no estimated assessable profit that was subject to Hong Kong profits tax during the Track Record Period.

Israel

Subsidiary incorporated in Israel is subject to Israel profit tax at a rate of 23% for taxable income earned in Israel from 2018 and thereafter according to the Economic Efficiency Law published on December 29, 2016.

No income tax was provided for as there was no estimated assessable profit that was subject to Israel profit tax during Track Record Period.

Mainland China

The income tax provision of the Group in respect of its operations in the PRC was subject to statutory tax rate of 25% on the assessable profits for the Track Record Period, based on the existing legislation, interpretations and practices in respect thereof.

On 2 December 2019, Neusoft Xikang Healthcare Technology Co., Ltd. was qualified as "High and New Technology Enterprises" ("HNTEs") under the relevant PRC laws and regulations. Accordingly, the entity was entitled to a preferential income tax rate of 15% during the Track Record Period. This status is subject to a requirement that Neusoft Xikang Healthcare Technology Co., Ltd. reapplies for HNTEs status every three years.

According to the relevant laws and regulations promulgated by the State Administration of Taxation of the PRC that has been effective from 2018 onwards, enterprise engaging in research and development activities are entitled to claim 175.00% of their research and development expenditures incurred as tax deductible expenses when determining their assessable profits for that year.

(b) Numerical reconciliation of income tax expense

The tax on the Group's loss before income tax differs from the theoretical amount that would arise using the weighted average tax rate applicable to losses of the consolidated entities as follows:

	Year e	nded 31 Decem	ber	Three mont 31 Ma	
	2020	2021	2022	2022	2023
	RMB'000	RMB'000	RMB'000	RMB'000 (Unaudited)	RMB'000
Loss before income tax	(203,021)	(292,847)	(238,308)	(83,985)	(46,531)
Tax credits calculated at					
statutory tax rate of 25%	(50,755)	(73,212)	(59,577)	(20,996)	(11,633)
Expenses not deductible					
for taxation purposes	5,766	11,690	52,605	21,168	3,340
Super deduction of research and					
development expenses	(6,396)	(13,048)	(8,453)	(2,309)	(2,424)
Income not subject to tax Tax losses and temporary differences not	(3,060)	(5,533)	(6,986)	(9,369)	(116)
recognized as deferred					
tax assets	59,534	90,833	45,854	21,961	14,978
Utilization of previously					
unrecognized tax losses	(9,722)	(8,485)	(17,188)	(8,467)	(3,461)
Effect of preferential tax					
rates	251	(356)	(350)	(8)	_
Effect of different tax rate	130	7	(953)	(1,187)	8
Income tax					
(credit)/expense	(4,252)	1,896	4,952	793	692

	As	at 31 December		As at 31 March
	2020	2021	2022	2023
	RMB'000	RMB'000	RMB'000	RMB'000
Year ended 31 December 2021	141,040	_	_	_
Year ended 31 December 2022	128,206	102,535	_	_
Year ended 31 December 2023	138,062	128,302	116,076	115,388
Year ended 31 December 2024	170,942	161,297	147,605	147,605
Year ended 31 December 2025	46,939	52,338	46,435	46,435
Year ended 31 December 2026	_	80,943	77,296	76,728
Year ended 31 December 2027	-	-	55,009	55,009
Year ended 31 December 2028	_	-	_	41,807
Year ended 31 December 2029	-	-	_	-
Year ended 31 December 2030	96,355	96,355	96,355	96,355
Year ended 31 December 2031	_	67,936	67,936	67,936
Year ended 31 December 2032	_	-	86,343	86,343
Year ended 31 December 2033				19,049
	721,544	689,706	693,055	752,655

The expiry dates of the unused tax losses as of the respective balance sheet dates are listed as below.

14 LOSS PER SHARE

(a) Basic loss per share

Basic loss per share is calculated by dividing the loss attributable to the owners of the Company by the weighted average number of ordinary shares (exclude treasury share) in issue during the years ended 31 December 2020, 2021, 2022 and the three months ended 31 March 2023.

The calculation of loss per share is based on the following:

	Year ei	nded 31 Deceml	ber	Three month 31 Mar	
	2020	2021	2022	2022	2023
				(Unaudited)	
Loss attributable to owners of the Company for the year (RMB'000)	(196,431)	(296,537)	(241,967)	(83,467)	(47,241)
Weighted average number of ordinary shares in					
issue ('000)	123,945	124,240	124,240	124,240	124,240
Basic loss per share (RMB)	(1.58)	(2.39)	(1.95)	(0.67)	(0.38)

(b) Diluted loss per share

Diluted loss per share for the years ended 31 December 2020, 2021, 2022 and the three months ended 31 March 2023 were the same as the basic loss per share as the Group incurred losses for the Track Record Period, the dilutive potential ordinary share (such as RSUs and options) were not included in the calculation of diluted loss per share because they are anti-dilutive.

The basic and diluted loss per share as presented above has not taken into account the proposed share subdivision pursuant to the shareholders' resolution dated 11 September 2023, because the proposed share subdivision has not become effective at the date of the Prospectus.

15 PROPERTY, PLANT AND EQUIPMENT

	Buildings	Electronic equipment	Office furniture and others	Assets under construction	Leasehold improvement	Total
	RMB'000	RMB'000	RMB'000	RMB'000	RMB'000	RMB'000
At 1 January 2020 Cost Accumulated	_	168,019	2,773	8,535	139,236	318,563
depreciation		(122,761)	(2,472)		(109,240)	(234,473)
Net book value		45,258	301	8,535	29,996	84,090
Year ended 31 December 2020						
Opening net book						
amount	-	45,258	301	8,535	29,996	84,090
Additions (i) Transfers	78,197	8,467	382	7,008 (8,583)	1,519 8,538	95,573 (45)
Disposal	—	(3,123)	(70)	(8,383)	(13,235)	(16,428)
Depreciation	(1,274)	(18,189)	(106)	_	(11,600)	(31,169)
Exchange differences					1	1
Closing net book value	76,923	32,413	507	6,960	15,219	132,022
At 31 December 2020 Cost	78,197	163,166	3,040	6,960	133,603	384,966
Accumulated depreciation	(1,274)	(130,753)	(2,533)		(118,384)	(252,944)
Net book value	76,923	32,413	507	6,960	15,219	132,022

(i) In 2020, the Group purchase 100% shares of Neusoft Management Consulting (Shanghai) Co., Ltd. As the above transaction met the concentration test (Note 2.3), above acquisition is not a business combination.

	Buildings RMB'000	Electronic equipment RMB'000	Office furniture and others RMB'000	Assets under construction RMB'000	Leasehold improvement RMB'000	Total RMB'000
Year ended 31 December 2021 Opening net book						
amount	76,923	32,413	507	6,960	15,219	132,022
Additions	_	11,211	694	2,866	832	15,603
Transfers	_	_	_	(68)	68	_
Disposal	(76,066)	(2,958)	(345)	(9,758)	(6,981)	(96,108)
Depreciation	(857)	(11,313)	(672)	_	(4,808)	(17,650)
Exchange differences		1				1
Closing net book						
value		29,354	184		4,330	33,868

ACCOUNTANT'S REPORT

	Buildings RMB'000	Electronic equipment RMB'000	Office furniture and others RMB'000	Assets under construction <i>RMB</i> '000	Leasehold improvement RMB'000	Total RMB'000
At 31 December 2021						
Cost Accumulated	2,131	174,383	3,399	-	127,524	307,437
depreciation	(2,131)	(145,029)	(3,215)		(123,194)	(273,569)
Net book value	_	29,354	184		4,330	33,868
Year ended 31 December 2022 Opening net book amount Additions	_	29,354 6,866	184 6	- 831	4,330 274	33,868 7,977
Transfers	_	- 0,800	-	(831)	831	-
Disposal	-	(797)	(66)	-	(55)	(918)
Depreciation		(9,655)	(20)		(2,463)	(12,138)
Closing net book value		25,768	104		2,917	28,789
At 31 December 2022 Cost	_	143,134	1,395	_	128,505	273,034
Accumulated			-,-,-			_/0,00
depreciation		(117,366)	(1,291)		(125,588)	(244,245)
Net book value	_	25,768	104	_	2,917	28,789
Three months ended 31 March 2023 Opening net book						
amount	-	25,768	104	-	2,917	28,789
Additions	-	111	-	-	-	111
Disposal Depreciation	-	(573) (2,281)	(10)	-	(606)	(583) (2,892)
Depreciation		(2,201)	(5)		(000)	(2,092)
Closing net book value		23,025	89		2,311	25,425
At 31 March 2023 Cost	_	138,688	1,205	_	128,505	268,398
Accumulated depreciation		(115,663)	(1,116)		(126,194)	(242,973)
Net book value	_	23,025	89		2,311	25,425

ACCOUNTANT'S REPORT

	Buildings	Electronic equipment	Office furniture and others	Assets under construction	Leasehold improvement	Total
	RMB'000	RMB'000	RMB'000	RMB'000	RMB'000	RMB'000
Three months ended 31 March 2022						
Opening net book						
amount	-	29,354	184	-	4,330	33,868
Additions	-	549	-	279	221	1,049
Disposal	-	(369)	(64)	-	(55)	(488)
Depreciation		(2,530)	(5)		(665)	(3,200)
Closing net book value (Unaudited)		27,004	115	279	3,831	31,229
At 31 March 2022						
Cost	_	171,184	2,550	279	127,621	301,634
Accumulated depreciation		(144,180)	(2,435)		(123,790)	(270,405)
Net book value (Unaudited)		27,004	115	279	3,831	31,229

Depreciation of property, plant and equipment has been charged to the consolidated statements of loss as follows:

	Year e	nded 31 Decem	ber	Three mont 31 Ma	
	2020 2021	2022	2022	2023	
		RMB'000	RMB'000	RMB'000 (Unaudited)	RMB'000
Cost of sales	18,309	8,745	6,430	1,664	1,326
Administrative expenses Research and development	7,829	4,147	2,059	383	715
expenses Selling and marketing	1,212	1,002	551	203	64
expenses	3,536	3,624	3,098	795	787
	30,886	17,518	12,138	3,045	2,892

16 LEASES

(a) Amounts recognized in the consolidated balance sheets

	As	at 31 December		As at 31 March
	2020	2021	2022	2023
	RMB'000	RMB'000	RMB'000	RMB'000
Right-of-use assets (<i>i</i>)				
Buildings	100,206	47,098	52,271	54,820
Lease liabilities				
Current	31,128	34,718	26,510	21,374
Non-current	101,662	30,451	35,114	40,915
	132,790	65,169	61,624	62,289

The Group leases properties for own use and these lease liabilities were measured at net present value of the lease payments to be paid during the lease terms. Lease liabilities were discounted at incremental borrowing rates of the Group ranging from 4.75% to 5.225%.

⁽i) The movement in right-of-use assets in the consolidated balance sheets are as follows:

	As	at 31 December	•	As at 31	March	
	2020	2021	2022	2022	2023	
	RMB'000	RMB'000	RMB'000	RMB'000 (Unaudited)	RMB'000	
Cost At beginning of the						
year/period	249,835	237,723	147,800	147,800	142,412	
Additions	120	18,654	29,232	-	13,203	
Lease expiration Disposal of	(2,645)	(17,221)	(28,844)	-	(839)	
Subsidiaries Termination of lease	-	(64,634)	-	-	-	
contracts	(9,587)	(26,722)	(5,776)		(33,425)	
At end of the year/period	237,723	147,800	142,412	147,800	121 251	
year/period	237,723	147,800	142,412	147,800	121,351	
Accumulated depreciation At beginning of the						
year/period Depreciation charge	(117,944)	(137,517)	(100,702)	(100,702)	(90,141)	
for the year/period	(25,398)	(23,470)	(21,096)	(5,377)	(5,663)	
Lease expiration Disposal of	2,645	17,221	28,844	-	839	
Subsidiaries	-	25,727	-	-	-	
Termination of lease contracts	3,180	17,337	2,813		28,434	
At end of the year/period	(137,517)	(100,702)	(90,141)	(106,079)	(66,531)	
· ·						
Net book amount At end of the						
year/period	100,206	47,098	52,271	41,721	54,820	

(b) Amounts recognized in the consolidated statements of comprehensive income

	Year ended 31 December			Three months ended 31 March		
	2020	2020 2021		2022	2023	
	RMB'000	RMB'000	RMB'000	RMB'000 (Unaudited)	RMB'000	
Depreciation charge of						
right-of-use assets	25,398	23,470	21,096	5,377	5,663	
Interest expense	8,723	4,357	2,301	695	703	
Expense relating to short-						
term leases	4,479	1,530	5,293	31	1,094	
The cash outflow for						
leases as operating						
activities	(4,825)	(2,969)	(4,603)	-	(29)	
The cash outflow for						
leases as financing						
activities	(31,700)	(26,731)	(28,000)	(9,980)	(7,646)	

17 INTANGIBLE ASSETS

	Software and patents
At 1 January 2020	
Cost	6,137
Accumulated depreciation	(2,582)
Provision	
Net book value	3,555
Year ended 31 December 2020	
Opening net book amount	3,555
Additions	380
Disposal	(402)
Depreciation charge	(598)
Provision	
Closing net book value	2,935
At 31 December 2020	
Cost	5,999
Accumulated depreciation	(3,064)
Net book value	2,935
Year ended 31 December 2021	
Opening net book amount	2,935
Additions	2,333
Disposal	(136)
Depreciation charge	(710)
· · · · · · · · · · · · · · · · · · ·	(110)
Closing net book value	4,428
~	

ACCOUNTANT'S REPORT

	Software and patents
At 31 December 2021	
Cost	7,994
Accumulated depreciation	(3,566)
Net book value	4,428
Year ended 31 December 2022	
Opening net book amount	4,428
Additions	262
Disposal	(57)
Depreciation charge	(786)
Closing net book value	3,847
At 31 December 2022	
Cost	8,037
Accumulated depreciation	(4,190)
Net book value	3,847
Three months ended 31 March 2023	
Opening net book amount	3,847
Disposal	(63)
Depreciation charge	(188)
Closing net book value	3,596
At 31 March 2023	
Cost	7,919
Accumulated depreciation	(4,323)
Net book value	3,596
Three months ended 31 March 2022 Opening net book amount	4,428
Additions	181
Disposal	(56)
Depreciation charge	(194)
Closing net book value (Unaudited)	4,359
At 31 March 2022	
Cost	7,954
Accumulated depreciation	(3,595)
Net book value (Unaudited)	4,359

(a) Amortization expenses have been charged to profit or loss and presented in the consolidated statements of comprehensive income as follows:

	Year e	nded 31 Decem	ber	Three mont 31 Ma	
	2020	2021	2022	2022	2023
	RMB'000	RMB'000	RMB'000	RMB'000 (Unaudited)	RMB'000
Cost of sales	224	206	194	49	46
Administrative expenses Research and development	183	210	166	42	36
expenses Selling and marketing	120	220	350	85	88
expenses	71	74	76	18	18
	598	710	786	194	188

18 PREPAYMENTS

	As	As at 31 March		
-	2020	2021	2022	2023
-	RMB'000	RMB'000	RMB'000	RMB'000
Non-Current				
- Prepayments for long-term assets	1,453	636	718	732
Current Prepayments for short-term leases, heating and property service Advance payment to suppliers for 	634	1,042	1,615	366
inventories	3,877	2,636	1,251	1,662
- Prepayments for listing expenses	_	6,089	8,438	3,774
– Other	423	1,338	755	155
	4,934	11,105	12,059	5,957

19 LONG-TERM TRADE RECEIVABLES

	As at 31 December			As at 31 March
	2020	2021	2022	2023
	RMB'000	RMB'000	RMB'000	RMB'000
Long-term trade receivables from contracts with customers (<i>i</i>)				
– Third parties	-	44,078	77,182	51,814
Less: allowance for impairment of				
long-term trade receivables	-	(5,318)	(2,328)	(4,140)
Less: other current asset (Note 26)		(4,292)	(55,545)	(30,279)
-		34,468	19,309	17,395

(i) The Group signed contracts with medical institutions in relation to the sales of smart healthcare products. According to the payment terms in the contracts, the total consideration of the sales of smart healthcare products will be collected within 5 years.

(a) The ageing analysis of the long-term trade receivables based on invoice date is as follows:

As	at 31 December		As at 31 March
2020	2021	2022	2023
RMB'000	RMB'000	RMB'000	RMB '000
_	44,078	22,324	_
_	_	14,481	22,617
_	_	40,377	29,197
_	(5,318)	(2,328)	(4,140)
	(4,292)	(55,545)	(30,279)
	34,468	19,309	17,395
	2020	RMB'000 RMB'000 - 44,078 - - - - - (5,318) - (4,292)	2020 2021 2022 RMB'000 RMB'000 RMB'000 - 44,078 22,324 - - 14,481 - - 40,377 - (5,318) (2,328) - (4,292) (55,545)

(b) Amortized cost of long-term trade receivables

Long-term trade receivables are held for collection of contractual cash flows where those cash flows represent solely payments of principal and interest are measured at amortized cost. Interest income from these financial assets is included in finance income using the effective interest rate method.

(c) Impairment and risk exposure

The Group applies the HKFRS 9 simplified approach to measuring expected credit losses which uses a lifetime expected loss allowance based on historical experience of the Group and comparable companies for the long-term trade receivables.

On the basis as described in Note 2.11(d), the loss allowance for the long-term trade receivables as at 31 December 2021, 2022 and 31 March 2023 are determined as follows:

 As at 31 December 2021, the loss allowance of individually impaired long-term trade receivables is determined as follows:

	Current	1 year to 2 years past due	2 years to 3 years past due	3 years to 4 years past due	4 years to 5 years past due	More than 5 years past due	Total
At 31 December 2021							
Expected loss rate	12.1%	-	-	-	-	-	12.1%
Gross carrying amount - long-term							
trade receivables	44,078	_	-	-	-	-	44,078
Loss allowance	(5,318)	-	-	-	-	-	(5,318)

 (ii) As at 31 December 2022, the loss allowance of individually impaired long-term trade receivables is determined as follows:

	Current	1 year to 2 years past due	2 years to 3 years past due	3 years to 4 years past due	to 5 years	More than 5 years past due	Total
At 31 December 2022							
Expected loss rate	3.0%	-	-	-	-	-	3.0%
Gross carrying amount - long-term							
trade receivables	77,182	-	-	-	-	-	77,182
Loss allowance	(2,328)	-	-	-	-	-	(2,328)

(iii) As at 31 March 2023, the loss allowance of individually impaired long-term trade receivables is determined as follows:

	Current	1 year to 2 years past due	2 years to 3 years past due	3 years to 4 years past due	4 years to 5 years past due	More than 5 years past due	Total
At 31 March 2023							
Expected loss rate	8.0%	-	-	-	-	-	8.0%
Gross carrying amount - long-term							
trade receivables	51,814	-	-	-	-	-	51,814
Loss allowance	(4,140)	-	-	-	-	-	(4,140)

(iv) Long-term trade receivables as at 31 December 2021 was resulted from new credit arrangement in 2021 and due from new customers with credit term over one year. In 2021, there was no historical credit loss data of these new customers and the Company estimated expected credit loss rate of the Long-term trade receivables by reference to the expected credit loss rate of trade receivables as at 31 December 2021.

As at 31 December 2022, all such customers were paid timely according to the payment schedule, considering there was no actual credit loss occurred with the customers of long-term receivables during 2021 and 2022, the Company re-estimated expected credit loss rate of long-term trade receivables.

(d) The movements on the provision for impairment of long-term trade receivables are as follows:

	As	at 31 December		As at 31 March
	2020	2021	2022	2023
	RMB'000	RMB'000	RMB'000	RMB'000
 At beginning of the year/period (Provision for)/reversal of impairment of 	_	_	(5,318)	(2,328)
long-term trade receivables	_	(5,318)	3,264	(1,756)
– Other changes			(274)	(56)
At end of the year/period		(5,318)	(2,328)	(4,140)

20 FINANCIAL INSTRUMENTS BY CATEGORY

		As	at 31 December	r	As at 31 March
	Notes	2020	2021	2022	2023
Financial assets		RMB'000	RMB'000	RMB'000	RMB'000
Financial assets at amortized cost					
- Trade receivables	22	124,441	167,958	151,143	155,610
- Long-term trade receivables	19, 26	_	38,760	74,854	47,674
- Other receivables	21	38,694	43,660	31,766	32,125
- Cash and bank balances	25	392,176	364,908	351,764	276,485
		555,311	615,286	609,527	511,894
Financial assets at fair value					
 Wealth management products 	24	27,690			
		583,001	615,286	609,527	511,894

		As	at 31 December	ſ	As at 31 March
	Notes	2020	2021	2022	2023
Financial liabilities		RMB'000	RMB'000	RMB'000	RMB'000
Financial liabilities at amortized cost					
 Borrowings 	35	310,988	390,050	509,700	509,640
 Trade payables 	32	117,274	199,996	234,110	193,829
 Long-term trade payables 		_	_	1,900	_
 Other payables and accruals excluding non- 					
financial liabilities		120,038	129,526	118,216	114,860
 Lease liabilities Financial liability for 	16	132,790	65,169	61,624	62,289
redeemable rights	30	301,417	309,914	356,228	351,751
		982,507	1,094,655	1,281,778	1,232,369

The Group's exposure to various risks associated with the financial instruments is discussed in Note 3. The maximum exposure to credit risk at the end of the reporting period is the carrying amount of each class of financial assets mentioned above.

21 OTHER RECEIVABLES

Other receivables include the following:

The Group	As	at 31 December		As at 31 March
	2020	2021	2022	2023
	RMB'000	RMB'000	RMB'000	RMB'000
Receivables from third parties in relation to sales of smart healthcare products as an agent (c)	28,111			
Deposits (a)	16,779	15,766	15,148	15,047
Payments on behalf of other company in relation to purchase	10,779	13,700	13,140	13,047
of equipment	5,588	-	-	-
Advance to staff	2,727	2,515	1,576	1,674
Equity transfer receivables	2,500	30,130	30,130	30,130
Others	1,518	4,165	3,797	4,198
	57,223	52,576	50,651	51,049
Less: allowance for impairment of other receivables (b)	(18,529)	(8,916)	(18,855)	(18,924)
	38,694	43,660	31,766	32,125
The Company	As	at 31 December		As at 31 March
	2020	2021	2022	2023
	RMB'000	RMB'000	RMB'000	RMB'000
Amount due from subsidiaries (d)				
– current	12,463	14,090	12,258	12,094
– non-current	206,190	204,917	220,026	217,862
Less: allowance for impairment of other receivables (b)				
	218,653	219,007	232,284	229,956

(a) Deposits consists primarily of security deposits for rental and projects.

(b) Impairment and risk exposure.

Management makes periodic collective assessments as well as individual assessment on the recoverability of other receivables based on historical settlement records and past experiences.

The Group considers the probability of default upon initial recognition of asset and whether there has been a significant increase in credit risk on an ongoing basis throughout each reporting period. To assess whether there is a significant increase in credit risk, the Group compares the risk of a default occurring on the asset as at the reporting date with the risk of default as at the date of initial recognition. It considers available reasonable and supportive forwarding-looking information. Especially the following indicators are incorporated:

- External credit rating (as far as available);
- actual or expected significant adverse changes in business, financial or economic conditions that are expected to cause a significant change to the counter party's ability to meet its obligation;
- actual or expected significant changes in the operating results of the counter party;
- significant increases in credit risk on other financial instruments of the same counter party;
- significant changes in the value of the collateral supporting the obligation or in the quality of third-party guarantees or credit enhancements; and
- significant changes in the expected performance and behavior of the counter party, including changes in payment status of debtor in the Group and changes in operating results of the counter party.
- (c) The Group made the purchase order of smart healthcare products from the suppliers on behalf of its customers. The products are delivered from the suppliers to the customers directly without any discretion of the Group, but the total considerations of the products are collected from the customers and paid to the suppliers by the Group. So the Group records the receivables from the customers and payables to the suppliers once the products are delivered to the customers from the suppliers.
- (d) The balances mainly represented loans to the subsidiaries which were interest-bearing at fixed rate of 4.7% to 5.6% per annum.

Other receivables are written off when there is no reasonable expectation of recovery, such as a debtor failing to engage in a repayment plan with the Group. Where other receivables have been written off, the Group continues to engage in enforcement activity to attempt to recover the receivable due.

On the basis as described in Note 2.11(d), the loss allowance for other receivables as at 31 December 2020, 2021, 2022 and 31 March 2022 and 2023 are determined as follows:

	Performing	Under- performing	Non- performing	Total
Loss allowance at 1 January 2020	4,073	_	6,883	10,956
Provision for loss	6,714	_	770	7,484
Other changes				89
Loss allowance as at 31 December 2020	10,876		7,653	18,529
	Performing	Under- performing	Non- performing	Total
Loss allowance at 1 January 2021	Performing 10,876			Total 18,529
Loss allowance at 1 January 2021 Reversal of loss			performing	
•	10,876		performing 7,653	18,529
Reversal of loss	10,876 (3,254)		performing 7,653 (589)	18,529 (3,843)
Reversal of loss Write-offs	10,876 (3,254)		performing 7,653 (589)	18,529 (3,843) (5,583)

ACCOUNTANT'S REPORT

	Performing	Under- performing	Non- performing	Total
Loss allowance at 1 January 2022	7,435	_	1,481	8,916
(Reversal of)/provision for loss	(2,229)	9,598	2,919	10,288
Write offs	(160)	_	-	(160)
Other changes	(159)			(159)
Loss allowance as at 31 December				
2022	4,887	9,598	4,400	18,885
		Under-	Non-	
	Performing	performing	performing	Total
Loss allowance at 1 January 2023	4,887	9,598	4,400	18,885
(Reversal of)/provision for loss	(202)	241		39
Loss allowance as at 31 March 2023	4,685	9,839	4,400	18,924
	Performing	Under- performing	Non- performing	Total
L	7 425		1 401	8.016
Loss allowance at 1 January 2022 (Reversal of)/provision for loss	7,435 (913)	_	1,481 1,186	8,916 273
Other changes	(180)			(180)
Loss allowance as at 31 March 2022 (Unaudited)	6,342		2,667	9,009

The gross carrying amounts of other receivables is as follow:

	As	As at 31 March		
	2020	2021	2022	2023
	RMB'000	RMB'000	RMB'000	RMB'000
Performing	49,569	48,176	18,621	19,019
Underperforming	-	-	27,630	27,630
Non-performing	7,654	4,400	4,400	4,400
Write-off		5,583	160	
Total gross other receivables	57,223	58,159	50,811	51,049
Less: Loss allowance	(18,529)	(8,916)	(18,885)	(18,924)
Less: Write-off		(5,583)	(160)	
Other receivables net-off	38,694	43,660	31,766	32,125

22 TRADE RECEIVABLES

	As	As at 31 March		
	2020	2021	2022	2023
	RMB'000	RMB'000	RMB'000	RMB'000
Trade receivables from contracts with customers				
- Third parties	162,985	223,001	236,810	236,569
- Related parties	9,670	14,836	10,972	14,426
Less: allowance for impairment of				
trade receivables	(48,214)	(69,879)	(96,639)	(95,385)
	124,441	167,958	151,143	155,610

(a) The credit terms given to trade customers are determined on an individual basis. The normal credit period of trade receivables related to internet medical services and health management services is mainly within 90 days, while the normal credit period of trade receivables related to cloud hospital platform services and smart healthcare products are mainly within one year. The ageing analysis of the trade receivables based on invoice date is as follows:

	As a		As at 31 March	
	2020	2021	2022	2023
	RMB'000	RMB'000	RMB'000	RMB'000
– Up to 3 months	83,669	118,727	91,131	32,768
- 3 months to 1 year	26,230	37,267	37,510	78,440
- 1-2 years	35,318	33,171	53,334	81,213
- 2-3 years	4,606	23,648	20,793	14,852
- 3-4 years	1,094	2,768	20,999	19,614
- 4-5 years	1,218	532	2,156	2,212
- Over 5 years	20,520	21,724	21,859	21,896
	172,655	237,837	247,782	250,995
Less: allowance for impairment of trade receivables	(48,214)	(69,879)	(96,639)	(05.285)
trade receivables	(+8,214)	(09,079)	(90,039)	(95,385)
Total	124,441	167,958	151,143	155,610

(b) Fair values of trade receivables

Due to the short-term nature of the current receivables, their carrying amounts are considered to be approximately the same as their fair values.

(c) Impairment and risk exposure

The Group applies the HKFRS 9 simplified approach to measuring expected credit losses which uses a lifetime expected loss allowance for all trade receivables.

On the basis as described in Note 2.11(d), the loss allowance for trade receivables as at 31 December 2020, 2021, 2022 and 31 March 2023 are determined as follows:

(i)(a) As at 31 December 2020, the loss allowance of individually impaired trade receivables is determined as follows:

Individual	Trade receivables	Expected credit loss rate	Loss allowance	Reason
Trade receivables	14,762	99%	(14,643)	The likelihood of recovery

(*i*)(*b*) As at 31 December 2020, the loss allowance of trade receivables related to internet medical services and health management services is determined as follows:

	Current	No more than 1 year past due	1 year to 2 years past due	2 years to 3 years past due	3 years to 4 years past due	4 years to 5 years past due	More than 5 years past due	Total
At 31 December 2020 Expected loss rate Gross carrying amount –	2.4%	4.9%	38.8%	100.0%	100.0%	100.0%	100.0%	12.2%
trade receivables	7,502 (181)	30,943 (1,511)	6,160 (2,390)	1,006 (1,006)	545 (545)	3 (3)	14 (14)	46,173 (5,650)

(*i*)(*c*) As at 31 December 2020, the loss allowance of trade receivables related to cloud hospital platform services and smart healthcare products is determined as follows:

	Current	1 year to 2 years past due	2 years to 3 years past due	3 years to 4 years past due	4 years to 5 years past due	More than 5 years Past due	Total
At 31 December 2020 Expected loss rate	11.9%	29.1%	89.3%	100.0%	100.0%	100.0%	25.0%
Gross carrying amount – trade receivables Loss allowance	71,336 (8,470)	28,967 (8,420)	3,600 (3,214)	549 (549)	1,215 (1,215)	6,053 (6,053)	111,720 (27,921)

(*ii*)(*a*) As at 31 December 2021, the loss allowance of individually impaired trade receivables is determined as follows:

		Expected		
	Trade	credit loss	Loss	
Individual	receivables	rate	allowance	Reason
Trade receivables	14,453	100%	(14,453)	The likelihood
				of recovery

(ii)(b) As at 31 December 2021, the loss allowance of trade receivables related to internet medical services and health management services is determined as follows:

	Current	No more than 1 year past due	1 year to 2 years past due	2 years to 3 years past due	3 years to 4 years past due	4 years to 5 years past due	More than 5 years past due	Total
At 31 December 2021 Expected loss rate Gross carrying amount –	3.2%	3.3%	34.6%	100.0%	100.0%	100.0%	100.0%	7.7%
trade receivables Loss allowance	23,413 (747)	18,163 (594)	2,710 (938)	1,105 (1,105)	51 (51)	63 (63)	18 (18)	45,523 (3,516)

(*ii*)(c) As at 31 December 2021, the loss allowance of trade receivables related to cloud hospital platform services and smart healthcare products is determined as follows:

	Current	1 year to 2 years past due	2 years to 3 years past due	3 years to 4 years past due	4 years to 5 years past due	More than 5 years Past due	Total
At 31 December 2021	12.00	41 501	57.20	100.00	100.007	100.00	20.20
Expected loss rate Gross carrying amount –	13.9%	41.5%	57.3%	100.0%	100.0%	100.0%	29.2%
trade receivables	114,418	30,461	22,543	2,717	469	7,253	177,861
Loss allowance	(15,936)	(12,629)	(12,906)	(2,717)	(469)	(7,253)	(51,910)

(iii)(a) As at 31 December 2022, the loss allowance of individually impaired trade receivables is determined as follows:

Individual	Trade receivables	Expected credit loss rate	Loss allowance	Reason
Trade receivables	46,451	41%	(19,075)	The likelihood of recovery

(*iii*)(*b*) As at 31 December 2022, the loss allowance of trade receivables related to internet medical services and health management services is determined as follows:

	Current	No more than 1 year past due	1 year to 2 years past due	2 years to 3 years past due	3 years to 4 years past due	4 years to 5 years past due	More than 5 years Past due	Total
At 31 December 2022 Expected loss rate Gross carrying amount – trade	2.4%	3.1%	29.5%	100.0%	100.0%	100.0%	100.0%	5.7%
receivables Loss allowance	29,878 (711)	8,052 (246)	4,074 (1,200)	157 (157)	47 (47)	8 (8)	22 (22)	42,238 (2,391)

(*iii*)(c) As at 31 December 2022, the loss allowance of trade receivables related to cloud hospital platform services and smart healthcare products is determined as follows:

	Current	1 year to 2 years past due	2 years to 3 years past due	3 years to 4 years past due	4 years to 5 years past due	More than 5 years Past due	Total
At 31 December 2022 Expected loss rate	16.8%	54.2%	87.3%	97.5%	100.0%	100.0%	47.3%
Gross carrying amount – trade receivables Loss allowance	83,790 (14,092)	24,183 (13,102)	20,636 (18,009)	20,952 (20,438)	2,148 (2,148)	7,384 (7,384)	159,093 (75,173)

(*iv*)(*a*) As at 31 March 2023, the loss allowance of individually impaired trade receivables is determined as follows:

Individual	Trade receivables	Expected credit loss rate	Loss allowance	Reason
Trade receivables	39,058	46%	(17,908)	The likelihood of recovery

(iv)(b) As at 31 March 2023, the loss allowance of trade receivables related to internet medical services and health management services is determined as follows:

	Current	No more than 1 year past due	1 year to 2 years past due	2 years to 3 years past due	3 years to 4 years past due	4 years to 5 years past due	More than 5 years Past due	Total
At 31 March 2023 Expected loss rate Gross carrying amount – trade	1.9%	3.3%	29.5%	100.0%	100.0%	100.0%	100.0%	5.6%
receivables Loss allowance	19,486 (379)	18,011 (587)	3,795 (1,118)	176 (176)	17 (17)	58 (58)	9 (9)	41,552 (2,344)

(iv)(c) As at 31 March 2023, the loss allowance of trade receivables related to cloud hospital platform services and smart healthcare products is determined as follows:

	Current	1 year to 2 years past due	2 years to 3 years past due	3 years to 4 years past due	4 years to 5 years past due	More than 5 years Past due	Total
At 31 March 2023							
Expected loss rate	15.5%	54.8%	89.5%	97.4%	100.0%	100.0%	44.1%
Gross carrying amount -							
trade receivables	91,633	34,890	14,676	19,597	2,154	7,435	170,385
Loss allowance	(14,185)	(19,129)	(13,138)	(19,092)	(2,154)	(7,435)	(75,133)

(d) The movements on the provision for impairment of trade receivables are as follows:

	Year ended 31 December			Three mont 31 Ma	
	2020	2021	2022	2022	2023
	RMB'000	RMB'000	RMB'000	RMB'000 (Unaudited)	RMB'000
At beginning of the					
year/period	(32,686)	(48,214)	(69,879)	(69,879)	(96,639)
(Provision for)/reversal of impairment of trade					
receivables	(15,561)	(22, 114)	(28,072)	821	1,242
Trade receivables loss	26	341	969	105	12
Exchange differences	7	108	4	(3)	_
Other changes			339	339	
At end of the year/period	(48,214)	(69,879)	(96,639)	(68,617)	(95,385)

23 INVENTORIES

	As	As at 31 March		
	2020	2021	2022	2023
	RMB'000	RMB'000	RMB'000	RMB'000
Raw materials	12,662	18,306	12,604	16,482
Finished goods - at cost	924	8,332	9,818	10,168
Work in progress	6	2		
Less: allowance for impairment of	13,592	26,640	22,422	26,650
inventories	(4,787)	(4,754)	(3,969)	(4,119)
	8,805	21,886	18,453	22,531

(i) Amounts recognized in profit or loss

Inventories recognized as cost of sales and services during the years ended 31 December 2020, 2021, 2022 and the three months ended 31 March 2023 amounted to approximately RMB211.18 million, RMB309.86 million, RMB400.58 million and RMB38.44 million, respectively.

24 FINANCIAL ASSETS AT FAIR VALUE THROUGH PROFIT OR LOSS

(a) Classification of financial assets at fair value through profit or loss

The Group classifies the following financial assets at fair value through profit or loss (FVPL):

• debt investments that do not qualify for measurement at amortised cost

Financial assets mandatorily measured at FVPL include the following:

	As	As at 31 March						
	2020 2021		2020	2020 2021 2		2020 2021 2022	2022	2023
	RMB'000	RMB'000	RMB'000	RMB'000				
Current assets Investment in wealth management products (i)	27,690	_	_	_				

(*i*) The wealth management products ("WMP") of the Company and the Group as at 31 December 2020 was issued by reputable banks in People's Republic of China. The balance of WMP as at 31 December 2020 is non-principal protected with a floating interest rate, and can be withdrawn at any time.

The movements of WMP are as follows:

	Year ended December 31			Three mont 31 Ma	
	2020	2021	2022	2022	2023
	RMB'000	RMB'000	RMB'000	RMB'000 (Unaudited)	RMB'000
At beginning of the					
year/period	33,380	27,690	_	_	-
Purchase	27,900	4,500	_	_	-
Redemption	(33,590)	(32,190)			
At end of the					
year/period	27,690	_	_	_	_

(b) Amounts recognised in profit or loss

During the years/period, the following losses were recognised in profit or loss:

	Year ended December 31			Three mont 31 Ma	
	2020	2020 2021	2022	2022	2023
	RMB'000	RMB'000	RMB'000	RMB'000 (Unaudited)	RMB'000
Fair value gains on investments in wealth					
management products	_		_	_	

(c) Risk exposure and fair value measurements

Information about the Group's exposure to financial risk is provided in Note 3.1.

25 CASH AND CASH EQUIVALENTS

The Group

	As	As at 31 March		
	2020	2021	2022	2023
	RMB'000	RMB'000	RMB'000	RMB'000
Cash and bank balances less: restricted deposits	392,176 (495)	364,908 (171)	351,764 (1,016)	276,485 (982)
Cash and cash equivalents	391,681	364,737	350,748	275,503

	As	As at 31 March		
	2020	2021	2022	2023
		RMB'000	RMB'000	RMB'000
Cash at bank				
– USD	210,992	47,624	30,568	29,416
– HKD	58	581	35	32
– RMB	181,058	316,691	321,161	247,037
– EUR	68	7	_	-
– NIS		5		
Total	392,176	364,908	351,764	276,485

Cash and bank balances, and restricted deposits of the Group are denominated in the following currencies:

The Company

	As	As at 31 March		
	2020	2021	2022	2023
	RMB'000	RMB'000	RMB'000	RMB'000
Cash and bank balances less: restricted deposits	59,335	38,051	29,285	28,166
Cash and cash equivalents	59,335	38,051	29,285	28,166

Cash and bank balances, and restricted deposits of the Company are denominated in the following currencies:

	As	As at 31 March		
	2020	2020 2021	2022	2023
	RMB'000	RMB'000	RMB'000	RMB'000
Cash at bank				
– USD	59,320	37,508	29,275	28,156
– HKD	6	534	1	1
– RMB	9	9	9	9
	59,335	38,051	29,285	28,166

26 OTHER CURRENT ASSETS

	As	As at 31 March		
	2020	2021	2022	2023
	RMB'000	RMB'000	RMB'000	RMB'000
Deductible input VAT Long-term trade receivables within	4,154	230	84	1,709
one year (Note 19) Others		4,292	55,545 201	30,279
	4,154	4,522	55,830	31,988

27 SHARE CAPITAL AND SHARE PREMIUM

	Number of ordinary shares	Nominal value of ordinary shares	Share premium
		RMB'000	RMB'000
Issued: At 1 January 2020	132,313,040	867	1,650,768
Addition Decrease	10,312,221	73	278,728 (270)
At 31 December 2020	142,625,261	940	1,929,226
Addition Decrease			(572)
At 31 December 2021	142,625,261	940	1,928,654
Addition/decrease			
At 31 December 2022	142,625,261	940	1,928,654
Addition/decrease			
At 31 March 2023	142,625,261	940	1,928,654
At 1 January 2022 Addition/decrease	142,625,261	940	1,928,654
At 31 March 2022 (Unaudited)	142,625,261	940	1,928,654

On May 12, 2011, the Company was incorporated in the Cayman Islands with an authorized share capital of USD50,000 divided into 50,000 ordinary shares of par value of USD1.00 each. Neusoft (HK) Limited and Smartwave Holdings Inc. held 70% and 30% of total equities of the Company, respectively.

41

. .

On May 14, 2012, the Company split 50,000 ordinary shares to 50,000,000 ordinary shares of par value of USD0.001 each and reissued 1,000,000 ordinary shares of par value of USD0.001. Immediately after the share split and reissue, Neusoft (HK) Limited and Smartwave Holdings Inc. still held 70% and 30% of total equities of the Company, respectively.

The Company has completed round A investments in September 2015, with six investors. 49,300,000 ordinary shares of USD49,300 was issued to the round A investors at a price of USD2.94 per share for an aggregated consideration of approximately USD145 million (equivalent to RMB976 million). According to the investment agreement, some of the investors of round A investments were granted certain special rights, including director nomination rights, anti-dilution rights, customary rights of first refusal, co-sale rights, pre-emptive rights, information and inspection rights and redeemable (divestment) rights (Certain investors have the rights to request certain existing shareholders (excluded the Company) to purchase the shares issued to certain investors in round A investments in certain conditions).

The Company has completed round B investments in December 2016, with two investors. 21,760,000 ordinary shares of USD21,760 were issued to the round B investors at a price of USD2.94 per share for an aggregated consideration of approximately USD64 million (equivalent to RMB445 million). According to the investment agreement, some of the investors of round B investments were granted certain special rights, including director nomination rights, anti-dilution rights, customary rights of first refusal, co-sale rights, pre-emptive rights, and information and inspection rights.

The Company has no contractual obligation to deliver cash or another financial asset to above certain investors, so the investment in round A and B are classified as equity.

The Company entered into an agreement with round C investments in December 2019, with three investors. In December 2019, 10,253,040 ordinary shares of USD10,253 were issued to the round C investors at a price of USD3.86 per share for an aggregated consideration of approximately USD30 million (equivalent to RMB227.20 million). In January 2020, 10,312,221 ordinary shares of USD10,312 were issued to the round C investors at the same price per share for an aggregated consideration of approximately USD50 million (equivalent to RMB278.80 million). According to the investment agreement, some of the investors of round C investments were granted certain special rights, including director nomination rights, anti-dilution rights, customary rights of first refusal, co-sale rights, pre-emptive rights, information and inspection rights and redeemable (divestment) rights. The redeemable rights of certain investor in round C investments was disclosed in Note 28 and Note 30.

28 TREASURY SHARES

	Year ended 31 December			Three mont 31 Ma	
	2020 RMB'000	2021	2022	2022 RMB'000 (Unaudited)	2023 RMB'000
		RMB'000 R	RMB'000		
At beginning of the year/period	247,607	368,913	368,913	368,913	368,913
Addition (ii)	121,306				
At end of the year/period	368,913	368,913	368,913	368,913	368,913

(i) In June 2016, 5,440,000 shares issued to employees under the RSUs scheme were held by KangRich Investments Limited and some other special vehicles ("2016 RSUs Scheme"), which were consolidated by the Group (Note 11). The Company has a repurchase obligation before initial public offerings as disclosed in Note 31, and such shares are treated as treasury shares, and the related liability was recognized in other payables (Note 33).

(ii) Redeemable ordinary shares issued on December 27, 2019 and January 22, 2020 of 12,945,758 shares are treated as treasury shares, and the liability related to the redeemable rights was disclosed in Note 30.

29 OTHER RESERVES

The Group

	Currency translation differences	Others	Total
	RMB'000	RMB'000	RMB'000
At 1 January 2020	22,362	1,879	24,241
Share-based compensation (<i>Note 31</i>) Currency translation differences	12,955	27,691	27,691 12,955
At 31 December 2020	35,317	29,570	64,887
At 1 January 2021	35,317	29,570	64,887
Share-based compensation (<i>Note 31</i>) Currency translation differences	4,026		151,529 4,026
At 31 December 2021	39,343	181,099	220,442
At 1 January 2022	39,343	181,099	220,442
Share-based compensation (<i>Note 31</i>) Currency translation differences	- (14,448)	78,984	78,984 (14,448)
At 31 December 2022	24,895	260,083	284,978
At 1 January 2023	24,895	260,083	284,978
Share-based compensation (<i>Note 31</i>) Currency translation differences	2,948	3,236	3,236 2,948
At 31 March 2023	27,843	263,319	291,162
At 1 January 2022	39,343	181,099	220,442
Share-based compensation (<i>Note 31</i>) Currency translation differences	2,419		22,433 2,419
At 31 March 2022 (Unaudited)	41,762	203,532	245,294

The Company

	Currency translation differences	Others	Total
	RMB'000	RMB'000	RMB'000
At 1 January 2020	21,877	2,106	23,983
Share-based compensation (Note 31)	-	28,208	28,208
Currency translation differences	14,965		14,965
At 31 December 2020	36,842	30,314	67,156
At 1 January 2021	36,842	30,314	67,156
Share-based compensation (Note 31)	_	153,560	153,560
Currency translation differences	4,041		4,041
At 31 December 2021	40,883	183,874	224,757
At 1 January 2022	40,883	183,874	224,757
Share-based compensation (Note 31)	_	79,176	79,176
Currency translation differences	16,209		16,209
At 31 December 2022	57,092	263,050	320,142
At 1 January 2023	57,092	263,050	320,142
Share-based compensation (<i>Note 31</i>)		2,870	2,870
Currency translation differences	(22,519)		(22,519)
At 31 March 2023	34,573	265,920	300,493
At 1 January 2022	40,883	183,874	224,757
Share-based compensation (<i>Note 31</i>)	-	22,754	22,754
Currency translation differences	645		645
At 31 March 2022 (Unaudited)	41,528	206,628	248,156

30 FINANCIAL LIABILITY FOR REDEEMABLE RIGHTS

	As at 31 December			As at 31 March
	2020	2021	2022	2023
	RMB '000	RMB'000	RMB'000	RMB'000
Non-current portion	301,417	309,914	356,228	351,751

On 13 December 2019, the Company entered into an investment agreement with certain investor in round C investments (thereafter as "Investor in Round C"). In the agreement, the Company had an obligation to repurchase the Company's ordinary shares issued to this investor in round C investments. The redeemable rights are recognized as a financial liability.

The key terms of the redeemable rights are summarized as follows:

Redeemable rights

The Company or a third party designated by the Company shall repurchases all of the shares issued to the Investor in Round C, if the Company fails to complete an IPO within four years after the consummation of investment of the Investor in Round C, and the Investor in Round C fails to exit by way of, including but not limited to, trade sale of the Company.

If the failure of IPO is attributable to the subjective reasons of the Company, the redeemable price shall be the higher of: (i) appraised value provided by independent third-party valuation appraiser; (ii) actual paid price plus interests calculated at an annual compound rate of 8% from the date of the payment for the subscription price to the actual date of the purchases, minus accumulative dividends.

If the failure of IPO is not attributable to the subjective reasons of the Company, the redeemable price shall be actual paid price plus interests calculated at an annual simple rate of 2% from the date of the payment for the subscription price to the actual date of the purchases, minus accumulative dividends.

In the opinion of the directors of the Company, the redeemable rights would be determined under condition of the objective reasons aforementioned.

In February 2023, the Investor in Round C agreed to extend the repurchase date from January 31, 2024 to July 31, 2024.

31 SHARE-BASED PAYMENTS

(a) Restricted shares treated as compound instrument ("2017 plan" and "2018 plan")

The Company's 2016 RSUs Scheme was approved by the Board of Directors on August 2016. Under the 2016 RSUs Scheme, the RSUs were granted to eligible employees in 2017, 2018 and 2021.

On 1 January 2017 and 1 January 2018, 181 and 160 eligible employees ("Grantees A" and "Grantees B") were granted 1,935,000 and 2,782,500 restricted shares of the Company respectively. The restricted shares will be fully vested if Grantees A and Grantees B continue work in the Group upon initial public offering. The Subscription price of the restricted shares is USD1.47 per ordinary share.

If Grantees A and Grantees B resigned within three-year after the grant day, the Group shall refund the investment from Grantees A and Grantees B. If Grantees A and Grantees B resign after three-year service before the initial public offering of the Company, the Group shall repurchase restricted stock at USD2.94. As such the Group has a repurchase obligation before initial public offerings.

Under above plans, the difference between the grant date present value of the repurchase price at USD2.94 and the Subscription price at USD1.47 paid by Grantees A and Grantees B is treated as cash-settled share-based payment, and is recognized over the three-year service period after the grant date. The financing cost in connection with the present value of the repurchase price was recorded as interest expenses payables to eligible employees accordingly.

ACCOUNTANT'S REPORT

The fair value of the restricted shares has been valued to be USD2.94 and USD3.12 per share on the grant day respectively, by an independent qualified valuer using Black-Scholes model. Key assumptions are set as below:

	2017 plan	2018 plan
Risk-free interest rate	1.71%	1.61%
Expected volatility Discount rate	52.65% 21%	50.04% 20%

(b) Restricted shares in 2021 (2021 plan A)

On 1 January 2021, 36 eligible employees ("Grantees C") were granted 1,164,500 restricted shares of the Company which are vested when Grantees C complete certain non-market performance condition, and cannot resign before the initial public offering of the Company. The Subscription price of the restricted shares is USD1.47 per ordinary share.

The fair value of the restricted shares granted on the grant date, have been valued to be USD4.39 per share, by an independent qualified valuer using Black-Scholes model. Key assumptions are set as below:

	2021 plan A
Risk-free interest rate	1.09%
Expected volatility	51.11%
Discount rate	17%

(c) Share options ("2020 plan" and "2021 plan B")

On 1 January 2020 and 2021, 4,841,000 and 11,037,200 share options were granted to certain employees ("Grantees D") of the Group at a consideration of USD2.94 per share. Under the employee incentive plan, Grantees D are granted options which only vest if certain service and performance condition are met. The share options shall be subject to vesting schedule of three years from the vesting commencement date, subject to Grantees D continuing to be an employee of the Group.

The fair values of the share options are USD2.50-2.55, and USD3.18-3.29 per share at the grant date in 2020 and 2021 respectively, which has been valued by an independent qualified valuer using back-solve method. Key assumptions are set as below:

	2020 plan	2021 plan B
Risk-free interest rate	2.06%	1.09%
Expected volatility	40.00%	51.11%
Discount rate	18%	17%

No options expired during the years ended December 31, 2020, 2021, 2022 and three months period ended 31 March 2022 and 2023.

(d) Share options ("2021 plan C")

On 1 July 2021, 1,384,700 share options were granted to certain employees ("Grantees E") of the Group at a consideration of USD2.94 per share. Under the employee incentive plan, Grantees E are granted options which only vest if certain service and performance condition are met. The share options shall be subject to vesting schedule of Grantees E continuing to be an employee of the Group at the date of initial public offering.

The fair values of the share options has been valued by an independent qualified valuer using back-solve method. Key assumptions are set as below:

	2021 plan C
Risk-free interest rate	1.5%
Expected volatility	53.4%
Discount rate	15%

No options expired during the years ended December 31, 2020, 2021, 2022 and three months period ended 31 March 2022 and 2023.

Above employee plan are carried out through certain special vehicle, which are controlled and consolidated by the Group, and the restrict ordinary shares held by such special vehicle were disclosed as treasury shares accordingly (Note 28).

(e) Expenses arising from share-based payment transactions

	Year ended 31 December			Three montl 31 Ma	
	2020	2020 2021	2022	2022	2023
	RMB'000	RMB'000	RMB'000	RMB'000 (Unaudited)	RMB'000
2017 Plan	315	297	(51)	(24)	(50)
2018 Plan	6,416	552	(110)	(20)	(100)
2020 Plan	27,313	15,548	8,013	2,679	(1, 142)
2021 Plan A	_	14,827	7,105	1,946	(407)
2021 Plan B	_	111,779	53,893	15,347	4,771
2021 Plan C		10,557	10,326	2,826	(202)
	34,044	153,560	79,176	22,754	2,870

As at 31 December 2020, 2021, 2022 and 31 March 2023, the accumulated expenses arising from share-based payment transactions amounting to RMB30,313,000, RMB183,873,000, RMB263,049,000 and RMB265,919,000, respectively are recognized in the share-based compensation reserve.

32 TRADE PAYABLES

Aging analysis of the trade payables at the end of each reporting period are as follows:

	As	As at 31 March		
	2020	2021	2022	2023
	RMB'000	RMB'000	RMB'000	RMB'000
– Up to 3 months	78,004	142,431	144,580	49,658
– 3 to 6 months	1,622	18,034	10,613	82,226
– 6 months to 1 year	2,204	22,838	26,838	27,853
- 1 to 2 years	18,892	14,192	40,463	24,661
-2 to 3 years	6,772	1,517	9,354	9,028
- 3 to 4 years	9,683	467	1,391	-
– 4 to 5 years	5	439	354	324
- over 5 years	92	78	517	79
	117,274	199,996	234,110	193,829

⁽i) The carrying amounts of trade payables are considered to be approximated to their fair values, due to their short-term nature.

33 OTHER PAYABLES AND ACCRUALS

The Group

	As	As at 31 March		
	2020	2021	2022	2023
	RMB'000	RMB'000	RMB'000	RMB'000
Current				
Others due to related parties	9,008	9,218	-	_
Payables to third parties in relation to sales of smart healthcare				
products as an agent	28,217	_	_	_
Payroll and welfare payables	42,293	46,759	36,600	33,325
Payables for purchase of property,				
plant and equipment	5,890	2,178	2,067	895
Tax payables	482	9,403	3,447	1,350
Payment to eligible employees				
$(Note \ 31 \ (a)(b)(c))$	65,055	95,864	96,943	93,064
Short-term leases payables	2,451	1,064	2,112	2,276
Accrual expenses	3,710	6,787	7,022	5,436
Listing expenses	-	5,640	6,494	8,922
Others	6,154	9,240	3,578	4,267
Non-Current				
Others	300			
	163,560	186,153	158,263	149,535

The Company

	As	As at 31 March		
	2020	2021	2022	2023
	RMB'000	RMB'000	RMB'000	RMB'000
Current				
Payment to eligible employees				
$(Note \ 31 \ (a))$	37,747	36,041	39,370	38,845
Others		6,166	6,583	9,005
	37,747	42,207	45,953	47,850

34 DEFERRED INCOME

	As at 31 December			As at 31 March
	2020	2021	2022	2023
	RMB'000	RMB'000	RMB'000	RMB'000
Government grants				
Income-related grants (a)	15,704	11,898	6,680	6,880
To be realized within 12 months To be realized after more than 12	5,730	8,318	4,460	4,460
months	9,974	3,580	2,220	2,420
	15,704	11,898	6,680	6,880

(a) The income-related grants are mainly subsidies received from the government for compensating the Group's research and development activities with regards to certain projects. The amount of government grants that credited to the consolidated statements of comprehensive loss is disclosed in Note 6.

35 BORROWINGS

	As at 31 December			As at 31 March
	2020	2021	2022	2023
	RMB '000	RMB'000	RMB'000	RMB'000
Secured –				
Guaranteed Bank borrowings (a)	310,988	-	-	-
Unsecured (b)		390,050	509,700	509,640
	310,988	390,050	509,700	509,640
Current	71,118	460	280	280
Non-current	239,870	389,590	509,420	509,360

(a) Bank borrowings mature until 2025 and bear average coupons of 5.22%, 5.12%, 4.98% and 4.98% for the year ended 31 December 2020, 2021, 2022 and three months ended 31 March 2023, respectively.

(b) On 16 January 2020, the Group obtained a bank borrowing with a floating interest rate of Loan Prime Rate (LPR) plus 1.075%, amounting to RMB60 million which will be mature until 15 January 2023. The interest shall be paid quarterly, and the principal of RMB50,000 shall be repaid on 15 July 2020, 15 January 2021, 15 July 2021, 15 January 2022, and 15 July 2022 respectively. The remaining RMB59.95 million which shall be repaid on 15 January 2023 has been paid in 2022.

On 21 February 2020, the Group obtained a bank borrowing with a floating interest rate of Loan Prime Rate (LPR) plus 1.175%, amounting to RMB60 million which will be mature until 20 February 2023. The interest shall be paid quarterly, and the principal of RMB50,000 shall be repaid on 20 August 2020, 20 February 2021, 20 August 2021, 20 February 2022, and 20 August 2022 respectively. The remaining RMB59.95 million which shall be repaid on 20 February 2023 has been paid in 2022.

On 28 August 2020, the Group obtained a bank borrowing with a floating interest rate of Loan Prime Rate (LPR) plus 1%, amounting to RMB30 million which will be mature until 27 August 2023. The interest shall be paid quarterly, and the principal of RMB50,000 shall be repaid on 28 February 2021, 27 August 2021, 28 February 2022, 27 August 2022, and 28 February 2023 respectively. The remaining RMB29.95 million which shall be repaid on 27 August 2023 has been paid in 2022.

On 1 July 2021, the Group obtained a bank borrowing with a floating interest rate of Loan Prime Rate (LPR) plus 1.375%, amounting to RMB50 million which will be mature until 30 June 2024. The interest shall be paid quarterly, and the principal of RMB250,000 shall be repaid on 30 December 2021, 30 June 2022, 30 December 2022, 30 June 2023, and 30 December 2023 respectively. The remaining RMB49.75 million shall be repaid on 30 June 2024.

On 23 September 2021, the Group obtained a bank borrowing with a floating interest rate of Loan Prime Rate (LPR) plus 1.375%, amounting to RMB90 million which will be mature until 22 September 2024. The interest shall be paid quarterly, and the principal of RMB250,000 shall be repaid on 22 March 2022, 22 September 2022, 22 March 2023, 22 September 2023, and 22 March 2024 respectively. The remaining RMB89.75 million shall be repaid on 22 September 2024.

On 28 December 2021, the Group obtained a bank borrowing with a floating interest rate of Loan Prime Rate (LPR) plus 0.575%, amounting to RMB100 million which will be mature until 27 December 2024. The interest shall be paid quarterly, and the principal of RMB50,000 shall be repaid on 27 June 2022, 27 December 2022, 27 June 2023, 27 December 2023 and 27 June 2024 respectively. The remaining RMB99.95 million shall be repaid on 27 December 2024.

On 31 May 2022, the Group obtained a bank borrowing with a floating interest rate of Loan Prime Rate (LPR) plus 0.3%, amounting to RMB120 million which will be mature until 30 May 2025. The interest shall be paid quarterly, and the principal of RMB60,000 shall be repaid on 21 June 2022, 21 December 2022, 21 June 2023, 21 December 2023, 21 June 2024 and 21 December 2024 respectively. The remaining RMB199.94 million shall be repaid on 30 May 2025.

On 30 June 2022, the Group obtained a bank borrowing with a floating interest rate of Loan Prime Rate (LPR) plus 0.775%, amounting to RMB120 million which will be mature until 29 June 2025. The interest shall be paid quarterly, and the principal of RMB50,000 shall be repaid on 29 December 2022, 29 June 2023, 29 December 2023, 29 June 2024 and 29 December 2024 respectively. The remaining RMB199.95 million shall be repaid on 29 June 2025.

On 31 August 2022, the Group obtained a bank borrowing with a floating interest rate of Loan Prime Rate (LPR) plus 0.925%, amounting to RMB30 million which will be mature until 30 August 2025. The interest shall be paid quarterly, and the principal of RMB10,000 shall be repaid on 28 February 2023, 30 August 2023, 28 February 2024, 30 August 2024, and 28 February 2025 respectively. The remaining RMB29.95 million shall be repaid on 30 August 2025.

The bank borrowings guaranteed by Dalian Neusoft Holdings Co., Ltd. was released as at 31 May 2021.

(c) At the end of each reporting period, the group's borrowings were repayable as follows:

	As	As at 31 March		
	2020	2021	2022	2023
	RMB'000	RMB'000	RMB'000	RMB'000
Within 1 year	71,118	460	280	280
Between 1 and 2 years	89,950	150,080	239,570	239,520
Between 2 and 5 years	149,920	239,510	269,850	269,840
	310,988	390,050	509,700	509,640

(d) Details of the group's exposure to risks arising from current and non-current borrowings are set out in Note 3.1.

36 INVESTMENTS IN SUBSIDIARIES

	As	As at 31 March		
	2020	2021	2022	2023
	RMB'000	RMB'000	RMB'000	RMB'000
Investments in subsidiaries Less: allowance for impairment of	1,851,837	2,005,398	2,111,977	2,090,588
investments in subsidiaries				
	1,851,837	2,005,398	2,111,977	2,090,588

The details of the subsidiaries are disclosed in note 11.

37 DEFERRED INCOME TAX ASSETS AND LIABILITIES

(a) The analysis of deferred income tax assets and deferred income tax liabilities (prior to any offset pursuant to net-off provisions) is as follows:

	As	As at 31 March		
	2020	2021	2022	2023
	RMB'000	RMB'000	RMB'000	RMB'000
Deferred income tax assets: – Deferred income tax assets to be recovered after more				
than 12 months – Deferred income tax assets to be recovered within 12	29,748	14,603	14,003	14,412
months				
	29,748	14,603	14,003	14,412
Deferred income tax liabilities: - Deferred income tax				
liabilities to be settled after more than 12 months	(25,065)	(11,788)	(13,081)	(13,719)
 Deferred income tax liabilities to be settled within 12 months 				
	(25,065)	(11,788)	(13,081)	(13,719)
	4,683	2,815	922	693

(b) The net movement on the deferred income tax account is as follows:

	Year e	nded 31 Decem	Three mont 31 Ma		
	2020	2021	2022	2022	2023
	RMB'000	RMB'000	RMB'000	RMB'000 (Unaudited)	RMB'000
At beginning of the year/period Credit/(charged) to income tax	345	4,683	2,815	2,815	922
expense (Note 13) Other	4,313	(1,868)	(1,893)	(798)	(229)
At end of the year/period	4,683	2,815	922	2,017	693

(c) The gross movements in deferred income tax assets and deferred income tax liabilities during the year are as follows:

	Deferred income tax assets- provision for impairment loss	Deferred income tax assets- provision for inventories	Deferred income tax assets- RSUs and options	Deferred income tax assets- Lease liabilities	Deferred income tax assets- Tax losses	Deferred income tax liabilities- accelerated depreciation	Deferred income tax liabilities- right-of- use assets	Total
	RMB'000	RMB'000	RMB'000	RMB'000	RMB'000	RMB'000	RMB'000	RMB'000
As at 1 January 2020	1	71	-	33,260	-	(14)	(32,973)	345
Credited/(charged) to profit or loss	8	(15)	61	(8,146)	4,508	1	7,921	4,338
As at 31 December 2020	9	56	61	25,114	4,508	(13)	(25,052)	4,683
Credited/(charged) to profit or loss	122	(33)	1,800	(13,581)	(3,453)		13,277	(1,868)
As at 31 December 2021	131	23	1,861	11,533	1,055	(13)	(11,775)	2,815
(Charged)/credited to profit or loss	(11)	(23)	(1,861)	1,397	(102)		(1,293)	(1,893)
As at 31 December 2022	120		_	12,930	953	(13)	(13,068)	922
(Charged)/credited to profit or loss	(18)				36		(638)	(229)
As at 31 March 2023	102	_	_	13,321	989	(13)	(13,706)	693
As at 1 January 2022	131	23	1,861	11,533	1,055	(13)	(11,775)	2,815
(Charged)/credited to profit or loss	(16)	-	(1,861)	(1,647)	1,382	-	1,344	(798)
As at 31 March 2022 (Unaudited)	115	23		9,886	2,437	(13)	(10,431)	2,017

(d) Deferred income tax assets

As	As at 31 March		
2020	2021	2022	2023
RMB'000	RMB'000	RMB'000	RMB'000
9	131	120	102
25,114	11,533	12,930	13,321
4,508	1,055	953	989
56	23	_	_
61	1,861		
29,748	14,603	14,003	14,412
(24,588)	(11,272)	(12,814)	(13,230)
5,160	3,331	1,189	1,182
	2020 <i>RMB</i> '000 9 25,114 4,508 56 61 29,748 (24,588)	RMB'000 RMB'000 9 131 25,114 11,533 4,508 1,055 56 23 61 1,861 29,748 14,603 (24,588) (11,272)	$\begin{array}{ c c c c c c c c c c c c c c c c c c c$

(e) Deferred income tax liabilities

	As	As at 31 March		
	2020	2021	2022	2023
	RMB'000	RMB'000	RMB'000	RMB'000
The balance comprises temporary differences attributable to:				
Right-of-use assets	25,052	11,775	13,068	13,706
Accelerated depreciation	13	13	13	13
Total deferred income tax				
liabilities	25,065	11,788	13,081	13,719
Set-off of income tax assets pursuant to set-off				
provision	(24,588)	(11,272)	(12,814)	(13,230)
Net deferred income tax				
liabilities	477	516	267	489

38 CASH FLOW INFORMATION

(a) Cash used in operations

	Year e	nded 31 Decem	Three mont 31 Ma		
	2020	2021	2022	2022	2023
	RMB'000	RMB'000	RMB'000	RMB'000 (Unaudited)	RMB'000
Loss before income tax:	(203,021)	(292,847)	(238,308)	(83,985)	(46,531)
Adjustments for:					
– Depreciation and					
amortization	57,165	41,830	34,020	8,771	8,743
– Net losses/(gains) on	,	,	,	-,	-,
disposal of subsidiaries					
and associates	4,972	(17,194)	(8,532)	(8,532)	_
- Net gains on disposal of					
Assets classified as held					
for sale	_	(744)	_	_	_
- Share-based					
compensation	34,044	153,560	79,176	22,754	2,870
- Other income - interest					
on wealth management					
products	(829)	(306)	-	_	-
- Other gains/(losses) on					
disposal of long-term					
assets	542	(2,864)	(2,368)	-	(223)
- Disposal of long-term					
assets	346	1	359	330	394
- Share of losses of					
associates	3,909	4,148	4,762	1,344	1,126
– Finance costs – net	43,155	35,103	38,069	8,685	5,896
– Foreign exchange					
losses/(gains)	19,623	(1,709)	12,733	(510)	(1,957)
Change in working capital:					
- Inventories	12,603	(23,183)	(19)	3,559	(6,173)
– Provisions	24,139	23,591	35,866	2,349	347
- Other operating assets	(64,598)	(94,631)	(87,126)	(35,638)	3,605
- Other operating					
liabilities	49,858	90,725	55,826	(55,961)	(23,913)
Cash used in operations	(18,092)	(84,520)	(75,542)	(136,834)	(55,816)

(b) Net debt reconciliation

	As	As at 31 March		
	2020	2021	2022	2023
	RMB'000	RMB'000	RMB'000	RMB'000
Cash and cash equivalents	391,681	364,737	350,748	275,503
Liquid investments	27,690	_	-	-
Borrowings	(310,988)	(390,050)	(509,700)	(509,640)
Lease liabilities	(132,790)	(65,169)	(61,624)	(62,289)
Financial liability for redeemable rights	(301,417)	(309,914)	(356,228)	(351,751)
Net debt	(325,824)	(400,396)	(576,804)	(648,177)
Cash and liquid investments	419,371	364,737	350,748	275,503
Gross debt	(745,195)	(765,133)	(927,552)	(923,680)
Net debt	(325,824)	(400,396)	(576,804)	(648,177)

	Liabilities from financing activities					
		.	Financial instruments with redeemable	Total		
	Borrowings	Leases	rights			
	RMB'000	RMB'000	RMB'000	RMB'000		
Debt as at 01/01/2020	(317,567)	(162,769)	(183,864)	(664,200)		
Proceeds from bank borrowings	(150,000)	_	_	(150,000)		
Repayments of bank borrowings Proceeds from shareholders'	100,169	-	-	100,169		
borrowings	56,400	_	_	56,400		
Payments of lease liabilities	-	31,700	_	31,700		
New leases	-	(120)	-	(120)		
Financial instruments with						
redeemable rights	-	-	(121,306)	(121,306)		
Interest accured (Note 10)	_	(8,723)	(15,834)	(24,557)		
Foreign exchange adjustments	10	-	19,587	19,597		
Termination of lease contracts		7,122		7,122		
Debt as at 31/12/2020	(310,988)	(132,790)	(301,417)	(745,195)		
Proceeds from bank borrowings	(240,804)	_	_	(240,804)		
Repayments of bank borrowings	161,040	_	_	161,040		
Proceeds from shareholders'						
borrowings	706	_	-	706		
Payments of lease liabilities	-	26,731	-	26,731		
New leases	-	(12,218)	-	(12,218)		
Interest accured (Note 10)	_	(4,357)	(15,562)	(19,919)		
Foreign exchange adjustments	(4)	-	7,065	7,061		
Termination of lease contracts		57,465		57,465		
Debt as at 31/12/2021	(390,050)	(65,169)	(309,914)	(765,133)		

	Liabilities from financing activities					
			Financial instruments with redeemable			
	Borrowings	Leases	rights	Total		
		RMB'000		RMB'000		
Proceeds from bank borrowings	(270,000)	_	_	(270,000)		
Repayments of bank borrowings Disposal of investments in	150,170	-	-	150,170		
subsidiaries	180	_	-	180		
Payments of lease liabilities	_	28,000	_	28,000		
New leases	-	(29,232)	-	(29,232)		
Interest accured (Note 10)	-	(2,301)	(17,162)	(19,463)		
Foreign exchange adjustments	-	-	(29,152)	(29,152)		
Rent reduction due to COVID-19	-	1,018	-	1,018		
Termination of lease contracts		6,060		6,060		
Debt as at 31/12/2022	(509,700)	(61,624)	(356,228)	(927,552)		
Debt as at 01/01/2023	(509,700)	(61,624)	(356,228)	(927,552)		
Repayments of bank borrowings	60	_	_	60		
Payments of lease liabilities	_	7,646	_	7,646		
New leases	-	(13,203)	-	(13,203)		
Interest accured (Note 10)	-	(703)	(274)	(977)		
Foreign exchange adjustments	-	-	4,751	4,751		
Termination of lease contracts		5,595		5,595		
Debt as at 31/03/2023	(509,640)	(62,289)	(351,751)	(923,680)		
Debt as at 01/01/2022	(390,050)	(65,169)	(309,914)	(765,133)		
Repayments of bank borrowings Disposal of investments in	80	_	_	80		
subsidiaries	180	_	_	180		
Payments of lease liabilities	_	9,980	-	9,980		
Interest accured (Note 10)	_	(695)	(4,011)	(4,706)		
Foreign exchange adjustments	_	_	1,337	1,337		
Termination of lease contracts		545		545		
Debt as at 31/03/2022 (Unaudited)	(389,790)	(55,339)	(312,588)	(757,717)		

39 COMMITMENTS

(a) Lease commitments

The Group's future aggregate minimum lease payments due under short-term leases (which are exempted from recognizing the related right-of-use assets and lease liabilities) are as follows:

	As	As at 31 March		
	2020	2021	2022	2023
	RMB'000	RMB'000	RMB'000	RMB'000
Within 1 year	4,249	92	3	_

40 TRANSACTIONS WITH NON-CONTROLLING INTERESTS

On 1 June 2020, the Group acquired an additional 8% equity of Dalian Xikang Health Management Consulting Co., Ltd. ("Dalian Xikang"). Dalian Xikang became the wholly owned subsidiary of the group.

On 24 August 2021, Taiyuan Xikang Cloud Hospital management Co., Ltd. ("Taiyuan Xikang") became a wholly owned subsidiary of the Group through the withdrawal of non-controlling interests.

The effect on the equity during the year is summarized as follows:

	Year ended 31 December			Three months ended 31 March	
	2020	2021	2022	2022	2023
	RMB'000	RMB'000	RMB'000	RMB'000 (Unaudited)	RMB '000
Carrying amount of non-controlling interests					
acquired	3,230	(572)	_	_	_
Consideration paid to					
non-controlling interests	3,500				
Excess of consideration paid recognized in the transactions with non-controlling interests					
reserve within equity	270	572	_		_

41 DISPOSAL/LIQUIDATION OF SUBSIDIARIES

In 2020, the Group also disposed four subsidiaries, including Handan Xikang Cloud Hospital Management Co., Ltd, Handan Xikang Hospital Co., Ltd., and Changsha Xikang Healthcare Management Co., Ltd. and Changsha Xikang Cloud Hospital Co., Ltd.

To streamline the Group's business operations, the Group disposed seven subsidiaries to Jiangsu Lixin Technology Development Co., Ltd. in 2021, including Chongqing Xikang Health Technology Co., Ltd., Dalian Xikang Health Management Consulting Co., Ltd., Dalian Neusoft Xikang Comprehensive Outpatient Department Co., Ltd., Hefei Baohe Xikang Comprehensive Clinic Co., Ltd., Beijing Neusoft Xikang Health Management Co., Ltd., Shanghai Lingang Xikang Cloud Hospital Co., Ltd., Fuzhou Xikang Health Examination Centre Co., Ltd.,

These seven subsidiaries contributed the revenue of RMB15.38 million and RMB6.71 million to the Group and the net loss of RMB9.40 million and RMB4.86 million and to the Group for the years ended 31 December 2020 and 2021, respectively after adjusting for consolidation eliminations.

On 20 April 2021, Jiangsu Lixin Technology Development Co., Ltd. entered into an investment agreement with Neusoft Xikang Healthcare Technology Co., Ltd. and Neusoft Management Consulting (Shanghai) Co., Ltd. and subscribed for 51% equity interests of Neusoft Management Consulting (Shanghai) Co., Ltd. through capital increase of RMB98.41 million.

The Group liquidated two insignificant subsidiaries, including Heli Investments Co., Ltd. and Shanghai Kangji Investments Center (Limited Partnership) in June and September 2021 respectively.

The Group liquidated three insignificant subsidiaries, including Guangzhou Xikang Health Technology Co., Ltd., Guangzhou Haizhu XiKang Clinic Co., Ltd. and Hainan XiKang Health Management Co., Ltd. in February, January and August 2022 respectively. Moreover, on January 2, 2022, the Group transferred 68.55% equity interest in Aerotel Medical Systems (1998) Limited to Aerotel Ltd. As at the date of transfer, Aerotel Medical Systems (1998) Limited had a net liabilities of RMB11.6 million, and the Group paid USD219,999 as the consideration to Aerotel Ltd. After this transaction, Aerotel Ltd. will bear all debts and any legal liability of Aerotel Medical Systems (1998) Limited that have occurred and are likely to occur in future.

The consideration received and the net assets of the disposed subsidiaries at the date of disposal and the net assets of liquidation subsidiaries were as follows:

	Year er	nded 31 Decem	Three months ended 31 March		
	2020	2021	2022	2022	2023
	RMB'000	RMB'000	RMB'000	RMB'000 (Unaudited)	RMB'000
Property, plant and equipment	15,395	98,899	127	127	_
Right-of-use assets	_	38,907	-	-	-
Intangible assets	223	314	-	-	-
Inventory	_	388	1,606	1,606	-
Trade receivables	162	5,238	902	902	_
Other receivables and					
prepayments	1,094	12,831	424	424	-
Cash and cash equivalents	927	19,786	42	42	_
Short-term borrowing	_	_	(180)	(180)	_
Trade payables	(289)	(284)	(721)	(721)	_
Contract liabilities	2	(951)	_	_	-
Lease liabilities	_	(49,544)	-	-	-
Other payables and accruals	(112)	(12,593)	(12,127)	(12,127)	
Net assets	17,402	112,991	(9,927)	(9,927)	_
Non-controlling interests	(8,537)				
	8,865	112,991	(9,927)	(9,927)	_
(Loss)/gain on disposal of subsidiaries	(5,039)	17,194	8,532	8,532	_
Consideration	3,826	130,185	(1,395)	(1,395)	

Net inflow of cash and cash equivalents in respect of disposal/liquidation of subsidiaries:

	Year er	nded 31 Decem	Three months ended 31 March			
	2020	2021	2022	2022	2023	
	RMB'000	RMB'000	RMB'000	RMB'000 (Unaudited)	RMB'000	
Cash considerations received/(paid) during the						
year	2,375	3,070	(1,395)	(1,395)	-	
Less: Cash and cash equivalents						
disposed	(927)	(19,786)	(42)	(42)	_	
Net cash inflow on disposal/liquidation of a subsidiaries	1,448	(16,716)	(1,437)	(1,437)		
Return of investments to non- controlling interests upon liquidation of subsidiaries Net proceeds/(payments) from	_	_	_	_	_	
disposal of subsidiaries	1,448	(16,716)	(1,437)	(1,437)	_	

42 STATEMENTS OF CHANGES IN EQUITY OF THE COMPANY

	Share capital	Share premium	Treasury shares	Other reserves	Retained earnings	Total
	RMB'000	RMB'000	RMB'000	RMB'000	RMB'000	RMB'000
Balance at 1 January 2020	867	1,653,342	(183,864)	23,983	89,153	1,583,481
Comprehensive loss Profit for the year Currency translation differences	-	-		- 14,965	7,351	7,351 14,965
Transactions with owners Contributions from shareholders Share-based payments	73	278,728	(121,306)	28,208		157,495 28,208
Balance at 31 December 2020	940	1,932,070	(305,170)	67,156	96,504	1,791,500
Balance at 1 January 2021	940	1,932,070	(305,170)	67,156	96,504	1,791,500
Comprehensive income Loss for the year Currency translation differences	-	-	-	4,041	(31,781)	(31,781) 4,041
Transactions with owners Share-based payments				153,560		153,560
Balance at 31 December 2021	940	1,932,070	(305,170)	224,757	64,723	1,917,320
Balance at 1 January 2022	940	1,932,070	(305,170)	224,757	64,723	1,917,320
Comprehensive income Loss for the year Currency translation differences Transactions with owners	-	-	-	16,209	(32,902)	(32,902) 16,209
Share-based payments				79,176		79,176
Balance at 31 December 2022	940	1,932,070	(305,170)	320,142	31,821	1,979,803
Balance at 1 January 2022	940	1,932,070	(305,170)	224,757	64,723	1,917,320
Comprehensive income Loss for the period Currency translation differences		-		_ 645	(12,289)	(12,289) 645
Transactions with owners Share-based payments				22,754		22,754
Balance at 31 March 2022 (Unaudited)	940	1,932,070	(305,170)	248,156	52,434	1,928,430
Balance at 1 January 2023	940	1,932,070	(305,170)	320,142	31,821	1,979,803

ACCOUNTANT'S REPORT

	Share capital	Share premium	Treasury shares	Other reserves	Retained earnings	Total
	RMB'000	RMB'000	RMB'000	RMB'000	RMB'000	RMB'000
Comprehensive income						
Loss for the period	_	_	_	_	(7,271)	(7,271)
Currency translation differences	-	-	-	(22,519)	-	(22,519)
Transactions with owners						
Share-based payments				2,870		2,870
Balance at 31 March 2023	940	1,932,070	(305,170)	300,493	24,550	1,952,883

43 RELATED PARTY TRANSACTIONS

The significant transactions carried out between the Group and its related parties during the track record periods are disclosed as follows. In the opinion of the directors of the Company, the related party transactions were carried out in the normal course of business and at terms negotiated between the Group and the respective related parties. The Group's pricing policies of the transactions with related parties are determined on the basis of mutual negotiations between the relevant parties.

Parties are considered to be related if one party has the ability, directly or indirectly, to control the other party or exercise significant influence over the other party in making financial and operating decisions. Parties are also considered to be related if they are subject to common control. Members of key management and their close family member of the Group are also considered as related parties.

(a) Names and relationships with related parties

Name of related party	Nature of relationship
Neusoft Group Co., Ltd. ("Neusoft Corporation")	Shareholder
Dalian Neusoft Holdings Co., Ltd. ("Neusoft Holdings")	Shareholder
PICC Property and Casualty Company Limited. ("PICC P&C")	Shareholder
Neusoft Group (Dalian) Co. Ltd	Subsidiary of Neusoft Corporation
Neusoft Group (Beijing) Co. Ltd	Subsidiary of Neusoft Corporation
Neusoft Group (Shanghai) Co. Ltd	Subsidiary of Neusoft Corporation
Neusoft Group (Guangzhou) Co. Ltd	Subsidiary of Neusoft Corporation
Neusoft Group (Hainan) Co. Ltd	Subsidiary of Neusoft Corporation
Neusoft Group (Nanchang) Co. Ltd	Subsidiary of Neusoft Corporation
Neusoft Group (Changchun) Co. Ltd	Subsidiary of Neusoft Corporation
Neusoft Group (Yichang) Co. Ltd	Subsidiary of Neusoft Corporation
Tianjin Binhai Certificate Authority Co., Ltd	Subsidiary of Neusoft Corporation
Neusoft Medical Industrial Park Development Co. Ltd	Subsidiary of Neusoft Corporation
Neusoft Xinxiang Big Health Industry Information Co. Ltd	Subsidiary of Neusoft Corporation
Neusoft Group (Lanzhou) Co. Ltd	Subsidiary of Neusoft Corporation
Neusoft Group (Nanning) Co. Ltd	Subsidiary of Neusoft Corporation
Neusoft Group (Hohhot) Co. Ltd	Subsidiary of Neusoft Corporation
Hanfeng Intelligent Medical Collaborative Innovation Intelligent	Subsidiary of Neusoft Corporation
Research Institute (Liaoning) Co., Ltd	
Neusoft Group Nanjing Co. Ltd	Subsidiary of Neusoft Corporation
Neusoft Group Chongqing Co. Ltd	Subsidiary of Neusoft Corporation
Neusoft Cloud Technology Co. Ltd	Subsidiary of Neusoft Corporation
Neusoft Cloud Technology (Shenyang) Co. Ltd	Subsidiary of Neusoft Corporation
Shenyang Neusoft System Integration Technology Co. Ltd	Subsidiary of Neusoft Corporation
Shandong Neusoft System Integration Co. Ltd	Subsidiary of Neusoft Corporation
Xian Neusoft System Integration Co. Ltd	Subsidiary of Neusoft Corporation
Chengdu Neusoft System Integration Co. Ltd	Subsidiary of Neusoft Corporation
Wuhan Neusoft Information Technology Co., Ltd.	Subsidiary of Neusoft Corporation
Shenyang Daily Digital Advertising Communication Co. Ltd	Subsidiary of Neusoft Corporation

Name of related party

Tianjin Zhiyi Technology Co., Ltd Shenyang Neusoft Traffic Information Technology Co. Ltd Shenzhen Neusoft Software Co. Ltd Hunan Neusoft Software Co. Ltd Hebei Neusoft Software Co. Ltd Neusoft Group (Shandong) Information Technology Co. Ltd Yichang Neusoft Ruiyun Education Technology Co. Ltd Neusoft Hanfeng Medical Technology Co., Ltd Dandong Smart City Operation Co., Ltd Shenyang Neusoft Property Management Co. Ltd Living Space (Shanghai) Data Technology Service Co., Ltd Living Space (Shenyang) Data Technology Service Co., Ltd Guangzhou Neusoft Technology Business Incubator Co. Ltd Shenyang Neusoft Intelligent Medical Technology Research Institute Co. Ltd Shenyang Neusoft Xinglin Intelligent Medical Enterprise Management Co., Ltd Hebei Shugang Technology Co. Ltd Ruichi Electric Equipment (Dalian) Electric System Co., Ltd Neusoft Ruichi Automotive Technology (Shanghai) Co., Ltd Neusoft Ruichi Automotive Technology (Dalian) Co., Ltd Neusoft Ruichi Automotive Technology (Shenyang) Co., Ltd Ruichi New Energy Power System (Wuhan) Co., Ltd Ruicida New Energy Automotive Technology (Beijing) Co., Ltd Ruicida New Energy Vehicle Technology (Shenyang) Co., Ltd Ruicida New Energy Automobile Technology Co., Ltd NEUSOFT JAPAN CO. LTD Tianjin Neusoft Software Co., Ltd. Neusoft Group (Wuhan) Co., Ltd. Dalian Neusoft Zhixing Technology Co., Ltd. Liaoning Boying Technology Co., Ltd. Neusoft Group (Yantai) Co., Ltd. Hangzhou Neusoft Software Co., Ltd. Neusoft Group (Xuzhou) Co., Ltd. Dalian Qixian Zhiyuan Technology Research Institute Co. Ltd. Neusoft Group (Heilongjiang) Co., Ltd. Neusoft Group (Ningbo) Co., Ltd. Shenyang Neusoft System Integration Engineering Co. Ltd Shanghai Sirui Information Technology Co., Ltd Pu'er Jinggu Yunshe Hotel Co., Ltd Beijing Srui Information Technology Co., Ltd Dalian Srui Information Technology Co., Ltd Shenyang Srui Information Technology Co., Ltd Dalian Neusoft Hetang Technology Co. Ltd Liaoning Neusoft Venture Capital Co. Ltd Dalian Neusoft Software Park Industrial Development Co. Ltd Nanjing Neusoft Talent Training Center Dalian Neusoft Software Personnel Training Center Shenyang Neusoft Software Talent Training Center Dalian Ruidao Yibo Education Information Technology Co., Ltd Guangzhou Neusoft Software Talent Vocational Training School Qinhuangdao Neusoft University of Entrepreneurship Dalian Xikang Yunshe Hotel Management Co., Ltd Pu'er Ximeng Yunshe Hotel Co., Ltd Dalian Neusoft Education Technology Group Co. Ltd Chengdu Neusoft University Guangdong Neusoft University Dalian Neusoft University of Information Dalian Xikang Yunshe Development Co., Ltd (i)

Nature of relationship

Subsidiary of Neusoft Corporation Subsidiary of Neusoft Holdings Subsidiary of Neusoft Holdings

Name of related party

Nature of relationship

Chengdu Neusoft Information Technology Development Co. Ltd Subsidiary of Neusoft Holdings Dalian Neusoft Industry Management Service Co. Ltd Shanghai Ruixiang Information Technology Co., Ltd Dalian Neusoft Thinking Technology Development Co., Ltd. Dalian Neusoft Electronic Publishing House Co. Ltd Dalian Yunguan Information Technology Co. Ltd Hainan Yunshe Hotel Management Co., Ltd Dalian High Tech Zone Neusoft Training School Co. Ltd Guangdong Ruidao Co-Create Technology Co., Ltd Shenyang Neusoft Ruidao Education Service Co. Ltd Dalian Neusoft Ruichuang Technology Development Co. Ltd Qingdao Neusoft Ruidao Education Information Technology Co. Ltd Beijing Neusoft Yuetong Software Technology Co. Ltd Qiqin Technology (Beijing) Co., Ltd. (former name: Beijing Neusoft Huiju Information Technology Co., Ltd.) Dalian Neusoft Holding Ruikang Medical Management Co., Ltd. Beijing Neusoft Medical Equipment Co. Ltd Neusoft Medical Technology Co. Ltd Shanghai Neusoft Medical Technology Co., Ltd Neusoft Wittmann Biological Technology (Nanjing) Co., Ltd Neusoft Wittmann Biological Technology (Shenyang) Co. Ltd Shenyang Neusoft Medical System Import & Export Co. Ltd Shenyang Neusoft Zhirui Radiotherapy Technology Co. Ltd Shenvang Neusoft Spectral Magnetic Resonance Technology Co. Ltd Shenvang Neusoft Pestone Medical System Co. Ltd Shanghai Neusoft Medical Equipment Co. Ltd PICC Life Insurance Co., Ltd. PICC Health Insurance Co., Ltd. Huaxia Bank Co., Ltd Dandong Jinhai building business service Co., Ltd Jinke Property Group Co., Ltd. Changsha Huiren Healthcare Management Co., Ltd. Liaoning Jinhai Real Estate Development Group Co., Ltd. (hereinafter referred to as "Jinhai Group") Hangzhou Lanxi Chengyuan Medical Outpatient Department Co. Ltd Chongqing Jinke Kejian Real Estate Co. Ltd Lanxi Healthcare Management Group Co., Ltd. Neusoft Management Consulting (Shanghai) Co., Ltd. (ii) Associate Shenyang Advanced Medical Equipment Technology Incubation Center Co. Ltd Neusoft Medical System Co., Ltd ("Neusoft Medical") Silk Road Neusoft Technology Co. LTD Neusoft Ruichi Automotive Technology (Wuhan) Co., Ltd. Shenyang Neusoft Medical Imaging Diagnosis Center Co., Ltd. Subsidiary of Neusoft Medical Changchun Neusoft Medical Imaging Diagnosis Co., Ltd. Subsidiary of Neusoft Medical Foshan Nanhai Neusoft Information Technology Development Co., Subsidiary of Neusoft Holdings Ltd. Hangzhou Lanxi Health Management Co., Ltd. Hangzhou Lanxi Meiling Medical Clinic Co., Ltd.

Subsidiary of Neusoft Holdings Subsidiary of Neusoft Medical Subsidiary of PICC P&C Subsidiary of PICC P&C Subsidiary of PICC P&C Subsidiary of Jinhai Group Parent of Associates Parent of Associates Parent of Associates Subsidiary of Associates Subsidiary of Associates Subsidiary of Associates A company significant influenced by key management personnel Same key managers Subsidiary of Neusoft Corporation Subsidiary of Neusoft Corporation

Subsidiary of Joint Venture Subsidiary of Joint Venture

⁽i) On 17 February 2020, the Group entered into an investment agreement with Dalian Yunshe and the Group subscribed for 11.83% equity interests of Dalian Yunshe. (Note 12)

⁽ii) Neusoft Management Consulting (Shanghai) Co., Ltd. was controlled by the company from July 2020. As at 31 December 2021, the Group's interest in Neusoft Management Consulting (Shanghai) Co., Ltd. decreased from 100% to 49%, and Neusoft Management Consulting (Shanghai) Co., Ltd. became an associate of the Group. (Note 12)

(b) Significant transactions with related parties

(i) Purchases medical consumable and smart healthcare products

	Year ended 31 December			Three mont 31 Ma	
	2020	2021	2022	2022	2023
	RMB'000	RMB'000	RMB'000	RMB'000 (Unaudited)	RMB'000
Neusoft Corporation and its					
subsidiaries Neusoft Medical and	806	3,236	907	-	-
its subsidiaries	2,207	1,764	1,519	333	330
	3,013	5,000	2,426	333	330

(ii) Purchases technical services, maintenance services and other services

	Year ended 31 December			Three mont 31 Ma	
	2020	2021	2022	2022	2023
	RMB'000	RMB'000	RMB'000	RMB'000 (Unaudited)	RMB'000
Neusoft Corporation and its					
subsidiaries	8,113	4,829	7,671	1,214	191
Neusoft Medical and its subsidiaries Neusoft Holdings and its	4,718	4,555	2,091	181	711
subsidiaries Associates, its parents and its	258	264	277	66	-
subsidiaries	122	122			
	13,211	9,770	10,039	1,461	902

(iii) Purchases of fixed assets

	Year ended 31 December			Three mont 31 Ma	
	2020	2020 2021	2022	2022	2023
	RMB'000	RMB'000	RMB'000	RMB'000 (Unaudited)	RMB'000
Neusoft Corporation and its					
subsidiaries Neusoft Medical and	96,436	-	_	_	_
its subsidiaries	1,212	8,187	890		
	97,648	8,187	890		_

(iv) Purchases of right-of-use assets

	Year ended 31 December			Three mont 31 Ma		
	2020	2021 2022	2020 2021 2022	2022	2022	2023
	RMB'000	RMB'000		RMB'000 (Unaudited)	RMB'000	
Neusoft Corporation and its						
subsidiaries Neusoft Medical and	-	11,022	_	-	-	
its subsidiaries		654				
		11,676				

(v) Purchase of patented technology

	Year ended 31 December			Three months ended 31 March	
	2020	2021	2022	2022	2023
	RMB'000	RMB'000	RMB'000	RMB'000 (Unaudited)	RMB'000
Neusoft Corporation and its					
subsidiaries	_	1,132	_	_	_

(vi) Sales of cloud hospital platform service

	Year ended 31 December			Three mont 31 Ma	
	2020	2020 2021	2022	2022	2023
	RMB'000	RMB'000	RMB'000	RMB'000 (Unaudited)	RMB'000
Neusoft Corporation and its			• • • • •		
subsidiaries Associates, its parents and its	895	3,825	2,306	490	2,850
subsidiaries Neusoft Holdings and its	-	_	42	-	_
subsidiaries		220			
	895	4,045	2,348	490	2,850

(vii) Sales of internet medical services

	Year ended 31 December			Three mont 31 Ma	
	2020	2021	2022	2022	2023
		RMB'000	RMB'000	RMB'000 (Unaudited)	RMB'000
Neusoft Medical and its subsidiaries	575	2,795	5,311	989	2,539

(viii) Sales of health management services

	Year ended 31 December			Three mont 31 Ma	
	2020	2020 2021 2022	2022	2023	
	RMB'000	RMB'000	RMB'000	RMB'000 (Unaudited)	RMB'000
Neusoft Corporation and its	4 704	4.059	5 000	110	471
subsidiaries Neusoft Holdings and its	4,794	4,958	5,009	119	471
subsidiaries PICC P&C and its	1,675	430	701	-	50
subsidiaries Associates, its	1,727	100	136	27	12
parents and its subsidiaries Neusoft Medical and	1,156	770	429	6	7
its subsidiaries Related parties controlled or significant influenced by key management	524	581	635	7	67
personnel	35				
	9,911	6,839	6,910	159	607

(ix) Sales of smart healthcare Services

	Year ended 31 December			Three mont 31 Ma	
	2020	2020 2021 2022	2022	2022	2023
		RMB'000	RMB'000	RMB'000 (Unaudited)	RMB'000
Neusoft Corporation and its subsidiaries	4,014	5,806	1,842	_	1
Neusoft Holdings and its	,		1,0.2		-
subsidiaries	187	199			
	4,201	6,005	1,842	_	1

(x) Interest Expenses

	Year e	Year ended 31 December			hs ended rch
	2020	2021	2022	2022	2023
	RMB'000	RMB'000	RMB'000	RMB'000 (Unaudited)	RMB'000
Aerotel Ltd.	340	421			

(xi) Lease expenses and property service

	Year ended 31 December			Three mont 31 Ma	
	2020	2020 2021 2022	2022	2023	
	RMB'000	RMB'000	RMB'000	RMB'000 (Unaudited)	RMB'000
Associates, its					
parents and its					
subsidiaries	939	784	790	184	184
Neusoft Medical and					
its subsidiaries	241	207	-	-	-
Neusoft Holdings and its subsidiaries	90				
Neusoft Corporation and its	90	_	_	_	_
subsidiaries	20	2,158	1,215	731	303
	1,290	3,149	2,005	915	487

(xii) Disposal of equity

	Year e	ended 31 Decem	ber	Three mont 31 Ma	
	2020	2021	2022	2022	2023
		RMB'000	RMB'000	RMB'000 (Unaudited)	RMB'000
Associates, its parents and its subsidiaries	2,550				

(xiii) Acceptance of guarantees

	As at 31 December			Three months ended 31 March	
	2020	2021	2022	2022	2023
	RMB'000	RMB'000	RMB'000	RMB'000 (Unaudited)	RMB'000
Neusoft Holdings and its					
subsidiaries	310,910			_	

(c) Year/period ended balances with related parties

	As at 31 December			As at 31 March
	2020	2021	2022	2023
	RMB'000	RMB'000	RMB'000	RMB'000
Amount due from related party – trade receivables				
Trade				
Neusoft Corporation and its				
subsidiaries	8,418	13,632	8,774	10,392
Neusoft Holdings and its				
subsidiaries	466	136	470	519
Associates, its parents and its				
subsidiaries	336	520	369	301
PICC P&C and its subsidiaries	257	87	_	-
Neusoft Medical and its subsidiaries	193	461	1,359	3,214
	9,670	14,836	10,972	14,426
Amount due from related party – contract assets				
Trade				
Neusoft Corporation and its				
subsidiaries	778	409	294	190

ACCOUNTANT'S REPORT

	As	As at 31 March		
	2020	2021	2022	2023
	RMB'000	RMB'000	RMB'000	RMB'000
Amount due from related party – other receivables				
Trade				
Associates, its parents and its subsidiaries	110	100	10	10
Neusoft Corporation and its	110	100	10	10
subsidiaries	3	552	1,101	1,103
Neusoft Medical and its subsidiaries			259	9
	113	652	1,370	1,122
Amount due from related party – prepayments				
Trade				
Neusoft Medical and its subsidiaries Neusoft Corporation and its	339	272	41	19
subsidiaries	119	84	84	115
	458	356	125	134
Amount due to related party – trade payables				
Trade				
Neusoft Corporation and its	0.010	10.054	12 720	12 202
subsidiaries Neusoft Medical and its subsidiaries	9,819 370	10,954 409	13,738 1,331	12,203 1,064
Related parties with the same key	570	407	1,551	1,004
management	181	_	_	-
Neusoft Holdings and its subsidiaries	20			
substatiaties				
	10,390	11,363	15,069	13,267

	As	As at 31 March		
	2020	2020 2021		2023
	RMB'000	RMB'000	RMB'000	RMB'000
Amount due to related party – other payables				
Trade				
Neusoft Corporation and its				
subsidiaries	5,646	828	828	231
Associates, its parents and its				
subsidiaries	3,492	5,798	1,973	142
Neusoft Medical and its subsidiaries	294	114	41	181
Neusoft Holdings and its				
subsidiaries	49			
	9,481	6,740	2,842	554
Non-trade				
Aerotel Ltd.	9,008	9,218	_	-

The directors of the Company have settled in full the non-trade amounts due to related party prior to the Listing.

	As a	As at 31 March		
	2020	2021	2022	2023
	RMB'000	RMB'000	RMB'000	RMB'000
Amount due to related party – contract liabilities				
Trade				
Associates, its parents and its				
subsidiaries	1,191	44	159	159
Neusoft Corporation and its subsidiaries	226	_	45	383
PICC P&C and its subsidiaries	138	15	106	79
Neusoft Holdings and its subsidiaries	15	44	2	1
Neusoft Medical and its subsidiaries			25	-
	1,570	103	337	622
Amount due from related party – right-of-use assets				
Trade				
Associates, its parents and its subsidiaries	3,600	3,060	1,703	1,277
Neusoft Corporation and its subsidiaries	3,367	17,114	7,810	6,333
Neusoft Medical and its subsidiaries		617	399	345
	6,967	20,791	9,912	7,955

	As a	As at 31 March		
	2020	2021	2022	2023
	RMB'000	RMB'000	RMB'000	RMB'000
Amount due to related party – lease liabilities				
Trade				
Associates, its parents and its subsidiaries	6,424	6,591	4,048	2,853
Neusoft Corporation and its subsidiaries	4,923	13,945	4,048 8,090	2,833
Neusoft Medical and its subsidiaries		623	434	385
-	11,347	21,159	12,572	10,016

(d) Key management personnel compensation

Key management includes director and senior officers. The compensations paid or payable to key management for employee services are shown below:

	Year e	nded 31 Decem	Three mont 31 Ma			
	2020	2021	2022	2022	2023	
	RMB'000	RMB'000 RMB'000		RMB'000 (Unaudited)	RMB'000	
Wages, salaries and						
bonuses	6,880	9,273	6,855	800	971	
Pension costs - defined						
contribution plans	103	258	377	69	100	
Other social security costs	113	222	219	42	56	
Housing benefits	153	164	196	37	51	
Share-based compensation	10,528	47,988	30,595	6,293	2,540	
	17,777	57,905	38,242	7,241	3,718	

44 BENEFITS AND INTERESTS OF DIRECTORS

(a) Directors' emoluments

Directors emoluments for the Track Record Period are set out as follows:

	Note	Wages, salaries and bonuses RMB'000	Pension costs – defined contribution plans RMB'000	Social security costs RMB'000	Housing benefits RMB'000	Share-based compensation expenses RMB'000	Total
		KMB 000	KMB 000	KMD 000	KMD 000	KMD 000	KMD 000
For the year ended 31 December 2020							
Liu Jiren Lu Zhaoxia	(i) (ii)	-	-	-	-	-	_
Wang Nan Zong Wenhong	(iii) (iv)	2,480	- 22	- 30	- 31	3,918	- 6,481
Li Wanshou	(v)			- 50	-	- 5,910	
Yuan Bing	(vi)	-	-	-	-	-	-
Chen Lianyong	(vii)						
		2,480	22	30	31	3,918	6,481
For the year ended 31 December 2021							
Liu Jiren Lu Zhaoxia	(i) (ii)	-	-	-	-	-	-
Wang Nan	(11) (iii)	-	-	-	-	-	-
Zong Wenhong	(<i>iv</i>)	2,780	58	69	35	15,123	18,065
Yuan Bing Chen Lianyong	(vi) (vii)	-	-	-	-	-	-
Chen Lianyong	(<i>vu</i>)						
		2,780	58	69	35	15,123	18,065
For the year ended 31 December 2022	(1)						
Liu Jiren Lu Zhaoxia	(i) (ii)		-	_	-	-	-
Wang Nan	(iii)	-	-	-	-	-	-
Zong Wenhong Yuan Bing	(iv) (vi)	2,350	92	45	39	9,654	12,180
Pu Chengchuan	(vi) (viii)	-	-	-	-	-	-
Chen Lianyong	(vii)						
		2,350	92	45	39	9,654	12,180
For the Three months ended 31 March 2023							
Liu Jiren	(i)	-	-	-	-	-	-
Lu Zhaoxia Wang Nan	(ii) (iii)	-		-	-	-	-
Zong Wenhong	(iv)	230	24	11	10	750	1,025
Pu Chengchuan Chen Lianyong	(viii) (vii)	-	-	-	-	-	-
Chen Lianyong	(vii)						
		230	24	11	10	750	1,025

	Note	Wages, salaries and bonuses	Pension costs – defined contribution plans	Social security costs	Housing benefits	Share-based compensation expenses	Total
		RMB'000	RMB'000	RMB'000	RMB'000	RMB'000	RMB'000
For the Three months ended 31 March 2022 (Unaudited)							
Liu Jiren	<i>(i)</i>	-	-	-	-	-	-
Lu Zhaoxia	<i>(ii)</i>	-	-	-	-	-	-
Wang Nan	(iii)	-	-	-	-	-	-
Zong Wenhong	(iv)	230	22	11	9	2,520	2,792
Yuan Bing	(vi)	-	-	-	-	-	-
Chen Lianyong	(vii)						_
		230	22	11	9	2,520	2,792

(i) Mr. Liu Jiren was appointed as a director with effect from 15 July 2011.

(ii) Ms. Lu Zhaoxia was appointed as a director with effect from 15 July 2011.

(iii) Ms. Wang Nan was appointed as a director with effect from 18 November 2015.

- (iv) Ms. Zong Wenhong was appointed as a director with effect from 27 December 2019.
- (v) Mr. Li Wanshou was appointed as a director with effect from 18 November 2015 and resigned on 26 May 2021.
- (vi) Mr. Yuan Bing was appointed as a director with effect from 28 October 2019 and resigned on 30 December 2022.
- (vii) Mr. Chen Lianyong was appointed as a director with effect from 27 December 2019.
- (viii) Mr. Pu Chengchuan was appointed as a director with effect from 30 December 2022.
- (ix) Non-executive directors of the Company do not get remuneration from the Company.

(b) Directors' retirement and termination benefits

No retirement or termination benefits have been paid to the Company's directors during the Track Record Period.

(c) Consideration provided to third parties for making available directors' services

No consideration was provided to third parties for making available directors' services during the Track Record Period.

(d) Information about loans, quasi-loans and other dealings in favor of directors, bodies corporate controlled by or entities connected with directors

There were no loans, quasi-loans and other dealings in favor of directors, controlled bodies corporate by and connected entities with such directors during the Track Record Period.

(e) Directors' material interests in transactions, arrangements or contracts

No other significant transactions, arrangements and contracts in relation to the Group's business to which the Group was a party and in which a director of the Company had a material interest, whether directly or indirectly, subsisted at the end of the year or at any time during the Track Record Period.

(f) Five highest paid individuals

For the years ended 31 December 2020, 2021, 2022 and three months ended 31 March 2022 and 2023, the five individuals whose emoluments were the highest in the Group include 1, 1, 1, 1 and 1 director, whose emoluments are reflected in the analysis presented in Note (a). The emoluments payable to the remaining individuals were as follows:

	Year ended 31 December			Three mont 31 Ma	
	2020	2021	2022	2022	2023
	RMB'000	RMB'000	RMB'000	RMB'000 (Unaudited)	RMB'000
Salaries	4,400	6,492	4,505	570	741
Share-based compensation expenses Social security costs,	6,610	32,866	20,941	3,773	1,790
housing benefits and other employee benefits	286	482	616	106	162
	11,296	39,840	26,062	4,449	2,693

The remaining highest paid individuals fell within the following bands:

ed	Three months end 31 March	ber	led 31 Decembe		
2023	2022	2022	2021	2020	
	(Unaudited)				
					Emolument bands
_	-	_	_	_	Nil to HKD500,000
					HKD500,001 -
4	1	_	_	_	HKD1,000,000
					HKD1,000,001 -
_	2	_	_	_	HKD1,500,000
					HKD1,500,001 -
_	1	_	_	_	HKD2,000,000
					HKD2,000,001 -
_	-	_	_	1	HKD2,500,000
					HKD2,500,001 -
_	-	_	_	1	HKD3,000,000
_		4	4	2	Over HKD3,000,000
4	4	4	4	4	
				2	

45 DIVIDENDS

No dividend has been paid or declared by the Company or the companies now comprising the Group during each of the years ended 31 December 2020, 2021, 2022 and three months ended 31 March 2023.

46 CONTINGENCIES

The Group did not have any material contingent liabilities as of 31 December 2020, 2021, 2022 and 31 March 2023.

47 SUBSEQUENT EVENTS

(a) Share option

On 1 April 2023, 3,442,000 share options were granted to certain employees of the Group at a consideration of USD2.94 per share. Under the employee incentive plan, above grantees are granted options which only vest if certain service and performance condition are met. The total expenses arising from the share options would be amounting to RMB69.2 million over the vesting period.

(b) Capital Reduction

On 7 September 2023, the Company cancelled 1,011,000 shares of US\$0.001 under RSUs scheme, which were not granted to eligible employees. The share capital would be reversed US\$1,011.

(c) Share subdivision

Pursuant to the shareholders' resolution dated 11 September 2023, each of the existing issued and unissued shares of the Company with a par value US\$0.001 each will be sub-divided into 5 shares of par value of US\$0.0002 each, which has not become effective at the date of the Prospectus.

III SUBSEQUENT FINANCIAL STATEMENTS

No audited financial statements have been prepared by the Company or any of the companies now comprising the Group in respect of any period subsequent to 31 March 2023 and up to the date of this report.

The information set out in this Appendix does not form part of the Accountant's Report from PricewaterhouseCoopers, Certified Public Accountants, Hong Kong, the reporting accountant of the Company, as set out in Appendix I to this prospectus, and is included herein for illustrative purposes only. The unaudited pro forma financial information should be read in conjunction with the section headed "Financial Information" in this prospectus and the Accountant's Report set out in Appendix I to this prospectus.

A. UNAUDITED PRO FORMA STATEMENT OF ADJUSTED NET TANGIBLE ASSETS

The following unaudited pro forma statement of adjusted net tangible assets of the Group prepared in accordance with Rule 4.29 of the Listing Rules is for illustrative purposes only, and is set out below to illustrate the effect of the Global Offering on the net tangible assets of the Group attributable to the equity holders of the Company as of 31 March 2023 as if the Global Offering had taken place on 31 March 2023.

The unaudited pro forma statement of adjusted net tangible assets of the Group has been prepared for illustrative purposes only and because of its hypothetical nature, it may not give a true picture of the net tangible assets of the Group had the Global Offering been completed as at 31 March 2023 or at any future dates following the Global Offering.

	Audited consolidated net tangible liabilities of the Group attributable to the equity holders of the Company as at 31 March 2023	Estimated impact related to the re-designation of financial instruments with redeemable rights and restricted shares granted to eligible employees upon the Listing	Estimated net proceeds from the Global Offering	Unaudited pro forma adjusted consolidated net tangible assets of the Group attributable to the equity holders of the Company as at 31 March 2023	Unaudited pro f consolidated assets pe	net tangible
	(Note 1) RMB'000	(Note 2) RMB'000	(Note 3) RMB'000	RMB'000	(Note 4) RMB	(Note 6) HK\$
Based on an Offer Price of HK\$4.76 per Share	(496,629)	444,815	545,409	493,595	0.59	0.64
Based on an Offer Price of HK\$5.91 per Share	(496,629)	444,815	681,389	629,575	0.75	0.81

Notes:

- (1) The audited consolidated net tangible liabilities of the Group attributable to the equity holders of the Company as at 31 March 2023 is extracted from the Accountant's Report set out in Appendix I to this prospectus, which is based on the audited consolidated net liabilities of the Group attributable to the equity holders of the Company as at 31 March 2023 of approximately RMB493,033,000, with adjustment for intangible assets as at 31 March 2023 of approximately RMB3,596,000.
- (2) Upon the Listing, the financial instruments with redeemable rights and the restricted shares granted to eligible employees will be re-designated from liabilities to equity. Accordingly, for the purpose of the unaudited pro forma financial information, the unaudited pro forma adjusted net tangible assets attributable to the owners of the Company will be increased by RMB444,815,000, being the aggregated carrying amounts of the financial instruments with redeemable rights and the restricted shares granted to eligible employees as of 31 March 2023.
- (3) The estimated net proceeds from the Global Offering are based on the indicative Offer Price of HK\$4.76 and HK\$5.91 per share, being the low and high end of the indicative Offer Price range, respectively, after deduction of the underwriting fees and other related expenses (excluding listing expenses of approximately RMB34,938,000 which have been accounted for in the consolidated statements of comprehensive income of the Group prior to 31 March 2023) paid/payable by the Company, and takes no account of any Shares which may be allotted and issued pursuant to the exercise of the Over-allotment Option, any options which may be granted under the Share Option Scheme or any Shares which may be issued or repurchased by the Company pursuant to the general mandates given to the Directors for issue and allotment of Shares as described in the section headed "Share Capital" in this prospectus.
- (4) The unaudited pro forma net tangible assets per Share is arrived at after the adjustments referred to in the preceding paragraph and on the basis that 841,876,805 Shares were in issue, assuming that the Global Offering and the Share Subdivision have been completed on 31 March 2023 but takes no account of any Shares which may be allotted and issued pursuant to the exercise of the options which may be granted under the Share Option Scheme and any Shares which may be issued or repurchased by the Company pursuant to the general mandates given to the Directors for issue and allotment of Shares as described in the section headed 'Share Capital' in this prospectus.
- (5) No adjustment has been made to reflect any trading result or other transactions of the Group entered into subsequent to 31 March 2023.
- (6) For the purpose of this unaudited pro forma adjusted consolidated net tangible assets, the amounts stated in RMB are converted into Hong Kong dollars at a rate of RMB1.00 to HK\$1.0862. No representation is made that RMB amounts have been, could have been or may be converted to Hong Kong dollars, or vice versa, at that rate.

B. REPORT ON PRO FORMA FINANCIAL INFORMATION

The following is the text of a report received from PricewaterhouseCoopers, Certified Public Accountants, Hong Kong, for the purpose of incorporation in this prospectus.



羅兵咸永道

INDEPENDENT REPORTING ACCOUNTANT'S ASSURANCE REPORT ON THE COMPILATION OF UNAUDITED PRO FORMA FINANCIAL INFORMATION

To the Directors of NEUSOFT XIKANG HOLDINGS INC.

We have completed our assurance engagement to report on the compilation of unaudited pro forma financial information of NEUSOFT XIKANG HOLDINGS INC. (the "Company") and its subsidiaries (collectively the "Group") by the directors of the Company (the "Directors") for illustrative purposes only. The unaudited pro forma financial information consists of the unaudited pro forma statement of adjusted consolidated net tangible assets of the Group as at 31 March 2023, and related notes (the "Unaudited Pro Forma Financial Information") as set out on pages II-1 to II-2 of the Company's prospectus dated 18 September 2023, in connection with the proposed initial public offering of the shares of the Company (the "Prospectus"). The applicable criteria on the basis of which the Directors have compiled the Unaudited Pro Forma Financial Information are described on pages II-1 to II-2 of the Prospectus.

The Unaudited Pro Forma Financial Information has been compiled by the Directors to illustrate the impact of the proposed initial public offering on the Group's financial position as at 31 March 2023 as if the proposed initial public offering had taken place at 31 March 2023. As part of this process, information about the Group's financial position has been extracted by the Directors from the Group's financial information for the period ended 31 March 2023, on which an accountant's report has been published.

Directors' Responsibility for the Unaudited Pro Forma Financial Information

The Directors are responsible for compiling the Unaudited Pro Forma Financial Information in accordance with paragraph 4.29 of the Rules Governing the Listing of Securities on The Stock Exchange of Hong Kong Limited (the "Listing Rules") and with reference to Accounting Guideline 7, *Preparation of Pro Forma Financial Information for Inclusion in Investment Circulars* ("AG 7") issued by the Hong Kong Institute of Certified Public Accountants ("HKICPA").

PricewaterhouseCoopers, 22/F Prince's Building, Central, Hong Kong SAR, China T: +852 2289 8888, F: +852 2810 9888, www.pwchk.com

Our Independence and Quality Control

We have complied with the independence and other ethical requirements of the Code of Ethics for Professional Accountants issued by the HKICPA, which is founded on fundamental principles of integrity, objectivity, professional competence and due care, confidentiality and professional behaviour.

Our firm applies Hong Kong Standard on Quality Control (HKSQC) 1, *Quality Control* for Firms that Perform Audits and Reviews of Financial Statements, and Other Assurance and Related Services Engagements, issued by the HKICPA and accordingly, maintains a comprehensive system of quality control including documented policies and procedures regarding compliance with ethical requirements, professional standards and applicable legal and regulatory requirements.

Reporting Accountant's Responsibilities

Our responsibility is to express an opinion, as required by paragraph 4.29(7) of the Listing Rules, on the Unaudited Pro Forma Financial Information and to report our opinion to you. We do not accept any responsibility for any reports previously given by us on any financial information used in the compilation of the Unaudited Pro Forma Financial Information beyond that owed to those to whom those reports were addressed by us at the dates of their issue.

We conducted our engagement in accordance with Hong Kong Standard on Assurance Engagements 3420, Assurance Engagements to Report on the Compilation of Pro Forma Financial Information Included in a Prospectus, issued by the HKICPA. This standard requires that the reporting accountant plans and performs procedures to obtain reasonable assurance about whether the Directors have compiled the Unaudited Pro Forma Financial Information in accordance with paragraph 4.29 of the Listing Rules and with reference to AG 7 issued by the HKICPA.

For purposes of this engagement, we are not responsible for updating or reissuing any reports or opinions on any historical financial information used in compiling the Unaudited Pro Forma Financial Information, nor have we, in the course of this engagement, performed an audit or review of the financial information used in compiling the Unaudited Pro Forma Financial Information.

The purpose of unaudited pro forma financial information included in a prospectus is solely to illustrate the impact of a significant event or transaction on unadjusted financial information of the entity as if the event had occurred or the transaction had been undertaken at an earlier date selected for purposes of the illustration. Accordingly, we do not provide any assurance that the actual outcome of the proposed initial public offering at 31 March 2023 would have been as presented.

A reasonable assurance engagement to report on whether the unaudited pro forma financial information has been properly compiled on the basis of the applicable criteria involves performing procedures to assess whether the applicable criteria used by the directors

in the compilation of the unaudited pro forma financial information provide a reasonable basis for presenting the significant effects directly attributable to the event or transaction, and to obtain sufficient appropriate evidence about whether:

- The related pro forma adjustments give appropriate effect to those criteria; and
- The unaudited pro forma financial information reflects the proper application of those adjustments to the unadjusted financial information.

The procedures selected depend on the reporting accountant's judgment, having regard to the reporting accountant's understanding of the nature of the company, the event or transaction in respect of which the unaudited pro forma financial information has been compiled, and other relevant engagement circumstances.

The engagement also involves evaluating the overall presentation of the unaudited pro forma financial information.

We believe that the evidence we have obtained is sufficient and appropriate to provide a basis for our opinion.

Our work has not been carried out in accordance with auditing standards or other standards and practices generally accepted in the United States of America or auditing standards of the Public Company Accounting Oversight Board (United States) or standards and practices of any professional body in any other overseas jurisdiction and accordingly should not be relied upon as if it had been carried out in accordance with those standards and practices.

Opinion

In our opinion:

- (a) the Unaudited Pro Forma Financial Information has been properly compiled by the Directors on the basis stated;
- (b) such basis is consistent with the accounting policies of the Group; and
- (c) the adjustments are appropriate for the purposes of the Unaudited Pro Forma Financial Information as disclosed pursuant to paragraph 4.29(1) of the Listing Rules.

PricewaterhouseCoopers *Certified Public Accountants* Hong Kong, 18 September 2023

SUMMARY OF THE CONSTITUTION OF THE COMPANY

1 Memorandum of Association

The Memorandum of Association of the Company was conditionally adopted on September 11, 2023 and states, inter alia, that the liability of the members of the Company is limited, that the objects for which the Company is established are unrestricted and the Company shall have full power and authority to carry out any object not prohibited by the Companies Act or any other law of the Cayman Islands.

The Memorandum of Association will be published on the websites of the Stock Exchange and our Company specified in Appendix V in the section headed "Documents available on display".

2 Articles of Association

The Articles of Association of the Company were conditionally adopted on September 11, 2023 and include provisions to the following effect:

2.1 Classes of Shares

The share capital of the Company consists of ordinary shares. The capital of the Company at the date of adoption of the Articles is US\$300,000 divided into 1,500,000,000 shares of US\$0.0002 each.

2.2 Directors

(a) Power to allot and issue Shares

Subject to the provisions of the Companies Act and the Memorandum and Articles of Association, the unissued shares in the Company (whether forming part of its original or any increased capital) shall be at the disposal of the Directors, who may offer, allot, grant options over or otherwise dispose of them to such persons, at such times and for such consideration, and upon such terms, as the Directors shall determine.

Subject to the provisions of the Articles of Association and to any direction that may be given by the Company in general meeting and without prejudice to any special rights conferred on the holders of any existing shares or attaching to any class of shares, any share may be issued with or have attached thereto such preferred, deferred, qualified or other special rights or restrictions, whether in regard to dividend, voting, return of capital or otherwise, and to such persons at such times and for such consideration as the Directors may determine. Subject to the

Companies Act and to any special rights conferred on any shareholders or attaching to any class of shares, any share may, with the sanction of a special resolution, be issued on terms that it is, or at the option of the Company or the holder thereof, liable to be redeemed.

(b) Power to dispose of the assets of the Company or any subsidiary

The management of the business of the Company shall be vested in the Directors who, in addition to the powers and authorities by the Articles of Association expressly conferred upon them, may exercise all such powers and do all such acts and things as may be exercised or done or approved by the Company and are not by the Articles of Association or the Companies Act expressly directed or required to be exercised or done by the Company in general meeting, but subject nevertheless to the provisions of the Companies Act and of the Articles of Association and to any regulation from time to time made by the Company in general meeting not being inconsistent with such provisions or the Articles of Association, provided that no regulation so made shall invalidate any prior act of the Directors which would have been valid if such regulation had not been made.

(c) Compensation or payment for loss of office

Payment to any Director or past Director of any sum by way of compensation for loss of office or as consideration for or in connection with his retirement from office (not being a payment to which the Director is contractually entitled) must first be approved by the Company in general meeting.

(d) Loans to Directors

There are provisions in the Articles of Association prohibiting the making of loans to Directors or their respective close associates which are equivalent to the restrictions imposed by the Companies Ordinance.

(e) Financial assistance to purchase Shares

Subject to all applicable laws, the Company may give financial assistance to Directors and employees of the Company, its subsidiaries or any holding company or any subsidiary of such holding company in order that they may buy shares in the Company or any such subsidiary or holding company. Further, subject to all applicable laws, the Company may give financial assistance to a trustee for the acquisition of shares in the Company or shares in any such subsidiary or holding company to be held for the benefit of employees of the Company, its subsidiaries, any holding company of the Company or any subsidiary of any such holding company (including salaried Directors).

(f) Disclosure of interest in contracts with the Company or any of its subsidiaries

No Director or proposed Director shall be disqualified by his office from contracting with the Company either as vendor, purchaser or otherwise nor shall any such contract or any contract or arrangement entered into by or on behalf of the Company with any person, company or partnership of or in which any Director shall be a member or otherwise interested be capable on that account of being avoided, nor shall any Director so contracting or being any member or so interested be liable to account to the Company for any profit so realized by any such contract or arrangement by reason only of such Director holding that office or the fiduciary relationship thereby established, provided that such Director shall, if his interest in such contract or arrangement is material, declare the nature of his interest at the earliest meeting of the board of Directors at which it is practicable for him to do so, either specifically or by way of a general notice stating that, by reason of the facts specified in the notice, he is to be regarded as interested in any contracts of a specified description which may be made by the Company.

A Director shall not be entitled to vote on (nor shall be counted in the quorum in relation to) any resolution of the Directors in respect of any contract or arrangement or any other proposal in which the Director or any of his close associates (or, if required by the Listing Rules, his other associates) has any material interest, and if he shall do so his vote shall not be counted (nor is he to be counted in the quorum for the resolution), but this prohibition shall not apply to any of the following matters, namely:

- the giving to such Director or any of his close associates of any security or indemnity in respect of money lent or obligations incurred or undertaken by him or any of them at the request of or for the benefit of the Company or any of its subsidiaries;
- (ii) the giving of any security or indemnity to a third party in respect of a debt or obligation of the Company or any of its subsidiaries for which the Director or any of his close associates has himself/themselves assumed responsibility in whole or in part and whether alone or jointly under a guarantee or indemnity or by the giving of security;
- (iii) any proposal concerning an offer of shares, debentures or other securities of or by the Company or any other company which the Company may promote or be interested in for subscription or purchase where the Director or any of his close associates is/are or is/are to be interested as a participant in the underwriting or sub-underwriting of the offer;

- (iv) any proposal or arrangement concerning the benefit of employees of the Company or any of its subsidiaries including:
 - (A) the adoption, modification or operation of any employees' share scheme or any share incentive scheme or share option scheme under which the Director or any of his close associates may benefit; or
 - (B) the adoption, modification or operation of a pension or provident fund or retirement, death or disability benefits scheme which relates both to Directors, their close associates and employees of the Company or any of its subsidiaries and does not provide in respect of any Director or any of his close associates, as such any privilege or advantage not generally accorded to the class of persons to which such scheme or fund relates; and
- (v) any contract or arrangement in which the Director or any of his close associates is/are interested in the same manner as other holders of shares or debentures or other securities of the Company by virtue only of his/their interest in shares or debentures or other securities of the Company.

(g) Remuneration

The Directors shall be entitled to receive by way of remuneration for their services such sum as shall from time to time be determined by the Directors, or the Company in general meeting, as the case may be, such sum (unless otherwise directed by the resolution by which it is determined) to be divided amongst the Directors in such proportions and in such manner as they may agree, or failing agreement, equally, except that in such event any Director holding office for less than the whole of the relevant period in respect of which the remuneration is paid shall only rank in such division in proportion to the time during such period for which he has held office. Such remuneration shall be in addition to any other remuneration to which a Director who holds any salaried employment or office in the Company may be entitled by reason of such employment or office.

The Directors shall also be entitled to be paid all expenses, including travel expenses, reasonably incurred by them in or in connection with the performance of their duties as Directors including their expenses of travelling to and from board meetings, committee meetings or general meetings or otherwise incurred whilst engaged on the business of the Company or in the discharge of their duties as Directors.

The Directors may grant special remuneration to any Director who shall perform any special or extra services at the request of the Company. Such special remuneration may be made payable to such Director in addition to or in substitution for his ordinary remuneration as a Director, and may be made payable by way of salary, commission or participation in profits or otherwise as may be agreed.

The remuneration of an executive Director or a Director appointed to any other office in the management of the Company shall from time to time be fixed by the Directors and may be by way of salary, commission or participation in profits or otherwise or by all or any of those modes and with such other benefits (including share option and/or pension and/or gratuity and/or other benefits on retirement) and allowances as the Directors may from time to time decide. Such remuneration shall be in addition to such remuneration as the recipient may be entitled to receive as a Director.

(h) Retirement, appointment and removal

The Directors shall have power at any time and from time to time to appoint any person to be a Director, either to fill a casual vacancy or as an addition to the existing Directors. Any Director so appointed shall hold office only until the first annual general meeting of the Company after his appointment and shall then be eligible for re-election at that meeting, but shall not be taken into account in determining the number of Directors and which Directors are to retire by rotation at such meeting.

The Company may by ordinary resolution remove any Director (including a Managing Director or other executive Director) before the expiration of his term of office notwithstanding anything in the Articles of Association or in any agreement between the Company and such Director (but without prejudice to any claim for compensation or damages payable to him in respect of the termination of his appointment as Director or of any other appointment of office as a result of the termination of this appointment as Director). The Company may also by ordinary resolution appoint another person in his place. Any Director so appointed shall hold office during such time only as the Director in whose place he is appointed would have held the same if he had not been removed.

The Company may also by ordinary resolution elect any person to be a Director, either to fill a casual vacancy or as an addition to the existing Directors. No person shall, unless recommended by the Directors, be eligible for election to the office of Director at any general meeting unless, during the period, which shall be at least seven days, commencing no earlier than the day after the despatch of the notice of the meeting appointed for such election and ending no later than seven days prior to the date of such meeting, there has been given to the Secretary of the Company notice in writing by a member of the Company (not being the person to

be proposed) entitled to attend and vote at the meeting for which such notice is given of his intention to propose such person for election and also notice in writing signed by the person to be proposed of his willingness to be elected.

There is no shareholding qualification for Directors nor is there any specified age limit for Directors.

The office of a Director shall be vacated:

- (i) if he resigns his office by notice in writing to the Company at its registered office or its principal office in Hong Kong;
- (ii) if an order is made by any competent court or official on the grounds that he is or may be suffering from mental disorder or is otherwise incapable of managing his affairs and the Directors resolve that his office be vacated;
- (iii) if, without leave, he is absent from meetings of the Directors (unless an alternate Director appointed by him attends) for 12 consecutive months, and the Directors resolve that his office be vacated;
- (iv) if he becomes bankrupt or has a receiving order made against him or suspends payment or compounds with his creditors generally;
- (v) if he ceases to be or is prohibited from being a Director by law or by virtue of any provision in the Articles of Association;
- (vi) if he is removed from office by notice in writing served upon him signed by not less than three-fourths in number (or, if that is not a round number, the nearest lower round number) of the Directors (including himself) for the time being then in office; or
- (vii) if he shall be removed from office by an ordinary resolution of the members of the Company under the Articles of Association.

At every annual general meeting of the Company one-third of the Directors for the time being, or, if their number is not three or a multiple of three, then the number nearest to, but not less than, one-third, shall retire from office by rotation, provided that every Director (including those appointed for a specific term) shall be subject to retirement by rotation at least once every three years. A retiring Director shall retain office until the close of the meeting at which he retires and shall be eligible for re-election thereat. The Company at any annual general meeting at which any Directors retire may fill the vacated office by electing a like number of persons to be Directors.

(i) Borrowing powers

The Directors may from time to time at their discretion exercise all the powers of the Company to raise or borrow or to secure the payment of any sum or sums of money for the purposes of the Company and to mortgage or charge its undertaking, property and assets (present and future) and uncalled capital or any part thereof.

(j) Proceedings of the Board

The Directors may meet together for the despatch of business, adjourn and otherwise regulate their meetings and proceedings as they think fit in any part of the world. Questions arising at any meeting shall be determined by a majority of votes. In the case of an equality of votes, the chairperson of the meeting shall have a second or casting vote.

2.3 Alteration to constitutional documents

No alteration or amendment to the Memorandum or Articles of Association may be made except by special resolution.

2.4 Variation of rights of existing shares or classes of shares

If at any time the share capital of the Company is divided into different classes of shares, all or any of the rights attached to any class of shares for the time being issued (unless otherwise provided for in the terms of issue of the shares of that class) may, subject to the provisions of the Companies Act, be varied or abrogated either with the consent in writing of the holders of not less than three-fourths of the voting rights of the issued shares of that class or with the sanction of a special resolution passed at a separate meeting of the holders of the shares of that class. To every such separate meeting all the provisions of the Articles of Association relating to general meetings shall *mutatis mutandis* apply, but so that the quorum for the purposes of any such separate meeting and of any adjournment thereof shall be a person or persons together holding (or representing by proxy or duly authorized representative) at the date of the relevant meeting not less than one-third of the voting rights of the issued shares of that class.

The special rights conferred upon the holders of shares of any class shall not, unless otherwise expressly provided in the rights attaching to or the terms of issue of such shares, be deemed to be varied by the creation or issue of further shares ranking *pari passu* therewith.

2.5 Alteration of capital

The Company may, from time to time, whether or not all the shares for the time being authorized shall have been issued and whether or not all the shares for the time being issued shall have been fully paid up, by ordinary resolution, increase its share capital by the creation of new shares, such new capital to be of such amount and to be divided into shares of such respective amounts as the resolution shall prescribe.

The Company may from time to time by ordinary resolution:

- (a) consolidate and divide all or any of its share capital into shares of a larger amount than its existing shares. On any consolidation of fully paid shares and division into shares of larger amount, the Directors may settle any difficulty which may arise as they think expedient and in particular (but without prejudice to the generality of the foregoing) may as between the holders of shares to be consolidated determine which particular shares are to be consolidated into each consolidated share, and if it shall happen that any person shall become entitled to fractions of a consolidated share or shares, such fractions may be sold by some person appointed by the Directors for that purpose and the person so appointed may transfer the shares so sold to the purchaser thereof and the validity of such transfer shall not be questioned, and so that the net proceeds of such sale (after deduction of the expenses of such sale) may either be distributed among the persons who would otherwise be entitled to a fraction or fractions of a consolidated share or shares rateably in accordance with their rights and interests or may be paid to the Company for the Company's benefit;
- (b) cancel any shares which at the date of the passing of the resolution have not been taken or agreed to be taken by any person, and diminish the amount of its share capital by the amount of the shares so cancelled subject to the provisions of the Companies Act; and
- (c) sub-divide its shares or any of them into shares of smaller amount than is fixed by the Memorandum of Association, subject nevertheless to the provisions of the Companies Act, and so that the resolution whereby any share is sub-divided may determine that, as between the holders of the shares resulting from such sub-division, one or more of the shares may have any such preferred or other special rights, over, or may have such deferred rights or be subject to any such restrictions as compared with the others as the Company has power to attach to unissued or new shares.

The Company may by special resolution reduce its share capital or any capital redemption reserve in any manner authorized and subject to any conditions prescribed by the Companies Act.

2.6 Special resolution – majority required

A "special resolution" is defined in the Articles of Association to have the meaning ascribed thereto in the Companies Act, for which purpose, the requisite majority shall be not less than three-fourths of the votes of such members of the Company as, being entitled to do so, vote in person or, in the case of corporations, by their duly authorized representatives or, where proxies are allowed, by proxy at a general meeting of which notice specifying the intention to propose the resolution as a special resolution has been duly given and includes a special resolution approved in writing by all of the members of the Company entitled to vote at a general meeting of the Company in one or more instruments each signed by one or more of such members, and the effective date of the special resolution so adopted shall be the date on which the instrument or the last of such instruments (if more than one) is executed.

In contrast, an "ordinary resolution" is defined in the Articles of Association to mean a resolution passed by a simple majority of the votes of such members of the Company as, being entitled to do so, vote in person or, in the case of corporations, by their duly authorized representatives or, where proxies are allowed, by proxy at a general meeting held in accordance with the Articles of Association and includes an ordinary resolution approved in writing by all the members of the Company aforesaid.

2.7 Voting rights

Subject to any special rights, privileges or restrictions as to voting for the time being attached to any class or classes of shares, at any general meeting (a) every member present in person (or, in the case of a member being a corporation, by its duly authorized representative) or by proxy shall have the right to speak, (b) on a show of hands, every member present in such manner shall have one vote, and (c) on a poll, every member present in such manner shall have one vote for each share registered in his name in the register of members of the Company.

Where any member is, under the Listing Rules, required to abstain from voting on any particular resolution or restricted to voting only for or only against any particular resolution, any votes cast by or on behalf of such member in contravention of such requirement or restriction shall not be counted.

In the case of joint registered holders of any share, any one of such persons may vote at any meeting, either personally or by proxy, in respect of such share as if he were solely entitled thereto; but if more than one of such joint holders be present at any meeting personally or by proxy, that one of the said persons so present being the most or, as the case may be, the more senior shall alone be entitled to vote in respect of the relevant joint holding and, for this purpose, seniority shall be determined by reference to the order in which the names of the joint holders stand on the register in respect of the relevant joint holding.

A member of the Company in respect of whom an order has been made by any competent court or official on the grounds that he is or may be suffering from mental disorder or is otherwise incapable of managing his affairs may vote by any person authorized in such circumstances to do so and such person may vote by proxy.

Save as expressly provided in the Articles of Association or as otherwise determined by the Directors, no person other than a member of the Company duly registered and who shall have paid all sums for the time being due from him payable to the Company in respect of his shares shall be entitled to be present or to vote (save as proxy for another member of the Company), or to be reckoned in a quorum, either personally or by proxy at any general meeting.

At any general meeting a resolution put to the vote of the meeting shall be decided by way of a poll save that the chairperson of the meeting may allow a resolution which relates purely to a procedural or administrative matter as prescribed under the Listing Rules to be voted on by a show of hands.

If a recognized clearing house (or its nominee(s)) is a member of the Company, it may authorize such person or persons as it thinks fit to act as its proxy(ies) or representative(s) at any general meeting of the Company or at any general meeting of any class of members of the Company provided that, if more than one person is so authorized, the authorization shall specify the number and class of shares in respect of which each such person is so authorized. A person authorized pursuant to this provision shall be entitled to exercise the same rights and powers on behalf of the recognized clearing house (or its nominee(s)) which he represents as that recognized clearing house (or its nominee(s)) could exercise as if it were an individual member of the Company holding the number and class of shares specified in such authorization, including, where a show of hands is allowed, the right to vote individually on a show of hands.

2.8 Annual general meetings and extraordinary general meetings

The Company shall hold a general meeting as its annual general meeting for each financial year, to be held within six months (or such other period as may be permitted by the Listing Rules or the Stock Exchange) after the end of such financial year. The annual general meeting shall be specified as such in the notices calling it.

The board of Directors may, whenever it thinks fit, convene an extraordinary general meeting. General meetings shall also be convened on the written requisition of any one or more members holding together, as at the date of deposit of the requisition, shares representing not less than one-tenth of the voting rights, on a one vote per share basis, of the Company which carry the right of voting at general meetings of the Company. The written requisition shall be deposited at the principal office of the Company in Hong Kong or, in the event the Company ceases to have such a principal office, the registered office of the Company, specifying the objects of the meeting and the resolutions to be added to the meeting agenda, and signed by the requisitionist(s). If the Directors do not

within 21 days from the date of deposit of the requisition proceed duly to convene the meeting to be held within a further 21 days, the requisitionist(s) themselves or any of them representing more than one-half of the total voting rights of all of them, may convene the general meeting in the same manner, as nearly as possible, as that in which meetings may be convened by the Directors provided that any meeting so convened shall not be held after the expiration of three months from the date of deposit of the requisition, and all reasonable expenses incurred by the requisitionist(s) as a result of the failure of the Directors shall be reimbursed to them by the Company.

2.9 Accounts and audit

The Directors shall cause to be kept such books of account as are necessary to give a true and fair view of the state of the Company's affairs and to show and explain its transactions and otherwise in accordance with the Companies Act.

The Directors shall from time to time determine whether, and to what extent, and at what times and places and under what conditions or regulations, the accounts and books of the Company, or any of them, shall be open to inspection by members of the Company (other than officers of the Company) and no such member shall have any right of inspecting any accounts or books or documents of the Company except as conferred by the Companies Act or any other relevant law or regulation or as authorized by the Directors or by the Company in general meeting.

The Directors shall, commencing with the first annual general meeting, cause to be prepared and to be laid before the members of the Company at every annual general meeting a profit and loss account for the period, in the case of the first account, since the incorporation of the Company and, in any other case, since the preceding account, together with a balance sheet as at the date to which the profit and loss account is made up and a Director's report with respect to the profit or loss of the Company for the period covered by the profit and loss account and the state of the Company's affairs as at the end of such period, an auditor's report on such accounts and such other reports and accounts as may be required by law. Copies of those documents to be laid before the members of the Company at an annual general meeting shall not less than 21 days before the date of the meeting, be sent in the manner in which notices may be served by the Company as provided in the Articles of Association to every member of the Company and every holder of debentures of the Company provided that the Company shall not be required to send copies of those documents to any person of whose address the Company is not aware or to more than one of the joint holders of any shares or debentures.

2.10 Auditors

The Company shall at every annual general meeting by ordinary resolution appoint an auditor or auditors of the Company who shall hold office until the next annual general meeting. The removal of an auditor before the expiration of his period of office shall require the approval of an ordinary resolution of the members in general meeting. The remuneration of the auditors shall be fixed by the Company at the annual general meeting at which they are appointed by ordinary resolution, or in the manner specified in such resolution.

2.11 Notice of meetings and business to be conducted thereat

An annual general meeting shall be called by not less than 21 days' notice in writing and any extraordinary general meeting shall be called by not less than 14 days' notice in writing. The notice shall be exclusive of the day on which it is served or deemed to be served and of the day for which it is given, and shall specify the time, place and agenda of the meeting, particulars of the resolutions and the general nature of the business to be considered at the meeting. The notice convening an annual general meeting shall specify the meeting as such, and the notice convening a meeting to pass a special resolution shall specify the intention to propose the resolution as a special resolution. Notice of every general meeting shall be given to the auditors and all members of the Company (other than those who, under the provisions of the Articles of Association or the terms of issue of the shares they hold, are not entitled to receive such notice from the Company).

Notwithstanding that a meeting of the Company is called by shorter notice than that mentioned above, it shall be deemed to have been duly called if it is so agreed:

- (a) in the case of a meeting called as an annual general meeting, by all members of the Company entitled to attend and vote thereat or their proxies; and
- (b) in the case of any other meeting, by a majority in number of the members having a right to attend and vote at the meeting, being a majority together holding not less than 95% in nominal value of the shares giving that right.

If, after the notice of a general meeting has been sent but before the meeting is held, or after the adjournment of a general meeting but before the adjourned meeting is held (whether or not notice of the adjourned meeting is required), the Directors, in their absolute discretion, consider that it is impractical or unreasonable for any reason to hold a general meeting on the date or at the time and place specified in the notice calling such meeting, it may change or postpone the meeting to another date, time and place.

The Directors also have the power to provide in every notice calling a general meeting that in the event of a gale warning or a black rainstorm warning is in force at any time on the day of the general meeting (unless such warning is cancelled at least a minimum period of time prior to the general meeting as the Directors may specify in the relevant notice), the meeting shall be postponed without further notice to be reconvened on a later date.

Where a general meeting is postponed:

- (a) the Company shall endeavor to cause a notice of such postponement, which shall set out the reason for the postponement in accordance with the Listing Rules, to be placed on the Company's website and published on the Stock Exchange's website as soon as practicable, but failure to place or publish such notice shall not affect the automatic postponement of a general meeting due to a gale warning or black rainstorm warning being in force on the day of the general meeting;
- (b) the Directors shall fix the date, time and place for the reconvened meeting and at least seven clear days' notice shall be given for the reconvened meeting; and such notice shall specify the date, time and place at which the postponed meeting will be reconvened and the date and time by which proxies shall be submitted in order to be valid at such reconvened meeting (provided that any proxy submitted for the original meeting shall continue to be valid for the reconvened meeting unless revoked or replaced by a new proxy); and
- (c) only the business set out in the notice of the original meeting shall be transacted at the reconvened meeting, and notice given for the reconvened meeting does not need to specify the business to be transacted at the reconvened meeting, nor shall any accompanying documents be required to be recirculated. Where new business is to be transacted at such reconvened meeting, the Company shall give a fresh notice for such reconvened meeting in accordance with the Articles of Association.

2.12 Transfer of shares

Transfers of shares may be effected by an instrument of transfer in the usual common form or in such other form as the Directors may approve which is consistent with the standard form of transfer as prescribed by the Stock Exchange.

The instrument of transfer shall be executed by or on behalf of the transferor and, unless the Directors otherwise determine, the transferee, and the transferor shall be deemed to remain the holder of the share until the name of the transferee is entered in the register of members of the Company in respect thereof. All instruments of transfer shall be retained by the Company.

The Directors may refuse to register any transfer of any share which is not fully paid up or on which the Company has a lien. The Directors may also decline to register any transfer of any shares unless:

- (a) the instrument of transfer is lodged with the Company accompanied by the certificate for the shares to which it relates (which shall upon the registration of the transfer be cancelled) and such other evidence as the Directors may reasonably require to show the right of the transferor to make the transfer;
- (b) the instrument of transfer is in respect of only one class of shares;
- (c) the instrument of transfer is properly stamped (in circumstances where stamping is required);
- (d) in the case of a transfer to joint holders, the number of joint holders to whom the share is to be transferred does not exceed four;
- (e) the shares concerned are free of any lien in favor of the Company; and
- (f) a fee of such amount not exceeding the maximum amount as the Stock Exchange may from time to time determine to be payable (or such lesser sum as the Directors may from time to time require) is paid to the Company in respect thereof.

If the Directors refuse to register a transfer of any share they shall, within two months after the date on which the transfer was lodged with the Company, send to each of the transferor and the transferee notice of such refusal.

The registration of transfers may, on 10 business days' notice (or on 6 business days' notice in the case of a rights issue) being given by advertisement published on the Stock Exchange's website, or, subject to the Listing Rules, by electronic communication in the manner in which notices may be served by the Company by electronic means as provided in the Articles of Association or by advertisement published in the newspapers, be suspended and the register of members of the Company closed at such times for such periods as the Directors may from time to time determine, provided that the registration of transfers shall not be suspended or the register closed for more than 30 days in any year (or such longer period as the members of the Company may by ordinary resolution determine provided that such period shall not be extended beyond 60 days in any year).

2.13 Power of the Company to purchase its own shares

The Company is empowered by the Companies Act and the Articles of Association to purchase its own shares subject to certain restrictions and the Directors may only exercise this power on behalf of the Company subject to the authority of its members in general meeting as to the manner in which they do so and to any applicable requirements imposed from time to time by the Stock Exchange and the Securities and Futures Commission of Hong Kong. Shares which have been repurchased will be treated as cancelled upon the repurchase.

2.14 Power of any subsidiary of the Company to own shares

There are no provisions in the Articles of Association relating to the ownership of shares by a subsidiary.

2.15 Dividends and other methods of distribution

Subject to the Companies Act and the Articles of Association, the Company in general meeting may declare dividends in any currency but no dividends shall exceed the amount recommended by the Directors. No dividend may be declared or paid other than out of profits and reserves of the Company lawfully available for distribution, including share premium.

Unless and to the extent that the rights attached to any shares or the terms of issue thereof otherwise provide, all dividends shall (as regards any shares not fully paid throughout the period in respect of which the dividend is paid) be apportioned and paid pro rata according to the amounts paid up on the shares during any portion or portions of the period in respect of which the dividend is paid. For these purposes no amount paid up on a share in advance of calls shall be treated as paid up on the share.

The Directors may from time to time pay to the members of the Company such interim dividends as appear to the Directors to be justified by the profits of the Company. The Directors may also pay half-yearly or at other intervals to be selected by them any dividend which may be payable at a fixed rate if they are of the opinion that the profits available for distribution justify the payment.

The Directors may retain any dividends or other monies payable on or in respect of a share upon which the Company has a lien, and may apply the same in or towards satisfaction of the debts, liabilities or engagements in respect of which the lien exists. The Directors may also deduct from any dividend or other monies payable to any member of the Company all sums of money (if any) presently payable by him to the Company on account of calls, instalments or otherwise.

No dividend shall carry interest against the Company.

Whenever the Directors or the Company in general meeting have resolved that a dividend be paid or declared on the share capital of the Company, the Directors may further resolve: (a) that such dividend be satisfied wholly or in part in the form of an allotment of shares credited as fully paid up on the basis that the shares so allotted are to be of the same class as the class already held by the allottee, provided that the members of the Company entitled thereto will be entitled to elect to receive such dividend (or part thereof) in cash in lieu of such allotment; or (b) that the members of the Company entitled to elect to receive an allotment of shares credited as fully paid up in lieu of the whole or such part of the dividend as the Directors may think fit on the basis that the shares so allotted are to be of the same class already held by the allottee. The Company may upon the recommendation of the Directors by ordinary resolution resolve in respect of any one particular dividend of the Company that notwithstanding the foregoing a dividend may be satisfied wholly in the form of an allotment of shares credited as fully paid without offering any right to members of the Company to elect to receive such dividend in cash in lieu of such allotment.

Any dividend, interest or other sum payable in cash to a holder of shares may be paid by cheque or warrant sent through the post addressed to the registered address of the member of the Company entitled, or in the case of joint holders, to the registered address of the person whose name stands first in the register of members of the Company in respect of the joint holding or to such person and to such address as the holder or joint holders may in writing direct. Every cheque or warrant so sent shall be made payable to the order of the holder or, in the case of joint holders, to the order of the holder whose name stands first on the register of members of the Company in respect of such shares, and shall be sent at his or their risk and the payment of any such cheque or warrant by the bank on which it is drawn shall operate as a good discharge to the Company in respect of the dividend and/or bonus represented thereby, notwithstanding that it may subsequently appear that the same has been stolen or that any endorsement thereon has been forged. The Company may cease sending such cheques for dividend entitlements or dividend warrants by post if such cheques or warrants have been left uncashed on two consecutive occasions. However, the Company may exercise its power to cease sending cheques for dividend entitlements or dividend warrants after the first occasion on which such a cheque or warrant is returned undelivered. Any one of two or more joint holders may give effectual receipts for any dividends or other monies payable or property distributable in respect of the shares held by such joint holders.

Any dividend unclaimed for six years from the date of declaration of such dividend may be forfeited by the Directors and shall revert to the Company.

The Directors may, with the sanction of the members of the Company in general meeting, direct that any dividend be satisfied wholly or in part by the distribution of specific assets of any kind, and in particular of paid up shares, debentures or warrants to subscribe securities of any other company, and where any difficulty arises in regard to such distribution the Directors may settle it as they think expedient, and in particular may

disregard fractional entitlements, round the same up or down or provide that the same shall accrue to the benefit of the Company, and may fix the value for distribution of such specific assets and may determine that cash payments shall be made to any members of the Company upon the footing of the value so fixed in order to adjust the rights of all parties, and may vest any such specific assets in trustees as may seem expedient to the Directors.

2.16 Proxies

Any member of the Company entitled to attend and vote at a meeting of the Company shall be entitled to appoint another person who must be an individual as his proxy to attend and vote instead of him and a proxy so appointed shall have the same right as the member to speak at the meeting. A proxy need not be a member of the Company.

Instruments of proxy shall be in common form or in such other form as the Directors may from time to time approve provided that it shall enable a member to instruct his proxy to vote in favor of or against (or in default of instructions or in the event of conflicting instructions, to exercise his discretion in respect of) each resolution to be proposed at the meeting to which the form of proxy relates. The instrument of proxy shall be deemed to confer authority to vote on any amendment of a resolution put to the meeting for which it is given as the proxy thinks fit. The instrument of proxy shall, unless the contrary is stated therein, be valid as well for any adjournment of the meeting as for the meeting to which it relates provided that the meeting was originally held within 12 months from such date.

The instrument appointing a proxy shall be in writing under the hand of the appointor or his attorney authorized in writing or if the appointor is a corporation either under its seal or under the hand of an officer, attorney or other person authorized to sign the same.

The instrument appointing a proxy and (if required by the Directors) the power of attorney or other authority (if any) under which it is signed, or a notarially certified copy of such power or authority, shall be delivered at the registered office of the Company (or at such other place as may be specified in the notice convening the meeting or in any notice of any adjournment or, in either case, in any document sent therewith) not less than 48 hours before the time appointed for holding the meeting or adjourned meeting at which the person named in the instrument proposes to vote or, in the case of a poll taken subsequently to the date of a meeting or adjourned meeting, not less than 48 hours before the taking of the poll and in default the instrument of proxy shall not be treated as valid. No instrument appointing a proxy shall be valid after the expiration of 12 months from the date named in it as the date of its execution. Delivery of any instrument appointing a proxy shall not preclude a member of the Company from attending and voting in person at the meeting or poll concerned and, in such event, the instrument appointing a proxy shall be deemed to be revoked.

2.17 Calls on shares and forfeiture of shares

The Directors may from time to time make calls upon the members of the Company in respect of any monies unpaid on their shares (whether on account of the nominal amount of the shares or by way of premium or otherwise) and not by the conditions of allotment thereof made payable at fixed times and each member of the Company shall (subject to the Company serving upon him at least 14 days' notice specifying the time and place of payment and to whom such payment shall be made) pay to the person at the time and place so specified the amount called on his shares. A call may be revoked or postponed as the Directors may determine. A person upon whom a call is made shall remain liable on such call notwithstanding the subsequent transfer of the shares in respect of which the call was made.

A call may be made payable either in one sum or by instalments and shall be deemed to have been made at the time when the resolution of the Directors authorizing the call was passed. The joint holders of a share shall be jointly and severally liable to pay all calls and instalments due in respect of such share or other monies due in respect thereof.

If a sum called in respect of a share shall not be paid before or on the day appointed for payment thereof, the person from whom the sum is due shall pay interest on the sum from the day appointed for payment thereof to the time of actual payment at such rate, not exceeding 15% per annum, as the Directors may determine, but the Directors shall be at liberty to waive payment of such interest wholly or in part.

If any call or instalment of a call remains unpaid on any share after the day appointed for payment thereof, the Directors may at any time during such time as any part thereof remains unpaid serve a notice on the holder of such shares requiring payment of so much of the call or instalment as is unpaid together with any interest which may be accrued and which may still accrue up to the date of actual payment.

The notice shall name a further day (not being less than 14 days from the date of service of the notice) on or before which, and the place where, the payment required by the notice is to be made, and shall state that in the event of non-payment at or before the time and at the place appointed, the shares in respect of which such call was made or instalment is unpaid will be liable to be forfeited.

If the requirements of such notice are not complied with, any share in respect of which such notice has been given may at any time thereafter, before payment of all calls or instalments and interest due in respect thereof has been made, be forfeited by a resolution of the Directors to that effect. Such forfeiture shall include all dividends and bonuses declared in respect of the forfeited shares and not actually paid before the forfeiture. A forfeited share shall be deemed to be the property of the Company and may be re-allotted, sold or otherwise disposed of.

A person whose shares have been forfeited shall cease to be a member of the Company in respect of the forfeited shares but shall, notwithstanding the forfeiture, remain liable to pay to the Company all monies which at the date of forfeiture were payable by him to the Company in respect of the shares, together with (if the Directors shall in their discretion so require) interest thereon at such rate not exceeding 15% per annum as the Directors may prescribe from the date of forfeiture until payment, and the Directors may enforce payment thereof without being under any obligation to make any allowance for the value of the shares forfeited, at the date of forfeiture.

2.18 Inspection of register of members

The register of members of the Company shall be kept in such manner as to show at all times the members of the Company for the time being and the shares respectively held by them. The register may, on 10 business days' notice (or on 6 business days' notice in the case of a rights issue) being given by advertisement published on the Stock Exchange's website, or, subject to the Listing Rules, by electronic communication in the manner in which notices may be served by the Company by electronic means as provided in the Articles of Association or by advertisement published in the newspapers, be closed at such times and for such periods as the Directors may from time to time determine either generally or in respect of any class of shares, provided that the register shall not be closed for more than 30 days in any year (or such longer period as the members of the Company may by ordinary resolution determine provided that such period shall not be extended beyond 60 days in any year).

Any register of members kept in Hong Kong shall during normal business hours (subject to such reasonable restrictions as the Directors may impose) be open to inspection by any member of the Company without charge and by any other person on payment of a fee of such amount not exceeding the maximum amount as may from time to time be permitted under the Listing Rules as the Directors may determine for each inspection.

2.19 Quorum for meetings and separate class meetings

No business shall be transacted at any general meeting unless a quorum is present when the meeting proceeds to business, but the absence of a quorum shall not preclude the appointment, choice or election of a chairperson which shall not be treated as part of the business of the meeting.

Two members of the Company present in person or by proxy shall be a quorum provided always that if the Company has only one member of record the quorum shall be that one member present in person or by proxy.

A corporation being a member of the Company shall be deemed for the purpose of the Articles of Association to be present in person if represented by its duly authorized representative being the person appointed by resolution of the directors or other governing body of such corporation or by power of attorney to act as its representative at the relevant general meeting of the Company or at any relevant general meeting of any class of members of the Company.

The quorum for a separate general meeting of the holders of a separate class of shares of the Company is described in paragraph 2.4 above.

2.20 Rights of minorities in relation to fraud or oppression

There are no provisions in the Articles of Association concerning the rights of minority shareholders in relation to fraud or oppression.

2.21 Procedure on liquidation

Subject to the Companies Act, the Company may by special resolution resolve that the Company be wound up voluntarily.

If the Company shall be wound up, and the assets available for distribution amongst the members of the Company as such shall be insufficient to repay the whole of the paid-up capital, such assets shall be distributed so that, as nearly as may be, the losses shall be borne by the members of the Company in proportion to the capital paid up, or which ought to have been paid up, at the commencement of the winding up on the shares held by them respectively. If in a winding up the assets available for distribution amongst the members of the Company shall be more than sufficient to repay the whole of the capital paid up at the commencement of the winding up, the excess shall be distributed amongst the members of the Company in proportion to the capital paid up at the commencement of the winding up on the shares held by them respectively. The foregoing is without prejudice to the rights of the holders of shares issued upon special terms and conditions.

If the Company shall be wound up, the liquidator may with the sanction of a special resolution of the Company and any other sanction required by the Companies Act, divide amongst the members of the Company in specie or kind the whole or any part of the assets of the Company (whether they shall consist of property of the same kind or not) and may, for such purpose, set such value as he deems fair upon any property to be divided as aforesaid and may determine how such division shall be carried out as between the members or different classes of members of the Company. The liquidator may, with the like sanction, vest the whole or any part of such assets in trustees upon such trusts for the

benefit of the members of the Company as the liquidator, with the like sanction and subject to the Companies Act, shall think fit, but so that no member of the Company shall be compelled to accept any assets, shares or other securities in respect of which there is a liability.

2.22 Untraceable members

The Company shall be entitled to sell any shares of a member of the Company or the shares to which a person is entitled by virtue of transmission on death or bankruptcy or operation of law if: (a) all cheques or warrants, not being less than three in number, for any sums payable in cash to the holder of such shares have remained uncashed for a period of 12 years; (b) the Company has not during that time or before the expiry of the three month period referred to in (d) below received any indication of the whereabouts or existence of the member; (c) during the 12 year period, at least three dividends in respect of the shares in question have become payable and no dividend during that period has been claimed by the member; and (d) upon expiry of the 12 year period, the Company has caused an advertisement to be published in the newspapers or subject to the Listing Rules, by electronic communication in the manner in which notices may be served by the Company by electronic means as provided in the Articles of Association, giving notice of its intention to sell such shares and a period of three months has elapsed since such advertisement and the Stock Exchange has been notified of such intention. The net proceeds of any such sale shall belong to the Company and upon receipt by the Company of such net proceeds it shall become indebted to the former member for an amount equal to such net proceeds.

SUMMARY OF CAYMAN ISLANDS COMPANY LAW AND TAXATION

1 Introduction

The Companies Act is derived, to a large extent, from the older Companies Acts of England, although there are significant differences between the Companies Act and the current Companies Act of England. Set out below is a summary of certain provisions of the Companies Act, although this does not purport to contain all applicable qualifications and exceptions or to be a complete review of all matters of corporate law and taxation which may differ from equivalent provisions in jurisdictions with which interested parties may be more familiar.

2 Incorporation

The Company was incorporated in the Cayman Islands as an exempted company with limited liability on 12 May 2011 under the Companies Act. As such, its operations must be conducted mainly outside the Cayman Islands. The Company is required to file an annual return each year with the Registrar of Companies of the Cayman Islands and pay a fee which is based on the size of its authorized share capital.

3 Share Capital

The Companies Act permits a company to issue ordinary shares, preference shares, redeemable shares or any combination thereof.

The Companies Act provides that where a company issues shares at a premium, whether for cash or otherwise, a sum equal to the aggregate amount of the value of the premia on those shares shall be transferred to an account called the "share premium account". At the option of a company, these provisions may not apply to premia on shares of that company allotted pursuant to any arrangement in consideration of the acquisition or cancellation of shares in any other company and issued at a premium. The Companies Act provides that the share premium account may be applied by a company, subject to the provisions, if any, of its memorandum and articles of association, in such manner as the company may from time to time determine including, but without limitation:

- (a) paying distributions or dividends to members;
- (b) paying up unissued shares of the company to be issued to members as fully paid bonus shares;
- (c) in the redemption and repurchase of shares (subject to the provisions of section 37 of the Companies Act);
- (d) writing-off the preliminary expenses of the company;
- (e) writing-off the expenses of, or the commission paid or discount allowed on, any issue of shares or debentures of the company; and
- (f) providing for the premium payable on redemption or purchase of any shares or debentures of the company.

No distribution or dividend may be paid to members out of the share premium account unless immediately following the date on which the distribution or dividend is proposed to be paid the company will be able to pay its debts as they fall due in the ordinary course of business.

The Companies Act provides that, subject to confirmation by the Grand Court of the Cayman Islands, a company limited by shares or a company limited by guarantee and having a share capital may, if so authorized by its articles of association, by special resolution reduce its share capital in any way.

Subject to the detailed provisions of the Companies Act, a company limited by shares or a company limited by guarantee and having a share capital may, if so authorized by its articles of association, issue shares which are to be redeemed or are liable to be redeemed at the option of the company or a shareholder. In addition, such a company may, if authorized to do so by its articles of association, purchase its own shares, including any redeemable shares. The manner of such a purchase must be authorized either by the articles of association or by an ordinary resolution of the company. The articles of association may provide that the manner of purchase may be determined by the directors of the company. At no time may a company redeem or purchase its shares unless they are fully paid. A company may not redeem or purchase any of its shares if, as a result of the redemption or purchase, there would no longer be any member of the company holding shares. A payment out of capital by a company for the redemption or purchase of its own shares is not lawful unless immediately following the date on which the payment is proposed to be made, the company shall be able to pay its debts as they fall due in the ordinary course of business.

There is no statutory restriction in the Cayman Islands on the provision of financial assistance by a company for the purchase of, or subscription for, its own or its holding company's shares. Accordingly, a company may provide financial assistance if the directors of the company consider, in discharging their duties of care and to act in good faith, for a proper purpose and in the interests of the company, that such assistance can properly be given. Such assistance should be on an arm's-length basis.

4 Dividends and Distributions

With the exception of section 34 of the Companies Act, there are no statutory provisions relating to the payment of dividends. Based upon English case law which is likely to be persuasive in the Cayman Islands in this area, dividends may be paid only out of profits. In addition, section 34 of the Companies Act permits, subject to a solvency test and the provisions, if any, of the company's memorandum and articles of association, the payment of dividends and distributions out of the share premium account (see paragraph 3 above for details).

5 Shareholders' Suits

The Cayman Islands courts can be expected to follow English case law precedents. The rule in *Foss v. Harbottle* (and the exceptions thereto which permit a minority shareholder to commence a class action against or derivative actions in the name of the company to challenge (a) an act which is *ultra vires* the company or illegal, (b) an act which constitutes a fraud against the minority where the wrongdoers are themselves in control of the company, and (c) an action which requires a resolution with a qualified (or special) majority which has not been obtained) has been applied and followed by the courts in the Cayman Islands.

6 **Protection of Minorities**

In the case of a company (not being a bank) having a share capital divided into shares, the Grand Court of the Cayman Islands may, on the application of members holding not less than one-fifth of the shares of the company in issue, appoint an inspector to examine into the affairs of the company and to report thereon in such manner as the Grand Court shall direct.

Any shareholder of a company may petition the Grand Court of the Cayman Islands which may make a winding up order if the court is of the opinion that it is just and equitable that the company should be wound up.

Claims against a company by its shareholders must, as a general rule, be based on the general laws of contract or tort applicable in the Cayman Islands or their individual rights as shareholders as established by the company's memorandum and articles of association.

The English common law rule that the majority will not be permitted to commit a fraud on the minority has been applied and followed by the courts of the Cayman Islands.

7 Disposal of Assets

The Companies Act contains no specific restrictions on the powers of directors to dispose of assets of a company. As a matter of general law, in the exercise of those powers, the directors must discharge their duties of care and to act in good faith, for a proper purpose and in the interests of the company.

8 Accounting and Auditing Requirements

The Companies Act requires that a company shall cause to be kept proper books of account with respect to:

- (a) all sums of money received and expended by the company and the matters in respect of which the receipt and expenditure takes place;
- (b) all sales and purchases of goods by the company; and
- (c) the assets and liabilities of the company.

Proper books of account shall not be deemed to be kept if there are not kept such books as are necessary to give a true and fair view of the state of the company's affairs and to explain its transactions.

9 Register of Members

An exempted company may, subject to the provisions of its articles of association, maintain its principal register of members and any branch registers at such locations, whether within or without the Cayman Islands, as its directors may from time to time think fit. There is no requirement under the Companies Act for an exempted company to make any returns of members to the Registrar of Companies of the Cayman Islands. The names and addresses of the members are, accordingly, not a matter of public record and are not available for public inspection.

10 Inspection of Books and Records

Members of a company will have no general right under the Companies Act to inspect or obtain copies of the register of members or corporate records of the company. They will, however, have such rights as may be set out in the company's articles of association.

11 Special Resolutions

The Companies Act provides that a resolution is a special resolution when it has been passed by a majority of at least two-thirds of such members as, being entitled to do so, vote in person or, where proxies are allowed, by proxy at a general meeting of which notice specifying the intention to propose the resolution as a special resolution has been duly given, except that a company may in its articles of association specify that the required majority shall be a number greater than two-thirds, and may additionally so provide that such majority (being not less than two-thirds) may differ as between matters required to be approved by a special resolution. Written resolutions signed by all the members entitled to vote for the time being of the company may take effect as special resolutions if this is authorized by the articles of association of the company.

12 Subsidiary Owning Shares in Parent

The Companies Act does not prohibit a Cayman Islands company acquiring and holding shares in its parent company provided its objects so permit. The directors of any subsidiary making such acquisition must discharge their duties of care and to act in good faith, for a proper purpose and in the interests of the subsidiary.

13 Mergers and Consolidations

The Companies Act permits mergers and consolidations between Cayman Islands companies and between Cayman Islands companies and non-Cayman Islands companies. For these purposes, (a) "merger" means the merging of two or more constituent companies and the vesting of their undertaking, property and liabilities in one of such companies as the surviving company, and (b) "consolidation" means the combination of two or more constituent companies into a consolidated company and the vesting of the undertaking, property and

APPENDIX III SUMMARY OF THE CONSTITUTION OF THE COMPANY AND THE CAYMAN ISLANDS COMPANIES LAWS

liabilities of such companies to the consolidated company. In order to effect such a merger or consolidation, the directors of each constituent company must approve a written plan of merger or consolidation, which must then be authorized by (a) a special resolution of each constituent company and (b) such other authorization, if any, as may be specified in such constituent company's articles of association. The written plan of merger or consolidation must be filed with the Registrar of Companies of the Cayman Islands together with a declaration as to the solvency of the consolidated or surviving company, a list of the assets and liabilities of each constituent company and an undertaking that a copy of the certificate of merger or consolidation will be given to the members and creditors of each constituent company and that notification of the merger or consolidation will be published in the Cayman Islands Gazette. Dissenting shareholders have the right to be paid the fair value of their shares (which, if not agreed between the parties, will be determined by the Cayman Islands court) if they follow the required procedures, subject to certain exceptions. Court approval is not required for a merger or consolidation which is effected in compliance with these statutory procedures.

14 Reconstructions

There are statutory provisions which facilitate reconstructions and amalgamations approved by (a) 75% in value of shareholders, or (b) a majority in number representing 75% in value of creditors, depending on the circumstances, as are present at a meeting called for such purpose and thereafter sanctioned by the Grand Court of the Cayman Islands. Whilst a dissenting shareholder would have the right to express to the Grand Court his view that the transaction for which approval is sought would not provide the shareholders with a fair value for their shares, the Grand Court is unlikely to disapprove the transaction on that ground alone in the absence of evidence of fraud or bad faith on behalf of management and if the transaction were approved and consummated the dissenting shareholder would have no rights comparable to the appraisal rights (i.e. the right to receive payment in cash for the judicially determined value of his shares) ordinarily available, for example, to dissenting shareholders of United States corporations.

15 Take-overs

Where an offer is made by a company for the shares of another company and, within four months of the offer, the holders of not less than 90% of the shares which are the subject of the offer accept, the offeror may at any time within two months after the expiration of the said four months, by notice require the dissenting shareholders to transfer their shares on the terms of the offer. A dissenting shareholder may apply to the Grand Court of the Cayman Islands within one month of the notice objecting to the transfer. The burden is on the dissenting shareholder to show that the Grand Court should exercise its discretion, which it will be unlikely to do unless there is evidence of fraud or bad faith or collusion as between the offeror and the holders of the shares who have accepted the offer as a means of unfairly forcing out minority shareholders.

16 Indemnification

Cayman Islands law does not limit the extent to which a company's articles of association may provide for indemnification of officers and directors, except to the extent any such provision may be held by the Cayman Islands courts to be contrary to public policy (e.g. for purporting to provide indemnification against the consequences of committing a crime).

17 Restructuring

A company may present a petition to the Grand Court of the Cayman Islands for the appointment of a restructuring officer on the grounds that the company:

- (a) is or is likely to become unable to pay its debts; and
- (b) intends to present a compromise or arrangement to its creditors (or classes thereof) either pursuant to the Companies Act, the law of a foreign country or by way of a consensual restructuring.

The Grand Court may, among other things, make an order appointing a restructuring officer upon hearing of such petition, with such powers and to carry out such functions as the court may order. At any time (i) after the presentation of a petition for the appointment of a restructuring officer but before an order for the appointment of a restructuring officer is made, until such order has been discharged, no suit, action or other proceedings (other than criminal proceedings) shall be proceeded with or commenced against the company, no resolution to wind up the company shall be passed, and no winding up petition may be presented against the company, except with the leave of the court. However, notwithstanding the presentation of a petition for the appointment of a restructuring officer, a creditor who has security over the whole or part of the assets of the company is entitled to enforce the security without the leave of the court and without reference to the restructuring officer appointed.

18 Liquidation

A company may be placed in liquidation compulsorily by an order of the court, or voluntarily (a) by a special resolution of its members if the company is solvent, or (b) by an ordinary resolution of its members if the company is insolvent. The liquidator's duties are to collect the assets of the company (including the amount (if any) due from the contributories (shareholders)), settle the list of creditors and discharge the company's liability to them, rateably if insufficient assets exist to discharge the liabilities in full, and to settle the list of contributories and divide the surplus assets (if any) amongst them in accordance with the rights attaching to the shares.

APPENDIX III SUMMARY OF THE CONSTITUTION OF THE COMPANY AND THE CAYMAN ISLANDS COMPANIES LAWS

19 Stamp Duty on Transfers

No stamp duty is payable in the Cayman Islands on transfers of shares of Cayman Islands companies except those which hold interests in land in the Cayman Islands.

20 Taxation

Pursuant to section 6 of the Tax Concessions Act (As Revised) of the Cayman Islands, the Company may obtain an undertaking from the Financial Secretary of the Cayman Islands:

- (a) that no law which is enacted in the Cayman Islands imposing any tax to be levied on profits, income, gains or appreciations shall apply to the Company or its operations; and
- (b) in addition, that no tax to be levied on profits, income, gains or appreciations or which is in the nature of estate duty or inheritance tax shall be payable:
 - (i) on or in respect of the shares, debentures or other obligations of the Company; or
 - (ii) by way of the withholding in whole or in part of any relevant payment as defined in section 6(3) of the Tax Concessions Act (As Revised).

The Cayman Islands currently levy no taxes on individuals or corporations based upon profits, income, gains or appreciations and there is no taxation in the nature of inheritance tax or estate duty. There are no other taxes likely to be material to the Company levied by the Government of the Cayman Islands save certain stamp duties which may be applicable, from time to time, on certain instruments executed in or brought within the jurisdiction of the Cayman Islands. The Cayman Islands are not party to any double tax treaties that are applicable to any payments made by or to the Company.

21 Exchange Control

There are no exchange control regulations or currency restrictions in the Cayman Islands.

22 General

Maples and Calder (Hong Kong) LLP, the Company's legal advisors on Cayman Islands law, have sent to the Company a letter of advice summarizing aspects of Cayman Islands company law. This letter, together with a copy of the Companies Act, is on display as referred to in the section headed "Documents available on display" in Appendix V. Any person wishing to have a detailed summary of Cayman Islands company law or advice on the differences between it and the laws of any jurisdiction with which he/she is more familiar is recommended to seek independent legal advice.

A. FURTHER INFORMATION ABOUT OUR GROUP

1. Incorporation

Our Company was incorporated in the Cayman Islands under the Cayman Companies Act on May 12, 2011 as an exempted company with limited liability. Our registered office address is at the offices of Maples Corporate Services Limited, PO Box 309, Ugland House, Grand Cayman, KY1-1104, Cayman Islands. Accordingly, our Company's corporate structure and Memorandum and Articles of Association are subject to the relevant laws of the Cayman Islands. A summary of our Memorandum and Articles of Association is set out in Appendix III to this prospectus.

Our principal place of business in Hong Kong is 40/F, Dah Sing Financial Centre, 248 Queen's Road East, Wanchai, Hong Kong. We have been registered as a non-Hong Kong company under Part 16 of the Companies Ordinance on April 1, 2021, and our Company's principal place of business in Hong Kong is at 40/F, Dah Sing Financial Centre, 248 Queen's Road East, Wanchai, Hong Kong. Mr. Wong Wai Chiu has been appointed as the authorised representative of our Company for the acceptance of service of process in Hong Kong. The address for service of process is 40/F, Dah Sing Financial Centre, 248 Queen's Road East, Wanchai, Hong Kong.

As at the date of this prospectus, our Company's head office was located at Room 2070, Building 2, Lane 1800, Xinyang Road, Pilot Free Trade Zone Lin-Gang Special Area, Shanghai, the PRC.

2. Changes in Share Capital

On May 12, 2011, our Company was incorporated with an authorized share capital of US\$50,000 divided into 50,000 shares of a par value of US\$1.00 each.

The following sets forth the alteration in the share capital of our Company during the two years immediately preceding the date of this prospectus:

On September 7, 2023, 1,011,000 ordinary Shares of US\$0.001 each which were issued and alloted to KangRich were cancelled.

Save as disclosed above, there has been no alteration in the share capital of our Company during the two years immediately preceding the date of this prospectus.

3. Changes in the share capital of our subsidiaries and Consolidated Affiliated Entities

A summary of the corporate information and the particulars of our subsidiaries and Consolidated Affiliated Entities are set out in note 11 to the Accountant's Report as set out in Appendix I to this prospectus.

The following sets out the change in the share capital of our subsidiaries and Consolidated Affiliated Entities during the two years immediately preceding the date of this prospectus:

(a) Taiyuan Xikang Cloud Hospital Management Co., Ltd. ("Taiyuan Xikang")

On December 12, 2021, the registered share capital of Taiyuan Xikang was reduced from RMB10 million to RMB9 million.

(b) Hubei Xikang Healthcare Management Co., Ltd. ("Hubei Xikang")

On April 3, 2023, the registered share capital of Hubei Xikang was increased from RMB1 million to RMB40 million.

(c) Wuhan Jinghan Xikang Comprehensive Clinic Co., Ltd. ("Wuhan Clinic")

On April 6, 2023, the registered share capital of Wuhan Clinic was increased from RMB5 million to RMB30 million.

(d) Anhui Xikang Healthcare Management Co., Ltd. ("Anhui Xikang")

On June 5, 2023, the registered share capital of Anhui Xikang was increased from RMB1 million to RMB50 million.

Save as disclosed above, there has been no alteration in the share capital of any of our subsidiaries or Consolidated Affiliated Entities of our Company within two years immediately preceding the date of this prospectus.

Save for the subsidiaries and the Consolidated Affiliated Entities mentioned in the Accountant's Report set out in Appendix I to this prospectus, our Company has no other subsidiaries or Consolidated Affiliated Entities.

4. Resolutions of the Shareholders of Our Company dated September 11, 2023

On September 11, 2023, resolutions of the Company were passed by the Shareholders that, among other things, conditional upon the satisfaction (or, if applicable, waiver) of the conditions set out in the section headed "Structure of the Global Offering – Conditions of the Global Offering" and pursuant to the terms set out therein:

- (1) our Company conditionally approved and adopted the Memorandum and Articles of Association with effect from the Listing Date;
- (2) the Global Offering and the grant of the Over-allotment Option were approved and the Directors, were authorised to allot and issue new Shares pursuant to the Global Offering;

- (3) the Listing was approved and the Directors, or a committee of Directors duly authorised by the Directors or the Authorised Signatory, were authorised to implement the Listing;
- (4) each ordinary Share then (including ordinary Shares, Class A Ordinary Shares, Class B Ordinary Shares and Class C Ordinary Shares) of US\$0.001 par value was subdivided into five ordinary Shares of US\$0.0002 par value each;
- (5) subject to the "lock-up" provisions under Rule 10.08 of the Listing Rules, a general unconditional mandate was granted to the Directors pursuant to the Articles of Association to allot, issue and deal with the Shares or securities convertible into Shares or options, warrants or similar rights to subscribe for the Shares or such convertible securities and to make or grant offers, agreements or options which would or might require the exercise of such powers whether during or after the end of the Relevant Period (as defined below), provided that the aggregate number of Shares allotted or agreed to be allotted by the Directors other than pursuant to a (i) rights issue, (ii) any scrip dividend scheme or similar arrangement providing for the allotment of the Shares in lieu of the whole or part of a dividend on the Shares or (iii) a specific authority granted by the Shareholders in general meeting, shall not exceed the aggregate of:
 - (A) 20% of the total number of Shares in issue immediately following the completion of the Global Offering; and
 - (B) the aggregate number of Shares repurchased by the Company (if any) under the general mandate to repurchase Shares referred to in paragraph below,

such mandate to remain in effect during the period from the passing of the resolution until the earliest of (I) the conclusion of the next annual general meeting of the Company, unless renewed by an ordinary resolution of our Shareholders in a general meeting, either unconditionally or subject to conditions, (II) the end of the period within which the Company is required by the Articles of Association or any applicable laws to hold its next annual general meeting and (III) the date on which the mandate is varied or revoked by an ordinary resolution of the Shareholders in general meeting (the "**Relevant Period**"), and the Directors were authorised to exercise the powers of the Company referred to above in respect of the share capital of the Company referred to in paragraph (B) above; and

(6) a general unconditional mandate was granted to the Directors to exercise all the powers of the Company to repurchase the Shares on the Stock Exchange, or on any other stock exchange on which the Shares may be listed (and which is recognised by the SFC and the Stock Exchange for this purpose) not exceeding in aggregate 10% of the total number of Shares in issue immediately following the completion of the Global Offering in accordance with all applicable laws and the requirements of the Listing Rules, such mandate to remain in effect during the period from the passing

of the resolution until the earliest of (I) the conclusion of the next annual general meeting of the Company unless renewed by an ordinary resolution of our Shareholders in a general meeting, either unconditionally or subject to conditions, (II) the end of the period within which the Company is required by the Articles of Association or any applicable laws to hold its next annual general meeting and (III) the date on which the mandate is varied or revoked by an ordinary resolution of the Shareholders in general meeting.

5. Repurchase of Our Own Securities

The following paragraphs include, among others, certain information required by the Stock Exchange to be included in this prospectus concerning the repurchase of our own securities.

(a) Provisions of the Listing Rules

The Listing Rules permit companies whose primary listing is on the Stock Exchange to repurchase their securities on the Stock Exchange subject to certain restrictions, the most important restrictions are summarized below:

(i) Shareholders' approval

All proposed repurchases of Shares must be approved in advance by an ordinary resolution of our Shareholders in a general meeting, either by way of general mandate or by specific approval in relation to a particular transaction.

Pursuant to a resolution passed by our Shareholders on September 11, 2023, a general unconditional mandate (the "**Repurchase Mandate**") was given to our Directors to exercise all powers of our Company to repurchase Shares on the Stock Exchange, or on any other stock exchange on which the securities of our Company may be listed and which is recognised by the SFC and the Stock Exchange for this purpose, not exceeding in aggregate 10% of the total number of Shares in issue immediately following the completion of the Global Offering presuming the Assumptions, with such mandate to expire at the earliest of (i) the conclusion of the next annual general meeting of our Company (unless renewed by an ordinary resolution of our Shareholders in a general meeting, either unconditionally or subject to conditions), (ii) the expiration of the period within which our Company's next annual general meeting is required by the Articles of Association or any other applicable laws to be held, and (iii) the date when it is varied or revoked by an ordinary resolution of our Shareholders in general meeting.

(ii) Source of funds

Any repurchases of Shares by us must be funded out of funds legally available for the purpose in accordance with our Memorandum and Articles of Association and the applicable laws and regulations of Hong Kong and the Cayman Islands. A listed company may not purchase its own securities on the Stock Exchange for a consideration other than cash or for settlement otherwise than in accordance with the trading rules of the Stock Exchange from time to time. As a matter of Cayman Islands law, any purchases by the Company may be made out of profits or out of the proceeds of a new issue of shares made for the purpose of the purchase or from sums standing to the credit of our share premium account or out of capital, if so authorised by the Articles of Association and subject to the Cayman Companies Act. Any premium payable on the purchase over the par value of the shares to be purchased must have been provided for out of profits or from sums standing to the credit of our of profits or from sums standing to the credit of out of profits or from sums standing to the credit of out of profits or from sums standing to the credit of out of profits or from sums standing to the credit of out of profits or from sums standing to the credit of out of profits or from sums standing to the credit of out of profits or from sums standing to the credit of out of profits or from sums standing to the credit of our share premium account or out of capital, if so authorised by the Articles of Association and subject to the Cayman Companies Act.

(iii) Trading Restrictions

The total number of shares which a listed company may repurchase on the Stock Exchange is the number of shares representing up to a maximum of 10% of the aggregate number of shares in issue. A company may not issue or announce a proposed issue of new securities for a period of 30 days immediately following a repurchase (other than an issue of securities pursuant to an exercise of warrants, share options or similar instruments requiring the company to issue securities which were outstanding prior to such repurchase) without the prior approval of the Stock Exchange. In addition, a listed company is prohibited from repurchasing its shares on the Stock Exchange if the purchase price is 5% or more than the average closing market price for the five preceding trading days on which its shares were traded on the Stock Exchange. The Listing Rules also prohibit a listed company from repurchasing its securities if the repurchase would result in the number of listed securities which are in the hands of the public falling below the relevant prescribed minimum percentage as required by the Stock Exchange. A company is required to procure that the broker appointed by it to effect a repurchase of securities discloses to the Stock Exchange such information with respect to the repurchase as the Stock Exchange may require.

(iv) Status of Repurchased Shares

The listing of all purchased securities (whether on the Stock Exchange or, otherwise) is automatically cancelled and the relative certificates must be cancelled and destroyed. Under the laws of the Cayman Islands, unless, prior to the purchase the directors of the Company resolve to hold the shares purchased by the Company as treasury shares, shares purchased by the Company shall be treated as cancelled and the amount of the Company's issued share capital shall be diminished by the nominal value of those shares. However, the purchase of shares will not be taken as reducing the amount of the authorised share capital under Cayman Companies Act.

(v) Suspension of Repurchase

A listed company may not make any repurchase of securities after a price sensitive development has occurred or has been the subject of a decision until such time as the price sensitive information has been made publicly available. In particular, during the period of one month immediately preceding the earlier of (a) the date of the Board meeting (as such date is first notified to the Stock Exchange in accordance with the Listing Rules) for the approval of a listed company's results for any year, half-year, quarterly or any other interim period (whether or not required under the Listing Rules) and (b) the deadline for publication of an announcement of a listed company's results for any year or half-year under the Listing Rules, or quarterly or any other interim period (whether or not required under the Listing Rules), the listed company may not repurchase its shares on the Stock Exchange other than in exceptional circumstances. In addition, the Stock Exchange may prohibit a repurchase of securities on the Stock Exchange if a listed company has breached the Listing Rules.

(vi) Reporting Requirements

Certain information relating to repurchases of securities on the Stock Exchange or otherwise must be reported to the Stock Exchange not later than 30 minutes before the earlier of the commencement of the morning trading session or any pre-opening session on the following business day. In addition, a listed company's annual report is required to disclose details regarding repurchases of securities made during the year, including a monthly analysis of the number of securities repurchased, the purchase price per share or the highest and lowest price paid for all such repurchases, where relevant, and the aggregate prices paid.

(vii) Core Connected Persons

The Listing Rules prohibit a company from knowingly purchasing securities on the Stock Exchange from a "core connected person", that is, a director, chief executive or substantial shareholder of the company or any of its subsidiaries or a close associate of any of them (as defined in the Listing Rules) and a core connected person shall not knowingly sell his securities to the company.

(b) Reasons for repurchases

Our Directors believe that it is in the best interests of our Company and our Shareholders for our Directors to have general authority from our Shareholders to enable them to repurchase Shares in the market. Such repurchases may, depending on market conditions and funding arrangements at the time, lead to an enhancement of the net asset value per Share and/or earnings per Share and will only be made where our Directors believe that such repurchases will benefit our Company and our Shareholders.

(c) Funding of repurchases

Repurchase of the Shares must be funded out of funds legally available for such purpose in accordance with the Articles of Association and the applicable laws of the Cayman Islands. Our Directors may not repurchase the Shares on the Stock Exchange for a consideration other than cash or for settlement otherwise than in accordance with the trading rules of the Stock Exchange. Subject to the foregoing, our Directors may make repurchases with profits of the Company or out of a new issuance of shares made for the purpose of the repurchase or, if authorised by the Articles of Association and subject to the Cayman Companies Act, out of capital and, in the case of any premium payable on the repurchase, out of profits of the Company or from sums standing to the credit of the share premium account of the Company or, if authorised by the Articles of Association and subject to Cayman Companies Act, out of capital.

However, our Directors do not propose to exercise the Repurchase Mandate to such an extent as would, in the circumstances, have a material adverse effect on the working capital requirements of our Company or its gearing levels which, in the opinion of our Directors, are from time to time appropriate for our Company.

(d) General

The exercise in full of the Repurchase Mandate, on the basis of 841,876,805 Shares in issue immediately following the completion of the Global Offering presuming the Assumptions, could accordingly result in up to approximately 84,187,680 Shares being repurchased by our Company during the period prior to the earliest of:

- the conclusion of the next annual general meeting of our Company unless renewed by an ordinary resolution of our Shareholders in a general meeting, either unconditionally or subject to conditions;
- the expiration of the period within which our Company's next annual general meeting is required by the Articles of Association or any other applicable laws to be held; or
- the date when it is varied or revoked by an ordinary resolution of our Shareholders in general meeting.

Our Directors have undertaken to the Stock Exchange that, so far as the same may be applicable, they will exercise the Repurchase Mandate in accordance with the Listing Rules and the applicable laws and regulations of the Cayman Islands.

None of our Directors nor, to the best of their knowledge having made all reasonable enquiries, any of their respective close associates, have any present intention, if the Repurchase Mandate is exercised, to sell any Shares to our Company.

No core connected person (as defined in the Listing Rules) has notified us that he/she or it has a present intention to sell Shares to us, or has undertaken not to do so, if the Repurchase Mandate is exercised.

If, as a result of any repurchase of Shares, a shareholder's proportionate interest in the voting rights is increased, such increase will be treated as an acquisition for the purposes of the Takeovers Code. Accordingly, a shareholder or a group of shareholders acting in concert could obtain or consolidate control of us and become obliged to make a mandatory offer in accordance with Rule 26 of the Takeovers Code. Save as aforesaid, our Directors are not aware of any consequences which would arise under the Takeovers Code as a consequence of any repurchases pursuant to the Repurchase Mandate.

Any repurchase of Shares that results in the number of Shares held by the public being reduced to less than 25% of the Shares then in issue could only be implemented if the Stock Exchange agreed to waive the Listing Rules requirements regarding the public shareholding referred to above. It is believed that a waiver of this provision would not normally be given other than in exceptional circumstances.

B. FURTHER INFORMATION ABOUT OUR BUSINESS

1. Summary of Material Contracts

The following contracts (not being contracts entered into in the ordinary course of business) have been entered into by members of our Group within the two years preceding the date of this prospectus and are or may be material:

- (a) the second amendment agreement to the shareholders agreement dated 13 December 2019 dated March 30, 2023 entered into among our Company, Xikang WFOE, Neusoft Corporation, Neusoft (HK), Smartwave, Dongkong International Fifth, Dongkong International Seventh, KangRich, Kingset Ventures, Noble Investment, Syn Invest, PICC P&C, Alps Alpine and First Care;
- (b) the cornerstone investment agreement dated September 14, 2023 entered into among our Company, Ningbo Industrial Development Fund Co., Ltd. (寧波市產業發展基金 有限公司) and China International Capital Corporation Hong Kong Securities Limited, pursuant to which Ningbo Industrial Development Fund Co., Ltd. agreed to subscribe for 12,594,000 Offer Shares, details of which are included in the section headed "Cornerstone Investors" in this prospectus;
- (c) the cornerstone investment agreement dated September 14, 2023 entered into among our Company, Ningbo Haishu Industrial Investment Co., Ltd. (寧波海曙產業投資有 限公司) and China International Capital Corporation Hong Kong Securities Limited, pursuant to which Ningbo Haishu Industrial Investment Co., Ltd. agreed to subscribe for 12,594,000 Offer Shares, details of which are included in the section headed "Cornerstone Investors" in this prospectus;

- (d) the cornerstone investment agreement dated September 14, 2023 entered into among our Company, INFO EXPERT SERVICES LIMITED and China International Capital Corporation Hong Kong Securities Limited, pursuant to which INFO EXPERT SERVICES LIMITED agreed to subscribe in Hong Kong dollars at the Offer Price for such number of Offer Shares (rounded down to the nearest whole board lot of 500 Shares) that may be purchased for an amount of US\$13 million, details of which are included in the section headed "Cornerstone Investors" in this prospectus; and
- (e) the Hong Kong Underwriting Agreement.

2. Intellectual Property Rights

(a) Trademarks

(i) Trademarks Registered in China

As at the Latest Practicable Date, we had registered the following trademarks in the PRC which we consider to be or may be material to our business:

No.	Trademark	Registered Owner	Class	Registered Number	Registration Date
1.	*	Our Company	10	56450827	July 21, 2022
2.	XIKANG	Our Company	10	38959468	April 28, 2020
3.	XIKANG	Our Company	42	38959463	April 28, 2020
4.	XIKANG	Our Company	44	38959461	May 14, 2020
5.	XIKANG熙康	Our Company	9	10314750	April 14, 2013
6.	XIKANG熙康	Our Company	42	10314744	April 14, 2014
7.	XIKANG熙康	Our Company	44	10314743	April 14, 2014
8.	XIKANG熙康	Our Company	10	10314749	July 21, 2015
9.	XIKANG熙康	Our Company	35	10314747	August 21, 2015
10.	yunyiyuan	Our Company	9	15747843	January 7, 2016
11.	yunyiyuan	Our Company	35	15747842	January 7, 2016

STATUTORY AND GENERAL INFORMATION

No.	Trademark	Registered Owner	Class	Registered Number	Registration Date
12.	yunyiyuan	Our Company	42	15747840	January 7, 2016
13.	yunyiyuan	Our Company	44	15747839	January 7, 2016
14.	yunyiyuan	Our Company	35	16260546	March 28, 2016
15.	熙康	Our Company	9	38959955	February 7, 2020
16.	熙康	Our Company	42	38959949	February 7, 2020
17.	熙康	Our Company	44	38959947	February 7, 2020
18.	熙康	Our Company	35	38959952	April 21, 2020
19.	熙心	Shenyang Cloud Hospital	9	19107059	March 21, 2017
20.	熙心	Shenyang Cloud Hospital	10	19868273	June 21, 2017
21.	熙心	Shenyang Cloud Hospital	44	19868272	June 28, 2017
22.	6	Our Company	9	16592572	June 7, 2016
23.	62	Our Company	10	16592574	June 7, 2016
24.	6	Our Company	35	16592569	June 7, 2016
25.	6	Our Company	41	16592571	June 7, 2016
26.	62	Our Company	42	16592573	June 7, 2016
27.	6 2	Our Company	44	16592570	June 7, 2016

(ii) Trademark Application Pending in China

As at the Latest Practicable Date, we had not applied for the registration of any trademark in the PRC which we consider to be or may be material to our business.

(iii) Trademarks Registered in Hong Kong

As at the Latest Practicable Date, we had registered the following trademarks in Hong Kong which we consider to be or may be material to our business:

No.	Trademark	Applicant	Class	Registration Number	Registration Date
1.	非 熙康 XIKANG	Xikang WFOE	9, 10, 35, 38, 41, 42,	305567815	June 11, 2021
2.	÷	Xikang WFOE	43, 44 10, 16, 44	305636917	June 25, 2021
3.	#	Xikang WFOE	9, 10, 35, 38, 41, 42, 43, 44	305567824	June 11, 2021
4.		Xikang WFOE	9, 10, 35, 38, 41, 42, 43, 44	305567806	June 11, 2021

(b) Copyrights

As at the Latest Practicable Date, we had registered the following copyrights which we consider to be or may be material to our business.

(i) Software

No.	Copyright	Version	Registered Number	Registration Date
1.	Personal Health Profile Browsing System (個人健康檔案瀏覽系 統)	V1.0	2017SR111845	April 12, 2017
2.	Xixin Health [Internet + chronic disease] cloud health service management platform system (熙心健康【互聯網+慢病】雲健 康服務管理平台系統)	V1.0	2018SR013879	January 5, 2018

STATUTORY AND GENERAL INFORMATION

No.	Copyright	Version	Registered Number	Registration Date
3.	Neusoft Xikang Medical Image Information System (東軟熙康 醫學影像信息系統)	V1.0	2019SR0284945	March 27, 2019
4.	Xikang remote two-way referral system (熙康遠程雙向轉診系統)	V1.0	2019SR0322574	April 11, 2019
5.	Xikang Health Follow-up System (熙康健康隨訪系統)	V1.0	2020SR0520528	May 27, 2020
6.	Xikang Remote Outpatient System (熙康遠程門診系統)	V1.0	2020SR0557413	June 3, 2020
7.	Platform of Xikangyun Hospital (熙康雲醫院平台)	V1.0	2020SR0600942	June 10, 2020
8.	Xikang Internet medical supervision service system software (熙康互聯網醫療服務 監管系統軟件)	V2.0	2020SR1884316	December 23, 2020
9.	Xikang Health nurse version Software (IOS version) (熙心健 康護士版軟件(IOS版))	V1.7.83	2021SR0713703	May 18, 2021
10.	Xikang Health nurse version Software (Android version) (熙 心健康護士版軟件(安卓版))	V1.7.83	2021SR0713702	May 18, 2021
11.	Xikang Health Software (IOS version) (熙心健康軟件(IOS版))	V1.0	2021SR0650745	May 19, 2021
12.	Xikang Health Software (Android version) (熙心健康軟件(安卓 版))	V1.0	2021SR0659427	May 19, 2021
13.	Xikang Health doctor version Software (IOS version) (熙心健 康醫生版軟件(IOS版))	V1.0	2021SR0650743	May 19, 2021
14.	Xikang Health doctor version Software (Android version) (熙 心健康醫生版軟件(安卓版))	V1.0	2021SR0650742	May 19, 2021

(c) Patents

As at the Latest Practicable Date, we had registered the following patents which we consider to be or may be material to our business:

<u>No.</u>	Patent	Patentee	Place of Registration	Patent Number	Application Date	Expiry Date
1.	The invention relates to a method, device and system for discovering and controlling an embedded network access device (一種發現並控制嵌入式 入網設備的方法、裝置及系統)	Xikang WFOE	PRC	201210531894.8	December 11, 2012	December 11, 2032
2.	A method, associated device and system for issuing notifications to terminals (一種向終端發佈 通知的方法、相關裝置及系統)	Xikang WFOE	PRC	201210566138.9	December 24, 2012	December 24, 2032
3.	A method of displaying large amounts of data smoothly through a display screen (一種 通過顯示屏平滑顯示大數據量 的方法)	Xikang Medical System	PRC	201310216038.8	May 31, 2013	May 31, 2033
4.	The invention relates to a method and device for activating the screen of a wrist watch (一種腕表屏幕激活方法 及裝置)	Xikang Medical System	PRC	201310377049.4	August 26, 2013	August 26, 2033
5.	The utility model relates to a compression method, transmission method, reconstruction method and device of ECG signal (一種心 電信號的壓縮方法、傳輸方 法、重構方法及裝置)	Xikang WFOE	PRC	201310522507.9	October 29, 2013	October 29, 2033
6.	The utility model relates to a method for obtaining heart rate and a method for processing ECG signals (一種心率獲取方 法及心電信號的處理方法)	Xikang WFOE	PRC	201310598475.0	November 22, 2013	November 22, 2033
7.	Method and system of generating dynamic picture (生成動態圖片 的方法及系統)	Xikang WFOE	PRC	201310695619.4	December 17, 2013	December 17, 2033

<u>No.</u>	Patent	Patentee	Place of Registration	Patent Number	Application Date	Expiry Date
8.	The invention relates to a mental fatigue monitoring method, device and mobile processing terminal (一種精神疲勞監測方 法、裝置、系統及移動處理終 端)	Xikang WFOE	PRC	201410031167.4	January 22, 2014	January 22, 2034
9.	The invention discloses a detection system and a detection method (一種檢測系 統及檢測方法)	Xikang WFOE	PRC	201410035531.4	January 24, 2014	January 24, 2034
10.	A method for centrally managing Application configuration parameters and a method for configuring application parameters (集中管理應用配置 參數的方法、配置應用參數的 方法)	Xikang WFOE	PRC	201410198331.0	May 12, 2014	May 12, 2034
11.	A method and device to synchronize data (一種數據同 步方法和裝置)	Ningbo Xikang	PRC	201410443889.0	September 2, 2014	September 2, 2034
12.	A method and device for presenting changes in blood glucose (一種血糖變化的呈現 方法和設備)	Xikang WFOE	PRC	201410510704.3	September 28, 2014	September 28, 2034
13.	The utility model relates to a firmware upgrade method and an embedded device (一種固件 升級方法及嵌入式設備)	Xikang WFOE	PRC	201410682568.6	November 24, 2014	November 24, 2034
14.	Resource allocation methods and devices for service-based software systems (用於基於服 務的軟件系統的資源分配方法 及裝置)	Xikang WFOE	PRC	201510714321.2	October 28, 2015	October 28, 2035
15.	Data processing method and device (數據處理方法及裝置)	Xikang WFOE	PRC	201510819436.8	November 23, 2015	November 23, 2035
16.	dvice (氨磷處理 五次次表量) The invention discloses a method and device for calculating heart rate variability parameters and fatigue index (一種心率變異性參數及疲勞度 指標的計算裝置)	Xikang Medical System	PRC	201610675007.2	2013 August 16, 2016	2033 August 16, 2036

STATUTORY AND GENERAL INFORMATION

N		D ()	Place of		Application	
<u>No.</u>	Patent	Patentee	Registration	Patent Number	Date	Expiry Date
17.	Vital signs detector (生命體徵檢 測儀)	Xikang WFOE	PRC	201730658830.8	December 21, 2017	December 21, 2027
18.	Health space station (健康空間站)	Xikang Medical System	PRC	201930129584.6	March 26, 2019	March 26, 2029
19.	Health space station interior (健康空間站內飾)	Xikang Medical System	PRC	201930129582.7	March 26, 2019	March 26, 2029
20.	A device and method to monitor in-bed activities (一種在床監測 設備及方法)	Xikang WFOE	PRC	201810327456.7	April 12, 2018	April 11, 2038
21.	A communication System, method and activity monitoring system (一種通信系統、方法及 活動監測系統)	Xikang WFOE	PRC	201810291394.9	April 3, 2018	April 3, 2038
22.	A method, device, storage media and electronic device to extract pulmonary artery blood vessel image (肺主動脈血 管圖像提取 方法、裝置、 存儲介質及電子 設備)	Xikang WFOE	PRC	202010942410.3	August 8, 2023	August 8, 2043
23.	A method for entity recognition model generation, a method, device and equipment for recognizing entities (一種實體 識別模型生成方 法、實體識別 方法及裝 置、設備)	Xikang Medical System	PRC	202010407453.1	July 18, 2023	July 18, 2043

As of the Latest Practicable Date, we had applied for the registration of the following patents which we consider to be or may be material to our business:

No.	Patent	Applicant	Place of Application	Application Number	Application Date
1.	A method and device for realizing waveform rendering (一種實現波形繪 製的方法及裝置)	Xikang Medical System	PRC	201811419309.9	November 26, 2018
2.	Method and device for establishing entity knowledge atlas, acquiring attribute information and outpatient triage (實體知識 圖譜建立、屬性信息獲 取、門診分診方法及裝置)	Xikang Medical System	PRC	202010124307.8	February 27, 2020

<u>No.</u>	Patent	Applicant	Place of Application	Application Number	Application Date
3.	A method, device and storage media to automatically generate comprehensive and enhanced physical examination report (一種 混合增強的體檢報告自動 生成方法、裝置及存儲介 質)	Xikang Medical System	PRC	202011360975.7	November 27, 2020
4.	A method, device and storage media to construct resident health index based on physical examination big data (基於體檢大數據 的居民健康指數構建方 法、裝置及存儲介質)	Xikang Medical System	PRC	202011226233.5	November 5, 2020

3. Domain names

As at the Latest Practicable Date, we owned the following domain names which we consider to be or may be material to our business:

No.	Domain Name	Registered Owner	Expiry Date
1. 2.	xikang.com yunyiyuan.com	Xikang WFOE Xikang Information	February 21, 2027 April 15, 2027
3.	xikang.cn	Liaoning Xikang Wenti Road Comprehensive Clinic (遼寧東軟熙康健 康管理有限公司文體路 綜合門診部)	May 6, 2027
4.	xikang.hk	Xikang WFOE	November 3, 2023

Save as aforesaid, as of the Latest Practicable Date, there were no other trade or service marks, patents, intellectual or industrial property rights which were material to our business.

C. FURTHER INFORMATION ABOUT OUR DIRECTORS

1. Directors' service contracts

(a) Executive Directors and Non-executive Directors

Each of our executive and non-executive Directors have entered into a service contract with our Company. The principal particulars of these service contracts are (a) for a term of three years with immediate effect from the Shareholders' approval dated September 12, 2023 until the third annual general meeting of the Shareholders since the Listing Date (whichever ends earlier), and (b) either party has the right to give not less than three months' written notice to terminate the agreement. The service contracts may be renewed in accordance with our Articles of Association and the applicable Listing Rules. Details of the Company's remuneration policy are described in the section headed "Directors and Senior Management."

(b) Independent Non-executive Directors

Each of the independent non-executive Directors has entered into an appointment letter with our Company. The initial term for their appointment letters shall be three years with immediate effect from the Shareholders' approval dated September 12, 2023, until terminated in accordance with the terms and conditions of the appointment letter or by either party giving to the other not less than one month's prior notice in writing, subject always to re-election as and when required under the Memorandum and Articles of Association.

Save as disclosed above, none of our Director has entered into, or has proposed to enter into, a service contract with us (other than contracts expiring or determinable by the employer within one year without the payment of compensation (other than statutory compensation)).

2. Remuneration of Directors

- (a) During the three years ended December 31, 2022 and the three months ended March 31, 2023, the aggregate amount of fees, salaries, allowances, retirement benefits scheme contributions and other benefits we paid to our Directors were approximately RMB2.6 million, RMB2.9 million, RMB2.5 million and RMB0.3 million (without consideration of the employee incentive schemes), respectively. Further information on the remuneration of each Director during the Track Record Period is set out in Appendix I to this prospectus.
- (b) Under the arrangements currently in force, the aggregate amount of remuneration (excluding any discretionary bonus which may be paid) payable by our Group to our Directors for the financial year ending December 31, 2023 is expected to be approximately RMB3.0 million.

- (c) No remuneration was paid to our Directors or the five highest paid individuals as an inducement to join, or upon joining, our Group. During the Track Record Period, no compensation was paid to, or has been received by, our Directors, former Directors or the five highest paid individuals for the loss of office as director of any member of our Group or of any other office in connection with the management of the affairs of any member of our Group. None of our Directors waived any emoluments during the Track Record Period.
- (d) Save as disclosed above, no other payments have been paid or are payable in respect of the Track Record Period to our Directors by our Group.

3. Disclosure of interests

(a) Interests and short positions of our Directors in the share capital of our Company and its associated corporations following completion of the Global Offering

Immediately following completion of the Global Offering presuming the Assumptions, the interests or short positions of our Directors and chief executives in the Shares, underlying shares and debentures of our Company and its associated corporations, within the meaning of Part XV of the SFO, which will have to be notified to our Company and the Stock Exchange pursuant to Divisions 7 and 8 of Part XV of the SFO (including interests and short positions which he/she is taken or deemed to have under such provisions of the SFO), or which will be required, pursuant to section 352 of the SFO, to be recorded in the register referred to therein, or which will be required to be notified to our Company and the Stock Exchange pursuant to the Model Code for Securities Transactions by Directors of Listed Issuers contained in the Listing Rules, will be as follows:

Name of Director	Nature of interest	Number and class of securities immediately after the Share Subdivision and before the Global Offering	Approximate percentage of interest in our Company immediately after the Global Offering ⁽¹⁾
Dr. Liu ⁽²⁾	Interest in controlled corporations	166,984,305 ordinary Shares	19.83%
Ms. Zong Wenhong ⁽³⁾	Interest in controlled corporations	22,145,000 ordinary Shares	2.63%
Dr. Wang Nan ⁽³⁾	Interest in controlled corporations	22,145,000 ordinary Shares	2.63%

(i) Interest in Shares

Notes:

- (1) The table above is calculated on the basis that the total of 841,876,805 Shares will be in issue immediately after completion of the Global Offering presuming the Assumptions.
- (2) Immediately after the Share Subdivision and before the Global Offering, Smartwave, Dongkong International Fifth and Dongkong International Seventh directly held 76,500,000 Shares, 68,384,305 Shares and 22,100,000 Shares of our Company, respectively, in an aggregate of 166,984,305 Shares. Since each of Smartwave, Dongkong International Fifth and Dongkong International Seventh is wholly owned by Neusoft Holdings through various intermediary entities, Neusoft Holdings was deemed to have an interest in an aggregate of 166,984,305 Shares of our Company held by Smartwave, Dongkong International Fifth and Dongkong International Seventh by virtue of the SFO.

Neusoft Holdings is a Sino-foreign joint venture with limited liability incorporated in the PRC. As of the Latest Practicable Date, Dalian Kang Ruidao Management was the single largest shareholder of Neusoft Holdings, holding 29.65% of its total shares. Neusoft Thinking Technology, the fourth largest shareholder of Neusoft Holdings, held approximately 10.82% of its total shares. Dalian Kang Ruidao Management held 99% of the total shares of Neusoft Thinking Technology. Therefore, Dalian Kang Ruidao Management effectively controlled approximately 40.47% of the total shares of Neusoft Holdings. By virtue of the SFO, Dalian Kang Ruidao Management was deemed to be interested in the Shares of the Company held by Smartwave, Dongkong International Fifth and Dongkong International Seventh, which are wholly-owned subsidiaries of Neusoft Holdings.

Dalian Kang Ruidao Management is a limited partnership incorporated in the PRC. As of the Latest Practicable Date, Tianjin Zengdao held 38.62% of the capital contribution by Dalian Kang Ruidao Management. Shenyang Kang Ruidao was the managing partner of both Dalian Kang Ruidao Management and Tianjin Zengdao. Dr. Liu (the Chairman and non-executive Director of the Company) was the representative of managing partner designated by Shenyang Kang Ruidao to Dalian Kang Ruidao Management, and he also held 64.23% partnership interest of Tianjin Zengdao and 51% equity interest in Shenyang Kang Ruidao. By virtue of the SFO, Dr. Liu was deemed to be interested in the Shares of the Company held by Smartwave, Dongkong International Fifth and Dongkong International Seventh, which are wholly-owned subsidiaries of Neusoft Holdings.

(3)22,145,000 Shares of our Company immediately after the Share Subdivision and before the Global Offering were held by KangRich, which is wholly owned by Beijing Kangji. The general partner of Beijing Kangji is Shenyang Ruiqian, which is held as to 50% by Ms. Zong Wenhong, our executive Director and chief executive officer, and 50% by Dr. Wang Nan, our non-executive Director, and the limited partners of Beijing Kangji are the Five LPs of Kangji. Shenyang Ruiqian is interested in 0.02% in Beijing Kangji. The partners of the Five LPs of Kangji are a total of 103 employees of the Company, including Ms. Zong Wenhong, our Executive Director and chief executive officer. None of the 103 employees of the Company is entitled to significant economic interests in the Five LPs of Kangji. Such 22,145,000 Shares held by KangRich were issued pursuant to the 2016 RSU Scheme of the Company adopted in August 2016 for the benefit of its employees. As of the Latest Practicable Date, all the underlying restricted share units under the 2016 RSU Scheme have been exercised by its grantees, namely the 103 employees of the Company, and held by KangRich as the shareholding platform on behalf of these employees. As such, the 2016 RSU Scheme has come to an end and ceased to be effective. Since each of Ms. Zong Wenhong and Dr. Wang Nan is able to control 50% of the voting power in Shenyang Ruiqian, which is the general partner of Beijing Kangji, Ms. Zong Wenhong and Dr. Wang Nan are deemed to be interested in the 22,145,000 Shares held by KangRich.

(ii) Interest in associated corporations

Save as set out above, the Directors are not aware of any of our Directors or chief executives who will, immediately following completion of the Global Offering, has any interests and/or short positions in the Shares, underlying shares and debentures of our Company's associated corporations (within the meaning of Part XV of the SFO), which will have to be notified to our Company and the Stock Exchange pursuant to Divisions 7 and 8 of Part XV of the SFO (including interests and short positions which he is taken or deemed to have under such provisions of the SFO), or which will be required, pursuant to section 352 of the SFO, to be recorded in the register referred to therein, or which will be required to be notified to our Company and the Stock Exchange pursuant to the Model Code for Securities Transactions by Directors of Listed Issuers contained in the Listing Rules.

(b) Interests and short positions disclosable under Divisions 2 and 3 of Part XV of the SFO

For information on the persons who will, immediately following the completion of the Global Offering, having or be deemed or taken to have beneficial interests or short position in our Shares or underlying shares which would fall to be disclosed to our Company under the provisions of 2 and 3 of Part XV of the SFO, or directly or indirectly be interested in 10% or more of the nominal value of any class of share capital carrying rights to vote in all circumstances at general meetings of any other member of our Group, please refer to the section headed "Substantial Shareholders" in this prospectus.

Save as set out above, as of the Latest Practicable Date, our Directors were not aware of any persons who would, immediately following the completion of the Global Offering presuming the Assumptions, be interested, directly or indirectly, in 10% or more of the nominal of any class of share capital carrying rights to vote in all circumstances at general meetings of any member of our Group.

4. Disclaimers

Save as disclosed in this prospectus:

(a) none of the Directors or any experts named in the paragraph headed "- E. Other Information - 4. Consents of Experts" below has any direct or indirect interest in the promotion of, or in any assets which have been, within the two years immediately preceding the date of this prospectus, acquired or disposed of by or leased to any member of the Group, or are proposed to be acquired or disposed of by or leased to any member of the Group;

- (b) none of the Directors or any experts named in the paragraph headed "- E. Other Information - 4. Consents of Experts" below is materially interested in any contract or arrangement subsisting at the date of this prospectus which is significant in relation to the business of our Group taken as a whole;
- (c) none of our Directors or any of experts named in the paragraph headed "- E. Other Information - 4. Consents of Experts" below has any existing or proposed service contracts with any member of our Group (excluding contracts expiring or determinable by the employer within one year without payment of compensation (other than statutory compensation));
- (d) taking no account of any Shares which may be taken up under the Global Offering and allotted and issued pursuant to the exercise of the options granted under the SOS, so far as is known to any Director or chief executive of the Company, no other person (other than a Director or chief executive of the Company) will, immediately following completion of the Global Offering, have interests or short positions in the Shares and underlying Shares which would fall to be disclosed to the Company and the Stock Exchange under the provisions of Divisions 2 and 3 of Part XV of the SFO or (not being a member of the Group), be interested, directly or indirectly, in 10% or more of the nominal value of any class of share capital carrying rights to vote in all circumstances at general meetings of any member of the Group;
- (e) none of the Directors or chief executive of the Company has any interests or short positions in the Shares, underlying shares or debentures of the Company or its associated corporations (within the meaning of Part XV of the SFO) which will have to be notified to the Company and the Stock Exchange pursuant to Divisions 7 and 8 of Part XV of the SFO (including interests and short positions which he is taken or deemed to have under such provisions of the SFO) or which will be required, pursuant to section 352 of the SFO, to be entered into the register referred to therein, or will be required, pursuant to the Model Code for Securities Transactions by Directors of Listed Issuers, to be notified to the Company and the Stock Exchange once the Shares are listed thereon; and
- (f) so far as is known to our Directors, none of our Directors, their respective close associates or our Shareholders who are interested in more than 5% of the share capital of our Group has any interests in the five largest customers or the five largest suppliers of our Group.

D. SHARE OPTION SCHEMES

1. Pre-IPO SOS

(a) Overview

The following is a summary of the principal terms of the Pre-IPO Share Option Scheme, as amended from time to time, as adopted by the Board on March 29, 2019. The terms of the Pre-IPO SOS are not subject to Chapter 17 of the Listing Rules as the Pre-IPO SOS not involve the grant of options by our Company to subscribe for new Shares upon the Listing. All the options under the Pre-IPO SOS ("**Pre-IPO SOS Options**") have been granted in full.

(b) Purpose

For the purpose of achieving strategic goals and fuel the development of our Company, by providing participants with the opportunity to acquire proprietary interests in the Company, the Pre-IPO SOS is expected to encourage the participants to enhance their enthusiasm, sense of responsibility and sense of mission while working, and thereby coordinate interests of our employees with the interests of our Company.

(c) Administration

The Pre-IPO SOS will be administered by the Board and its designated human resource department, and the decision of the Board will be final and binding on all parties. Subject to the Listing Rules, the provisions of this Pre-IPO SOS and any applicable laws or regulations, the Board will have the right to, among others:

- (a) interpret and construe the provisions of the Pre-IPO SOS;
- (b) determine the persons who will be offered Pre-IPO SOS Options under the Pre-IPO SOS, the number of the Shares underlying the Pre-IPO SOS (the "Pre-IPO SOS Shares") and the exercise price in relation to the Pre-IPO SOS Options;
- (c) make such appropriate and equitable adjustments to the terms of the Pre-IPO SOS Options granted under the Pre-IPO SOS as it deems necessary; and
- (d) make such other decisions or determinations as it deems appropriate in the administration of the Pre-IPO SOS.

No member of the Board will be personally liable by reason of any contract or other instrument executed by such member or on his/her behalf in his/her capacity as a member of the Board or for any mistake of judgement made in good faith for the purposes of this Pre-IPO SOS, and our Company will indemnify and hold harmless each employee, officer

or director of our Company to whom any duty or power relating to the administration or interpretation of this Pre-IPO SOS may be allocated or delegated, against any cost or expense (including legal fees) or liability (including any sum paid in settlement of a claim with the approval of the Board) arising out of any act or omission to act in connection with this Pre-IPO SOS unless arising out of such person's own wilful default, fraud or bad faith.

(d) Participants in the Pre-IPO SOS

The eligible participants in the Pre-IPO SOS ("**Pre-IPO SOS Participants**") include, among others, directors, senior management, core members of our Group joined or proposed to join our Group and any other persons as the Board may deem appropriate, subject to the following conditions:

- (a) having been working in our Group for no less than one year;
- (b) having achieved the performance standards as required by the Board; or
- (c) having met the assessment criteria for the grant of Pre-IPO SOS Options as stipulated by the Board.

Subject to approval by our chief executive officer and annual report to our Board, our vice presidents may propose to grant Pre-IPO SOS Options to special participants who fails to satisfy aforesaid requirements (a) or (b), but have made outstanding contribution to our Company or are introduced into our Company as talents. The total Shares granted to these special participants shall not exceed 10% of the total number of Shares that may be issued under this Pre-IPO SOS.

(e) Maximum number of Shares

The total number of Pre-IPO SOS Shares shall be no more than 16,320,000 Shares (or 81,600,000 Shares immediately following the Share Subdivision), representing approximately 9.69% of the total issued share capital of the Company immediately after completion of the Global Offering presuming the Assumptions.

(f) Duration of Pre-IPO SOS

The Pre-IPO SOS commenced on January 1, 2020 as the first grant date determined by the Board and shall continue in effect for a term of ten years, unless being terminated by the Board in advance of its expiry.

(g) Grant of Pre-IPO SOS Options

The Board will, subject to the performance of our Company, review and determine in each year whether Pre-IPO SOS Options shall be granted.

The grant, vesting and exercise of Pre-IPO SOS Options shall comply with the provisions of the Pre-IPO SOS, the relevant resolutions as passed by the Board and the requirements of applicable laws.

All the Pre-IPO SOS Options have been granted prior to the Listing.

(h) Rights attached to Pre-IPO SOS Options and Pre-IPO SOS Shares

A Pre-IPO SOS Participant is not entitled to any right of dividend, voting right or other shareholder's interest or right in respect of any Pre-IPO SOS Options or Pre-IPO SOS Shares before exercise of the Pre-IPO SOS Options and the completion of the registration of the Pre-IPO SOS Participant as a Shareholder of our Company.

(i) Rights are personal to the grantee

A Pre-IPO SOS Option is personal to the grantee and no grantee shall in any way sell, pledge, transfer, mortgage, assign or dispose of any Pre-IPO SOS Option subject to approval of our Board and stipulation in the grant letter. If any Pre-IPO SOS Options are disposed of in breach of the scheme rules of the Pre-IPO SOS, all Pre-IPO SOS Options (whether vested or not) held by the Pre-IPO SOS Participants will be invalidated. Without prejudice to the foregoing provisions, the provisions of Pre-IPO SOS shall be equally binding on the successor or transferee to the Pre-IPO SOS Participants.

(j) Vesting Schedule

Unless otherwise determined by the Board, the Pre-IPO SOS Options granted will be vested in three years upon (A) fulfilment of conditions set in the terms of the Pre-IPO SOS and the relevant grant letter as well as (B) the achievement of performance targets as determined by the Board. The first vesting date will be on the first anniversary of the date of grant of Pre-IPO SOS Options ("**Grant Date**").

(k) Exercise of Pre-IPO SOS Options

Exercise Price

The initial exercise price for Pre-IPO SOS Options shall be US\$2.94 per Share, subject to further adjustment as specified by the Board in the grant letter to the participants and by reference of the market practice and the current value of the Shares.

Exercise Period

Unless otherwise provided in the terms of the Pre-IPO SOS, the validity period of the Pre-IPO SOS Options granted under the Scheme shall be 10 years commencing from the Grant Date. All unexercised Pre-IPO SOS Options shall be terminated and invalidated after the validity period has lapsed.

Exercise of Options

Grantees may exercise the Pre-IPO SOS Options in whole or in part by submitting (i) the Application for the Exercise of Option Incentive (《期權激勵行權 申請書》) to our Company pursuant to the terms of this Pre-IPO SOS and the grant letter and (ii) any other documents as required by the Board. Each application must be accompanied by a remittance for the aggregate amount of the subscription price multiplied by the number of Shares in respect of which the application is submitted for.

(l) Adjustment

If our Company conducts capitalization from capital public reserve, scrip issue, share subdivision, allotment, share split or similar transactions affecting the Shares, leading to an increase or decrease in the number of issued Shares, the Board shall have the sole discretion to adjust the number, price and other aspects of the Pre-IPO SOS Options. The Board shall notify Pre-IPO SOS Participants in due course after such adjustment has been made.

(m) Details of the Pre-IPO SOS Options granted under the Pre-IPO SOS

The options under the Pre-IPO SOS in respect of an aggregate of 15,918,500 Shares (or 79,592,500 Shares immediately following the Share Subdivision), representing approximately 9.45% of the Shares upon completion of the Global Offering presuming the Assumptions, have been granted to the Pre-IPO SOS Participants pursuant to the Pre-IPO SOS, and all these options are still outstanding and unexercised.

As of the Latest Practicable Date, 376 Grantees have been granted options under the Pre-IPO SOS in respect of the Pre-IPO SOS Shares. Among the Pre-IPO SOS Options that have been granted, (i) 5,100,000 Shares underlying the Pre-IPO SOS Options (or 25,500,000 Shares immediately following the Share Subdivision) were granted to our Director, members of senior management and connected person (including Ms. Zong Wenhong, the executive Director and the chief executive officer of our Company, and three other senior management members of our Company) as detailed below; (ii) 3,357,500 Shares underlying the Pre-IPO SOS Options (or 16,787,500 Shares immediately following the Share Subdivision) were granted to 13 grantees that have been granted Pre-IPO SOS Options to subscribe for 150,000 Shares (being 750,000 Shares immediately following the Share Subdivision) or above, all being employees of our Company; and (iii) 7,461,000 Shares underlying the Pre-IPO SOS Options (being 37,305,000 Shares immediately following the Share Subdivision) were granted to 359 Grantees who are not our Directors or members of senior management and have been granted Pre-IPO SOS Options to subscribe for less than 150,000 Shares (being 750,000 Shares immediately following the completion of the Share Subdivision).

Director, senior management and connected person

Below is a list of our Director, members of senior management and connected person who were granted Pre-IPO SOS Options as of the Latest Practicable Date:

Name	Position	Address	<u>Grant date</u>	Vesting period	Exercise price (per Share) (USD)	Number of Shares underlying the Pre-IPO SOS Options immediately after the Share Subdivision and before the Global Offering	Approximate percentage of issued Shares immediately after the Global Offering ⁽¹⁾
Ms. ZONG Wenhong	Executive Director and the chief executive officer	No. 55, Lane 303, Caoyang Road, Putuo District, Shanghai, PRC	January 1, 2020, January 1, 2021 and April 1, 2023	3 years from the Grant Date	2.94	10,500,000	1.25%
Ms. WANG Shuli	Vice president and chief financial officer	18 Shaoxing Street, Heping District, Shenyang, PRC	January 1, 2020, January 1, 2021 and April 1, 2023	3 years from the Grant Date	2.94	8,750,000	1.04%
Mr. SHAO Shuli	Vice president	80 Dashizi Street, Dadong District, Shenyang, PRC	January 1, 2021	3 years from the Grant Date	2.94	2,500,000	0.45%
Mr. YANG Yuanwei	Vice president	159 Guanjing Alley, Yuzhong District, Chongqing, PRC	January 1, 2020 and January 1, 2021	3 years from the Grant Date	2.94	3,750,000	0.30%

Note:

(1) Presuming the Assumptions.

Grantees who have been granted Pre-IPO SOS Options to subscribe for 150,000 Shares (being 750,000 Shares immediately following the completion of the Share Subdivision) or above

Name	Position	Address	<u>Grant date</u>	Vesting period	Exercise price (per Share) (USD)	Number of Shares underlying the Pre-IPO SOS Options immediately after the Share Subdivision and before the Global Offering	Approximate percentage of issued Shares immediately after the Global Offering ⁽¹⁾
Mr. PI Jinlong (皮金龍)	Chief information office of Internet care	Room 1103, No. 24, Jiaheyuan, Wanjia Garden, Shangcheng District, Hangzhou, PRC	January 1, 2021	3 years from Grant Date	2.94	2,500,000	0.30%
Mr. ZHANG Tao (張濤)	Director of Shenyang Xikang Cloud Hospital	1303, No. 4, Lane 1259, Deyuan Road, Shanghai, PRC	January 1, 2020, January 1, 2021, July 1, 2021 and April 1, 2023	3 years from Grant Date	2.94	2,000,000	0.24%
Mr. NIE Xiangguo (聶相國)	General manager of Internet care business department	No. 23, Ganquan Road, Dadong District, Shenyang, PRC	January 1, 2020 and January 1, 2021	3 years from Grant Date	2.94	1,750,000	0.21%
Ms. CHI Xiaoning (遲曉寧)	Deputy general manager of Internet clinic business department and deputy director of Ningbo Cloud Hospital	No. 1-7-2, 64 Xiaoxi Road, Shenhe District, Shenyang, PRC	January 1, 2020, January 1, 2021 and July 1, 2021	3 years from Grant Date	2.94	1,662,500	0.20%

STATUTORY AND GENERAL INFORMATION

Name	Position	Address	Grant date	Vesting period	Exercise price (per Share) (USD)	Number of Shares underlying the Pre-IPO SOS Options immediately after the Share Subdivision and before the Global Offering	Approximate percentage of issued Shares immediately after the Global Offering ⁽¹⁾
Ms. XU Jian (徐健)	Director of president's office and director of operation and management department	Room 504, No. 177, Shiguang Sancun, Yangpu District, Shanghai, PRC	January 1, 2020, January 1, 2021, July 1, 2021 and April 1, 2023	3 years from Grant Date	2.94	1,250,000	0.15%
Ms. ZHOU Huiping (周惠萍)	Director of Ningbo Cloud Hospital	2013, No. 22, Riyuexingchen, Ningbo, PRC	January 1, 2020 and January 1, 2021	3 years from Grant Date	2.94	1,250,000	0.15%
Mr. LIU Wenrong (劉文榮)	Director of Shanghai Zhangjiang healthcare management center	No. 918, Qinfeng Village, Huinan Town, Pudong New Area, Shanghai, PRC	January 1, 2021	3 years from Grant Date	2.94	1,125,000	0.13%
Ms. ZHANG Xiaojing (張曉靜)	Director of finance department	Room 601, Unit 1, No. 26 Chaohu Street, Yuhong District, Shenyang, PRC	January 1, 2020, January 1, 2021, July 1, 2021 and April 1, 2023	3 years from Grant Date	2.94	1,000,000	0.12%

STATUTORY AND GENERAL INFORMATION

Name	Position	Address	<u>Grant date</u>	Vesting period	Exercise price (per Share) (USD)	Number of Shares underlying the Pre-IPO SOS Options immediately after the Share Subdivision and before the Global Offering	Approximate percentage of issued Shares immediately after the Global Offering ⁽¹⁾
Mr. LIU Shuai (劉帥)	Assistant to president, general manager of Internet clinic business department and remote healthcare business department and director of brand and user service department	1-14-2, No. 6-5, Qixia Street, Hunnan District, Shenyang, PRC	January 1, 2020, January 1, 2021, July 1, 2021 and April 1, 2023	3 years from Grant Date	2.94	1,000,000	0.12%
Ms. YANG Hong (楊竑)	Chief care officer	Room 902, No. 9, 168 Hongqiao Road, Xuhui District, Shanghai, PRC	April 1, 2023	3 years from Grant Date	2.94	1,000,000	0.12%
Mr. XIE Haiyang (謝海 洋)	Assistant to president and general manager of Jiangsu operation center	Room 901, Building 28, Rainbow City, Binsheng Road, Binjiang District, Hangzhou, PRC	January 1, 2020, January 1, 2021, July 1, 2021 and April 1, 2023	3 years from Grant Date	2.94	750,000	0.09%
Mr. ZHANG Yan (張岩)	Assistant to president and general manager of Shenyang operation center	Tailai Block 16, No. 33, Fumin South Street, Hunnan New District, Shenyang, PRC	January 1, 2020, January 1, 2021, July 1, 2021 and April 1, 2023	3 years from Grant Date	2.94	750,000	0.09%

STATUTORY AND GENERAL INFORMATION

Name	Position	Address	<u>Grant date</u>	Vesting period	Exercise price (per Share) (USD)	Number of Shares underlying the Pre-IPO SOS Options immediately after the Share Subdivision and before the Global Offering	Approximate percentage of issued Shares immediately after the Global Offering ⁽¹⁾
Mr. WU Wenzheng (吳文正)	General manager of Liaoning operation center	2-17-2, No. 3 Jingxing North Street, Tiexi District, Shenyang, PRC	January 1, 2020, January 1, 2021, July 1, 2021 and April 1, 2023	3 years from Grant Date	2.94	750,000	0.09%
Other grantees Other grantees (being 359 employees and supervisors of the Company)			2023 January 1, 2020 to April 1, 2023	3 years from Grant Date	2.94	37,305,000	4.43%
Total						79,592,500	9.45%

Note:

(1) Presuming the Assumptions

As at the Latest Practicable Date, (i) none of the Pre-IPO SOS Options has been exercised; and (ii) none of the above members of Director, senior management and connected person of our Company and grantees who have been granted Pre-IPO SOS Options to subscribe for 150,000 Shares (being 750,000 Shares immediately following the completion of the Share Subdivision) or above has paid any consideration for the Pre-IPO SOS Options.

Waiver and Exemption

Our Company has applied for and has been granted (i) a waiver from the Stock Exchange from strict compliance with the disclosure requirements under Rule 17.02 (1) (b) of the Listing Rules and paragraph 27 of Appendix 1A to the Listing Rules; and (ii) a certificate of exemption from the SFC under Section 342A of the Companies (Winding Up and Miscellaneous Provisions) Ordinance from strict compliance with the disclosure requirements of paragraph 10 (d) of Part I of the Third Schedule to the Companies (Winding Up and Miscellaneous Provisions) Ordinance. See "Waivers from Strict Compliance with the Listing Rules and Exemptions from the Companies (Winding Up and Miscellaneous Provisions) Ordinance – Waiver and Exemption in Relation to the Pre-IPO SOS" section for further details.

2. Post-IPO SOS

(a) Overview

The following is a summary of the principal terms of the Post-IPO SOS ("**Post-IPO SOS Rules**"), as conditionally adopted by the Board on May 27, 2021. The terms of the Post-IPO SOS are subject to Chapter 17 of the Listing Rules.

As at the Latest Practicable Date, no Post-IPO SOS Option had been granted or agreed to be granted under the Post-IPO SOS. Application has been made to the Listing Committee of the Stock Exchange for listing of and permission to deal in the Shares which may be issued pursuant to the exercise of any Post-IPO SOS Options which may be granted under the Post-IPO SOS.

(b) Purpose

The purpose of the Post-IPO SOS is to provide incentives and rewards to participants for their contributions to, and continuing efforts to, promote the interest of, the Company.

(c) Eligibility

Those eligible to participate in the Post-IPO SOS (the "**Post-IPO Eligible Participant**") include, among others, (i) any employee (whether full time or part time), executives or officers, and directors of any member of the Group, any entity in which any member of our Group holds an equity interest, and shall, for the purpose of the Post-IPO SOS Rules, exclude any members of the Group (the "**Invested Entity**") or any business partner; and (ii) any consultant, advisor or agent of any member of the Group, any Invested Entity or any business partner who, in the sole opinion of the Board, have contributed or will contribute to the growth and development of the Group or any Invested Entity.

(d) Subscription price

The subscription price for the Post-IPO SOS Options ("**Subscription Price**") shall be a price determined by the Board or the Chairman (as the case may be) and notified to any grantee of Post-IPO SOS Option (the "**Grantee**") and will be the highest of:

- (a) the closing price of the Shares as stated in the daily quotations sheet issued by the Stock Exchange on the Post-IPO Grant Date, which must be a business day;
- (b) an amount equivalent to the average closing price of a Share as stated in the Stock Exchange's daily quotation sheets for the five (5) Business Days immediately preceding the Post-IPO Grant Date; and
- (c) the nominal value of a Share on the Post-IPO Grant Date.

(e) Offer of the Grant of an Option

The Board or the Chairman (in accordance with their respective discretion so authorized under the Post-IPO SOS) shall be entitled at any time during the operation of the Post-IPO SOS, at its/his sole and absolute discretion, to make an offer of Post-IPO SOS Options to a Post-IPO Eligible Participant by letter in such form as the Board or the Chairman (as the case may be) may from time to time determine (the "**Grant Letter**").

(f) Acceptance of Offer

An offer of Post-IPO SOS Options shall be open for acceptance in writing given by either prepaid post, facsimile transmission, personal delivery or by electronic communication received by the Board or the Chairman (as the case may be), or any person designated by the Board or the Chairman, for such period as the Board or the Chairman (as the case may be) may determine and notify to the Grantee concerned, provided that no such offer shall be open for acceptance after the expiry of the duration of the Post-IPO SOS or after the Post-IPO SOS has been terminated in accordance with the Post-IPO SOS Rules. An offer of Post-IPO SOS Options not accepted within this period shall lapse. An offer may not be accepted unless the Grantee remains a Post-IPO Eligible Participant on acceptance.

An amount of HK\$1.00 is payable by the Grantee to the Company upon acceptance of the offer of Post-IPO SOS Options, and such remittance shall not be refundable and shall not be deemed to be a part payment of the Subscription Price.

(g) Exercise of Post-IPO SOS Options

The Grant Letter issued by the Company to the relevant Post-IPO Eligible Participant shall specify details of the Post-IPO SOS Options, including the number of Shares under the Post-IPO SOS Options, the Subscription Price, the exercise period and the vesting schedule, etc.

Subject to restrictions which may be imposed by the Board or the Chairman (as the case may be), any Post-IPO SOS Options may be exercised at any time during the exercise period by the Grantee (or in the case of his death, his legal personal representatives) giving notice in writing (in such form as the Company may from time to time specify) to the Company stating that the Post-IPO SOS Options are thereby exercised and the number of Shares in respect of which it is exercised. Each such notice must be accompanied by a remittance for the full amount of the Subscription Price for the Shares in respect of which the notice is given.

(h) Maximum number of Shares

The overall limit on the number of Shares that may be issued upon exercise of all options granted under the Post-IPO SOS (the "**Post-IPO SOS Options**") shall be no more than approximately 10% of the Shares in issue on the date of the Shares commencing trading on the Stock Exchange (being 84,187,680 Shares) ("**Post-IPO Mandate Limit**"). Post-IPO SOS Options lapsed or cancelled in accordance with the Post-IPO SOS Rules (or any other share option schemes of our Company) will not be counted for the purposes of calculating the Post-IPO Mandate Limit.

The maximum number of Shares which may be issued upon exercise of all outstanding Post-IPO SOS Option granted and yet to be exercised under the Post-IPO SOS and any other options granted and yet to be exercised under any other option scheme shall not exceed 30% of the issued share capital of our Company from time to time.

We may refresh the Post-IPO Mandate Limit at any time subject to prior approval of our Shareholders in general meeting and/or such other requirements prescribed under the Listing Rules from time to time. However, the Post-IPO Mandate Limit as refreshed shall not exceed 10% of the Shares in issue as at the date of the aforesaid approval to refresh the Post-IPO Mandate Limit by our Shareholders in general meeting. Post-IPO SOS Options previously granted under the Post-IPO SOS or any other share option schemes of our Company (and to which the provisions of Chapter 17 of the Listing Rules are applicable) (including those outstanding, cancelled or lapsed in accordance with its terms or exercised) will not be counted for the purpose of calculating the Post-IPO Mandate Limit as refreshed.

We may also seek separate approval of our Shareholders in general meeting for granting options beyond the Post-IPO Mandate Limit to participants specifically identified by our Company before the aforesaid Shareholders' meeting where such approval is sought.

(i) Maximum entitlement of Post-IPO SOS Participants

No Post-IPO SOS Option may be granted to any Post-IPO SOS Participant which, if exercised in full, would result in the total number of Shares issued and to be issued upon exercise of the Post-IPO SOS Option already granted or to be granted to such Eligible Participant under the Post-IPO SOS (including exercised, cancelled and outstanding Options) in the 12-month period up to and including the date of such new grant exceeding 1% in aggregate of the issued share capital of the Company as at the date of such new grant ("**Post-IPO Grant Date**"). Any grant of further Post-IPO SOS Option above this limit shall be subject to the requirements provided under the Listing Rules.

(j) Performance target

The Post-IPO SOS Rules does not set out any performance targets that must be achieved before the Post-IPO SOS Options may be exercised. However, the Board may, at their sole discretion, specify, as part of the terms and conditions of any option, such performance conditions that must be satisfied before the Post-IPO SOS Options can be exercised.

(k) Transferability

Any Post-IPO SOS Options shall be personal to the Grantee and shall not be assignable or transferable and no grantee shall in any way sell, transfer, charge, mortgage, encumber or create any interest whether legal or beneficial in favour of any third party over or in relation to any Post-IPO SOS Options. Any breach of the foregoing by the Grantee shall entitle the Company to cancel any Post-IPO SOS Options or part thereof granted to such Grantee (to the extent not already exercised) without incurring any liability on the part of the Company.

(l) Options granted to connected persons

Any grant of Post-IPO SOS Options to a connected person (as defined in the Listing Rules) of the Company, or any of his associates, shall also comply and be approved in accordance with the applicable requirements of the Listing Rules, including but not limited to:

(i) if Post-IPO SOS Options are granted to a director, chief executive or substantial shareholder of the Company or any of their respective associates, such grant shall be subject to the approval by the independent non-executive Directors of our Company (and in the event that the Board offers to grant Post-IPO SOS Options to an independent non-executive Director of the Company, the vote of such independent non-executive Director shall not be counted for the purposes of approving such grant);

- (ii) if Post-IPO SOS Options are granted to a substantial shareholder or an independent non-executive director of the Company (or any of their respective associates) and that grant would result in the Shares issued and to be issued upon exercise of all options already granted and to be granted (including options exercised, cancelled and outstanding) to such person under the Post-IPO SOS and any other schemes in the 12-month period up to and including the date of grant:
 - (a) representing in aggregate over 0.1 per cent, or such other percentage as may from time to time be provided under the Listing Rules, of the Shares in issue on the date of grant; and
 - (b) having an aggregate value, based on the official closing price of the Shares as stated in the daily quotation sheets of the Stock Exchange on the date of grant, in excess of HK\$5 million or such other sum as may from time to time be provided under the Listing Rules,

such grant shall be subject to, in addition to the approval of the independent non-executive Directors of the Company, the issue of a circular by the Company to our Shareholders and the approval of the Shareholders in general meeting of the Company by way of a poll convened and held in accordance with the Articles at which all connected persons (as defined in the Listing Rules) of the Company shall abstain from voting in favour of the resolution concerning the grant of such Post-IPO SOS Options at the general meeting, and/or such other requirements prescribed under the Listing Rules from time to time. Unless provided otherwise in the Listing Rules, the date of the Board meeting at which the Board proposes to grant the proposed Post-IPO SOS Options to that Post-IPO Eligible Participant shall be taken as the date of grant for the purpose of calculating the Subscription Price.

(m) Restriction of grant of options

For as long as the Shares are listed on the Stock Exchange, a Post-IPO SOS Option must not be granted after inside information has come to the knowledge of the Company until such inside information has been announced in accordance with the requirements of the Listing Rules. In particular, a Post-IPO SOS Option must not be granted during the period commencing one month immediately preceding the earlier of:

- (i) the date of the meeting of the Board (as such date is first notified to the Stock Exchange in accordance with the Listing Rules) for the approval of the Company's results for any year, half-year, quarterly or any other interim period (whether or not required under the Listing Rules); and
- (ii) the deadline for the Company to publish an announcement of its results for any year or half-year under the Listing Rules, or quarterly or any other interim period (whether or not required under the Listing Rules), and ending on the date of the results announcement.

For as long as the Shares are listed on the Stock Exchange, where any Post-IPO SOS Option is proposed to be granted to a Director, it shall not be granted on any day on which the financial results of the Company are published and during the period of:

- (i) 60 days immediately preceding the publication date of the annual results or, if shorter, the period from the end of the relevant financial year up to the publication date of the results; and
- (ii) 30 days immediately preceding the publication date of the quarterly results (if any) and half-year results or, if shorter, the period from the end of the relevant quarterly or half-year period up to the publication date of the results.

(n) Vesting Schedule and Exercise Period

The Board or the Chairman (as the case may be) may specify the exercise period and the vesting schedule of the Post-IPO SOS Options in the Grant Letter. Unless the Post-IPO SOS Options have been withdrawn and cancelled or been forfeited in whole or in part, the Grantee may exercise his rights under the Post-IPO SOS according to the vesting schedule set out in the relevant Grant Letter. The Post-IPO SOS Option must be exercised no more than ten years from the Grant Date. There is no minimum period for which a Post-IPO SOS Option must be held before it can be exercised.

(o) Cancellation of options

Unless otherwise provided for in the Post-IPO SOS Rules, any cancellation of Post-IPO SOS Options granted in accordance with the Post-IPO SOS but not exercised must be approved by the Grantee concerned in writing. In the event that the Board or the Chairman (as the case may be) elects to cancel any Post-IPO SOS Options and issue new ones to the same Grantee, the issue of such new Post-IPO SOS Options may only be made with the available unissued Post-IPO SOS Options (excluding the cancelled Post-IPO SOS Options) within the limit set out in (d) above.

(p) Lapse of options

Any Post-IPO SOS Options shall lapse forthwith and not exercisable (to the extent not already exercised), with immediate effect or after such period the Board or the Chairman (as the case may be) may determine, on the earliest of:

- (a) the expiry of the exercise period of the Post-IPO SOS Options as specified under the Post-IPO SOS Rules;
- (b) the date on which the Grantee ceases to be a Post-IPO Eligible Participant in accordance with the Post-IPO SOS;
- (c) the date of the commencement of the voluntary winding-up of the Company;

- (d) the date on which the Board or the Chairman (as the case may be) exercises the Company's right to cancel or forfeit the Post-IPO SOS Options if the Grantee commits any breach of specific provisions as set out in the Post-IPO SOS Rules; and
- (e) the date on which the Post-IPO SOS Options are cancelled in accordance with the Post-IPO SOS Rules.

(q) Voting and dividend rights

No dividends (including distributions made upon the liquidation of our Company) shall be payable and no voting rights shall be exercisable in relation to any Post-IPO SOS Option that has not been exercised.

(r) Effects of alterations in the capital structure of our Company

If there is any alteration in the capital structure of the Company while any Post-IPO SOS Options remains exercisable, whether by way of capitalisation of profits or reserves, rights issue, consolidation, subdivision or reduction of the share capital of the Company (other than an issue of Shares as consideration in respect of a transaction to which the Company is a party), such corresponding alterations (if any) shall be made to:

- the number of Shares (without fractional entitlements) subject to the Post-IPO SOS Options so far as unexercised;
- (ii) the Subscription Price; and/or
- (iii) the maximum number of Shares for which further Post-IPO SOS Options may be granted.

Except alterations made on a capitalisation issue, any alteration to the number of Shares which is the subject of the Post-IPO SOS Options and/or the Subscription Price shall be conditional on the auditors or the independent financial advisor appointed by the Company confirming by the issue of certificate to the Board that the alteration is in their opinion fair and reasonable, is made on the basis that the proportion of the issued share capital of the Company to which a Grantee is entitled after such alteration shall remain the same as that to which he was entitled before such alteration. No such alteration shall be made to the effect which would be to enable any Share to be issued at less than its nominal value (where applicable) or which would result in the aggregate amount payable on the exercise of any Post-IPO SOS Options in full being increased. The capacity of such auditors or an independent financial advisor appointed by the Company is that of experts and not of arbitrators and their certification shall be final and binding on the Company and the Grantees in the absence of manifest error. The costs of the Auditors or an independent financial advisor appointed by the Company in so certifying shall be borne by the Company.

(s) Retirement, death or permanent physical or mental disability of a selected participant and other events

Subject to the terms under the Post-IPO SOS Rules, any Post-IPO SOS Options may be exercised by a Grantee at any time or times during the exercise period provided that:

- (i) subject to the terms under the Post-IPO SOS Rules, if a Grantee ceases to be a Post-IPO Eligible Participant for any reason other than on his or her death or the termination of his or her employment on one or more of the grounds as specified in the Post-IPO SOS Rules, the Grantee may only exercise the Post-IPO SOS Option within a period of three months thereafter;
- (ii) if a Grantee dies before exercising the Post-IPO SOS Option in full and none of the events which would be a ground for termination of his or her employment specified in the Post-IPO SOS Rules arises, the personal representative(s) of the Grantee may only exercise the Post-IPO SOS Option within a period of 12 months thereafter;
- (iii) if a Grantee shall be employed by a subsidiary and the shares in such subsidiary (or in any other subsidiary which is a holding company of such subsidiary) shall be listed on, or become publicly traded on any recognised stock exchange, the Company may, if the Board considers it appropriate, give notices to the Grantee requiring the Grantee to exercise the Post-IPO SOS Option (to the extent not already exercised) to its full extent, or to the extent specified in such notice and on such other terms as the Board shall decide; and
- (iv) for any other situation not mentioned above, the handling of the Post-IPO SOS Options shall be separately submitted to and approved by the Board or the Chairman (as the case may be) on a case-by-case basis.

(t) Rights on takeover and schemes of compromise or arrangement

In the event a general offer for Shares (whether by way of voluntary offer, takeover, scheme of arrangement or otherwise) is made to all holders of Shares (or all such holders other than the offeror, any person controlled by the offeror and any person acting in association or concert with the offeror), the Board may, prior to or immediately upon the offer becoming or being declared unconditional, determine at its absolute discretion whether any Post-IPO SOS Options shall vest and the period within which such Post-IPO SOS Options shall vest, it shall notify the Grantees that such Post-IPO SOS Option shall vest and the period within which such Post-IPO SOS Options shall vest, it shall notify the Grantees that such Post-IPO SOS Option shall vest and be exercisable. In the absence of such determination by the Board, the Post-IPO SOS Options shall continue to vest in accordance with their respective vesting timetable.

If a Post-IPO SOS Option is not exercised within the time specified, or has not yet vested on or before the date of first making the offer, the Post-IPO SOS Option shall lapse.

If a compromise or arrangement between the Company and its members or creditors is proposed, the Company shall give notice to the Grantee on the same date as it dispatches the notice to each member or creditor of the Company summoning the meeting to consider such a compromise or arrangement, and thereupon the Grantee (or his or her personal representative(s)) may until the expiry of the period commencing with such date and ending with the earlier of the date two (2) months thereafter and the date on which such compromise or arrangement is sanctioned by the court, provided that the relevant options are not subject to a term or condition precedent to them being exercisable which has not been fulfilled, exercise any of his or her Post-IPO SOS Options whether in full or in part, but the exercise of a Post-IPO SOS Option as aforesaid shall be conditional upon such compromise or arrangement being sanctioned by the court and becoming effective. Upon such compromise or arrangement becoming effective, all Post-IPO SOS Options shall lapse except insofar as previously exercised under the Plan. The Company may require the Grantee (or his or her personal representative(s)) to transfer or otherwise deal with the Shares issued as a result of the exercise of Post-IPO SOS Options in these circumstances so as to place the Grantee in the same position as nearly as would have been the case had such Shares been subject to such compromise or arrangement.

If a Post-IPO SOS Option is not exercised within the time specified, the Post-IPO SOS Option shall lapse.

(u) Rights on a voluntary winding-up

If a notice is given to each Grantee of a general meeting at which a resolution will be proposed for the voluntary winding-up of the Company, each Grantee shall be entitled to exercise all or any of his Post-IPO SOS Options at any time not later than two (2) business days prior to the proposed general meeting of the Company. The Company shall, as soon as possible, and, in any event, no later than the business day immediately prior to the date of the proposed general meeting referred to above, allot and issue the relevant Shares to the Grantee, credited as fully paid. The right to exercise the Post-IPO SOS Options shall, to the extent that they have not been exercised, terminate immediately on the date of the commencement of the voluntary winding-up of the Company.

If a Post-IPO SOS Option is not exercised within the time specified, the Post-IPO SOS Option shall lapse.

(v) Ranking of Shares

The Shares to be allotted and issued upon the exercise of a Post-IPO SOS Option shall be subject to all the provisions of the Memorandum and Articles for the time being in force and will rank *pari passu* in all respects with the Shares in issue on the date of allotment and issuance. Such Shares will not rank for any rights attaching to Shares by reference to a record date preceding the date of allotment and issuance.

(w) Duration

The Post-IPO SOS shall take effect upon all of the following having been satisfied:

- (i) the passing of the necessary resolution to adopt the Post-IPO SOS by the Board;
- (ii) the Listing Committee of the Stock Exchange granting approval of the listing of, and permission to deal in, any Shares to be issued pursuant to the exercise of Post-IPO SOS Options on the Stock Exchange; and
- (iii) the commencement of dealings in the Shares on the Stock Exchange.

The Post-IPO SOS shall be valid and effective for the period of ten years commencing on the date when the Post-IPO SOS takes effect (after which, no further Post-IPO SOS Options shall be offered or granted), but in all other respects the provisions of the Post-IPO SOS Rules shall remain in full force and effective to the extent necessary to give effect to the exercise of any Post-IPO Options granted prior thereto or otherwise as may be required in accordance with the provisions of the Post-IPO SOS Rules.

E. OTHER INFORMATION

1. Estate Duty

Our Directors have been advised that no material liability for estate duty is likely to fall on our Company or any of our subsidiaries.

2. Litigation

So far as our Directors are aware, no litigation or claim of material importance is pending or threatened against any member of our Group.

3. Sole Sponsor

The Sole Sponsor has made an application on our behalf to the Listing Committee for the listing of, and permission to deal in, the Shares in issue, the Shares to be issued pursuant to the Global Offering (including any Shares which may fall to be issued pursuant to the exercise of the Over-allotment Option and any Shares to be allotted and issued upon the exercise of the options which has been granted or to be granted under the Share Option Schemes).

4. Consents of Experts

The following experts have each given and have not withdrawn their respective written consents to the issue of this prospectus with copies of their reports, letters, opinions or summaries of opinions (as the case may be) and the references to their names included herein in the form and context in which they are respectively included.

Name	Qualification
China International Capital Corporation Hong Kong Securities Limited	A licensed corporation to conduct Type 1 (dealing in securities), Type 2 (dealing in futures contracts), Type 4 (advising on securities), Type 5 (advising on futures contracts) and Type 6 (advising on corporate finance) regulated activities under the SFO
PricewaterhouseCoopers	Certified Public Accountants under Professional Accountant Ordinance (Cap. 50) and Registered Public Interest Entity Auditor under Accounting and Financial Reporting Council Ordinance (Cap. 588)
Tian Yuan Law Firm	PRC legal advisor
Maples and Calder (Hong Kong) LLP	Cayman Islands attorneys-at-law
Frost & Sullivan (Beijing) Inc., Shanghai Branch Co.	Industry consultant

As of the Latest Practicable Date, save as disclosed in the paragraph headed "- E. Other Information - 3. Sole Sponsor" in this section, none of the experts named above has any shareholding interest in our Company or any of our subsidiaries or the right (whether legally enforceable or not) to subscribe for or to nominate persons to subscribe for securities in any member of our Group.

5. Binding Effect

This prospectus shall have the effect, if an application is made in pursuance hereof, of rendering all persons concerned bound by all the provisions (other than the penal provisions) of sections 44A and 44B of the Companies Ordinance so far as applicable.

6. Bilingual Prospectus

The English language and Chinese language versions of this prospectus are being published separately in reliance upon the exemption provided by section 4 of the Companies (Exemption of Companies and Prospectuses from Compliance with Provisions) Notice (Chapter 32L of the Laws of Hong Kong).

7. Preliminary Expenses

As of the Latest Practicable Date, our Company has not incurred material preliminary expenses.

8. Miscellaneous

- (a) Save as disclosed in this prospectus, within the two years immediately preceding the date of this prospectus:
 - no share or loan capital or debenture of our Company or any of our subsidiaries has been issued or agreed to be issued or is proposed to be issued for cash or as fully or partly paid other than in cash or otherwise;
 - (ii) no share or loan capital of our Company or any of our subsidiaries is under option or is agreed conditionally or unconditionally to be put under option; and
 - (iii) no commissions, discounts, brokerages or other special terms have been granted or agreed to be granted in connection with the issue or sale of any share or loan capital of our Company or any of our subsidiaries.
- (b) Save as disclosed in this prospectus:
 - there are no founder, management or deferred shares nor any debentures in our Company or any of our subsidiaries;
 - (ii) no share or loan capital or debenture of our Company or any of our subsidiaries is under option or is agreed conditionally or unconditionally to be put under option; and

- (iii) no commissions, discounts, brokerages or other special terms have been granted in connection with the issue or sale of any share or loan capital of our Company or any of its subsidiaries by our Company for subscribing or agreeing to subscribe, or procuring or agreeing to procure subscriptions, for any shares in or debentures of our Company or any of our subsidiaries.
- (c) Save as disclosed in the paragraph headed "- B. Further Information about our Business - 1. Summary of Material Contracts" in this section, none of our Directors or proposed Directors or experts (as named in this prospectus), have any interest, direct or indirect, in any assets which have been, within the two years immediately preceding the date of this prospectus, acquired or disposed of by or leased to, any member of our Group, or are proposed to be acquired or disposed of by or leased to any member of our Group.
- (d) We do not have any promoters. No cash, securities or other benefit has been paid, allotted or given nor are any proposed to be paid, allotted or given to any promoters in connection with the Global Offering and the related transactions described in this prospectus within the two years immediately preceding the date of this prospectus.
- (e) No equity or debt securities of any company within our Group is presently listed on any stock exchange or traded on any trading system nor is any listing or permission to deal being or proposed to be sought.
- (f) Our Company has no outstanding convertible debt securities or debentures.
- (g) There is no arrangement under which future dividends are waived or agreed to be waived.
- (h) There has not been any interruption in the business of our Group which may have or has had a significant effect on the financial position in the last 12 months preceding the date of this prospectus.

APPENDIX V DOCUMENTS DELIVERED TO THE REGISTRAR OF COMPANIES AND AVAILABLE ON DISPLAY

FURTHER INFORMATION ABOUT OUR GROUP

The documents attached to the copy of this prospectus delivered to the Registrar of Companies in Hong Kong for registration were, among other documents:

- (a) a copy of the **GREEN** Application Form;
- (b) the written consents referred to under the paragraph headed "Statutory and General Information E. Other Information 4. Consents of Experts" in Appendix IV to this prospectus; and
- (c) copies of the material contracts referred to in the paragraph headed "Statutory and General Information – B. Further Information about Our Business – 1. Summary of Material Contracts" in Appendix IV to this prospectus.

DOCUMENTS AVAILABLE ON DISPLAY

Copies of the following documents will be available on display on the website of the Stock Exchange at <u>www.hkexnews.hk</u> and our website at <u>www.xikang.com</u> during a period of 14 days from the date of this prospectus:

- (a) the Memorandum of Associations and the Articles of Association;
- (b) the Accountant's Report of our Group from PricewaterhouseCoopers, the text of which is set out in Appendix I to this prospectus;
- (c) the report on the unaudited pro forma financial information of our Group from PricewaterhouseCoopers, the text of which is set out in Appendix II to this prospectus;
- (d) the audited consolidated financial statements of our Group for the three financial years ended December 31, 2020, 2021 and 2022 and the three months ended March 31, 2023;
- (e) the PRC legal opinion issued by Tian Yuan Law Firm, our legal advisor as to PRC law, in respect of certain general corporate matters and property interests of our Group;
- (f) the letter of advice prepared by Maples and Calder (Hong Kong) LLP, our legal advisors as to Cayman Islands law, summarizing certain aspects of the Cayman Companies Act referred to in Appendix III to this prospectus;
- (g) the Cayman Companies Act;

APPENDIX V DOCUMENTS DELIVERED TO THE REGISTRAR OF COMPANIES AND AVAILABLE ON DISPLAY

- (h) the report issued by Frost & Sullivan (Beijing) Inc., Shanghai Branch Co., the summary of which is set forth in the section headed "Industry Overview" in this prospectus;
- (i) the written consents referred to under the paragraph headed "Statutory and General Information – E. Other Information – 4. Consent of Experts" in Appendix IV to this prospectus;
- (j) the material contracts referred to in "Statutory and General Information B. Further Information about Our Business – 1. Summary of Material Contracts" in Appendix IV to this prospectus;
- (k) the service contracts with our Directors referred to in "Statutory and General Information – C. Further Information about Our Directors – 1. Directors' service contracts" in Appendix IV to this prospectus; and
- (1) the terms of the Share Options Schemes.

DOCUMENTS AVAILABLE FOR INSPECTION

The full list of all the Grantees of the Pre-IPO SOS containing all details as required under Rule 17.02(1)(b) and paragraph 27 of Appendix 1A to the Listing Rules and paragraph 10 of Part I of the Third Schedule to the Companies (Winding Up and Miscellaneous Provisions) Ordinance will be available for inspection at the Company's principal place of business in Hong Kong at 40/F, Dah Sing Financial Centre, 248 Queen's Road East, Wan Chai, Hong Kong during normal business hours from 9:00 a.m. up to and including the date which is 14 days from the date of this prospectus.

