





MODERN DENTAL GROUP LIMITED 現代牙科集團有限公司

2023 INTERIM REPORT

(a company incorporated in the Cayman Islands with limited liability)

Stock code: 3600





CONTENTS

| Management Discussion and Analysis | 2 |
|--|----|
| Other Information | 22 |
| Interim Condensed Consolidated Statement of Profit or Loss | 30 |
| Interim Condensed Consolidated Statement of Comprehensive Income | 31 |
| Interim Condensed Consolidated Statement of Financial Position | 32 |
| Interim Condensed Consolidated Statement of Changes in Equity | 34 |
| Interim Condensed Consolidated Statement of Cash Flows | 36 |
| Notes to the Interim Condensed Consolidated Financial Statements | 38 |
| Corporate Information | 67 |

BUSINESS REVIEW

Modern Dental Group Limited (the "Company", stock code: 3600) and its subsidiaries (which are collectively referred to as the "Group" or "Modern Dental") is a leading global dental prosthetic device provider with a focus on providing custom-made prostheses to customers in the growing prosthetics industry. Our product portfolio is broadly categorised into three product lines: (i) fixed prosthetic devices such as crowns and bridges; (ii) removable prosthetic devices such as removable dentures; and (iii) others such as orthodontic devices (including clear aligner), sports guards and anti-snoring devices, raw materials, dental equipment and the services of educational events and seminars rendered. Including in "others" segment, the sales of TrioClear (our own clear aligner) is approximately HK\$15,357,000 (six month ended 30 June 2022: HK\$12,195,000), represented an increase of 25.9%.



During the first half of 2023, we continued to experience a steady and continued increase in demand for our products from our existing, returning and new customers, primarily driven by the global digitalization trend which continues to accelerate the consolidation of the dental prosthetics industry. The digitalization trend has allowed the Group to further increase its market share in the industry and our continued digital transformation is expected to improve our customers' and patients' experiences, further allowing the Group to differentiate itself from its competitors and outperform the industry peers. During this period, the Group observed that there were previous customers, that had experienced supply-chain disruptions and quality issues with our competitors, return to us which further added to the demand for our products. The consolidation trend of the dental prosthetics industry is clearly continuing, and with the addition of our Vietnam production facility – the Group has the optionality to further improve its market positioning and protect its margins.

The Group's results represent a solid execution across each of the Group's markets operationally and financially, illustrating the Group's ability to deliver strong financial results in a relatively stable operating environment characterized by consistent order volume growth, competitiveness in the industry, and close relationship with its clients and customers. The Group's underlying fundamentals continue to be solid and we are well-positioned to capture further opportunities going forward.

RESULT HIGHLIGHTS

- The Revenue for the six months ended 30 June 2023 was approximately HK\$1,601,552,000 (six months ended 30 June 2022: HK\$1,428,492,000), representing an increase of approximately HK\$173,060,000 or 12.1% as compared with that of the six months ended 30 June 2022.
- The Gross Profit Margin for the six months ended 30 June 2023 was approximately 54.2% (six months ended 30 June 2022: 48.7%). Gross profit for the six months ended 30 June 2023 was approximately HK\$867,319,000 (six months ended 30 June 2022: HK\$695,334,000), representing an increase of approximately HK\$171,985,000 or 24.7% as compared with that of the six months ended 30 June 2022.
- The Group's EBITDA for the six months ended 30 June 2023 was approximately HK\$369,754,000 (six months ended 30 June 2022: HK\$215,929,000), representing an increase of approximately HK\$153,825,000 or 71.2% as compared with that of six months ended 30 June 2022.
- The Group's Net Profit for the six months ended 30 June 2023 were approximately HK\$210,276,000 (six months ended 30 June 2022: HK\$100,443,000) representing an increase of approximately HK\$109,833,000 or 109.3% as compared with that of six months ended 30 June 2022.
- Basic earnings per share for the six months ended 30 June 2023 amounted to HK22.13 cents (six months ended 30 June 2022: HK10.44 cents).
- The Board declared an interim dividend of HK6.0 cents (six months ended 30 June 2022: HK3.7 cents) per ordinary share for the six months ended 30 June 2023. The interim dividend will be payable on Tuesday, 10 October 2023 to shareholders of the Company (the "Shareholders") whose names appear on the Register of Members of the Company on Monday, 18 September 2023.

The following table sets forth summary of key financial results for the six months ended 30 June 2023, 31 December 2022 and 30 June 2022:

| | | Six months ended | | Chango | es |
|-------------------------|-------------|------------------|-------------|-------------|---------|
| | | | | 30 June | 30 June |
| | 30 June | 31 December | 30 June | 2023 vs | 2023 vs |
| | 2023 | 2022 | 2022 | 31 December | 30 June |
| | (unaudited) | (unaudited) | (unaudited) | 2022 | 2022 |
| | HK\$'000 | HK\$'000 | HK\$'000 | % | % |
| Revenue | 1,601,552 | 1,401,596 | 1,428,492 | 14.3 | 12.1 |
| Gross Profit | 867,319 | 687,972 | 695,334 | 26.1 | 24.7 |
| Gross Profit Margin (%) | 54.2% | 49.1% | 48.7% | 10.4 | 11.3 |
| EBITDA | 369,754 | 247,422 | 215,929 | 49.4 | 71.2 |
| EBITDA Margin (%) | 23.1% | 17.7% | 15.1% | 30.5 | 53.0 |
| Net Profit | 210,276 | 120,106 | 100,443 | 75.1 | 109.3 |
| Net Profit Margin (%) | 13.1% | 8.6% | 7.0% | 52.3 | 87.1 |

The following table sets forth a breakdown of the revenue generated from the aforesaid markets for the six months ended 30 June 2023 and 2022:

| | | Six mo | nths ended 30 | June | | | |
|---------------|----------|------------|---------------|------------|------------|-----------|-------------|
| | | 2023 2022 | | | | | |
| | | | | | | | Original |
| | Original | Conversion | | Conversion | | Change in | currency |
| | currency | rate# | Revenue | rate# | Revenue | currency | growth rate |
| | | | (HK\$'000) | | (HK\$'000) | (%) | (%) |
| <u>Market</u> | | | | | | | |
| Europe | EUR | 8.47 | 710,045 | 8.56 | 616,430 | -1.1 | 16.4 |
| North America | US\$ | 7.75 | 393,656 | 7.75 | 362,448 | _ | 8.6 |
| Greater China | RMB | 1.13 | 351,203 | 1.20 | 319,239 | -5.8 | 16.8 |
| Australia | AUD | 5.30 | 124,257 | 5.63 | 112,867 | -5.9 | 16.9 |
| Others | | | 22,391 | | 17,508 | | |
| | | | | | | | |
| Total | | | 1,601,552 | | 1,428,492 | | |

[#] The conversion rate shall not be taken as a representation that respective original currency could actually be converted into HK\$ at that rate, or at all.

Further highlights:

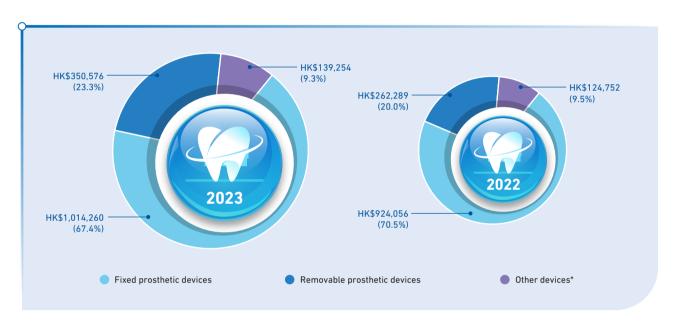
• For the six months ended 30 June 2023, the Group's digital solution cases (overseas and domestic) that are produced from its Mainland China production facilities (which, for the avoidance of doubt, does not include digital solution cases produced in the Group's non-Mainland China production facilities or overseas/satellite dental laboratories) increased to approximately 373,985 cases reflecting an increase of 50.9% as compared with the same period in 2022 (approximately 247,887 cases) as a result of our clients' continued adoption of intra-oral scanners.

PRODUCT CATEGORY

The figures below set forth the breakdown of revenue (in thousand Hong Kong dollars and percentage) and sales volume (in number of cases and percentage) by product category for the six months ended 30 June 2023 and 2022 respectively:


BREAKDOWN OF REVENUE

(HK\$'000 and %)



BREAKDOWN OF SALES VOLUME

(no. of cases and %)



^{*} Raw materials revenue, dental equipment revenue, clear aligner revenue and services revenue are subtracted from the Group's revenue.

FIXED PROSTHETIC DEVICES

Our fixed prosthetic devices, including crowns and bridges, are used for restorative dental procedures. Crowns are fixed replacements for a single tooth while bridge treatments permanently replace several adjacent teeth.

During the period under review, the fixed prosthetic devices business segment recorded a revenue of approximately HK\$1,014,260,000, representing an increase of approximately HK\$90,204,000 as compared with the six months ended 30 June 2022. This business segment accounted for approximately 67.4% of the Group's total revenue as compared with approximately 70.5% in the six months ended 30 June 2022. The decrease from 70.5% in the six months ended 30 June 2022 to 67.4% in the six months ended 30 June 2023 was partly due to the change in product mix in the Mainland China market.

REMOVABLE PROSTHETIC DEVICES

Our removable prosthetic devices primarily comprise dentures. As prostheses are used to replace natural teeth, they must provide functional biting and chewing surfaces and must also appear and feel natural.

During the period under review, the removable prosthetic devices business segment recorded a revenue of approximately HK\$350,576,000, representing an increase of approximately HK\$88,287,000 as compared with the six months ended 30 June 2022. This business segment accounted for approximately 23.3% of the Group's total revenue as compared with approximately 20.0% in the six months ended 30 June 2022. The increase from 20.0% in the six months ended 30 June 2022 to 23.3% in the six months ended 30 June 2023 was partly due to the increase in order volume from the launch of our digital denture and our state-of-the-art digital workflows in Europe.

OTHER DEVICES

Other devices include orthodontic devices (including clear aligners), anti-snoring devices, and sports guards.

During the period under review, the other devices business segment recorded a revenue of approximately HK\$139,254,000, representing an increase of approximately HK\$14,502,000 as compared with the six months ended 30 June 2022. This business segment accounting for approximately 9.3% of the Group's total revenue as compared with approximately 9.5% in the six months ended 30 June 2022.

PRODUCT CATEGORY

The following table sets forth the breakdown of sales volume, revenue, and average selling price ("**ASP**") by product category for the six months ended 30 June 2023 and 2022 respectively:

| | | | Six months end | led 30 June | | |
|------------------------------|------------|------------|----------------|-------------|------------|-----------|
| | | 2023 | | | 2022 | |
| | Sales | | | Sales | | |
| | Volume | | ASP | Volume | | ASP |
| | (number of | Revenue | (HK\$ per | (number | Revenue | (HK\$ per |
| Product category | cases) | (HK\$'000) | case) | of cases) | (HK\$'000) | case) |
| Fixed prosthetic devices | 545,364 | 1,014,260 | 1,860 | 496,024 | 924,056 | 1,863 |
| Removable prosthetic devices | 295,841 | 350,576 | 1,185 | 223,551 | 262,289 | 1,173 |
| Other devices* | 214,796 | 139,254 | 648 | 186,829 | 124,752 | 668 |
| Total | 1,056,001 | 1,504,090 | 1,424 | 906,404 | 1,311,097 | 1,446 |

^{*} Raw materials revenue, dental equipment revenue, clear aligner revenue and services revenue are subtracted from the Group's revenue.

SALES VOLUME AND AVERAGE SELLING PRICE

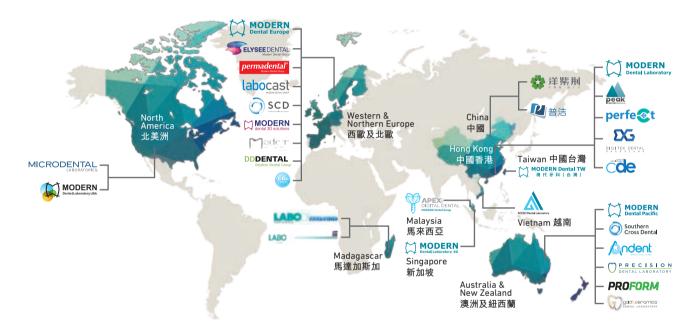
For the six months ended 30 June 2023, the sales volume and ASP of the Group's products across its markets were 1,056,001 cases (six months ended 30 June 2022: 906,404 cases) and HK\$1,424 per case (six months ended 30 June 2022: HK\$1,446 per case), representing an increase of 16.5% and a decrease of 1.5%, respectively.

The slight decrease in ASP in HK\$ was mainly due to the depreciation of EUR by 1.1%, AUD by 5.9% and RMB by 5.8% against HK\$ during the six months ended 30 June 2023.

The increase in volume was mainly due to increase in market share driven by the digitalisation trend in dental industry and the reopening of Mainland China.

For the six months ended 30 June 2023, the Group's digital solution cases (overseas and domestic) that are produced from its Mainland China production facilities (which, for the avoidance of doubt, does not include digital solution cases produced in the Group's non-Mainland China production facilities or overseas/satellite dental laboratories) increased to approximately 373,985 cases reflecting an increase of 50.9% as compared with the same period in 2022 (approximately 247,887 cases) as a result of our clients' continued adoption of intra-oral scanners.

GEOGRAPHIC MARKET



The trademarks represent reputable brands and logos associated with such brands in each country or region; are widely recognised by practitioners in the dental industry; and are registered, where appropriate, with minimal renewal costs.

By leveraging on our sales and distribution network, we achieved a leading position in the dental prosthetics industry across Europe, North America, Greater China, Australia, and other countries. The following table sets forth a breakdown of the revenue generated from the aforesaid markets in their respective original currency against HK\$ for the six months ended 30 June 2023 and 2022, respectively:

| | Six months ended 30 June | | | | | | |
|---------------|--------------------------|------------|------------|------------|------------|------------|-------------|
| | | 20 | 23 | 2022 | | | |
| | | Conversion | | Conversion | | | |
| | | rate # | | rate # | | | Original |
| | | (Original | | (Original | | Changes in | currency |
| | Original | currency | Revenue | currency | Revenue | currency | growth rate |
| | currency | per HK\$) | (HK\$'000) | per HK\$) | (HK\$'000) | (%) | (%) |
| <u>Market</u> | | | | | | | |
| Europe | EUR | 8.47 | 710,045 | 8.56 | 616,430 | -1.1 | 16.4 |
| North America | US\$ | 7.75 | 393,656 | 7.75 | 362,448 | _ | 8.6 |
| Greater China | RMB | 1.13 | 351,203 | 1.20 | 319,239 | -5.8 | 16.8 |
| Australia | AUD | 5.30 | 124,257 | 5.63 | 112,867 | -5.9 | 16.9 |
| Others | | | 22,391 | | 17,508 | | |
| | | | | | | | |
| Total | | | 1,601,552 | | 1,428,492 | | |

^{*} The conversion rate shall not be taken as a representation that respective original currency could actually be converted into HK\$ at that rate, or at all.

EUROPE

The revenue generated from sales in the European markets, including France, Germany, the Netherlands, Belgium, Denmark, Sweden, Norway, Spain, the United Kingdom and other European countries, accounted for the largest portion of our revenue for the period under review.

The Group has been the frontrunner to provide comprehensive digital solutions offerings, ranging from numerous minimal invasive and aesthetic prosthetic solutions to intra-oral scanners and clear aligners, and is well positioned to capture the opportunities arising from the accelerated digitalisation trend of the dental industry. The Group continues to aggressively gain market share from international and domestic competitors through our established dental ecosystem solutions with a focus on education and digitalization, which is available within close proximity to our clients; effectively meeting our clients' high expectations through our various onshore and offshore resources. The Group is committed and will continue to equip ourselves to provide the state-of-the-art digital solutions offering to the dental community in the market.

During the period under review, the European market recorded a revenue of approximately HK\$710,045,000, representing an increase of approximately HK\$93,615,000 as compared with six months ended 30 June 2022. This geographic market accounted for 44.3% of the Group's total revenue as compared with approximately 43.2% for the six months ended 30 June 2022. The increase of revenue from the European market was attributable to the increase in sales order volume driven by the launch of new products, such as digital dentures, and our state-of-the-art digital workflows and the effect was slightly offset by the depreciation of EUR against HK\$ by 1.1% compared with the six months ended 30 June 2022.

NORTH AMERICA

The revenue generated from sales in the North American market, including the United States and Canada, represented the second largest portion of our revenue in the period under review.

MicroDental Laboratories, Inc. and its subsidiaries ("**MicroDental Group**") contributed approximately HK\$313,092,000 (six months ended 30 June 2022: HK\$291,478,000) to the Group's revenue, approximately HK\$36,899,000 (six months ended 30 June 2022: HK\$31,502,000) to the Group's Adjusted EBITDA; and approximately HK\$16,785,000 (six months ended 30 June 2022: HK\$15,834,000) to the Group's profit for the six months ended 30 June 2023.

Our clients' interest surrounding digital dentistry continued to increase during the period. With our centralised digital workflows and network oversight over our wide coverage of production units within the region, we are well positioned to support the customers needs through their digitalisation journey, focusing on leveraging efficiencies and providing an enhanced customer experience throughout the network. The revenue of the North America market increased by approximately 8.6% as compared with the six months ended 30 June 2022. Looking forward, the Group targets to utilise the newly set up Vietnam production facility to establish a new business unit specialised in serving mid/large scale dental clinic chains customers in the North American market.

During the period under review, the North American market recorded a revenue of approximately HK\$393,656,000, representing an increase of approximately HK\$31,208,000 as compared with the six months ended 30 June 2022. This geographic market accounted for approximately 24.6% of the Group's total revenue as compared with approximately 25.4% in the six months ended 30 June 2022.

GREATER CHINA

Our Greater China market comprises of Mainland China, Hong Kong and Macau. The revenue generated from sales in the Greater China market accounted for the third largest portion of our revenue in the period under review.

The Group is optimistic in its mid/long-term outlook for this market in particular where the latest procurement-related government measures are expected to (i) standardise the pricing of dental prosthetics and develop price transparency, which would level the playing field; (ii) allow the Group's leading brand name and reputation to be a key consideration for its client and customer; and (iii) have the Group benefit from its large production team and its ability to allocate resources efficiently according to the customer or client. Our substantial market share of government-related orders in Hong Kong gives us confidence and highlights the Group's competitive advantages in gaining market share under a centralised procurement system - due to our competitive strength in products quality, advance in product offering and financial resources.

Hong Kong is a market that continues to be dominated by us, as we seek to further reinforce our position by operating an in-house laboratory in Hong Kong's only dental postgraduate training facility under The University of Hong Kong. The Group is committed to support the development of the dental community in the region for long-term by (i) increasing promotions of our latest state-of-the-art innovative solutions and products offering; (ii) continuing to expand the depth and width of our products portfolios offering, such as adding mid-end products and clear aligners products in the Mainland China; and (iii) increasing the level of support and cooperation with the dental school of The University of Hong Kong.

During the period under review, the Greater China market recorded a revenue of approximately HK\$351,203,000, representing an increase of approximately HK\$31,964,000 as compared with six months ended 30 June 2022. This geographic market accounted for approximately 21.9% of the Group's total revenue as compared with approximately 22.3% in the six months ended 30 June 2022. The increase of revenue from the Greater China market was largely attributable to the increase in sales orders volumes driven by the digitalization trend and the re-opening of Mainland China since late 2022; and partially offset by (i) the development of the volume-based procurement for dental implant treatment in the Mainland China; and (ii) the depreciation of RMB against HK\$ by 5.8% compared with the six months ended 30 June 2022.

AUSTRALIA

The Australian market includes both Australia and New Zealand. Through our various brands, which offer onshore-and offshore-made products, at multiple price points ranging from economy and standard to premium/boutique, the Group is able to effectively penetrate the entire Australian market. We have invested in local production capacity to provide faster service to our customers, and to provide choices around where the products are made. The Group is one of the largest players in the Australian market and is a preferred supplier to the major corporate dental groups in the market.

During the period under review, the Australian market recorded a revenue of approximately HK\$124,257,000 representing an increase of approximately HK\$11,390,000 as compared with the six months ended 30 June 2022. This geographic market accounted for approximately 7.8% of the Group's total revenue as compared with approximately 7.9% in the six months ended 30 June 2022. The increase of revenue from the Australian market was largely attributable to increase in the sales order volume driven by the digitalization trend and the re-opening of Mainland China and the effect was partially offset by the depreciation of AUD against HK\$ by 5.9% compared with the six months ended 30 June 2022.

OTHERS

Other markets primarily include Indian Ocean countries, Malaysia, Taiwan and Singapore. For the six months ended 30 June 2023, these markets recorded a revenue of approximately HK\$22,391,000, representing an increase of approximately HK\$4,883,000 as compared with the six months ended 30 June 2022. This geographic market accounted for approximately 1.4% of the Group's total revenue as compared with approximately 1.2% for the corresponding period in 2022.

FUTURE PROSPECTS AND STRATEGIES

Notwithstanding any short or medium term challenges the global economy may face, the Board is confident that the medium and long-term global demand for dental prosthetics is expected to continue due to key irreversible demographic factors and trends. Following our vital and landmark acquisitions in previous years, the Group's distribution and sales network is truly global. Going forward, the Group aims to reinforce its worldwide leading position through opportunistic transactions including strategic cooperations, acquisitions, joint ventures and/or partnerships, to further expand and complement our product-offering (in particular, our clear aligner products), distribution and sales networks which will in turn, drive our business expansion. The Group continues to grow into more than just a one-stop shop dental prosthetic provider, but a full dental ecosystem to support our customers. The Group's investment in Dongguan phase 2 and Vietnam production facilities are expected to provide the Group with greater production solutions and optionality which will in turn, increase the Group's level of research and development in further enhancing our production and products.

Looking forward to the rest of 2023, with the Board's extensive experience and determination to meet any short-term challenges, the Group is in an ideal position to take full advantage of, and will remain opportunistic in, any business opportunities in 2023 whilst remaining cautious and prudent in safeguarding shareholders' interests.

The Board is highly appreciative of the enormous efforts of our people, customers and suppliers during this unique time, as they work relentlessly to fulfil targets and maintain daily operations.

FINANCIAL REVIEW

REVENUE

During the period under review, the revenue of the Group amounted to approximately HK\$1,601,552,000 representing an increase of approximately 12.1% as compared with approximately HK\$1,428,492,000 in the six months ended 30 June 2022. The increase was largely attributable to increase in sales volume as a result of the increase in market share driven by the digitalisation trend in dental industry and the re-opening of Mainland China offset by the depreciation of foreign currencies against HK\$ and the development of the volume-based procurement for dental implant treatment in the Mainland China.

GROSS PROFIT AND GROSS PROFIT MARGIN

The gross profit for the six months ended 30 June 2023 was approximately HK\$867,319,000, which was approximately 24.7% higher than that of the six months ended 30 June 2022. The increase in the gross profit margin of approximately 5.5 percentage points compared with the corresponding period in 2022 was mainly attributable to (i) productivity utilization with the consistent sales order volume growth during the period; (ii) increase in the proportion of digital solution cases driven by the digitalisation trend in dental industry; and (iii) depreciation of RMB by 5.8% against HK\$.

The gross profit margins of Fixed Prosthetic Devices business segment, Removable Prosthetic Devices business segment and Others business segment were approximately 56.5%, 55.1% and 42.9% respectively. The following table sets forth the breakdown of our gross profit and gross profit margin by product category.

| | Six months ended 30 June | | | | |
|------------------------------|--------------------------|--------------|----------|--------------|--|
| | 202 | 23 | 2022 | | |
| | Gross | Gross profit | Gross | Gross profit | |
| Product category | profit | margin | profit | margin | |
| | HK\$'000 | (%) | HK\$'000 | (%) | |
| Fixed prosthetic devices | 572,769 | 56.5 | 472,492 | 51.1 | |
| Removable prosthetic devices | 193,011 | 55.1 | 129,179 | 49.3 | |
| Others | 101,539 | 42.9 | 93,663 | 38.7 | |
| | | | | | |
| Total | 867,319 | 54.2 | 695,334 | 48.7 | |

SELLING AND DISTRIBUTION EXPENSES

During the period under review, the selling and distribution expenses increased by approximately 6.0% from approximately HK\$189,994,000 for the six months ended 30 June 2022 to approximately HK\$201,369,000 for the six months ended 30 June 2023, accounting for approximately 12.6% of the Group's revenue, as compared with approximately 13.3% for corresponding period in 2022. The increase in the selling and distribution expenses was in line with the increase in sales while partially offset by depreciation of foreign currencies against HK\$.

ADMINISTRATIVE EXPENSES

During the period under review, the administrative expenses increased by approximately 3.6% to approximately HK\$376,054,000 for the six months ended 30 June 2023 from approximately HK\$363,118,000 for the six months ended 30 June 2022, accounting for approximately 23.5% of the Group's revenue, as compared with approximately 25.4% for corresponding period in 2022. The increase in the administrative expenses was primarily attributable to (i) the increase in research and development expenses for products development (including TrioClear) by approximately HK\$2,195,000 and (ii) the increase in labour costs due to increase in number of headcount.

OTHER OPERATING EXPENSES

During the period under review, the other operating expenses decreased by approximately 75.9% from approximately HK\$5,762,000 for the six months ended 30 June 2022 to approximately HK\$1,388,000 for the six months ended 30 June 2023, accounting for approximately 0.1% of the Group's revenue, as compared with approximately 0.4% for the corresponding period in 2022. Other operating expenses mainly represented (i) loss on disposal of items of property, plant and equipment, net, of approximately HK\$792,000 (six months ended 30 June 2022: nil); and (ii) exchange losses, net, incurred of nil (six months ended 30 June 2022: HK\$5,151,000).

FINANCE COSTS

During the period under review, the finance costs increased by approximately 133.6% from approximately HK\$8,895,000 for the six months ended 30 June 2022 to approximately HK\$20,783,000 for the six months ended 30 June 2023, accounting for approximately 1.3% of the Group's revenue, as compared with approximately 0.6% for the corresponding period in 2022. The increase in finance costs were mainly due to the increase in the interest rate (i.e. HIBOR) when compared with six months ended 30 June 2022.

INCOME TAX EXPENSE

During the period under review, the income tax expense increased by approximately 85.1% from approximately HK\$34,952,000 for the six months ended 30 June 2022 to approximately HK\$64,682,000 for the six months ended 30 June 2023.

PROFIT FOR THE PERIOD AND PROFIT ATTRIBUTABLE TO OWNERS OF THE COMPANY

Profit for the period increased by approximately 109.3% from approximately HK\$100,443,000 for the six months ended 30 June 2022 to approximately HK\$210,276,000 for the six months ended 30 June 2023.

Profit attributable to owners of the Company amounted to approximately HK\$211,201,000, representing an increase of approximately HK\$111,350,000, or approximately 111.5%, as compared with corresponding period in 2022.

The increase in profit and profit attributable to owners of the Company was predominately due to:

- (i) increase in market share driven by the digitalization trend in dental industry and the re-opening of Mainland China; and
- (ii) the improvement in operational efficiency because of the increase in the proportion of digital solution cases driven by the digitalization trend in dental industry and the improvement in productivity utilization under a consistent sales order volume growth environment.

NON-IFRS MEASURES

To supplement our consolidated financial statements, which are presented in accordance with the International Financial Reporting Standards (the "IFRS"), the Company also assesses the operating performance based on a measure of adjusted earnings before interest, tax, depreciation and amortisation (the "EBITDA") as additional financial measures. By means of these financial measures, the management of the Group is able to evaluate their financial performance regardless of the items they do not consider indicative of the operating performance of their business.

EBITDA AND ADJUSTED EBITDA

During the period under review, the Group incurred some one-off expenses, which are not indicative of the operating performance of the business of the period. Therefore, the Group arrived at an adjusted EBITDA (the "Adjusted EBITDA") by eliminating the effects of certain non-cash or non-recurring items, including one-off transaction cost in connection with acquisitions and disposals and remeasurement loss on contingent consideration.

The table below indicates the profit for the six months ended 30 June 2023 and 2022, reconciling the Adjusted EBITDA for the periods presented to the most comparable financial measures calculated in accordance with the IFRS:

| | Six months ended 30 June | | |
|--|--------------------------|----------|--|
| | 2023 | 2022 | |
| | HK\$'000 | HK\$'000 | |
| EBITDA and Adjusted EBITDA | | | |
| Net profit | 210,276 | 100,443 | |
| Add: | | | |
| Tax | 64,682 | 34,952 | |
| Finance costs | 20,783 | 8,895 | |
| Depreciation of right-of-use assets | 25,961 | 25,281 | |
| Depreciation of property, plant and equipment | 35,834 | 34,571 | |
| Amortisation of intangible assets | 12,548 | 12,680 | |
| Less: | | | |
| Bank interest income | (330) | (893) | |
| EBITDA | 369,754 | 215,929 | |
| Add: | | | |
| One-off transaction cost in connection with acquisitions and disposals | _ | 435 | |
| Remeasurement loss on contingent consideration | 132 | _ | |
| Adjusted EBITDA | 369,886 | 216,364 | |
| | | | |
| Adjusted EBITDA Margin | 23.1% | 15.1% | |

LIQUIDITY AND FINANCIAL RESOURCES

CASH FLOWS

The table below summarises the Group's cash flows for the six months ended 30 June 2023 and 2022:

| | Six months e | nded 30 June |
|---|--------------|--------------|
| | 2023 | 2022 |
| | HK\$'000 | HK\$'000 |
| Net cash flows from operating activities | 214,283 | 56,923 |
| Net cash flows used in investing activities | (56,569) | (136,232) |
| Net cash flows used in financing activities | (74,618) | (155,803) |

The Group derives its working capital mainly from cash on hand, net cash generated from operating activities and financing activities. The Board expects that the Group will rely on the internally generated funds and the available bank facilities in the absence of unforeseen circumstances. There were no material changes in the funding and financial policies of the Group.

The Group's balance of cash and cash equivalents was approximately HK\$522,505,000 as of 30 June 2023 (31 December 2022: HK\$444,377,000), which was mainly denominated in HK\$, RMB, US\$, EUR and AUD.

OPERATING ACTIVITIES

Net cash flows from operating activities was approximately HK\$214,283,000 for the six months ended 30 June 2023 (six months ended 30 June 2022: HK\$56,923,000). The increase in net cash flows from operating activities was primarily driven by the increase in operating profit generated by the Group during the period under review.

INVESTING ACTIVITIES

The Group recorded a net cash outflow used in investing activities of approximately HK\$56,569,000 for the six months ended 30 June 2023 (six months ended 30 June 2022: HK\$136,232,000). The outflow was mainly attributable to approximately HK\$57,052,000 used primarily for expansion of our production facilities, such as construction costs of a factory building in Dongguan, Mainland China, and upgrade of our computer-aided/manufacturing equipment.

FINANCING ACTIVITIES

The Group recorded a net cash outflow used in financing activities of approximately HK\$74,618,000 for the six months ended 30 June 2023 (six months ended 30 June 2022: HK\$155,803,000). The outflow was mainly attributable to (i) payment for dividend of approximately HK\$41,992,000; (ii) repurchase of the Company's ordinary shares of approximately HK\$5,523,000; (iii) payment for lease liabilities of approximately HK\$27,959,000; and (iv) payment for interest expenses of approximately HK\$16,770,000, offset by net cash inflow from bank borrowings of approximately HK\$17,626,000.

CAPITAL EXPENDITURE AND RESEARCH AND DEVELOPMENT EXPENSES

During the period under review, the Group's capital expenditure amounted to approximately HK\$57,052,000 was primarily used for improvement on our production equipment and renovation of factory premises. All of the capital expenditure was financed by internal resources and bank borrowings. The management is committed to invest in research and development activities and keep abreast of the latest development of the technologies in the dental prosthetic market. In 2023, the Group has invested in acquisition of the latest state-of-the-art machineries of approximately HK\$12,963,000 (six months ended 30 June 2022: HK\$23,270,000) and incurred research and development cost of approximately HK\$24,974,000 (six months ended 30 June 2022: HK\$22,779,000). The aggregate amounts collectively represented approximately 2.4% of the revenue of the Group (six months ended 30 June 2022: 3.2%).

Save as disclosed in this Interim Report, there were no significant investments held by the Company for the period ended 30 June 2023, nor was there any plan authorized by the Board for other material investments or additions of capital assets as at the date of this Interim Report.

CAPITAL STRUCTURE

FUNDING AND TREASURY POLICIES

The management of the Group is dedicated to controlling the treasury activities of the Group by seeking opportunities to realise the Group's business strategies with an aim to obtain a higher return for the Shareholders at an appropriate risk exposure.

BANK BORROWINGS

Bank borrowings of the Group as of 30 June 2023 amounted to approximately HK\$647,404,000 as compared to approximately HK\$630,180,000 as of 31 December 2022. As of 30 June 2023, the bank borrowings were denominated in HK\$ and MYR amounted approximately HK\$647,308,000 and HK\$96,000, respectively. As of 30 June 2023, all bank borrowings were at floating interest rates.

CASH AND CASH EQUIVALENTS

The amount in which cash and cash equivalents were held are set out in the paragraph headed "Liquidity and Financial Resources" on page 17 of this Interim Report.

GEARING RATIO

The Group monitors capital using a gearing ratio, which is net debt divided by the adjusted capital (equity attributable to owners of the Company) plus net debt. Net debt includes interest-bearing bank borrowings, trade payables, other payables and accruals, lease liabilities, less cash and cash equivalents and pledged deposits. As of 30 June 2023, the gearing ratio of the Group was approximately 19% (31 December 2022: 22%), reflecting that the Group's financial position was at a sound level.

DEBT SECURITIES

As of 30 June 2023 and 31 December 2022, the Group did not have any debt securities.

CONTINGENT LIABILITIES

As of 30 June 2023 and 31 December 2022, the Group did not have any material contingent liabilities or guarantees.

CHARGE OF GROUP ASSETS

During the period under review, Modern Dental Laboratory Company Limited and Modern Dental Holding Limited, subsidiaries of the Company, entered into certain bank loans facility agreements (the "Facility Agreements") for certain term loans and a revolving credit, secured by corporate guarantees of the Company and certain of its subsidiaries. Pursuant to the Facility Agreements, if the aggregate shareholding of Mr. Chan Kwun Fung, Mr. Chan Kwun Pan, Dr. Chan Ronald Yik Long, Ms. Chan Yik Yu, Mr. Ngai Chi Ho Alwin and Mr. Ngai Shing Kin, directly or indirectly, in the Company's share capital ceases to be at least 50%, the commitment under the Facility Agreements will be cancelled and all the outstanding amounts under the Facility Agreements will become immediately due and payable.

Pledged bank deposits of the Group as of 30 June 2023 amounted to approximately HK\$3,235,000 as compared to approximately HK\$3,340,000 as of 31 December 2022.

COMMITMENTS

The Group had no significant capital commitments as of 30 June 2023 and 31 December 2022.

DETAILS OF MATERIAL ACQUISITIONS AND DISPOSALS OF SUBSIDIARIES, ASSOCIATES AND JOINT VENTURES AND FUTURE PLANS FOR MATERIAL INVESTMENTS OR CAPITAL ASSETS

The Group had no material acquisitions and disposals of subsidiaries, associates and joint ventures during the six months ended 30 June 2023 and there is no plan for material investments or capital assets as at the date of this Interim Report.

OFF-BALANCE SHEET TRANSACTIONS

As of 30 June 2023, the Group did not enter into any material off-balance sheet transactions.

IMPORTANT EVENTS AFTER THE PERIOD UNDER REVIEW

The Group has no important events after the period under review up to the date of this Interim Report.

QUANTITATIVE AND QUALITATIVE DISCLOSURE ABOUT MARKET RISK

The Group's business, financial condition and results of operations are subject to various business risks and uncertainties. The factors set out below are those that the Group believes could result in the Group's financial condition or results of operations differing materially from expected or historical results. There may be other risks in addition to those set out below which are not known to the Group or which may not be material now but could turn out to be material in the future.

GLOBAL ECONOMY AND CROSS COUNTRIES OPERATIONS

As a global business, the Group is exposed to the developments in the global economy and continued changes in government policies, political, social, legal and regulatory requirements as well as the industries and geographical markets in which it operates. As a result, the Group's financial condition and results of operations may be influenced by the general state of the economy and operating environment of markets in which it operates. Any significant decrease in the level of economic growth in the global or regional or a specific economy could adversely affect the Group's financial condition or results of operations. On the other hand, the Group's global business covering different regions and countries also mitigates the Group's reliance on any single region or country.

In general, credit and financial markets have experienced significant fluctuations both in the United States and worldwide, adding to the prevailing uncertainty. Furthermore, geopolitical risks and political turbulence have added to the complexity of the global economic outlook. Trade competition between nations has escalated, resulting in trade disputes and protectionist measures that disrupt international commerce and supply chains.

MERGERS AND ACQUISITIONS RISK

Goodwill and intangible assets arising from mergers and acquisitions accounted for significant portion in the Group's total assets. If there is any impairment on the goodwill and intangible assets, it will affect the profit of the Group.

The Group mitigates such risk by engagement of legal and financial advisers to carry out due diligence of material acquisitions. The Group has also engaged external valuer, Brilliant Appraisal Limited, to assess the impairment of material goodwill and intangible assets annually or indication of impairment noted and no material changes in key assumptions have been made in general on an annual basis. The key assumptions for 31 December 2022, such as the pre-tax discount rates (ranged between 16% and 30%); the budgeted sales growth rates (ranged between 0% and 13%); and budgeted EBITDA margins (ranged between 10% and 30%), are determined with reference to historical performance of the Group, market research of the prosthetic devices industry and the specific business plans of the Group.

CENTRALISATION OF PRODUCTION FACILITIES

The production of the Group relied heavily on its existing production facilities in Shenzhen, Mainland China and in Dongguan, Mainland China. If there are disruptions to the production sites in Shenzhen and Dongguan, the Group may suffer from interruptions to its business. The management has also started to set up a new production facility in Vietnam to further mitigate the risk. Apart from this, the Group has already had various smaller scale production sites in different parts of the world, such as the United States, Europe and Australia, etc, and will continue to explore opportunities around the world.

INTEREST RATE RISK

Our exposure to the interest rate risk relates primarily to our long-term debt obligations with floating interest rates. We manage our interest rate exposure with a focus on reducing our overall cost of debt and exposure to changes in interest rate. Our management continues to monitor the cash flows of our operation and the debt markets, where we would expect to refinance these borrowings with a lower cost of debt when desirable. For the six months ended 30 June 2023, the interest rate on floating-rate bank loans was approximately HIBOR+1.60% per annum for term loans. The Group had not entered into any type of interest rate agreements or derivative transactions to hedge against the fluctuations in interest rates.

FOREIGN CURRENCY RISK

In light of the nature of our business, we are exposed to various foreign currencies, among which, RMB, EUR, AUD and US\$ are mostly used apart from HK\$. To minimise the impact of foreign currency rate volatility, we monitor foreign currency risk at operational level closely on an ongoing basis to ensure that the net exposure is at an acceptable level.

CREDIT RISK

The credit risk of our other financial assets, which comprise trade receivables, financial assets included in prepayments, deposits and other receivables, amount due from related parties, pledged deposits and cash and cash equivalents, arises from default of the counterparty, with a maximum exposure equal to the carrying amounts of these instruments.

Since we trade only with recognised and creditworthy third parties, there is no requirement for collateral. Concentrations of credit risk are managed by customer/counterparty, by geographical region and by industry sector. There are no significant concentrations of credit risk within our Group as the customer bases of our trade receivables are widely dispersed.

LIQUIDITY RISK

Our policy is to maintain sufficient cash and cash equivalents and to have available funding through bank borrowings.

DIVIDENDS

The Board declared an interim dividend of HK6.0 cents (six months ended 30 June 2022: HK3.7 cents) per ordinary share for the six months ended 30 June 2023. The interim dividend will be payable on Tuesday, 10 October 2023 to Shareholders whose names appear on the Register of Members of the Company on Monday, 18 September 2023.

CLOSURE OF REGISTER OF MEMBERS

The Register of Members of the Company will be closed from Thursday, 14 September 2023 to Monday, 18 September 2023, both dates inclusive, during which period no transfer of shares of the Company will be registered. In order to qualify for entitlement to the interim dividend for the six months ended 30 June 2023, unregistered holders of shares of the Company shall ensure that all transfer documents accompanied by the relevant share certificates must be lodged with the Company's branch share registrar in Hong Kong, Tricor Investor Services Limited, at 17/F., Far East Finance Centre, 16 Harcourt Road, Hong Kong for registration no later than 4:30 p.m. on Wednesday, 13 September 2023, for the purpose of effecting the share transfers.

EMOLUMENT POLICY AND DIRECTORS' REMUNERATION

In compliance with Part 2 of the Corporate Governance Code as set out in Appendix 14 to the Rules Governing the Listing of Securities on The Stock Exchange of Hong Kong Limited (the "Stock Exchange") (the "Listing Rules"), the Company has established the remuneration committee of the Company (the "Remuneration Committee") to formulate remuneration policies. The remuneration is determined and recommended based on each Director's and senior management personnel's qualifications, position and seniority. As for the independent non-executive Directors, their remuneration is determined by the Board upon recommendation from the Remuneration Committee. The Directors and the senior management personnel are eligible participants of the Share Option Scheme and the Pre-IPO RSU Scheme (both as defined below).

EMPLOYEE AND REMUNERATION POLICY

The Group had a total of 6,860 (31 December 2022: 6,830) employees at our production facilities, service centers, points of sales and other sites as of 30 June 2023, mainly including 4,709 (31 December 2022: 4,681) production staff members, 699 (31 December 2022: 728) general management staff members and 481 (31 December 2022: 438) customer service staff members.

Total staff costs of the Group (including the Directors' and chief executive's remuneration) for the six months ended 30 June 2023 was approximately HK\$725,358,000 (six months ended 30 June 2022: approximately HK\$703,475,000). The Group's remuneration policies were in line with relevant legislation, market conditions and the performance of our employees.

In line with the performance of the Group and individual employees, a competitive remuneration package is offered to retain employees, including salaries, discretionary bonuses and contributions to benefit plans (including pensions). Employees of the Group are the eligible participants of the Share Option Scheme (as defined below). During the period under review, the relationship between the Group and our employees had been stable. We had not experienced any strikes or other labor disputes which materially affected our business activities.

OTHER INFORMATION

SHARE OPTION SCHEME

A share option scheme (the "**Share Option Scheme**") was adopted pursuant to the written resolutions of the Shareholders passed on 25 November 2015 (the "**Share Option Scheme Adoption Date**").

The purpose of the Share Option Scheme is to enable the Company to grant options to the eligible participants including any employee, Director, supplier, customer, shareholder, research, development or other technological support personnel and advisor of the Group and invested entity of the Group and any other group or classes of participants who have contributed or may contribute by way of joint venture, business alliance or other business arrangement to the development and growth of the Group as the Directors determine, as incentives or rewards for their contribution to the Group.

The maximum number of the ordinary shares of the Company (the "**Shares**") which may be allotted and issued upon exercise of all outstanding options granted and yet to be exercised under the Share Option Scheme and any other share option schemes adopted by the Group must not exceed 30% of the issued share capital of the Company from time to time. No options may be granted under the Share Option Scheme or any other share option schemes adopted by the Group if the grant of such option exceeds the limit.

The total number of Shares which may be allotted and issued upon exercise of all options to be granted under the Share Option Scheme and any other share option schemes adopted by the Group as from the Share Option Scheme Adoption Date (excluding, for this purpose, Shares issuable upon exercise of options which have been granted but which have lapsed in accordance with the Share Option Scheme or any other share option schemes of the Company) must not in aggregate exceed 10% of all issued share capital of the Company upon 15 December 2015 (i.e. 100,000,000 Shares, representing 10.5% of the issued share capital of the Company as at the date of this Interim Report). The limit of 10% may be refreshed at any time by approval of the Shareholders in a general meeting provided that the total number of the Shares which may be issued upon exercise of all options to be granted under the Share Option Scheme and any other option schemes of the Group must not exceed 10% of the Shares in issue as at the date of approval of the refreshed limit and for the purpose of calculating the limit, options (including those outstanding, cancelled, lapsed or exercised in accordance with the Share Option Scheme and any other share option schemes of our Group) previously granted under the Share Option Scheme and any other share option schemes of our Group will not be counted.

Unless approved by Shareholders in a general meeting, the maximum number of Shares underlying the options granted to each eligible participant (including both exercised and outstanding options) in any 12-month period shall not exceed 1% of the Shares in issue for the time being.

Where any grant of options to a substantial shareholder or an independent non-executive Director or any of their respective associates would result in the Shares allotted and issued and to be allotted and issued upon exercise of all options already granted and to be granted (including options exercised, cancelled and outstanding) to such person in the 12-month period up to and including the date of such grant:

- (i) representing in aggregate over 0.1% of the Shares in issue; and
- (ii) having an aggregate value, based on the closing price of the Shares at the offer date of each offer, in excess of HK\$5 million;

such further grant of options must be approved by Shareholders in general meeting.

A consideration of HK\$1.0 is payable on acceptance of the grant of an option within such time as may be specified in the offer (which shall not be later than 21 days from the offer date).

Pursuant to the Share Option Scheme, the participants may subscribe for the Shares on the exercise of an option at the price determined by the Board provided that it shall be at least the highest of (a) the closing price of the Shares as stated in the Stock Exchange's daily quotations sheet on the date on which an option is offered to a participant, which must be a business date (the "Offer Date"); (b) the average of the closing prices of the Shares as stated in the Stock Exchange's daily quotations sheets for the five business days immediately preceding the Offer Date; and (c) the nominal value of a Share.

An option may be exercised in accordance with the terms of the Share Option Scheme at any time during a period as the Board may determine, which may not expire later than 10 years from the Offer Date of the option subject to the provisions of early termination thereof. The Share Option Scheme shall be valid and effective for a period of 10 years commencing on the Share Option Scheme Adoption Date.

As at 30 June 2023, no options had been granted, agreed to be granted, exercised, cancelled or lapsed pursuant to the Share Option Scheme and therefore the total number of Shares available for grant under the Share Option Scheme was 100,000,000 Shares, representing 10.5% of the issued share capital of the Company as of the date of this Interim Report.

OTHER INFORMATION

Remarks:

- 1. Pursuant to Rule 17.03A of the Listing Rules, the participants of a scheme shall only comprise directors and employees of the issuer or any of its subsidiaries and the persons who provide services to the issuer group on a continuing or recurring basis in its ordinary and usual course of business which are in the interests of the long term growth of the issuer group.
- 2. Pursuant to Rule 17.03F of the Listing Rules, the vesting period for options shall not be less than 12 months.
- 3. Pursuant to Rule 17.04(3) of the Listing Rules, where any grant of options or awards to an independent non-executive director or a substantial shareholder of the listed issuer, or any of their respective associates, would result in the shares issued and to be issued in respect of all options and awards granted (excluding any options and awards lapsed in accordance with the terms of the scheme) to such person in the 12-month period up to and including the date of such grant representing in aggregate over 0.1% of the relevant class of shares in issue, such further grant of options or awards must be approved by shareholders of the listed issuer in general meeting in the manner set out in Rule 17.04(4). Pursuant to Rule 17.04(4) of the Listing Rules, the listed issuer must send a circular to the shareholders. The grantee, his/her associates and all core connected persons of the listed issuer must abstain from voting in favour at such general meeting. The listed issuer must comply with the requirements under rules 13.40, 13.41 and 13.42.

PRE-IPO RESTRICTED SHARE UNIT SCHEME

A restricted share unit scheme (the "Pre-IPO RSU Scheme") was adopted pursuant to the written resolutions of the Shareholders passed on 19 June 2015 (the "Pre-IPO RSU Scheme Adoption Date"). The purpose of the Pre-IPO RSU Scheme is to give incentives thereto in order to retain key employees for the continual operation and development of the Group and to attract suitable personnel for further development of the Group. The Pre-IPO RSU Scheme shall be valid and effective for a period of 10 years commencing on the Pre-IPO RSU Scheme Adoption Date, under the administration of the Board and the trustee.

As at 30 June 2023, no outstanding restricted share units were granted or vested pursuant to the Pre-IPO RSU Scheme.

MANDATORY PROVIDENT FUND RETIREMENT BENEFIT SCHEME

The Group operates a defined contribution mandatory provident fund retirement benefit scheme (the "MPF Scheme") under the Mandatory Provident Fund Schemes Ordinance for all of its employees in Hong Kong. Under the MPF Scheme, the employees are required to contribute 5% of their monthly salaries or up to a maximum of HK\$1,500 and they can choose to make additional contributions. The employer's monthly contributions are calculated at 5% of the employee's monthly salaries or up to a maximum of HK\$1,500. The employees are entitled to 100% of the employer's mandatory contributions upon their retirement at the age of 65, death or total incapacity.

DIRECTORS' INTERESTS AND SHORT POSITIONS IN SHARES AND UNDERLYING SHARES AND DEBENTURES OF THE COMPANY OR ANY OF ITS ASSOCIATED CORPORATIONS

As at 30 June 2023, the interests and short positions of the Directors in the Shares, underlying Shares and debentures of the Company or any of its associated corporations within the meaning of Part XV of the Securities and Futures Ordinance (the "**SFO**"), as recorded in the register maintained by the Company pursuant to Section 352 of the SFO or as otherwise notified to the Company and the Stock Exchange pursuant to the Model Code for Securities Transactions by Directors of Listed Issuers (the "**Model Code**") were as follows:

LONG POSITIONS IN SHARES AND UNDERLYING SHARES OF THE COMPANY

| Name of Director | Capacity | Number of Shares and underlying Shares interested | Total number of Shares and underlying Shares interested | Approximate percentage of shareholding |
|--------------------|--|--|---|--|
| Mr. Chan Kwun Fung | Beneficial owner Other Interest of controlled corporation | 466,000 (Note 1) 3,450,000 (Note 1) 470,459,263 (Note 1) | 474,375,263 | 49.67% |
| Mr. Chan Kwun Pan | Beneficial owner Other | 3,450,000 (Note 1) 466,000 (Note 1) | 474,375,263 | 49.67% |
| Mr. Ngai Shing Kin | Interest of controlled corporation Beneficial owner Interest of controlled corporation | 470,459,263 (Note 1) 4,191,345 93,849,653 (Note 2) | 98,040,998 | 10.27% |
| Dr. Yau Ka Po | Beneficial owner | 300,000 | 300,000 | 0.03% |

Notes:

- 1. Mr. Chan Kwun Fung and Mr. Chan Kwun Pan signed a confirmation letter on 10 August 2015 confirming their acting-in-concert arrangement whereby they operate the Group collectively, through discussions, and reached consensus between themselves before making any commercial decisions for the Group on a unanimous basis. As such and by virtue of the SFO, (i) each of Mr. Chan Kwun Fung and Mr. Chan Kwun Pan is deemed to be interested in the 470,459,263 Shares owned by Triera Holdings Limited, (ii) Mr. Chan Kwun Fung is deemed to be interested in the 3,450,000 Shares owned by Mr. Chan Kwun Pan, and (iii) Mr. Chan Kwun Pan is deemed to be interested in the 466,000 Shares owned by Mr. Chan Kwun Fung.
- 2. These Shares were held by Prosperity Worldwide Investment Holdings Limited, which is wholly owned by Mr. Ngai Shing Kin.

Save as disclosed above, as at 30 June 2023, none of the Directors and chief executives of the Company has any interest or short position in the Shares, underlying Shares or debentures of the Company or any of its associated corporations (within the meaning of Part XV of the SFO) as recorded in the register required to be kept by the Company pursuant to Section 352 of the SFO, or as otherwise notified to the Company and the Stock Exchange pursuant to Model Code.

OTHER INFORMATION

DIRECTORS' RIGHTS TO ACQUIRE SHARES OR DEBENTURES

Save as disclosed in the section headed "Directors' Interests and Short Positions in Shares and Underlying Shares and Debentures of the Company or any of its Associated Corporations" in this Interim Report, at no time during the six months ended 30 June 2023 was the Company or any of its subsidiaries a party to any arrangements to enable the Directors to acquire benefits by means of the acquisition of shares in, or debentures of the Company or any other body corporate; and none of the Directors, or any of their spouse or children under the age of 18, had any right to subscribe for equity or debt securities of the Company or any other body corporate, or had exercised any such right.

SUBSTANTIAL SHAREHOLDERS' INTERESTS AND SHORT POSITIONS IN SHARES AND UNDERLYING SHARES

As at 30 June 2023, the persons other than the Directors, whose interests have been disclosed in the above section headed "Directors' Interests and Short Positions in Shares and Underlying Shares and Debentures of the Company or any of its Associated Corporations", had an interest or short position in the Shares and underlying Shares as recorded in the register required to be kept by the Company, pursuant to Section 336 of the SFO, were as follows:

LONG POSITIONS IN SHARES OF THE COMPANY

| | | Number of Shares | Total number of Shares and underlying Shares | Approximate percentage of |
|---|------------------------------------|---------------------|--|---------------------------|
| Name of Shareholder | Capacity | interested | interested | shareholding |
| Triera Holdings Limited (Note 1) | Beneficial owner | 470,459,263 | 470,459,263 | 49.26% |
| Prosperity Worldwide Investment Holdings Limited ^(Note 2) | Beneficial owner | 93,849,653 | 93,849,653 | 9.83% |
| NCHA Holdings Limited | Beneficial owner | 62,844,370 | 62,844,370 | 6.58% |
| Mr. Ngai Chi Ho Alwin | Beneficial owner | 277,934 | 63,122,304 | 6.61% |
| | Interest of controlled corporation | 62,844,370 (Note 3) | | |

Notes

- 1. Triera Holdings Limited is a company incorporated in the British Virgin Islands and is owned as to 50%, 20%, 16% and 14% by Mr. Chan Kwun Fung, Mr. Chan Kwun Pan, Dr. Chan Ronald Yik Long and Ms. Chan Yik Yu, respectively.
- 2. Prosperity Worldwide Investment Holdings Limited is a company incorporated in the British Virgin Islands and is wholly owned by Mr. Ngai Shing Kin.
- 3. These Shares were held by NCHA Holdings Limited, which is wholly-owned by Mr. Ngai Chi Ho Alwin.

Save as disclosed herein, as at 30 June 2023, no person, other than the Directors whose interests are set out in the section headed "Directors' Interests and Short Positions in Shares and Underlying Shares and Debentures of the Company or any of its Associated Corporations" above, had any interests or short positions in the Shares or underlying Shares as recorded in the register required to be kept by the Company pursuant to Section 336 of the SFO.

PURCHASE. SALE OR REDEMPTION OF THE COMPANY'S LISTED SECURITIES

During the six months ended 30 June 2023, the Company repurchased 2,048,000 of its Shares on the Stock Exchange at an aggregate consideration of approximately HK\$5,523,000 (before expenses), details of the repurchase are summarised as follows:

| | | Price per Sha | re | |
|-----------|------------------|---------------|--------|--|
| | Number of Shares | Highest | Lowest | Aggregate consideration paid (before expenses) |
| Month | repurchased | HK\$ | HK\$ | HK\$'000 |
| May 2023 | 800,000 | 2.52 | 2.32 | 1,928 |
| June 2023 | 1,248,000 | 3.00 | 2.64 | 3,595 |
| | 2,048,000 | | | 5,523 |

All of 2,048,000 repurchased Shares of approximately HK\$5,523,000 (before expenses) were recognised as treasury shares as at 30 June 2023.

The repurchase of the Shares were effected by the Directors, pursuant to the mandate from Shareholders received at the annual general meetings on 24 May 2022 and 30 May 2023, with a view to benefiting Shareholders as a whole by enhancing the net assets value per share and earnings per share of the Group.

Save as disclosed above, during the six months ended 30 June 2023, neither the Company nor any of its subsidiaries had purchased, sold or redeemed any of the Company's listed securities.

CHANGES OF DIRECTORS' INFORMATION

During the six months ended 30 June 2023 and up to the date of this Interim Report, a change in information of Directors is as follows:

1. Dr. Cheung Wai Bun Charles, J.P. retired as an independent non-executive director of Universal Technologies Holdings Limited (stock code: 1026), which is listed on the Main Board of the Stock Exchange, on 30 June 2023.

Save as disclosed in this Interim Report, there are no changes to the Directors' information as required to be disclosed pursuant to Rule 13.51B(1) of the Listing Rules.

OTHER INFORMATION

CORPORATE GOVERNANCE

During the six months ended 30 June 2023, the Company has complied with the applicable code provisions of Part 2 of the Corporate Governance Code contained in Appendix 14 to the Listing Rules.

COMPLIANCE WITH THE MODEL CODE FOR SECURITIES TRANSACTIONS BY DIRECTORS OF THE COMPANY

The Company has adopted the Securities Dealing Code containing the provisions set out in the Model Code as set out in Appendix 10 to the Listing Rules, and after having made specific enquiries with regard to securities transactions by the Directors, all Directors have confirmed their compliance with the required standards set out in the Model Code regarding Directors' securities transactions during the six months ended 30 June 2023.

REVIEW OF INTERIM RESULTS

The Audit Committee consists of Dr. Cheung Wai Bun Charles, J.P., Dr. Chan Yue Kwong Michael and Dr. Yau Ka Po, who are independent non-executive Directors. The Group's interim results for the six months ended 30 June 2023, including the accounting principles and practices adopted by the Group, have been reviewed by the Audit Committee.

ENVIRONMENTAL POLICIES AND PERFORMANCE

The Group is committed to fulfilling social responsibility, promoting employee benefits and development, protecting the environment and giving back to community and achieving sustainable growth.

MODERN DENTAL AND THE COMMUNITY

As a global company, the Company is committed to being a company that cares for the community, through engaging in sponsorships, donations, voluntary dental consultation and social services. We aim to provide services to the public and make positive contribution to the society. We will continue to be actively involved in community activities and dedicate our efforts to the future generation with a view to taking up our social responsibility with proactive efforts.

INTERIM CONDENSED CONSOLIDATED STATEMENT OF PROFIT OR LOSS

For the six months ended 30 June 2023

| | | Six months er | Six months ended 30 June | | | |
|---|--------|--|--|--|--|--|
| | Notes | 2023 (Unaudited) HK\$'000 | 2022 (Unaudited) HK\$'000 | | | |
| REVENUE | 4 | 1,601,552 | 1,428,492 | | | |
| Cost of sales | | (734,233) | (733,158) | | | |
| Gross profit Other income and gains Selling and distribution expenses Administrative expenses | 4 | 867,319 8,441 (201,369) (376,054) | 695,334 7,586 (189,994) (363,118) | | | |
| Other operating expenses Finance costs Share of (loss)/profits of an associate | 6 | (1,388) (20,783) (1,208) | (5,762) (8,895) 244 | | | |
| PROFIT BEFORE TAX Income tax expense | 5 7 | 274,958 (64,682) | 135,395 (34,952) | | | |
| PROFIT FOR THE PERIOD | | 210,276 | 100,443 | | | |
| ATTRIBUTABLE TO: Owners of the Company Non-controlling interests | | 211,201 (925) | 99,851 592 | | | |
| | | 210,276 | 100,443 | | | |
| EARNINGS PER SHARE ATTRIBUTABLE TO ORDINARY EQUITY HOLDERS OF THE COMPANY | | 111/00 50 | | | | |
| Basic Diluted | 8 | HK22.13 cents HK22.13 cents | HK10.44 cents HK10.44 cents | | | |

INTERIM CONDENSED CONSOLIDATED STATEMENT OF COMPREHENSIVE INCOME

For the six months ended 30 June 2023

| | Six months ended 30 June | | | |
|--|---------------------------------|---------------------------------|--|--|
| | 2023 (Unaudited) HK\$'000 | 2022 (Unaudited) HK\$'000 | | |
| PROFIT FOR THE PERIOD | 210,276 | 100,443 | | |
| OTHER COMPREHENSIVE LOSS Other comprehensive loss that may be reclassified to profit or loss in subsequent periods: Exchange differences on translation of foreign operations Other comprehensive loss that will not be reclassified to profit or loss in subsequent periods: Change in fair value of equity investments at fair value through other | (5,755) | (112,326) | | |
| comprehensive income, net of tax | (6,332) | (4,776) | | |
| OTHER COMPREHENSIVE LOSS FOR THE PERIOD, NET OF TAX | (12,087) | (117,102) | | |
| TOTAL COMPREHENSIVE INCOME/(LOSS) FOR THE PERIOD | 198,189 | (16,659) | | |
| ATTRIBUTABLE TO: | | | | |
| Owners of the Company | 199,378 | (17,251) | | |
| Non-controlling interests | (1,189) | 592 | | |
| | 198,189 | (16,659) | | |

INTERIM CONDENSED CONSOLIDATED STATEMENT OF FINANCIAL POSITION

As at 30 June 2023

| | Notes | 30 June 2023 (Unaudited) HK\$'000 | 31 December 2022 (Audited) HK\$'000 |
|---|-------|--|--|
| NON-CURRENT ASSETS | | | |
| Property, plant and equipment | 10 | 656,109 | 651,079 |
| Right-of-use assets | | 165,118 | 159,129 |
| Goodwill | 11 | 1,147,444 | 1,132,420 |
| Intangible assets | 12 | 218,293 | 228,203 |
| Investments in an associate | | 2,014 | 3,330 |
| Equity investments designated at fair value through | | | |
| other comprehensive income | 13 | 20,067 | 26,399 |
| Deferred tax assets | | 43,122 | 47,078 |
| Long term prepayments and deposits | 15 | 37,386 | 25,671 |
| | | | |
| Total non-current assets | | 2,289,553 | 2,273,309 |
| CURRENT ASSETS | | | |
| Inventories | | 161,509 | 157,244 |
| Trade receivables | 14 | 615,708 | 565,828 |
| Prepayments, deposits and other receivables | 15 | 90,442 | 82,242 |
| Current tax assets | | 14,831 | 12,715 |
| Pledged deposits | 16 | 3,235 | 3,340 |
| Cash and cash equivalents | 16 | 522,505 | 444,377 |
| Total current assets | | 1,408,230 | 1,265,746 |
| CURRENT LIABILITIES | | | |
| Trade payables | 17 | 69,342 | 75,598 |
| Other payables and accruals | 18 | 214,982 | 218,895 |
| Interest-bearing bank borrowings | 19 | 107,557 | 84,906 |
| Lease liabilities | | 47,404 | 46,242 |
| Tax payable | | 103,391 | 103,742 |
| | | | |
| Total current liabilities | | 542,676 | 529,383 |
| NET CURRENT ASSETS | | 865,554 | 736,363 |
| TOTAL ASSETS LESS CURRENT LIABILITIES | | 3,155,107 | 3,009,672 |

INTERIM CONDENSED CONSOLIDATED STATEMENT OF FINANCIAL POSITION

As at 30 June 2023

| Notes | 30 June 2023 (Unaudited) HK\$'000 | 31 December 2022 (Audited) HK\$'000 |
|--|--|--|
| TOTAL ASSETS LESS CURRENT LIABILITIES | 3,155,107 | 3,009,672 |
| NON-CURRENT LIABILITIES | | |
| Interest-bearing bank borrowings 19 | 539,847 | 545,274 |
| Lease liabilities | 118,025 | 111,768 |
| Deferred tax liabilities | 12,836 192 | 14,131 |
| Other non-current liabilities | 172 | 4,966 |
| Total non-current liabilities | 670,900 | 676,139 |
| NET ASSETS | 2,484,207 | 2,333,533 |
| EQUITY | | |
| Equity attributable to owners of the Company | | |
| Share capital 20 | 74,012 | 74,012 |
| Treasury shares | (5,562) | (39) |
| Reserves | 2,403,365 | 2,245,979 |
| | | |
| | 2,471,815 | 2,319,952 |
| Non-controlling interests | 12,392 | 13,581 |
| TOTAL EQUITY | 2,484,207 | 2,333,533 |

INTERIM CONDENSED CONSOLIDATED STATEMENT OF CHANGES IN EQUITY

For the six months ended 30 June 2023

| | Attributable to owners of the Company | | | | | | | | | | |
|-----------------------------------|---------------------------------------|----------|----------|-----------|----------|-------------|-------------|------------|-----------|-------------|-----------|
| | | | | | | | Assets | | | Non- | |
| | Share | Share | Treasury | Statutory | Capital | Exchange | revaluation | Retained | | controlling | Total |
| | capital | premium | shares | reserve | reserve | reserve | reserve | profits | Total | interests | equity |
| | HK\$'000 | HK\$'000 | HK\$'000 | HK\$'000 | HK\$'000 | HK\$'000 | HK\$'000 | HK\$'000 | HK\$'000 | HK\$'000 | HK\$'000 |
| At 1 January 2023 (audited) | 74,012 | 443,545 | (39) | 25,970 | 556,597 | (306,597) | (13,060) | 1,539,524 | 2,319,952 | 13,581 | 2,333,533 |
| Profit for the period | _ | _ | _ | _ | _ | _ | _ | 211,201 | 211,201 | (925) | 210,276 |
| Other comprehensive loss | | | | | | | | | | | |
| for the period: | | | | | | | | | | | |
| Exchange differences on | | | | | | | | | | | |
| translation of foreign operations | _ | _ | _ | _ | _ | (5,491) | _ | _ | (5,491) | (264) | (5,755) |
| Change in fair value of | | | | | | | | | | | |
| equity investments at fair | | | | | | | | | | | |
| value through other | | | | | | | | | | | |
| comprehensive income, net of tax | _ | _ | _ | _ | - | _ | (6,332) | _ | (6,332) | _ | (6,332) |
| | | | | | | | | | | | |
| Total comprehensive income/(loss) | | | | | | | | | | | |
| for the period | _ | _ | _ | _ | _ | (5,491) | (6,332) | 211,201 | 199,378 | (1,189) | 198,189 |
| Transfer from retained earnings | _ | _ | _ | 1,679 | _ | _ | _ | (1,679) | _ | _ | _ |
| 2022 final dividend | _ | (41,992) | _ | _ | _ | _ | _ | _ | (41,992) | _ | (41,992) |
| Shares repurchased (note 20(b)) | - | - | (5,523) | - | - | - | - | - | (5,523) | _ | (5,523) |
| | | | | | | | | | | | |
| At 30 June 2023 (unaudited) | 74,012 | 401,553# | (5,562) | 27,649# | 556,597# | (312,088) # | (19,392)# | 1,749,046# | 2,471,815 | 12,392 | 2,484,207 |

INTERIM CONDENSED CONSOLIDATED STATEMENT OF CHANGES IN EQUITY

For the six months ended 30 June 2023

| | Attributable to owners of the Company | | | | | | | | | | |
|-----------------------------------|---------------------------------------|------------------------------|--------------------------------|----------------------------------|--------------------------------|---------------------------------|------------------------------------|---------------------------------|-------------------|--------------------------------------|-----------------------------|
| | | | | | | | Assets | | | Non- | |
| | Share capital HK\$'000 | Share premium HK\$'000 | Treasury shares HK\$'000 | Statutory reserve HK\$'000 | Capital reserve HK\$'000 | Exchange reserve HK\$'000 | revaluation reserve HK\$'000 | Retained profits HK\$'000 | Total HK\$'000 | controlling interests HK\$'000 | Total equity HK\$'000 |
| At 1 January 2022 (audited) | 74,163 | 489,094 | (39) | 23,046 | 556,446 | (151,769) | _ | 1,357,508 | 2,348,449 | 10,211 | 2,358,660 |
| Profit for the period | _ | _ | _ | _ | _ | _ | _ | 99,851 | 99,851 | 592 | 100,443 |
| Other comprehensive loss | | | | | | | | | | | |
| for the period: | | | | | | | | | | | |
| Exchange differences on | | | | | | | | | | | |
| translation of foreign operations | _ | _ | _ | _ | _ | (112,326) | _ | _ | (112,326) | _ | (112,326) |
| Change in fair value of | | | | | | | | | | | |
| equity investments at fair | | | | | | | | | | | |
| value through other | | | | | | | | | | | |
| comprehensive income, net of tax | _ | _ | _ | _ | | _ | (4,776) | _ | (4,776) | _ | (4,776) |
| Total comprehensive income/(loss) | | | | | | | | | | | |
| for the period | _ | _ | _ | _ | _ | (112,326) | (4,776) | 99,851 | (17,251) | 592 | (16,659) |
| Transfer from retained earnings | _ | _ | _ | 1,237 | _ | _ | _ | (1,237) | _ | _ | _ |
| 2021 final dividend | _ | (42,105) | _ | _ | _ | _ | _ | _ | (42,105) | _ | (42,105) |
| Capital contribution by | | | | | | | | | | | |
| non-controlling shareholders | _ | _ | _ | _ | _ | _ | _ | _ | _ | 1,850 | 1,850 |
| Acquisition of a subsidiary | _ | _ | _ | _ | _ | _ | _ | | | 169 | 169 |
| At 30 June 2022 (unaudited) | 74,163 | 446,989# | (39) | 24,283# | 556,446# | (264,095)# | (4,776)# | 1,456,122# | 2,289,093 | 12,822 | 2,301,915 |

These reserve accounts comprise the consolidated reserves of approximately HK\$2,403,365,000 (unaudited) (30 June 2022: HK\$2,214,969,000 (unaudited)) in the interim condensed consolidated statements of financial position.

INTERIM CONDENSED CONSOLIDATED STATEMENT OF CASH FLOWS

For the six months ended 30 June 2023

| | | Six months ended 30 June | | |
|---|-------|--------------------------|-------------|--|
| | Notes | 2023 | 2022 | |
| | | (Unaudited) | (Unaudited) | |
| | | HK\$'000 | HK\$'000 | |
| CASH FLOWS FROM OPERATING ACTIVITIES | | | | |
| Profit before tax | | 274,958 | 135,395 | |
| Adjustments for: | | | | |
| Finance costs | 6 | 20,783 | 8,895 | |
| Bank interest income | 4,5 | (330) | (893) | |
| Loss/(gains) on disposal of items of property, plant and equipment, net | 4,5 | 792 | (616) | |
| Write-off of property, plant and equipment | 5 | 43 | 33 | |
| Gains on lease modification, net | 5 | (706) | _ | |
| Depreciation and amortisation | 5 | 74,343 | 72,532 | |
| Remeasurement loss on contingent consideration | 5 | 132 | _ | |
| Share of loss/(profits) of an associate | | 1,208 | (244) | |
| | | | | |
| | | 371,223 | 215.102 | |
| Increase in inventories | | (5,328) | (21,987) | |
| Increase in trade receivables | | (53,424) | (63.115) | |
| Increase in prepayments, deposits and other receivables | | (20,331) | (17,643) | |
| Increase in amounts due from related parties | | (5) | (1,141) | |
| (Decrease)/increase in trade payables | | (6,444) | 2,178 | |
| (Decrease)/increase in other payables and accruals | | (7,650) | 12,386 | |
| Increase/(decrease) in amount due to a related party | | 55 | (7) | |
| | | | | |
| Cash generated from operations | | 278,096 | 125,773 | |
| Interest received | | 330 | 893 | |
| Income tax paid | | (64,143) | (69,743) | |
| | | | | |
| Net cash flows from operating activities | | 214,283 | 56,923 | |

INTERIM CONDENSED CONSOLIDATED STATEMENT OF CASH FLOWS

For the six months ended 30 June 2023

| | | Six months e | nded 30 June |
|---|-------|--------------|--------------|
| | Notes | 2023 | 2022 |
| | | (Unaudited) | (Unaudited) |
| | | HK\$'000 | HK\$'000 |
| CASH FLOWS FROM INVESTING ACTIVITIES | | | |
| Purchases of items of property, plant and equipment and intangible assets | | (57,052) | (101,211) |
| Proceeds from disposal of items of property, plant and equipment | | 378 | 3,818 |
| Decrease in pledged deposits | 16 | 105 | 1,437 |
| Purchase of equity investment designated at fair value through other | | | |
| comprehensive income | | _ | (39,459) |
| Acquisition of a subsidiary | | _ | (817) |
| | | | |
| Net cash flows used in investing activities | | (56,569) | (136,232) |
| | | | |
| CASH FLOWS FROM FINANCING ACTIVITIES | | | |
| New bank borrowings | | 62,250 | 73,000 |
| Repayment of bank borrowings | | (44,624) | (155,052) |
| Dividend paid | | (41,992) | (42,105) |
| Interest paid | | (16,770) | (5,445) |
| Repurchases of shares | | (5,523) | _ |
| Payment for the principal portion of lease liabilities | | (24,238) | (25,699) |
| Payment for the interest portion of lease liabilities | | (3,721) | (2,352) |
| Capital contribution by non-controlling shareholders | | _ | 1,850 |
| Net cash flows used in financing activities | | (74,618) | (155,803) |
| | | | |
| NET INCREASE/(DECREASE) IN CASH AND CASH EQUIVALENTS | | 83,096 | (235,112) |
| Effect of foreign exchange rate changes, net | | (4,968) | (13,511) |
| Cash and cash equivalents at beginning of period | | 444,377 | 633,157 |
| | | | |
| CASH AND CASH EQUIVALENTS AT END OF PERIOD | | 522,505 | 384,534 |
| ANALYSIS OF BALANCES OF CASH AND CASH EQUIVALENTS | | | |
| Cash and bank balances | 16 | 522,435 | 384,468 |
| Non-pledged time deposits with original maturity of | 10 | 322,433 | 304,400 |
| less than three months when acquired | 16 | 70 | 66 |
| tess than three months when dequired | 10 | 7.0 | |
| Cash and cash equivalents as stated in the interim | | | |
| condensed consolidated statement of financial position | 16 | 522,505 | 384,534 |

30 June 2023

1. CORPORATE AND GROUP INFORMATION

Modern Dental Group Limited (the "**Company**") was incorporated as an exempted company with limited liability in the Cayman Islands on 5 July 2012 under the Companies Law, Cap. 22 (Law 3 of 1961, as consolidated and revised). The Company's registered office address is Cricket Square, Hutchins Drive, P.O. Box 2681, Grand Cayman KY1-1111, Cayman Islands. The Company and its subsidiaries (collectively referred to as the "**Group**") are principally engaged in the production and distribution of dental prosthetic devices.

2.1 BASIS OF PREPARATION

The interim condensed consolidated financial statements for the six months ended 30 June 2023 have been prepared in accordance with the applicable disclosure provisions of the Rules Governing the Listing of Securities on the Main Board of The Stock Exchange of Hong Kong Limited ("**Listing Rules**"), including compliance with International Accounting Standard ("**IAS**") 34 Interim Financial Reporting.

This interim financial report contains condensed consolidated financial statements and selected explanatory notes. The notes include an explanation of events and transactions that are significant to an understanding of the changes in financial position and performance of Modern Dental Group Limited and its subsidiaries since the 2022 annual financial statements. The interim condensed consolidated financial statements and notes thereon do not include all of the information required for a full set of annual consolidated financial statements prepared in accordance with International Financial Reporting Standards ("**IFRSs**"), and should be read in conjunction with the Group's annual consolidated financial statements as at 31 December 2022.

The interim condensed consolidated financial statements are unaudited, but have been reviewed by the Audit Committee of the Company.

30 June 2023

2.2 CHANGES IN ACCOUNTING POLICIES

The accounting policies adopted in the preparation of the interim condensed consolidated financial statements are consistent with those followed in the preparation of the Group's annual consolidated financial statements for the year ended 31 December 2022, except for the adoption of following new and revised standards for the first time for the current period's financial statements.

IFRS 17 Insurance Contracts
Amendments to IFRS 17 Insurance Contracts

Amendments to IFRS 17 Initial Application of IFRS 17 and IFRS 9 – Comparative Information

Amendments to IFRS 3 Reference to the Conceptual Framework

Amendments to IAS 8 Definition of Accounting Estimates

Amendments to IAS 12 Deferred Tax related to Assets and Liabilities arising from a

Single Transaction

Amendments to IAS 12 International Tax Reform – Pillar Two Model Rules

The adoption of these revised IASs and IFRSs did not have any significant effect on the financial position or performance of the Group.

2.3 SIGNIFICANT ACCOUNTING JUDGEMENTS AND ESTIMATES

The preparation of the interim condensed consolidated financial statements requires management to make judgements, estimates and assumptions that affect the reported amounts of revenues, expenses, assets and liabilities and their accompanying disclosures, and the disclosure of contingent liabilities. Uncertainty about these assumptions and estimates could result in outcomes that could require a material adjustment to the carrying amounts of the assets or liabilities affected in the future.

30 June 2023

3. OPERATING SEGMENT INFORMATION

For management purposes, the Group is organised into business units based on their products and services and has three reportable operating segments as follows:

- (a) The fixed prosthetic devices segment is a supplier of restorative dental procedures, such as crowns, bridges and implants.
- (b) The removable prosthetic devices segment produces full dentures and partial dentures. Dentures can be further classified as dentures with metal frameworks and dentures without metal frameworks.
- (c) The "others" segment comprises, principally, orthodontic devices (including clear aligner), sport guards and anti-snoring devices, raw materials, dental equipment, the service of educational events and seminars rendered.

Management monitors the revenue and cost of the Group's operating segments separately for the purpose of making decisions about resources allocation and performance assessment. Segment performance is evaluated based on reportable segment gross profit.

Intersegment sales and transfers are transacted with reference to the selling prices used for sales made to third parties at the then prevailing market prices.

| | Six months ended 30 June | | | | | | |
|------------------------------|--------------------------|---------------|--------------|-----------|---------------|--------------|--|
| | | 2023 | | | 2022 | | |
| | | (unaudited) | | | (unaudited) | | |
| | Revenue | Cost of sales | Gross profit | Revenue | Cost of sales | Gross profit | |
| | HK\$'000 | HK\$'000 | HK\$'000 | HK\$'000 | HK\$'000 | HK\$'000 | |
| Fixed prosthetic devices | 1,014,260 | 441,491 | 572,769 | 924,056 | 451,564 | 472,492 | |
| Removable prosthetic devices | 350,576 | 157,565 | 193,011 | 262,289 | 133,110 | 129,179 | |
| Others | 236,716 | 135,177 | 101,539 | 242,147 | 148,484 | 93,663 | |
| | | | | | | | |
| Total | 1,601,552 | 734,233 | 867,319 | 1,428,492 | 733,158 | 695,334 | |

30 June 2023

3. OPERATING SEGMENT INFORMATION (CONTINUED)

GEOGRAPHICAL INFORMATION

(A) REVENUE FROM EXTERNAL CUSTOMERS

| | Six months e | Six months ended 30 June | | |
|---------------|--------------|--------------------------|--|--|
| | 2023 | 2022 | | |
| | (Unaudited) | (Unaudited) | | |
| | HK\$'000 | HK\$'000 | | |
| Europe | 710,045 | 616,430 | | |
| North America | 393,656 | 362,448 | | |
| Greater China | 351,203 | 319,239 | | |
| Australia | 124,257 | 112,867 | | |
| Others | 22,391 | 17,508 | | |
| | | | | |
| | 1,601,552 | 1,428,492 | | |

The revenue information above is based on the locations of the customers.

(B) NON-CURRENT ASSETS

| | 30 June 2023 (Unaudited) HK\$'000 | 31 December 2022 (Audited) HK\$'000 |
|---------------|--|--|
| Europe | 768,430 | 736,039 |
| Greater China | 558,579 | 570,528 |
| North America | 524,783 | 535,805 |
| Australia | 290,685 | 300,295 |
| Others | 103,954 | 83,564 |
| | | |
| | 2,246,431 | 2,226,231 |

The non-current assets information above is based on the locations of the assets and excludes deferred tax assets.

30 June 2023

4. REVENUE, OTHER INCOME AND GAINS

Revenue represents the net invoiced value of goods sold, after allowances for returns and trade discounts. An analysis of revenue, other income and gains is as follows:

| | Six months er | nded 30 June |
|--|---------------------------------|---------------------------------|
| | 2023 (Unaudited) HK\$'000 | 2022 (Unaudited) HK\$'000 |
| Revenue | | |
| Sale of goods transferred at a point in time | 1,601,552 | 1,428,492 |
| Other income | | |
| Bank interest income | 330 | 893 |
| Foreign exchange gains, net | 1,957 | _ |
| Government subsidies* | 1,249 | 2,755 |
| Others | 4,199 | 3,322 |
| | 7,735 | 6,970 |
| Gains | | |
| Gains on lease modification, net | 706 | _ |
| Gains on disposal of items of property, plant and equipment, net | _ | 616 |
| | 706 | 616 |
| Other income and gains | 8,441 | 7,586 |

^{*} Government subsidies contain the stabilisation subsidy and special fund of self-independent innovation industry from the government. There are no unfulfilled conditions or contingencies relating to these subsidies.

30 June 2023

5. PROFIT BEFORE TAX

The Group's profit before tax is arrived at after charging/(crediting):

| | | Six months ended 30 June | | |
|---|-------|--------------------------|-------------|--|
| | | 2023 | 2022 | |
| | | (Unaudited) | (Unaudited) | |
| | Notes | HK\$'000 | HK\$'000 | |
| Cost of inventories sold# | | 734,233 | 733,158 | |
| Depreciation of right-of-use assets | | 25,961 | 25,281 | |
| Depreciation of property, plant and equipment | 10 | 35,834 | 34,571 | |
| Amortisation of intangible assets | 12 | 12,548 | 12,680 | |
| Lease payments not included in the measurement of lease liabilities | | 6,834 | 3,746 | |
| Research and development costs## | | 24,974 | 22,779 | |
| Auditors' remuneration | | 5,641 | 4,956 | |
| Employee benefit expense (including directors' and | | | | |
| chief executive's remuneration): | | | | |
| Wages and salaries* | | 639,023 | 619,014 | |
| Pension scheme contributions | | 86,335 | 84,461 | |
| | | | | |
| | | 725,358 | 703,475 | |
| | | | | |
| Bank interest income | 4 | (330) | (893) | |
| Loss/(gains) on disposal of items of property, plant and equipment, net** | 4 | 792 | (616) | |
| Write-off of property, plant and equipment** | 10 | 43 | 33 | |
| Gains on lease modification, net** | 4 | (706) | _ | |
| Allowance for impairment of trade receivables, net | 14 | 4,636 | 4,699 | |
| Foreign exchange (gains)/loss, net** | 4 | (1,957) | 5,151 | |
| Remeasurement loss on contingent consideration** | 25 | 132 | _ | |

- Cost of inventories sold includes HK\$440,993,000 (unaudited) (six months ended 30 June 2022: HK\$433,600,000 (unaudited)) relating to employee benefit expense, lease payments not included in the measurement of lease liabilities and depreciation, which are also included in the respective total amounts disclosed above for each of these types of expenses.
- Research and development costs includes HK\$20,376,000 (unaudited) (six months ended 30 June 2022: HK\$18,777,000 (unaudited)) relating to employee benefit expense, lease payments not included in the measurement of lease liabilities and depreciation, which are also included in the respective total amounts disclosed above for each of these types of expenses.
- The amount has been net-off with government subsidies of Nil (unaudited) (six months ended 30 June 2022: HK\$1,096,000 (unaudited)) under COVID-19 related employment support schemes. There were no unfulfilled conditions or contingencies relating to these subsidies.
- Gains on disposal of items of property, plant and equipment, net, gains on lease modification, net and foreign exchange gains, net are included in "other income and gains" in the interim condensed consolidated statements of profit or loss. Loss on disposal of items of property, plant and equipment, net, write-off of property, plant and equipment, foreign exchange loss, net and remeasurement loss on contingent consideration are included in "other operating expenses" in the interim condensed consolidated statements of profit or loss.

30 June 2023

6. FINANCE COSTS

| | Six months e | Six months ended 30 June | | |
|--|---------------------------------|---------------------------------|--|--|
| | 2023 (Unaudited) HK\$'000 | 2022 (Unaudited) HK\$'000 | | |
| Interest on bank loans, overdrafts and other loans | 16,770 | 5,445 | | |
| Interest on lease liabilities | 3,721 | 2,353 | | |
| Finance charges on bank loans | 292 | 1,097 | | |
| | | | | |
| | 20,783 | 8,895 | | |

7. INCOME TAX EXPENSE

The Group calculates the income tax expense for the period using the tax rate that would be applicable to the expected total annual earnings. The major components of income tax expense in the interim condensed consolidated statement of profit or loss are:

| | Six months ended 30 June | | |
|---------------------------------|---------------------------------|---------------------------------|--|
| | 2023 (Unaudited) HK\$'000 | 2022 (Unaudited) HK\$'000 | |
| Current – Hong Kong | 32,713 | 13,144 | |
| Current – Elsewhere | 28,964 | 23,124 | |
| Deferred | 3,005 | (1,316) | |
| | | | |
| Total tax charge for the period | 64,682 | 34,952 | |

8. EARNINGS PER SHARE ATTRIBUTABLE TO ORDINARY EQUITY HOLDERS OF THE COMPANY

The calculation of the basic earnings per share amount is based on the profit for the six months ended 30 June 2023 and 2022 attributable to ordinary equity holders of the Company, and the weighted average number of ordinary shares in issue during the period.

The calculation of the diluted earnings per share amount is based on the profit for the six months ended 30 June 2023 and 2022 attributable to ordinary equity holders of the Company. The weighted average number of ordinary shares used in the calculation is the number of ordinary shares in issue during the period, as used in the basic earnings per share calculation.

30 June 2023

8. EARNINGS PER SHARE ATTRIBUTABLE TO ORDINARY EQUITY HOLDERS OF THE COMPANY (CONTINUED)

The Group had no potentially dilutive ordinary shares in issue during the six months ended 30 June 2023 and 2022. The calculations of basic and diluted earnings per share are based on:

| | Six months ended 30 June | | |
|--|--------------------------|-------------|--|
| | 2023 | 2022 | |
| | (Unaudited) | (Unaudited) | |
| | HK\$'000 | HK\$'000 | |
| Earnings | | | |
| Profit attributable to ordinary equity holders of the Company, | | | |
| used in the basic and diluted earnings per share calculation | 211,201 | 99,851 | |

| | Number of shares Six months ended 30 June | | |
|--|--|-------------|--|
| | 2023 20 (Unaudited) (Unaudi | | |
| <u>Shares</u> | | | |
| Weighted average number of ordinary shares in issue during the period used in the basic and diluted earnings per share calculation | 954,181,933 | 956,442,955 | |

9. DIVIDENDS

| | Six months ended 30 June | |
|------------------|--------------------------|-------------|
| | 2023 | 2022 |
| | (Unaudited) | (Unaudited) |
| | HK\$'000 | HK\$'000 |
| Interim dividend | 57,299 | 35,407 |

The Board declared an interim dividend of HK6.0 cents per share for the six months ended 30 June 2023 (six months ended 30 June 2022: HK3.7 cents). The interim dividend is not recognised as a liability as at 30 June 2023 because they have been declared after the end of the reporting period.

In 2023, the calculation of the interim dividend is based on 954,991,000 (six month ended 30 June 2022: 956,941,000) ordinary shares in issue.

30 June 2023

10. PROPERTY, PLANT AND EQUIPMENT

| | 30 June 2023 (Unaudited) HK\$'000 | 31 December 2022 (Audited) HK\$'000 |
|--|--|--|
| Carrying amount at 1 January | 651,079 | 586,980 |
| Additions | 55,287 | 182,724 |
| Acquisition of subsidiaries during the year | _ | 1,788 |
| Disposals | (1,170) | (7,083) |
| Write-off | (43) | (115) |
| Depreciation provided during the period/year | (35,834) | (70,902) |
| Exchange realignment | (13,210) | (42,313) |
| | | |
| Carrying amount at 30 June/31 December | 656,109 | 651,079 |

11. GOODWILL

| | 30 June 2023 (Unaudited) HK\$'000 | 31 December 2022 (Audited) HK\$'000 |
|---|--|--|
| Carrying amount at 1 January | 1,132,420 | 1,185,682 |
| Acquisition of subsidiaries during the year | _ | 3,555 |
| Exchange realignment | 15,024 | (56,817) |
| | | |
| Carrying amount at 30 June/31 December | 1,147,444 | 1,132,420 |

30 June 2023

12. INTANGIBLE ASSETS

| | 30 June 2023 (Unaudited) HK\$'000 | 31 December 2022 (Audited) HK\$'000 |
|--|--|--|
| Carrying amount at 1 January | 228,203 | 255,178 |
| Additions | 1,765 | 2,643 |
| Acquisition of subsidiaries during the year | _ | 7,421 |
| Amortisation provided during the period/year | (12,548) | (26,404) |
| Exchange realignment | 873 | (10,635) |
| | | |
| Carrying amount at 30 June/31 December | 218,293 | 228,203 |

13. EQUITY INVESTMENTS DESIGNATED AT FAIR VALUE THROUGH OTHER COMPREHENSIVE INCOME

| | 30 June | 31 December |
|---|-------------|-------------|
| | 2023 | 2022 |
| | (Unaudited) | (Audited) |
| | HK\$'000 | HK\$'000 |
| Listed equity investments in Hong Kong, at fair value | | |
| Arrail Group Limited | 20,067 | 26,399 |

The above equity investments were irrevocably designated at fair value through other comprehensive income as the Group considers these investments to be strategic in nature.

30 June 2023

14. TRADE RECEIVABLES

| | 30 June | 31 December |
|-------------------|-------------|-------------|
| | 2023 | 2022 |
| | (Unaudited) | (Audited) |
| | HK\$'000 | HK\$'000 |
| Trade receivables | 656,578 | 602,880 |
| Impairment | (40,870) | (37,052) |
| | | |
| | 615,708 | 565,828 |

The Group normally allows credit terms of 30 to 90 days to established customers, and extends credit terms up to 180 days for major customers. The Group seeks to maintain strict control over its outstanding receivables. Overdue balances are reviewed regularly by senior management. In view of the aforementioned and the fact that the Group's trade receivables relate to a large number of diversified customers, there is no significant concentration of credit risk. The Group does not hold any material collateral or other credit enhancements over its trade receivable balances. Trade receivables are non-interest-bearing.

An ageing analysis of the trade receivables as at 30 June 2023 and 31 December 2022, based on the invoice date and net of loss allowance, is as follows:

| | 30 June | 31 December |
|--------------------|---------------------|-----------------------|
| | 2023 (Unaudited) | 2022 |
| | HK\$'000 | (Audited) HK\$'000 |
| Within 1 month | 320,092 | 250,072 |
| 1 to 2 months | 68,431 | 92,981 |
| 2 to 3 months | 53,934 | 48,950 |
| 3 months to 1 year | 140,988 | 138,791 |
| Over 1 year | 32,263 | 35,034 |
| | | |
| | 615,708 | 565,828 |

30 June 2023

14. TRADE RECEIVABLES (CONTINUED)

The movements in provision for impairment of trade receivables are as follows:

| | 30 June 2023 | 31 December 2022 |
|-------------------------------------|-----------------|---------------------|
| | (Unaudited) | (Audited) |
| | HK\$'000 | HK\$'000 |
| At 1 January | 37,052 | 34,919 |
| Impairment loss, net (note 5) | 4,636 | 8,315 |
| Amount written off as uncollectible | (449) | (4,599) |
| Exchange realignment | (369) | (1,583) |
| | | |
| At 30 June/31 December | 40,870 | 37,052 |

15. PREPAYMENTS, DEPOSITS AND OTHER RECEIVABLES

| | 30 June 2023 (Unaudited) HK\$'000 | 31 December 2022 (Audited) HK\$'000 |
|---------------------------------------|--|--|
| Current | | |
| Prepayments | 53,824 | 51,391 |
| Deposits and other receivables | 36,495 | 30,733 |
| Due from related parties (note 24(3)) | 123 | 118 |
| | | |
| | 90,442 | 82,242 |
| | | |
| Non-current | | |
| Prepayments | 7,590 | 1,182 |
| Deposits | 29,796 | 24,489 |
| | | |
| | 37,386 | 25,671 |

30 June 2023

16. CASH AND CASH EQUIVALENTS AND PLEDGED DEPOSITS

| | 30 June 2023 (Unaudited) HK\$'000 | 31 December 2022 (Audited) HK\$'000 |
|---------------------------|--|--|
| Cash and bank balances | 522,435 | 444,310 |
| Time deposits | 3,305 | 3,407 |
| | | |
| | 525,740 | 447,717 |
| Less: Pledged deposits | (3,235) | (3,340) |
| | | |
| Cash and cash equivalents | 522,505 | 444,377 |

17. TRADE PAYABLES

An ageing analysis of the trade payables as at 30 June 2023 and 31 December 2022, based on the invoice date, is as follows:

| | 30 Juno 2023 (Unaudited HK\$*000 | 2022 (Audited) |
|----------------|---|----------------|
| Within 1 month | 43,689 | 59,856 |
| 1 to 2 months | 14,534 | 8,938 |
| 2 to 3 months | 5,689 | 5,170 |
| Over 3 months | 5,434 | 1,634 |
| | | |
| | 69,342 | 75,598 |

The trade payables are unsecured, non-interest-bearing and are normally repayable within one to three months or on demand. The carrying amounts of trade payables approximate to their fair values due to their relatively short maturity terms.

30 June 2023

18. OTHER PAYABLES AND ACCRUALS

| | | 30 June 2023 (Unaudited) | 31 December 2022 (Audited) |
|--------------------------------------|-------|--------------------------------|----------------------------------|
| | Notes | HK\$'000 | HK\$'000 |
| Current | | | |
| Contract liabilities | | 5,620 | 6,314 |
| Deferred revenue | | 4,199 | 4,609 |
| Contingent consideration | 25 | 3,371 | 3,276 |
| Accruals | | 155,120 | 142,174 |
| Other payables | | 40,035 | 60,740 |
| Consideration payable | | 1,730 | 1,730 |
| Due to a non-controlling shareholder | (a) | 4,800 | _ |
| Due to a related party | 24(3) | 107 | 52 |
| | | 214,982 | 218,895 |
| | | 214,702 | 210,073 |
| Other non-current liabilities | | | |
| Deferred revenue | | 192 | 166 |
| Due to a non-controlling shareholder | (a) | _ | 4,800 |
| | | | |
| | | 192 | 4,966 |

Notes:

⁽a) The balance is unsecured, non-interest bearing and repayable within 1 year (unaudited). (31 December 2022 (audited): 2 years)

⁽b) Other payables, consideration payable and accruals are unsecured and non-interest bearing. The carrying amount of other payable, consideration payable and accruals approximate to their fair values, except for amount due to a non-controlling shareholder mentioned in note (a).

30 June 2023

19. INTEREST-BEARING BANK BORROWINGS

| | | 30 June 2023 (Unaudited) | | 3 | 31 December 2022 | |
|---------------------|----------------|-----------------------------|----------|----------------|------------------|----------|
| | Effective/ | (Unaudited) | | Effective/ | (Audited) | |
| | contractual | | | contractual | | |
| | interest | | | interest | | |
| | rate (%) | Maturity | HK\$'000 | rate (%) | Maturity | HK\$'000 |
| Current | | | | | | |
| Bank loan – secured | Base Financing | | | Base Financing | | |
| | Rate+3.50 | On demand | 96 | Rate+3.50 | On demand | 133 |
| Current portion of | Hong Kong | | | | | |
| long term bank | Interbank | | | | | |
| loans – secured | Offered Rate | | | | | |
| | ("HIBOR")+1.60 | 2023-2024 | 107,461 | HIBOR+1.60 | 2023 | 84,773 |
| | | | | | | |
| | | | 107,557 | | | 84,906 |
| | | | | | | |
| Non-current | | | | | | |
| Long term bank | | | | | | |
| loans – secured | HIBOR+1.60 | 2024-2027 | 539,847 | HIBOR+1.60 | 2024-2027 | 545,274 |
| | | | | | | |
| | | | 539,847 | | | 545,274 |
| | | | | | | |
| | | | 647,404 | | | 630,180 |

30 June 2023

19. INTEREST-BEARING BANK BORROWINGS (CONTINUED)

| | 30 June | 31 December |
|--|-------------|-------------|
| | 2023 | 2022 |
| | (Unaudited) | (Audited) |
| | HK\$'000 | HK\$'000 |
| Analysed into: | | |
| Bank loans repayable: | | |
| Within one year or on demand | 107,557 | 84,906 |
| In the second year | 127,193 | 105,647 |
| In the third to fifth years, inclusive | 412,654 | 439,627 |
| | | |
| | 647,404 | 630,180 |

Notes:

- (a) As at 30 June 2023 (unaudited) and 31 December 2022 (audited), all bank borrowings are secured by the corporate guarantees of the Company and certain of its subsidiaries.
- (b) As at 30 June 2023 (unaudited), the Group's bank borrowings are denominated in HK\$ and MYR amounted HK\$647,308,000 and HK\$96,000, respectively.

As at 31 December 2022 (audited), the Group's bank borrowings are denominated in HK\$ and MYR amounted HK\$630,047,000 and HK\$133,000, respectively.

20. SHARE CAPITAL

| | 30 June 2023 (Unaudited) US\$'000 | 31 December 2022 (Audited) US\$'000 |
|--|--|--|
| Shares | | |
| Issued and fully paid: | | |
| 954,991,000 (31 December 2022: 954,991,000) ordinary shares of US\$0.01 each | 9,550 | 9,550 |
| | | |
| Equivalent to HK\$'000 | 74,012 | 74,012 |

30 June 2023

20. SHARE CAPITAL (CONTINUED)

A summary of movements in the Company's share capital is as follows:

| | Notes | Number of shares in issue | Share capital HK\$'000 | Treasury shares HK\$'000 | Share premium HK\$'000 | Total HK\$'000 |
|-----------------------------|-------|---------------------------------|------------------------------|--------------------------------|------------------------------|-------------------|
| At 1 January 2022 (audited) | | 956,941,000 | 74,163 | (39) | 489,094 | 563,218 |
| 2021 final dividend | | _ | _ | _ | (42,105) | (42,105) |
| Shares repurchased | (a) | _ | _ | (3,595) | _ | (3,595) |
| Shares cancelled | (a) | (1,950,000) | (151) | 3,595 | (3,444) | _ |
| At 31 December 2022 and | | | | | | |
| 1 January 2023 (audited) | | 954,991,000 | 74,012 | (39) | 443,545 | 517,518 |
| 2022 final dividend | | _ | _ | _ | (41,992) | (41,992) |
| Shares repurchased | (b) | _ | _ | (5,523) | _ | (5,523) |
| At 30 June 2023 (unaudited) | | 954,991,000 | 74,012 | (5,562) | 401,553 | 470,003 |

Notes:

- (a) On 24 May 2022, the Company's shareholders granted a general mandate (the "Repurchase Mandate 2022") to the directors of the Company to repurchase shares of the Company at the annual general meeting. Pursuant to the Repurchase Mandate 2022, the Company is allowed to repurchase up to 95,694,100 shares, being 10% of the total number of issued shares of the Company as at the date of the general meeting, on the Hong Kong Stock Exchange.
 - For the year ended 31 December 2022, the Company repurchased 1,950,000 of its ordinary shares on the Hong Kong Stock Exchange at an aggregate consideration of HK\$3,595,000 (before expenses). All of 1,950,000 repurchased ordinary shares of HK\$3,595,000 (before expenses) were cancelled during the year ended 31 December 2022.
- (b) On 30 May 2023, the Company's shareholders granted a general mandate (the "Repurchase Mandate 2023") to the directors of the Company to repurchase shares of the Company at the annual general meeting. Pursuant to the Repurchase Mandate 2023, the Company is allowed to repurchase up to 95,499,100 shares, being 10% of the total number of issued shares of the Company as at the date of the general meeting, on the Hong Kong Stock Exchange.
 - For the six months ended 30 June 2023, the Company repurchased 2,048,000 of its ordinary shares on the Hong Kong Stock Exchange at an aggregate consideration of HK\$5,523,000 (before expenses). All of the repurchased ordinary shares were recognised as treasury shares as at 30 June 2023.

30 June 2023

21. PRE-IPO RESTRICTED SHARE UNIT SCHEME

The Company operates a pre-IPO restricted share unit scheme (the "**Pre-IPO RSU Scheme**") for the purpose of providing incentives and rewards to eligible participants who contribute to the success of the Group's operations. The Pre-IPO RSU Scheme shall be subject to the administration of the board of directors (the "**Board**") and the Board may delegate the authority to an award committee (the "**Award Committee**"). Eligible participants of the Pre-IPO RSU Scheme include the Company's directors, other employees of the Group and any other person selected by the Board or the Award Committee from time to time. The Pre-IPO RSU Scheme became effective on 19 June 2015 and, unless otherwise cancelled or amended, will remain in force for 10 years from that date.

The offer of a grant of RSUs may be accepted within the time period and in a manner prescribed in the grant letter. The Board or the Award Committee (if authority is delegated) has the sole discretion to determine the vesting schedule and vesting criteria (if any) for any grant of award(s) to any grantee, which may also be adjusted and re-determined by the Board or the Award Committee from time to time. RSUs do not confer rights on the holders to dividends or to vote at shareholders' meetings.

No RSUs were granted, vested and lapsed under the Pre-IPO RSU Scheme during the six months ended 30 June 2023 and 2022, and no RSUs were outstanding under the Pre-IPO RSU Scheme as at 30 June 2023 and 31 December 2022.

22. CONTINGENT LIABILITIES

The Group had no significant contingent liabilities as at 30 June 2023 and 31 December 2022.

23. COMMITMENTS

| | 30 June | 31 December |
|-----------------------------------|-------------|-------------|
| | 2023 | 2022 |
| | (Unaudited) | (Audited) |
| | HK\$'000 | HK\$'000 |
| Contracted, but not provided for: | | |
| Leasehold improvement | _ | 90 |
| Land and buildings | 87,600 | 53,461 |
| | | |
| | 87,600 | 53,551 |

30 June 2023

24. RELATED PARTY TRANSACTIONS

(1) TRANSACTIONS WITH RELATED PARTIES

In addition to the transactions detailed elsewhere in these financial statements, the Group had the following transactions with related parties during the period:

| | | Six months ended 30 June | | |
|---|-------|---------------------------------|---------------------------------|--|
| | Notes | 2023 (Unaudited) HK\$'000 | 2022 (Unaudited) HK\$'000 | |
| Payment of lease liabilities to Most Wealth International Limited | (a) | 1,842 | 1,728 | |
| Payment of lease liabilities to directors | (b) | 489 | 81 | |
| Payment of lease liabilities to directors and | | | | |
| an associate of a director | (c) | 1,056 | 1,130 | |
| Payment of lease liabilities to an associate of a director | (d) | 77 | 110 | |
| Payment of lease liabilities to an associate of a director | (e) | 77 | 110 | |
| Payment of lease liabilities to an associate of a director | (f) | 129 | 248 | |
| Payment of lease liabilities to directors | (g) | 546 | _ | |
| Training fee paid to ShenZhen Nanshan District Modern | | | | |
| Denture Technology Training Centre | (h) | 614 | 1,110 | |
| Training fee paid to DongGuan Songshan Lake Modern | | | | |
| Denture Occupational Training School | (i) | 231 | _ | |
| Sales of finished goods to Trident Dental Group Limited | (j) | 138 | 385 | |
| Sales of finished goods to Kong Hong Holdings Limited | (k) | 106 | 261 | |
| Sales of finished goods to Dr. William Cheung & Associates | (1) | 271 | 213 | |
| Sales of finished goods to Precious Orthodontics and | | | | |
| Kowloon Orthodontic Centre Limited | (m) | 125 | 186 | |
| Purchase of finished goods from an associate | (n) | _ | 916 | |

Notes:

- (a) Most Wealth International Limited ("Most Wealth") is controlled by Mr. Chan Kwun Fung, Mr. Chan Kwun Pan and Mr. Ngai Shing Kin. The transactions with Most Wealth were made on prices and conditions as mutually agreed.
- (b) Rental fee was paid to Mr. Chan Kwun Fung and Mr. Chan Kwun Pan. The tenancy agreements were entered into on prices and conditions as mutually agreed.
- (c) Rental fee was paid to Mr. Chan Kwun Fung, Mr. Chan Kwun Pan and an associate ("Landlord C") of Mr. Ngai Shing Kin. The tenancy agreements were entered into on prices and conditions as mutually agreed.
- (d) Rental fee was paid to an associate ("Landlord B") of Mr. Chan Kwun Pan. The tenancy agreements were entered into on prices and conditions as mutually agreed.
- (e) Rental fee was paid to Landlord C. The tenancy agreements were entered into on prices and conditions as mutually agreed.

30 June 2023

24. RELATED PARTY TRANSACTIONS (CONTINUED)

(1) TRANSACTIONS WITH RELATED PARTIES (CONTINUED)

Notes: (continued)

- (f) Rental fee was paid to an associate ("**Landlord A**") of Mr. Chan Kwun Fung. The tenancy agreements were entered into on prices and conditions as mutually agreed.
- (g) Rental fee was paid to Mr. Chan Chi Yuen and Mr. Chan Kwun Pan. The tenancy agreement was entered into on prices and conditions as mutually agreed.
- (h) ShenZhen Nanshan District Modern Denture Technology Training Centre (the "**Centre**") and the Company has a common director, Mr. Ngai Shing Kin.

 The transactions with the Centre were made on prices and conditions as mutually agreed.
- (i) DongGuan Songshan Lake Modern Denture Occupational Training School (the "**School**") and the Company has a common director, Mr. Chan Chi Yuen.

 The transactions with the School were made on prices and conditions as mutually agreed.
- (j) Trident Dental Group Limited is ultimately 33.3% owned by Dr. Chan Ronald Yik Long. The transactions with Trident Dental Group Limited were made on prices and conditions as mutually agreed.
- (k) Kong Hong Holdings Limited is ultimately 40% owned by Dr. Chan Ronald Yik Long. The transactions with Kong Hong Holdings Limited were made on prices and conditions as mutually agreed.
- (l) Dr. William Cheung & Associates is ultimately 51% owned by Dr. Cheung Wai Man William. The transactions with Dr. William Cheung & Associates were made on prices and conditions as mutually agreed.
- (m) Precious Orthodontics and Kowloon Orthodontic Centre Limited are ultimately 100% owned by Dr. Yau Ka Po. The transactions with Precious Orthodontics and Kowloon Orthodontic Centre Limited were made on prices and conditions as mutually agreed.
- (n) The cost of purchases from an associate was made at pre-determined prices agreed between the parties.

Dr. Chan Ronald Yik Long, Mr. Ngai Shing Kin, Mr. Chan Kwun Fung, Mr. Chan Kwun Pan and Mr. Chan Chi Yuen are shareholders and directors of the Company. Dr. Cheung Wai Man William and Dr. Yau Ka Po are directors of the Company.

The related party transactions in respect of items (a), (b), (c), (d), (e), (f), (g), (j), (k), (l) and (m) above also constitute continuing connected transactions as defined in Chapter 14A of the Listing Rules.

30 June 2023

24. RELATED PARTY TRANSACTIONS (CONTINUED)

(2) COMMITMENTS WITH RELATED PARTIES

(a) For the purpose of operating the Company's business in Hong Kong, on 30 December 2020, Modern Dental Laboratory Company Limited ("MDLCL"), a wholly-owned subsidiary of the Company, entered into a tenancy agreement (the "Tenancy Agreements I") with Most Wealth International Limited, which is held as to 37.5%, 37.5% and 25% by Mr. Chan Kwun Fung and Mr. Chan Kwun Pan, executive directors and substantial shareholders of the Company, and by Mr. Ngai Shing Kin, an executive director of the Company, respectively. Pursuant to the Tenancy Agreement I, Most Wealth International Limited shall lease premises to MDLCL for a term of two years commencing from 1 January 2021 to 31 December 2022 at a monthly rent of HK\$288,000.

On 30 December 2022, MDLCL renewed Tenancy Agreement I with Most Wealth International Limited for a term of two years from 1 January 2023 to 31 December 2024 at a monthly rent of HK\$307,000.

- (b) For the purposes of residential use, on 30 December 2020, Yangzhijin Dental Laboratory (Shenzhen) Company Limited ("YZJSZ"), a wholly-owned subsidiary of the Company, entered into a tenancy agreement (the "Tenancy Agreements II") with Mr. Chan Kwun Fung and Mr. Chan Kwun Pan, and an associate ("Landlord C") of Mr. Ngai Shing Kin. Pursuant to the Tenancy Agreements II, Mr. Chan Kwun Fung, Mr. Chan Kwun Pan and Landlord C shall lease premises to YZJSZ for a term of two years from 1 January 2021 to 31 December 2022 at a monthly rent of RMB119.066.64.
 - On 30 December 2022, YZJSZ renewed Tenancy Agreement II with Mr. Chan Kwun Fung, Mr. Chan Kwun Pan and Landlord C for a term of two years from 1 January 2023 to 31 December 2024 at a monthly rent of RMB119,067.
- (c) For the purposes of residential use, on 30 December 2020, Modern Dental Laboratory (Shenzhen) Company Limited ("MDLSZ") entered into a tenancy agreement (the "Tenancy Agreements III") with Mr. Chan Kwun Fung and Mr. Chan Kwun Pan and Landlord C. Pursuant to the Tenancy Agreements III, Mr. Chan Kwun Fung, Mr. Chan Kwun Pan and Landlord C shall lease premises to MDLSZ for a term of two years from 1 January 2021 to 31 December 2022 at a monthly rent of RMB37,293.
 - On 30 December 2022, MDLSZ renewed Tenancy Agreement III with Mr. Chan Kwun Fung, Mr. Chan Kwun Pan and Landlord C for a term of two years from 1 January 2023 to 31 December 2024 at a monthly rent of RMB37,293.
- (d) For the purposes of residential use, on 30 December 2020, MDLSZ entered into a tenancy agreement (the "**Tenancy Agreement IV"**) with an associate ("**Landlord B**") of Mr. Chan Kwun Pan. Pursuant to the Tenancy Agreement IV, Landlord B shall lease premises to MDLSZ for a term of two years from 1 January 2021 to 31 December 2022 at a monthly rent of RMB15,280.
 - On 30 December 2022, MDLSZ renewed Tenancy Agreement IV with Landlord B for a term of two years from 1 January 2023 to 31 December 2024 at a monthly rent of RMB11,460.

30 June 2023

24. RELATED PARTY TRANSACTIONS (CONTINUED)

(2) COMMITMENTS WITH RELATED PARTIES (CONTINUED)

- (e) For the purposes of residential use, on 30 December 2020, MDLSZ entered into a tenancy agreement (the "**Tenancy Agreement V**") with Landlord C. Pursuant to the Tenancy Agreement V, Landlord C shall lease premises to MDLSZ for a term of two years from 1 January 2021 to 31 December 2022 at a monthly rent of RMB15,280.
 - On 30 December 2022, MDLSZ renewed Tenancy Agreement V with Landlord C for a term of two years from 1 January 2023 to 31 December 2024 at a monthly rent of RMB11,460.
- (f) For the purposes of residential use, on 30 December 2020, MDLSZ entered into a tenancy agreement (the "Tenancy Agreement VI") with an associate ("Landlord A") of Mr. Chan Kwun Fung. Pursuant to the Tenancy Agreement VI, Landlord A shall lease premises to MDLSZ for a term of two years from 1 January 2021 to 31 December 2022 at a monthly rent of RMB34,380.
 - On 30 December 2022, MDLSZ renewed Tenancy Agreement VI with Landlord A for a term of two years from 1 January 2023 to 31 December 2024 at a monthly rent of RMB19,100.
- (g) For the purpose of operating the Company's business in Hong Kong, on 30 December 2020, MDLCL, entered into a tenancy agreement (the "**Tenancy Agreements VII**") with Mr. Chan Kwun Fung and Mr. Chan Kwun Pan. Pursuant to the Tenancy Agreements VII, Mr. Chan Kwun Fung and Mr. Chan Kwun Pan shall lease premises to MDLCL for a term of two years from 1 January 2021 to 31 December 2022 at a monthly rent of HK\$13,500.
 - On 30 December 2022, MDLCL renewed Tenancy Agreement VII with Mr. Chan Kwun Fung and Mr. Chan Kwun Pan for a term of two years from 1 January 2023 to 31 December 2024 at a monthly rent of HK\$13,500.
- (h) For the purposes of residential use, on 30 December 2022, Modern Dental and Medical Instruments (Dongguan) Company Limited ("MDLDG"), a wholly-owned subsidiary of the Company, entered into a tenancy agreement (the "Tenancy Agreement VIII") with Mr. Chan Chi Yuen, an executive director of the Company, and Mr. Chan Kwun Pan. Pursuant to the Tenancy Agreement VIII, Mr. Chan Chi Yuen and Mr. Chan Kwun Pan shall lease premise to MDLDG for a term of two years from 1 January 2023 to 31 December 2024 at a monthly rent of RMB80,819.
- (i) For the purposes of residential use, on 30 December 2022, Dongguan Yangzhijin Dental Technology Company Limited ("YZJDG"), a wholly-owned subsidiary of the Company, entered into a tenancy agreement (the "Tenancy Agreement IX") with Mr. Chan Kwun Fung and Mr. Chan Kwun Pan. Pursuant to the Tenancy Agreement IX, Mr. Chan Kwun Fung and Mr. Chan Kwun Pan shall lease premise to YZJDG for a term of two years from 1 January 2023 to 31 December 2024 at a monthly rent of RMB60,491.

30 June 2023

24. RELATED PARTY TRANSACTIONS (CONTINUED)

(2) COMMITMENTS WITH RELATED PARTIES (CONTINUED)

In accordance with IFRS 16, the Group as lessee shall recognise a lease as a right-of-use asset and a lease liability. The right-of-use asset represents its right to use the underlying leased assets over the lease term and the lease liability represents its obligation to make lease payments.

As at 30 June 2023, right-of-use assets of approximately HK\$11,273,000 and lease liabilities of approximately HK\$11,393,000 related to the leases were recognised in interim condensed consolidated statement of financial position. During the six months ended 30 June 2023, depreciation of these right-of-use assets of approximately HK\$3,833,000 and finance costs on these lease liabilities of approximately HK\$506,000 were recognised in interim condensed consolidated statement of profit or loss.

(3) BALANCES WITH RELATED PARTIES

As at 30 June 2023 and 31 December 2022, the Group's balances with related parties were as follows:

| | 30 June 2023 (Unaudited) HK\$'000 | 31 December 2022 (Audited) HK\$'000 |
|---|--|--|
| Due from related parties (note 15): | | |
| Trident Dental Group Limited | 16 | 31 |
| Kong Hong Holdings Limited | 29 | 42 |
| Dr. William Cheung & Associates | 56 | 12 |
| Precious Orthodontics and Kowloon Orthodontic Centre Limited | 22 | 33 |
| | | |
| | 123 | 118 |
| | | |
| Due to a related party (note 18): | | |
| ShenZhen Nanshan District Modern Denture Technology Training Centre | 107 | 52 |

The Group's balances with its related parties as at the end of the reporting period are unsecured, non-interest-bearing and repayable on demand.

30 June 2023

24. RELATED PARTY TRANSACTIONS (CONTINUED)

(4) COMPENSATION OF KEY MANAGEMENT PERSONNEL OF THE GROUP

| | Six months ended 30 June | |
|---|---------------------------------|---------------------------------|
| | 2023 (Unaudited) HK\$'000 | 2022 (Unaudited) HK\$'000 |
| Short term employee benefits | 27,381 | 23,234 |
| Post-employment benefits | 2,574 | 2,288 |
| Total compensation paid to key management personnel | 29,955 | 25,522 |

Save as disclosed above and elsewhere in the interim condensed consolidated financial statements, the Group did not have other related party transactions during the period.

25. FAIR VALUE AND FAIR VALUE HIERARCHY OF FINANCIAL INSTRUMENTS

The carrying amounts and fair values of the Group's financial instruments, other than those with carrying amounts that reasonably approximate to fair values, are as follows:

| | Carrying amounts | | Fair v | alues |
|---|------------------|-------------|-------------|-------------|
| | 30 June | 31 December | 30 June | 31 December |
| | 2023 | 2022 | 2023 | 2022 |
| | (Unaudited) | (Audited) | (Unaudited) | (Audited) |
| | HK\$'000 | HK\$'000 | HK\$'000 | HK\$'000 |
| Financial assets | | | | |
| Equity investments designated at fair value | | | | |
| through other comprehensive income | 20,067 | 26,399 | 20,067 | 26,399 |
| | | | | |
| Financial liabilities | | | | |
| Contingent consideration | 3,371 | 3,276 | 3,371 | 3,276 |
| Interest-bearing bank borrowings | 647,404 | 630,180 | 647,404 | 630,180 |
| Due to a non-controlling shareholder | 4,800 | 4,800 | 4,800 | 4,800 |
| | | | | |
| | 655,575 | 638,256 | 655,575 | 638,256 |

30 June 2023

25. FAIR VALUE AND FAIR VALUE HIERARCHY OF FINANCIAL INSTRUMENTS (CONTINUED)

Management has assessed that the fair values of cash and cash equivalents, pledged deposits, trade receivables, trade payables, financial assets included in deposits and other receivables, amounts due from/to related parties and financial liabilities included in other payables and accruals approximate to their carrying amounts and accordingly no disclosure of the fair values of these items is presented.

The Group's finance department headed by the chief financial officer is responsible for determining the policies and procedures for the fair value measurement of financial instruments. The finance manager reports directly to the chief financial officer. At each reporting date, the finance department analyses the movements in the values of financial instruments and determines the major inputs applied in the valuation. The valuation is reviewed and approved by the chief financial officer. The valuation process and results are discussed with the audit committee twice a year for interim and annual financial reporting.

The fair values of the financial assets and liabilities are included at the amount at which the instrument could be exchanged in a current transaction between willing parties, other than in a forced or liquidation sale. The following methods and assumptions were used to estimate the fair values:

The fair values of interest-bearing bank borrowings and an amount due to a non-controlling shareholder have been calculated by discounting the expected future cash flows using rates currently available for instruments with similar terms, credit risk and remaining maturities. The changes in fair value as a result of the Group's own non-performance risk for interest-bearing bank borrowings and amount due to a non-controlling shareholder as at 30 June 2023 and 31 December 2022 were assessed to be insignificant. The fair value of contingent consideration in relation to the acquisition of a subsidiary/business has been calculated by discounting the expected values of future payments.

The fair values of listed equity investments are based on quoted market prices.

30 June 2023

25. FAIR VALUE AND FAIR VALUE HIERARCHY OF FINANCIAL INSTRUMENTS (CONTINUED)

FAIR VALUE HIERARCHY

The following tables illustrate the fair value measurement hierarchy of the Group's financial instruments:

ASSETS MEASURED AT FAIR VALUE:

| As at 30 June 2023 | Fair value measurement using | | | | |
|---|------------------------------|-------------|--------------|-------------|--|
| | Quoted | Significant | Significant | | |
| | prices in | observable | unobservable | | |
| | active markets | Inputs | inputs | | |
| | (Level 1) | (Level 2) | (Level 3) | Total | |
| | (Unaudited) | (Unaudited) | (Unaudited) | (Unaudited) | |
| | HK\$'000 | HK\$'000 | HK\$'000 | HK\$'000 | |
| Equity investments designated at fair value | | | | | |
| through other comprehensive income | 20,067 | _ | _ | 20,067 | |

| As at 31 December 2022 | Fair value measurement using | | | | |
|---|------------------------------|-------------|--------------|-----------|--|
| | Quoted | Significant | Significant | | |
| | prices in | observable | unobservable | | |
| | active markets | Inputs | inputs | | |
| | (Level 1) | (Level 2) | (Level 3) | Total | |
| | (Audited) | (Audited) | (Audited) | (Audited) | |
| | HK\$'000 | HK\$'000 | HK\$'000 | HK\$'000 | |
| Equity investments designated at fair value | | | | | |
| through other comprehensive income | 26,399 | _ | | 26,399 | |

30 June 2023

25. FAIR VALUE AND FAIR VALUE HIERARCHY OF FINANCIAL INSTRUMENTS (CONTINUED)

LIABILITIES MEASURED AT FAIR VALUE:

| As at 30 June 2023 | Fair value measurement using | | | | |
|--------------------------|------------------------------|-------------|--------------|-------------|--|
| | Quoted | Significant | Significant | | |
| | prices in | observable | unobservable | | |
| | active markets | Inputs | inputs | | |
| | (Level 1) | (Level 2) | (Level 3) | Total | |
| | (Unaudited) | (Unaudited) | (Unaudited) | (Unaudited) | |
| | HK\$'000 | HK\$'000 | HK\$'000 | HK\$'000 | |
| | | | | | |
| Contingent consideration | _ | _ | 3,371 | 3,371 | |

| As at 31 December 2022 | | Fair value measurement using | | | |
|--------------------------|----------------|------------------------------|--------------|-----------|--|
| | Quoted | Significant | Significant | | |
| | prices in | observable | unobservable | | |
| | active markets | Inputs | inputs | | |
| | (Level 1) | (Level 2) | (Level 3) | Total | |
| | (Audited) | (Audited) | (Audited) | (Audited) | |
| | HK\$'000 | HK\$'000 | HK\$'000 | HK\$'000 | |
| Contingent consideration | | _ | 3,276 | 3,276 | |

The movements in fair value measurement within Level 3 during the period/year are as follows:

| | 2023 (Unaudited) HK\$'000 | 2022 (Audited) HK\$'000 |
|---|---------------------------------|-------------------------------|
| At 1 January | 3,276 | 2,099 |
| Acquisition of a subsidiary during the year | _ | 1,641 |
| Payment | _ | (712) |
| Total loss recognised in profit or loss | 132 | 406 |
| Exchange realignment | (37) | (158) |
| | | |
| At 30 June/31 December | 3,371 | 3,276 |

During the six months ended 30 June 2023 and year ended 31 December 2022, there were no transfers of fair value measurement between Level 1 and Level 2 and no transfers of Level 3 for both financial assets and financial liabilities.

30 June 2023

25. FAIR VALUE AND FAIR VALUE HIERARCHY OF FINANCIAL INSTRUMENTS (CONTINUED)

LIABILITIES FOR WHICH FAIR VALUES ARE DISCLOSED:

| As at 30 June 2023 | Fair value measurement using | | | |
|--------------------------------------|------------------------------|-------------|--------------|-------------|
| | Quoted | Significant | Significant | |
| | prices in | observable | unobservable | |
| | active markets | Inputs | inputs | |
| | (Level 1) | (Level 2) | (Level 3) | Total |
| | (Unaudited) | (Unaudited) | (Unaudited) | (Unaudited) |
| | HK\$'000 | HK\$'000 | HK\$'000 | HK\$'000 |
| Interest-bearing bank borrowings | _ | 647,404 | _ | 647,404 |
| Due to a non-controlling shareholder | _ | 4,800 | _ | 4,800 |
| | | | | |
| | _ | 652,204 | _ | 652,204 |

| As at 31 December 2022 | Fair value measurement using | | | |
|--------------------------------------|------------------------------|-------------|--------------|-----------|
| | Quoted | Significant | Significant | |
| | prices in | observable | unobservable | |
| | active markets | Inputs | inputs | |
| | (Level 1) | (Level 2) | (Level 3) | Total |
| | (Audited) | (Audited) | (Audited) | (Audited) |
| | HK\$'000 | HK\$'000 | HK\$'000 | HK\$'000 |
| Interest-bearing bank borrowings | _ | 630,180 | _ | 630,180 |
| Due to a non-controlling shareholder | | 4,800 | | 4,800 |
| | | | | |
| | _ | 634,980 | _ | 634,980 |

30 June 2023

26. EVENTS AFTER THE REPORTING PERIOD

The Group does not have other significant subsequent event as at the date of these financial statements.

27. APPROVAL OF THE INTERIM CONDENSED CONSOLIDATED FINANCIAL STATEMENTS

The interim condensed consolidated financial statements were approved and authorised for issue by the board of directors on 29 August 2023.

CORPORATE INFORMATION

PLACE OF INCORPORATION

Cavman Islands

BOARD OF DIRECTORS

EXECUTIVE DIRECTORS

Dr. CHAN Ronald Yik Long (Chairman)

Mr. NGAI Shing Kin (Chief Executive Officer)

Ms. CHAN Yik Yu (Chief Marketing Officer)

Mr. CHAN Kwun Fung

Mr. CHAN Kwun Pan

Mr. CHAN Chi Yuen

INDEPENDENT NON-EXECUTIVE DIRECTORS

Dr. CHEUNG Wai Bun Charles, J.P.

Dr. CHAN Yue Kwong Michael

Dr. CHEUNG Wai Man William

Dr. YAU Ka Po

BOARD COMMITTEES

AUDIT COMMITTEE

Dr. CHEUNG Wai Bun Charles, J.P. (Chairman)

Dr. CHAN Yue Kwong Michael

Dr. YAU Ka Po

REMUNERATION COMMITTEE

Dr. CHEUNG Wai Man William (Chairman)

Dr. CHEUNG Wai Bun Charles, J.P

Dr. YAU Ka Po

Mr. NGAI Shing Kin

Ms. CHAN Yik Yu

NOMINATION COMMITTEE

Dr. CHAN Yue Kwong Michael (Chairman)

Dr. CHEUNG Wai Bun Charles. J.P.

Dr. CHEUNG Wai Man William

Dr. CHAN Ronald Yik Long

Mr. NGAI Shing Kin

COMPANY SECRETARY

Mr. KWAN Ngai Kit

AUTHORISED REPRESENTATIVES

Mr. NGAI Shing Kin

Mr. KWAN Ngai Kit

AUDITOR

Ernst & Young

Certified Public Accountant

Registed Public Interest Entity Auditor

27/F, One Taikoo Place

979 King's Road

Quarry Bay, Hong Kong

REGISTERED OFFICE

Cricket Square, Hutchins Drive

P.O. Box 2681

Grand Cayman KY1-1111

Cayman Islands

PRINCIPAL PLACE OF BUSINESS IN HONG KONG

Room 01-07, 09-16

17/F., CEO Tower

77 Wing Hong Street

Cheung Sha Wan

Kowloon, Hong Kong

PRINCIPAL SHARE REGISTRAR AND TRANSFER OFFICE IN THE CAYMAN ISLANDS

Conyers Trust Company (Cayman) Limited Cricket Square, Hutchins Drive P.O. Box 2681 Grand Cayman KY1-1111 Cayman Islands

HONG KONG BRANCH SHARE REGISTRAR AND TRANSFER OFFICE

Tricor Investor Services Limited 17/F., Far East Finance Centre 16 Harcourt Road Hong Kong

PRINCIPAL BANKERS

The Hongkong and Shanghai Banking Corporation Limited Bank of China (Hong Kong) Limited

COMPANY WEBSITE

www.moderndentalgp.com

STOCK CODE

3600