
REPT瑞浦兰钧 BATTER()

瑞浦蘭鈞能源股份有限公司 REPT BATTERO Energy Co., Ltd.

(A joint stock company incorporated in the People's Republic of China with limited liability) Stock Code: 0666





Morgan Stanley



Joint Bookrunners and Joint Lead Managers



















Joint Lead Managers







IMPORTANT

IMPORTANT: If you are in any doubt about any of the contents of this prospectus, you should obtain independent professional advice.



REPT BATTERO Energy Co., Ltd. 瑞浦蘭鈞能源股份有限公司

(A joint stock company incorporated in the People's Republic of China with limited liability)

GLOBAL OFFERING

Number of Offer Shares under : 116,070,200 H Shares

the Global Offering

Number of Hong Kong Offer Shares 11,607,200 H Shares (subject to

reallocation)

Number of International Offer Shares 104,463,000 H Shares (subject to

reallocation)

Maximum Offer Price: HK\$20.60 per H Share plus brokerage of

1%, SFC transaction levy of 0.0027%, Stock Exchange trading fee of 0.00565% and AFRC transaction levy of 0.00015% (payable in full on application in Hong Kong dollars and subject to refund)

Nominal value : RMB1.00 per H Share

Stock Code: 0666

Joint Sponsors, Overall Coordinators, Joint Global Coordinators, Joint Bookrunners and Joint Lead Managers

Morgan Stanley



Joint Bookrunners and Joint Lead Managers



























Hong Kong Exchanges and Clearing Limited, The Stock Exchange of Hong Kong Limited and Hong Kong Securities Clearing Company Limited take no responsibility for the contents of this prospectus, make no representation as to its accuracy or completeness and expressly disclaim any liability whatsoever for any loss howsoever arising from or in reliance upon the whole or any part of the contents of this prospectus.

A copy of this prospectus, having attached thereto the documents specified in "Appendix VII – Documents Delivered to the Registrar of Companies in Hong Kong and Available on Display," has been registered by the Registrar of Companies in Hong Kong as required by Section 342C of the Companies (Winding Up and Miscellaneous Provisions) Ordinance (Chapter 32 of the Laws of Hong Kong). The Securities and Futures Commission and the Registrar of Companies in Hong Kong take no responsibility as to the contents of this prospectus or any other documents referred to above.

referred to above.

The Offer Price is expected to be determined by agreement between the Overall Coordinators (for themselves and on behalf of the Underwriters) and the Company on the Price Determination Date, which is expected to be on or about Thursday, December 14, 2023 and, in any event, not later than 12:00 noon on Thursday, December 14, 2023. The Offer Price is expected to be not more than HKS20.60 per Offer Share and is expected to be not less than HKS18.20 per Offer Share, unless otherwise announced.

The Overall Coordinators (for themselves and on behalf of the Underwriters) may, where considered appropriate and with our consent, reduce the number of Offer Shares being offered under the Global Offering and/or the indicative Offer Price range below that stated in this prospectus (which is HK\$18.20 to HK\$20.60) at any time prior to the morning of Offering and/or the indicative Offer Price range will be published on the website of the Hong Kong Stock Exchange at www.hkeenwes.hk and on the website of the Company at www.chinarept.com. See "Structure of the Global Offering" and "How to Apply for the Hong Kong Offer Shares" for further details.

We are increased and the processor in local exception in the processor is local exception in the opening of the order in the processor is local exception in the processor is local exception in the processor is local exception in the difference in local exception is local exception in the PDC. Processor is local exception in the difference in local exception in the processor is local exception in the large.

We are incorporated, and most of our businesses are operated, in the PRC. Potential investors should be aware of the differences in legal, economic and financial systems between the PRC and Hong Kong and that there are different risk factors relating to investments in PRC-incorporated businesses. Potential investors should also be aware that the regulatory framework in the Ang Kong and that there are different risk factors relating to investments in PRC-incorporated businesses. Potential investors should also be aware that the regulatory framework in the PRC is different from the regulatory framework in Hong Kong and should take into considerations. Such different may be a such as the property of the H Shares. Such different may be a such as the property of the H Shares. Such different may be a such as the property of the H Shares. Such different may be a such as the property of the H Shares. Such different may be a such as the property of the H Shares. Such different may be a such as the property of the H Shares. Such different may be a such as the property of the H Shares. Such differences and risk factors are set out in the sections headed "Risk Factors," "Appendix IV – Summary of Principal Legal and Regulary Provisions" and "Appendix V – Summary of the Articles of Association." Potential investors should take the property of the H Shares are the property of the Articles of Association. The property of the H Shares are the H Shares a

should consider carefully all the information set out in this prospectus and, in particular, the matters discussed in the abovementioned sections.

Prospective investors of the Hong Kong Offer Shares should note that the obligations of the Hong Kong Enderwriters under the Hong Kong Underwriting Agreement to subscribe, and to procure subscribers for, the Hong Kong Offer Shares, are subject to termination by the Joint Sponsors and the Overall Coordinators (for themselves and on behalf of the Underwritiers) if certain grounds arise prior to 8:00 a.m. on the Listing Date. See "Underwriting Arrangements and Expenses – Hong Kong Public Offering – Hong Kong Underwriting Agreement – Grounds for Termination" for such grounds. It is important that you refer to that section for further details.

The Offer Shares have not been and will not be registered under the U.S. Securities Act or any state securities law in the United States and may not be offered, sold, pledged or transferred within the United States, except that Offer Shares may be offered, sold or delivered (a) in the United States sold to well-levered (a) in the United States sold used to the registration requirements of the U.S. Securities Act or (b) outside the United States in offshore transactions in reliance on Regulation S.

Prior to making an investment decision, prospective investors should consider carefully all the information set out in this prospectus, including the risk factors set out in "Risk Factors." The obligations of the Hong Kong Underwriters under the Hong Kong Underwriting Agreement are subject to termination by the Joint Sponsors and the Overall Coordinators (for themselves and on behalf of the Underwriters) if certain grounds arise prior to 8:00 a.m. on the Listing Date. Such grounds are set out in "Underwriting."

We have adopted a fully electronic application process for the Hong Kong Public Offering. We will not provide printed copies of this prospectus to the public in relation to the Hong Kong Public Offering.

This document is available at the website of the Hong Kong Stock Exchange at www.hkexnews.hk and our website at www.chinarept.com. If you require a printed copy of this prospectus, you may download and print from the website addresses above.

IMPORTANT

IMPORTANT NOTICE TO INVESTORS OF HONG KONG OFFER SHARES

FULLY ELECTRONIC APPLICATION PROCESS

We have adopted a fully electronic application process for the Hong Kong Public Offering.

This prospectus is available at the website of the Stock Exchange at www.hkexnews.hk under the "HKEXnews > New Listings > New Listing Information" section, and our website at www.chinarept.com.

We will not provide any physical channels to accept any application for the Hong Kong Offer Shares by the public. The contents of the electronic version of this prospectus are identical to the printed prospectus as registered with the Registrar of Companies in Hong Kong pursuant to Section 342C of the Companies (Winding Up and Miscellaneous Provisions) Ordinance.

To apply for the Hong Kong Offer Shares, you may:

- (1) apply online through the White Form eIPO service at www.eipo.com.hk; or
- (2) apply electronically through the HKSCC EIPO channel and cause HKSCC Nominees to apply on your behalf by instructing your broker or custodian who is a HKSCC Participant to give electronic application instructions via HKSCC's FINI system to apply for the Hong Kong Offer Shares on your behalf.

If you are an **intermediary**, **broker** or **agent**, please remind your customers, clients or principals, as applicable, that this prospectus is available online at the website addresses stated above.

See the section headed "How to Apply for the Hong Kong Offer Shares" for further details of the procedures through which you can apply for the Hong Kong Offer Shares.

IMPORTANT

Your application through the **White Form eIPO** service or the **HKSCC EIPO** channel must be made for a minimum of 200 Hong Kong Offer Shares and in multiples of that number of Hong Kong Offer Shares as set out in the table below.

If you are applying through the **White Form eIPO** service, you may refer to the table below for the amount payable for the number of Hong Kong Offer Shares you have selected. You must pay the respective amount payable on application in full upon application for Hong Kong Offer Shares.

If you are applying through the **HKSCC EIPO** channel, you are required to pre-fund your application based on the amount specified by your **broker** or **custodian**, as determined based on the applicable laws and regulations in Hong Kong.

REPT BATTERO Energy Co., Ltd. (HK\$20.60 per Hong Kong Offer Share)

NUMBER OF HONG KONG OFFER SHARES THAT MAY BE APPLIED FOR AND PAYMENTS

No. of Hong Kong Offer Shares applied for	Amount payable on application	No. of Hong Kong Offer Shares applied for	Amount payable on application	No. of Hong Kong Offer Shares applied for	Amount payable on application	No. of Hong Kong Offer Shares applied for	Amount payable on application
	HK\$		HK\$		HK\$		HK\$
200 400 600 800 1,000 1,200 1,400 1,600 1,800 2,000	4,161.55 8,323.10 12,484.65 16,646.19 20,807.75 24,969.31 29,130.85 33,292.40 37,453.96 41,615.50	5,000 6,000 7,000 8,000 9,000 10,000 20,000 30,000 40,000 50,000	104,038.75 124,846.51 145,654.26 166,462.01 187,269.77 208,077.51 416,155.02 624,232.54 832,310.05 1,040,387.56	80,000 90,000 100,000 200,000 300,000 400,000 500,000 700,000 800,000	1,664,620.08 1,872,697.59 2,080,775.10 4,161,550.20 6,242,325.30 8,323,100.40 10,403,875.50 12,484,650.60 14,565,425.70 16,646,200.80	1,500,000 2,000,000 2,500,000 3,000,000 4,000,000 4,500,000 5,000,000 5,803,600 ⁽¹⁾	31,211,626.50 41,615,502.00 52,019,377.50 62,423,253.00 72,827,128.50 83,231,004.00 93,634,879.50 104,038,755.00 120,759,863.70
3,000 4,000	62,423.25 83,231.00	60,000 70,000	1,248,465.05 1,456,542.56	900,000 1,000,000	18,726,975.90 20,807,751.00		

⁽¹⁾ Maximum number of Hong Kong Offer Share you may apply for.

No application for any other number of Hong Kong Offer Shares will be considered and such an application is liable to be rejected.

⁽²⁾ The amount payable is inclusive of brokerage, SFC transaction levy, the Stock Exchange trading fee and AFRC transaction levy. If your application is successful, brokerage will be paid to the Exchange Participants (as defined in the Listing Rules) and the SFC transaction levy, the Stock Exchange trading fee and AFRC transaction levy are paid to the Stock Exchange (in the case of the SFC transaction levy, collected by the Stock Exchange on behalf of the SFC; and in the case of the AFRC transaction levy, collected by the Stock Exchange on behalf of the AFRC).

EXPECTED TIMETABLE⁽¹⁾

Hong Kong Public Offering commences
Latest time to complete applications under the White Form eIPO service through the designated website at www.eipo.com.hk ⁽²⁾
Application lists open ⁽³⁾
Latest time (a) to complete payment of White Form eIPO applications by effecting internet banking transfer(s) or PPS payment transfer(s) and (b) apply through the HKSCC EIPO channel ⁽⁴⁾
If you are instructing your broker or custodian who is a HKSCC Participant will submit an EIPO application on your behalf through HKSCC's FINI system in accordance with your instruction, you are advised to contact your broker or custodian for the earliest and latest time for giving such instructions, as this may vary by broker or custodian .
Application lists close ⁽³⁾
Expected Price Determination Date ⁽⁵⁾
Announcement of:
• the final Offer Price;
• the level of applications of the Hong Kong Public Offering;
• the level of indications of interest in the International Offering; and
• the basis of allocation of the Hong Kong Offer Shares
to be published on the website of the Stock Exchange at www.hkexnews.hk and our website at www.chinarept.com

EXPECTED TIMETABLE(1)

The results of allocations in the Hong Kong Public Offering (with successful applicants' identification document numbers, where appropriate) to be made available through a variety of channels as described in the section headed "How to Apply for the Hong Kong Offer Shares – Publication of Results," including:

•	on the website of the Stock Exchange at www.hkexnews.hk and our website at www.chinarept.com (6) respectively
•	on the designated results of allocation website at www.iporesults.com.hk (alternatively: www.eipo.com.hk/eIPOAllotment) with a "search by ID" function
•	from the allocation results telephone enquiry line by at +852 2862 8555 between 9:00 a.m. and 6:00 p.m
01	patch of H Share certificates in respect of wholly partially successful applications, or deposit of Share certificate into CCASS, on or before ⁽⁷⁾ Friday, December 15, 2023
	patch of White Form e-Refund payment ⁽⁸⁾ astructions and refund cheques on or before
	lings in our H Shares on the Stock xchange expected to commence on

Notes:

- (1) All dates and times refer to Hong Kong local time and dates unless otherwise stated.
- (2) You will not be permitted to submit your application through the designated website at www.eipo.com.hk after 11:30 a.m. on the last day for making applications. If you have already submitted your application and obtained an application reference number from the designated website before 11:30 a.m., you will be permitted to continue the application process (by completing payment of application monies) until 12:00 noon on the last day for making applications, when the application lists close.
- (3) If there is a "black" rainstorm warning, a tropical cyclone warning signal number 8 or above and/or Extreme Conditions in force in Hong Kong at any time between 9:00 a.m. and 12:00 noon on Wednesday, December 13, 2023, the application lists will not open on that day. See the section headed "How to Apply for the Hong Kong Offer Shares Severe Weather Arrangements" for further details.

EXPECTED TIMETABLE⁽¹⁾

- (4) If you instruct your broker or custodian who is an HKSCC Participant to give electronic application instructions via FINI to apply for the Hong Kong Offer Shares on your behalf, you should contact your broker or custodian for the latest time for giving such instructions which may be different from the latest time as stated above.
- (5) The Price Determination Date is expected to be on or about Thursday, December 14, 2023. If, for any reason, the Offer Price is not agreed on or before 12:00 noon on Thursday, December 14, 2023 the Global Offering will not proceed and will lapse.
- (6) None of the websites or any of the information contained on the websites forms part of this prospectus.
- (7) The H Share certificates will only become valid evidence of title at 8:00 a.m. on the Listing Date, which is expected to be on or around Monday, December 18, 2023 provided that the Global Offering has become unconditional in all respects. Investors who trade our Shares on the basis of publicly available allocation details before the receipt of the H Share certificates or before the H Share certificates become valid do so entirely at their own risk.
- (8) Applicants who have applied through **White Form eIPO** service for 1,000,000 or more Hong Kong Offer Shares may collect any refund cheque(s) (where applicable) and/or H Share certificate(s) in person from our H Share Registrar, Computershare Hong Kong Investor Services Limited, at Shops 1712-1716, 17th Floor, Hopewell Centre, 183 Queen's Road East, Wan Chai, Hong Kong from 9:00 a.m. to 1:00 p.m. on Monday, December 18, 2023. Applicants being individuals who are eligible for personal collection may not authorise any other person to collect on their behalf. If you are a corporate applicant which is eligible for personal collection, your authorised representative must bear a letter of authorisation from your corporation stamped with your corporation's chop. Both individuals and authorised representatives must produce evidence of identity acceptable to our H Share Registrar at the time of collection.

H Share certificates and/or refund checks for applicants who have applied through **White Form eIPO** service for less than 1,000,000 Hong Kong Offer Shares and any uncollected H Share certificates and/or refund checks will be dispatched by ordinary post, at the applicants' risk, to the addresses specified in the relevant applications.

White Form e-Refund payment instructions/refund cheques will be issued for the applicants who have applied through **White Form eIPO** service in respect of wholly or partially unsuccessful applications and in respect of wholly or partially successful applications pursuant to the Hong Kong Public Offering if the final Offer Price is less than the Maximum Offer Price payable per Offer Share on application. Part of the applicant's Hong Kong identity card number or passport number, or, if the application is made by joint applicants, part of the Hong Kong identity card number or passport number of the first-named applicant, provided by the applicant(s) may be printed on the refund cheque, if any. Such data would also be transferred to a third party for refund purposes. Banks may require verification of an applicant's Hong Kong identity card number or passport number before encashment of the refund cheques. Inaccurate completion of an applicant's Hong Kong identity card number or passport number may invalidate or delay encashment of the refund cheques.

Applicants who have applied through **White Form eIPO** service and paid their applications monies through single bank accounts may have refund monies (if any) dispatched to the bank account in the form of White Form e-Refund payment instructions. Applicants who have applied through **White Form eIPO** service and paid their application monies through multiple bank accounts may have refund monies (if any) despatched to the address as specified in their application instructions in the form of refund cheque(s) in favor of the applicant (or, in the case of joint applications, the first-named applicant) by ordinary post at their own risk.

For applicants who have applied for Hong Kong Offer Shares through the **HKSCC EIPO** channel, H Share certificate(s) will be issued in the name of HKSCC Nominees, deposited into CCASS and credited to their designated HKSCC Participant's stock account.

For applicants who have applied through HKSCC EIPO channel, their broker or custodian will arrange refund to their designated bank account subject to the arrangement between them and their broker or custodian.

Further information is set out in the sections headed "How to Apply for Hong Kong Offer Shares – Despatch/Collection of H Share Certificates and Refund of Application Monies."

The above expected timetable is a summary only. You should see "Structure of the Global Offering" and "How to Apply for the Hong Kong Offer Shares" for details of the structure of the Global Offering, including the conditions of the Global Offering, and the procedures for application for the Hong Kong Offer Shares.

If the Global Offering does not become unconditional or is terminated in accordance with its terms, the Global Offering will not proceed. In such case, we will make an announcement as soon as practicable thereafter.

CONTENTS

IMPORTANT NOTICE TO INVESTORS

You should rely only on the information contained in this prospectus to make your investment decision. The Hong Kong Public Offering is made solely on the basis of the information contained and the representations made in this prospectus. Neither the Company nor any of the Relevant Persons has authorized anyone to provide you with any information or to make any representation that is different from what is contained in this prospectus. Any information or representation not made in this prospectus must not be relied on by you as having been authorized by the Company or any of the Relevant Persons.

	Page
Expected Timetable	iii
Contents	vi
Summary	1
Definitions	33
Glossary of Technical Terms	56
Forward-Looking Statements	64
Risk Factors	66
Information about this Prospectus and the Global Offering	116
Directors, Supervisors and Parties Involved in the Global Offering	121
Corporate Information	129
History and Development	132
Industry Overview	174
Regulatory Overview	198
Business	215
Financial Information	326

CONTENTS

Share Capital			413
Substantial Shar	eholde	ers	418
Relationship wit	h the	Controlling Shareholders	420
Connected Trans	action	ns	427
Directors, Super	visors	and Senior Management	438
Future Plans and	l Use	of Proceeds	458
Waivers from St	rict C	ompliance with the Listing Rules	464
Underwriting			470
Structure of the	Globa	d Offering	483
How to Apply for	or the	Hong Kong Offer Shares	491
Appendix I	_	Accountants' Report	I-1
Appendix II	-	Unaudited Pro Forma Financial Information	II-1
Appendix III	_	Taxation and Foreign Exchange	III-1
Appendix IV	_	Summary of Principal Legal and Regulatory Provisions	IV-1
Appendix V	-	Summary of the Articles of Association	V-1
Appendix VI	-	Statutory and General Information	VI-1
Appendix VII	-	Documents Delivered to the Registrar of Companies in Hong Kong and Available on Display	VII-1

This summary aims to give you an overview of the information contained in this prospectus. As this is a summary, it does not contain all the information that may be important to you. You should read this prospectus in its entirety before you decide to invest in the Offer Shares. There are risks associated with any investment. Some of the particular risks in investing in the Offer Shares are set out in the section headed "Risk Factors" in this prospectus. You should read that section carefully before you decide to invest in the Offer Shares.

OVERVIEW

We are a lithium-ion battery manufacturer in China. We focus on the R&D, manufacturing and sales of lithium-ion EV battery products and ESS battery products. We were established by Tsingshan Group and other Shareholders in October 2017 with an aim to expand into the fast-growing and prospective new energy industry. We achieved bulk delivery for lithium-ion batteries in April 2019. In 2022 and the six months ended June 30, 2023, we had a 8.8% and 5.7% market share, ranking third and fourth, respectively, among lithium-ion battery manufacturers globally in terms of global ESS battery installations⁽¹⁾, and a 1.7% and 1.2% market share, ranking tenth in both periods, of the EV battery products in China in terms of amount of installation. Our EV battery products include LFP battery products and ternary lithium battery products used in various types of passenger vehicles, commercial vehicles and special vehicles. We have a diverse and balanced EV battery customer base, covering established automotive companies as well as emerging EV manufacturers. Our ESS battery products are LFP battery products for a broad range of household, commercial and industrial energy storage. Our ESS battery customers primarily include household ESS integrators, photovoltaic inverter manufacturers, system integrators and EPC firms. Our sales volume of battery products increased significantly from 1.55GWh in 2020 to 16.61GWh in 2022, representing a CAGR of 227.4%. Our sales volume of battery products increased significantly from 4.70GWh for the six months ended June 30, 2022 to 7.77GWh for the six months ended June 30, 2023. Despite our growth in sales, we are not yet profitable. See "Financial Information - Results of Operations" and "Business -Business Sustainability."

OUR PRODUCTS

We are mainly engaged in the design, R&D, manufacturing and sales of lithium-ion EV battery products and ESS battery products. In 2020, 2021 and 2022 and the six months ended June 30, 2022 and 2023, we generated 94.3%, 87.3%, 89.1%, 88.2% and 84.4% of our revenue from the sales of EV and ESS battery products.

Note:

⁽¹⁾ installation(s): the volume of battery products installed in EVs or ESSs, usually expressed in electricity unit of GWh or KWh.

EV Battery Products

Our EV battery products are produced and sold in the form of battery cells, battery modules and battery packs depending on the needs of our customers. EV batteries that are installed in EVs are typically battery packs.

ESS Battery Products

Our ESS battery products are primarily LFP battery products and are mainly produced and sold in battery cells, battery modules and battery packs which include battery boxes, battery racks and energy storage containers. Battery racks and energy storage containers can be directly applied in various energy storage use cases.

For more details on our products, see "Business – Our Products."

OUR CUSTOMERS

We have a diverse and balanced EV battery customer base, covering domestic and overseas established automotive companies as well as emerging EV manufacturers. Our EV battery customer base also covers an established vehicle company headquartered in Netherlands, a luxury vehicle company headquartered in Germany and a U.S. EV manufacturer. For commercial vehicles and special vehicles, we have established partnerships with various leading producers of commercial vehicles, special vehicles and construction machineries to further expand our customer base and our product range. Our EV battery products are also used in overseas market including Middle East, Africa, Southeast Asia and India through direct export and export by OEMs.

Our ESS battery customers primarily include household ESS integrators, photovoltaic inverter manufacturers, system integrators and EPC firms. Our ESS battery products are used in household, commercial and industrial applications worldwide, including China and overseas markets such as the United States, Europe, Japan, Australia, India, Southeast Asia and Africa.

In each of 2020, 2021 and 2022 and the six months ended June 30, 2023, sales to our largest customer for the respective periods accounted for 38.6%, 24.5%, 11.7% and 12.7% of our revenue, respectively, while our five largest customers for the same periods accounted for 69.7%, 51.0%, 38.2% and 37.6% of our revenue, respectively. In 2022 and the six months ended June 30, 2023, Tsingshan Group, our Controlling Shareholder, was one of our five largest customers, accounting for 5.9% and 12.7% of our total revenue, respectively. Tsingshan Group is expected to continue to be one of our five largest customers in 2023. The significant increase in our sales to Tsingshan Group in 2022 and the six months ended June 30, 2023 was primarily due to the arrangements between Yongqing Technology, the U.S. EV manufacturer and us, under which we supplied battery components to Yongqing Technology which then supplied the same to the U.S. EV manufacturer. See "Connected Transaction – Non-exempt Continuing Connected Transactions – I. Products Sales Framework Agreement – Historical Figures and Annual Caps."

For more details on our customers, see "Business - Marketing, Sales and Customers."

OUR RESEARCH AND DEVELOPMENT CAPABILITIES

Strong R&D capabilities are the key to our success. We have R&D centers in Shanghai and Wenzhou, and an R&D center in Jiashan which is under construction, with 2,120 R&D personnel as of June 30, 2023. The core members of our R&D team are highly experienced and have extensive connections in the lithium-ion battery industry.

We have a series of technologies with advantages in terms of battery materials, battery design and battery structure, production technique and equipment, which helped us build up a product portfolio that is able to achieve safety, reliability and strong performance, while improving production efficiency. We have the following R&D highlights:

- WenDing ("問項") technology. In August 2022, we launched prismatic batteries that utilized our WenDing ("問項") technology, such technology can be applied to LFP battery products as well as ternary lithium battery products to achieve strong performance. Such technology could increase energy density of both LFP and ternary lithium batteries.
- Easy-for-Tera cells ("ET電芯"). Our Easy-for-Tera cells ("ET電芯") are flat batteries adopting high-speed winding, cutting or stacking integration technology, which improves the efficiency of the production process and battery performance.
- *Versatile power station.* Our versatile power station can be used in various use cases such as electrical energy storage, vehicle charging and utility power backup.
- Semi-solid prismatic batteries. We have delivered prototypes of semi-solid prismatic batteries to a luxury vehicle company in Europe, with whom we are conducting battery performance tests. The semi-solid batteries technology can further increase the mass-energy density and safety performance.
- Sodium-ion battery. We are in the process of developing sodium-ion batteries. Such batteries are likely to reduce the cost of ESS batteries by lowering the dependence on lithium as the cost of sodium is lower than lithium. As of the Latest Practicable Date, we had completed the sample prototyping of sodium-ion battery, but had not started to construct the relevant production lines yet. However, as a result of the continuous decrease in prices of raw materials for lithium-ion batteries since early 2023, the advantage of sodium-ion batteries in cost reduction has declined and may be lost at all if the prices of raw materials for lithium-ion batteries continue to decrease in future. In consideration of the above, we will pay close attention to the market trends and prospect of sodium-ion batteries and be more prudent in allocating our research and development resources, constructing production lines and rolling out sodium-ion battery products. In the foreseeable future, we plan to continue the research and development of sodium-ion battery not only for its potential of cost reduction, but also for its other features, for example, outstanding performance in low-temperature environment. Based on the above, we expected to complete the construction of relevant production lines in late 2025 subject to the market condition.

For more details on our R&D, see "Business – Research and Development."

OUR EXISTING PRODUCTION FACILITIES

We currently have production facilities at Wenzhou, Zhejiang Province and Jiashan, Zhejiang Province. Our production lines are designed to be compatible with the production of different battery products. With some alterations, our EV battery production lines can be used for the manufacture of ESS battery products with similar specifications and vice versa. Our designed annual production capacity reached 4.2GWh as of December 31, 2020 and up to December 31, 2021, and then reached 35.2GWh as of December 31, 2022 and up to June 30, 2023. In 2020, 2021, 2022 and the six months ended June 30, 2023, the overall utilization rate of our production facilities was 50.3%, 86.4%, 73.9% and 49.4%, respectively. The increase in our overall utilization rate from 2020 to 2021 was primarily due to improved production efficiency after the ramp-up period in 2021. The decrease in our overall utilization rate from 2021 to 2022 was primarily due to the relatively lower utilization rates during the ramp-up periods of the new production lines commissioned in both of our Wenzhou production facilities and Jiashan production facilities in 2022. The decline of our utilization rate in the six months ended June 30, 2023 was primarily due to the decrease in our sales volume, particularly for our EV battery products mainly attributable to (i) the temporary slowdown in the EV industry in China in early 2023, (ii) certain EV manufacturers did not place their orders in early 2023 in consideration of the expected downward trend in raw material prices, and (iii) that we were leaning our focus towards higher-end car models and the relevant products were still in the process of being upgraded or developed. See "Business - Production - Existing Production Facilities."

OUR SUPPLIERS

Our suppliers are primarily raw material providers. We carefully select our suppliers and require them to satisfy various assessment criteria. We only procure raw materials from the suppliers listed on our qualified supplier catalog. All potential suppliers must pass our internal supplier admission standard before entering into our qualified supplier catalog. We consider several factors in the selection of suppliers, including but not limited to the potential supplier's material performance, supplies quality, prices offered, years of operation and quality control accreditations. Potential key raw materials suppliers are subject to onsite inspection conducted by us in order to evaluate their production processes, quality-control, and ESG related performance indicator including carbon emission and pollution management. We also carry out regular on-site audits and audits of qualified suppliers each year.

In each of 2020, 2021 and 2022 and the six months ended June 30, 2023, purchases from our largest supplier for the respective periods accounted for 9.7%, 8.4%, 13.3% and 14.5% of our total amount of purchase, respectively, while our five largest suppliers for the same periods accounted for 36.8%, 33.2%, 44.3% and 52.0% of our total amount of purchase, respectively. We believe that we have a good cooperation relationship with our key suppliers.

For more details on our suppliers, see "Business - Raw Materials, Components and Suppliers."

OUR COMPETITIVE STRENGTHS

Our competitive strengths include:

- Emerging battery manufacturer in an expanding industry
- Strong R&D capabilities
- High-quality and diverse customer base
- Long-term, stable and cost-effective supply chain
- Strong mass production capability
- Experienced and dedicated team
- Commitment to green and sustainable development with high ESG standard

OUR DEVELOPMENT STRATEGIES

Our development strategies include:

- Further our dual-focus on EV and ESS batteries
- Devote to R&D
- Expand our production capacity steadily and orderly according to market demand while pursuing cost leadership
- Ensure stable and cost-effective supply of raw materials
- Promote green and sustainable development with high ESG standards

COMPETITION

The global lithium-ion battery market is highly competitive and concentrated, and we expect that the competition will be more intense in the future. According to the F&S Report, the EV battery market is highly concentrated in China, with top five EV battery manufacturers accounting for approximately 85.3% and 90.0% of total EV battery installation volume in China in 2022 and the six months ended June 30, 2023, respectively. ESS market is still at the initial stage of development. According to the F&S Report, the top five ESS battery manufacturers accounted for approximately 63.4% and 64.6% of the global total ESS battery installation volume in 2022 and the six months ended June 30, 2023, respectively.

The market demand for our products is affected by the market demand for the end products where our batteries are used. Entering into 2023, the EV industry experienced slowdown in its growth. Combined with the impact from decrease in raw materials since early 2023, the prevailing market price for EV battery products experienced rapid decrease. Under such circumstances, the competition in EV battery market has been significantly intensified. The competitive landscape in ESS battery market has also becoming increasingly challenging as a result of its rapid development in recent years. As a result, our market share of the EV battery products in China in terms of amount of installation decreased from 1.7% in 2022 to 1.2% in the six months ended June 30, 2023, and our market share among lithium-ion battery manufacturers globally in terms of global ESS battery installation decreased from 8.8% to 5.7%. However, leveraging our competitive strengths such as our strong R&D capabilities and high-quality products, combined with the ability to quickly roll out large-scale production capacity and the pursuit of dual-focus strategy on EV and ESS batteries, we believe we are well-positioned to capture growth opportunities in the industry.

BUSINESS SUSTAINABILITY

We were established in 2017. Since our inception, we have achieved significant growth. Our total revenue increased significantly from RMB907.0 million in 2020 to RMB2,109.1 million in 2021, and further to RMB14,647.8 million in 2022, representing a CAGR of 301.9%. Our total revenue increased by 64.2% from RMB4,016.6 million in the six months ended June 30, 2022 to RMB6,594.8 million in the six months ended June 30, 2023. We sold 1.55GWh, 3.30GWh and 16.61GWh of our battery products in 2020, 2021 and 2022, respectively, representing a CAGR of 227.4%. Our sales volume of our battery products increased by 65.3% from 4.70GWh in the six months ended June 30, 2022 to 7.77GWh in the six months ended June 30, 2023.

We recorded gross profits of RMB111.1 million in 2020 with a gross profit margin of 12.2%, while it turned into gross losses of RMB324.9 million in 2021 with a negative gross profit margin of 15.4%. Such change was primarily due to (i) a rapid increase in purchase price of raw materials in 2021, and (ii) the fact that we were not able to timely adjust our selling prices of EV and ESS battery products in response to the rapid increase in purchase prices of raw materials. We managed to turn the gross losses in 2021 into gross profits of RMB1,088.3 million with a gross profit margin of 7.4% in 2022, primarily due to (i) our adjustment of prices of our battery products, (ii) our further improved production efficiency, and (iii) our improved product offering. We managed to turn the gross losses in the six months ended June 30, 2022 into gross profits of RMB267.2 million in the six months ended June 30, 2023, primarily due to that we managed to turn the gross losses into gross profits for our ESS battery products in the six months ended June 30, 2023 primarily due to the decrease in unit direct labor costs as a result of our improved production efficiency for our ESS battery products. However, in the six months ended June 30, 2023, we recorded net provision for impairment losses of inventories of RMB264.7 million, as the net realizable value of our inventories lower than their costs due to the decrease in average selling prices of our EV and ESS battery products as a result of the rapid decrease in raw material prices after entering into 2023. See "Financial Information - Selected Balance Sheet - Inventories."

In 2020, 2021 and 2022 and the six months ended June 30, 2022 and 2023, we recorded net losses of RMB53.3 million, RMB804.2 million, RMB450.8 million, RMB705.5 million and RMB919.7 million, respectively, primarily attributable to (i) low utilization rate resulting from production capacity expansion, (ii) raw material prices fluctuation, (iii) product mix and pricing strategy, (iv) operational expenditure and (v) the EV industry market conditions in early 2023. In particular, we recorded a net loss in 2020, primarily as our ESS battery products were sold at loss, which offset part of the gross profit from the sales of our EV battery products, as well as the various operating expenses we incurred. We recorded a net loss in 2021, primarily due to the gross loss we recorded for both of our EV and ESS battery products as a result of the rapid increase in raw material prices in 2021, as well as the various operating expenses we incurred. We recorded a net loss in 2022, primarily as our ESS battery products were sold at a loss in the first half of 2022, which offset part of the gross profit from the sale of both EV and ESS battery products in the second half of 2022, as well as the various operating expenses we incurred. We recorded a net loss in the six months ended June 30, 2023, primarily due to the temporary slowdown in the EV industry in the first half of 2023, which resulted in (i) the recognition of gross losses from our EV battery products, (ii) the net impairment losses on financial assets we recorded in the first half of 2023, mainly attributable to the provision for impairment losses of trade receivables we prudently recorded for certain EV battery products customers on an individual basis, in consideration of their operating performance, liquidity position and our communication with them on the payment schedules, and (iii) the significant increase in our operating expenses attributable to the increase in R&D expenses as a percentage of our revenue from 6.4% in the six months ended June 30, 2022 to 7.7% in the six months ended June 30, 2023. See "Business - Business Sustainability."

We recorded net operating cash outflows in 2021 and 2022, which were primarily attributable to our net losses for the respective year/period as well as significant increases in various working capital balances as our scale of operations grew, including trade and bills receivables, inventory and restricted cash, partially offset by significant increases in trade and bill payables.

In light of the continuous market competition in the lithium-ion battery industry in the second half of 2023, we expect to record net loss in 2023. Against such backdrop, we will need to set out our product prices more competitively in the short term in consideration of market share growth. We believe that we will be able to become profitable and generate operating cash inflow in 2025, and we plan to achieve that through the following in addition to our adjustment of product prices:

Improving production efficiency. We have taken several initiatives in recent years to improve our production efficiency. We will continue to utilize our production technologies, equipment and machinery, and further optimize our production processes and techniques to improve our production efficiency and aim to reduce the consumption of raw materials per Wh through improvement of production efficiency. In addition, as we accumulate experience in EV and ESS battery manufacturing, our workforce would become more familiar with the operation and management of production lines, which will also contribute to production efficiency improvement.

- Strengthening Resilience to Raw Material Cost Fluctuations. As we expand our business and production scale, we will need more raw materials. In response to the rapid and sharp fluctuation in raw material prices, we have historically taken and going forward will continue to take measures such as (i) strategic cooperation with major suppliers of raw materials to primarily lock the quantity of our key raw materials in advance based on our prudent estimation of market trend and according to our production plan, to ensure that the Group would have sufficient supply for its production needs. Such agreements mostly did not lock the price of the relevant raw materials and will subject to periodic review and adjustments based on the prevailing market price, (ii) utilization of our price adjustment mechanism in our sales agreement to pass down the increased prices to our customers, and (iii) leveraging on our advantages among the supply chain from Tsingshan Group's network to help our suppliers source feedstock materials, such as lithium carbonate. However, we may not have strong bargaining power with customers and suppliers, and may not be able to effectively mitigate the impact of raw material price fluctuations despite all the measures being put in place.
- Increasing Sales Revenue. Going forward, we aim to continue our dual-focus strategy and strategically allocate our production capacity for both EV and ESS battery products to capitalize on the expected strong growths in both areas. In particular, we plan to further increase our sales through (i) improved product offerings and increasing bargaining power, and (ii) optimizing customer base and improving product mix.
- Forming Economies of Scale. Higher margins are typically associated with the economies of scale. As we grow our operational scale and achieve better economies of scale, we expect our operation expenses, largely of relatively fix nature, to account for a decreasing proportion of our revenue.

See "Business - Business Sustainability" for further details.

RESULTS OF OPERATIONS

The table below summarizes our results of operations with selected items of our consolidated statement of profit or loss and as percentages of our total revenue for the years indicated.

		Y	Year Ended De	ecember 31		Six Months Ended June 30,				
	2020		2021	1	2022	ł	2022		2023	
				(in RMB	thousands, exc	ept for perc	entages)			
							(unaudi	dited)		
Revenue	906,986	100.0%	2,109,144	100.0%	14,647,778	100.0%	4,016,575	100.0%	6,594,794	100.0%
Cost of sales	(795,888)	(87.8)%	(2,434,024)	(115.4)%	(13,559,490)	(92.6)%	(4,157,865)	$\frac{(103.5)\%}{}$	(6,327,560)	(95.9)%
Gross profit/(loss)	111,098	12.2%	(324,880)	(15.4)%	1,088,288	7.4%	(141,290)	(3.5)%	267,234	4.1%
Selling and distribution										
expenses	(34,036)	(3.8)%	(72,346)	(3.4)%	(320,795)	(2.2)%	(98,897)	(2.5)%	(157,715)	(2.4)%
Administrative expenses	(34,007)	(3.7)%	(160,612)	(7.6)%	(346,787)	(2.4)%	(151,759)	(3.8)%	(239,655)	(3.6)%
R&D expenses	(72,716)	(8.0)%	(245,558)	(11.6)%	(767,685)	(5.2)%	(257,142)	(6.4)%	(505,246)	(7.7)%
Loss before tax	(53,279)	(5.9)%	(804,209)	(38.1)%	(450,798)	(3.1)%	(705,472)	(17.6)%	(918,106)	(13.9)%
Loss for the year/period	(53,279)	(5.9)%	(804,209)	(38.1)%	(450,823)	(3.1)%	(705,472)	(17.6)%	(919,734)	(13.9)%
Attributable to:										
Owners of the parent	(40,843)	(4.5)%	(717,227)	(34.0)%	(354,121)	(2.4)%	(609,030)	(15.2)%	(710,215)	(10.8)%
Non-controlling interests	(12,436)	(1.4)%	(86,982)	(4.1)%	(96,702)	(0.7)%	(96,442)	(2.4)%	(209,519)	(3.2)%

Non-IFRS Measure

To supplement our consolidated statements of profit or loss that are presented in accordance with IFRS, we also use adjusted EBITDA as a non-IFRS measure, which is not required by, or presented in accordance with, IFRS. We believe that this non-IFRS measure facilitates comparisons of operating performance from period to period by eliminating potential impacts of certain items. We believe that this measure provides useful information to investors and others in understanding and evaluating our consolidated statements of profit or loss in the same manner as they help our management. However, our presentation of adjusted EBITDA (non-IFRS measure) may not be comparable to similar item measures presented by other companies. The use of this non-IFRS measure has limitations as an analytical tool, and you should not consider it in isolation from, or as substitute for analysis of, our consolidated statements of profit or loss or financial condition as reported under IFRS.

We define adjusted EBITDA (non-IFRS measure) as loss for the year adding back income tax expenses, financial cost, depreciation and amortization and share incentive expense, and deducting interest income. The share incentive expense is non-cash equity-settled employee related expense arising from grant of share incentive awards.

	Year 1	Ended December	: 31,	Six Months Ended June 30,		
	2020 2021 2022		2022	2022	2023	
		(in RMB thousand	nds, except for	percentages) (unaudited)		
Loss for the year Income tax expenses	(53,279)	(804,209)	(450,823) 25	(705,472)	(919,734) 1.628	
Finance cost	22,775	32,659	188,925	78,178	113,114	
Interest income	(2,523)	(9,211)	(96,071)	(14,093)	(67,166)	
Depreciation and amortization	89,441	166,371	514,280	168,516	420,519	
Share incentive expense		42,608	133,637	63,912	77,127	
Adjusted EBITDA (non-IFRS measure)	56,414	(571,782)	289,973	(408,959)	(374,512)	
Adjusted EBITDA margin (non-IFRS measure)	6.2%	(27.1)%	2.0%	(10.2)%	(5.7)%	

Summary of Results of Operations

We recorded negative adjusted EBITDA (non-IFRS measures) of RMB571.8 million in 2021, primarily attributable to our gross losses and operating expenses in 2021. We managed to record positive adjusted EBITDA (non-IFRS measures) of RMB290.0 million in 2022. Such change was primarily because we managed to turn gross losses in 2021 into gross profits in 2022. However, due to (i) the gross losses of our EV battery products, and (ii) our increased operating expenses and impairment losses on financial assets, we recorded negative adjusted EBITDA (non-IFRS measures) of RMB374.5 million with negative adjusted EBITDA margin (non-IFRS measure) of 5.7% in the six months ended June 30, 2023, which decreased from negative adjusted EBITDA (non-IFRS measures) of RMB409.0 million with negative adjusted EBITDA margin (non-IFRS measure) of 10.2% in the six months ended June 30, 2022 primarily due to the fact that we managed to turn the gross losses of RMB141.3 million in the six months ended June 30, 2022 into the gross profits of RMB267.2 million in the six months ended June 30, 2023.

Our revenue increased significantly from RMB907.0 million in 2020 to RMB2,109.1 million in 2021, and further to RMB14,647.8 million in 2022. Such strong increase was primarily due to (i) the rapid development of both EV and ESS industry in PRC and globally, (ii) our continuous efforts to expand our customer base, (iii) the rapid expansion of our production capacity, and (iv) our adjustment of prices of both of our EV and ESS battery products. Our revenue increased from RMB4,016.6 million in the six months ended June 30, 2022 to RMB6,594.8 million in the six months ended June 30, 2023, primarily due to the significant increase in our sales of ESS battery products, attributable to (i) the rapid development of ESS industry in PRC and globally, (ii) our continuous efforts to expand our customer base, and (iii) our strategic allocation of more production capacity to our ESS battery products enabled by our dual-focus strategy and in response to the rapid development of global ESS industry.

We recorded gross profits of RMB111.1 million in 2020 with a gross profit margin of 12.2%, while it turned into gross losses of RMB324.9 million in 2021 with a negative gross profit margin of 15.4%. Such change was primarily due to (i) a rapid increase in purchase price of raw materials in 2021, and (b) the fact that we were not able to timely adjust our selling prices of EV and ESS battery products in response to the rapid increase in purchase prices of raw materials. We managed to turn the gross losses in 2021 into gross profits of RMB1,088.3 million with a gross profit margin of 7.4% in 2022, primarily due to (i) our adjustment of prices of our battery products, (ii) our further improved production efficiency, and (iii) our improved product offering. We managed to turn the gross losses in the six months ended June 30, 2022 into gross profits of RMB267.2 million in the six months ended June 30, 2023, primarily due to that we managed to turn the gross losses into gross profits for our ESS battery products in the six months ended June 30, 2023.

We managed to achieve a decrease in operating expenses as a percentage of our total revenue in 2022 of 9.8%, as compared to 15.5% in 2020 and 22.6% in 2021, primarily due to the benefit of economies of scale and improvement of our production and management efficiency. The operating expenses as a percentage of our total revenue increased from 12.7% in the six months ended June 30, 2022 to 13.7% in the six months ended June 30, 2023, primarily due to the increase in R&D expenses as a result of an overall increase in our R&D activities to meet customers' demands, such as large capacity batteries, and maintain our competitive advantages in the lithium-ion battery industry by continuing providing cost-effective and demand-satisfying battery products.

Our losses for the year increased from RMB53.3 million with negative net profit margin of 5.9% in 2020 to RMB804.2 million with negative net profit margin of 38.1% in 2021, primarily due to the facts that (i) our gross profits turned into gross losses in 2021, and (ii) an increase in operating expenses attributable to the overall growth of our business. Our losses for the year decreased from RMB804.2 million in 2021 with negative net profit margin of 38.1% to RMB450.8 million in 2022 with negative net profit margin of 3.1%, primarily due to the facts that (i) we managed to turn our gross losses in 2021 into gross profits in 2022, and (ii) a decrease in operating expenses as a percentage of our total revenue in 2022 as compared to that in 2021. Our losses for the period increased from RMB705.5 million in the six months ended June 30, 2022 to RMB919.7 million in the six months ended June 30, 2023, primarily due to (i) the gross losses for our EV battery products in the six months ended June 30, 2023, mainly attributable to the decrease in selling prices and the increase in manufacturing costs as a result of the temporary slowdown in the EV market in China in early 2023, (ii) the significant increase in our operating expenses in the six months ended June 30, 2023, mainly attributable to the increase in R&D expenses in both absolute amount and as a percentage of our total revenue, and (iii) the increase in impairment losses on financial assets, mainly attributable to the impairment losses of trade receivables we prudently recorded for certain EV battery products customers on an individual basis.

See "Financial Information – Principal Components of Statement of Profit or Loss and Other Comprehensive Income – Gross Profit/(Loss) and Gross Profit Margin" and "– Period-to-Period Comparison of Results of Operations."

Revenue by Product - Usage

_		Y	ear Ended De	Six Months Ended June 30,						
	2020)	202	2021		2022		2	2023	
			(in RMB thou	ısands, except	for percen	tages)			
							(unaud	ited)		
EV battery products LFP EV battery	673,192	74.2%	981,507	46.5%	4,642,801	31.7%	1,662,547	41.4%	1,247,794	18.9%
products Ternary lithium EV	527,739	58.2%	879,564	41.7%	4,222,740	28.8%	1,378,006	34.3%	946,475	14.4%
battery products	145,453	16.0%	101,943	4.8%	420,061	2.9%	284,541	7.1%	301,319	4.5%
ESS battery products LFP ESS battery	182,105	20.1%	859,459	40.7%	8,400,597	57.4%	1,881,473	46.8%	4,320,526	65.5%
products Ternary lithium ESS	177,408	19.6%	859,459	40.7%	8,398,738	57.3%	1,879,811	46.8%	4,317,794	65.5%
battery products	4,697	0.5%	-	-	1,859	0.0%	1,662	0.0%	2,732	0.0%
Other businesses										
Sales of wastes ⁽¹⁾	43,744	4.8%	251,167	11.9%	796,789	5.4%	456,113	11.4%	165,218	2.5%
R&D services ⁽²⁾	6,299	0.7%	7,188	0.4%	22,308	0.2%	11,347	0.3%	12,316	0.2%
Others ⁽³⁾	1,646	0.2%	9,823	0.5%	785,283	5.3%	5,095	0.1%	848,940	12.9%
Subtotal	51,689	5.7%	268,178	12.8%	1,604,380	10.9%	472,555	11.8%	1,026,474	15.6%
Total	906,986	100.0%	2,109,144	100.0%	14,647,778	100.0%	4,016,575	100.0%	6,594,794	100.0%

Notes:

- (1) The sales of wastes primarily include revenue from sales of used raw materials such as the low concentration crude NMP, and other wastes such as wasted aluminum foil, wasted copper foil and wasted cells. See "Business Marketing, Sales and Customers Our Customers." Starting in July 2022, instead of selling crude NMP, we consigned third-party companies to process the crude NMP, and thus no revenue was recognized from the sales of crude NMP from then on. Under the new arrangement, the processing fees of the crude NMP were included in inventories and recorded as our cost of sales when relevant battery products are sold. Therefore, as the revenue from sales of crude NMP as wastes constituted a substantial majority of the revenue from sales of wastes before adopting the new arrangement, we expect the revenue contribution from sales of wastes as a percentage of our total revenue to decrease significantly going forward.
- (2) The revenue from provision of R&D services refers to charges on the customers for the upfront R&D services for the purpose of developing customized battery products.
- (3) Others mainly include revenue from sales of battery components.

During the Track Record Period, revenue from sales of our EV and ESS battery products increased rapidly. In 2020, as some of our EV battery products passed the verification processes required by our EV manufacturer customers, we allocated our increased production capacity to satisfy the increasing demand from such EV manufacturers, which resulted in a larger revenue contribution from our EV battery products as compared with that of our ESS battery products. In 2021, as part of our dual-focus strategy, we increased our sales to ESS manufacturer customers to pursue the growth potential, and thus the revenue contribution from sales of ESS battery products increased to a level similar to sales of EV battery products. In 2022, as a result of the continuous expansion of our production capacity and customer bases, the sales of both of our EV and ESS battery products increased significantly as compared with those in 2021. In particular, the sales of our ESS battery products surpassed the sales of our EV battery products in 2022, primarily due to (i) our further expansion of effective production capacity by 476.8% from 4.2GWh in 2021 to 24.5GWh in 2022, (ii) our allocation of more increased production capacity to our ESS battery products to meet the increasing downstream demands for our ESS battery products, and (iii) the strong demands for our ESS battery products for both household and commercial industrial applications. The revenue from others increased significantly from RMB9.8 million to RMB785.3 million in 2022, primarily due to a significant increase in sales of battery components since the second half of 2022 as we established cooperation with a U.S. EV manufacturer in relation to the sales of battery components. See "Financial Information - Period-to-Period Comparison of Results of Operations."

The proportion of revenue generated from EV battery products decreased from 74.2% in 2020 to 31.7% in 2022, primarily due to our strategic allocation of more resources to develop our ESS battery products in response to the increase in market demands for our ESS battery products against the background of rapid development of global ESS industry. The proportion of revenue generated from EV battery products decreased from 41.4% in the six months ended June 30, 2022 to 18.9% in the six months ended June 30, 2023. Such decrease was primarily due to the decrease in sales volume of our EV battery products, which was primarily because (i) the temporary slowdown in the EV industry in China in early 2023, as a result of the decline in EV subsidies and the competition from ICE vehicles, directly affected the market demands for EVs, (ii) some EV manufacturers did not place their orders for EV batteries in early 2023 because they expected the price of EV batteries to further decrease as the price of lithium carbonate decreased and the expectation that such decrease may continue, (iii) we were leaning our focus towards higher-end car models and the relevant products were still in the process of being upgraded or developed, and (iv) the sales return of approximately RMB157 million of our EV battery products from one of our major customers. Such customer was a designated EV battery pack supplier of an EV manufacturer that directly requested the use of our products, and the reason for the sales return was that the EV manufacturer upgraded its car models in response to the market demands and thus changed the demands for our EV battery products. We have established business relationship with such customer since 2019, and it was among the top five largest customers in 2020, 2021 and 2022. We negotiated with the customer and accepted the sales return in consideration of long-term strategic cooperation with it and the EV manufacturer, and that those EV battery products could be compatible for other similar car models in the markets and ready for resales after limited adjustment. Such sales return was

one-off in nature and was the result of commercial negotiation and was not due to any product defects of ours and there was no dispute between us and the customer in relation to such sales return. Our relationship with the customer and the EV manufacturer was unaffected by the sales return and we continue to provide EV battery products for such EV manufacturer afterwards. Going forward, we will continue to leverage on the flexibility of our dual-focus strategy to allocate our resources to our EV and ESS battery products in response to the fluctuation in market demands for our EV and ESS battery products, which may directly affect the revenue contribution from sales of our EV and ESS battery products. See "Business – Business Sustainability – Product Mix and Pricing Strategy."

Our other businesses mainly include sales of wastes, sales of battery components and R&D services. We sold wastes such as low concentration crude NMP which was produced during the production of our lithium-ion battery products during the Track Record Period. We provide R&D services to our customers for product development, the scope of which primarily entails customizing our battery products to meet the specification requirement for relevant EV models.

Revenue by Product - Battery Type

		Y	ear Ended D		Six Months Ended June 30,					
	2020		2021		2022		2022		2023	1
				(in RMB thousands, except for percentages)						
							(unaud	ited)		
LFP battery products Ternary lithium	705,148	77.7%	1,739,022	82.5%	12,621,477	86.2%	3,257,817	81.1%	5,264,269	79.8%
battery products	150,149	16.6%	101,944	4.7%	421,921	2.9%	286,203	7.1%	304,051	4.6%
Other businesses	51,689	5.7%	268,178	12.8%	1,604,380	10.9%	472,555	11.8%	1,026,474	15.6%
Total	906,986	100.0%	2,109,144	100.0%	14,647,778	100.0%	4,016,575	100.0%	6,594,794	100.0%

During the Track Record Period, we generated a substantial majority of revenue from sales of LFP battery products. The exponential growth of revenue from our LFP battery products during the Track Record Period was mainly attributable to (i) our increased sales volume of ESS battery products, the substantial majority of which were LFP battery products as LFP batteries are safer and more cost-effective compared to ternary batteries and are widely used for energy storage uses in the industry, and (ii) the preference of LFP battery products of our EV manufacturer customers due to the lower cost and higher battery safety of LFP battery products. While ternary batteries demonstrate characteristics such as high energy density and long driving range, they are typically more expensive due to the use of resources such as nickel and cobalt as compared to LFP batteries. See "Financial Information – Principal Components of Statement of Profit or Loss and Other Comprehensive Income – Revenue – Revenue by Product – Battery Type."

Revenue by Region

	Six Months Ended June 30,									
	2020		2021		2022		2022		2023	}
	(in RMB thousands, except for percentages) (unaudited)									
PRC ⁽¹⁾	904,476	99.7%	2,091,700	99.2%	14,480,096	98.8%	3,905,432	97.2%	6,218,709	94.3%
Overseas ⁽¹⁾⁽²⁾	2,510	0.3%	17,444	0.8%	167,682	1.2%	111,143	2.8%	376,085	5.7%
Total	906,986	100.0%	2,109,144	100.0%	14,647,778	100.0%	4,016,575	100.0%	6,594,794	100.0%

Notes:

Sales Volume and Average Selling Price of Battery Products

		Yea	ar Ended	December 3		Six Months Ended June 30,					
	2	020	2	021	2	022	2022			2023	
	Sales volume	Average selling price	Sales volume	Average selling price	Sales volume	Average selling price	Sales volume	Average selling price	Sales volume	Average selling price	
	(GWh)	(RMB/Wh)	(GWh)	(RMB/Wh)	(GWh)	(RMB/Wh)	(GWh)	(RMB/Wh)	(GWh)	(RMB/Wh)	
Product type – Usage EV battery products LFP EV battery	1.24	0.54	1.87	0.52	6.13	0.76	2.20	0.76	1.82	0.69	
products	1.05	0.50	1.73	0.51	5.66	0.75	1.87	0.74	1.44	0.66	
Ternary lithium EV battery products	0.19	0.76	0.14	0.67	0.48	0.88	0.34	0.85	0.38	0.78	
ESS battery products LFP ESS battery	0.31	0.59	1.43	0.60	10.48	0.80	2.50	0.75	5.95	0.73	
products Ternary lithium ESS	0.31	0.57	1.43	0.60	10.48	0.80	2.49	0.75	5.94	0.73	
battery products	0.01	0.53			0.00	0.88	0.00	0.82	0.01	0.38	
Total	1.55	0.55	3.30	0.56	16.61	0.79	4.70	0.75	7.77	0.72	
Product type - Battery											
type LFP battery products Ternary lithium battery	1.35	0.52	3.14	0.55	16.13	0.78	4.36	0.75	7.38	0.71	
products	0.20	0.75	0.16	0.64	0.48	0.88	0.34	0.85	0.39	0.78	
Total	1.55	0.55	3.30	0.56	16.61	0.79	4.70	0.75	7.77	0.72	

⁽¹⁾ Based on the location of our customer who signed the sales and purchase agreements with us. Some of our PRC customers are ESS system integrators that export their products integrating our battery products to overseas end users.

⁽²⁾ Mainly include Indonesia, Australia, Morocco, Turkey, India, Brazil, Poland and Belgium.

	Year Ended December 31,							Six Months Ended June 30,				
	2020		2021 2022		20	022	2023					
	Sales volume (GWh)	Average selling price (RMB/Wh)	Sales volume (GWh)	Average selling price (RMB/Wh)	Sales volume (GWh)	Average selling price (RMB/Wh)	Sales volume (GWh)	Average selling price (RMB/Wh)	Sales volume (GWh)	Average selling price (RMB/Wh)		
Location of customer PRC Overseas	1.55	0.55	3.29	0.55	16.46	0.78	4.61 0.09	0.74	7.29	0.71 0.78		
Total	1.55	0.55	3.30	0.56	16.61	0.79	4.70	0.75	7.77	0.72		

Cost of Sales

	Year Ended December 31,						Six Months Ended June 30,			
	2020		2021		2022		2022		2023	
				(in RMB thousands, except for percentages)						
							(unaud	ited)		
Cost of Sales for Battery Products										
Raw material costs	537,106	67.5%	1,662,019	68.3%	10,835,792	79.9%	3,088,802	74.3%	4,369,968	69.1%
Manufacturing costs	139,676	17.6%	318,550	13.0%	830,035	6.1%	344,068	8.3%	663,962	10.5%
Direct labor costs	71,224	8.9%	174,614	7.2%	499,924	3.7%	254,631	6.1%	286,346	4.5%
Cost of Sales for Other Businesses										
Other costs	47,882	6.0%	278,841	11.5%	1,393,739	10.3%	470,364	11.3%	1,007,284	15.9%
Total	795,888	100.0%	2,434,024	100.0%	13,559,490	100.0%	4,157,865	100.0%	6,327,560	100.0%

Raw materials costs remained as the largest component of our cost of sales throughout the Track Record Period. Manufacturing costs and direct labor costs as a percentage of our total cost of sales decreased throughout the Track Record Period primarily due to (i) the increase in raw materials costs as a result of the increase in purchase price of raw materials, and (ii) the improvement of production efficiency and economies of scale. Our other costs increased during the Track Record Period, primarily due to (i) our increased sales of wastes which was in line with our increased production volume of battery products, and (ii) a significant increase in sales of battery components since the second half of 2022. See "Financial Information – Principal Components of Statement of Profit or Loss and Other Comprehensive Income – Cost of Sales" and "Financial Information – Period-to-Period Comparison of Results of Operations."

Gross Profit/(Loss) and Gross Profit Margin by Product - Usage

	Year Ended December 31,					Six Months Ended June 30,				
	2020		2021		2022		2022		2023	
	Gross Profit/ (loss)	Gross Profit Margin	Gross Profit/ (loss)	Gross Profit Margin	Gross Profit/ (loss)	Gross Profit Margin	Gross Profit/ (loss)	Gross Profit Margin	Gross Profit/ (loss)	Gross Profit Margin
				(in RMB th	nousands, ex	cept for per	centages)			
							(unau	dited)		
EV battery products	130,434	19.4%	(103,289)	(10.5)%	146,207	3.1%	83,107	5.0%	(32,083)	(2.6)%
LFP EV battery products Ternary lithium EV battery	118,840	22.5%	(69,175)	(7.9)%	102,555	2.4%	51,974	3.8%	(12,671)	(1.3)%
products	11,594	8.0%	(34,114)	(33.5)%	43,652	10.4%	31,133	10.9%	(19,412)	(6.4)%
ESS battery products	(23,143)	(12.7)%	(210,928)	(24.5)%	731,441	8.7%	(226,586)	(12.0)%	280,129	6.5%
LFP ESS battery products Ternary lithium ESS	(22,555)	(12.7)%	(210,928)	(24.5)%	734,892	8.8%	(221,712)	(11.8)%	282,139	6.5%
battery products	(588)	(12.5)%	0	0.0%	(3,451)	(185.6)%	(4,874)	(293.3)%	(2,010)	(73.6)%
Other businesses	3,807	7.4%	(10,663)	(4.0)%	210,640	13.1%	2,189	0.5%	19,188	1.9%
Total	111,098	12.2%	(324,880)	(15.4)%	1,088,288	7.4%	(141,290)	(3.5)%	267,234	4.1%

During the Track Record Period, we recorded gross profits for our EV battery products in 2020, 2022 and the six months ended June 30, 2022. We recorded gross losses for our EV battery products in the six months ended June 30, 2023, primarily due to (i) the temporary slowdown in the EV industry in early 2023 and the increasing competition in the EV industry, which negatively affected our EV battery products sales volume and gross profit margin, and (ii) the higher unit manufacturing costs attributable to the decrease in sales of our EV battery products, while the fixed costs did not decrease to the same extent. We managed to turn the gross losses of our ESS battery products in 2021 and the six months ended June 30, 2022 into gross profits in 2022 and the six months ended June 30, 2023, primarily attributable to (i) our adjustment of prices of our ESS battery products in response to the fluctuation of raw material prices, which was also in line with the prevailing market trends according to the F&S Report, (ii) our further improved production efficiency, and (iii) our improved product offering. See "Financial Information – Principal Components of Statement of Profit or Loss and Other Comprehensive Income – Gross Profit/(Loss) and Gross Profit Margin by Product – Usage."

Gross Profit/(Loss) and Gross Profit Margin by Product - Battery Type

	Year Ended December 31,					Six	Months Er	ided June 3	30,	
	2020		2021		2022		2022		2023	
	Gross Profit/ (loss)	Gross Profit Margin								
				(in RMB th	housands, exc	cept for per	rcentages)			
							(unaud	lited)		
LFP battery product Ternary lithium battery	96,286	13.7%	(280,103)	(16.1)%	837,446	6.6%	(169,738)	(5.2)%	269,468	5.1%
products	11,005	7.3%	(34,114)	(33.5)%	40,202	9.5%	26,259	9.2%	(21,422)	(7.0)%
Other businesses	3,807	7.4%	(10,663)	(4.0)%	210,640	13.1%	2,189	0.5%	19,188	1.9%
Total	111,098	12.2%	(324,880)	(15.4)%	1,088,288	7.4%	(141,290)	(3.5)%	267,234	4.1%

During the Track Record Period, the gross profit or loss from the sales of our LFP battery products was primarily affected by (i) the fluctuation in purchase prices of raw materials, (ii) the release of the benefit of economies of scale as the result of our expansion of production capacity, (iii) the prevailing industry trend, and (iv) product mix, particularly in different battery capacity. The gross profit or loss from the sales of our ternary lithium battery products experienced stronger fluctuation during the Track Record Period, primarily due to (i) the relatively small production volume of our ternary lithium battery products as a result of the then limited production capacity and we were yet to form economies of scale, and (ii) the strong fluctuation in purchase prices of cathode materials of ternary lithium battery products. See "Financial Information – Principal Components of Statement of Profit or Loss and Other Comprehensive Income – Gross Profit/(Loss) and Gross Profit Margin by Product – Battery Type."

Gross Profit/(Loss) and Gross Profit Margin by Region

	Year Ended December 31,					Six Months Ended June 30,				
	2020		2021		2022		2022		2023	
	Gross Profit/ (loss)	Gross Profit Margin	Gross Profit/ (loss)	Gross Profit Margin						
			(in RMB the	ousands, exce	ept for per	centages)			
							(unaud	lited)		
PRC	109,805	12.1%	(333,607)	(15.9)%	1,071,086	7.4%	(161,011)	(4.1)%	210,764	3.4%
Overseas	1,293	51.5%	8,727	50.0%	17,202	10.3%	19,721	17.7%	56,470	15.0%
Total	111,098	12.2%	(324,880)	(15.4)%	1,088,288	7.4%	(141,290)	(3.5)%	267,234	4.1%

During the Track Record Period, sales to overseas customers were more profitable than sales to domestic customers primarily because the products we sold to overseas were mainly customized ESS battery packs that commanded higher selling prices and resulted in a higher gross profit margin. In 2022, the gross profit margin for the sales to overseas decreased from 51.5% in 2020 and 50.0% in 2021 to 10.3% in 2022, primarily because (i) the competitive prices we offered to our overseas customers in 2022 due to the increasing competition in overseas markets and in consideration of obtaining more market share, and (ii) the rapid increase in raw material prices in 2022. Our gross profit margin for sales to overseas customers decreased from 17.7% in the six months ended June 30, 2022 to 15.0% in the six months ended June 30, 2023, primarily due to our adjustment of selling prices in response to the increasing competition. See "Financial Information – Principal Components of Statement of Profit or Loss and Other Comprehensive Income – Gross Profit/(Loss) and Gross Profit Margin by Region."

Key Regulatory Developments and Industry Updates

Considering the automobile industry's significant contribution to global carbon emissions, the significant increase in global EV sales in 2022 was a success of the global decarbonization process. Furthermore, international conferences such as the COP27 2022, the UN climate change conference suggest that the EV market growth is not likely to be a one-off phenomenon. The continuation of global EV adoption in the future is expected to positively affect the Group's business operations and outlook.

In terms of EV market in China, the PRC government published the Announcement on the Continuation of the Vehicle Purchase Tax Exemption Policy for New Energy Vehicles on September 2022, which means the tax relief on EV purchases will continue to be in effect, driving the growth of the EV market, and in turn the outlook of the Group. On June 19, 2023, the PRC government published the Announcement on Extending and Optimizing the Vehicle Purchase Tax Exemption Policy for New Energy Vehicles, according to which, EVs purchased from January 1, 2024, to December 31, 2025, will be exempted from vehicle purchase tax, with a maximum tax exemption of RMB30,000 for each new energy passenger vehicle, and for new energy vehicles purchased from January 1, 2026, to December 31, 2027, the vehicle purchase tax will be reduced by half, with a maximum tax reduction of RMB15,000 for each new energy passenger vehicle. On the other hand, the termination of EV subsidy on December 31, 2022 had an adverse effect on the EV markets. Affected by the termination of the EV subsidies and the overall downward of global macro-economies, there was a temporary slowdown in the growth of China's EV market in early 2023. However, the impact from the termination of EV subsidy is not expected to be substantial over the long term, considering (i) the increase in EV sales volume from 6.8 million units in 2022 to 18.1 million units as expected in 2027, with a CAGR of 21.3%, (ii) the maturity of the overall EV markets in China with more advanced manufacturing technology, more comprehensive domestic supply chain, expansion of production scale, intensified competition among EV manufacturers which could lead to the overall decrease in costs of EVs to mitigate the impact of termination of subsidy, (iii) the high consumer demand, and (iv) the overall supportive policies in favor of the development of EVs in China, for example the above-mentioned extended tax relief, despite the decline and

termination of subsidies. As a result, even after the decline and termination of the EV subsidies, the China's EV market still maintained a relatively high growth rate, and our Directors are of the view that such positive trend is expected to continue after China's EV industry undergoes short term adjustment. We have seen a sign of recovery for the growth rate of EV sales volume in China since the second quarter of 2023. According to the F&S Report, the sales volume of EVs in China in the second quarter of 2023 reached 2.2 million units, representing a year-on-year growth rate of 60.9%.

Based on (i) the market analysis on the current and future trends, drivers, challenges, opportunities, policies and regulations of the EV industry in China as set out above; and (ii) the Joint Sponsors' discussion with Frost & Sullivan, which has represented to the Joint Sponsors that, based on its independent research, the impact from the termination of EV subsidy is not expected to be substantial over the long term, nothing material has come to the Joint Sponsors' attention that would lead them to cast doubts on the Directors' view above.

In terms of ESS market, authorities in China published policies such as *Guidance on Promoting the Development of Energy Electronics Industry* and *The Implementation Plan on Promoting the High-Quality Development of New Energy in the New Era* which encouraged the development of clean energy projects, ESS batteries and relevant technologies. Since 2016, the U.S. government have extended the investment tax credit for both grid-scale and residential ESS. In May 2022, the European Commission presented the REPowerEU Plan to deal with the global energy market disruption caused by the Russian-Ukrainian War, which aimed to help EU save energy, produce clean energy and diversify its energy supplies. It also recognized that energy storage played a key role in ensuring security of supply and supporting renewables integration, reducing the need for pollutant gas power plants. Driven by the favorable policy environment, the global ESS battery market is emerging with vast growth potential. Such favorable policies are expected to bring more opportunities to the ESS market and will hence have a positive impact on our business outlook and financial performance.

In terms of raw materials, the average price for lithium carbonate decreased rapidly in 2023 as compared to that in 2022, primarily due to the temporary slowdown in the EV market since early 2023. According to the F&S Report, the average price for lithium carbonate decreased from an average of RMB496,100 per ton in 2022 to RMB333,100 per ton in the six months ended June 30, 2023, which further decreased to RMB239,900 per ton in the three months ended September 30, 2023. According to the same source, the average price for the cathode material for LFP battery products decreased from RMB157,800 per ton in 2022 to RMB112,900 per ton in the six months ended June 30, 2023, which further decreased to RMB82,500 per ton in the three months ended September 30, 2023. As a result, there is an industry-wide decrease in prices of lithium-ion battery products in the nine months ended September 30, 2023.

See "Industry Overview" for further details.

The Impact of Raw Material Price Fluctuation

The prices of raw materials directly affect our cost of sales and our gross profit. In 2020, 2021 and 2022 and the six months ended June 30, 2022 and 2023, costs of raw materials accounted for 67.5%, 68.3%, 79.9%, 74.3% and 69.1% of our cost of sales for the respective periods and 59.2%, 78.8%, 74.0%, 76.9% and 66.3% of our revenue for the respective periods.

The price of raw material, particularly lithium carbonate, a key raw material for cathode materials for LFP battery products, experienced significant fluctuation during the Track Record Period.

Increase of lithium carbonate and LFP cathode material prices during 2020 to 2022. The price for lithium carbonate experienced significant increase from 2020 to 2022. Such increase was primarily due to a shortage in the supplies of lithium carbonate since the last quarter of 2020 resulting from the rising demand for lithium battery products. According to the F&S Report, the average price for lithium carbonate increased from RMB47,100 per ton in 2020 to RMB131,100 per ton in 2021 and further increased to RMB496,100 per ton in 2022. As a result, the average price for cathode material for LFP battery products increased significantly from RMB37,300 per ton in 2020 to RMB157,800 per ton in 2022. The unit cost of raw materials for our battery products increased from RMB0.35 per Wh in 2020 to RMB0.50 per Wh in 2021 and further increased to RMB0.65 per Wh in 2022.

In response to the rapid price increase, in November 2021, with major customers that entered into fixed price framework sales agreement with us, we started to adjust our pricing by entering into supplemental agreements with them. As the increasing trend of raw material prices persisted, in the second quarter of 2022, we started to introduce price adjustment mechanism into our contracts with customers in response to fluctuations in raw material prices. Such practice was also an industry norm in 2022, according to the F&S Report. As a result, we managed to record gross profit for our battery products in the second half of 2022.

Decrease of lithium carbonate and LFP cathode material prices in 2023. Entering into 2023, there was a temporary slowdown in the EV industry in China, and the average price for lithium carbonate decreased rapidly as compared to that in 2022. According to the F&S Report, the average price for lithium carbonate decreased from RMB461,200 per ton in the six months ended June 30, 2022 to RMB333,100 per ton in the six months ended June 30, 2023, which further decreased to RMB239,900 per ton in the three months ended September 30, 2023. As a result, the average price for cathode material for LFP battery products decreased from RMB152,200 per ton in the six months ended June 30, 2023, and further decreased to RMB82,500 per ton in the three months ended September 30, 2023. The unit cost of raw materials for our battery products decreased from RMB0.66 per Wh in the six months ended June 30, 2022 to RMB0.56 per Wh in the six months ended June 30, 2023.

Against this backdrop, the selling prices of our battery products decreased rapidly in the first half of 2023. Meanwhile, the relevant costs of raw materials did not decrease to the same extent as there was a lag of time before the decrease in market prices of raw materials leads to a decrease in our own cost of sales. In the six months ended June 30, 2023, we recorded net provision for impairment losses of inventories of RMB264.7 million, as the net realizable value of our inventories is lower than their costs due to the decrease in selling prices of our battery products. See "Financial Information - Selected Balance Sheet - Inventories." According to the F&S Report, the impairment loss of inventories resulted from the rapid decrease in prices of raw materials was not specific to us, and the peers in the industry also faced similar problems. To mitigate the impact from the decrease in prices of raw materials in the first half of 2023. we took a more prudent procurement strategy of raw materials and implemented a refined inventory management including reducing the stock-up amount and maintaining a lower level of raw material inventories, as well as closely monitoring the market trend of raw material prices. We also paid close attention to the market condition of raw materials and maintained close relationship with our suppliers to monitor the market trend of raw material prices. Despite such procurement and inventory management strategies, we recorded a gross loss for our EV battery products in the first half of 2023.

In long-term, to facilitate our overall business growth and increase our output, we will procure more raw materials in absolute amount. However, in the short term, to mitigate the impact of raw materials price fluctuations, we also need to adjust our stock-up amount and inventory levels from time to time based on certain factors including (i) our production plan in response to the changes in market demand for our battery products and (ii) the trend of raw material prices.

There is no guarantee that we will not experience such significant fluctuation in raw material prices in the future. We cannot assure you that we will always be able to adjust our selling prices in a timely manner to fully pass down the costs increase to our customers and secure raw material supplies at favorable prices when raw material prices increase, on the one hand. On the other hand, when raw material prices decrease, there is no assurance that we can always maintain the selling prices of our products at a level that is favorable to us. We may not have strong bargaining power with customers and suppliers, and may not be able to effectively mitigate the impact of raw material price fluctuations despite all the measures being put in place. Our business and our results of operations have been materially affected by the fluctuation in raw material prices in the past, and may be materially and adversely affected in the future if we fail to mitigate the risks associated therewith. See "Risk Factors – We are Exposed to Risks Relating to Price Fluctuations of Raw Materials."

FINANCIAL POSITION

Set forth below is a summary of our historical statement of financial position.

	As	of December 3	31,	As of June 30,
	2020	2021	2022	2023
		(in RMB th	housands)	
Non-current assets	1,500,213	5,150,963	10,002,704	14,423,643
Current assets	1,154,994	3,873,676	16,438,699	13,945,798
Total assets	2,655,207	9,024,639	26,441,403	28,369,441
Current liabilities	2,122,156	6,430,044	10,399,482	10,889,018
Net current assets/(liabilities)	(967,162)	(2,556,368)	6,039,217	3,056,780
Non-current liabilities	203,938	351,715	4,590,348	6,871,457
Net assets	329,113	2,242,880	11,451,573	10,608,966
Non-controlling interests	100,761	213,889	702,626	493,107

Our net current liabilities increased from RMB967.2 million as of December 31, 2020, to RMB2,556.4 million as of December 31, 2021 primarily due to (i) an increase in trade and bills payables mainly attributable to our increased procurement of raw materials in line with our increased production capacity, and (ii) an increase in amount due to related parties mainly including the loans and related interests due to related parties mainly used for our expansion plans. Our net current liabilities of RMB2,556.4 million as of December 31, 2021 turned into net current assets of RMB6,039.2 million as of December 31, 2022, primarily due to (i) an increase in current assets, including (a) an increase in inventories in line with our business growth, (b) an increase in trade and bills receivables as a result of our business growth, (c) an increase in due from related parties as a result of our increased sales to our related parties, (d) an increase in restricted cash as a result of our increasing use of bills to settle with our suppliers, and (e) an increase in cash and cash equivalent mainly as a result of the Pre-IPO Investment; and (ii) a decrease in amounts due to related parties due to our repayment of amount due to our related parties. Our net current assets decreased from RMB6,039.2 million as of December 31, 2022 to RMB3,056.8 million as of June 30, 2023, primarily due to (i) a decrease in current assets, mainly including decrease in trade and bills receivables primarily due to the settlement of trade receivables with our customers, amount due from related parties primarily due to the decrease in sales to our related parties, and cash and cash equivalents, and (ii) an increase in current liabilities, mainly including increase in other payables and accruals mainly attributable for our increased payables for purchase of property, plant and equipment in relation to our production expansion plan, and the interest-bearing bank borrowings for financing our production expansion plan. See "Financial Information – Liquidity and Capital Resources - Net Current Assets/Liabilities" and "- Indebtedness - Loans and Related Interests Due to Related Parties."

Our net assets increased from RMB151.4 million as of January 2020 to RMB329.1 million as of December 31, 2020, primarily due to an amount of RMB231.0 million as a result of the business combination under common control, which was partially offset by the total comprehensive loss for the year of RMB53.3 million. Our net assets increased from RMB329.1 million as of December 31, 2020 to RMB2,242.9 million as of December 31, 2021, primarily due to (i) contribution from shareholders of RMB2,615.0 million, which consisted of capital contributions of RMB900 million from several shareholders in August 2021 and capital contributions of RMB1,715 million from two shareholders in November 2021, (ii) contribution from non-controlling interests of RMB243.9 million, and (iii) share incentive plan expenses of RMB42.6 million, which was partially offset by (i) the loss for the year of RMB804.2 million, and (ii) an amount of RMB183.5 million as a result of the business combination under common control for the acquisition of BatteroTech Shanghai. Our net assets increased from RMB2,242.9 million as of December 31, 2021 to RMB11,451.6 million as of December 31, 2022, primarily due to (i) contribution from shareholders of RMB8,940.8 million, which consisted of proceeds received from issuing shares of RMB2,900 million in April and May 2022, RMB460.0 million in July 2022 and RMB5,580.8 million in August and September 2022, (ii) contribution from non-controlling interests of RMB588.0 million, and (iii) share incentive plan expenses of RMB133.6 million, which was partially offset by (i) the loss for the year of RMB450.8 million, and (ii) the amount of RMB2.9 million for the acquisition of noncontrolling interests. Our net assets decreased from RMB11,451.6 million as of December 31, 2022 to RMB10,609.0 million as of June 30, 2023, primarily due to losses of RMB919.7 million, which was partially offset by the share incentive plan expenses of RMB77.1 million. See "Consolidated Statements of Change of Equity" in Accountants' Report in Appendix I to this prospectus.

CASH FLOWS

The table below sets forth our cash flows for the periods indicated.

	Year Ei	nded Decemb	er 31,	Six Months Ended June 30,
	2020	2021	2022	2023
		(in RMB th	nousands)	
Net cash flows generated from/(used in) operating activities	176,548	(1 957 294)	(2,230,473)	453,497
Net cash flows used in	170,540	(1,937,294)	(2,230,473)	733,797
investing activities Net cash generated from	(689,374)	(2,920,950)	(3,981,731)	(3,902,802)
financing activities	631,197	5,307,490	10,531,636	2,570,166
Net increase in cash and				
cash equivalents	118,371	429,246	4,319,432	(879,139)
Net foreign exchange				
difference Cash and cash equivalents at	(2,005)	4,831	1,123	(471)
beginning of the year/period	30,064	146,430	580,507	4,901,062
Cash and cash equivalents at				
end of the year/period	146,430	580,507	4,901,062	4,021,452

Our net operating cash outflows in 2021 and 2022 were primarily attributable to our net losses for the respective periods as well as significant increases in various working capital balances as our scale of operations grew, including trade and bills receivables, inventory and restricted cash, partially offset by significant increases in trade and bill payables.

For a more detailed cash flow analysis, please see "Financial Information - Cash Flows."

Six

KEY FINANCIAL RATIOS

				Months	
				Ended/	
				As of	
	Year Ende	d/As of Decem	ber 31,	June 30,	
	2020	2021	2022	2023	
Return on assets ⁽¹⁾	(2.0)%	(8.9)%	(1.7)%	(3.2)%	
Return on equity ⁽²⁾	(16.2)%	(35.9)%	(3.9)%	(8.7)%	
Gearing ratio ⁽³⁾	293.0%	142.5%	40.9%	67.6%	
Current ratio ⁽⁴⁾	0.5	0.6	1.6	1.3	
Quick ratio ⁽⁵⁾	0.4	0.5	1.3	1.0	

Notes:

- (1) Return on assets is calculated based on the total profit/(loss) for the relevant year/period divided by the ending balance of total assets and multiplied by 100%.
- (2) Return on equity is calculated based on the total profit/(loss) for the relevant year/period divided by the ending balance of total equity and multiplied by 100%.
- (3) Gearing ratio is calculated based on the interest-bearing bank borrowings, lease liabilities and loans and related interests due to related parties divided by the ending balance of total equity and multiplied by 100%.
- (4) Current ratio is calculated based on the total current assets divided by the total current liabilities as at the end of the respective year/period.
- (5) Quick ratio is calculated as total current assets less inventories divided by the total current liabilities as at the end of the respective year/period.

Our gearing ratio decreased from 293.0% as of December 31, 2020 to 142.5% as of December 31, 2021, primarily due to a significant increase in our total equity attributable to the capital increase, and further decreased to 40.9% as of December 31, 2022 primarily due to a significant increase in our total equity attributable to the proceeds from Pre-IPO Investment. Our gearing ratio increased from 40.9% as of December 31, 2022 to 67.6% as of June 30, 2023 primarily due to the increase in our interest-bearing bank borrowings and the decrease in our total equity primarily attributable to the loss we recorded. See "Financial Information – Key Financial Ratios – Gearing Ratio."

Our current ratio increased from 0.5 as of December 31, 2020 to 0.6 as of December 31, 2021, primarily due to an increase in inventories, an increase in trade and bills receivables, and an increase in restricted cash, which further increased to 1.6 as of December 31, 2022 primarily due to an increase in inventories, an increase in trade and bills receivables, an increase in amount due from related parties, an increase in restricted cash, an increase in cash and cash equivalent and a decrease in amount due to related parties. However, our current ratio

decreased from 1.6 as of December 31, 2022 to 1.3 as of June 30, 2023 primarily due to a decrease in trade and bills receivables, a decrease in amount due from related parties, and a decrease in cash and cash equivalents. See "Financial Information – Key Financial Ratios – Current Ratio."

Our quick ratio increased from 0.4 as of December 31, 2020 to 0.5 as of December 31, 2021, and further to 1.3 as of December 31, 2022. However, our quick ratio decreased from 1.3 as of December 31, 2022 to 1.0 as of June 30, 2023. The trend of our quick ratio was generally in line with the current ratio as disclosed above. See "Financial Information – Key Financial Ratios – Quick Ratio."

RELATIONSHIP WITH THE CONTROLLING SHAREHOLDERS

As at the Latest Practicable Date, Yongqing Technology was interested in approximately 62.6% of the total issued Shares, comprising approximately 50.4% direct interest and approximately 12.2% indirect interest through Wenzhou Jingli, whose general partner is Ruitu Energy, a wholly-owned subsidiary of Yongqing Technology. Yongqing Technology is owned by Tsingshan Group as to 51% of its equity interests, and Tsingshan Group is ultimately controlled by Mr. Xiang directly and indirectly through Shanghai Decent and Zhejiang Tsingshan as to 57.5% of its equity interests. See "History and Development" for the corporate structure of the Group.

Immediately following the completion of the Global Offering, Yongqing Technology will hold approximately 59.4% of the total issued Shares, comprising approximately 47.8% direct interest and approximately 11.6% indirect interest through Wenzhou Jingli. Mr. Xiang, through Tsingshan Group, which is a 51% shareholder of Yongqing Technology, will control the exercise of the approximately 59.4% voting rights in the Company. Accordingly, Mr. Xiang, Zhejiang Tsingshan, Shanghai Decent, Tsingshan Group, Yongqing Technology, Ruitu Energy and Wenzhou Jingli are a group of Controlling Shareholders.

For more details, please refer to "Relationship with the Controlling Shareholders" in this prospectus.

CONTINUING CONNECTED TRANSACTIONS

Following the Global Offering, the transactions between our Company and our connected persons will constitute continuing connected transactions of our Company under Chapter 14A of the Listing Rules. We have applied to the Stock Exchange for, and the Stock Exchange has granted us, waivers exempting us from strict compliance with the rules regarding the relevant requirements under the Chapter 14A of the Listing Rules. Please see "Connected Transactions" of this prospectus for details.

OUR PRE-IPO INVESTORS

In order to obtain the funds required for our Company's development and continuously optimize the corporate governance structure, our Company has carried out a series of equity financing since its establishment to introduce new Shareholders and Pre-IPO Investors to our Group. Please see "History and Development – Pre-IPO Investments" of this prospectus for details. Our Pre-IPO Investors include state-owned enterprises, our upstream and downstream industrial chain participants and professional investment companies or professional funds. For further details of the background of our Pre-IPO Investors, please see "History and Development – Pre-IPO Investments – Background of the Pre-IPO Investors."

USE OF PROCEEDS

We estimate that we will receive net proceeds from the Global Offering of approximately HK\$2,118.8 million, after deducting underwriting commissions, fees and estimated expenses payable by us in connection with the Global Offering, assuming an Offer Price of HK\$19.40 per Share, being the mid-point of the indicative Offer Price range stated in this prospectus.

We currently intend to apply these net proceeds for the following intended purposes in the amounts set forth below:

Amount	Approximate % of total net proceeds	Intended use
(in HK\$ millions)		
1,695.0	80.0%	Expansion of our production capacity. In particular, the construction of production facilities in Wenzhou, Foshan and Chongqing
211.9	10.0%	R&D of core technologies for advanced lithium-ion batteries, advanced materials and optimized manufacturing processes
211.9	10.0%	Working capital and general corporate purpose

For a more detailed use of proceeds, please see "Future Plans and Use of Proceeds."

LISTING EXPENSES

Listing expenses represent professional fees, underwriting commission and fees incurred in connection with the Listing and the Global Offering. Our listing expenses are estimated to be approximately RMB121.0 million (including underwriting commission) accounted for 5.9% of the gross proceeds of the Global Offering, assuming that an Offer Price of HK\$19.40 per Share (being the mid-point of the Offer Price range stated in this prospectus) among which, approximately RMB93.6 million is directly attributable to the issuance of Shares and will be charged to equity upon completion of the Listing, and approximately RMB27.4 million has been or will be charged to our consolidated statement of comprehensive income. The listing expenses we incurred in the Track Record Period and expect to incur would consist of approximately RMB51.4 million underwriting related expenses and fees (including underwriting commissions, SFC transaction levy, Stock Exchange trading fee and AFRC transaction levy), approximately RMB55.4 million non-underwriting-related expenses and fees including fees for the Joint Sponsors, legal advisors and reporting accountant and approximately RMB14.2 million for other non-underwriting-related fees and expenses. During the Track Record Period, we incurred RMB42.2 million of listing expenses, among which, RMB22.8 million was included in deposits and other receivables and will be subsequently charged to our equity upon completion of the Listing and RMB19.4 million was charged to our consolidated statement of comprehensive income.

The listing expenses above are the latest practicable estimate for reference only, and the actual amount may differ from this estimate.

GLOBAL OFFERING STATISTICS

	Based on the	Based on the	Based on the
	Offer Price of	Offer Price of	Offer Price of
	HK\$18.20 per	HK\$19.40 per	HK\$20.60 per
	Offer Share	Offer Share	Offer Share
Market capitalization of our Shares ⁽¹⁾ Unaudited pro forma adjusted	HK\$41,439.1	HK\$44,171.4	HK\$46,903.6
	million	million	million
Consolidated net tangible assets per Share ⁽²⁾	HK\$5.75	HK\$5.81	HK\$5.87

Notes:

⁽¹⁾ The calculation of market capitalization is based on 2,276,874,050 Shares expected to be in issue immediately after completion of the Global Offering.

⁽²⁾ The unaudited pro forma adjusted consolidated net tangible assets attributable to Shareholders of the Company per Share is arrived at by dividing the unaudited pro forma adjusted net tangible assets by 2,276,874,050 Shares, being the number of Shares in issue assuming that the Global Offering had been completed on June 30, 2023

⁽³⁾ No other adjustment has been made to the unaudited pro forma adjusted consolidated net tangible asset of the Group to reflect any trading result or other transactions entered into subsequent to June 30, 2023.

APPLICATION FOR LISTING ON THE STOCK EXCHANGE

We have applied to the Stock Exchange for the granting of the listing of, and permission to deal in, our H Shares to be issued pursuant to the Global Offering, on the basis that, among other things, we satisfy the market capitalization/revenue test under Rule 8.05(3) of the Listing Rules with reference to (i) our revenue for the year ended December 31, 2022, being RMB14,647.8 million (equivalent to approximately HK\$15,964.6 million), which was over HK\$500 million, and (ii) the market capitalization of our Shares at the time of Listing, based on the low end of the indicative Offer Price range, exceeding HK\$4 billion as required by Rule 8.05(3) of the Listing Rules.

DIVIDEND

Since inception, we have not declared or paid any dividends on our shares. We do not have any present plan to declare or pay any dividends on our Shares in the foreseeable future.

Any future plan to pay dividends will be made at the discretion of our Board of Directors subject to approval of our Shareholders. Any declaration as well as the amount of such declaration and payment will be subject to our Articles of Association and the relevant laws. Even if we decide to pay dividends, the form, frequency and amount may be based on a number of factors, including our future operations and earnings, capital requirements and surplus, general financial condition, contractual restrictions and other factors that the Board of Directors may deem relevant.

THE IMPACT OF COVID-19

The outbreak of COVID-19 pandemic has materially and adversely affected the global economy since the first quarter of 2020. As a result of the restrictive and anti-pandemic measures implemented in places where our operation, production and R&D activities are located, the mobility of some of our employees was affected and some of our employees had to work remotely. Such impact on our overall production and R&D processes was limited as we implemented various precautionary measures and flexibly adjusted work arrangement of our employees. During the Track Record Period and up to the Latest Practicable Date, we did not experience temporary closure or shutdown of our offices or production facilities due to the COVID-19 pandemic. Due to our active communication with our suppliers and strategic procurement of key raw materials, during the Track Record Period and up to the Latest Practicable Date, our production activities have not encountered any material disruption, nor has our product delivery been materially affected, despite the impact of COVID-19 on the raw material suppliers.

Accordingly, our Directors believe that the outbreak of COVID-19 has not had, and will not have, any material adverse impact on the Group's business, financial condition or results of operations. However, there is no assurance that our operation or production activities will not be affected in the future due to the COVID-19 pandemic and relevant restrictive measures. See "Risk Factors – Risks Relating to Our Industry and Business – We face risks related to health epidemics, including the COVID-19 pandemic, which could have a material adverse effect on our business and results of operations." See "Financial Information – Significant Factors Affecting Our Results of Operations – The Impact of COVID-19."

RECENT DEVELOPMENTS

Entering into the second half of 2023, the sales volume of our EV battery products has gradually shown signs of recovery, but we still face increasingly intensified competitive landscape in the lithium-ion battery industry.

Our newly launched 320Ah ESS battery products were also highly recognized in the overseas market. We have received orders for our 320Ah ESS battery products of over 20GWh in aggregate from overseas ESS battery customers, including a large-scale energy storage solution provider in the United States, a leading photovoltaic power station system integrator and solar station developer in the United States and a leading renewable energy company in the Asia-Pacific region headquartered in Singapore. It reflected the increasing global recognition of our ESS battery products and the success of our research and development in large capacity ESS battery products.

On the supply side, the prices of key raw materials such as lithium carbonate continued the downward trend after entering into the second half of 2023. According to the F&S Report, the average prices of lithium carbonate decreased from RMB306,800 per ton by the end of June 2023 to RMB168,900 per ton by the end of September 2023, which further decreased to RMB131,000 per ton by the end of November 2023. According to the same source, the average prices of cathode material for LFP battery products decreased from RMB97,000 per ton by the end of June 2023 to RMB65,000 per ton by the end of September 2023, which further decreased to RMB53,000 per ton by the end of November 2023. As a result, the selling prices of our battery products decreased accordingly in the third quarter of 2023 and continued to decrease in the fourth quarter of 2023.

Based on our unaudited management accounts, we recorded net loss in the third quarter of 2023, which was primarily due to the decrease in selling prices of our battery products as a result of the continuous decrease in prices of key raw materials such as lithium carbonate as mentioned-above, while our costs of raw materials did not decrease to the same extent as in the third quarter of 2023, we mainly used the raw materials in stock procured when the prices of raw materials were still at a relatively high level. As a result, we recorded impairment losses of our inventories because the net realizable value of our inventories was lower than their costs. The higher unit labor and manufacturing costs also contributed to our net loss in the third quarter of 2023, which was primarily due to (i) the lower overall utilization rate as the customers were more prudent and reluctant to place orders in consideration of the fluctuation in raw material prices, while the fixed costs did not decrease to the same extent, and (ii) the higher costs associated with the new production facility, Liuzhou facility, which was put into trial production in July 2023.

We expect to record a substantial increase in net loss in 2023, primarily because (i) China's EV market is yet to fully recover from the slowdown in early 2023 despite the gradual recovery in the second half of 2023, which adversely affect the sales volume of our EV battery products, (ii) we recorded losses in the first half of 2023, primarily because (a) the temporary slowdown in the EV industry in China in early 2023, directly affected the market demands for EVs, and (b) certain EV manufacturers did not place their orders for EV batteries in early 2023 because they expected the price of EV batteries to further decrease as the price of lithium carbonate decreased, and (iii) the intensified market competition in EV and ESS industries in China in the second half of 2023 is expected to have a negative impact on our gross profit margin. Going forward, we may also experience further delays in realizing our backlog if the price of lithium carbonate further decreases or the market demand weakens. The delivery schedule in our backlog orders may be subject to further confirmation from the customers and we cannot assure you that will not experience delays in such confirmations in the future. If so, the sales volume of our products and our revenue may be materially and adversely affected, which could in turn materially and adversely affect our business operations, profitability and prospects.

NO MATERIAL ADVERSE CHANGE

Our Directors confirmed that, up to the date of this prospectus, there has been no material adverse change in our financial or trading position or prospects since June 30, 2023, and there has been no event since June 30, 2023 that would materially affect the information as set out in the Accountants' Report in Appendix I to this prospectus.

SUMMARY OF MAJOR RISK FACTORS

Our major risk factors include:

- We have a limited operating history, making it difficult to evaluate our business prospects, and we may not be successful in expanding our operations or managing our growth.
- We recorded net losses in the past, and we have not been profitable yet.
- Our plans to achieve profitability may not develop as expected, which may affect our business sustainability.
- We are exposed to risks relating to price fluctuations of raw materials.
- We may not be able to derive the desired benefits from our R&D efforts, which may negatively affect our competitiveness and profitability.
- We may not be able to increase our production capacity as planned, and even if our
 production expansion projects proceed as planned, we may not be able to increase
 our production output in a timely manner or at all as envisaged.

- We purchase certain key raw materials and components from third parties, and we
 may not be able to secure our supply of key raw materials in a stable and timely
 manner.
- We may be required to purchase certain amounts of raw materials under the long-term off-take agreements entered into with some of our raw material suppliers, which may exceed our production needs.
- We face competition in our business.
- We may fail to recover our trade and bills receivables in a timely manner, which may affect our financial condition and results of operations.

In this prospectus, unless the context otherwise requires, the following terms and expressions have the meanings set forth below.

"2021 Share Incentive Scheme of the Company"	The share incentive scheme adopted by the Company in August 2021, a summary of which is set forth in "Appendix VI – Statutory and General Information – The Share Incentive Schemes" in this prospectus
"2022 Share Incentive Scheme of the Company"	The share incentive scheme adopted by the Company in March 2022, a summary of which is set forth in "Appendix VI – Statutory and General Information – The Share incentive Schemes" in this prospectus
"3W Global I"	3W Global I LTD, a limited liability company established under the laws of the Cayman Islands on July 1, 2021, which is a Pre-IPO Investor of the Company
"Accountants' Report"	the accountants' report of the Company, the text of which is set out in Appendix I to this prospectus
"AFRC"	Accounting and Financial Reporting Council of Hong Kong
"Articles of Association" or "Articles"	the articles of association of the Company, as amended, which shall become effective on the Listing Date and a summary of which is set out in Appendix V to this prospectus
"BatteroTech"	one of the brands under which our products are sold
"BatteroTech Jiashan"	BatteroTech Co., Ltd (蘭鈞新能源科技有限公司), a limited liability company established under the laws of the PRC on December 9, 2020, which is a subsidiary of BatteroTech Shanghai
"BatteroTech Jiaxing"	Jiaxing BatteroTech Corporation Limited (嘉興蘭鈞科技有限公司), a limited liability company established under the laws of the PRC on April 11, 2023, which is a subsidiary of BatteroTech Jiashan
"BatteroTech Shanghai"	BatteroTech Corporation Limited (上海蘭鈞新能源科技有限公司), a limited liability company established under the laws of the PRC on July 23, 2020, which is a subsidiary of the Company

"BatteroTech Wuhan" Wuhan BatteroTech Corporation Limited (武漢蘭鈞新能

源科技有限公司), a limited liability company established under the laws of the PRC on August 20, 2019, which is

a subsidiary of BatteroTech Shanghai

"Board" the board of Directors

"Business Day" or a day on which banks in Hong Kong are generally open "business day" for normal banking business to the public and which is

not a Saturday, Sunday or public holiday in Hong Kong

"CAGR" compound annual growth rate

"Capital Market Intermediaries" the capital market intermediaries participating in the

Global Offering and has the meaning ascribed to it under

intermediary(ies)" or "CMI(s)" the Listing Rules

or "capital market

"CCASS" the Central Clearing and Settlement System established

and operated by HKSCC

"China" or "PRC" the People's Republic of China, excluding, for the

purpose of this prospectus, Hong Kong, Macau and

Taiwan

"Chongqing REPT BATTERO" Chongqing REPT BATTERO Energy Co., Ltd. (重慶瑞浦

蘭鈞能源有限公司), a limited liability company established under the laws of the PRC on March 1, 2023,

which is a subsidiary of the Company

"Chuangyi Chengtun" Xiamen Chuangyi Chengtun New Energy Industry

Investment Partnership (Limited Partnership) (廈門創益 盛屯新能源產業投資合夥企業(有限合夥)), a limited partnership established under the laws of the PRC on April 30, 2021, which is a Pre-IPO Investor of the

Company

"CITICS Investment" CITIC Securities Investment Co., Ltd. (中信證券投資有

限公司) a limited liability company established under the laws of the PRC on April 1, 2012, which is a Pre-IPO

Investor of the Company

"CLOU Intelligent Energy" Shenzhen CLOU Intelligent Energy Co., Ltd. (深圳市科

陸智慧能源有限公司), a limited liability company established under the laws of the PRC on May 12, 2017,

which is one of the customers of the Company

	DEFINITIONS
"CNGR"	CNGR Advanced Material Co., Ltd. (中偉新材料股份有限公司), a joint stock limited liability company established under the laws of the PRC on September 15, 2014, which is a Pre-IPO Investor of the Company
"Companies Ordinance"	the Companies Ordinance (Chapter 622 of the Laws of Hong Kong), as amended, supplemented or otherwise modified from time to time
"Companies (Winding Up and Miscellaneous Provisions) Ordinance"	the Companies (Winding Up and Miscellaneous Provisions) Ordinance (Chapter 32 of the Laws of Hong Kong), as amended, supplemented or otherwise modified from time to time
"Company"	REPT BATTERO Energy Co., Ltd. (瑞浦蘭鈞能源股份有限公司), which was incorporated in the PRC on October 25, 2017 and converted into a joint stock limited liability company on April 7, 2022
"Company Law" or "PRC Company Law"	Company Law of the People's Republic of China (中華人民共和國公司法), as amended, supplemented or otherwise modified from time to time
"Controlling Shareholder(s)"	has the meaning ascribed under the Listing Rules and in this prospectus, refers to Mr. Xiang, Zhejiang Tsingshan, Shanghai Decent, Tsingshan Group, Yongqing Technology, Ruitu Energy and Wenzhou Jingli
"CRRC"	CRRC Electric VEHICLE Co., Ltd. (中車時代電動汽車股份有限公司), a limited liability company established under the laws of the PRC on July 23, 2007, which is one of the customers of the Company
"CSRC"	China Securities Regulatory Commission (中國證券監督管理委員会)

管理委員會)

Dongfeng Motor Corporation Passenger Vehicle Company (東風汽車集團股份有限公司乘用車公司), a branch owned by the Dongfeng Motor Group Co., Ltd. and incorporated in the PRC on June 15, 2009, which is one of the customers of the Company

director(s) of the Company

"Director(s)"

"DFPV (Aeolus)"

"DNPV (Venucia)"

Dongfeng Nissan Passenger Vehicle Company (東風汽車有限公司東風日產乘用車公司), a branch owned by the DONG FENG MOTOR Company Ltd. and incorporated in the PRC on June 9, 2003, which is one of the customers of the Company

"Domestic Unlisted Shares"

ordinary Shares in the share capital of the Company with a nominal value of RMB1.00 each, which are not listed on any stock exchange

"EIT Law"

Enterprise Income Tax Law of the People's Republic of China (中華人民共和國企業所得税法), as amended, supplemented or otherwise modified from time to time

"EP Equipment"

Zhejiang E-P Equipment Co., Ltd. (浙江中力機械股份有限公司), a limited liability company established under the laws of the PRC on September 20, 2007, which is one of the customers of the Company

"Exchange Participant(s)"

a person: (a) who, in accordance with the Hong Kong Listing Rules, may trade on or through the Hong Kong Stock Exchange; and (b) whose name is entered in a list, register or roll kept by the Hong Kong Stock Exchange as a person who may trade on or through the Hong Kong Stock Exchange

"Extreme Conditions"

extreme conditions caused by a super typhoon as announced by the Government of Hong Kong

"Farizon Auto"

Zhejiang Geely Farizon New Energy Commercial Vehicle Group Co., Ltd. (浙江吉利遠程新能源商用車集團有限公司), a limited liability company established under the laws of the PRC on February 1, 2016, which is one of the customers of the Company

"FAW"

FAW Car Co., Ltd. (一汽奔騰轎車有限公司), a limited liability company established under the laws of the PRC on June 28, 2019, which is one of the customers of the Company

"FINI" or "Fast Interface for New Issuance" an online platform operated by HKSCC that is mandatory for admission to trading and, where applicable, the collection and processing of specified information on subscription in and settlement for all new listings

"Frost & Sullivan"

Frost & Sullivan (Beijing) Inc.

"F&S Report"

the industry report we commissioned Frost & Sullivan (Beijing) Inc. to prepare on the lithium-ion battery market

"Foshan Manufacturing Transformation & Development Fund" Guangdong (Foshan) Manufacturing Transformation and Development Fund (Limited Partnership) (廣東(佛山)製造業轉型發展基金(有限合夥)), a limited partnership established under the laws of the PRC on August 31, 2021, which is an investment entity of SCGC, and a Pre-IPO Investor of the Company

"Foshan REPT BATTERO"

Foshan REPT BATTERO Energy Co., Ltd. (佛山瑞浦蘭 鈞能源有限公司), a limited liability company established under the laws of the PRC on October 13, 2023, which is a subsidiary of the Company

"GEM"

GEM (Wuhan) New Energy Vehicle Service Co., Ltd. (格林美(武漢)新能源汽車服務有限公司), a limited liability company established under the laws of the PRC on November 11, 2014, with which the Company entered into strategic cooperation agreements in November 2021 and July 2022 to promote the safe recycling for EV batteries for the safe recycling, storage and green disposal of lithium-ion batteries, and to provide quality solutions in relation to resources

"General Rules of HKSCC"

General Rules of HKSCC published by the Stock Exchange and as amended from time to time

"Global Offering"

the Hong Kong Public Offering and the International Offering

"GoodWe"

GoodWe Technologies Co., Ltd. (固德威技術股份有限公司), a limited liability company established under the laws of the PRC on November 5, 2010, which is one of the customers of the Company

"Group", "our Group", "the Group", "we" or "us"

the Company and its subsidiaries (or the Company and any one or more of its subsidiaries, as the content may require), or where the context so requires, in respect of the periods before the Company became the holding company of its present subsidiaries, such subsidiaries as if they were subsidiaries of the Company at the relevant time

"Growatt"

Shenzhen GROWATT New ENERGY Co., Ltd. (深圳古瑞瓦特新能源有限公司), a limited liability company established under the laws of the PRC on March 3, 2011, which is one of the customers of the Company

"Guangdong Guangxin Equity Investment"

Guangdong Guangxin Equity Investment Fund Partnership (Limited Partnership) (廣東廣新股權投資基金合夥企業(有限合夥)), a limited partnership established under the laws of the PRC on December 10, 2021, which is a Pre-IPO Investor of the Company

"Guangdong Guangxin Private Equity"

Guangdong Guangxin Private Equity Investment Partnership (Limited Partnership) (廣東廣新私募股權投資合夥企業(有限合夥)), a limited partnership established under the laws of the PRC on April 14, 2022, which is a Pre-IPO Investor of the Company

"Guangdong Jiarui"

Guangdong Dezaihou Jiarui Equity Investment Partnership (Limited Partnership) (廣東德載厚嘉瑞股權 投資合夥企業(有限合夥)), a limited partnership established under the laws of the PRC on November 12, 2021, which is a Pre-IPO Investor of the Company

"Guangdong REPT BATTERO"

Guangdong REPT BATTERO Energy Co., Ltd. (廣東瑞浦蘭鈞能源有限公司), a limited liability company established under the laws of the PRC on July 27, 2021, which is a subsidiary of the Company

"H Share(s)"

overseas listed foreign Shares in the share capital of the Company with a nominal value of RMB1.00 each, which are to be subscribed for and traded in HK dollars and are to be listed on the Hong Kong Stock Exchange

"H Share Registrar"

Computershare Hong Kong Investor Services Limited

"Hangzhou Longqi" Hangzhou Longqi Tianji Equity Investment Fund

Partnership (Limited Partnership) (杭州隆啟天際股權投資基金合夥企業(有限合夥)), a limited partnership established under the laws of the PRC on August 6, 2021,

which is a Pre-IPO Investor of the Company

"HK\$" or "HK dollars" Hong Kong dollars, the lawful currency of Hong Kong

"HKSCC" Hong Kong Securities Clearing Company Limited, a

wholly-owned subsidiary of Hong Kong Exchanges and

Clearing Limited

"HKSCC EIPO" the application for the Hong Kong Offer Shares to be

issued in the name of HKSCC Nominees and deposited directly into CCASS to be credited to your stock account or a designated HKSCC Participant's stock account through causing HKSCC Nominees to apply on your behalf, including by instructing your broker or custodian who is a HKSCC Participant to give electronic application instructions via HKSCC's FINI system to

apply for the Hong Kong Offer Shares on your behalf

"HKSCC Operational the operational procedures of HKSCC in relation to Procedures" CCASS, containing the practices, procedures and

CCASS, containing the practices, procedures and administrative requirements relating to the operation and

functions of CCASS, in effect from time to time

"HKSCC Participant" a participant admitted to participate in CCASS as a direct

clearing participant, a general clearing participant or a

custodian participant

"HKSCC Nominees" HKSCC Nominees Limited, a wholly-owned subsidiary

of HKSCC

"Hong Kong" or "HK" the Hong Kong Special Administrative Region of the

PRC

"Hong Kong Listing Rules" or

"Listing Rules"

the Rules Governing the Listing of Securities on The Stock Exchange of Hong Kong Limited, as amended, supplemented or otherwise modified from time to time

"Hong Kong Offer Shares"

the 11,607,200 H Shares initially offered by the Company for subscription at the Offer Price pursuant to the Hong Kong Public Offering (subject to reallocation as described in "Structure of the Global Offering" in this prospectus)

"Hong Kong Public Offering"

the offer of the Hong Kong Offer Shares for subscription by the public in Hong Kong (subject to adjustment as described in "Structure of the Global Offering") at the Offer Price (plus brokerage, SFC transaction levy, Hong Kong Stock Exchange trading fees and AFRC transaction levy), on and subject to the terms and conditions described in this prospectus as further described in "Structure of the Global Offering – Hong Kong Public Offering" in this prospectus

"Hong Kong Stock Exchange" or "Stock Exchange" The Stock Exchange of Hong Kong Limited

"Hong Kong Underwriters"

the underwriters of the Hong Kong Public Offering listed in "Underwriting – Hong Kong Underwriters" in this prospectus

"Hong Kong Underwriting Agreement"

the underwriting agreement dated December 7, 2023 relating to the Hong Kong Public Offering entered into by the Company, Yongqing Technology, the Joint Sponsors, the Overall Coordinators, the Joint Global Coordinators and the Hong Kong Underwriters, as further described in "Underwriting — Underwriting Arrangements and Expenses — Hong Kong Public Offering — Hong Kong Underwriting Agreement" in this prospectus

"HOPU Orient"

Tianjin HOPU Orient Equity Investment Partnership (Limited Partnership) (天津厚樸東方股權投資合夥企業 (有限合夥)) a limited partnership established under the laws of the PRC on August 30, 2022, which is a Pre-IPO Investor of the Company

"Hozon Auto"

Hozon New Energy Automobile Co., Ltd. (合眾新能源汽車股份有限公司), a limited liability company established under the laws of the PRC on October 16, 2014, which is one of the customers of the Company

"Huzhou Lianjie"

Huzhou Gaowu Jianling Lianjie Equity Investment Fund Partnership (Limited Partnership) (湖州高屋建瓴聯結股權投資基金合夥企業(有限合夥)), a limited partnership established under the laws of the PRC on November 18, 2020, which is a Pre-IPO Investor of the Company

"Hycan"

Hycan Automobile Technology Co., Ltd. (合創汽車科技有限公司), a limited liability company established under the laws of the PRC on April 10, 2018, which is one of the customers of the Company

"IFRS(s)"

International Financial Reporting Standards, which include standards, amendments and interpretations promulgated by the International Accounting Standards Board

"independent third party(ies)"

party(ies) who are not connected persons of the Company as far as our Directors are aware after having made all reasonable enquiries

"Infinitude Holding"

Infinitude Holding Limited, a limited liability company established under the laws of the Cayman Islands on November 15, 2023, which is a subsidiary of the Company

"International Offer Shares"

the 104,463,000 H Shares initially offered by the Company pursuant to the International Offering (subject to reallocation as described in "Structure of the Global Offering" in this prospectus)

"International Offering"

the offer of the International Offer Shares by the International Underwriters at the Offer Price outside the United States and in offshore transactions in accordance with Regulation S under the U.S. Securities Act and in the United States to QIBs only in reliance on Rule 144A or any other available exemption from the registration requirement under the U.S. Securities Act, in each case on and subject to the terms and conditions of the International Underwriting Agreement, as further described in "Structure of the Global Offering" in this prospectus

"International Underwriters"

the underwriters of the International Offering listed in the International Underwriting Agreement

"International Underwriting Agreement"

the underwriting agreement expected to be entered into on or around the Price Determination Date by, among others, the Company and the International Underwriters in respect of the International Offering, as further described in "Underwriting – Underwriting Arrangements and Expenses – International Offering" in this prospectus

"Jiaxing Aohao"

Jiaxing Aohao Equity Investment Partnership (Limited Partnership) (嘉興傲昊股權投資合夥企業(有限合夥)), a limited partnership established under the laws of the PRC on April 9, 2021, which is a Pre-IPO Investor of the Company

"Jiaxing Rongpu"

Jiaxing Rongpu Investment Partnership (Limited Partnership) (嘉興容浦投資合夥企業(有限合夥)), a limited partnership established under the laws of the PRC on July 8, 2022, which is a Pre-IPO Investor of the Company

"Jiaxing SAIC"

Jiaxing SAIC Qirui Equity Investment Partnership (Limited Partnership) (嘉興上汽頎瑞股權投資合夥企業 (有限合夥)), a limited partnership established under the laws of the PRC on January 17, 2022, which is a Pre-IPO Investor of the Company

"Jiaxing Yuzhi"

Jiaxing Yuzhi Investment Partnership (Limited Partnership) (嘉興禹致投資合夥企業(有限合夥)), a limited partnership established under the laws of the PRC on October 12, 2021, which is a Pre-IPO Investor of the Company

"Jinli No. 1"

Wenzhou Jinli No. 1 Enterprise Management Partnership (Limited Partnership) (溫州錦鋰壹號企業管理合夥企業 (有限合夥)), a limited partnership established under the laws of the PRC on August 8, 2022, which is an employee shareholding platform of the Company

"Jinli No. 2"

Wenzhou Jinli No. 2 Information Technology Service Partnership (Limited Partnership) (溫州錦鋰貳號信息技術服務合夥企業(有限合夥)), a limited partnership established under the laws of the PRC on August 8, 2022, which is an employee shareholding platform of the Company

"Jinli No. 3" Wenzhou Jinli No. 3 Market Management Partnership (Limited Partnership) (溫州錦鋰叁號市場管理合夥企業 (有限合夥)), a limited partnership established under the laws of the PRC on August 8, 2022, which is an employee shareholding platform of the Company "Jinli No. 4" Wenzhou Jinli No. 4 Drone Technology Partnership (Limited Partnership) (溫州錦鋰肆號無人機技術合夥企 業(有限合夥)), a limited partnership established under the laws of the PRC on August 9, 2022, which is an employee shareholding platform of the Company "Jinli No. 5" Wenzhou Jinli No. 5 Business Service Partnership (Limited Partnership) (溫州錦鋰伍號商業服務合夥企業 (有限合夥)), a limited partnership established under the laws of the PRC on August 9, 2022, which is an employee shareholding platform of the Company "Jinli No. 6" Wenzhou Jinli No. 6 Project Management Consultation Partnership (Limited Partnership) (溫州錦鋰陸號項目管 理諮詢合夥企業(有限合夥)), a limited partnership established under the laws of the PRC on August 9, 2022, which is an employee shareholding platform of the Company "Joint Bookrunners" the joint bookrunners as named in "Directors, Supervisors and Parties Involved in the Global Offering" in this prospectus "Joint Global Coordinators" the joint global coordinators as named in "Directors, Supervisors and Parties Involved in the Global Offering" in this prospectus "Joint Lead Managers" the joint lead managers as named in "Directors, Supervisors and Parties Involved in the Global Offering" in this prospectus "Joint Sponsors" Morgan Stanley Asia Limited and CITIC Securities (Hong Kong) Limited "Latest Practicable Date" November 30, 2023, being the latest practicable date for

the purpose of ascertaining certain information contained

in this prospectus prior to its publication

"Leapmotor" Leapmotor (Jinhua) New Energy Vehicle Parts Technology Co., Ltd. (金華零跑新能源汽車零部件技術 有限公司), a limited liability company established under the laws of the PRC on August 5, 2021, which is one of the customers of the Company "Lishui Xiangxi" Lishui Xiangxi Equity Investment Partnership (Limited Partnership) (麗水相惜股權投資合夥企業(有限合夥)), a limited partnership established under the laws of the PRC on August 31, 2022, which is a Pre-IPO Investor of the Company "Listing" listing of the H Shares on the Main Board of the Hong Kong Stock Exchange "Listing Committee" the Listing Committee of the Hong Kong Stock Exchange "Listing Date" the date expected to be on or about December 18, 2023, on which dealings in our H Shares first commence on the Hong Kong Stock Exchange "Longwan Financial Holdings" Wenzhou Longwan Financial Holdings Co., Ltd. (溫州市 龍灣區金融控股有限公司), a limited liability company established under the laws of the PRC on February 24, 2018, which is a Pre-IPO Investor of the Company "Main Board" the stock market (excluding the option market) operated by the Hong Kong Stock Exchange which is independent from and operated in parallel with the Growth Enterprise Market of the Hong Kong Stock Exchange "Ministry of Finance" or "MOF" Ministry of Finance of the PRC (中華人民共和國財政部) Mr. Xiang Guangda (項光達), a Controlling Shareholder "Mr. Xiang" of the Company controlling approximately 62.6% of the total equity interests in the Company as of the Latest Practicable Date "NDRC" National Development and Reform Commission of the PRC (中華人民共和國國家發展和改革委員會) "NEA" National Energy Administration of the PRC (中華人民共

和國國家能源局)

"Offer Price" the final offer price per Offer Share in Hong Kong dollars

(exclusive of brokerage fee of 1%, SFC transaction levy of 0.0027%, Stock Exchange trading fee of 0.00565% and AFRC transaction levy of 0.00015%) at which the Offer Shares are to be subscribed for and issued pursuant to the Global Offering as described in "Structure of the

Global Offering" in this prospectus

"Offer Share(s)" Hong Kong Offer Shares and the International Offer

Shares

"overall coordinator(s)" has the meaning ascribed to it under the Listing Rules

"Overall Coordinators" the overall coordinators as named in "Directors,

Supervisors and Parties Involved in the Global Offering"

in this prospectus

"PBOC" People's Bank of China (中國人民銀行), the central bank

of the PRC

"Pingan Investment" Guangzhou Ping An Consumer Equity Investment

Partnership (Limited Partnership) (廣州市平安消費股權 投資合夥企業(有限合夥)), a limited partnership established under the laws of the PRC on December 30, 2020, which is a Pre-IPO Investor of the Company

"PRC GAAP" accounting principles generally accepted in the PRC

issued by the MOF

"PRC Legal Advisor" Fangda Partners

"Price Determination Agreement" the agreement to be entered into by the Overall

Coordinators (for themselves and on behalf of the Underwriters) and the Company on the Price Determination Date to record and fix the Offer Price

"Price Determination Date" the date, expected to be on or around Thursday,

December 14, 2023 (Hong Kong time) on which the Offer Price is determined by the Overall Coordinators (for themselves and on behalf of the Underwriters) and us, but in any event no later than 12:00 noon on Thursday,

December 14, 2023

	DEFINITIONS
"prospectus"	this prospectus being issued in connection with the Hong Kong Public Offering
"province"	a province or, where the context requires, a provincial level autonomous region or municipality, under the direct supervision of the central government of the PRC
"QIB" or "Qualified Institutional Buyer"	a qualified institutional buyer within the meaning of Rule 144A
"Qingdao Heaven-Sent"	Qingdao Heaven-Sent Hengxin Equity Investment Partnership (Limited Partnership) (青島硅谷天堂恒信股權投資合夥企業(有限合夥)), a limited partnership established under the laws of the PRC on February 14, 2022, which is a Pre-IPO Investor of the Company
"Qingdao SAIC"	Qingdao SAIC Innovation and Upgrade Industry Equity Investment Fund Partnership (Limited Partnership) (青島上汽創新升級產業股權投資基金合夥企業(有限合夥)), a limited partnership established under the laws of the PRC on January 12, 2021, which is a Pre-IPO Investor of the Company
"Regulation S"	Regulation S under the U.S. Securities Act
"Reporting Accountant"	Ernst & Young
"REPT"	one of the brands under which our products are sold
"REPT Battero Germany"	REPT Battero Energy Germany GmbH, a limited liability company established under the laws of Germany on November 3, 2023, which is a subsidiary of the Company
"REPT Energy"	REPT Energy Co., Ltd. (瑞浦能源有限公司), a limited liability company established under the laws of the PRC on October 25, 2017, which is the predecessor of the Company

2018, which is a subsidiary of the Company

Shanghai REPT Qingchuang New Energy Co., Ltd. (上海 瑞浦青創新能源有限公司), a limited liability company established under the laws of the PRC on January 2,

"REPT Qingchuang"

	DEFINITIONS
"REPT SAIC"	REPT SAIC EV Battery Co., Ltd. (瑞浦賽克動力電池有限公司), a limited liability company established under the laws of the PRC on April 15, 2022, which is a subsidiary of the Company as of the Latest Practicable Date
"RMB" or "Renminbi"	Renminbi, the lawful currency of the PRC
"Ronghe BESS"	Shanghai Ronghe BESS Energy Co., Ltd. (上海融和元儲能源有限公司), a limited liability company established under the laws of the PRC on June 4, 2019, which is one of the customers of the Company
"Ruitu Energy"	Ruitu Energy Co., Ltd. (瑞途能源有限公司), a limited liability company established under the laws of the PRC on August 27, 2019, which is a subsidiary of Yongqing Technology as of the Latest Practicable Date and is a Controlling Shareholder of the Company
"Ruizhou Energy"	Ruizhou Energy Co., Ltd. (瑞洲能源有限公司), a limited liability company established under the laws of the PRC on June 5, 2020, which is a subsidiary of Yongqing Technology
"Rule 144A"	Rule 144A under the U.S. Securities Act
"SAFE"	State Administration of Foreign Exchange of the PRC (中華人民共和國國家外匯管理局)
"SAIC-GM-Wuling"	SAIC-GM-Wuling Automobile Co., Ltd. (上汽通用五菱汽車股份有限公司), a limited liability company established under the laws of the PRC on June 15, 1998, which is one of the customers and strategic investors of the Company
"SAIC MAXUS"	SAIC MAXUS Automotive Co., Ltd. (上汽大通汽車有限

laws of the PRC on April 8, 2011, which is one of the customers of the Company

"SAIC Motor"

SAIC Motor Corp., Ltd. (上海汽車集團股份有限公司), a

SAIC Motor Corp., Ltd. (上海汽車集團股份有限公司), a limited liability company established under the laws of the PRC on April 16, 1984

公司), a limited liability company established under the

"SAIC Passenger Automobile"

SAIC Motor Co., Ltd. Passenger Automobile Branch (上海汽車集團股份有限公司乘用車分公司), a branch owned by the SAIC Motor Corp., Ltd. and incorporated in the PRC on January 26, 2007, which is one of the customers of the Company

"Sany Group"

SANY Group Co., Ltd. (三一集團有限公司), a limited liability company established under the laws of the PRC on October 18, 2000, which is one of the customers of the Company

"SAT"

State Administration of Taxation of the PRC (中華人民共和國國家稅務總局)

"SCGC"

Shenzhen Capital Group Co., Ltd. (深圳市創新投資集團有限公司), a limited liability company established under the laws of the PRC on August 25, 1999, which is a Pre-IPO Investor of the Company

"Securities and Futures Ordinance" or "SFO" Securities and Futures Ordinance (Chapter 571 of the Laws of Hong Kong), as amended, supplemented or otherwise modified from time to time

"Securities Law"

Securities Law of the People's Republic of China (中華人 民共和國證券法), as amended, supplemented or otherwise modified from time to time

"SFC"

the Securities and Futures Commission of Hong Kong

"Shanghai Decent"

Shanghai Decent Investment (Group) Co., Ltd. (上海鼎信 投資(集團)有限公司), a limited liability company established under the laws of the PRC on February 1, 2007, which is an associate of Mr. Xiang and is a Controlling Shareholder of the Company

"Shanghai-Hong Kong Stock Connect"

a securities trading and clearing links program developed by the Hong Kong Stock Exchange, Shanghai Stock Exchange, HKSCC and China Securities Depository and Clearing Corporation Limited for mutual market access between Hong Kong and Shanghai

"Share(s)"

ordinary shares in the capital of the Company with a nominal value of RMB1.00 each

"Shareholder(s)" holder(s) of the Shares "Share Incentive Scheme of The share incentive scheme adopted by BatteroTech BatteroTech Shanghai" Shanghai in November 2022, a summary of which is set forth in "Appendix VI - Statutory and General Information - The Share Incentive Schemes" in this prospectus "Share Incentive Schemes of the 2021 Share Incentive Scheme of the Company and 2022 Company" Share Incentive Scheme of the Company "Shenzhen-Hong Kong Stock a securities trading and clearing links program developed Connect" by the Hong Kong Stock Exchange, Shenzhen Stock Exchange, HKSCC and China Securities Depository and Clearing Corporation Limited for mutual market access between Hong Kong and Shenzhen "Silver Saddle Fund" Nanjing Silver Saddle Lingxiu New Materials Industry Fund Partnership (Limited Partnership) (南京銀鞍嶺秀新 材料產業基金合夥企業(有限合夥)), a limited partnership established under the laws of the PRC on June 23, 2020, which is a Pre-IPO Investor of the Company "SolaX Power" SolaX Power Network Technology (Zhejiang) Co., Ltd. (浙江艾羅網路能源技術股份有限公司), a limited liability company established under the laws of the PRC on March 2, 2012, which is one of the customers of the Company "Sponsor-OCs" Morgan Stanley Asia Limited and CLSA Limited "State Council" the State Council of the PRC (中華人民共和國國務院) "subsidiary(ies)" has the meaning ascribed to it in Schedule 1 of the Companies Ordinance "Sungrow Energy Storage" Sungrow ENERGY Storage Technology Co., Ltd. (陽光 儲能技術有限公司), a limited liability company established under the laws of the PRC on June 15, 2015, which is one of the customers of the Company "Supervisor(s)" member(s) of Supervisory Committee "Supervisory Committee" supervisory committee of the Company

"Suzhou NewMargin"	Suzhou NewMargin Changfeng Venture Capital Management Partnership (Limited Partnership) (蘇州聯 創長風創業投資管理合夥企業(有限合夥)), a limited partnership established under the laws of the PRC on August 18, 2022, which is a Pre-IPO Investor of the Company
"Takeovers Code"	the Codes on Takeovers and Mergers and Share Buy- backs issued by the SFC, as amended, supplemented or otherwise modified from time to time
"Tianjin Hexie Haihe"	Tianjin Hexie Haihe Equity Investment Partnership (Limited Partnership) (天津和諧海河股權投資合夥企業 (有限合夥)), a limited partnership established under the laws of the PRC on April 18, 2019, which is a Pre-IPO Investor of the Company
"Track Record Period"	the three years ended December 31, 2020, 2021 and 2022 and the six months ended June 30, 2023
"Tsingshan Group"	Tsingshan Holding Group Company Limited (青山控股集團有限公司), a limited liability company established under the laws of the PRC on June 12, 2003, which is a Controlling Shareholder of the Company holding approximately 62.6% equity interests in the Company as of the Latest Practicable Date through Yongqing Technology, a subsidiary of Tsingshan Group
"UK"	the United Kingdom
"Underwriters"	the Hong Kong Underwriters and the International Underwriters
"Underwriting Agreements"	the Hong Kong Underwriting Agreement and the International Underwriting Agreement
"US\$" or "U.S. dollars"	United States dollars, the lawful currency of the United States
"U.S." or "United States"	the United States of America, its territories, its possessions and all areas subject to its jurisdiction
"U.S. person"	a U.S. person, as defined of Rule 902 of Regulation S

"U.S. Securities Act"

the United States Securities Act of 1933, as amended, supplemented or otherwise modified from time to time, and the rules and regulations promulgated under it

"VAT"

value added tax

"Vremt"

Viridi E-Mobility Technology (Ningbo) Co., Ltd. (威睿電動汽車技術(寧波)有限公司), a limited liability company established under the laws of the PRC on June 23, 2017, which is one of the customers of the Company

"Wenzhou Chengyuan"

Wenzhou Xinyin Chengyuan Equity Investment Partnership (Limited Partnership) (溫州信銀成遠股權投資合夥企業(有限合夥)), a limited partnership established under the laws of the PRC on July 11, 2022, which is a Pre-IPO Investor of the Company

"Wenzhou Chenshan"

Wenzhou Chenshan Enterprise Management Partnership (Limited Partnership) (溫州辰杉企業管理合夥企業(有限合夥)), a limited partnership established under the laws of the PRC on July 7, 2020, which is an employee shareholding platform of BatteroTech Shanghai

"Wenzhou Gongchuang"

Wenzhou Gongchuang Investment Co., Ltd. (溫州市工創 投資有限公司), a limited liability company established under the laws of the PRC on December 19, 2011, which is a Pre-IPO Investor of the Company

"Wenzhou Jingli"

Wenzhou Jingli Business Service Partnership (Limited Partnership) (溫州景鋰商務服務合夥企業(有限合夥)), a limited partnership established under the laws of the PRC on July 21, 2021, which is an employee shareholding platform of the Company and is a Controlling Shareholder of the Company

"Wenzhou Lingteng"

Lingteng (Wenzhou) Trading Agent Partnership (Limited Partnership) (領騰(温州)貿易代理合夥企業(有限合夥)), a general partnership established under the laws of the PRC on November 7, 2022, which is an employee shareholding platform of BatteroTech Shanghai

"Wenzhou Qianshi"

Wenzhou Qianshi Mining Technology Partnership (Limited Partnership) (溫州乾石礦業科技合夥企業(有限合夥)), a limited partnership established under the laws of the PRC on November 15, 2021, which is controlled by Zhejiang Ruiyuan, its general partner

"Wenzhou Qingshan"

Wenzhou Qingshan Metal Materials Partnership (Limited Partnership) (溫州青衫金屬材料合夥企業(有限合夥)), a limited partnership established under the laws of the PRC on July 5, 2021, which is an employee shareholding platform of the Company

"Wenzhou Ruili"

Wenzhou Ruili Enterprise Development Partnership (Limited Partnership) (溫州瑞鋰企業發展合夥企業(有限合夥)), a limited partnership established under the laws of the PRC on August 5, 2021, which is an employee shareholding platform of the Company

"Wenzhou Transportation Group"

Wenzhou Transportation Group Co., Ltd. (溫州市交通運輸集團有限公司), a limited liability company established under the laws of the PRC on August 21, 1998, which is a Pre-IPO Investor of the Company

"Wenzhou Zhenxu"

Wenzhou Zhenxu Equity Investment Partnership (Limited Partnership) (溫州臻旭股權投資合夥企業(有限合夥)), a limited partnership established under the laws of the PRC on July 12, 2022, which is a Pre-IPO Investor of the Company

"Wenzhou Zhongzhan"

Wenzhou Zhongzhan Business Service Partnership (Limited Partnership) (溫州眾展商務服務合夥企業(有限合夥)), a limited partnership established under the laws of the PRC on November 7, 2022, which is an employee shareholding platform of BatteroTech Shanghai

"Wenzhou Zhuorui"

Wenzhou Zhuorui Energy Saving Technology Partnership (Limited Partnership) (溫州卓瑞節能技術合夥企業(有限合夥), a limited partnership established under the laws of the PRC on October 11, 2021, which is an employee shareholding platform of Tsingshan Group and its associates

"White Form eIPO"

the application process for Hong Kong Offer Shares with applications issued in applicant's own name and submitted online through the designated website of the **White Form eIPO** Service Provider at www.eipo.com.hk

"White Form eIPO Service Provider" Computershare Hong Kong Investor Services Limited

"Wuhan Yunshang"

Wuhan Silicon Paradise Yunshang Venture Capital Partnership (Limited Partnership) (武漢天堂硅谷雲尚創業投資合夥企業(有限合夥)), a limited partnership established under the laws of the PRC on June 22, 2022, which is a Pre-IPO Investor of the Company

"Wuhu Wenming"

Wuhu Wenming Quanhong Investment Management Partnership (Limited Partnership) (蕪湖閏名泉泓投資管理合夥企業(有限合夥)), a limited partnership established under the laws of the PRC on May 20, 2021, which is a Pre-IPO Investor of the Company

"XCMG"

Xuzhou XCMG Auto manufacturing Co., Ltd. (徐州徐工汽車制造有限公司), a limited liability company established under the laws of the PRC on April 19, 2011, which is one of the customers of the Company

"XCMG No. 1 Fund"

XCMG No. 1 Industrial Investment Partnership (Limited Partnership) (徐州徐工壹號產業投資合夥企業(有限合夥)) a limited partnership established under the laws of the PRC on July 18, 2022, which is a Pre-IPO Investor of the Company

"Xiamen Fuxinrui"

Xiamen Fuxinrui Investment Partnership (Limited Partnership) (廈門福新瑞投資合夥企業(有限合夥)), a limited partnership established under the laws of the PRC on August 23, 2022, which is a Pre-IPO Investor of the Company

"Xiamen King Long"

Xiamen KING LONG UNITED AUTOMOTIVE Industry Co., Ltd. (廈門金龍聯合汽車工業有限公司), a limited liability company established under the laws of the PRC on December 3, 1988, which is one of the customers of the Company

"Yongqing Technology"

Yongqing Technology Group Co., Ltd. (永青科技集團有限公司), a limited liability company established under the laws of the PRC on January 24, 2018, which is a Controlling Shareholder of the Company directly and indirectly holding approximately 62.6% equity interests in the Company as of the Latest Practicable Date

"Yutong Bus"

YUTONG Bus Co., Ltd. (宇通客車股份有限公司), a limited liability company established under the laws of the PRC on January 8, 1997, which is one of the customers of the Company

"Zhejiang Ruixu"

Zhejiang Ruixu Technology Co., Ltd. (浙江瑞旭科技有限公司), a limited liability company established under the laws of the PRC on December 6, 2019, which is a subsidiary of the Company

"Zhejiang Ruiyuan"

Zhejiang Ruiyuan Technology Co., Ltd. (浙江瑞園科技有限公司), a limited liability company established under the laws of the PRC on June 6, 2022, which is a subsidiary of the Company

"Zhejiang Tsingshan"

Zhejiang Tsingshan Enterprise Management Co., Ltd. (浙江青山企業管理有限公司), a limited liability company established under the laws of the PRC on April 17, 2007, which is controlled by Mr. Xiang as to 80% of its equity interests as of the Latest Practicable Date and is a Controlling Shareholder of the Company

"Zhejiang University Education Foundation"

Zhejiang University Education Foundation (浙江大學教育基金會), a social organization established under the laws of the PRC on July 27, 2006, which is a Pre-IPO Investor of the Company

"Zhongyuan Hejia"

Zhongyuan Hejia (Zhuhai) Equity Investment Fund (Limited Partnership) (中源合嘉(珠海)股權投資基金(有限合夥)), a limited partnership established under the laws of the PRC on February 25, 2022, which is a Pre-IPO Investor of the Company

"Zibo Junci"

Zibo Junci Hongchuang No. 3 Equity Investment Fund Partnership (Limited Partnership) (淄博雋賜虹創叁號股權投資基金合夥企業(有限合夥)), a limited partnership established under the laws of the PRC on April 13, 2021, which is a Pre-IPO Investor of the Company

"%"

percent

In this prospectus, the terms "associate," "close associate," "connected person," "connected transaction," "controlling shareholder," and "substantial shareholder" have the meanings given to such terms in the Hong Kong Listing Rules, unless the context otherwise requires.

The English translation of PRC entities, enterprises, nationals, facilities and regulations in Chinese or another language in this prospectus is for identification purposes only. In this prospectus, should there be any discrepancy between the Chinese names of the entities or enterprises established in China and its English translation, the Chinese names shall prevail.

In this prospectus, unless the context otherwise requires, explanations and definitions of certain terms used in this prospectus in connection with our Group and our business shall have the meanings set out below. The terms and their meanings may not correspond to standard industry meaning or usage of these terms, and may not be comparable to similarly terms adopted by other companies.

"Ah" Amp-hour, battery capacity unit

"ASES" Alliance Supplier Evaluation Standard used by Renault,

Nissan and Mitsubishi for supplier auditing

"BEV" Battery Electric Vehicle

"BIQS" Bureau of International Quality Standard

"BMS" Battery Management System

"bulk delivery"

The stage where lithium-ion batteries have passed trial

production and certification process of customers, and lithium-ion batteries are manufactured in large quantity (i.e. mass production) to customers in accordance with

relevant contract

"CNAS" China National Accreditation Service for Conformity

Assessment

"CNT" Carbon nanotube

"CTP" Cell to pack, an approach used to integrate battery cells

directly into battery packs without the intermediate step

of modules

"cycle life" Or life cycle, refers to the number of times (or cycles)

that the EV or ESS battery can undergo the process of complete charging and discharging until the end of its life, and the end life of an EV or ESS battery generally indicates that the available capacity of the battery has

decay to 80% of its designed capacity

"detachable CTP technology" A technology that can improve the space utilization of the

battery pack by optimizing the individual and module structural design, realizing the de-structuring of the battery pack and effectively improving the pack

integration rate

"die-cutting stage" A stage of manufacturing battery products, which

involves customizing a die by cutting, shaping, or shearing it to create a certain shape, design, or structure

"dual carbon" goals dual goals of "carbon peak and carbon-neutrality", which

refer to that China aims to peak carbon emission before

2030 and achieve carbon neutrality before 2060

"Easy-for-Tera cells ("ET電芯")" Cells that adopt the proprietary high-speed winding,

cutting or stacking integration technology in our flat batteries, which improves the efficiency of the production process and improves battery performance

"EMS" Energy management system

"energy density" The amount of energy that can be contained within a

given volume or given mass

"EPC" Engineering, procurement and construction

"EREV" Extended-range electric vehicle

"echelon use" The process of inspecting, detecting, classifying,

splitting, repairing or reconstructing the waste EV battery products into echelon products so that those echelon

products could be applied in other fields

"ERP system" Enterprise Resource Planning System

"ESS" A device that can store and output power, consists of

multiple subsystems such as battery system and energy

management system

"EV" or "electric vehicle" New energy vehicles, mainly comprising of battery

electric vehicles and plug-in hybrid electric vehicles

"GB 38031-2020"	PRC National Standard: <electric battery="" requirements="" safety="" traction="" vehicles="">, which was issued on May 12, 2020</electric>
"GB 38032-2020"	PRC National Standard: <electric buses="" requirements="" safety="">, which was issued on May 12, 2020</electric>
"GB/T 31484-2015"	PRC National Standard: <cycle and="" battery="" electric="" for="" life="" methods="" of="" requirements="" test="" traction="" vehicle="">, which was issued on May 15, 2015</cycle>
"GB/T 31485-2015"	PRC National Standard: <safety and="" battery="" electric="" for="" methods="" of="" requirements="" test="" traction="" vehicle="">, which was issued on May 15, 2015</safety>
"GB/T 31486-2015"	PRC National Standard: <electrical and="" battery="" electric="" for="" methods="" of="" performance="" requirements="" test="" traction="" vehicle="">, which was issued on May 15, 2015</electrical>
"GB/T 36276-2018"	PRC National Standard: <lithium battery="" electrical="" energy="" for="" ion="" storage="">, which was issued on June 7, 2018</lithium>
"GD22-2019"	<guidelines batteries="" by="" for="" inspections="" of="" only="" powered="" ships="">, which released by CCS (China Classification Society)</guidelines>
"GWh"	The unit of electricity, KWh is the degree, 1GWh=1,000,000KWh
"IATF16949"	International technical specification of automotive industry quality management system, which prepared by IATF (International Automotive Task Force) and ISO (International Organization for Standardization)
"IDC"	Internet data center
"IEC62619"	Secondary cells and batteries containing alkaline or other non-acid electrolytes – Safety requirements for secondary lithium cells and batteries for use in industrial applications, which released by International Electrotechnical Commission (IEC)

IEC "IECO OC 080000" Ouality Assessment System for Electronic Components for Hazardous Substance **Process** Management (HSPM) System Requirements, which released by International Electrotechnical Commission (IEC) ICE vehicles internal combustion engine vehicles "installed capacity" or The volume of battery products installed in EVs or ESSs, "installation" usually expressed in electricity unit of GWh or KWh "iron phosphate" Iron phosphate, also known as high iron phosphate and iron orthophosphate, with molecular formula FePO4, is a white, off-white monoclinic crystal powder, and is a compound used to synthesize lithium iron phosphate battery cathode materials "IS16046:2018" Safety Requirements for Secondary Cells and Batteries Containing Alkaline or Other Non-Acid Electrolytes to be used in Portable applications, which issued by BIS (Bureau of Indian Standards) "ISO14001" Environmental Management System, which released by ISO (International Organization for Standardization) "ISO45001" Occupational Health and Safety Management System, which released by ISO (International Organization for Standardization) "ISO50001" Energy Management System, which released by ISO (International Organization for Standardization) "ISO9001" International Quality Management System, which released by ISO (International Organization Standardization) "ISO/IEC17025" Laboratory Management System, which released by ISO (International Organization for Standardization) "JET" Japan Electrical Safety & Environment Technology Laboratories

"JIS C 8715-2:2019" <Secondary lithium cells and batteries for use in

industrial applications – Part 2: Tests and requirements of safety>, which released by Japanese Standards

Association

"large capacity battery" Battery with capacity of greater than or equal to 100Ah

"LCE" Lithium carbonate equivalent

"LCO" Lithium cobalt oxide (LiCoO₂)

"LMO" Lithium manganese oxide (LiMn₂O₄)

"LMFP" Lithium manganese iron phosphate (LiMnxFe1-xPO4)

"LFP" Lithium iron phosphate (LiFePO₄)

"LFP battery" A lithium-ion battery that uses lithium iron phosphate

(LiFePO₄) as the cathode material

"lithium" A metal chemical element, of which the element symbol

is Li, and the atomic number is 3

"lithium carbonate" A common lithium compound with the chemical formula

Li₂CO₃. It is the most widely used lithium product with broad application range. It is classified into industrial grade lithium carbonate, battery grade lithium carbonate and high-purity lithium carbonate due to its different

purity levels

"lithium-ion battery" Rechargeable battery that composes of cells in which

lithium ions move from the negative electrode through electrolytes to the positive electrode during discharge and

back when charging

"mass energy density"

The amount of energy that can be contained within a

given mass

"MES system" Manufacturing execution system

"MW" megawatt, unit of power, 1 MW=1,000,000 watts

"MWh" The unit of electricity, KWh is the degree,

1MWh=1,000KWh

"NCA" Lithium nickel cobalt aluminum oxide

(Li(Ni_xCo_yAl_z)O₂), which can be used as cathode

materials for ternary batteries

"nail penetration test" A type of safety testing done to simulate internal short-

circuiting. Such test requires that the EV battery pack to not explode or catch fire due to thermal runaway when it is entirely penetrated by a steel nail under required

conditions

"NCM" Nickel-cobalt-manganese ternary materials, which can be

used as cathode materials for ternary batteries. Given different ratios of nickel, cobalt, and manganese, it can be

classified into NCM523, NCM622, NCM811, etc.

"NMP" N-methylpyrrolidone, which is a chemical that is widely

used during the manufacture and production of petrochemicals, electronics and plastic material and resin

manufacturing

"OA system" Office automation system

"OEM" Original equipment manufacturer

"PCS" Power conversion system

"PCT" Patent Cooperation Treaty

"PHEV" Plug-in Hybrid Electric Vehicle

"PLM system" Product lifecycle management

"PVDF" Polyvinylidene difluoride which is a highly non-reactive

thermoplastic fluoropolymer produced by the

polymerization of vinylidene difluoride

"pole piece(s)"

A structure of lithium-ion battery products which

composed of material of high magnetic permeability that

serves to direct the magnetic field produced by a magnet

"REACH" Registration, Evaluation, Authorization and Restriction

of Chemicals, which is a regulation of the European Union, adopted to improve the protection of human health and the environment from the risks that can be

posed by chemicals

"ROHS" Restriction of Hazardous Substances, short for directive

on the restriction of the use of certain hazardous substances in electrical and electronic equipment, which

adopted in February 2003 by the European Union

"R&D" Research and development

"SCL" Super cutting lithium-ion battery

"SCL technology" or "SCL die-

cutting technology"

One of the Company's proprietary technology which can effectively increase the volumetric energy density of the battery cell by avoiding burrs on the top of pole pieces caused by double cutter step at the die cutting stage, and

can improve the utilization of battery space

"small capacity battery" Battery with capacity of less than 100Ah

"SPC" Statistical Process Control

"ternary lithium battery" Lithium-ion battery whose cathode material composes of

three elements in two forms: nickel-cobalt-manganese, or

nickel-cobalt-aluminum

"TWh" The unit of electricity, KWh is the degree,

1TWh=1,000,000,000 KWh

"Twin Star ("雙子星") battery" A type of battery that developed from new materials and

has high energy density, safety performance and low

production costs

"UL1642" Standard for Lithium Batteries, which released by

Underwriters Laboratories Inc.

"UL1973" Standard for Batteries for Use in Stationary and Motive

Auxiliary Power Applications, which released by

Underwriters Laboratories Inc.

"UL2580" Standard For Batteries for Use in Electric Vehicles, which

released by Underwriters Laboratories Inc.

"UL9540A" Standard for Test Method for Evaluating Thermal

Runaway Fire Propagation in Battery Energy Storage Systems, which released by Underwriters Laboratories

Inc.

"UN38.3" The prevailing United Nations standard that lithium

batteries must meet to receive certification for safe transport, which refers to Section 38.3 of Part 3 of the "United Nations Manual of Tests and Standards for the

Transport of Dangerous Goods"

"UPS" Uninterruptible power supply

"V" Basic unit of voltage

"VDA" German Association of the Automotive Industry

"volumetric energy density" The amount of energy that can be contained within a

given volume

"WCS system" Warehouse control system

"WenDing ("問頂") technology" A new generation technology with advanced techniques

for the welding of the battery tab and cap which can be applied to LFP battery products as well as ternary lithium battery products. Such technology improves the electrode areal density and enhances the energy density of the

battery.

"Wh/kg" Watt hour/kilogram

"Wh/L" Watt hour/liter

"WMS system" Warehouse management system

FORWARD-LOOKING STATEMENTS

This prospectus includes forward-looking statements. All statements other than statements of historical facts contained in this prospectus, including, without limitation, those regarding our future financial position, our strategy, plans, objectives, goals, targets and future developments in the markets where we participate or are seeking to participate, and any statements preceded by, followed by or that include the words "believe," "expect," "estimate," "predict," "aim," "intend," "will," "may," "plan," "consider," "anticipate," "seek," "should," "could," "would," "continue," or similar expressions or the negative thereof, are forwardlooking statements. These forward-looking statements involve known and unknown risks, uncertainties and other factors, some of which are beyond our control, which may cause our actual results, performance or achievements, or industry results, to be materially different from any future results, performance or achievements expressed or implied by the forward-looking statements. These forward-looking statements are based on numerous assumptions regarding our present and future business strategies and the environment in which we will operate in the future. Important factors that could cause our actual performance or achievements to differ materially from those in the forward-looking statements include, among other things, the following:

- general political and economic conditions, including those related to the PRC;
- our ability to successfully implement our business plans and strategies;
- future developments, trends and conditions in the industry and markets in which we operate or into which we intend to expand;
- our business operations and prospects;
- our capital expenditure plans;
- the actions and developments of our competitors;
- our financial condition and performance;
- capital market developments;
- our dividend policy;
- any changes in the laws, rules and regulations of the central and local governments in the PRC and other relevant jurisdictions and the rules, regulations and policies of the relevant governmental authorities relating to all aspects of our business and our business plans; and
- various business opportunities that we may pursue.

FORWARD-LOOKING STATEMENTS

Additional factors that could cause actual performance or achievements to differ materially include, but are not limited to, those discussed in "Risk Factors" and elsewhere in this prospectus. We caution you not to place undue reliance on these forward-looking statements, which reflect our management's view only as of the date of this prospectus. We undertake no obligation to update or revise any forward-looking statements, whether as a result of new information, future events or otherwise. In light of these risks, uncertainties and assumptions, the forward-looking events discussed in this prospectus might not occur. All forward-looking statements contained in this prospectus are qualified by reference to the cautionary statements set out in this section.

An investment in the H Shares involves various risks. You should consider carefully all the information set out in this prospectus and, in particular, the risks described below before making an investment in the H Shares.

The occurrence of any of the following events could materially and adversely affect our business, financial position, results of operations or prospects. If any of these events occurs, the trading price of the H Shares could decline and you may lose all or part of your investment. You should seek professional advice from your relevant advisors regarding your prospective investment in the context of your particular circumstances.

RISKS RELATING TO OUR INDUSTRY AND BUSINESS

We have a limited operating history, making it difficult to evaluate our business prospects, and we may not be successful in expanding our operations or managing our growth.

We were established in October 2017, and achieved bulk delivery for lithium-ion batteries in April 2019. Our limited operating history makes it difficult to evaluate our business prospects, and to plan for our future. We have relatively limited historical data for making judgments on the demand for our products, our ability to develop, manufacture and deliver products, or our profitability in the future. We may not always be accurate in predicting industry trends that may emerge and affect our business. We experienced significant revenue growth and the increase in our production capacity during the Track Record Period. See "Financial Information – Principal Components of Statement of Profit or Loss and Other Comprehensive Income – Revenue." However, our historical revenue growth should not be considered as an indicator of our future performance. Investors should comprehensively consider our business and prospects in light of the risks and challenges we face in our industry as a new entrant, including but not limited to our ability to:

- design and produce safe, reliable and quality products;
- continuously improve our R&D capabilities;
- improve operating efficiency and achieve economies of scale;
- build a well-recognized and respected brand;
- expand our customer base; and
- effectively manage our supply chain.

If we fail to address any of the aforesaid risks and challenges, our business, financial condition and results of operations could be materially and adversely affected.

Our business growth depends, in large part, on our ability to efficiently execute our production capacity expansion plan. We plan to achieve a designed production capacity of 62GWh by the end of 2023 and over 150GWh by the end of 2025. The success of our production expansion plan may also be affected by a number of factors beyond our control, including but not limited to the progress of the construction conducted by third-party construction companies, development of local laws and regulations and government support. Even if we succeed in expanding our production capacity, there may not be enough demand for our products to justify the increased capacity. If there is persistent mismatch in the demand for our products and our production capacity, we may experience problems associated with overcapacity and under-utilization of our resources, which may result in adverse impact to our business, financial condition and results of operations. Furthermore, as we expand our production capacity in the future, we expect to incur additional depreciation and operational expenses, which may also adversely affect our results of operations.

Our growth may also be affected by factors such as our ability to manage a continuously growing organization as we expand, control expenses and investments in anticipation of expanded operations, implement and enhance administrative infrastructure, system and processes, comply with environmental, workplace safety, and relevant regulations, execute our strategies successfully, and address new markets and potentially unforeseen challenges as they arise.

If we are unable to manage our growth effectively, we may be unable to take advantage of market opportunities, execute our business strategies or respond to competitive pressures which could have a material adverse effect on our business, results of operations and prospects.

We recorded net losses in the past, and we have not been profitable yet.

We have been incurring net losses from operations during the Track Record Period. We incurred net losses of RMB53.3 million, RMB804.2 million, RMB450.8 million, RMB705.5 million and RMB919.7 million in 2020, 2021 and 2022 and the six months ended June 30, 2022 and 2023, respectively. See "Financial Information – Results of Operations." We are not yet profitable for a number of reasons, including but not limited to the fluctuation in prices of key raw materials, the time needed for the release of our production capacity and the formation of economies of scale, the need for improvement in our production efficiency, and the increasingly intense competition, as well as other risks discussed herein. There is no assurance as to whether and when we will become profitable. Our ability to become profitable in the future will not only depend on our efforts to sell our products but also to control our costs. If we are unable to adequately control the costs associated with our operations, we may continue to experience losses in the future.

Our plans to achieve profitability may not develop as expected, which may affect our business sustainability.

We have plans and have adopted various measures to sustain our business and achieve profitability. See "Business – Business Sustainability – Path to Profitability." We intend to continue to invest substantially in the foreseeable future in expanding our production facilities to achieve economies of scale. See "Future Plans and Use of Proceeds." We also plan to continue to optimize product design and improve product performance, and to continue to conduct strategy cooperation and joint development with suppliers to leverage the suppliers' resource pool. See "Business – Business Sustainability." However, such plans may not materialize or develop as timely and to the extend as expected, in which case may not achieve profitability as planned or at all. In addition, if we fail to achieve economies of scale through our efforts or fail to adopt adequate cost control and price adjustment measures, our plan to achieve profitability may be adversely affected. These plans may be more costly than we expect, which may result in significantly increased expenses and failure to achieve our intended profitability. In the worst case of the abovementioned events, our business sustainability may be affected.

We are exposed to risks relating to price fluctuations of raw materials.

Prices of raw materials have a significant impact on our cost of sales. In 2020, 2021, 2022 and the six months ended June 30, 2022 and 2023, costs of raw materials accounted for 67.5%, 68.3%, 79.9%, 74.3% and 69.1% of our cost of sales for the respective periods. See "Financial Information – Significant Factors Affecting Our Results of Operations – Fluctuation in Prices of Raw Materials" for a sensitivity analysis of raw material price fluctuations on our gross profit/(loss) before income tax. The current or expected supply of our key raw materials may fluctuate depending on a number of factors beyond our control, including but not limited to the availability of resources in the raw materials market, market demand, potential speculation, market disruptions, natural disasters and other factors. We may not be able to obtain stable, high-quality raw materials at reasonable prices at all times. Raw materials for our products primarily include cathode materials, anode materials, separators and electrolyte solutions.

From 2020 to 2022, we experienced significant price increase in key raw materials needed for our products. Particularly, the average price of lithium carbonate, a kind of key raw material for cathode materials for LFP products, has experienced significant increase during such period. According to the F&S Report, in 2020, 2021 and 2022, the average price for lithium carbonate was RMB47,100 per ton, RMB131,100 per ton, and RMB496,100 per ton, respectively. As a result, the average price for cathode material for LFP battery products increased significantly from RMB37,300 per ton in 2020 to RMB157,800 per ton in 2022. The unit cost of raw materials for our battery products increased from RMB0.35 per Wh in 2020 to RMB0.50 per Wh in 2021 and further increased to RMB0.65 per Wh in 2022.

As a result of the above, we recorded gross loss in 2021 and the first half of 2022. We managed to record gross profit for our battery products in the second half of 2022 as we introduced the price adjustment mechanism in the second quarter of 2022 in response to the rapid increase in raw material prices. See "Financial Information - Significant Factors Affecting Our Results of Operations - Fluctuation in Prices of Raw Materials." We cannot assure you that we will not experience significant increases in the prices of raw materials in the future. Under such circumstances, we may need to further adjust the prices of our products accordingly to pass down the increased costs onto our customers, or secure other sources of supply of raw materials. However, we cannot assure you that we will be able to pass all or a portion of the increased costs to our customers due to factors such as competition, or we will be able to find alternative sources in a timely and cost-effective manner, or at all. As of the Latest Practicable Date, there was no framework sales agreement of our battery products subject to fixed pricing arrangement without flexibility to reflect raw material price fluctuation. If we fail to respond appropriately to the increases in the prices of raw materials needed for our products, our business, financial condition and results of operations may be materially and adversely affected.

Entering into 2023, there was a temporary slowdown in the EV industry in China, and the average price for lithium carbonate decreased rapidly as compared to that in 2022. According to the F&S Report, the average price for lithium carbonate decreased from RMB461,200 per ton in the six months ended June 30, 2022 to RMB333,100 per ton in the six months ended June 30, 2023, which further decreased to RMB239,900 per ton in the three months ended September 30, 2023. As a result, the average price for cathode material for LFP battery products decreased from RMB152,200 per ton in the six months ended June 30, 2022 to RMB8112,900 per ton in the six months ended June 30, 2023, and further decreased to RMB82,500 per ton in the three months ended September 30, 2023. The unit cost of raw materials for our battery products decreased from RMB0.66 per Wh in the six months ended June 30, 2022 to RMB0.56 per Wh in the six months ended June 30, 2023.

Against this backdrop, the selling prices of our battery products decreased rapidly in the first half of 2023. Meanwhile, the relevant costs of raw materials did not decrease to the same extent as there was a lag of time before the decrease in market prices of raw materials leads to a decrease in our own cost of sales. In the six months ended June 30, 2023, we recorded net provision for impairment losses of inventories of RMB264.7 million, as the net realizable value of our inventories lower than their costs due to the decrease in selling prices of our battery products. See "Financial Information - Selected Balance Sheet - Inventories." We recorded a gross loss for our EV battery products in the first half of 2023. Even though we took a more prudent procurement strategy of raw materials and implemented a refined inventory management including reducing the stock-up amount and maintaining a lower level of raw material inventories in consideration of the expected continuous decrease in raw material prices in the second half of 2023, as well as closely monitoring the market trend of raw material prices, there is no guarantee that we will not experience such rapid decrease in raw material prices in the future, and that we could mitigate the above-mentioned risks associated with raw material prices decreases in a timely manner. When raw material prices decrease, there is no assurance that we can always maintain the selling prices of our products at a level that is

favorable to us. We may not have strong bargaining power with customers and suppliers, and may not be able to effectively mitigate the impact of raw material price fluctuations despite all the measures being put in place. Our business and our results of operations may be materially and adversely affected if there happens the rapid decrease in raw material prices and we fail to mitigate the risks associated with it.

We face uncertainties in relation to our backlog orders.

In the six months ended June 30, 2023, we received less orders from our customers than expected, primarily due to the decrease in the prices of raw materials and the customers' expectation that such decrease would continue. According to the F&S Report, the average price for lithium carbonate decreased from an average of RMB496,100 per ton in 2022 to RMB333,100 per ton in the six months ended June 30, 2023, which further decreased to RMB239,900 per ton in the three months ended September 30, 2023. According to the same source, the average price for the cathode material for LFP battery products decreased from RMB157,800 per ton in 2022 to RMB112,900 per ton in the six months ended June 30, 2023, which further decreased to RMB82,500 per ton in the three months ended September 30, 2023. Going forward, we may experience further delay in realizing our backlog orders if the prices of lithium carbonate further decreases or the market demand weakens. The delivery schedule in our backlog orders may be subject to further confirmation from the customers and we cannot assure you that will not experience delays in such confirmations in the future. If so, the sales volume of our products and our revenue may be materially and adversely affected, which could in turn materially and adversely affect our business operations, profitability and prospects.

We may not be able to derive the desired benefits from our research and development efforts, which may negatively affect our competitiveness and profitability.

Technological innovation is critical to our success, and we make significant investments in product R&D. In 2020, 2021 and 2022 and the six months ended June 30, 2022 and 2023, our R&D expenses were RMB72.7 million, RMB245.6 million, RMB767.7 million, RMB257.1 million and RMB505.2 million, respectively. See "Financial Information - Principal Components of Statement of Profit or Loss and Other Comprehensive Income – Research and Development Expenses." In order to maintain and expand our competitive advantage, we may devote more resources in the future. In addition to our in-house R&D capabilities, we also engage in joint R&D collaboration with third parties to jointly develop new technologies and products. See "Business - Research and Development - Our Research and Development." However, as R&D activities are inherently uncertain, we cannot assure you that our R&D projects will be successful or be completed within the anticipated time frame and budget, or that our newly developed products will achieve wide market acceptance or enjoy the advantages as we expected. If we fail to keep up with the latest technological development and industry trends, we may suffer a decline in our competitive position. Even if such products can be successfully launched, we cannot assure you that they will be accepted by our customers and achieve anticipated sales target or profit. For example, to reduce the cost of ESS batteries and lower the dependence on lithium, we have conducted research on anode and cathode material system, electrolyte system and the process of the sodium-ion battery production. However, as

a result of the continuous decrease in prices of raw materials for lithium-ion batteries since early 2023, the advantage of sodium-ion batteries in cost reduction has declined and may be lost at all if the prices of raw materials for lithium-ion batteries continue to decrease in future. In the foreseeable future, we plan to continue the research and development of sodium-ion battery not only for its potential of cost reduction, but also for its other features, such as outstanding performance in low-temperature environment. However, there is no assurance that we may be able to roll out the sodium-ion battery products in the end or that the sodium-ion battery products will still be welcomed in the market in the future. Under such circumstances, our previous investment in it may be wasted, and our prospects, competitive advantages and business may be adversely affected.

In addition, we cannot assure you that our existing or potential competitors will not develop products which are similar or superior to our products or more competitively priced. Due to uncertainties in the time frame for developing new products and the duration of market window for these products, there is a substantial risk that we may have to abandon a product or a potential product that is no longer commercially viable, even after we have invested significant resources in the development of such product.

If we fail to respond appropriately in the afore-mentioned situations, our significant expenditures on R&D may not generate corresponding benefits, which may materially and adversely affect our business, prospects, financial condition and results of operations.

We may not be able to increase our production capacity as planned, and even if our production expansion projects proceed as planned, we may not be able to increase our production output in a timely manner or at all as envisaged.

We expect to expand our battery production capacity to meet customers' expected demands for our products. We plan to achieve a designed production capacity of 62GWh by the end of 2023 and over 150GWh by the end of 2025. See "Business – Production – Planned Production Facilities." Such expansion will impose significant responsibilities on our senior management and require significant commitment of our resources, including financial resources and the time needed to identify, recruit, maintain, and integrate additional employees. Our proposed expansion will also expose us to greater overhead and support costs and other risks associated with the manufacture and commercialization of new products as disclosed in this prospectus. Based on our total budgeted investment for our planned production facilities in Foshan, Liuzhou, Jiashan and Wenzhou and our accounting policies on depreciation, we expect to incur additional depreciation expenses of approximately RMB402.1 million, RMB1,007.0 million and RMB1,519.0 million arising from such production expansion plans in 2023, 2024 and 2025 respectively. We expect operational expenses arising from such production expansion plans in 2023, 2024 and 2025 will be approximately RMB1,280.3 million, RMB2,626.9 million and RMB3,297.1 million, respectively. Difficulties in effectively managing the budgeting, financing, forecasting and other process control issues presented by such expansion could negatively affect our business, prospects, results of operations and financial condition. Such expansion is also required to obtain various approvals, permits, licenses and certificates and complete relevant inspections by competent government

authorities. There is no assurance that we will be able to execute our expansion plan as contemplated or at all. Any delay or failure to obtain relevant approvals, permits, licenses and certificates or complete the inspections for our production expansion projects may materially delay our production expansion or even result in the cancellation of such plans, which may adversely affect our business, financial conditions and results of operations. See "— We may experience delays and/or failures in obtaining and renewing, such as, relevant PRC governmental approvals, licenses or permits for our new construction/expansion projects."

However, even if we manage to expand our production capacity as planned, there is no assurance that we may increase our production output in a timely manner or at all as envisaged. Our ability to increase our production output is subject to significant constraints and uncertainties, including but not limited to:

- delays by our suppliers and equipment vendors and cost overruns as a result of a number of factors, many of which may be beyond our control or cannot be foreseen, such as increases in raw material prices and problems with equipment vendors;
- delays in government approval process or denial of required approvals for production by relevant government authorities;
- our ability to configure the production lines for specific products in a timely manner;
- the performance of the manufacturing equipment we procured and the production expertise we retained; and
- diversion of significant management attention and other resources.

Moreover, our product development, manufacturing and testing protocols are complex and require significant technological and production process expertise. Any change in our processes could cause one or more production errors, requiring a temporary suspension or delay in our production line until the errors can be researched, identified, and properly addressed and rectified, and thus limit our production output. This may occur particularly as we introduce new products, modify our engineering and production techniques, and/or expand our production capacity. In addition, our failure to maintain appropriate quality assurance processes could result in increased product failures, loss of customers, increased warranty reserve, or increased production and logistics costs, and delays.

If we are unable to increase our production output in a timely manner or at all in the end because of any of the risks described above, we may be unable to fulfill customer orders or achieve the growth we expect. In addition, if we are unable to fulfill customer orders, our reputation could be affected, and our customers could source products from other companies. The combination of the foregoing could materially and adversely affect our business, financial condition and results of operations.

We purchase certain key raw materials and components from third parties, and we may not be able to secure our supply of key raw materials in a stable and timely manner.

We currently purchase certain key raw materials needed for our products from third parties. Despite that we make strategic arrangements with major suppliers of raw materials to primarily lock the quantity of our key raw materials in advance to ensure the stable supplies of key raw materials, our current suppliers may be unable to satisfy our future requirements of quality and quantity of raw materials on a timely basis. See "Business – Raw Materials, Components and Suppliers – Raw Materials, Components and Supply Agreement." Moreover, the prices of raw materials and components could fluctuate significantly due to circumstances beyond our control. See "– We are Exposed to Risks Relating to Price Fluctuations of Raw Materials." If our current suppliers are unable to satisfy our long-term requirements on a timely basis, we may be required to seek alternative sources for necessary materials and components, produce the raw materials or components in-house or redesign our proposed products to manufacture available substitutes at reasonable cost. If we fail to do so, it will result in a significant delay in our manufacturing and delivery of our products, which may result in liabilities of damages and damage to our reputation, and will adversely and materially affect our business, results of operations and financial condition.

We may be required to purchase certain amounts of raw materials under the long-term off-take agreements entered into with some of our raw material suppliers, which may exceed our production needs.

To ensure the stable supplies of key raw materials, we have made and may continue to make strategic arrangements in the future with major suppliers of raw materials to primarily lock the quantity of our key raw materials in advance. For example, we purchased LFP, one of our key raw materials, from some of our suppliers pursuant to long-term off-take agreements at a benchmark price by referring to the then prevailing market prices. See "Business – Raw Materials, Components and Supply Agreement." Under such agreements, we may be required to purchase certain amounts of raw materials from the suppliers which may exceed our production needs, and may restrain our liquidity. It may also result in overstock of raw materials for certain periods and cause more impairment losses of our inventories due to inventory obsolescence, or due to the rapid increase in raw material prices for certain periods combined with our failure to adjust the selling prices of our battery products accordingly in a timely manner, and thus adversely affect our business, financial condition and results of operations. As such, this measure may not be able to help us effectively mitigate the raw material price fluctuations or help us maintain an optimal inventory level.

Moreover, in the event that the selling prices of relevant raw materials do not increase as expected, we may be subject to the adverse impact of purchasing raw materials at prices that are higher than the market price, which in return may adversely affect our results of operations.

We face competition in our business.

The global lithium-ion battery market is highly competitive and concentrated, and we expect that the competition will be even more intense in the future. According to the F&S Report, top five EV battery manufacturers in China accounted for approximately 85.3% and 90.0% of China's total EV battery installation volume in 2022 and the six months ended June 30, 2023, respectively, which increased from 81.9% in 2020. According to the same source, top five ESS battery manufacturers accounted for approximately 63.4% and 64.6% of the global total ESS battery installation volume in 2022 and the six months ended June 30, 2023, respectively, which increased from 40.3% in 2020. Our existing competitors may seek to increase their market shares through various measures, such as continued R&D efforts, increased production capacity, optimized production process and active marketing campaigns. Our competitors may also seek to increase their market shares through the reduction of price. We expect to face competition from both existing and new competitors as we expand our business into new business lines, geographic regions and product categories. Competitive pressure could also have an adverse impact on the demand for and pricing of our products, which in turn affects our growth and market share. Even if there is sufficient downstream demand for EV and ESS battery products, there is no guarantee that we will always succeed in competing with other market players for orders from downstream customers. If we fail to compete effectively, we may not be able to retain or expand our market share, which would have a material adverse effect on our business, results of operations and financial condition.

We may fail to recover our trade and bills receivables in a timely manner, which may affect our financial condition and results of operations.

As of December 31 2020, 2021 and 2022 and June 30, 2023, our trade and bills receivables amounted to approximately RMB611.8 million, RMB1,053.5 million, RMB4,194.1 million and RMB3,553.1 million, respectively. We recorded impairment of trade receivables of RMB2.1 million, RMB3.6 million, RMB84.7 million and RMB331.8 million as of December 31, 2020, 2021 and 2022 and June 30, 2023, respectively. See "Financial Information -Liquidity and Capital Resources - Trade and Bills Receivables." There can be no assurance that we will be able to maintain our trade receivables turnover days at a reasonable level. Should the credit worthiness of our customers deteriorate, or should a significant number of our customers fail to settle their trade and bills receivables in full for any reason, we may continue to incur impairment losses in the future and our results of operations and financial position could be materially and adversely affected. In addition, there may be a risk of delay in payment by our customers within their respective credit period, which in turn may also result in an impairment loss provision. There is no assurance that we will be able to fully recover our trade and bills receivables from the customers or that they will settle our trade and bills receivables in a timely manner. In the event that settlements from customers are not made on a timely manner, or at all, our financial condition and results of operations may be materially and adversely affected.

Our business depends on our ability to protect our intellectual property rights, and we may be exposed to intellectual property infringement and other claims by third parties, which, if successful, could cause us to pay significant damages and incur other costs.

We rely primarily on a combination of our patents, trade secrets, trademarks, the confidentiality agreements signed by the employees, and confidentiality agreements signed with the third parties to protect our intellectual property rights. Although we have applied and obtained a number of trade marks and patents for the operations of our business, there is no assurance that we are able to successfully apply and be granted new intellectual property rights in a timely and cost-effective manner in the future, for such applications are expensive and time consuming. See "Business - Intellectual Property." Despite our efforts to protect our proprietary rights, unauthorized parties may be able to obtain and use information that we regard as proprietary. Under such circumstances, to protect our intellectual property rights and maintain our competitive advantages, we may initiate legal proceedings against parties who we believe are infringing our intellectual property rights. Legal proceedings are often costly and may divert management attention and resources away from our business. In certain situations, we may have to initiate such legal proceedings in foreign jurisdictions, in which case we are subject to additional risks as to the result of the proceedings, the amount of damages that we can recover, and the enforcement process. As of the Latest Practicable Date, we were not involved in any legal proceeding against parties who we believe are infringing upon our intellectual properties.

Our success is also subject to our ability to use, develop and protect our technology and trade secrets without infringing the intellectual property rights of third parties. Others may hold or obtain patents, copyrights, trademarks, or other proprietary rights used in our products and service. This might prevent, limit, or interfere with our production, use, development, sales, or marketing, and could therefore disturb our daily operations and distract our management. From time to time, we may receive communications from intellectual property right holders regarding their proprietary rights. Companies holding patents or other intellectual property rights may bring suits alleging infringement of such rights or otherwise assert their rights and urge us to obtain licenses. Our uses of trademarks relating to our design, software, technology could be found to infringe upon existing intellectual property rights owned by others. In addition, if we are found to have infringed upon a third party's intellectual property rights, we may be required to do one or more of the following:

- cease to sell products that are involved in the challenged intellectual property rights owned by others;
- pay damages;
- redesign our products; or
- establish and maintain alternative branding for our products.

The validity and scope of any potential claims/requests can be complicated and involve complex scientific, legal and factual questions and analysis and, therefore, may be highly uncertain. The defense and prosecution of intellectual property suits, patent opposition proceedings and related legal and administrative proceedings or requests can be both costly and time consuming and may significantly divert the efforts and resources of our management. A determination in any such litigation or proceedings or requests to which we are a party may invalidate our patents, subject us to pay damages to third parties, require us to seek licenses from third parties, pay ongoing royalties, redesign our products, subject us to injunctions prohibiting the manufacture and sale of our products or the use of our technologies. Any of the afore-mentioned will materially and adversely affect our business, financial condition and results of operations.

We may be subject to financial and reputational risks due to product recalls and product liability claims.

Lithium-ion battery used in EVs and ESSs are inherently complex and may be subject to failure, accidents or other malfunctions. Although we have not been involved in any material product quality accident, product recalls or other similar events during the Track Record Period and up to the Latest Practicable Date, there is no assurance that we will not be involved in those events in the future. The risk of product recalls and product liability claims, and associated adverse publicity, is inherent in the development, manufacturing and sales of our products. Our products and the products of third parties in which our products are a component are becoming increasingly sophisticated and complicated as technologies continue to advance, and as demand increases for lighter and more powerful rechargeable battery.

Product quality and liability issues may affect not only our own products but also the third-party products in which our battery products are a component. Our efforts to maintain product quality may not be successful, which may result in us incurring expenses in connection with, for example, product recalls and product liability claims, and adversely impact our brand image and reputation as a producer of high-quality products. Any product recalls or product liability claims seeking significant monetary damages could have a material adverse effect on our business and financial condition. A product recall or product liability claim could generate substantial negative publicity about our products and business, interfere with our manufacturing plans and product delivery obligations as we seek to replace, or repair affected products, and inhibit or prevent commercialization of other future product candidates.

We may be subject to liabilities and disruption in operations in connection with accidents that occur during the manufacturing process at our production facilities due to, among others, failure to comply with safety measures and procedures.

In the course of operations and production, we implement and require our employees to comply with safety measures and procedures as stipulated in our internal policies. Nevertheless, there is no assurance that our safety measures and procedures are strictly followed by our employees. As our manufacturing process is complicated and inevitably involves operation of tools, equipment and machinery and use of chemical materials, accidents

resulting in employee injuries or even deaths may occur. Such accidents may result in disruption of our operation and subject us to liabilities, and we may not have adequate or sufficient insurance to cover such liabilities, which could then adversely affect our business, results of operation and financial condition. See "– We may not have adequate insurance to cover losses and liabilities arising from various operational risks and hazards." Our Directors and management confirmed that, there were no safety-related or occupational accidents during the Track Record Period.

If we are unable to retain existing customers and attract new customers, our business, financial conditions and results of operations will be adversely affected.

During the Track Record Period, we achieved significant growth of our business. Our total revenue increased from RMB907.0 million in 2020 to RMB2,109.1 million in 2021, and further to RMB14,647.8 million in 2022. Our total revenue increased from RMB4,016.6 million in the six months ended June 30, 2022 to RMB6,594.8 million in the six months ended June 30, 2023. However, there is no assurance that we could retain our existing customers or attract new customers as we did during the Track Record Period, or at all. If we fail to retain our existing customers or attract new customers in the future due to that our products could not meet the requirements of the market, or that our selling prices are not competitive, or due to other factors disclosed in this herein, our business, financial conditions and results of operations will be adversely affected.

Our business is exposed to the supply-demand dynamics in the lithium-ion battery industry, and thus is affected by market demand for the end products where our batteries are used.

We provide battery products that are used for EVs and ESSs. Accordingly, our results of operations have been and are expected to continue to be affected by downstream demand for EVs and ESSs. Strong growths in China's EV market and EV battery annual installations, as well as the global ESS market, were major drivers for our growth during the Track Record Period. See "Financial Information – Significant Factors Affecting Our Results of Operations – End Market that We Serve and Fluctuation in Customer Demand." The downstream demands for EVs and ESSs are affected by many factors, such as:

- the specifications of EVs, such as purchase price, charging time, driving range, reliability and battery life; and of ESSs, such as the cost of renewable energy and the cost of corresponding energy storage systems;
- the government policies which promote the development of EVs and ESSs;
- the seasonality of China's EV market, where historically the sales volume of EV in the fist half year was generally lower than that of the second half year, which was affected by factors such as consumption habits, launch time of new EVs and holidays; and
- the macro-economies which affected the consumption habits of the society.

There is no assurance that the downstream demand for EVs and ESSs will maintain at the same level as we experienced during the Track Record Period which drove our revenue increase rapidly, or continue to increase in the future. We experienced the temporary slowdown in the EV industry in early 2023, which adversely affected our sales volume of EV battery products, and directly affected our results of operations for the periods concerned. There is no assurance that we will not experience the slowdown in growth in the EV and ESS industry in the future. If the downstream demand for EVs and ESSs do not increase as we expect, the market demand for our products will decrease correspondingly, which may result in under utilization of our production capacity, and in turn materially and adversely affect our business, financial condition and results of operations.

In addition, the U.S. Inflation Reduction Act (the "IRA"), passed into law by President Biden on August 16, 2022, sets aside \$369 billion for climate and clean energy projects and policies. One of the key provisions for speeding the transition to EVs is a tax credit up to \$7,500 for consumers in the U.S. purchasing EVs. However, in order to stimulate domestic production of not only EVs but also their batteries, the IRA requires EV manufacturers to provide verifiable evidence that large percentages of material sourcing and manufacturing take place within the US or in a partner country with a free trade agreement. EV manufacturers must prove that battery components have not been "extracted, processed or recycled by a foreign entity of concern." As such, to the extent an EV manufacturer is selling the EVs with our battery products in the U.S., the buyers will not be able to enjoy the tax credit. Without the tax credit, the demand and pricing of these EVs can be negatively affected, which in turn may have a negative impact on the pricing of our products to these EV manufacturers. Similarly, under the IRA there are certain tax credits available for the owners of ESS projects. However, if an ESS project fail to satisfy the relevant "domestic content" requirement, the tax credits that the project owner is eligible may be reduced. This may discourage U.S. ESS project owners from purchasing products from us or our customers. The European Union is also in the process of passing legislations with similar effects. Any of such legislations may affect our ability in developing overseas markets who focus on the sales to the U.S. and potentially Europe.

We may face overcapacity of production in China's lithium-ion battery industry.

Our designed annual production capacity of lithium-ion batteries has increased by more than ten folds from 2.3GWh in January 2020 to 35.2GWh in June 2023, and is expected to increase from 62GWh by the end of 2023 to over 150GWh by the end of 2025. See "Business – Production – Planned Production Facilities." According to the F&S Report, other market players in China have also been expanding their production capacity quite aggressively since a few years ago. Looking ahead, China's lithium-ion battery industry may face overcapacity of production if future demand from downstream customers, such as EV and ESS manufacturers, is unable to keep pace with the rapid capacity expansions, which is affected by many factors out of our control, including the macro-economy which affected the consumption habits of the society. There is no assurance that we will not face overcapacity of production in China's lithium-ion battery industry. According to the F&S Report, early signs of potential overcapacity of production in China's lithium-ion battery industry have started to emerge. For example, the capacity utilization rates of certain top players in China's lithium-ion battery

industry have declined in the first half of 2023. We also experienced decline in our overall utilization rate of existing production capacity in the first half of 2023. See "Business – Production – Existing Production Facilities." If there is overcapacity of production in China's lithium-ion battery industry in the future, we may face more fierce competition and there is no assurance that we could out-compete other market players in such situation. As a result, our capacity utilization rate may further decline and our manufacturing costs may increase significantly, and thus our business and results of operations will be materially and adversely affected.

New legislations or changes in the PRC regulatory requirements regarding the end markets of our products may affect our business operations and prospects.

Our products are used in our customer's end products, including EVs and ESSs. New legislations or changes in the PRC regulatory requirements regarding these end markets may affect our business, financial condition, results of operations and prospects. For example, the PRC government has promulgated, amended and updated a number of legislations in relation to the new energy vehicle market. On June 28, 2012, the State Council of PRC approved the Energy-saving and New Energy Automobile Industry Development Plan (2012-2020) (《節能 與新能源汽車產業發展規劃(2012-2020年)》) (國發[2012]22號), granting supports and subsidies to EVs. On July 14, 2014, the General Office of the State Council issued the Guiding Opinion of the General Office of the State Council on Accelerating the Popularization and Application of New Energy Vehicle (《國務院辦公廳關於加快新能源汽車推廣應用的指導意 見》) (國辦發[2014]35號) to grant further tax incentives and exemptions for new energy vehicles. On March 13, 2015, the Ministry of Communications issued the Opinions on Accelerating the Promotion and Application of New Energy Vehicles in the Transportation Industry (《關於加快推進新能源汽車在交通運輸行業推廣應用的實施意見》) (交運發[2015]34 號). A preferential vehicle licensing system has also been introduced in several cities in the PRC to further encourage the purchases of new energy vehicles. On October 20, 2020, the State Council issued the "Development Plan for New Energy Automobile Industry (2021-2035)" (Guobanfa [2020] No. 39) (《新能源汽車產業發展規劃(2021–2035年)》(國辦發[2020]39號)), proposing to achieve the large-scale application of vehicles with high driving automation through a 15-year effort. However, these policies are subject to certain limits as well as changes that are beyond our control, and we cannot assure you that future changes, if any, would be favorable to our business or financial condition. For instance, according to the Notice on Improving the Financial Subsidy Policies for the Promotion and Application of New Energy Vehicles (Caijian [2020] No. 86) (《關於完善新能源汽車推廣應用財政補貼政策的通知》(財 建[2020]86號)) (collectively, the "2020 Subsidy Circular"), released by the Ministry of Finance, the Ministry of Industry and Information Technology, the Ministry of Science and Technology and the Development and Reform Commission on April 23, 2020, which was further confirmed on December 31, 2020 and December 31, 2021, save in areas such as public transportation, the subsidies for EV purchases from 2020 to 2022 will generally be reduced by 10%, 20% and 30%, respectively, based on the level of the previous year, and the total number of EVs sold in China that will be entitled to such subsidies should be no more than two million each year. In addition, the national EV subsidy policy under the 2020 Subsidy Circular was terminated on December 31, 2022. Such policies are expected to have a negative impact on the

demand for EVs and hence for EV batteries. The termination of the subsidy policy could directly affect the profitability of the EV manufacturers in the short term and some of them may choose to pass down such increased costs to end customers, which may disencourage end customers from choosing EV, and then affect the overall market demand of EV batteries. In 2020, 2021 and 2022 and the six months ended June 30, 2022 and 2023, our revenue generated from sales of EV battery products amounted to RMB673.2 million, RMB981.5 million, RMB4,642.8 million, RMB1,662.5 million and RMB1,247.8 million, representing 74.2%, 46.5%, 31.7%, 41.4% and 18.9% of our total revenue in the same periods, respectively. Any uncertainty or delay in collection of the government subsidies may have an adverse impact on our product's end markets, which in turn might adversely affect the demand of our products.

In addition, in the context of the national goal of carbon neutrality, China energy storage market welcomes a series of favorable policies. For instance, Action Plan for Carbon Dioxide Peaking Before 2030 issued by the State Council in 2021 unveiled a series of action plan to accelerate the energy storage development. As for ESS industry, on July 23, 2021, the National Development and Reform Commission (the "NDRC") and the National Energy Administration (the "NEA") issued the Guiding Opinions on Accelerating the Development of New Energy Storage (《關於加快推動新型儲能發展的指導意見》) (發改能源規[2021]1051號), which set the goal of achieving a cumulative installation volume of 30GWh of ESS by 2025, and achieving the complete market development of new energy storage by 2030. On July 26, 2021, the NDRC issued the Notice on Further Improvement of the Time-of-use Pricing Mechanism (《關於進一步完善分時電價機制的通知》) (發改價格[2021]1093號), which encouraged the use of ESS to reduce the power load in peak hours. On December 21, 2021, the NEA issued the Regulations on Power Grid Connection and Operations (《電力並網運行管理規定》) (國 能發監管規[2021]60號), which included electrochemical energy storage and other new energy storage into the management of grid-connected subjects. On March 21, 2022, the NDRC and NEA issued The "14th Five-Year Plan" New Energy Storage Development Implementation Plan (《"十四五"新型儲能發展實施方案》) (發改能源[2022]209號), which set the goal of enhancing the technological performance of electrochemical ESS and reduces the systematic cost by over 30% by 2025, and encouraged to innovate new energy storage business models and explore the application of business models such as shared energy storage, cloud energy storage and energy storage aggregation. In 2020, 2021 and 2022 and the six months ended June 30, 2022 and 2023, our revenue generated from sales of ESS battery products amounted to RMB182.1 million, RMB859.5 million, RMB8,400.6 million, RMB1,881.5 million and RMB4,320.5 million, representing 20.1%, 40.8%, 57.4%, 46.8% and 65.5% of our total revenue in the same periods, respectively. There is no guarantee that such rules and regulations may not change in the future. Unfavorable policies against the development of new energy storage industry may adversely affect the development of our end customers of ESS battery products and may in return result in adverse impact to our business and results of operations.

We may need to change or adapt our business focuses from time to time in response to the new rules and regulations regarding the end markets of our products, but we may also not be able to do so timely and efficiently. Any new legislations or changes in the PRC regulatory requirements could materially and adversely affect our business, financial condition and results of operations.

We may fail to keep up with rapid technological changes and evolving industry standards, and the demand for our products may decrease as a result.

We mainly manufacture and market lithium-ion batteries. As we believe that the market for lithium-ion batteries has good growth potential, we have focused our R&D activities on exploring new materials and structure to enhance our product quality and features while reducing cost. Some of our competitors are conducting R&D on alternative battery technologies, such as fuel cells and super capacitors, and academic studies are ongoing as to the viability of sulfur and aluminum-based battery technologies. If any viable substitute products emerge and gain market acceptance because they have more enhanced features, more practical applications, more power, more attractive pricing, or better reliability, the market demand for our products may decrease, and accordingly our business, financial condition and results of operations would be materially and adversely affected.

Furthermore, the lithium-ion battery market is characterized by rapid technological changes and evolving industry standards, which are difficult to predict. This, together with the frequent introduction of new products and models, has shortened product life cycles and may render our products obsolete or less marketable. For example, research on the electrochemical applications of carbon nanotechnology and other storage technologies is developing at a rapid pace, and many private and public companies and research institutions are actively engaged in the development of new battery technologies that may bring competitive advantages over the mainstream battery products in the market. If our competitors develop new technologies that we are not able to keep up with, such technologies may provide them with significant performance or price advantages over us and our technology leadership and competitive strengths may be adversely affected.

To reduce the cost of ESS batteries and lower the dependence on lithium, we also conducted research on anode and cathode material system, electrolyte system and process of the sodium-ion battery production. As of the Latest Practicable Date, we have invested approximately RMB3 million in research and development of sodium-ion batteries. However, as a result of the continuous decrease in prices of raw materials for lithium-ion batteries since early 2023, the advantage of sodium-ion batteries in cost reduction has declined and may be lost at all if the prices of raw materials for lithium-ion batteries continue to decrease in future. In the foreseeable future, we plan to continue the research and development of sodium-ion battery not only for its potential of cost reduction, but also for its other features, such as outstanding performance in low-temperature environment. We may not be able to adjust our research and envelopment direction in a timely manner in face of the rapid technological changes in the industry. There is no assurance that we will successfully roll out and commercialize sodium-ion battery products in the end and generate return from such research and development. If we fail to do so, our prospect, business and results of operations may be adversely affected.

Our ability to adapt to evolving industry standards and anticipate future standards will be a significant factor in our ability to maintain and improve our competitive position and our prospects for growth. To achieve this goal, we have invested and plan to continue investing significant financial resources in our R&D infrastructure. R&D activities, however, are inherently uncertain, and we may encounter practical difficulties in commercializing our research results. See "– Failure to derive the desired benefits from our product R&D efforts may hurt our competitiveness and profitability." On the other hand, our competitors may improve their technologies or even achieve technological breakthroughs either as alternatives to lithium-ion battery systems or improvements on existing lithium-ion battery systems that would render our products obsolete or less marketable. Therefore, our failure to effectively keep up with rapid technological changes and evolving industry standards by introducing new and enhanced products may cause us to lose our market share and to suffer a decrease in our revenue.

We may face failure or delays in the design and launch of our new products.

The development and launch of new products involve complex efforts and there may be uncertainties at various stages before a product is launched. Any delay in the financing, design, production and eventually the launch of our new products could materially damage our brand, business, prospects, financial condition and results of operations. To the extent that we delay the launch of our new products, our growth prospects could be adversely affected as we may fail to grow our market share, keep up with competing products or satisfy customers' demands or needs. Due to the uncertainty in the market window for the new products, any delay in launch of new products may result in the obsolescence of such products and our investments in developing such products may become sunk costs, which will materially and adversely affect our business, financial position and results of operations.

Our business, financial condition and results of operations may be subject to adverse effect from the risk of customer concentration.

In each of 2020, 2021 and 2022 and the six months ended June 30, 2023, our revenue from the top five customers for the respective periods was approximately RMB631.8 million, RMB1,075.9 million, RMB5,592.6 million and RMB2,483.7 million, accounting for 69.7%, 51.0%, 38.2% and 37.6% of our total revenue during the respective period. During the same periods, our revenue from the largest customer for the respective periods was RMB350.4 million, RMB516.4 million, RMB1,708.3 million and RMB835.3 million, accounting for 38.6%, 24.5%, 11.7% and 12.7% of our total revenue during the respective period. See "Business – Marketing, Sales and Customers – Our Customers."

Despite the fact that we have mitigated the concentration of customers throughout the Track Record Period, as we are in an industry that generally have a high concentration of customers, we may still be affected by risks arising from the customer concentration, especially given that we had a high concentration of customers in 2020. We cannot assure you that our major customers will not diversify their suppliers, change their business scope or business model nor suspend their operation, or they will not encounter any operating or financial difficulties. Any material adverse changes in the business, operation and financial conditions of our major customers may in turn have a material adverse effect on us. There is no assurance

that we are able to maintain good relationship with our major customers, or our major customers will continue to have high demands for our products in the future. Under the aforementioned circumstances, if we are unable to identify and acquire suitable new customers within a reasonable period of time, our business, financial condition and results of operation may be materially and adversely affected.

We may experience difficulties in establishing large-scale production capacity and estimating potential cost savings and efficiencies from anticipated improvements to our production capacity.

While our production capacity achieved to date is already at commercial scale, it has not achieved what we expect will be necessary to fully meet the demand we see in the market for our products. The manufacturing process for our expected full commercial scale is still being refined and improved. There are risks associated with scaling up manufacturing to larger commercial volumes, including but not limited to, technical or other problems with process scale-up, process reproducibility, stability issues, quality consistency, timely availability of raw materials, cost overruns, and adequate definitions or qualifications for safety, reliability, and quality. There is no assurance that our production facilities will be successful in establishing a larger-scale commercial manufacturing process that achieves our objectives for production capacity. Moreover, we had experienced low manufacturing efficiency historically. Although our manufacturing efficiency improved from 2020 onward, there is no assurance that we could continue to improve our production efficiency that achieves our targets for optimal unit cost of battery products, in a timely manner or at all. If we are unable to produce sufficient quantities of product on a timely basis and in a cost-effective manner, our commercialization efforts would be impaired which could materially affect our business, financial condition, results of operations, and growth prospects.

Our business is capital intensive. The sources of our future financing can be uncertain, and our working capital can be unstable during certain quarters.

We operate in a capital-intensive industry that requires substantial capital and other long-term expenditures, including expenditures for the purchase of equipment and construction of production facilities. To the extent that we expand or add new production facilities, we expect to fund the related financial commitments and other capital and operating expenses from the proceeds from the Pre-IPO Investments, banking facilities, and the net proceeds from the Global Offering. However, we cannot assure you that we will be able to generate sufficient cash from our operations or obtain the necessary financing or that such financing will be at interest rates and on other terms that are commercially reasonable and affordable to us or consistent with our expectations. To the extent we cannot obtain financing for our expansion or acquisitions at reasonable costs or at all in the future, our business may be adversely affected. In addition, our expansions require us to make pre-construction preparation and trial production input, as a result, during certain quarters we may incur higher working capital needs that may affect our working capital sufficiency. We cannot assure you that we will not experience any unforeseen circumstances that may adversely affect our working capital in the future. If that happens, our business, financial position, results of operations, prospects may be affected.

Failure to maintain optimal inventory levels could increase our inventory holding costs and cause us to lose sales.

In order to operate our business effectively and meet our consumers' demands and expectations, we must maintain a certain level of inventory to meet the needs of production and ensure timely delivery of our products. As of December 31, 2020, 2021 and 2022 and June 30, 2023, we had inventories of RMB244.6 million, RMB720.7 million, RMB3,245.6 million and RMB3,028.5 million, respectively. We determine our level of inventory based on our experience, number of orders from customers, assessment of customer demand and fluctuation in prices of raw materials. However, such assessment is inherently uncertain, and the demand for our products could change significantly between the order date and the projected delivery date. We cannot assure you that we are able to always maintain optimal inventory levels in the future. If we fail to accurately assess the demand, we may experience inventory obsolescence and inventory shortage risk. Inventory levels in excess of demand, or substantial decrease in the expected market price of our products, may result in inventory write-downs or write-offs and we may sell the excess inventory at discounted prices, which would have an adverse effect on our profitability. We recorded the reversal of impairment losses of inventories of RMB16.4 million in 2020. We recorded the provision for impairment losses of inventories of RMB82.6 million in 2021, primarily due to the rapid increase in purchase prices of raw materials in 2021 and the fact that we did not manage to adjust the selling prices of our battery products accordingly in a timely manner, which together resulted in the net realizable value of our inventories lower than their costs. We recorded the reversal of impairment losses of inventories of RMB24.8 million in 2022. We recorded the net provision for impairment losses of inventories of RMB264.7 million in the six months ended June 30, 2023, primarily due to the decrease in average selling prices of our EV and ESS battery products as a result of decrease in raw material prices in the first half of 2023, which resulted in the net realizable value of inventories lower than their costs. See "Financial Information - Selected Balance Sheet Items - Inventories." Furthermore, if we underestimate the demand for our products, we may not be able to produce a sufficient number of products to meet such unanticipated demand, which could result in delays in the delivery of our products and negatively affect our reputation.

Any of the above may materially and adversely affect our business, results of operations and financial condition. As we plan to continue to expand our production capacities, we may continue to face challenges in effectively managing our inventory.

Our reputation is key to our business success. Negative news or publicity may adversely affect our reputation, business and growth prospects.

Any negative news or publicity in relation to us, or any of our Directors, management, Controlling Shareholders and joint ventures or business partners or counter-parties, or any of their respective affiliates (including, where applicable, any joint venture or business partner or counter-party thereof), among others, whether or not they act on our behalf or otherwise utilize or share our brand name, and even if proven untrue, could adversely affect our reputation, business and growth prospects.

We cannot assure you that such negative news or publicity would not damage our reputation or brand image. Given our specialized industry and market, negative news, publicity and word of mouth could spread quickly and negatively impact our reputation, brand image or relationship with third parties, which could have a material adverse effect on our business, financial condition and results of operations. Even if we are not a party to, not involved in, and not liable to these litigations, disputes and allegations, we cannot assure you that any of such negative news or publicity will not affect our reputation, brand image or relationship with third parties, which could in turn have a material adverse effect on our business, financial condition and results of operations.

Work stoppage, increases in labor cost and other labor related matters may have an adverse effect on our businesses.

Good working relationship with our employees across our business lines is crucial to our operations and success. We have not experienced any material work stoppages, strikes or other major labor problems during the Track Record Period. However, there is no assurance that any of such events will not arise in the future. If our employees were to engage in a strike or other work stoppage, we could experience significant disruption of our operations and/or higher on-going labor costs, which may have an adverse effect on our businesses, financial condition and results of operations. As of June 30, 2023, we had 12,096 full-time employees. Some of our employees are currently represented by labor unions. In addition, employees of some of our suppliers or customers may become unionized in the future or experience labor instability and we may not be able to predict the outcome of any future labor negotiations. Any conflicts between us and our employees' labor union or between our suppliers and customers and their respective unions (if any) could have an adverse effect on our financial condition and results of operations.

In 2020, 2021 and 2022 and the six months ended June 30, 2022 and 2023, our direct labor costs amounted to RMB71.2 million, RMB174.6 million, RMB499.9 million, RMB254.6 million and RMB286.3 million, representing 8.9%, 7.2%, 3.7%, 6.1% and 4.5% of our total cost of sales, respectively. In addition, labor costs in regions where we operate have generally been increasing in recent years and could potentially continue to increase. If labor costs in these regions continue to increase, our production costs will increase. We may not be able to pass on these increased costs to customers by increasing the selling prices of our products in light of competitive pressure in the markets where we operate. In such circumstances, our profit margin may decrease, which could have an adverse effect on our financial condition and results of operations.

We face risks related to health epidemics, including the COVID-19 pandemic, which could have a material adverse effect on our business and results of operations.

We face various risks related to public health issues, including epidemics, pandemics, and other outbreaks, including COVID-19. The impact of COVID-19, including changes in consumer and business behavior, pandemic fears and market downturns, and restrictions on business and individual activities, has created significant volatility in the global economy and

led to reduced economic activity. Specifically, difficult macroeconomic conditions, such as decreases in per capita income and level of disposable income, increased and prolonged unemployment or a decline in consumer confidence as a result of the COVID-19 pandemic, as well as reduced spending by businesses, could have a material adverse effect on the demand for our products.

In response to the COVID-19 pandemic, the PRC government enacted a number of measures, including implementing mandatory quarantine, requiring residents to remain at home and to avoid gathering in public. The COVID-19 pandemic has also resulted in the temporary closure of many corporate offices, retail stores and manufacturing facilities across the country. Particularly, the resurgence of COVID-19 in the PRC in 2022 resulted in extended duration of afore-mentioned measures. While we did not experience material disruptions to our operations during the Track Record Period and up to the Latest Practicable date, there is no assurance that such material disruptions will not materialize in the future. Towards the end of 2022, with the outbreak of Omicron variant in China, the logistics in some regions have been affected to various degrees due to the government control measures in response to the pandemic. As we actively contacted with our suppliers and strategically procured key raw materials in advance according to our production plan, our production activities did not encountered any material disruption, nor was our product delivery. However, we may incur additional costs for dealing with the COVID-19 pandemic, such as the costs of sanitation and purchase of supervisory devices. Government restrictions on movement within the PRC had been relaxed as of the Latest Practicable Date, but there may be uncertainty as to the future progress and impact of the pandemic and thus, we may still be subject to operational restrictions. See "Financial Information - Significant Factors Affecting Our Results of Operations - The Impact of COVID-19."

Moreover, the COVID-19 pandemic could limit the ability of our customers, suppliers, vendors and business partners to operate in the ordinary course, including third party suppliers' ability to provide raw materials and components used in our products. We may also experience an increase in the cost of raw materials used in our commercial production. Even after the COVID-19 pandemic has subsided, we may continue to experience an adverse impact to our business as a result of its global economic impact, including any recession that has occurred or may occur in the future.

Our operations depend on a stable, timely and adequate supply of energy at commercially reasonable prices.

We depend on the supply of energy to maintain our production processes. Our production volume and production costs are affected by price and supply of energy. The prices of energy are subject to a number of factors which may be beyond our control, including inflation, supplier capacity constraints, general economic conditions, commodity price fluctuations, demand from other industries for energy, power consumption policies and local and national regulatory requirements. Significant increase in energy prices may have a material effect on our profitability and result in decrease of our profit margin, if we are unable to adjust the price of our products and pass such increased costs to our customers accordingly. Moreover, if the

supply of energy is affected by natural disasters, adverse weather conditions, suppliers' equipment failures, disruptions in transport or other inclement factors, we may not be able to identify and secure alternative sources of supply and/(or) at acceptable prices. We cannot assure you that unexpected and serious shortages of energy will not occur in the future. Any disruption in the supply of energy or fluctuation in energy prices may have a material adverse effect on our business, financial condition and results of operations.

Our facilities or operations could be damaged or adversely affected as a result of natural disasters and other catastrophic events.

Our facilities or operations could be adversely affected by events outside of our control, such as natural disasters, wars, health epidemics such as the ongoing COVID-19 pandemic, and other calamities. We cannot assure you that any backup systems will be adequate to protect us from the effects of fire, floods, typhoons, earthquakes, power loss, telecommunications failures, break-ins, war, riots, terrorist attacks or similar events. Any of the foregoing events may give rise to interruptions, breakdowns, system failures, technology platform failures or internet failures, which could cause the loss or corruption of data or malfunctions of software or hardware as well as adversely affect our ability to produce our products and provide services.

Any failure to maintain an effective quality management system may have a material adverse effect on our business, reputation, financial condition and results of operations.

Our product quality is critical to our success. Therefore, we have a quality management system in place. The effectiveness of our quality management system depends on a number of factors, including the design of the system, the equipment used, the quality of our staff and related training programs and our ability to ensure that our employees adhere to our quality management policies and guidelines. We are required to comply with specific guidelines based on product safety and restricted and hazardous materials laws and regulations that are applicable in the jurisdictions into which our customers sell their products. Our safety standards for the inspection of our products are also based on relevant national and industry standards. We cannot assure you that our quality management system will continue to be effective or in compliance with relevant laws and regulations and standards. See "Business – Quality Control." Any significant failure in or deterioration of the efficacy of our quality management system could result in us losing accreditations and requisite certifications or qualifications, which could in turn have a material adverse effect on our business, financial condition and results of operations.

We may experience delays and/or failures in obtaining and renewing relevant PRC governmental approvals, licenses, permits or others required for our new construction/expansion projects.

We are required to obtain various approvals, permits, licenses and certificates throughout multiple stages of our new construction/expansion projects. Various completion inspections are also required before we commence production at our new facilities. Generally, such approvals, licenses, permits, certificates or inspections are only issued, renewed or completed after certain conditions have been satisfied. We cannot assure you that we will not encounter obstacles that delay us in obtaining or completing, or result in our failure to obtain or complete, the required approvals or inspections. In the event that we encounter significant delays in obtaining or renewing the necessary government approvals for any of our new construction/expansion projects, or fail to timely complete the inspections for our new production facilities, we will not be able to continue with our development plans or production activities, and our business, financial condition and results of operations may be adversely affected. Furthermore, under the relevant PRC land and property laws and regulations, we were required to obtain the real estate ownership certificates for our owned land and property, and to file the lease agreements for our leased properties. Failure to comply with the relevant laws and regulations may subject us to certain fines and penalties. See "Business – Properties."

We are dependent upon third parties for various services and components in connection with our business.

We rely on third-party service providers for some services in connection with our business, such as logistics and customs clearance. We obtain services from third-party service providers who we believe are able to meet our specifications and requirements. However, the services provided by any of the third-party service providers may not be provided in a timely manner and as we may have limited control on customers who may resell our products, the services provided by them may not be of satisfactory quality. If the third-party service providers do not perform satisfactorily, substantially reduce the amount and scope of their services, substantially increase the prices of their services or terminate their business relationship with us, we may need to replace the third-party service providers or take other remedial actions which could increase our costs of operations. As we do not have direct control over the third-party service providers, if they become involved in the unauthorized provision of services not complying with our requirements or that of our customers, our reputation in the industry will also be adversely affected if the third-party service providers do not comply with applicable laws and regulations. This, in turn, may materially and adversely affect our business, financial condition and results of operations.

In addition, we incorporate components manufactured by third parties into our products. If there are quality issues with respect to these third-party components included in our battery products, we may not discover the issue until after our products have been shipped and installed. In addition, we may have little or no recourse against these third-party suppliers arising out of warranty claims made by our customers. If the components manufactured by

third parties could not satisfy our specification and quality standards, or if there is any delay in delivering such components to us on time which may in turn delay our shipments of products, our business, reputation and results of operations may be materially and adversely affected.

Our battery packs (including battery boxes, battery racks and energy storage containers for ESS packs) rely on software and hardware that are highly technical. If these systems contain errors, bugs or vulnerabilities, or if we are unsuccessful in addressing or mitigating technical limitations in our systems, our business could be adversely affected.

Besides battery cells, we also produce battery packs (including battery boxes, battery racks and energy storage containers for ESS packs). Such products rely on software and hardware battery management systems that are highly technical and complex and will require modification and upgrades over their service life. In addition, certain of our products depend on the ability of such software and hardware to store, retrieve, process and manage immense amounts of data. Such software and hardware may contain errors, bugs, design defects or vulnerabilities, and the systems are subject to certain technical limitations that may compromise our ability to meet the designed objectives. Some errors, bugs or vulnerabilities inherently may be difficult to detect and may only be discovered after the code has been released for external or internal use. Although we attempt to remedy any issues that we are able to identify in our products as effectively and promptly as possible, such efforts may not be timely, may hamper production, or may not be to the satisfaction of our customers. If we are unable to prevent or effectively remedy errors, bugs, vulnerabilities or defects in our software and hardware, we may suffer damage in relation to our brand and reputation, loss of customers, loss of revenue or liability for damages, any of which could adversely affect our business and results of operations.

We may face challenge from new power systems that could be applied to the end products where our batteries are used.

EV batteries are a core component of EVs, and is one of our major source of revenue and focuses in future business development. Benefiting from the growth of global EV market, the global EV battery market gained a steady growth with the annual installation growing from 63.8GWh in 2017 to 504.5GWh in 2022, representing a CAGR of 51.2%, which is further expected to grow to 2,597.1GWh in 2027, representing a CAGR of 38.8% from 2022 to 2027, according to the F&S Report. However, there is no assurance that there would not be a development of power system for EVs that could replace lithium-ion batteries and thus make obsolete all of our EV battery products. In addition, new types of vehicles may emerge and ultimately replace EVs. In the event that new power system is to replace lithium-ion batteries, or new types of vehicles emerge to replace EVs, our business, financial condition and results of operations would be adversely affected.

We face risks associated with the international operations and sales of our products, and if we are unable to effectively manage these risks, our business and financial condition and results of operations may be materially and adversely affected.

While we generated a substantial majority of our total revenue during the Track Record Period from sales to customers located in the PRC we also made sales to overseas customers in countries such as Indonesia, Australia, Turkey and France, as well as system integrators who may incorporate our battery products and sell their end-products overseas. See "Financial Information – Revenue – Revenue by Region." While we expect the PRC will continue to be our primary market, we may expand the sales of our products overseas, which will expose us to a number of risks, including, but not limited to:

- fluctuations in foreign currency exchange rates;
- increased costs associated with maintaining the ability to understand the local markets and develop and maintain effective marketing and distributing presence in various countries:
- providing customer service and support in these markets;
- difficulty with staffing and managing overseas operations;
- failure to develop and implement appropriate risk management and internal control structures tailored to overseas operations;
- difficulty and cost relating to compliance with different commercial and legal requirements of the overseas markets in which we offer or plan to offer our products;
- failure to obtain or maintain permits for our products or services in these markets;
- different safety concerns and measures needed to address accident related risks in different countries and regions;
- inability to obtain, maintain or enforce intellectual property rights;
- unanticipated changes in prevailing economic conditions and regulatory requirements; and
- trade barriers such as export requirements, tariffs, taxes and other restrictions and expenses.

Moreover, we intend to establish overseas production facilities in the future. The success of our overseas expansion plans depends on whether we could adequately, timely and effectively address the risks associated with overseas operations, such as failure to adopting different legal framework and government policies, restrictions or requirements relating to

foreign investments, non-compliance with the requirements of applicable sanctions, antibribery and related laws and regulations, failure to protect our reputation from negative publicity against us, and limitations on ability of non-nationals to reside and work in such countries. We may not be able to develop and implement policies and strategies that will be effective in each location where we do business. A change in one or more of the factors described above may have a material adverse effect on our business, financial condition and results of operations.

The current tensions in international trade and rising political tensions may adversely impact our business, financial condition, and results of operations.

Some jurisdictions or organizations have through executive order, legislation or other governmental means, implemented measures that impose economic sanctions, export or import controls against certain countries or regions or against targeted industry sectors, groups of companies or persons, and or organizations. Such sanctions law and regulations are likely subject to frequent changes, and their interpretation and enforcement involves substantial uncertainties, which may be heightened by national security concerns or driven by political and/or other factors that are beyond our control. Therefore, such restrictions, and similar or more expansive restrictions that may be imposed by sanctions authorities in the future, may adversely affect our ability to work with certain existing and future customers and suppliers, which in turn could negatively affect our business. Furthermore, our association with customers, suppliers or other relevant parties that are or become subject to such restrictions could subject us to actual or perceived reputational harm, which could materially and adversely affect our business relationships business, financial condition, results of operations or prospects. During the Track Record Period and up to the Latest Practicable Date, to our best knowledge, we did not make any direct sales or indirect sales that would violate laws and regulations relating to economic sanctions.

We are subject to anti-corruption, anti-bribery, anti-money laundering, financial and economic sanctions, and similar laws, and non-compliance with such laws can subject us to administrative, civil, and criminal penalties, collateral consequences, remedial measures, and legal expenses, any of which could adversely affect our business, results of operations, financial condition, and reputation.

We are subject to anti-corruption, anti-bribery, anti-money laundering, financial and economic sanctions, and similar laws and regulations in various jurisdictions in which we conduct activities. We have adopted policies and procedures designed to ensure compliance with applicable anti-corruption, anti-bribery, anti-money laundering, financial and economic sanctions, and similar laws and regulations by our employees, suppliers, representatives, consultants, agents and business partners. We have specifically stipulated the compliance with above-mentioned policies and procedures in our contracts with our employees, while we were not able to do so in every contract or agreement we entered into with other parties as some of those other parties were required by their own internal policies to use their own contract templates, which was in line with the industry practice according to the F&S Report. We have established relevant mechanisms to ensure the implementation of such policies and procedures, such as periodic review and reporting the issues identified including those related to our

employees and other parties, collecting evidence and reporting to relevant authorities if there involves violation of applicable laws and regulations of our employees and other parties. However, our policies and procedures may not be sufficient, and our directors, officers, employees, suppliers, representatives, consultants, agents, and business partners could engage in improper conduct for which we may be held responsible.

Non-compliance with anti-corruption, anti-bribery, anti-money laundering, or financial and economic sanctions laws could subject us to whistleblower complaints, adverse media coverage, investigations, and severe administrative, civil and criminal sanctions, collateral consequences, remedial measures, and legal expenses, any of which could materially and adversely affect our business, reputation, financial condition and results of operations.

The success of our business depends on our ability to attract, train and retain highly skilled employees and key personnel.

As a result of the highly specialized, technical nature of our business, we must attract, train and retain a sizable workforce comprising highly-skilled employees and other key personnel. If one or more of our highly skilled employees or key personnel were unable or unwilling to continue their services with us, we might not be able to replace them easily, in a timely manner, or at all. Moreover, our industry is characterized by high demand and intense competition for talent, we may have to pay higher salaries and wages and provide greater benefits in order to attract and retain highly-skilled employees or other key personnel that we will need to achieve our strategic objectives. As we are still a relatively young company, our ability to recruit, train and integrate new employees into our operations may not meet the growing demands of our business. Our failure to attract, train or retain highly-skilled employees and other key personnel in numbers that are sufficient to satisfy our needs would materially and adversely affect our business and the results of operations. Staff that we are unable to retain also pose a risk, since they can inform competitors of our commercially sensitive information such as know-how and may lessen the technological advantages over our competitors that we have developed.

We may face risks in relation to the joint ventures. Our results of operations may be affected by the share of results of our joint ventures and we may be subject to related liquidity risk if no dividend is declared to us.

We have, and may have more, interests in many joint ventures engaging in battery products and related raw materials manufacturing business. As of the December 31, 2020, 2021 and 2022 and June 30, 2023, we had investments in joint ventures of nil, nil, RMB132.4 million and RMB168.9 million, respectively. Although the Company has majority shareholdings in, and control over, the board of some of our existing joint ventures, certain important resolutions of these joint ventures, including (i) the amendments to articles of association; (ii) the termination and dissolution of the joint ventures; (iii) the transfer of any interests in the joint ventures; or (iv) the merger of the joint ventures with other economic entities, must be passed by unanimous approval of the joint venture partners. Such joint ventures may involve special risks, including but not limited to the possibility that the joint venture partner may (i) have

economic or business objectives that are inconsistent with ours; (ii) experience financial difficulties; or (iii) be unable or unwilling to fulfill their obligations under the joint venture contracts. If any of the above risks materialized in the future, our relationship with those joint venture partners and the related joint venture business may be adversely affected, which in turn would affect our business, financial condition and results of operation.

In addition, our results of operations may be affected by the fluctuation in the share of results of our joint ventures. In 2022 and the six months ended June 30, 2023, we recorded share of losses of joint ventures of RMB1.6 million and RMB0.7 million, respectively. Any losses our joint ventures record would negatively impact the results of our operations. Our investment in joint ventures creates exposure to liquidity risk. Our investments in joint ventures are not as liquid as other investment products as there is no cash return in our investment until dividends are received, even if our joint ventures reported profits under equity accounting. If there is no or negative share of profit from our joint ventures, or if we do not receive any dividends, our financial condition or result of operations could be adversely affected. Moreover, as we plan to continue to invest in our existing and future joint ventures for the expansion of our business, our liquidity may be further restricted if we need to make additional investments into the joint ventures or if we are not able to receive dividends from our existing or future joint ventures, which could adversely affect our ability to conduct or expand our business.

We may be involved in legal or other proceedings arising out of our operations from time to time and may face reputational risks and significant liabilities as a result.

We may be involved from time to time in disputes with various parties involved in our business operations, including but not limited to our customers, suppliers, employees, logistics service providers, insurers and banks. These disputes may lead to legal or other proceedings, including threatened proceedings, which may result in damages to our reputation, substantial costs and diversion of our resources and management's attention. In addition, we may encounter additional compliance issues in the course of our operations, which may subject us to administrative proceedings and unfavorable results, and result in liabilities and delays relating to our production or product launch schedules. We cannot assure you as to the outcome of such legal proceedings, and any negative outcome may materially and adversely affect our business, financial condition and results of operations.

We may be involved in product liability claims, and our product liability insurance may not be sufficient to cover potential liability from product liability claims.

Designing, manufacturing and sales of quality products that are safe and reliable is of vital importance to our business. However, the lithium-ion battery can rapidly release the energy they contain by venting smoke and flames in a manner that can ignite nearby materials as well as other lithium-ion batteries. This faulty result could subject us to lawsuits of product liability claims, product recalls, or redesign efforts, all of which would be time consuming and expensive. A successful product liability claim against us could require us to pay for substantial damages. Product liability claims against us, whether or not successful, are costly and

time-consuming to defend. In the event that our products prove to be defective, we may be required to redesign or recall such products. We cannot assure you that a product liability claim will not be brought against us in the future. A product liability claim, with or without merit, could result in significant adverse publicity against us, and could have a material adverse effect on the marketability of our products and our reputation, which in turn, could have a material adverse effect on our business, financial condition and results of operations. Moreover, we may not be fully indemnified or indemnified at all if liabilities arise from faulty components manufactured by our suppliers that are used in our products, or results from the faulty assembly by our EV manufacturer customers, EV battery pack manufacturers designated by EV manufacturers or ESS integrators.

Our product liability insurance to cover liabilities arising from product liability claims and product recalls in the PRC may not be sufficient to cover potential liability claims. Inability to obtain sufficient insurance coverage at an acceptable cost or otherwise to protect against potential product recalls and product liability claims could prevent or inhibit the commercialization of our products or could result in a loss of customers and decrease in revenue, unexpected expenses and a loss of market share. If any of our products are found to have reliability, quality or compatibility problems, we will be required to accept returns, provide replacements, provide refunds, or pay damages. We cannot assure you that as we continue distribution of our products, we will be able to obtain or maintain adequate insurance coverage on acceptable terms, or that such insurance will provide adequate coverage against all potential claims. In the event that our exposure to liabilities exceeds the coverage of our insurance, we may still be required to incur substantial amounts, which would materially and adversely affect our business, financial condition and results of operations. As of the Latest Practicable Date, our Directors and management were not aware of any case that would cause product liabilities in the future.

We may face sales return from time to time which may adversely affect our business, results of operations and financial position.

Generally, we would accept sales return if there exist product defects for which we are responsible and the relevant products in question are still within the warranty duration prescribed in sales contracts or production specification. We may also accept sales return negotiated with our customers on a case by case basis under specific situations for commercial consideration despite the fact that there is no product defect. For example, we had negotiated and accepted an one-off sales return of our EV battery products of RMB157 million from an EV battery pack manufacturer in consideration of the long-term strategic cooperation with it and the relevant EV manufacturer, although there was no product defect. Such sales return partially resulted in the decrease in revenue from sales of EV battery products in the six months ended June 30, 2023 as compared to that in the six months ended June 30, 2022. See "Financial Information – Period-to-period Comparison of Results of Operations." There is no assurance that we will not encounter material sales return or cancellation of orders due to product defects, or other sales return negotiated with our customers on a case by case basis under specific situations for commercial consideration despite that there is no product defect. If that happens, our business, results of operations and financial position will be adversely affected.

We may not have adequate insurance to cover losses and liabilities arising from various operational risks and hazards.

Our business is subject to a variety of operational risks, including but not limited to production disruptions due to operational errors, power outages, equipment failures and suspension due to other risks; operational restrictions imposed by environmental or other regulatory requirements; social, political and labor unrest, environmental or industrial accidents, and catastrophic incidents such as fires, earthquakes, explosions, floods or other natural disasters. In addition, as we may further expand our operations in overseas markets in the future, we may be exposed to risks related to geopolitical tensions, policy changes and intellectual property and technology protection. These afore-mentioned risks may result in, including but not limited to, damage to or destruction of production facilities, personal injury or casualties, environmental damage, monetary loss, and legal liability. The occurrence of any of these events may result in disruption of our operations and cause us to suffer substantial losses or incur significant liabilities. We may not have adequate or any insurance to cover these operational risks. In addition to product liability insurance, we maintain property insurance and employee insurance for our business operations. There is no assurance that our insurance will be adequate to cover our exposure to the foregoing risks. If we incur material losses or liabilities, and insurance is not adequate to cover such losses or liabilities, our business, financial condition and results of operations may be materially and adversely affected.

We may incur significant costs because of the warranties we provide with our products, and our provisions to cover future potential claims under our product warranties may be insufficient.

For EV battery products, we usually provide our customers with a warranty of 8 years or 120,000 kilometres for private passenger vehicles, and 5 years or 200,000 kilometres for commercial passenger vehicles; for ESS battery products, the warranty period varies on clients' needs. We usually provide our customers with a warranty period of 1-5 years for ESS battery cells, and the warranty period for ESS battery module and systems is generally longer. See "Business - Marketing, Sales and Customers - Sales Agreements." We provide a provision for these potential warranty expenses, which is based on an analysis of the Group's recent claims, past warranty data and the weight of all possible results and their related probabilities. In 2020, 2021 and 2022 and the six months ended June 30, 2022 and 2023, our provisions for product warranty were RMB20.1 million, RMB36.7 million, RMB239.1 million, RMB68.4 million and RMB88.9 million, respectively, the increase of which was in line with the increase of our battery sales volume during the Track Record Period. As we continue to upgrade our products design and introduce new models, there is no assurance that future warranty claims will be consistent with past history, and in the event that we experience a significant increase in warranty claims, there is no assurance that our provision will be sufficient. This could have a material adverse effect on our business, financial condition and results of operations.

We recorded net current liabilities as of December 31, 2020 and 2021, which might expose us to certain liquidity risks and could constrain our operational flexibility.

We recorded net current liabilities of RMB967.2 million and RMB2,556.4 million as of December 31, 2020 and 2021, respectively, primarily for our due to our related parties. See "Financial Information – Liquidity and Capital Resources." We cannot assure you that we will not have net current liabilities in the future. A net current liabilities position exposes us to liquidity risks. Our future liquidity, capital expenditures, the payment of trade and other payables and the repayment of debt financing will primarily depend on our ability to generate an adequate cash flow from our operating activities. If we have a shortage in the cash flow generated from operations, our liquidity position may be materially and adversely affected, which in turn may impact our ability to execute our business strategies and constrain our business operation. See "– We recorded net operation cash outflow in the past, and our liquidity, financial condition and prospects may be adversely affected if we continue to record net operating outflow in the future." In such event, our business, financial condition and results of operations could be materially and adversely affected.

We recorded net operation cash outflow in the past, and our liquidity, financial condition and prospects may be adversely affected if we continue to record net operating outflow in the future.

In 2021 and 2022, we recorded net cash outflow from operating activities of RMB1,957.3 million and RMB2,230.5 million, respectively. See "Financial Information – Liquidity and Capital Resources – Cash Flow." There is no assurance that we will generate net cash inflows from our operating activities in the future. In the event that we are unable to generate sufficient cash flow for our operations or otherwise unable to obtain sufficient funds to finance our business, our liquidity, financial condition and prospects may be adversely affected. We cannot assure you that we will continue to have sufficient cash from other sources to fund our operations. If we resort to other financing activities to obtain additional cash, we will incur additional financing costs, and we cannot assure you that we will be able to obtain financing to satisfy our needs of cash flow on terms acceptable to us, or at all.

We may not be able to timely fulfill our obligations in respect of contract liabilities to our customers or at all.

Our contract liabilities comprise advances received from our customers. We typically require some of our customers to pay part of the consideration for their purchases from us upon or prior to the delivery of the products. As of December 31, 2020, 2021 and 2022 and June 30, 2023, we had contract liabilities of RMB8.9 million, RMB158.5 million, RMB184.4 million and RMB303.4 million, respectively. See "Financial Information – Liquidity and Capital Resources – Contract Liabilities." Our recognition of contract liabilities as revenue is subject to future performance of contract obligations and may not be representative of revenue for future periods. The continued operation of our production facilities may be substantially interrupted and materially and adversely affected due to a number of factors, many of which may be beyond our control. As a result of disruption to any of our production facility or any problems in manufacturing our products, we may fail to fulfill our contract obligations or meet market demand for our products, and our results of operations, liquidity and financial position could be adversely affected.

Share-based payments may lead to shareholding dilution for our existing Shareholders and adversely affect our financial performance.

We adopted share incentive schemes for the benefit of our Directors, senior management, key technicians and key employees who, in the opinion of the Board, contribute directly to the overall business performance and sustainable development of the Group. See note 32 to "Appendix I – Accountants' Report" and "The Share Incentive Scheme" in "Appendix VI – Statutory and General Information." In 2020, 2021 and 2022 and the six months ended June 30, 2022 and 2023, we incurred share incentive expense of nil, RMB42.6 million, RMB133.6 million, RMB63.9 million and RMB77.1 million, respectively. To further incentivize our Directors, senior management, key technicians and key employees, we may pay additional share-based payment in the future. Issuance of Shares with respect to such share-based payment may dilute the shareholding percentage of our existing Shareholders. Such sharebased payments may also increase our expenses and therefore have a material and adverse effect on our financial performance.

Our financial result may be affected by government grants.

We received government grants of RMB21.9 million, RMB42.6 million, RMB153.8 million, RMB61.3 million and RMB133.3 million in 2020, 2021 and 2022 and the six months ended June 30, 2022 and 2023, respectively. Not all of the government grants are recurring in nature. See "Financial Information – Principal Components of Statement of Profit or Loss and Other Comprehensive Income – Other Income and Gains." Government grants we received are uncertain and are subject to certain criteria and procedures stipulated by the local government. In addition, the development focus of local government may shift to other industries over time. We cannot assure you that we will be able to receive any such government grants in the future. If we are unable to receive the government grants in the future at the same level as we had during the Track Record Period, our financial condition and results of operations for the period may be adversely affected.

If we are unable to fully recover our contract assets, our liquidity and financial position may be adversely affected.

During the Track Record Period, we recorded contract assets from the sales of products, the receipt of the consideration of which is conditional. Contract assets will be transferred to receivables upon the expiration of warranty period when we have unconditional right to receive consideration from the customers. As of December 31, 2020, 2021 and 2022 and June 30, 2023, we had contract assets of RMB6.7 million, RMB20.9 million, RMB113.4 million and RMB167.0 million. See note 21 to the "Appendix I – Accountants' Report." We cannot assure you that the financial position of our customers will remain solvent or that we will be able to recover our contract assets in full or at all in the future. If we are unable to recover our contract assets, our liquidity and financial position may be materially and adversely affected, in particular as we have already incurred costs and expenses when conducting preliminary research and development for products and producing such products.

We may need to provide impairment losses for intangible assets, which could negatively affect our results of operations and financial condition.

We had intangible assets of RMB6.7 million, RMB10.3 million, RMB28.8 million and RMB34.8 million as of December 31, 2020, 2021 and 2022 and June 30, 2023, respectively. Our intangible assets mainly consist of software, emission rights and research and development costs. See note 2.3 and 15 to "Appendix I – Accountants' Report."

However, the intangible assets are tested for impairment whenever events or changes in circumstances indicate that the carrying amount may not be recoverable. If the carrying value of our intangible assets is considered to exceed its recoverable amount and is therefore determined to be impaired in the future, we would be required to write down the carrying value or record a provision of impairment loss for these intangible assets in our financial statements during the period in which our intangible assets are determined to be impaired, and this impairment would adversely affect our results of operations and our financial condition. While we did not recognize impairment loss for intangible assets during the Track Record Period, we cannot assure you that there will be no such losses in the future, which could adversely affect our results of operations and financial conditions.

We may recognize impairment loss on our prepayments, other receivables and other assets.

We recorded prepayments, other receivables and other assets of approximately RMB131.2 million, RMB1,245.8 million, RMB1,325.1 million and RMB1,985.0 million as of December 31, 2020, 2021 and 2022 and June 30, 2023, respectively. During the Track Record Period, our prepayments, other receivables and other assets primarily consisted of (i) prepayment for raw materials, (ii) value-added-tax recoverable, and (iii) deposits and other receivables which includes capitalized listing expenses. See "Financial Information – Selected Balance Sheet Items – Prepayment, Other Receivables and Other Assets" and note 17 to "Appendix I – Accountants' Report." Although these financial assets included in the above balances related to receivables had no recent history of material defaults, and as of December 31, 2020, 2021 and 2022 and June 30, 2023, the loss allowance for such balances was all nil, we cannot assure you that there would not be any impairment charges on our prepayments, deposits or other receivables in the future. If we record impairment losses on such balances in the future, our business, financial condition and results of operations may be materially and adversely affected.

Fair value change of financial assets at fair value through profit or loss may affect our results of operations.

Fluctuation in fair value change of our financial assets at fair value through profit or loss, which primarily consist of wealth management products issued by commercial banks in Mainland China. As of December 31, 2020, 2021 and 2022 and June 30, 2023, we had financial assets at fair value through profit or loss of RMB50.5 million, nil, RMB17.2 million and RMB117.0 million, respectively. Changes in the fair value of the wealth management products are reflected in our consolidated statement of profit or loss. See note 22 to "Appendix I – Accountants' Report." The methodology that we use to assess the fair value of our investments

in wealth management products involve a significant degree of management judgment and are inherently uncertain. We cannot assure you that market conditions and regulatory environment will create fair value gains on the wealth management products we invest in or that we will not incur any fair value losses on our investments in wealth management products in the future. If we incur such fair value losses, our results of operations, financial condition and prospects may be adversely affected.

Fair value change of financial assets designated at fair value through other comprehensive income may affect our financial position.

Upon initial recognition, we could elect to classify irrevocably the equity investment designated at fair value through other comprehensive income when they meet the definition of equity under IAS 32 – Financial Instruments: Presentation. In January 2023, the Company invested in Liuzhou Fansaike New Energy Technology Co., Ltd. (the "Liuzhou Fansaike") with RMB10 million in return for the 5% shareholdings. The major business of Liuzhou Fansaike was the production and sales of electrolytes. We made such investment as part of our strategy of ensuring stable and cost-effective supply of raw materials by investing in upstream raw material suppliers. We recognized the equity investment in Liuzhou Fansaike irrevocably designated at fair value through other comprehensive income as we consider this investment to be strategic in nature. As of December 31, 2020, 2021 and 2022 and June 30, 2023, our equity investment designated at fair value through comprehensive income was nil, nil, nil and RMB10.0 million.

Such equity investment were categorized as level three under the fair value measurement hierarchy. However, Liuzhou Fansaike was still in the construction stage as of June 30, 2023, as newly established in January 2023. The management estimate that the fair value of such equity investment approximates its investment cost given consideration to the recent transaction and investee in the pre-operating state. See note 41 to the "Appendix I – Accountants' Report." Going forward, significant unobservable inputs will be used to measure the fair value of such equity investment, and then be subject to uncertainties of accounting estimates.

The uncertainty in global economic conditions could negatively affect our operating results.

Our operating results are directly affected by the general global economic conditions of the industries in which our major customer groups operate. Some of our business segments are highly dependent on the economic and market conditions in each of the geographic areas in which we operate. The uncertainty in global economic conditions varies by geographic segment and can result in substantial volatility in global credit markets. Credit volatility could impact our working capital for manufacturing, or result in cost changes or interruptions to suppliers whose components we rely upon if we are unable to access the needed credit for our operations. These conditions affect our business by reducing prices that our customers may be able or willing to pay for our products or by reducing the demand for our products, which could in turn negatively impact our sales and result in a material adverse effect on our business, cash flow, results of operations and financial condition.

The supply restrictions, trade controls or sanctions on semiconductor chips or other major components of EVs may disrupt the operations of our end customers and in turn adversely affect our business, results of operations, and financial condition.

The installation/application of semiconductor chips on EVs are common in the EVs industry, as such component is often applied to facilitate vehicle electrification and safety and driver assistance. Since late 2020, there has been a global shortage in the supply of semiconductor chips for automotive production resulting from the COVID-19 pandemic, increased demand for consumer electronics and disruption in semiconductor chip production due to labor shortage and severe weather. Moreover, there are various sanctions and export controls related to the trade of advanced semiconductor being announced or implemented, which have also affected the supply of semiconductor chips globally. There is no assurance that our downstream customers (i.e. EV manufacturers or EV battery pack manufacturers designated by EV manufacturers) will be able to obtain sufficient quantities of semiconductor chips and other major components for their operations at a reasonable cost, or at all. Also, while to the best of our knowledge, our downstream customers did not experience any supply restrictions or trade controls, or are subject to sanctions related to semiconductor chips or other major components which materially affected their business during the Track Record Period and up to the Latest Practicable Date, there is no assurance that they will not be materially affected by supply restrictions, trade controls or sanctions on semiconductor chips or other major components in the future. If suppliers of semiconductor chips and other major components are unable to meet the needs of our downstream customers on acceptable terms, or at all, our downstream customer's production and delivery could be disrupted, which in turn, could have an adverse effect on our business, results of operations and financial condition.

We depend on information technology and other infrastructure that are exposed to certain risks, including cyber security risks.

We rely on our computer systems and network infrastructure to conduct and monitor the daily operations of our manufacturing facilities, and to collect accurate up-to-date financial and operating and other transaction data for business analysis. We also rely on such systems and infrastructure to collect, process and store data concerning our customers, business partners and employees, including personal and transaction data. Therefore, our business is dependent upon the continued maintenance and enhancement of our computer systems and network infrastructure. Such systems and infrastructure are subject to certain risks, such as malfunction, nature disasters, and also the cyber security risks. Although we have devoted significant resources to develop our security measures against cyber security issues, our cybersecurity measures may not detect or prevent all attempts to compromise our systems, including distributed denial-of-service attacks, viruses, malicious software, break-ins, phishing attacks, social engineering, security breaches or other attacks and similar disruptions that may jeopardize the security of information stored in and transmitted by our systems or that we otherwise maintain. Breaches of our cybersecurity measures could result in unauthorized access to our systems, misappropriation of information or data, deletion or modification of customer information, or a denial-of-service or other interruption to our business operations. In cases of ransomware attacks, we may be asked to make a large lump-sum payment in order

to resume the operation of our system, which may materially and adversely impact our business and financial condition. As techniques used to obtain unauthorized access to or sabotage systems change frequently and may not be known until launched against us or our third-party service providers, we may be unable to anticipate, or implement adequate measures to protect against these attacks. There is no assurance that we will not be subject to any of those cyber security issues in the future. Any failure to adequately deal with such issues would result in a material and adverse effect on our business and results of operations.

Our risk management and internal control systems, as well as the risk management tools available to us, may not fully protect us against various risks inherent in our business.

We have implemented risk management and internal control systems, and adopted risk management tools available to us with respect to our business operations. However, there is no assurance that our risk management, internal control systems and risk management tools are adequate or effective to fully protect us against the potential risks inherent in our business. In the event that we fail to identify and deal with any potential risks or internal control deficiencies, our business, results of operations and prospects may be materially and adversely affected.

Further, the successful implementation of our risk management and internal control systems depends on our management, employees and subcontractors. There is no assurance that our management, employees and subcontractors will strictly observe and adhere to relevant measures and policies. There is also no assurance that our management, employees and subcontractors will be able to carry out relevant measures and policies without human errors or mistakes. In addition, as our business expands, we may have to adopt and modify our risk management and internal control measures and policies in a timely manner in response to our business growth. Failure to do so may result in material and adverse effect on our business and results of operations.

RISKS RELATING TO DOING BUSINESS IN THE PRC

Changes in economic, political or social conditions or government policies in the PRC could have a material adverse effect on our business and results of operations.

Most all of our operations are located in the PRC. As a result, our results of operations, financial condition and prospects are substantially affected by economic, political, social and legal developments in the PRC. In general, the Chinese government regulates its economy and related industries through implementation of industrial policies, and regulates the macroeconomy of the PRC through fiscal and monetary policies. Over the last few decades, the Chinese government adopted a number of measures to promote its market economy and encourage the corporate entities to establish sound corporate governance. The Chinese government also exercised a significant impact on China's economic growth through strategic resource allocation, control of foreign currency denominated debt payments, monetary policy and preferential treatment for specific industries or companies. Any significant changes in Chinese government's policies or China's laws could have a material impact on China's overall

economic growth. Although China's economy has been growing significantly over the last few decades, the growth rate has slowed down as China suffered from the impact of the COVID-19 pandemic on its economy in 2020 and 2021, and such trend is likely to continue in a period of time in the future. Due to the current economic, political, social and regulatory developments, it may be difficult for us to predict all the risks and uncertainties we may face, and a slow-down of China's economy may have a material adverse effect on our business and results of operations, in particular:

- during a period of economic slowdown, there is a greater likelihood that more of our customers or contractual parties could become delinquent in respect of their obligations to us;
- we may not be able to raise additional capital on favorable terms, or at all; or
- trade and capital flows may further contract as a result of protectionist measures introduced in certain markets, which could cause a further slowdown in economies and materially and adversely affect our business and prospects.

In addition, factors such as consumer, corporate and government spending, business investment, volatility of the capital markets and inflation all affect the business and economic environment, the growth of the PRC's new energy industry and ultimately, the profitability of our business. Our labor and other costs may also increase due to pressure from inflation. Any future calamities, such as natural disasters, outbreak of contagious diseases or social unrest, may cause a decrease in the level of economic activities and adversely affect the economic growth in the PRC, Asia and elsewhere in the world.

As such, if the PRC's economy experiences significant adverse developments or a significant downturn, our business, financial condition and results of operations would be materially and adversely affected.

Uncertainties with respect to the PRC's legal system could limit the legal protections available to you and us. Holders of our Shares may not be able to enforce their rights successfully as shareholders in the PRC according to the PRC Company law or Hong Kong regulatory provisions.

Substantially all of our operating subsidiaries are incorporated under and governed by the laws of the PRC. The PRC's legal system is based on written statutes. Prior court decisions may be cited for reference, but have limited precedential value. In 1979, the Chinese government began to promulgate a comprehensive system of laws and regulations governing economic matters in general, such as foreign investment, corporate organization and governance, commerce, taxation and trade. As substantially all of our business is conducted in the PRC, our operations are principally governed by the PRC laws and regulations. However, since the PRC's legal system continues to evolve rapidly, the interpretations of many laws, regulations and rules are not always uniform and enforcement of these laws, regulations and rules involves uncertainties, which may limit legal protections available to us. Furthermore, certain important

aspects of PRC Company Law are different from the corporate laws of common law jurisdictions such as Hong Kong and the United States, particularly with respect to investor protection, such as shareholder class action suits and measures protecting non-controlling shareholders; restrictions on directors; disclosure requirements; different rights of classes of shareholders; general meeting procedures and disbursement of dividends. Our Articles of Association include provisions in accordance with the Listing Rules. Although such provisions have been included, we cannot assure you that no discrepancy exists between the protections given to our investors and those given to investors in companies formed in common law jurisdictions. Intellectual property rights and confidentiality protections in the PRC may not be as effective as in the United States or other countries. In addition, we cannot predict the effect of future developments in the PRC's legal system, including the promulgation of new laws, changes to existing laws or the interpretation or enforcement thereof, or the preemption of local regulations by national laws. These uncertainties could limit the legal protections available to us and other foreign investors, including you. In addition, any litigation in the PRC may be protracted and result in substantial costs and diversion of our resources and management attention.

Payment of dividends or gains from the sale or other disposition of our Shares is subject to taxation under PRC law.

Non-PRC resident individual holders of H Shares whose names appear on the register of members of H Shares ("Non-PRC Resident Individual Holders") are subject to the PRC individual income tax on dividends received from us. Pursuant to the Circular on Questions Concerning the Collection of Individual Income Tax Following the Repeal of Guo Shui Fa [1993] No. 045 (Guo Shui Han [2011] No. 348) (《關於國税發[1993]045號文件廢止後有關個 人所得税徵管問題的通知》) (國税函[2011]348號) dated June 28, 2011 and issued by the SAT of the PRC, the tax rate applicable to dividends paid to Non-PRC Resident Individual Holders of H Shares varies from 5.0% to 20.0%, depending on whether there is any applicable tax treaty between the PRC and the jurisdiction in which the Non-PRC Resident Individual Holder of H Shares resides, as well as the tax arrangement between the PRC and Hong Kong. Non-PRC Resident Individual Holders who reside in jurisdictions that have not entered into tax treaties with the PRC are subject to a 20.0% withholding tax on dividends received from us. In addition, under the Individual Income Tax Law of the PRC (《中華人民共和國個人所得税 法》) and its implementation regulations, Non-PRC Resident Individual Holders of H Shares are subject to individual income tax at a rate of 20.0% on gains realized upon the sale or other disposition of H Shares. However, pursuant to the Circular Declaring that Individual Income Tax Continues to be Exempted over Income of Individuals from Transfer of Shares (《關於個 人轉讓股票所得繼續暫免徵收個人所得税的通知》) issued by the MOF of the PRC and the SAT on March 30, 1998, gains of individuals derived from the transfer of listed shares of enterprises may be exempt from individual income tax. Based on our knowledge, as of the Latest Practicable Date, the PRC tax authorities have not in practice sought to collect individual income tax on such gains. If such tax is collected in the future, the value of such individual holders' investments in H Shares may be materially and adversely affected.

Under the Enterprise Income Tax Law of the PRC (《中華人民共和國企業所得稅法》) ("EIT Law") and its implementation regulations, a non-PRC resident enterprise is generally subject to enterprise income tax at a rate of 10.0% with respect to its PRC-sourced income, including dividends received from a PRC company and gains derived from the disposition of equity interests in a PRC company. This rate may be reduced under any special arrangement or applicable treaty between the PRC and the jurisdiction in which the non-PRC resident enterprise resides. Pursuant to the Circular on Questions Concerning Withholding of Enterprise Income Tax for Dividends Distributed by Resident Enterprises in China to Non-resident Enterprises Holding H-shares of the Enterprises (Guo Shui Han [2008] No. 897) (《關於中國居民企業向境外H股非居民企業股東派發股息代扣代繳企業所得税有關問題的通 知》(國稅函[2008]897號)) promulgated by the SAT on November 6, 2008, we intend to withhold tax at 10.0% from dividends payable to non-PRC resident enterprise holders of H Shares (including HKSCC Nominees). Non-PRC resident enterprises that are entitled to be taxed at a reduced rate under an applicable income tax treaty or arrangement will be required to apply to the PRC tax authorities for a refund of any amount withheld in excess of the applicable treaty rate, and payment of such refund will be subject to the PRC tax authorities' approval. There are uncertainties as to the interpretation and implementation of the EIT Law and its implementation rules by the PRC tax authorities, including whether and how enterprise income tax on gains derived upon the sale or other disposition of H Shares will be collected from non-PRC resident enterprise holders of H Shares. If such tax is collected in the future, the value of such non-PRC resident enterprise holders' investments in H Shares may be materially and adversely affected.

Under the EIT Law, we may not be classified as a "high and new-technology enterprise" of the PRC. Such classification could result in unfavorable tax consequences.

Pursuant to the EIT Law, a high and new-technology enterprise may enjoy a preferential enterprise income tax rate of 15%. The Company and a subsidiary of the Company, namely REPT Qingchuang, received approvals by competent government authorities, and were recognized as high and new-technology enterprises with a validity period of three years, which entitled the Company and REPT Qingchuang a preferential tax rate of 15% from 2020 to 2022 and 2021 to 2023, respectively.

Despite being eligible for preferential tax rate as high and new-technology enterprises during the Track Record Period, there is no assurance that the Company or the subsidiary would successfully reapplied for the certificates of high and new-technology enterprises so as to enjoy the preferential tax rate after the expiry of the certificates, in which case our Group and our subsidiaries will be subject to the normal enterprise income tax rate of 25% as for all PRC enterprises. The effective tax rate will therefore significantly increase and may materially and adversely affect our profitability, which may have a material adverse effect on our business, results of operations and financial condition. Also, there can be no assurance that the EIT Law, its application or its interpretation will not change, in which case our effective income tax rate may increase significantly.

It may be difficult to effect service of process upon us or our Directors or executive officers who reside in the PRC or to enforce against them in the PRC any judgments obtained from non-Chinese courts.

Most of our Directors and executive officers reside within the PRC, and most of our assets and substantially all of the assets of those persons are located within the PRC. It may not be possible for investors to effect service of process upon us or those persons inside the PRC or to enforce against us or them in the PRC any judgments obtained from non-Chinese courts. The PRC does not have treaties providing for the reciprocal recognition and enforcement of judgments of courts in the United States, the United Kingdom, Japan or most other western countries. However, judgments rendered by Hong Kong courts may be recognized and enforced in the PRC if the requirements set forth by the Arrangement on Mutual Recognition and Enforcement of Judgments in Civil and Commercial Matters by Courts of Mainland and of the Hong Kong Special Administrative Region Pursuant to Agreed Jurisdiction by Parties Concerned (《關於內地與香港特別行政區法院相互認可和執行當事人協議管轄的民商事案件判決的安排》) are met.

Therefore, recognition and enforcement in the PRC of judgments of a court in any of these jurisdictions other than Hong Kong in relation to any matter not subject to binding arbitration provisions may be difficult or impossible.

Provided in our Articles of Association, whenever any disputes or claims arise between holders of the overseas listed shares and the Company, holders of the overseas listed shares and the Company's Directors, Supervisors, general manager or other Senior Management, or holders of the overseas listed shares and holders of domestic shares, based on the Articles of Association or any rights or obligations conferred or imposed by the Company Law or any other relevant laws and administrative regulations concerning the affairs of the Company, such disputes or claims shall be referred by the relevant parties to arbitration. A claimant may elect arbitration at either the China International Economic and Trade Arbitration Commission in accordance with its arbitration rules or the Hong Kong International Arbitration Center in accordance with its securities arbitration rules. See "Appendix V – Summary of the Articles of Association." Awards made by the PRC arbitral authorities recognized under the Hong Kong Arbitration Ordinance can be enforced in Hong Kong. Hong Kong arbitral awards are also enforceable in the PRC, subject to the satisfaction of certain PRC legal requirements. However, we are uncertain whether any action brought in the PRC to enforce an arbitral award made in favor of holders of H Shares would succeed.

The Chinese government's control over foreign currency conversion may adversely affect our business and results of operations and our ability to remit dividends.

Conversion and remittance of foreign currencies are subject to the Chinese foreign exchange regulations. It cannot be guaranteed that under a certain exchange rate, we shall have sufficient foreign exchange to meet our foreign exchange needs. Under the Chinese current foreign exchange control system, foreign exchange transactions under the current account conducted by us, including the payment of dividends, do not require advance approval from the SAFE, but we are required to present relevant documentary evidence of such transactions and conduct such transactions at designated foreign exchange banks within the PRC that have the licenses to carry out foreign exchange business. Foreign exchange transactions under the capital account, however, normally need to be approved by or registered with the SAFE or its local branch unless otherwise permitted by law. The Chinese government may also at its discretion restrict access in the future to foreign currencies for current account transactions. Any insufficiency of foreign exchange may restrict our ability to obtain sufficient foreign exchange for dividend payments to shareholders or satisfy any other foreign exchange obligation. If we fail to obtain approvals from the SAFE to convert RMB into any foreign exchange for any of the above purposes, our potential offshore capital expenditure plans and even our business may be materially and adversely affected.

Failure to comply with the PRC Social Insurance Law and the Regulation on the Administration of Housing Provident Funds may subject us to fines and other legal or administrative sanctions.

Pursuant to the PRC laws and regulations, we are required to participate in the employee social welfare plan administered by local governments. Such plan consists of pension insurance, medical insurance, work-related injury insurance, maternity insurance, unemployment insurance and housing provident fund. The amount we are required to contribute for each of our employees under such plan should be calculated based on the employee's actual salary level of previous year, and be subject to a minimum and maximum level as from time to time prescribed by local authorities. During the Track Record Period, we did not pay social insurance and housing provident fund in full for some of our employees based on their actual salary level. See "Business - Compliance and Legal Proceedings." As a result, we may be required by competent authorities to pay the outstanding amount, and could be subject to late payment penalties or enforcement application made to the court. We have made provisions in the amount of RMB0.9 million, RMB22.1 million, RMB78.1 million, RMB46.3 million and RMB45.8 million in 2020, 2021 and 2022 and the six months ended June 30, 2022 and 2023, respectively, for the shortfall of contribution to social insurance fund. As of the Latest Practicable Date, no competent government authorities had imposed administrative action, fine or penalty to us with respect to this non-compliance incident nor had any competent government authorities required us to settle the outstanding amount of social insurance payments and housing provident fund contributions. As advised by our PRC Legal Advisor, the non-compliance during the Track Record Period in relation to the payment of social insurance and housing provident fund will not have material adverse effects on our production and business operations.

The enforcement of PRC Labor Contract Law and other labor related regulations may materially affect our business, financial condition and results of operations.

Pursuant to the Labor Contract law of the PRC and its implementation rules, employers are subject to strict requirements in terms of signing labor contracts, minimum wages, paying remuneration, overtime working hours limitations, determining the term of employees' probation and unilaterally terminating labor contracts. In the event that we decide to terminate the employment of some of our employees or otherwise change our employment or labor practices, the Labor Contract Law and its implementation rules may limit our ability to effect those changes in a desirable or cost-effective manner, which could adversely affect our business and results of operations. As confirmed by our PRC Legal Advisor, based on the confirmation letters issued by the competent government authorities, we were not subject to any significant administrative penalties for violating labor laws and regulations during the Track Record Period. However, if we were found to be in violation with the overtime working hours limitations as stipulated in the Labor Law of the PRC, it may subject us to a fine that ranges from RMB100 to RMB500 per person from local government authorities and we may be requested to take rectification measures to reduce the overtime working hours of our production employees.

During the Track Record Period, we engaged third-party employment agencies to dispatch contract workers. On December 28, 2012, the Labor Contract Law of the PRC (中華人民共和 國勞動合同法) was amended to impose more stringent requirements on labor dispatch and such amendments became effective on July 1, 2013. For example, the number of dispatched contract workers that an employer hires may not exceed a certain percentage of its total number of employees, to be decided by the Ministry of Human Resources and Social Security and the dispatched contract workers may only engage in temporary, auxiliary or substitute work. According to the Interim Provisions on Labor Dispatch promulgated by the Ministry of Human Resources and Social Security on January 24, 2014, which became effective on March 1, 2014 (the "Interim Provisions"), the number of dispatched contract workers hired by an employer shall not exceed 10% of the total number of its employees (including both directly hired employees and dispatched contract workers). The Interim Provisions further requires the employer that is not in compliance with the above provisions to formulate a plan to reduce the number of its dispatched contract workers to below 10% of the total number of its employees. In addition, an employer is not permitted to hire any new dispatched contract worker until the number of its dispatched contract workers has been reduced to below 10% of the total number of its employees. The employers who fail to comply with the relevant requirements on labor dispatch shall be ordered by the labor administrative authorities to make correction within a stipulated period. Where correction is not made within the stipulated period, the employers may be subject to a penalty ranging from RMB5,000 to RMB10,000 per dispatched worker exceeding the 10% threshold. During the Track Record Period, the total dispatched contract workers hired by the Company have exceeded 10% of its total number of employees. As of the Latest Practicable Date, we had proactively rectified such non-compliance incidents during the Track Record Period by reducing the number of dispatched contract workers to below 10%. See "Business - Compliance and Legal Proceedings - Labor Dispatch." Even though we had not received any notice of warning or been subject to any administrative penalties or other

disciplinary actions from relevant PRC authorities, we cannot assure you that the relevant PRC authorities will not take actions retrospectively against us for our past practice. If we decide to increase our number of dispatched workers in the future and are found to be in violation of the rules regulating dispatched contract workers, we may be subject to fines and penalties. Such penalties may adversely affect our business, results of operations and reputation.

As the interpretation and implementation of the Labor Contract Law, the Social Insurance Law and other labor related regulations (the "labor-related laws and regulations") are still evolving, we cannot assure you that our employment practice do not and will not violate labor-related laws and regulations in the PRC, which may subject us to labor disputes or government investigations. If we are deemed to have violated relevant labor-related laws and regulations, we could be required to provide additional compensation to our employees and our business, financial condition and results of operations could be materially and adversely affected.

Present or future environmental, safety and occupational health laws and regulations in the PRC may have a material adverse effect on our business, financial condition and results of operations.

Our business is subject to certain PRC laws and regulations relating to environmental, safety and occupational health matters. Under these laws and regulations, we are required to maintain safe production conditions and protect the occupational health of our employees. While we have conducted periodic inspections of our operating facilities and carry out equipment maintenance on a regular basis to ensure that our operations are in compliance with applicable laws and regulations, we cannot assure you that we will not experience any material accidents or worker injuries in the course of our manufacturing process in the future.

In addition, our manufacturing process produces pollutants such as wastewater, waste gas. The discharge of wastewater and other pollutants from our manufacturing operations into the environment may give rise to liabilities that may require us to incur costs to remedy such discharge. We cannot assure you that all situations that will give rise to material environmental liabilities will be discovered or any environmental laws adopted in the future will not materially increase our operating costs and other expense. Should the PRC impose stricter environmental protection standards and regulations in the future, we cannot assure you that we will be able to comply with such new regulations at reasonable costs, or at all. Any increase in production costs resulting from the implementation of additional environmental protection measures and/or failure to comply with new environmental laws or regulations may have a material adverse effect on our business, financial condition or results of operations. In 2020, 2021, 2022 and the six months ended June 30, 2022 and 2023, the costs we incurred for complying with the requirements of the relevant environmental laws and regulations and our expenditures related to environmental protection amounted to approximately RMB19.2 million, RMB10.3 million, RMB27.1 million, RMB14.4 million and RMB33.5 million, respectively.

Inflation in the PRC could negatively affect our profitability and growth.

Economic growth in the PRC has, during certain periods, been accompanied by periods of high inflation, and the Chinese government has implemented various policies from time to time to control inflation. For example, the Chinese government introduced measures in certain sectors to avoid overheating of the Chinese economy, including increasing interest rates and capital reserve thresholds at Chinese commercial banks. The effects of the stimulus measures implemented by the Chinese government since the global economic crisis that commenced in 2008 and the continued growth in the overall economy since then have resulted in sustained inflationary pressures. If these inflationary pressures continue and are not mitigated by Chinese government measures, our cost of sales will likely increase and our profitability could be materially reduced, as there is no assurance that we would be able to pass any cost increases onto our customers.

Our legal right to some leased properties may be challenged.

As of the Latest Practicable Date, we had signed 15 property lease agreements in the PRC in respect of 15 leased units/buildings relating to our production and operations with a total area of 39,636.02 sq.m, among which one of the above-mentioned leased agreements in respect of one unit of lease property has not provided the property ownership certificate, and 14 of the above-mentioned lease agreements have not been registered and filed with the relevant PRC authorities in accordance with PRC laws and regulations. See "Business – Properties – Leased Properties." We cannot guarantee that the landlords from whom we leased such properties have the right to lease such properties to us. The relevant rightful title holders or other third parties may challenge our use of such leased properties and we may be required to seek alternative properties for lease on short notice. However, we may not be able to find alternative properties that are suitable for our use in a timely manner and at reasonable costs, or at all. Furthermore, as advised by our PRC Legal Advisor, we may be subject to penalties of RMB1,000 to RMB10,000 for each of the above-mentioned non-registered lease should we and our landlords fail to register the lease agreements upon request by the relevant authority.

RISKS RELATING TO THE GLOBAL OFFERING

There has been no prior public market for our H Shares, and their liquidity and market price maybe volatile.

Prior to the Global Offering, there has been no public market for our H Shares. The initial Offer Price for our H Shares to the public will be the result of negotiations between us and the Overall Coordinators (for themselves and on behalf of the Underwriters), and the Offer Price may differ significantly from the market price of our H Shares following the Global Offering. We have applied to the Stock Exchange for the listing of, and permission to deal in, the H Shares. A listing on the Stock Exchange, however, does not guarantee that an active and liquid trading market for our H Shares will develop, or if it does develop, that it will be sustained following the Global Offering, or that the market price of our H Shares will not decline following the Global Offering.

Furthermore, the price and trading volume of our H Shares may be volatile. The following factors, among others, may cause the market price of our H Shares after the Global Offering to vary significantly from the Offer Price:

- variations in our revenue, earnings and cash flow;
- unexpected business interruptions resulting from natural disasters or power shortages;
- major changes in our key personnel or senior management;
- our inability to obtain or maintain regulatory approval for our operations;
- our inability to compete effectively in the market;
- political, economic, financial and social developments in China and Hong Kong and in the global economy;
- fluctuations in stock market prices and volume;
- changes in analysts' estimates of our financial performance; and
- involvement in material litigation.

Moreover, shares of other companies listed on the Stock Exchange with operations and assets in China have experienced significant price volatility in the past. It is possible that our H Shares may be subject to changes in price not directly related to our performance and as a result, investors in our H Shares may suffer substantial losses.

Normally, a stabilizing manager acting on behalf of the underwriters may over-allocate or effect short sales or any other stabilizing transactions with a view to stabilizing or maintaining the market price of the offer shares at a level higher than that which might otherwise prevail in the open market. However, given that we will not grant any over-allotment option to the underwriters, no stabilizing manager has been appointed by us in connection to the Global Offering and it is anticipated that no price stabilization activities will be conducted by any underwriters, which may result in substantial losses for investors during the period when price stabilization activities would normally have been conducted.

Holders of our H Shares are subject to the risk that the price of our H Shares could fall during the period before trading of our H Shares begins.

The Offer Price of our H Shares is expected to be determined on the Price Determination Date. However, our H Shares will not commence trading on the Stock Exchange until they are delivered, which is expected to be two business days after the pricing date. As a result, investors may not be able to sell or deal in our H Shares during that period. The price and trading volume of the H Shares may be highly volatile. Factors such as variations in our

revenue, net profit and cash flows and announcements of new investments, strategic alliances and acquisitions, fluctuations in market prices for our products or fluctuations in market prices for product of other companies could cause the market price of our H Shares to change substantially. Any such developments may result in significant and sudden changes in the volume and price at which our H Shares will trade. We cannot assure you that these developments will not occur in the future. Accordingly, holders of our H Shares are subject to the risk that the price of our H Shares could fall before trading begins as a result of adverse market conditions or other adverse developments, which could occur between the time of sale and the time trading begins.

Substantial future sales or the expectation of substantial sales of our H Shares in the public market and conversion of our Domestic Unlisted Shares into H Shares could cause the price of our H Shares to decline and could materially impair our future to raise capital through offerings of our H Shares.

Although our Controlling Shareholders are subject to restrictions on their sales of Shares within 12 months from the Listing Date as described in "Underwriting" in this prospectus, future sales of a significant number of our H Shares by our Controlling Shareholders in the public market after the Global Offering, or the perception that these sales could occur, could cause the market price of our H Shares to decline and could materially impair our future ability to raise capital through offerings of our H Shares. We cannot assure you that our Controlling Shareholders will not dispose of Shares held by them or that we will not issue Shares pursuant to the general mandate to issue shares granted to our Directors or otherwise, upon the expiration of restrictions set out above. We cannot predict the effect, if any, that any future sales of Shares by our Controlling Shareholders, or the availability of Shares for sale by our Controlling Shareholders, or the issuance of Shares by the Company may have on the market price of the Shares. Sale or issuance of a substantial amount of Shares by our Controlling Shareholders or us, or the market perception that such sale or issuance may occur, could materially and adversely affect the prevailing market price of the Shares.

We are currently applying for part of the Company's Domestic Unlisted Shares to be converted into H Shares after the completion of the Global Offering. According to the Company Law, the Domestic Unlisted Shares issued by the Company prior to the Global Offering are restricted from trading within one year from the Listing Date. Such restriction from trading will limit the number of H Shares to be circulated on the market, which will in turn adversely affect the liquidity of the H Shares during such restriction period. If our application for the circulation of our relevant Domestic Unlisted Shares on the Hong Kong Stock Exchange after the completion of the Global Offering is successful, any future sales (after the expiration of the restrictions set out above) of Domestic Unlisted Shares by relevant Shareholders in the public market may affect the market price of our H Shares. Moreover, if we convert a substantial amount of Domestic Unlisted Shares into H shares to be listed and traded in the future at the Hong Kong Stock Exchange, it may further increase the supply of the H shares in the market, which may adversely affect the market price of the H shares.

We may need additional capital, and the sale or issue of additional Shares or other equity securities could result in additional dilution to our Shareholders.

Notwithstanding our current cash and cash equivalents and the net proceeds from the Global Offering, we may require additional cash resources to finance our continued growth or other future developments, including any investments or acquisitions we may decide to pursue. The amount and timing of such additional financing needs will vary depending on the timing of investments in and/or acquisitions of new businesses from third parties, and the amount of cash flow from our operations. If our resources are insufficient to satisfy our cash requirements, we may seek additional financing through selling additional equity or debt securities or obtaining a credit facility. The sale of additional equity securities could result in additional dilution to our Shareholders. The incurrence of indebtedness would result in increased debt service obligations and could result in operating and financing covenants that may, among other things, restrict our operations or our ability to pay dividends. Servicing such debt obligations could also be burdensome to our operations. If we fail to service the debt obligations or are unable to comply with such debt covenants, we could be in default under the relevant debt obligations and our liquidity and financial conditions may be materially and adversely affected.

Our ability to obtain additional capital on acceptable terms is subject to a variety of uncertainties, including:

- investors' perception of, and demand for, securities of battery producers;
- conditions in Hong Kong and other capital markets in which we may seek to raise funds;
- our future results of operations, financial condition and cash flows;
- the PRC governmental regulation of foreign investment in new energy sectors in China;
- economic, political and other conditions in China; and
- the PRC governmental policies relating to foreign currency borrowings.

We cannot assure you that financing will be available in the amounts or on terms acceptable to us, if at all. If we fail to raise additional funds, we may need to sell debt or additional equity securities or reduce our growth to a level that can be supported by our cash flow, or defer planned expenditures.

As the Offer Price of our H Shares is higher than our consolidated net tangible asset book value per Share, purchasers of our H Shares in the Global Offering may experience immediate dilution upon such purchases.

As the Offer Price of our H Shares is higher than the consolidated net tangible assets per Share immediately prior to the Global Offering, purchasers of our H Shares in the Global Offering may experience an immediate dilution. Our existing Shareholders will receive an increase in the pro forma adjusted consolidated net tangible asset value per Share of their Shares. In addition, holders of our H Shares may experience further dilution of their interest if any Shares are issued upon exercise of any options granted under the Pre-IPO Share Option Scheme, or if we issue additional Shares in the future to raise additional capital.

Future sale or major divestment of Shares by our Controlling Shareholders may materially and adversely affect the prevailing market price of our H Shares.

Our Shares held by our Controlling Shareholders are subject to certain lock-up periods, the details of which are set out in the section headed "Underwriting" in this prospectus. However, there is no assurance that after the restrictions of the lock-up periods expire, our Controlling Shareholders will not dispose of any Shares. Sale of substantial amounts of our Shares in the public market, or the perception that these sales may occur, may materially and adversely affect the prevailing market price of our H Shares.

Our Controlling Shareholders may have substantial influence over the Company and their interests may not be aligned with the interests of other Shareholders.

Our Controlling Shareholders have substantial influence over our business, including matters relating to our management, policies and decisions regarding mergers, expansion plans, consolidations and sales of all or substantially all of our assets, election of Directors and other significant corporate actions. Immediately following the completion of the Global Offering, our Controlling Shareholders will be entitled to exercise approximately 59.4% of the voting rights of the Company. This concentration of ownership may discourage, delay or prevent a change in control of the Company, which could deprive other Shareholders of an opportunity to receive a premium for their Shares as part of a sale of the Company and might reduce the price of our H Shares. These events may occur even if they are opposed by our other Shareholders. In addition, the interests of our Controlling Shareholders may differ from the interests of our other Shareholders. It is possible that our Controlling Shareholder may exercise its substantial influence over us and cause us to enter into transactions or take, or fail to take, actions or make decisions that conflict with the best interests of our other Shareholders.

We cannot assure you whether and when we will declare and pay dividends in the future.

While dividends may be paid out of distributable profits under our Articles of Association, no dividends were distributed during the Track Record Period. Distributable profits mean our net profits for a period, plus the distributable profits or net of the accumulated losses, if any, at the beginning of such period, less statutory reserve fund appropriations to

general risk reserve, transaction risk reserve, and discretionary surplus reserve (as approved by our shareholders' meeting). As a result, we may not have sufficient profit to enable us to make future dividend distributions to our shareholders, even if our financial statements prepared in accordance with IFRSs indicate that our operations have been profitable.

Furthermore, future determination of dividends will also depend on various factors, including but not limited to our results of operations, cash flows and financial conditions, capital adequacy ratio, operation and capital expenditure requirement and other factors that our Board consider relevant. We cannot assure you that the factors we take into consideration will not change in the future.

Certain facts, forecast and statistics contained in this prospectus are derived from publicly available official government sources and they may not be reliable.

Certain facts, forecast and statistics contained in this prospectus relating to China, the PRC economy and the industry in which we operate have been derived from various official government publications. We have taken reasonable care in the reproduction or extraction of the official government publications for the purpose of disclosure in this prospectus. However, the information from the official government sources have not been prepared or independently verified by us, the Joint Sponsors, the Overall Coordinators, the Joint Global Coordinators, the Joint Bookrunners, the Joint Lead Managers, the Underwriters, the Capital Market Intermediaries or any of their respective affiliates or advisors and, therefore, we make no representation as to the accuracy of such facts, forecast and statistics, which may not be consistent with other information compiled within or outside the PRC. Due to possibly flawed or ineffective collection methods or discrepancies between published information and market practice, such statistics in this prospectus may be inaccurate or may not be comparable to statistics produced with respect to other economies. Further, there is no assurance that they are stated or compiled on the same basis or with the same degree of accuracy as the case may be in other jurisdictions. In all cases, investors should give consideration as to how much weight or importance they should attach to or place on such facts, forecast and statistics.

Forward-looking statements contained in this prospectus are subject to risks and uncertainties.

This prospectus contains certain statements and information that are forward-looking and uses forward-looking terminology such as "anticipate," "believe," "could," "going forward," "intend," "plan," "project," "seek," "expect," "may," "ought to," "should," "would" or "will" and similar expressions. You are cautioned that reliance on any forward-looking statement involves risks and uncertainties and that any or all of those assumptions could prove to be inaccurate and as a result, the forward-looking statements based on those assumptions could also be incorrect. In light of these and other risks and uncertainties, the inclusion of forward-looking statements in this prospectus should not be regarded as representations or warranties by us that our plans and objectives will be achieved and these forward-looking statements should be considered in light of various important factors, including those set forth in this section. Subject to the requirements of the Listing Rules, we do not intend publicly to

update or otherwise revise the forward-looking statements in this prospectus, whether as a result of new information, future events or otherwise. Accordingly, you should not place undue reliance on any forward-looking information. All forward-looking statements in this prospectus are qualified by reference to this cautionary statement.

Investors should read the entire prospectus carefully and should not consider any particular statements in this prospectus or in published media reports without carefully considering the risks and other information contained in this prospectus.

Prior to the publication of this prospectus, there has been coverage in the media regarding us, the Global Offering or our Controlling Shareholders, which contained among other things, certain financial information, projections, valuations and other forward-looking information about us and the Global Offering. We have not authorized the disclosure of any such information in the press or media and do not accept any responsibility for the accuracy or completeness of such media coverage or forward-looking statements. We make no representation as to the appropriateness, accuracy, completeness or reliability of any information disseminated in the media. We disclaim any information in the media to the extent that such information is inconsistent or conflicts with the information contained in this prospectus. Accordingly, prospective investors are cautioned to make their investment decisions on the basis of the information contained in this prospectus only and should not rely on any other information.

DIRECTORS' RESPONSIBILITY FOR THE CONTENTS OF THIS PROSPECTUS

This prospectus, for which our Directors (including any proposed Director who is named as such in this prospectus) collectively and individually accept full responsibility, includes particulars given in compliance with the Listing Rules, the Companies (Winding Up and Miscellaneous Provisions) Ordinance and the Securities and Futures (Stock Market Listing) Rules (Chapter 571V of the Laws of Hong Kong) for the purpose of giving information to the public with regard to the Group. Our Directors, having made all reasonable enquiries, confirm that to the best of their knowledge and belief the information contained in this prospectus is accurate and complete in all material respects and not misleading or deceptive, and there are no other matters the omission of which would make any statement herein or this prospectus misleading.

CSRC FILING

On October 19, 2023, the CSRC issued a notification on the Company's completion of the PRC filing procedures for the conversion of 191,307,938 Domestic Unlisted Shares into H Shares, the listing of our H Shares on the Stock Exchange and the Global Offering. As advised by our PRC Legal Advisor, the Company has completed all necessary filings with the CSRC in the PRC in relation to the conversion of Domestic Unlisted Shares into H Shares, the Listing and the Global Offering. The CSRC accepts no responsibility for the financial soundness of us or for the accuracy of any of the statements made or opinions expressed in this prospectus.

INFORMATION ON THE GLOBAL OFFERING

This prospectus is published solely in connection with the Hong Kong Public Offering. For applications under the Hong Kong Public Offering, this prospectus contain the terms and conditions of the Hong Kong Public Offering. The Global Offering comprises the Hong Kong Public Offering of initially 11,607,200 Offer Shares and the International Offering of initially 104,463,000 Offer Shares (subject, in each, to reallocation on the basis as set out in "Structure of the Global Offering.")

The Hong Kong Offer Shares are offered solely on the basis of the information contained and representations made in this prospectus and on the terms and subject to the conditions set out herein and therein. No person is authorized to give any information in connection with the Global Offering or to make any representation not contained in this prospectus, and any information or representation not contained herein must not be relied upon as having been authorized by the Company, the Joint Sponsors, the Overall Coordinators, the Joint Global Coordinators, the Joint Bookrunners, the Joint Lead Managers, the Underwriters, the Capital Market Intermediaries, any of our or their affiliates or any of their respective directors, officers, employees, advisors, agents or representatives, or any other persons or parties involved in the Global Offering. Neither the delivery of this prospectus nor any subscription or acquisition made under it shall, under any circumstances, create any implication that there has been no change in our affairs since the date of this prospectus or that the information in this prospectus is correct as of any subsequent time.

INFORMATION ON THE CONVERSION OF DOMESTIC UNLISTED SHARES INTO H SHARES

The Company has applied for conversion of 191,307,938 Domestic Unlisted Shares into H Shares held by certain existing Shareholders into H Shares on a one-for-one basis immediately before the Global Offering. See "History and Development" and "Share Capital" for details of our existing Shareholders and their respective interests in the Company and relevant procedures for the conversion of Domestic Unlisted Shares into H Shares. Such H Shares to be converted from Domestic Unlisted Shares are restricted from trading for a period of one year after the Listing.

PROCEDURE FOR APPLICATION FOR HONG KONG OFFER SHARES

The procedure for applying for the Hong Kong Offer Shares is set forth in "How to Apply for the Hong Kong Offer Shares" in this prospectus.

STRUCTURE OF THE GLOBAL OFFERING

Details of the structure of the Global Offering, including its conditions, are set out in the section headed "Structure of the Global Offering" in this prospectus.

RESTRICTIONS ON OFFER AND SALE OF THE OFFER SHARES

Each person acquiring the Hong Kong Offer Shares under the Hong Kong Public Offering will be required to, or be deemed by his acquisition of Hong Kong Offer Shares to, confirm that he is aware of the restrictions on the offer and sale of the Hong Kong Offer Shares described in this prospectus.

No action has been taken to permit a public offering of the Offer Shares outside Hong Kong or the distribution of this prospectus in any jurisdiction other than Hong Kong. Accordingly, and without limitation to the following, this prospectus may not be used for the purpose of, and does not constitute, an offer or invitation in any jurisdiction or in any circumstances in which such an offer or invitation is not authorized or to any person to whom it is unlawful to make such an offer or invitation for subscription. The distribution of this prospectus and the offering and sale of the Offer Shares in other jurisdictions are subject to restrictions and may not be made except as permitted under the applicable securities laws of such jurisdictions pursuant to registration with or authorization by the relevant securities regulatory authorities or an exemption therefrom. In particular, the Offer Shares have not been offered and sold, and will not be offered and sold, directly or indirectly, in the PRC.

UNDERWRITING

The Listing is sponsored by the Joint Sponsors and the Global Offering is managed by the Overall Coordinators and the Joint Global Coordinators. The Hong Kong Public Offering is fully underwritten by the Hong Kong Underwriters subject to the terms and conditions of the Hong Kong Underwriting Agreement. The International Offering is expected to be fully underwritten by the International Underwriters, subject to the agreement on the Offer Price between the Overall Coordinators (for themselves and on behalf of the Underwriters) and us. For further details on the Underwriters and the underwriting arrangements, see "Underwriting."

APPLICATION FOR LISTING OF THE H SHARES ON THE STOCK EXCHANGE

We have applied to the Listing Committee for the granting of listing of, and permission to deal in, our H Shares to be issued pursuant to the Global Offering and the H Shares to be converted from Domestic Unlisted Shares. Dealings in the H Shares on the Stock Exchange are expected to commence on Monday, December 18, 2023. Except as otherwise disclosed in this prospectus, no part of our H Shares is listed on or dealt in on any other stock exchange, and no such listing or permission to list is being or proposed to be sought in the near future.

Under section 44B(1) of the Companies (Winding Up and Miscellaneous Provisions) Ordinance, any allotment made in respect of any application will be invalid if the listing of, and permission to deal in, the H Shares on the Stock Exchange is refused before the expiration of three weeks from the date of the closing of the application lists, or such longer period (not exceeding six weeks) as may, within the said three weeks, be notified to the Company by or on behalf of the Stock Exchange.

H SHARES WILL BE ELIGIBLE FOR ADMISSION INTO CCASS

Subject to the granting of listing of, and permission to deal in, the H Shares on the Stock Exchange and our compliance with the stock admission requirements of HKSCC, the H Shares will be accepted as eligible securities by HKSCC for deposit, clearance and settlement in CCASS with effect from the date of commencement of dealings in the H Shares on the Stock Exchange or any other date as determined by HKSCC. Settlement of transactions between participants of the Stock Exchange is required to take place in CCASS on the second settlement day after any trading day. All activities under CCASS are subject to the General Rules of HKSCC and HKSCC Operational Procedures in effect from time to time. Investors should seek the advice of their stockbroker or other professional advisors for the details of the settlement arrangements as such arrangements may affect their rights and interests. All necessary arrangements have been made for the H Shares to be admitted in to CCASS.

REGISTER OF MEMBERS AND STAMP DUTY

All of the H Shares issued pursuant to applications made in the Global Offering will be registered on our H Share register to be maintained in Hong Kong by our H Share Registrar. Our principal register of members will be maintained by us at our headquarters in the PRC.

Dealings in the H Shares registered in our H Share register will be subject to Hong Kong stamp duty.

DIVIDENDS PAYABLE TO HOLDERS OF H SHARES

Unless determined otherwise by the Company, dividends payable in Hong Kong dollars in respect of our H Shares will be paid to the Shareholders as recorded on the H Share register of the Company in Hong Kong and sent by ordinary post, at the Shareholders' risk, to the registered address of each Shareholder.

PROFESSIONAL TAX ADVICE RECOMMENDED

You should consult your professional advisors if you are in any doubt as to the taxation implications of subscribing for, purchasing, holding, disposal of, dealing in or the exercise of any rights in relation to our H Shares. None of the Company, the Joint Sponsors, the Overall Coordinators, the Joint Global Coordinators, the Joint Bookrunners, the Joint Lead Managers, the Underwriters, the Capital Market Intermediaries, any of our or their affiliates or any of their respective directors, officers, employees, advisors, agents or representatives, or any other persons or parties involved in the Global Offering accepts responsibility for any tax effects on, or liabilities of, any person resulting from the subscription, purchase, holding, disposal of, dealing in, or the exercise of any rights in relation to, our H Shares.

LANGUAGE

If there is any inconsistency between this prospectus and its Chinese translation, this prospectus shall prevail. For ease of reference, the names of the Chinese laws and regulations, government authorities, institutions, natural persons or other entities (including certain of our subsidiaries) have been included in this prospectus in both the Chinese and English languages. In the event of any inconsistency, the Chinese version shall prevail.

ROUNDING

Certain amounts and percentage figures, such as financial data, share ownership and operating data, included in this prospectus may have been subject to rounding adjustments. Accordingly, figures shown as totals in certain tables may not be an arithmetic aggregation of the figures preceding them.

CURRENCY TRANSLATIONS

Solely for your convenience, this prospectus contains translations among certain amounts denominated in Renminbi, Hong Kong dollars and U.S. dollars.

Unless otherwise specified, this prospectus contains certain translations for the convenience purposes at the following rates: Renminbi into Hong Kong dollars at the rate of RMB1.00 to HK\$1.0992, Renminbi into U.S. dollars at the rate of US\$1.00 to RMB7.1018 and Hong Kong dollars into U.S. dollars at the rate of US\$1.00 to HK\$7.8060. The RMB to HK\$ and US\$ to RMB exchange rates are quoted by the PBOC for foreign exchange transactions prevailing on the Latest Practicable Date.

No representation is made that any amounts in RMB or Hong Kong dollars can be or could have been at the relevant dates converted at the above rate or any other rates or at all.

DIRECTORS

Name	Address	Nationality
Executive Directors		
Dr. Cao Hui (曹輝)	Room 501 No. 35, Lane 2688 Xindu Road Shanghai PRC	Chinese
Dr. Wu Yanjun (吳艷軍)	Room 803, Unit 2, Building 36 Baolong Shijia Binhai Sixth Road Longwan District Wenzhou, Zhejiang PRC	Chinese
Ms. Huang Jiehua (黃潔華)	11-204, Hongxi Garden Yaoxi Road Longwan District Wenzhou, Zhejiang PRC	Chinese
Non-executive Directors		
Mr. Hu Xiaodong (胡曉東)	Room 1501, Building 9 Hongri Xiangsheli Puyuan Road, Lucheng District Wenzhou, Zhejiang PRC	Chinese
Mr. Wang Haijun (王海軍)	Room PC, Building 7 Haiyi Garden Lane 111, Songlin Road Pudong New Area Shanghai PRC	Chinese
Ms. Xiang Yangyang (項陽陽)	11 Cuscaden Walk #2601 Singapore 249697	Singaporean

Name	Address	Nationality
Mr. Wei Yong (衛勇)	489 Weihai Road Jing'an District Shanghai PRC	Chinese
Mr. Yu Xinhua (俞信華)	Room 301 No. 29, Lane 1388 Qishun Road Shanghai PRC	Chinese
Independent Non-executive Directors		
Ms. Wong Sze Wing (黄斯穎)	38/F, Tower 6 88 O King Road New Territories Hong Kong	Chinese (Hong Kong)
Dr. Wang Zhenbo (王振波)	Room 1101, Unit 1 Building 3 Gongda Zuo'an No. 73 Wendao Street Nangang District Harbin, Heilongjiang PRC	Chinese
Dr. Ren Shenggang (任勝鋼)	Room 1402, Unit 1 Building 9 Jingxiu Jiangshan District Yuelu District Changsha, Hunan PRC	Chinese
Dr. Simon Chen	Room 1101 No. 9, Lane 1999, Hami Road Changning District Shanghai PRC	Canadian

SUPERVISORS

Name	Address	Nationality
Mr. Qu Enci (瞿恩慈)	Room 502, Unit 1, Building 28 Jiuli Jinyuan, Laotu Administrative Village Qidu Street, Lucheng District Wenzhou, Zhejiang PRC	Chinese
Mr. Fang Yihui (房熠暉)	Room 1502, Building 2 Yard No. 10, Xiaoying Road Chaoyang District Beijing PRC	Chinese
Ms. Jin Shanyan (金珊燕)	Room 401, Block 4 Luonan Neighborhood Yongzhong Street Longwan District Wenzhou, Zhejiang PRC	Chinese

For further details, see "Directors, Supervisors and Senior Management."

Joint Sponsors

Morgan Stanley Asia Limited

46/F, International Commerce Centre

1 Austin Road West

Kowloon Hong Kong

CITIC Securities (Hong Kong) Limited

18/F, One Pacific Place, 88 Queensway

Hong Kong

Sponsor-OCs, Overall Coordinators and Joint Global Coordinators

Morgan Stanley Asia Limited

46/F, International Commerce Centre

1 Austin Road West

Kowloon Hong Kong

CLSA Limited

18/F, One Pacific Place, 88 Queensway

Hong Kong

Joint Bookrunners

Morgan Stanley Asia Limited

46/F, International Commerce Centre

1 Austin Road West

Kowloon

Hong Kong

CLSA Limited

18/F, One Pacific Place, 88 Queensway

Hong Kong

The Hongkong and Shanghai Banking

Corporation Limited

1 Queen's Road Central

Hong Kong

China Galaxy International Securities

(Hong Kong) Co., Limited

20/F Wing On Centre

111 Connaught Road Central

Hong Kong

DBS Asia Capital Limited

73rd Floor, The Center No. 99 Queen's Road Central Hong Kong

China International Capital Corporation Hong Kong Securities Limited

29/F, One International Finance Centre 1 Harbour View Street Central Hong Kong

Guotai Junan Securities (Hong Kong) Limited

26/F-28/F, Low Block Grand Millennium Plaza 181 Queen's Road Central Hong Kong

CMB International Capital Limited

45th Floor, Champion Tower 3 Garden Road Central, Hong Kong

BOCI Asia Limited

26/F, Bank of China Tower 1 Garden Road Central, Hong Kong

ABCI Capital Limited

11/F, Agricultural Bank of China Tower,50 Connaught Road CentralHong Kong

Joint Lead Managers

Morgan Stanley Asia Limited

46/F, International Commerce Centre 1 Austin Road West Kowloon Hong Kong

CLSA Limited

18/F, One Pacific Place, 88 Queensway Hong Kong

The Hongkong and Shanghai Banking Corporation Limited

1 Queen's Road Central Hong Kong

China Galaxy International Securities (Hong Kong) Co., Limited

20/F Wing On Centre 111 Connaught Road Central Hong Kong

DBS Asia Capital Limited

73rd Floor, The Center No. 99 Queen's Road Central Hong Kong

China International Capital Corporation Hong Kong Securities Limited

29/F, One International Finance Centre 1 Harbour View Street Central Hong Kong

Guotai Junan Securities (Hong Kong) Limited

26/F-28/F, Low Block Grand Millennium Plaza 181 Queen's Road Central Hong Kong

CMB International Capital Limited

45th Floor, Champion Tower 3 Garden Road Central, Hong Kong

BOCI Asia Limited

26/F, Bank of China Tower 1 Garden Road Central, Hong Kong

ABCI Securities Company Limited

10/F, Agricultural Bank of China Tower50 Connaught Road CentralHong Kong

Tiger Brokers (HK) Global Limited

1/F, FWD Financial Centre 308 Des Voeux Road Central Hong Kong

Futu Securities International (Hong

Kong) Limited

Unit C1-2, 13/F, United Centre No. 95 Queensway Hong Kong

Valuable Capital Limited

RM 3601-06 & 3617-19, 36/F China Merchants Tower, Shun Tak Centre 168-200 Connaught Road Central Hong Kong, Hong Kong

Legal Advisers to the Company

As to Hong Kong and U.S. laws: Freshfields Bruckhaus Deringer 55th Floor, One Island East Taikoo Place, Quarry Bay Hong Kong

As to PRC laws:

Fangda Partners

24/F, HKRI Center Two HKRI Taikoo Hui 288 Shi Men Yi Road Shanghai PRC

Legal Advisers to the Joint Sponsors and the Underwriters

As to Hong Kong and U.S. laws:

Allen & Overy

9/F, Three Exchange Square Central

Hong Kong

As to PRC laws:

Commerce & Finance Law Offices

10/F, Tower 1, Jing An Kerry Center

1515 West Nanjing Road

Shanghai 200040

PRC

Certified Public Accountants

Registered Public Interest Entity Auditor

27/F, One Taikoo Place

979 King's Road

Quarry Bay Hong Kong

Compliance Advisor Red Solar Capital Limited

Unit 402B, 4/F

China Insurance Group Building
No. 141 Des Voeux Road Central

Central Hong Kong

Industry Consultant Frost & Sullivan (Beijing) Inc.

Unit 2401-02, Level 24, China World Office 2

1 Jianguomenwai Avenue

Beijing 100004

PRC

Receiving Bank China CITIC Bank International Limited

61-65 Des Voeux Road Central

Hong Kong

Standard Chartered Bank

(Hong Kong) Limited

18/F Standard Chartered Tower

388 Kwun Tong Road

Hong Kong

CORPORATE INFORMATION

Registered Office and Head Office

Room A205, Building C No. 205, Binhai 6th Road

Airport New Area, Longwan District

Wenzhou, Zhejiang

PRC

Place of Business in Hong Kong Registered under Part 16 of the Companies Ordinance

40th Floor, Dah Sing Financial Centre

No. 248 Queen's Road East

Wanchai Hong Kong

Joint Company Secretaries

Dr. Wu Yanjun (吳艷軍)

Room 803, Unit 2, Building 36

Baolong Shijia Binhai Sixth Road Longwan District Wenzhou, Zhejiang

PRC

Ms. Zhang Xiao (張瀟)

(an associate member of The Hong Kong Chartered Governance Institute and The Chartered Governance Institute in the United Kingdom)

40th Floor, Dah Sing Financial Centre

No. 248 Queen's Road East

Wanchai Hong Kong

Authorized Representatives

Dr. Wu Yanjun (吳艷軍)

Room 803, Unit 2, Building 36 Baolong Shijia Binhai Sixth Road Longwan District Wenzhou, Zhejiang

PRC

Ms. Zhang Xiao (張瀟)

(an associate member of The Hong Kong Chartered Governance Institute and The Chartered Governance Institute in the United Kingdom) 40th Floor, Dah Sing Financial Centre No. 248 Queen's Road East Wanchai Hong Kong

- 129 -

CORPORATE INFORMATION

Audit Committee Ms. Wong Sze Wing (黄斯穎) (Chairlady)

Dr. Simon Chen

Dr. Ren Shenggang (任勝鋼)

Nomination Committee Dr. Cao Hui (曹輝) (Chairman)

Dr. Wang Zhenbo (王振波) Dr. Ren Shenggang (任勝鋼)

Remuneration and Appraisal Committee Dr. Wang Zhenbo (王振波) (Chairman)

Dr. Cao Hui (曹輝)

Ms. Wong Sze Wing (黄斯穎)

H Share Registrar Computershare Hong Kong Investor

Services Limited Shops 1712-1716

17th Floor, Hopewell Centre 183 Queen's Road East

Wan Chai Hong Kong

Principal Bankers China Merchants Bank Co., Ltd.,

Wenzhou Longwan Sub-branch

No. 2666, Longxiang Road

Longwan District Wenzhou, Zhejiang

PRC

China CITIC Bank Corporation Limited,

Wenzhou Branch

1F-2F, 17F-20F, China Life Building No. 1398 Huizhan Road, Binjiang Street

Lucheng District Wenzhou, Zhejiang

PRC

China Minsheng Banking Corp., Ltd.,

Wenzhou Longwan Sub-branch

Room 117 and 118, Building 1

Wanda Plaza

No. 1188 Yongding Road, Yongzhong Street

Longwan District Wenzhou, Zhejiang

PRC

CORPORATE INFORMATION

Company's Website

www.chinarept.com

(A copy of this prospectus is available on the Company's website. Except for the information contained in this prospectus, none of the other information contained on the Company's website forms part of this prospectus)

OUR HISTORY

Overview

We are a lithium-ion battery manufacture in China. We focus on the R&D, production and sales of EV and ESS lithium-ion battery products including battery cells, modules and packs (including battery boxes, battery racks and energy storage containers for ESS packs). Leveraging our various strengths, we grew rapidly since our inception and quickly gained a prominent position in the industry. For details, see "Business – Competitive Strengths."

With an aim to expand into the fast-growing and prospective new energy industry, the Company was established by Tsingshan Group and other Shareholders on October 25, 2017 as a limited liability company under the laws of the PRC. On April 7, 2022, pursuant to a promoters' agreement among the then shareholders of the Company, the Company was converted into a joint stock limited liability company under the laws of the PRC with its corporate name changed from REPT Energy Co., Ltd. (瑞浦能源有限公司) to the current name of REPT BATTERO Energy Co., Ltd. (瑞浦蘭鈞能源股份有限公司).

Between January 2018 and October 2022, the Company went through a series of share transfers and capital increases and brought in new Shareholders and Pre-IPO Investors. For details, see "– Establishment and Development of the Company." As of the Latest Practicable Date, the registered share capital of the Company was RMB2,160,803,850, comprising 2,160,803,850 Shares with a nominal value of RMB1.00 each.

Milestones

The following sets out a summary of our key development milestones:

Year	Milestone(s)
2017	The Company was established.
	Our Shanghai R&D center was put into operation, and our Wenzhou Facility I started construction.
2018	We commenced trial production in our Wenzhou Facility I.
2019	50Ah LFP batteries produced by us were delivered to SolaX Power (浙江 艾羅), a well-known global photovoltaic inverter manufacturer, indicating the opening of a new chapter of our business in the household ESS market.
	80MWh standalone frequency adjustment energy storage systems produced by us were delivered to overseas customers.

Year Milestone(s)

EV batteries produced by us were delivered to the commercial EV sector for use in city buses and urban distribution logistics vehicles; EV batteries produced by us formally entered the domestic passenger car market, including the bulk delivery of ternary batteries and the entry of our LFP batteries into the supply chain of DFPV (Aeolus) (東風乘用車(風神)).

2020 With the development and mass production of 180Wh/kg high energy density EV battery, we entered the supply chain supporting system of SAIC-GM-Wuling (上汽通用五菱), and our EV battery installations exceeded 1GWh in that year, making us one of the top ten EV battery manufacturers in China for the first time. The high-voltage series NCM523 battery replacing the NCM811 was successfully developed by us, for which

we quickly achieved mass production and delivery.

We were awarded the title of the Digital Workshop of Zhejiang Province in 2020.

2021 Our Wenzhou Facility II commenced production. Our Wenzhou laboratory obtained the national CNAS laboratory certification.

Our long cycle life 280Ah ESS battery cells were launched.

We participated in the construction of domestic large-scale commercial and industrial ESS projects in provinces including Gansu and Shandong.

We obtained the 2021 Zhejiang Provincial Green Low Carbon Factory award, and were awarded the title of the 2021 "waste-free factories" of Zhejiang Province in 2021.

We were selected as a designated supplier of EV batteries to a well-known domestic automaker Leapmotor (零跑汽車) and an emerging auto parts manufacturer Vremt (威睿電動), as well as an established vehicle company in Europe.

The Company was converted into a joint stock limited liability company under the laws of the PRC with its corporate name changed to the current name of REPT BATTERO Energy Co., Ltd. (瑞浦蘭鈞能源股份有限公司).

> Qingdao SAIC and Jiaxing SAIC became our shareholders as part of our Pre-IPO Investments.

-133 -

2022

Year Milestone(s)

We established two joint ventures at Guangxi, Liuzhou with a wholly-owned sub-subsidiary of SAIC Motor (上汽集團) to build two production facilities for EV battery cell and battery pack with designed annual production capacity of 20GWh each.

We were selected as a designated supplier of EV batteries to SAIC-Passenger Automobile (上汽乘用車), FAW (一汽奔騰), DNPV (Venucia) (東風日產(啟辰)), Hozon Auto (合眾汽車), Hycan (合創汽車) and a number of other domestic OEMs for new energy vehicle models. Our Group has achieved cooperation with a number of major domestic energy storage integrators such as Sungrow Energy Storage (陽光儲能), CLOU Intelligent Energy (科陸智慧能源) and Ronghe BESS (融和元儲), and established cooperation with a number of well-known international energy storage integrators in respect of our ESS battery products, entering into the international market.

Our Group launched the WenDing ("問項") technology, and the volumetric energy density, mass energy density and driving range of batteries utilizing this technology can exceed industry average.

In June 2023, the Global Battery Alliance officially accepted our Company as one of its members.

Benefiting from our WenDing ("問項") technology, we launched 320Ah and 340Ah ESS battery products, to meet the market demands for large capacity ESS battery products. In particular, our 320Ah ESS battery product had already obtained many international certifications, such as EU TÜV certification IEC62619, North America UL certification (UL1973, UL9540A), and became the first ESS battery product with energy capacity of more than 300Ah to obtain the UL9540A certification in the industry.

ESTABLISHMENT AND DEVELOPMENT OF THE COMPANY

1. Establishment of the Company in 2017

On October 25, 2017, the Company was established as a limited liability company in the PRC with a registered capital of RMB100 million. At the time of the establishment, the shareholders of the Company were Irestal (Shanghai) Stainless Steel Pipe Co., Ltd. (瑞思拓(上海)不銹鋼管有限公司, "Irestal"), Zhejiang Tsingshan, Mr. Yu Zhaoyu (余招宇), Mr. Liu Si (劉思), Mr. Bao Zheng (包正), Mr. Jiang Sen (姜森) and REPT Technology Group Co., Ltd. (瑞科技集團有限公司, "REPT Technology"), holding 48%, 19%, 19%, 8%, 3%, 2% and 1% of the Company's then registered capital, respectively. At the time of the establishment of the Company, Irestal, Zhejiang Tsingshan and REPT Technology are limited liability companies incorporated under the laws of the PRC controlled by our Controlling Shareholders. Mr. Xiang, one of the Controlling Shareholders, has been the controlling shareholder of the Company since its date of establishment. Mr. Yu Zhaoyu is a vice president of the Company. Mr. Liu Si is a member of the management team of the Company. Mr. Jiang Sen is the president of Yongqing Technology, one of our Controlling Shareholders. Mr. Bao Zheng is an independent third party.

2. Major equity transfers and capital increases since the establishment from 2018 to 2020

Following the establishment of the Company, with a view to, among other things, (i) developing and expanding the Company's business, (ii) attracting and retaining the talents for the Group and (iii) streamlining the shareholding structure, the Company undertook several rounds of increases in registered capital and/or share transfers. Details of such major equity transfer and capital increase are summarized below:

- in January 2018, Mr. Yu Zhaoyu transferred his shareholdings in the Company, representing 9% and 7% of the Company's then registered capital, to Irestal and Dr. Cao Hui at a consideration of nil and RMB6 million, respectively; Mr. Liu Si transferred his shareholdings in the Company, representing 2% and 3% of the Company's then registered capital, to Ms. Liu Chan (劉嬋) and Dr. Cao Hui at a consideration of RMB2 million and RMB3 million, respectively; Mr. Bao Zheng transferred his shareholdings in the Company, representing 3% of the Company's then registered capital, to Dr. Hou Min at a consideration of RMB3 million. The considerations of above equity transfers were determined based on the amount of the paid-up register capital of the Company contributed by the transferors;
- in July 2018, Irestal, Zhejiang Tsingshan and REPT Technology transferred all their respective shareholdings in the Company, representing 48%, 19% and 1% of the Company's total registered capital, to Yongqing Technology at a consideration of RMB48 million, RMB19 million and RMB1 million, respectively. The considerations of above equity transfers were determined based on the amount of the paid-up register capital of the Company contributed by the transferors;

- in July 2018, the registered capital of the Company increased from RMB100 million to RMB300 million, among which RMB136 million was contributed by Yongqing Technology and RMB64 million was contributed by Shanghai Fuqin Enterprise Development Partnership (Limited Partnership) (上海孚勤企業發展合夥企業(有限合夥), "Shanghai Fuqin"), a non-wholly-owned subsidiary of Yongqing Technology;
- in June 2020, (i) Yongqing Technology, Shanghai Fuqin, Mr. Jiang Sen and Irestal transferred all or part of their respective shareholdings in the Company, representing 68.00%, 3.33%, 0.67% and 2.47% of the Company's then registered capital, to Ruitu Energy, a wholly-owned subsidiary of Yongqing Technology, at a consideration of RMB204 million, RMB10 million, RMB2 million and RMB7.4 million, respectively; and (ii) Irestal and Mr. Liu Si further transferred their remaining shareholding in the Company, representing 0.53% and 0.33% of the Company's then registered capital, to Mr. Cao Kai (曹楷) and Mr. Shen Xiangdong (沈向東), members of the management team of the Company, at the consideration of RMB1.6 million and RMB1 million respectively. The considerations of such equity transfers were determined based on the amount of the paid-up register capital of the Company contributed by the transferors.

All the above increases in registered capital and/or share transfers of the Company have been duly settled and completed. The table below sets forth the shareholding structure of the Company immediately after the increases in registered capital and share transfers listed above.

	Registered	Equity interest		
Name	capital	percentage		
	(RMB, million)	(%)		
Ruitu Energy	223.4	74.47		
Shanghai Fuqin	54	18.00		
Dr. Cao Hui	10	3.33		
Mr. Yu Zhaoyu	3	1.00		
Dr. Hou Min	3	1.00		
Mr. Liu Si	2	0.67		
Ms. Liu Chan	2	0.67		
Mr. Cao Kai	1.6	0.53		
Mr. Shen Xiangdong	1	0.33		
Total	300	100.00		

3. Subscription in the Company's registered capital by the employee shareholding platforms in August 2021

In August 2021, Ruitu Energy transferred its 0.47%, 2.00%, 4.00% and 68.00% shareholding in the Company to Wenzhou Ruili, Wenzhou Qingshan, Wenzhou Jingli and Yongqing Technology at a consideration of RMB1.4 million, RMB6 million, RMB12 million and RMB204 million, respectively. The considerations were determined based on the amount of the paid-up registered capital of the Company contributed by Ruitu Energy. Wenzhou Ruili, Wenzhou Qingshan and Wenzhou Jingli are employee shareholding platforms of the Company. For details, see "Appendix VI – Statutory and General Information."

At the same time, all the then individual shareholders of the Company, namely Dr. Cao Hui, Dr. Hou Min, Mr. Yu Zhaoyu, Ms. Liu Chan, Mr. Liu Si, Mr. Cao Kai and Mr. Shen Xiangdong transferred all their respective shareholding in the Company to Wenzhou Ruili, at a consideration of RMB10 million, RMB3 million, RMB3 million, RMB2 million, RMB2 million, RMB1.6 million and RMB1 million, respectively. In the meantime, Shanghai Fuqin also transferred all its shareholding in the Company, representing 18.00% of the Company's then registered capital, to Wenzhou Jingli at a consideration of RMB54 million. The considerations were determined based on the amount of the paid-up registered capital of the Company contributed by the transferors.

After the equity transfers mentioned above, pursuant to a shareholders' resolution of the Company dated August 16, 2021, the registered capital of the Company increased from RMB300 million to RMB1,200 million, which was subscribed and contributed by all shareholders of the Company at that time according to their respective shareholding proportions in the Company, including Yongqing Technology, Wenzhou Jingli, Wenzhou Ruili and Wenzhou Qingshan, at a consideration of RMB612 million, RMB198 million, RMB72 million and RMB18 million.

All the above increases in registered capital and/or equity transfers of the Company have duly settled and completed. The table below sets forth the shareholding structure of the Company immediately after the equity transfer and capital increase.

Name	Registered capital	Equity interest percentage
	(RMB, million)	(%)
Yongqing Technology	816	68.00
Wenzhou Jingli	264	22.00
Wenzhou Ruili	96	8.00
Wenzhou Qingshan	24	2.00
Total	1,200	100.00

4. Capital increase in November 2021

Pursuant to a shareholders' resolution of the Company dated November 22, 2021, (i) Yongqing Technology further contributed RMB1,524,444,444 to the Company, among which RMB234,146,341 was credited as registered capital and RMB1,290,298,103 was credited as capital reserve; and (ii) Wenzhou Zhuorui Energy Saving Technology Partnership (Limited Partnership) (溫州卓瑞節能技術合夥企業(有限合夥), "Wenzhou Zhuorui") contributed RMB190,555,556 to the Company, among which RMB29,268,293 was credited as registered capital and RMB161,287,263 was credited as capital reserve. Wenzhou Zhuorui is an employee shareholding platform of our Controlling Shareholders, Tsingshan Group, Yongqing Technology and their related parties.

The table below sets forth the shareholding structure of the Company immediately after the capital increase.

Name	Registered capital	Equity interest percentage
	(RMB)	(%)
Yongqing Technology	1,050,146,341	71.76
Wenzhou Jingli	264,000,000	18.04
Wenzhou Ruili	96,000,000	6.56
Wenzhou Zhuorui	29,268,293	2.00
Wenzhou Qingshan	24,000,000	1.64
Total	1,463,414,634	100.00

5. Conversion into a joint stock limited liability company in April 2022

On April 7, 2022, the Company was converted into a joint stock limited liability company, converting its total registered capital of RMB1,463,414,634 into 1,463,414,634 shares with a par value of RMB1.00 each and with its name changed to the current name of REPT BATTERO Energy Co., Ltd. (瑞浦蘭鈞能源股份有限公司).

6. Capital increase in June 2022

Pursuant to a shareholders' resolution of the Company dated June 14, 2022, Yongqing Technology further subscribed for 39,273,141 shares of the Company at a consideration of RMB460,000,000, with RMB39,273,141 credited as registered capital, and a premium of RMB420,726,859 credited as capital reserve. The consideration was determined based on the cost per share paid by Series A+ Investor.

7. Pre-IPO Investments

Series A Pre-IPO Investment

On January 30, 2022, (i) the Company, the then shareholders of the Company, and Tsingshan Group, and (ii) Qingdao SAIC and Jiaxing SAIC (together referred to as the "Series A Investors"), entered into a capital increase agreement, pursuant to which, each of Qingdao SAIC and Jiaxing SAIC agreed to subscribe for the increased registered capital of the Company.

Series A+ Pre-IPO Investment

On February 28, 2022, (i) the Company and (ii) Wenzhou Transportation Group (the "Series A+ Investor") entered into a capital increase agreement, pursuant to which, Wenzhou Transportation Group agreed to subscribe for the increased registered capital of the Company.

Series B Pre-IPO Investment

On August 11, 2022, (i) the Company and Yongqing Technology, and (ii) Tianjin Hexie Haihe, Wuhu Wenming, Pingan Investment, CNGR, CITICS Investment, Guangdong Jiarui, XCMG No. 1 Fund, Wuhan Yunshang, Wenzhou Chengyuan, Guangdong Guangxin Private Equity, Jiaxing Rongpu, Jiaxing Yuzhi, Jiaxing Aohao, Junying Changhong No. 16 Equity Investment Fund (Zibo) Partnership (Limited Partnership) (雋贏長虹十六號股權投資基金(淄博)合夥企業(有限合夥), "Junying Changhong"), Wenzhou Zhenxu, Mr. Zhang Xiangkang (張祥康), Huzhou Lianjie, Silver Saddle Fund and Zhejiang University Education Foundation (collectively, the "First Batch of Series B Investors") entered into a capital increase agreement, pursuant to which, each of the First Batch of Series B Investors agreed to subscribe for the increased registered capital of the Company.

On August 11, 2022, Junying Changhong transferred its 7,112,404 shares in the Company to Zibo Junci. As Junying Changhong had not paid the relevant consideration to the Company for its subscription of the 7,112,404 shares, such shares were transferred to Zibo Junci at nil consideration, and Zibo Junci agreed to pay the subscription consideration to the Company according to the terms under the capital increase agreement dated August 11, 2022.

On September 22, 2022, (i) the Company and Yongqing Technology, and (ii) SCGC, HOPU Orient, Foshan Manufacturing Transformation & Development Fund, Chuangyi Chengtun, Longwan Financial Holdings, Wenzhou Gongchuang, Suzhou NewMargin, Zhongyuan Hejia, Guangdong Guangxin Equity Investment, Qingdao Heaven-Sent, Xiamen Fuxinrui, Hangzhou Longqi, Lishui Xiangxi, and 3W Global I (collectively, the "Second Batch of Series B Investors," together with First Batch of Series B Investors (with Zibo Junci substituted for Junying Changhong), the "Series B Investors") entered into a capital increase agreement, pursuant to which, each of the Second Batch of Series B Investors agreed to subscribe for the increased registered capital of the Company.

On October 20, 2022, the Company, Yongqing Technology and Hangzhou Longqi entered into a supplemental agreement to the capital increase agreement dated September 22, 2022, pursuant to which the amount of increased registered capital that Hangzhou Longqi shall subscribe for was adjusted.

For details of the amount of register capital subscribed for by each of the Series A Investors, Series A+ Investor, and Series B Investors (collectively, the "**Pre-IPO Investors**") and the subscription price paid, see "– Details of The Pre-IPO Investments" below.

The consideration for the Pre-IPO Investments was determined based on arm's length negotiation between the parties with reference to, among other things, the amount of the registered capital and the capital reserve, the timing of the investment, the agreed pre-investment valuation of the Company taking into account the arm's length negotiations when the parties engaged in discussion of each round of the Pre-IPO Investments, the historical performance of the Company, and the business prospects of the Company.

The table below sets forth the shareholding structure of the Company in November 2022 immediately after the Pre-IPO Investments, the capital increase and share transfer.

	Number of	Shareholding
Name	Shares held	percentage
		(%)
Yongqing Technology	1,089,419,482	50.42
Wenzhou Jingli	264,000,000	12.22
Jiaxing SAIC	187,828,067	8.69
Wenzhou Ruili	96,000,000	4.44
Wuhu Wenming	56,899,236	2.63
Qingdao SAIC	56,285,178	2.60
Wenzhou Zhuorui	29,268,293	1.35
Wenzhou Qingshan	24,000,000	1.11
Tianjin Hexie Haihe	21,337,214	0.99
Pingan Investment	21,337,214	0.99
CNGR	21,337,214	0.99
Foshan Manufacturing Transformation &		
Development Fund	21,194,965	0.98
HOPU Orient	20,625,973	0.95
Wenzhou Chengyuan	18,442,465	0.85
Wenzhou Transportation Group	17,075,279	0.79
Longwan Financial Holdings	14,224,809	0.66
Wenzhou Gongchuang	14,224,809	0.66
Chuangyi Chengtun	14,224,809	0.66

Name	Number of Shares held	Shareholding percentage
		(%)
Zhongyuan Hejia	14,224,809	0.66
Jiaxing Yuzhi	13,157,948	0.61
Guangdong Guangxin Private Equity	12,091,088	0.56
Wenzhou Zhenxu	11,059,789	0.51
SCGC	10,668,607	0.49
Suzhou NewMargin	10,064,052	0.47
3W Global I	9,778,041	0.45
CITICS Investment	7,112,404	0.33
Guangdong Jiarui	7,112,404	0.33
XCMG No. 1 Fund	7,112,404	0.33
Jiaxing Rongpu	7,112,404	0.33
Wuhan Yunshang	7,112,404	0.33
Jiaxing Aohao	7,112,404	0.33
Zibo Junci	7,112,404	0.33
Mr. Zhang Xiangkang	7,112,404	0.33
Huzhou Lianjie	6,401,164	0.30
Qingdao Heaven-Sent	5,689,924	0.26
Lishui Xiangxi	5,689,924	0.26
Silver Saddle Fund	4,978,683	0.23
Xiamen Fuxinrui	3,911,822	0.18
Hangzhou Longqi	3,840,697	0.18
Guangdong Guangxin Equity Investment	3,200,582	0.15
Zhejiang University Education Foundation	1,422,481	0.07
Total	2,160,803,850	100.00

DETAILS OF THE PRE-IPO INVESTMENTS

Details of the Pre-IPO Investments are set out below:

								Shareholding in the	
Name of Pre-IPO Investors	Date of agreement	Number of Shares subscribed	Cost per Share ⁽¹⁾	Total consideration ⁽²⁾	Corresponding pre-subscription valuation of the Company	Corresponding pre-subscription Date on which the Total valuation of the consideration was ion ⁽²⁾ Company fully settled	Discount to the mid-point of the Offer Price Range	Company as of the Latest Practicable Date	Shareholding in the Company upon Listing
					(RMB billion)				
Series A Pre-IPO Investment Qingdao SAIC Janu	<i>tment</i> January 30, 2022	56,285,178	RMB8.88	RMB500,000,000	13.0	13.0 May 30, 2022	49.69%	2.60%	2.47%
Jiaxing SAIC	January 30, 2022	187,828,067	RMB11.71	RMB2,200,000,000	17.8	May 30, 2022	33.65%	8.69%	8.25%
Series A+ Pre-IPO Investment Wenzhou Februa Transportation Group	estment February 28, 2022	17,075,279	RMB11.71	RMB200,000,000	17.8	17.8 April 15, 2022	33.65%	0.79%	0.75%
Series B Pre-IPO Investment	tment								
Tianjin Hexie Haihe	August 11, 2022	21,337,214	RMB14.06	RMB300,000,000	24.8	August 25, 2022	20.34%	0.99%	0.94%
Wuhu Wenming	August 11, 2022	56,899,236	RMB14.06	RMB800,000,000	24.8	August 29, 2022	20.34%	2.63%	2.50%
Pingan Investment	August 11, 2022	21,337,214	RMB14.06	RMB300,000,000	24.8	24.8 August 17, 2022	20.34%	0.99%	0.94%
SCGC	September 22, 2022	10,668,607	RMB14.06	RMB150,000,000	24.8	24.8 October 13, 2022	20.34%	0.49%	0.47%
Foshan Manufacturing	September 22, 2022	21,194,965	RMB14.06	RMB298,000,000	24.8	September 30, 2022	20.34%	0.98%	0.93%
Transformation &									
Development Fund									

20.34% 0.95% 0.	0.95%	0.95% 0.99% 0.33%	0.95% 0.99% 0.33% 0.66%	0.95% 0.99% 0.33% 0.66% 0.33%	0.95% 0.99% 0.33% 0.66% 0.33%	0.95% 0.99% 0.33% 0.66% 0.33% 0.85%	0.95% 0.99% 0.33% 0.66% 0.33% 0.85% 0.61%	0.95% 0.99% 0.33% 0.66% 0.33% 0.61% 0.56%	0.95% 0.99% 0.33% 0.66% 0.33% 0.85% 0.61% 0.56%	0.95% 0.99% 0.33% 0.66% 0.33% 0.61% 0.56% 0.51%	0.95% 0.99% 0.33% 0.85% 0.61% 0.51% 0.33% 0.33%	20.34% 0.95% 20.34% 0.99% 20.34% 0.33% 20.34% 0.66% 20.34% 0.85% 20.34% 0.61% 20.34% 0.51% 20.34% 0.33% 20.34% 0.33% 20.34% 0.33% 20.34% 0.33% 20.34% 0.33% 20.34% 0.33% 20.34% 0.33% 20.34% 0.33% 20.34% 0.33% 20.34% 0.33% 20.34% 0.33% 20.34% 0.33% 20.34% 0.33% 20.34% 0.33% 20.34% 0.33% 20.34% 0.30%	20.34% 20.34% 20.34% 20.34% 20.34% 20.34% 20.34% 20.34% 20.34% 20.34% 20.34% 20.34%
ion) 24.8 October 8, 2022 20.34%	October 8, 2022 August 22, 2022	October 8, 2022 August 22, 2022 August 17, 2022	October 8, 2022 August 22, 2022 August 17, 2022 October 10, 2022	October 8, 2022 August 22, 2022 August 17, 2022 October 10, 2022 August 18, 2022	October 8, 2022 August 22, 2022 August 17, 2022 October 10, 2022 August 18, 2022 August 18, 2022	October 8, 2022 August 22, 2022 August 17, 2022 October 10, 2022 August 18, 2022 August 18, 2022 August 17, 2022	October 8, 2022 August 22, 2022 August 17, 2022 October 10, 2022 August 18, 2022 August 18, 2022 August 17, 2022 August 2022 August 2022	October 8, 2022 August 22, 2022 August 17, 2022 October 10, 2022 August 18, 2022 August 18, 2022 August 17, 2022 August 22, 2022	October 8, 2022 August 22, 2022 August 17, 2022 October 10, 2022 August 18, 2022 August 18, 2022 August 17, 2022 August 17, 2022 August 17, 2022 August 17, 2022	October 8, 2022 August 22, 2022 August 17, 2022 October 10, 2022 August 18, 2022 August 18, 2022 August 17, 2022 August 17, 2022 August 17, 2022 August 12, 2022 August 12, 2022	October 8, 2022 August 22, 2022 August 17, 2022 October 10, 2022 August 18, 2022 August 18, 2022 August 17, 2022 August 17, 2022 August 12, 2022 August 12, 2022 August 12, 2022 August 13, 2022 August 23, 2022	October 8, 2022 August 22, 2022 August 17, 2022 October 10, 2022 August 18, 2022 August 17, 2022 August 17, 2022 August 12, 2022 August 12, 2022 August 16, 2022 August 17, 2022 August 17, 2022 August 19, 2022 August 19, 2022 August 19, 2022 August 19, 2022 August 18, 2022	October 8, 2022 August 22, 2022 August 17, 2022 October 10, 2022 August 18, 2022 August 18, 2022 August 17, 2022 August 12, 2022 August 12, 2022 August 17, 2022 August 17, 2022 August 17, 2022 August 17, 2022 August 19, 2022 August 19, 2022 August 19, 2022 August 18, 2022 August 18, 2022 August 18, 2022
(RMB bill	(RMB bill)	(RMB bill)	(RMB biil)	(RMB bill	(RMB bill)	(RMB biil)	(RMB biil)	(RMB biil)	(RMB biil	(RMB biil)	(RMB bill	(RMB biil)	(RMB biil)
RMB14.06	RMB14.06 RMB14.06	RMB14.06 RMB14.06 RMB14.06	RMB14.06 RMB14.06 RMB14.06 RMB14.06	RMB14.06 RMB14.06 RMB14.06 RMB14.06 RMB14.06	RMB14.06 RMB14.06 RMB14.06 RMB14.06 RMB14.06	RMB14.06 RMB14.06 RMB14.06 RMB14.06 RMB14.06 RMB14.06	RMB14.06 RMB14.06 RMB14.06 RMB14.06 RMB14.06 RMB14.06 RMB14.06	RMB14.06 RMB14.06 RMB14.06 RMB14.06 RMB14.06 RMB14.06 RMB14.06	RMB14.06 RMB14.06 RMB14.06 RMB14.06 RMB14.06 RMB14.06 RMB14.06	RMB14.06 RMB14.06 RMB14.06 RMB14.06 RMB14.06 RMB14.06 RMB14.06 RMB14.06 RMB14.06	RMB14.06 RMB14.06 RMB14.06 RMB14.06 RMB14.06 RMB14.06 RMB14.06 RMB14.06 RMB14.06 RMB14.06	RMB14.06 RMB14.06 RMB14.06 RMB14.06 RMB14.06 RMB14.06 RMB14.06 RMB14.06 RMB14.06 RMB14.06 RMB14.06 RMB14.06 RMB14.06 RMB14.06	RMB14.06
	322	322	322 322	222 2	222 2 2 2 2 2 1 222 1	222 2	222 2 2 2 2 2 1 1 1 1 1 1 1 1 1 1 1 1 1	32	222 2 22 2 1 1 1 1 1 1 1 1 1 1 1 1 1 1 1)))))))	22 22 1 1 1 1 1 1 1 1 1 1 1 1 1 1 1 1 1	22 2 2 2 2 2 1 1 1 1 1 1 1 1 1 1 1 1 1 1	22 2 2 2 2 2 1 1 1 1 1 1
	Orient				=	tment ngtun Fund ngyuan	tment ngtun Fund ngyuan uangxin	tment ngtun Fund ngyuan uangxin	rngtun Fund Ryuan ngyuan uangxin ity	nt un uan uan gxin	nt un uan gxin	rment engtun ngyuan ngyuan nxu arui ou ang angkang ie	ent tun mud yuan agxin ii
September 22, 2022 20,625,973 RMB14.06 RMB290,000,000 24.8 October 8, 2022 20.34%	Orient September 22, 2022 20,625,973 RMB14.06 RMB290,000,000 24.8 October 8, 2022 20.34% August 11, 2022 21,337,214 RMB14.06 RMB300,000,000 24.8 August 22, 2022 20.34%	September 22, 202 20,625,973 RMB14.06 RMB290,000,000 24.8 October 8, 2022 20.34% August 11, 2022 21,337,214 RMB14.06 RMB100,000,000 24.8 August 17, 2022 20.34% August 11, 2022 7,112,404 RMB14.06 RMB100,000,000 24.8 August 17, 2022 20.34%	September 22, 2022 20,625,973 RMB14.06 RMB290,000,000 24.8 October 8, 2022 20.34% August 11, 2022 21,337,214 RMB14.06 RMB300,000,000 24.8 August 17, 2022 20.34% August 11, 2022 7,112,404 RMB14.06 RMB200,000,000 24.8 August 17, 2022 20.34% September 22, 2022 14,224,809 RMB14.06 RMB200,000,000 24.8 October 10, 2022 20.34%	September 22, 2022 20,625,973 RMB14.06 RMB290,000,000 24.8 October 8, 2022 20.34% August 11, 2022 21,337,214 RMB14.06 RMB300,000,000 24.8 August 17, 2022 20.34% August 11, 2022 7,112,404 RMB14.06 RMB200,000,000 24.8 August 17, 2022 20.34% August 11, 2022 14,224,809 RMB14.06 RMB100,000,000 24.8 October 10, 2022 20.34% August 11, 2022 7,112,404 RMB14.06 RMB100,000,000 24.8 August 18, 2022 20.34%	September 22, 2022 20,625,973 RMB14.06 RMB290,000,000 24.8 October 8, 2022 20.34% August 11, 202 21,337,214 RMB14.06 RMB300,000,000 24.8 August 12, 2022 20.34% August 11, 202 7,112,404 RMB14.06 RMB100,000,000 24.8 August 11, 2022 20.34% August 11, 202 7,112,404 RMB14.06 RMB100,000,000 24.8 August 18, 2022 20.34% August 11, 202 118,442,465 RMB14.06 RMB259,300,000 24.8 August 18, 2022 20.34%	September 22, 2022 20,625,973 RMB14.06 RMB290,000,000 24.8 August 12, 2022 20.34% August 11, 2022 7,112,404 RMB14.06 RMB100,000,000 24.8 August 17, 2022 20.34% Fund August 11, 2022 14,224,809 RMB14.06 RMB100,000,000 24.8 August 13, 2022 20.34% Fund August 11, 2022 7,112,404 RMB14.06 RMB100,000,000 24.8 August 18, 2022 20.34% ngyuan August 11, 2022 18,442,465 RMB14.06 RMB185,000,000 24.8 August 18, 2022 20.34% August 11, 2022 13,157,948 RMB14.06 RMB185,000,000 24.8 August 17, 2022 20.34%	September 22, 202 20,625,973 RMB14.06 RMB290,000,000 24.8 October 8, 2022 20.34% August 11, 2022 21,337,214 RMB14.06 RMB300,000,000 24.8 August 17, 2022 20.34% ingtun September 22, 2022 14,224,809 RMB14.06 RMB100,000,000 24.8 August 17, 2022 20.34% Fund August 11, 2022 7,112,404 RMB14.06 RMB100,000,000 24.8 August 18, 2022 20.34% ngyuan August 11, 2022 18,442,465 RMB14.06 RMB185,000,000 24.8 August 17, 2022 20.34% August 11, 2022 13,157,948 RMB14.06 RMB185,000,000 24.8 August 17, 2022 20.34% August 11, 2022 12,091,088 RMB14.06 RMB170,000,000 24.8 August 17, 2022 20.34%	September 22, 202 20,625,973 RMB14.06 RMB290,000,000 24.8 October 8, 2022 20.34% August 11, 2022 21,337,214 RMB14.06 RMB300,000,000 24.8 August 17, 2022 20.34% ingtun September 22, 2022 14,224,809 RMB14.06 RMB100,000,000 24.8 August 17, 2022 20.34% Fund August 11, 2022 7,112,404 RMB14.06 RMB100,000,000 24.8 August 18, 2022 20.34% ngyuan August 11, 2022 18,442,465 RMB14.06 RMB185,000,000 24.8 August 18, 2022 20.34% August 11, 2022 13,157,948 RMB14.06 RMB185,000,000 24.8 August 17, 2022 20.34% Inty August 11, 2022 12,091,088 RMB14.06 RMB170,000,000 24.8 August 22, 2022 20.34%	September 22, 2022 20,625,973 RMB14.06 RMB290,000,000 24.8 August 22, 2022 20.34% August 11, 2022 7,112,404 RMB14.06 RMB100,000,000 24.8 August 17, 2022 20.34% Ingtun September 22, 202 14,224,809 RMB14.06 RMB100,000,000 24.8 August 17, 2022 20.34% Fund August 11, 2022 7,112,404 RMB14.06 RMB100,000,000 24.8 August 18, 2022 20.34% Ingyuan August 11, 2022 13,442,465 RMB14.06 RMB185,000,000 24.8 August 18, 2022 20.34% August 11, 2022 13,157,948 RMB14.06 RMB185,000,000 24.8 August 17, 2022 20.34% Iny August 11, 2022 12,091,088 RMB14.06 RMB170,000,000 24.8 August 12, 2022 20.34% Inx August 11, 2022 12,091,088 RMB14.06 RMB175,500,000 24.8 August 12, 2022 20.34%	September 22, 2022 20,625,973 RMB14.06 RMB290,000,000 24.8 August 22, 2022 20.34% August 11, 2022 21,337,214 RMB14.06 RMB100,000,000 24.8 August 17, 2022 20.34% an September 22, 2022 14,224,809 RMB14.06 RMB100,000,000 24.8 August 17, 2022 20.34% an August 11, 2022 14,224,809 RMB14.06 RMB100,000,000 24.8 August 18, 2022 20.34% an August 11, 2022 18,442,465 RMB14.06 RMB1850,000,000 24.8 August 18, 2022 20.34% August 11, 2022 13,157,948 RMB14.06 RMB185,000,000 24.8 August 17, 2022 20.34% August 11, 2022 12,091,088 RMB14.06 RMB170,000,000 24.8 August 12, 2022 20.34% August 11, 2022 11,059,789 RMB14.06 RMB165,500,000 24.8 August 12, 2022 20.34% August 11, 2022 11,124,04 RMB14.06 RMB100,000,000 24.8 August 12, 2022 20.34%	September 22, 2022 20,625,973 RMB14.06 RMB290,000,000 24.8 August 22, 2022 20.34% August 11, 2022 7,112,404 RMB14.06 RMB300,000,000 24.8 August 22, 2022 20.34% an September 22, 2022 7,112,404 RMB14.06 RMB100,000,000 24.8 August 17, 2022 20.34% ada August 11, 2022 7,112,404 RMB14.06 RMB100,000,000 24.8 August 18, 2022 20.34% August 11, 2022 18,442,465 RMB14.06 RMB185,000,000 24.8 August 18, 2022 20.34% August 11, 2022 13,157,948 RMB14.06 RMB185,000,000 24.8 August 17, 2022 20.34% august 11, 2022 12,091,088 RMB14.06 RMB170,000,000 24.8 August 12, 2022 20.34% August 11, 2022 7,112,404 RMB14.06 RMB165,500,000 24.8 August 12, 2022 20.34% August 11, 2022 7,112,404 RMB14.06 RMB100,000,000 24.8 August 12, 2022 20.34% August 11, 2022 7,112,404 RM	Reprendent 22, 2022 20,625,973 RMB14.06 RMB290,000,000 24.8 Actober 8, 2022 20,34% August 11, 2022 21,337,214 RMB14.06 RMB100,000,000 24.8 August 17, 2022 20,34% Fund August 11, 2022 14,112,404 RMB14.06 RMB100,000,000 24.8 August 17, 2022 20,34% Fund August 11, 2022 14,224,809 RMB14.06 RMB100,000,000 24.8 August 18, 2022 20,34% nguan August 11, 2022 13,112,404 RMB14.06 RMB185,000,000 24.8 August 18, 2022 20,34% nxu August 11, 2022 13,157,948 RMB14.06 RMB170,000,000 24.8 August 17, 2022 20,34% nxu August 11, 2022 11,059,789 RMB14.06 RMB100,000,000 24.8 August 17, 2022 20,34% nxu August 11, 2022 11,12,404 RMB14.06 RMB100,000,000 24.8 August 12, 2022 20,34% nu August 11, 2022 7,112,404 RMB14.06 RMB100,000,000 24.8	September 22, 2022 20,655,973 RMB14.06 RMB290,000,000 24.8 August 22, 2022 20.34% rment August 11, 2022 7,112,404 RMB14.06 RMB100,000,000 24.8 August 17, 2022 20.34% Fund August 11, 2022 7,112,404 RMB14.06 RMB100,000,000 24.8 August 17, 2022 20.34% ngum September 22, 2022 14,224,809 RMB14.06 RMB100,000,000 24.8 August 17, 2022 20.34% ngum August 11, 2022 13,157,948 RMB14.06 RMB100,000,000 24.8 August 18, 2022 20.34% naugxi 11, 2022 13,157,948 RMB14.06 RMB170,000,000 24.8 August 17, 2022 20.34% nxu August 11, 2022 11,059,789 RMB14.06 RMB170,000,000 24.8 August 12, 2022 20.34% nxu August 11, 2022 11,059,789 RMB14.06 RMB100,000,000 24.8 August 12, 2022 20.34% nxu August 11, 2022 11,12404 RMB14.06 RMB100,000,000 24.8
	August 11, 2022 21,337,214 RMB14.06 RMB300,000,000 24.8 August 22, 2022 20.34% 0.99%	August 11, 2022 21,337,214 RMB14.06 RMB300,000,000 24.8 August 17, 2022 20.34% 0.99% August 11, 2022 7,112,404 RMB14.06 RMB100,000,000 24.8 August 17, 2022 20.34% 0.33%	August 11, 2022 21,337,214 RMB14.06 RMB300,000,000 24.8 August 22, 2022 20.34% 0.99% August 11, 2022 7,112,404 RMB14.06 RMB100,000,000 24.8 August 17, 2022 20.34% 0.33% September 22, 2022 14,224,809 RMB14.06 RMB200,000,000 24.8 October 10, 2022 20.34% 0.66%	August 11, 2022 21,337,214 RMB14.06 RMB300,000,000 24.8 August 12, 2022 20.34% 0.99% August 11, 2022 7,112,404 RMB14.06 RMB100,000,000 24.8 August 17, 2022 20.34% 0.33% September 22, 2022 14,224,809 RMB14.06 RMB100,000,000 24.8 August 18, 2022 20.34% 0.66% August 11, 2022 7,112,404 RMB14.06 RMB100,000,000 24.8 August 18, 2022 20.34% 0.33%	August 11, 2022 21,337,214 RMB14.06 RMB300,000,000 24.8 August 22, 2022 20.34% 0.99% August 11, 2022 7,112,404 RMB14.06 RMB100,000,000 24.8 August 17, 2022 20.34% 0.33% August 11, 2022 14,224,809 RMB14.06 RMB100,000,000 24.8 August 18, 2022 20.34% 0.66% In August 11, 2022 18,442,465 RMB14.06 RMB259,300,000 24.8 August 18, 2022 20.34% 0.85%	August 11, 2022 21,337,214 RMB14.06 RMB300,000,000 24.8 August 22, 2022 20.34% 0.99% tment August 11, 2022 7,112,404 RMB14.06 RMB100,000,000 24.8 August 17, 2022 20.34% 0.66% Fund August 11, 2022 7,112,404 RMB14.06 RMB100,000,000 24.8 August 18, 2022 20.34% 0.65% ngyuan August 11, 2022 18,442,465 RMB14.06 RMB159,300,000 24.8 August 18, 2022 20.34% 0.85% August 11, 2022 13,157,948 RMB14.06 RMB185,000,000 24.8 August 17, 2022 20.34% 0.61%	August 11, 2022 21,337,214 RMB14.06 RMB300,000,000 24.8 August 17, 2022 20.34% 0.99% tment August 11, 2022 7,112,404 RMB14.06 RMB100,000,000 24.8 August 17, 2022 20.34% 0.53% Fund August 11, 2022 7,112,404 RMB14.06 RMB100,000,000 24.8 August 18, 2022 20.34% 0.66% ngyuan August 11, 2022 13,157,948 RMB14.06 RMB185,000,000 24.8 August 17, 2022 20.34% 0.85% august 11, 2022 13,157,948 RMB14.06 RMB185,000,000 24.8 August 17, 2022 20.34% 0.61% August 11, 2022 13,157,948 RMB14.06 RMB170,000,000 24.8 August 17, 2022 20.34% 0.61%	August 11, 2022 21,337,214 RMB14.06 RMB300,000,000 24.8 August 22, 2022 20.34% 0.99% tment August 11, 2022 7,112,404 RMB14.06 RMB100,000,000 24.8 August 17, 2022 20.34% 0.66% Fund August 11, 2022 7,112,404 RMB14.06 RMB100,000,000 24.8 August 18, 2022 20.34% 0.66% ngyuan August 11, 2022 18,442,465 RMB14.06 RMB1600,000,000 24.8 August 18, 2022 20.34% 0.85% August 11, 2022 13,157,948 RMB14.06 RMB185,000,000 24.8 August 17, 2022 20.34% 0.61% Individual results August 11, 2022 12,091,088 RMB14.06 RMB170,000,000 24.8 August 17, 2022 20.34% 0.56%	August 11, 2022 21,337,214 RMB14.06 RMB300,000,000 24.8 August 22, 2022 20.34% 0.99% tment August 11, 2022 7,112,404 RMB14.06 RMB100,000,000 24.8 August 17, 2022 20.34% 0.66% Fund August 11, 2022 7,112,404 RMB14.06 RMB100,000,000 24.8 August 18, 2022 20.34% 0.66% Rund August 11, 2022 18,442,465 RMB14.06 RMB185,000,000 24.8 August 18, 2022 20.34% 0.61% August 11, 2022 13,157,948 RMB14.06 RMB185,000,000 24.8 August 17, 2022 20.34% 0.61% Iny August 11, 2022 12,091,088 RMB14.06 RMB170,000,000 24.8 August 22, 2022 20.34% 0.56% iny August 11, 2022 11,059,789 RMB14.06 RMB155,500,000 24.8 August 12, 2022 20.34% 0.51%	August 11, 2022 21,337,214 RMB14.06 RMB300,000,000 24.8 August 12, 2022 20.34% 0.99% an August 11, 2022 7,112,404 RMB14.06 RMB100,000,000 24.8 August 17, 2022 20.34% 0.56% an August 11, 2022 14,224,809 RMB14.06 RMB100,000,000 24.8 August 18, 2022 20.34% 0.66% an August 11, 2022 13,157,948 RMB14.06 RMB185,000,000 24.8 August 18, 2022 20.34% 0.61% august 11, 2022 13,157,948 RMB14.06 RMB170,000,000 24.8 August 17, 2022 20.34% 0.56% gxin August 11, 2022 12,091,088 RMB14.06 RMB170,000,000 24.8 August 12, 2022 20.34% 0.56% August 11, 2022 11,059,789 RMB14.06 RMB165,500,000 24.8 August 12, 2022 20.34% 0.51% August 11, 2022 11,2404 RMB14.06 RMB100,000,000 24.8 August 15, 2022 20.34% 0.51%	August 11, 2022 21,337,214 RMB14.06 RMB300,000,000 24.8 August 22, 2022 20.34% 0.99% an August 11, 2022 7,112,404 RMB14.06 RMB100,000,000 24.8 August 17, 2022 20.34% 0.56% an August 11, 2022 14,224,809 RMB14.06 RMB100,000,000 24.8 August 18, 2022 20.34% 0.66% ann August 11, 2022 13,157,948 RMB14.06 RMB155,000,000 24.8 August 13, 2022 20.34% 0.61% gxin August 11, 2022 13,157,948 RMB14.06 RMB185,000,000 24.8 August 17, 2022 20.34% 0.51% August 11, 2022 12,091,088 RMB14.06 RMB170,000,000 24.8 August 12, 2022 20.34% 0.55% August 11, 2022 11,059,789 RMB14.06 RMB100,000,000 24.8 August 12, 2022 20.34% 0.51% August 11, 2022 1,112,404 RMB14.06 RMB100,000,000 24.8 August 16, 2022 20.34% 0.53% August 11, 2022	August 11, 2022 21,337,214 RMB14.06 RMB300,000,000 24.8 August 22, 2022 20,34% 0.99% ringtun September 22, 2022 7,112,404 RMB14.06 RMB100,000,000 24.8 August 17, 2022 20,34% 0.09% Fund August 11, 2022 7,112,404 RMB14.06 RMB100,000,000 24.8 August 18, 2022 20,34% 0.05% ngyuan August 11, 2022 1,4224,80 RMB14.06 RMB10,000,000 24.8 August 18, 2022 20,34% 0.05% august 11, 2022 13,157,948 RMB14.06 RMB155,000,000 24.8 August 13, 2022 20,34% 0.55% ity August 11, 2022 12,091,088 RMB14.06 RMB155,000,000 24.8 August 12, 2022 20,34% 0.55% ity August 11, 2022 11,059,789 RMB14.06 RMB160,000,000 24.8 August 12, 2022 20,34% 0.51% ity August 11, 2022 11,12,404 RMB14.06 RMB160,000,000 24.8 August 17, 2022 20,34% 0.53%	August 11, 2022 21,337,214 RMB14.06 RMB300,000,000 24.8 August 12, 2022 20.34% 0.99% Fund August 11, 2022 7,112,404 RMB14.06 RMB100,000,000 24.8 August 17, 2022 20.34% 0.59% Fund August 11, 2022 7,112,404 RMB14.06 RMB100,000,000 24.8 August 13, 2022 20.34% 0.66% ngyuan August 11, 2022 1,12,404 RMB14.06 RMB100,000,000 24.8 August 18, 2022 20.34% 0.66% agust 11, 2022 13,157,948 RMB14.06 RMB160,000,000 24.8 August 13, 2022 20.34% 0.56% iny August 11, 2022 11,059,789 RMB14.06 RMB160,000,000 24.8 August 12, 2022 20.34% 0.56% and August 11, 2022 111,2404 RMB14.06 RMB160,000,000 24.8 August 12, 2022 20.34% 0.51% August 11, 2022 1,112,404 RMB14.06 RMB100,000,000 24.8 August 13, 2022 20.34% 0.33% A
nt August 11, 2022 7,112,404 RMB14.06 RMB100,000,000 24.8 August 17, 2022 20.34% 0.33% an September 22, 2022 14,224,809 RMB14.06 RMB100,000,000 24.8 August 18, 2022 20.34% 0.66% an August 11, 2022 13,157,948 RMB14.06 RMB185,000,000 24.8 August 17, 2022 20.34% 0.51% gxin August 11, 2022 13,157,948 RMB14.06 RMB185,000,000 24.8 August 17, 2022 20.34% 0.51% august 11, 2022 12,091,088 RMB14.06 RMB170,000,000 24.8 August 12, 2022 20.34% 0.55% August 11, 2022 11,059,789 RMB14.06 RMB100,000,000 24.8 August 16, 2022 20.34% 0.51% August 11, 2022 7,112,404 RMB14.06 RMB100,000,000 24.8 August 16, 2022 20.34% 0.51% August 11, 2022 7,112,404 RMB14.06 RMB100,000,000 24.8 August 17, 2022 20.34% 0.33% August 11, 2022	and September 22, 2022 14,224,809 RMB14.06 RMB200,000,000 24.8 August 18, 2022 20.34% 0.66% and August 11, 2022 7,112,404 RMB14.06 RMB100,000,000 24.8 August 18, 2022 20.34% 0.65% gxin August 11, 2022 13,157,948 RMB14.06 RMB185,000,000 24.8 August 17, 2022 20.34% 0.61% gxin August 11, 2022 12,091,088 RMB14.06 RMB170,000,000 24.8 August 12, 2022 20.34% 0.56% August 11, 2022 11,059,789 RMB14.06 RMB100,000,000 24.8 August 16, 2022 20.34% 0.51% August 11, 2022 7,112,404 RMB14.06 RMB100,000,000 24.8 August 16, 2022 20.34% 0.33% August 11, 2022 7,112,404 RMB14.06 RMB100,000,000 24.8 August 17, 2022 20.34% 0.33% August 11, 2022 7,112,404 RMB14.06 RMB100,000,000 24.8 August 17, 2022 20.34% 0.33%	Ind August 11, 2022 7,112,404 RMB14.06 RMB100,000,000 24.8 August 18, 2022 20.34% 0.33% uan August 11, 2022 18,442,465 RMB14.06 RMB185,000,000 24.8 August 17, 2022 20.34% 0.61% gxin August 11, 2022 13,157,948 RMB14.06 RMB185,000,000 24.8 August 12, 2022 20.34% 0.51% August 11, 2022 11,059,789 RMB14.06 RMB155,500,000 24.8 August 12, 2022 20.34% 0.51% August 11, 2022 7,112,404 RMB14.06 RMB100,000,000 24.8 August 16, 2022 20.34% 0.33% August 11, 2022 7,112,404 RMB14.06 RMB100,000,000 24.8 August 23, 2022 20.34% 0.33% August 11, 2022 7,112,404 RMB14.06 RMB100,000,000 24.8 August 23, 2022 20.34% 0.33%	uan August 11, 2022 18,442,465 RMB14.06 RMB259,300,000 24.8 August 18, 2022 20.34% 0.85% August 11, 2022 13,157,948 RMB14.06 RMB185,000,000 24.8 August 17, 2022 20.34% 0.61% August 11, 2022 12,091,088 RMB14.06 RMB170,000,000 24.8 August 12, 2022 20.34% 0.51% August 11, 2022 7,112,404 RMB14.06 RMB100,000,000 24.8 August 16, 2022 20.34% 0.33% August 11, 2022 7,112,404 RMB14.06 RMB100,000,000 24.8 August 23, 2022 20.34% 0.33% August 11, 2022 7,112,404 RMB14.06 RMB100,000,000 24.8 August 23, 2022 20.34% 0.33%	gxin August 11, 2022 13,157,948 RMB14.06 RMB170,000,000 24.8 August 17, 2022 20.34% 0.61% adgust 11, 2022 11,059,789 RMB14.06 RMB155,500,000 24.8 August 12, 2022 20.34% 0.51% August 11, 2022 7,112,404 RMB14.06 RMB100,000,000 24.8 August 16, 2022 20.34% 0.33% August 11, 2022 7,112,404 RMB14.06 RMB100,000,000 24.8 August 13, 2022 20.34% 0.33% August 11, 2022 7,112,404 RMB14.06 RMB100,000,000 24.8 August 23, 2022 20.34% 0.33%	gxin August 11, 2022 12,091,088 RMB14.06 RMB170,000,000 24.8 August 12, 2022 20.34% 0.56% August 11, 2022 7,112,404 RMB14.06 RMB100,000,000 24.8 August 16, 2022 20.34% 0.51% August 11, 2022 7,112,404 RMB14.06 RMB100,000,000 24.8 August 23, 2022 20.34% 0.33% August 11, 2022 7,112,404 RMB14.06 RMB100,000,000 24.8 August 17, 2022 20.34% 0.33%	August 11, 2022 11,059,789 RMB14.06 RMB100,000,000 24.8 August 12, 2022 20.34% 0.51% August 11, 2022 7,112,404 RMB14.06 RMB100,000,000 24.8 August 16, 2022 20.34% 0.33% August 11, 2022 7,112,404 RMB14.06 RMB100,000,000 24.8 August 17, 2022 20.34% 0.33% August 11, 2022 7,112,404 RMB14.06 RMB100,000,000 24.8 August 17, 2022 20.34% 0.33%	August 11, 2022 11,059,789 RMB14.06 RMB165,500,000 24.8 August 12, 2022 20.34% 0.51% August 11, 2022 7,112,404 RMB14.06 RMB100,000,000 24.8 August 16, 2022 20.34% 0.33% August 11, 2022 7,112,404 RMB14.06 RMB100,000,000 24.8 August 17, 2022 20.34% 0.33%	August 11, 2022 7,112,404 RMB14.06 RMB100,000,000 24.8 August 16, 2022 20.34% 0.33% August 11, 2022 7,112,404 RMB14.06 RMB100,000,000 24.8 August 17, 2022 20.34% 0.33% August 11, 2022 7,112,404 RMB14.06 RMB100,000,000 24.8 August 17, 2022 20.34% 0.33%	August 11, 2022 7,112,404 RMB14.06 RMB100,000,000 24.8 August 23, 2022 20.34% 0.33% g August 11, 2022 7,112,404 RMB14.06 RMB100,000,000 24.8 August 17, 2022 20.34% 0.33%	August 11, 2022 7,112,404 RMB14.06 RMB100,000,000 24.8 August 17, 2022 20.34% 0.33%		August 11, 2022 7,112,404 RMB14.06 RMB100,000,000 24.8 August 13, 2022 20.34% 0.33% angkang August 11, 2022 7,112,404 RMB14.06 RMB100,000,000 24.8 August 19, 2022 20.34% 0.33% ie August 11, 2022 6,401,164 RMB14.06 RMB90,000,000 24.8 August 18, 2022 20.34% 0.30%	August 11, 2022 7,112,404 RMB14.06 RMB100,000,000 24.8 August 13, 2022 20.34% 0.33% angkang August 11, 2022 7,112,404 RMB14.06 RMB100,000,000 24.8 August 19, 2022 20.34% 0.33% ie August 11, 2022 6,401,164 RMB14.06 RMB70,000,000 24.8 August 18, 2022 20.34% 0.30% Fund August 11, 2022 4,978,683 RMB14.06 RMB70,000,000 24.8 August 18, 2022 20.34% 0.23%
tment August 11, 2022 7,112,404 RMB14.06 RMB10,0000,000 24.8 August 17, 2022 20.34% 0.33% engtun September 22, 2022 14,224,809 RMB14.06 RMB100,000,000 24.8 August 18, 2022 20.34% 0.66% ngyuan August 11, 2022 7,112,404 RMB14.06 RMB100,000,000 24.8 August 18, 2022 20.34% 0.56% ngyuan August 11, 2022 13,157,948 RMB14.06 RMB185,000,000 24.8 August 17, 2022 20.34% 0.61% uangxin August 11, 2022 12,091,088 RMB14.06 RMB170,000,000 24.8 August 12, 2022 20.34% 0.55% nxu August 11, 2022 7,112,404 RMB14.06 RMB100,000,000 24.8 August 12, 2022 20.34% 0.51% nu August 11, 2022 7,112,404 RMB14.06 RMB100,000,000 24.8 August 12, 2022 20.34% 0.33% ang August 11, 2022 7,112,404 RMB100,000,000 24.8 August 17, 2022 20.34%	rngtun September 22, 2022 14,224,809 RMB14.06 RMB200,000,000 24.8 October 10, 2022 20.34% 0.66% Fund August 11, 2022 7,112,404 RMB14.06 RMB100,000,000 24.8 August 18, 2022 20.34% 0.85% ngyuan August 11, 2022 13,157,948 RMB14.06 RMB185,000,000 24.8 August 17, 2022 20.34% 0.61% nangxin August 11, 2022 13,157,948 RMB14.06 RMB170,000,000 24.8 August 12, 2022 20.34% 0.56% ity nxu August 11, 2022 11,059,789 RMB14.06 RMB155,500,000 24.8 August 16, 2022 20.34% 0.51% nxu August 11, 2022 7,112,404 RMB14.06 RMB100,000,000 24.8 August 16, 2022 20.34% 0.53% nu August 11, 2022 7,112,404 RMB14.06 RMB100,000,000 24.8 August 17, 2022 20.34% 0.33% nu August 11, 2022 7,112,404 RMB14.06 RMB100,000,000 24.8 Augu	Fund August 11, 2022 7,112,404 RMB14.06 RMB100,000,000 24.8 August 18, 2022 20.34% 0.33% ngyuan August 11, 2022 18,442,465 RMB14.06 RMB150,000,000 24.8 August 13, 2022 20.34% 0.85% auangxin August 11, 2022 13,157,948 RMB14.06 RMB170,000,000 24.8 August 12, 2022 20.34% 0.56% ity nxu August 11, 2022 11,059,789 RMB14.06 RMB160,000,000 24.8 August 12, 2022 20.34% 0.51% ou August 11, 2022 7,112,404 RMB14.06 RMB100,000,000 24.8 August 16, 2022 20.34% 0.33% ou August 11, 2022 7,112,404 RMB14.06 RMB100,000,000 24.8 August 23, 2022 20.34% 0.33% ou August 11, 2022 7,112,404 RMB14.06 RMB100,000,000 24.8 August 17, 2022 20.34% 0.33% ou August 11, 2022 7,112,404 RMB14.06 RMB100,000,000 24.8 August 17, 20	ngyuan August 11, 2022 18,442,465 RMB14.06 RMB259,300,000 24.8 August 18, 2022 20.34% 0.85% uangxin August 11, 202 13,157,948 RMB14.06 RMB170,000,000 24.8 August 17, 2022 20.34% 0.61% ity nxu August 11, 2022 11,059,789 RMB14.06 RMB1600,000,000 24.8 August 12, 2022 20.34% 0.51% arui August 11, 2022 7,112,404 RMB14.06 RMB100,000,000 24.8 August 17, 2022 20.34% 0.33% ang August 11, 2022 7,112,404 RMB14.06 RMB100,000,000 24.8 August 17, 2022 20.34% 0.33% ang August 11, 2022 7,112,404 RMB14.06 RMB100,000,000 24.8 August 17, 2022 20.34% 0.33% b August 11, 2022 7,112,404 RMB14.06 RMB100,000,000 24.8 August 17, 2022 20.34% 0.33% c August 11, 2022 7,112,404 RMB14.06 RMB100,000,000 24.8 August 17, 202	August 11, 2022 13,157,948 RMB14.06 RMB185,000,000 24.8 August 17, 2022 20.34% 0.61% uangxin August 11, 2022 12,091,088 RMB14.06 RMB170,000,000 24.8 August 12, 2022 20.34% 0.56% ity nxu August 11, 2022 11,059,789 RMB14.06 RMB165,500,000 24.8 August 12, 2022 20.34% 0.51% nu August 11, 2022 7,112,404 RMB14.06 RMB100,000,000 24.8 August 17, 2022 20.34% 0.33% ang August 11, 2022 7,112,404 RMB14.06 RMB100,000,000 24.8 August 17, 2022 20.34% 0.33% August 11, 2022 7,112,404 RMB14.06 RMB100,000,000 24.8 August 17, 2022 20.34% 0.33% August 11, 2022 7,112,404 RMB14.06 RMB100,000,000 24.8 September 2, 2022 20.34% 0.33%	uangxin August 11, 2022 12,091,088 RMB14.06 RMB170,000,000 24.8 August 12, 2022 20.34% 0.56% ity nxu August 11, 2022 11,059,789 RMB14.06 RMB100,000,000 24.8 August 12, 2022 20.34% 0.51% ou August 11, 2022 7,112,404 RMB14.06 RMB100,000,000 24.8 August 17, 2022 20.34% 0.33% ang August 11, 2022 7,112,404 RMB14.06 RMB100,000,000 24.8 August 17, 2022 20.34% 0.33% August 11, 2022 7,112,404 RMB14.06 RMB100,000,000 24.8 August 17, 2022 20.34% 0.33% August 11, 2022 7,112,404 RMB14.06 RMB100,000,000 24.8 September 2, 2022 20.34% 0.33%	ity nxu August 11, 2022 11,059,789 RMB14.06 RMB155,500,000 24.8 August 12, 2022 20.34% 0.51% arui August 11, 2022 7,112,404 RMB14.06 RMB100,000,000 24.8 August 23, 2022 20.34% 0.33% ang August 11, 2022 7,112,404 RMB14.06 RMB100,000,000 24.8 August 17, 2022 20.34% 0.33% August 11, 2022 7,112,404 RMB14.06 RMB100,000,000 24.8 September 2, 2022 20.34% 0.33%	nxu August 11, 2022 11,059,789 RMB14.06 RMB155,500,000 24.8 August 12, 2022 20.34% 0.51% arui August 11, 2022 7,112,404 RMB14.06 RMB100,000,000 24.8 August 13, 2022 20.34% 0.33% ang August 11, 2022 7,112,404 RMB14.06 RMB100,000,000 24.8 August 17, 2022 20.34% 0.33% August 11, 2022 7,112,404 RMB14.06 RMB100,000,000 24.8 August 17, 2022 20.34% 0.33% August 11, 2022 7,112,404 RMB14.06 RMB100,000,000 24.8 September 2, 2022 20.34% 0.33%	arui August 11, 2022 7,112,404 RMB14.06 RMB100,000,000 24.8 August 16, 2022 20.34% 0.33% ou August 11, 2022 7,112,404 RMB14.06 RMB100,000,000 24.8 August 17, 2022 20.34% 0.33% ang August 11, 2022 7,112,404 RMB14.06 RMB100,000,000 24.8 September 2, 2022 20.34% 0.33% or August 11, 2022 7,112,404 RMB14.06 RMB100,000,000 24.8 September 2, 2022 20.34% 0.33%	bu August 11, 2022 7,112,404 RMB14.06 RMB100,000,000 24.8 August 23, 2022 20.34% 0.33% ang August 11, 2022 7,112,404 RMB14.06 RMB100,000,000 24.8 August 17, 2022 20.34% 0.33% 0.33% August 11, 2022 7,112,404 RMB14.06 RMB100,000,000 24.8 September 2, 2022 20.34% 0.33%	ang August 11, 2022 7,112,404 RMB14.06 RMB100,000,000 24.8 August 17, 2022 20.34% 0.33% o August 11, 2022 7,112,404 RMB14.06 RMB100,000,000 24.8 September 2, 2022 20.34% 0.33%	August 11, 2022 7,112,404 RMB14.06 RMB100,000,000 24.8 September 2, 2022 20.34% 0.33%	angkang August 11, 2022 7,112,404 RMB14.06 RMB90,000,000 24.8 August 19, 2022 20.34% 0.33% ie August 11, 2022 6,401,164 RMB14.06 RMB90,000,000 24.8 August 18, 2022 20.34% 0.30%	angkang August 11, 2022 7,112,404 RMB14.06 RMB100,000,000 24.8 August 19, 2022 20.34% 0.33% ie August 11, 2022 6,401,164 RMB14.06 RMB70,000,000 24.8 August 18, 2022 20.34% 0.33% Fund August 11, 2022 4,978,683 RMB14.06 RMB70,000,000 24.8 August 18, 2022 20.34% 0.23%
tment August 11, 2022 7,112,404 RMB14,06 RMB100,000,000 24.8 August 17, 2022 20.34% 0.33% Fund August 11, 2022 14,224,809 RMB14,06 RMB100,000,000 24.8 August 18, 2022 20.34% 0.66% Fund August 11, 2022 17,112,404 RMB14,06 RMB100,000,000 24.8 August 18, 2022 20.34% 0.66% nangxin August 11, 2022 13,157,948 RMB14,06 RMB185,000,000 24.8 August 17, 2022 20.34% 0.51% ity August 11, 2022 11,059,789 RMB14,06 RMB155,500,000 24.8 August 12, 2022 20.34% 0.51% inv August 11, 2022 11,12404 RMB14,06 RMB100,000,000 24.8 August 12, 2022 20.34% 0.51% out August 11, 2022 7,112,404 RMB14,06 RMB100,000,000 24.8 August 13, 2022 20.34% 0.53% out August 11, 2022 7,112,404 RMB14,06 RMB100,000,000 24.8 August 17, 2022 <t< td=""><td>ringtum September 22, 2022 14,224,809 RMB14.06 RMB200,000,000 24.8 August 18, 2022 20.34% 0.66% Fund August 11, 2022 7,112,404 RMB14.06 RMB100,000,000 24.8 August 18, 2022 20.34% 0.65% ngyuan August 11, 2022 18,42,465 RMB14.06 RMB185,000,000 24.8 August 17, 2022 20.34% 0.61% nungxin August 11, 2022 13,157,948 RMB14.06 RMB185,000,000 24.8 August 17, 2022 20.34% 0.61% ity August 11, 2022 11,059,789 RMB14.06 RMB160,000,000 24.8 August 12, 2022 20.34% 0.51% arui August 11, 2022 7,112,404 RMB100,000,000 24.8 August 17, 2022 20.34% 0.33% ang August 11, 2022 7,112,404 RMB100,000,000 24.8 August 17, 2022 20.34% 0.33% August 11, 2022 7,112,404 RMB100,000,000 24.8 August 17, 2022 20.34% 0.33% August 11, 2022</td><td>Fund August 11, 2022 7,112,404 RMB14.06 RMB100,000,000 24.8 August 18, 2022 20.34% 0.33% ngyuan August 11, 2022 18,442,465 RMB14.06 RMB160,000,000 24.8 August 13, 2022 20.34% 0.61% uangxin August 11, 2022 13,157,948 RMB14.06 RMB170,000,000 24.8 August 17, 2022 20.34% 0.56% ity nxu August 11, 2022 11,059,789 RMB14.06 RMB155,500,000 24.8 August 12, 2022 20.34% 0.51% nxu August 11, 2022 7,112,404 RMB14.06 RMB100,000,000 24.8 August 16, 2022 20.34% 0.53% nu August 11, 2022 7,112,404 RMB14.06 RMB100,000,000 24.8 August 17, 2022 20.34% 0.33% nu August 11, 2022 7,112,404 RMB14.06 RMB100,000,000 24.8 August 17, 2022 20.34% 0.33% nu August 11, 2022 7,112,404 RMB14.06 RMB100,000,000 24.8 August 17, 20</td><td>ngyuan August 11, 2022 18,442,465 RMB14.06 RMB259,300,000 24.8 August 18, 2022 20.34% 0.85% auangxin August 11, 2022 13,157,948 RMB14.06 RMB185,000,000 24.8 August 17, 2022 20.34% 0.61% ity axu August 11, 2022 11,059,789 RMB14.06 RMB160,000,000 24.8 August 12, 2022 20.34% 0.55% ou August 11, 2022 7,112,404 RMB14.06 RMB100,000,000 24.8 August 16, 2022 20.34% 0.33% ou August 11, 2022 7,112,404 RMB14.06 RMB100,000,000 24.8 August 17, 2022 20.34% 0.33% ou August 11, 2022 7,112,404 RMB14.06 RMB100,000,000 24.8 August 17, 2022 20.34% 0.33% ou August 11, 2022 7,112,404 RMB14.06 RMB100,000,000 24.8 August 17, 2022 20.34% 0.33% ou August 11, 2022 7,112,404 RMB14.06 RMB100,000,000 24.8 August 13, 2022</td><td>August 11, 2022 13,157,948 RMB14.06 RMB185,000,000 24.8 August 17, 2022 20.34% 0.61% ity August 11, 2022 12,091,088 RMB14.06 RMB170,000,000 24.8 August 12, 2022 20.34% 0.56% ity nxu August 11, 2022 11,059,789 RMB14.06 RMB1600,000,000 24.8 August 12, 2022 20.34% 0.51% ou August 11, 2022 7,112,404 RMB14.06 RMB100,000,000 24.8 August 17, 2022 20.34% 0.33% ang August 11, 2022 7,112,404 RMB14.06 RMB100,000,000 24.8 August 17, 2022 20.34% 0.33% August 11, 2022 7,112,404 RMB14.06 RMB100,000,000 24.8 August 17, 2022 20.34% 0.33% August 11, 2022 7,112,404 RMB14.06 RMB100,000,000 24.8 August 31, 2022 20.34% 0.33% August 11, 2022 7,112,404 RMB14.06 RMB100,000,000 24.8 August 31, 2022 20.34% 0.33%</td><td>ity nxu August 11, 2022 11,059,789 RMB14.06 RMB100,000,000 24.8 August 22, 2022 20.34% 0.56% arui August 11, 2022 7,112,404 RMB14.06 RMB100,000,000 24.8 August 17, 2022 20.34% 0.33% ang August 11, 2022 7,112,404 RMB14.06 RMB100,000,000 24.8 August 17, 2022 20.34% 0.33% ang August 11, 2022 7,112,404 RMB14.06 RMB100,000,000 24.8 September 2, 2022 20.34% 0.33% August 11, 2022 7,112,404 RMB14.06 RMB100,000,000 24.8 August 17, 2022 20.34% 0.33% August 11, 2022 7,112,404 RMB14.06 RMB100,000,000 24.8 August 17, 2022 20.34% 0.33% August 11, 2022 7,112,404 RMB14.06 RMB100,000,000 24.8 August 31, 2022 20.34% 0.33%</td><td>ity nxu August 11, 2022 11,059,789 RMB14.06 RMB155,500,000 24.8 August 12, 2022 20.34% 0.51% 24.8 August 12, 2022 20.34% 0.33% 24.8 August 11, 2022 7,112,404 RMB14.06 RMB100,000,000 24.8 August 17, 2022 20.34% 0.33% 24.8 August 17, 2022 20.34% 0.33% 24.8 August 11, 2022 7,112,404 RMB14.06 RMB100,000,000 24.8 September 2, 2022 20.34% 0.33% 24.8 August 11, 2022 7,112,404 RMB14.06 RMB100,000,000 24.8 August 31, 2022 20.34% 0.33% 24.8 August 11, 2022 20.34% 0.33%</td><td>nxu August 11, 2022 11,059,789 RMB14.06 RMB155,500,000 24.8 August 12, 2022 20.34% 0.51% arui August 11, 2022 7,112,404 RMB14.06 RMB100,000,000 24.8 August 15, 2022 20.34% 0.33% ang August 11, 2022 7,112,404 RMB14.06 RMB100,000,000 24.8 August 17, 2022 20.34% 0.33% August 11, 2022 7,112,404 RMB14.06 RMB100,000,000 24.8 September 2, 2022 20.34% 0.33% August 11, 2022 7,112,404 RMB14.06 RMB100,000,000 24.8 August 31, 2022 20.34% 0.33%</td><td>arui August 11, 2022 7,112,404 RMB14.06 RMB100,000,000 24.8 August 16, 2022 20.34% 0.33% ou August 11, 2022 7,112,404 RMB14.06 RMB100,000,000 24.8 August 17, 2022 20.34% 0.33% on August 11, 2022 7,112,404 RMB14.06 RMB100,000,000 24.8 September 2, 2022 20.34% 0.33% on August 11, 2022 7,112,404 RMB14.06 RMB100,000,000 24.8 August 31, 2022 20.34% 0.33% on August 11, 2022 7,112,404 RMB14.06 RMB100,000,000 24.8 August 31, 2022 20.34% 0.33%</td><td>ou August 11, 2022 7,112,404 RMB14.06 RMB100,000,000 24.8 August 17, 2022 20.34% 0.33% ang August 11, 2022 7,112,404 RMB14.06 RMB100,000,000 24.8 August 17, 2022 20.34% 0.33% August 11, 2022 7,112,404 RMB14.06 RMB100,000,000 24.8 August 31, 2022 20.34% 0.33%</td><td>ang August 11, 2022 7,112,404 RMB14.06 RMB100,000,000 24.8 August 17, 2022 20.34% 0.33% August 11, 2022 7,112,404 RMB14.06 RMB100,000,000 24.8 September 2, 2022 20.34% 0.33% August 11, 2022 7,112,404 RMB14.06 RMB100,000,000 24.8 August 31, 2022 20.34% 0.33%</td><td>August 11, 2022 7,112,404 RMB14.06 RMB100,000,000 24.8 September 2, 2022 20.34% 0.33% august 11, 2022 7,112,404 RMB14.06 RMB100,000,000 24.8 August 31, 2022 20.34% 0.33%</td><td>August 11, 2022 6,401,164 RMB14.06 RMB90,000,000 24.8 August 18, 2022 20.34% 0.30%</td><td>August 11, 2022 6,401,164 RMB14.06 RMB70,000,000 24.8 August 18, 2022 20.34% 0.30% August 11, 2022 4,978,683 RMB14.06 RMB70,000,000 24.8 August 18, 2022 20.34% 0.23%</td></t<>	ringtum September 22, 2022 14,224,809 RMB14.06 RMB200,000,000 24.8 August 18, 2022 20.34% 0.66% Fund August 11, 2022 7,112,404 RMB14.06 RMB100,000,000 24.8 August 18, 2022 20.34% 0.65% ngyuan August 11, 2022 18,42,465 RMB14.06 RMB185,000,000 24.8 August 17, 2022 20.34% 0.61% nungxin August 11, 2022 13,157,948 RMB14.06 RMB185,000,000 24.8 August 17, 2022 20.34% 0.61% ity August 11, 2022 11,059,789 RMB14.06 RMB160,000,000 24.8 August 12, 2022 20.34% 0.51% arui August 11, 2022 7,112,404 RMB100,000,000 24.8 August 17, 2022 20.34% 0.33% ang August 11, 2022 7,112,404 RMB100,000,000 24.8 August 17, 2022 20.34% 0.33% August 11, 2022 7,112,404 RMB100,000,000 24.8 August 17, 2022 20.34% 0.33% August 11, 2022	Fund August 11, 2022 7,112,404 RMB14.06 RMB100,000,000 24.8 August 18, 2022 20.34% 0.33% ngyuan August 11, 2022 18,442,465 RMB14.06 RMB160,000,000 24.8 August 13, 2022 20.34% 0.61% uangxin August 11, 2022 13,157,948 RMB14.06 RMB170,000,000 24.8 August 17, 2022 20.34% 0.56% ity nxu August 11, 2022 11,059,789 RMB14.06 RMB155,500,000 24.8 August 12, 2022 20.34% 0.51% nxu August 11, 2022 7,112,404 RMB14.06 RMB100,000,000 24.8 August 16, 2022 20.34% 0.53% nu August 11, 2022 7,112,404 RMB14.06 RMB100,000,000 24.8 August 17, 2022 20.34% 0.33% nu August 11, 2022 7,112,404 RMB14.06 RMB100,000,000 24.8 August 17, 2022 20.34% 0.33% nu August 11, 2022 7,112,404 RMB14.06 RMB100,000,000 24.8 August 17, 20	ngyuan August 11, 2022 18,442,465 RMB14.06 RMB259,300,000 24.8 August 18, 2022 20.34% 0.85% auangxin August 11, 2022 13,157,948 RMB14.06 RMB185,000,000 24.8 August 17, 2022 20.34% 0.61% ity axu August 11, 2022 11,059,789 RMB14.06 RMB160,000,000 24.8 August 12, 2022 20.34% 0.55% ou August 11, 2022 7,112,404 RMB14.06 RMB100,000,000 24.8 August 16, 2022 20.34% 0.33% ou August 11, 2022 7,112,404 RMB14.06 RMB100,000,000 24.8 August 17, 2022 20.34% 0.33% ou August 11, 2022 7,112,404 RMB14.06 RMB100,000,000 24.8 August 17, 2022 20.34% 0.33% ou August 11, 2022 7,112,404 RMB14.06 RMB100,000,000 24.8 August 17, 2022 20.34% 0.33% ou August 11, 2022 7,112,404 RMB14.06 RMB100,000,000 24.8 August 13, 2022	August 11, 2022 13,157,948 RMB14.06 RMB185,000,000 24.8 August 17, 2022 20.34% 0.61% ity August 11, 2022 12,091,088 RMB14.06 RMB170,000,000 24.8 August 12, 2022 20.34% 0.56% ity nxu August 11, 2022 11,059,789 RMB14.06 RMB1600,000,000 24.8 August 12, 2022 20.34% 0.51% ou August 11, 2022 7,112,404 RMB14.06 RMB100,000,000 24.8 August 17, 2022 20.34% 0.33% ang August 11, 2022 7,112,404 RMB14.06 RMB100,000,000 24.8 August 17, 2022 20.34% 0.33% August 11, 2022 7,112,404 RMB14.06 RMB100,000,000 24.8 August 17, 2022 20.34% 0.33% August 11, 2022 7,112,404 RMB14.06 RMB100,000,000 24.8 August 31, 2022 20.34% 0.33% August 11, 2022 7,112,404 RMB14.06 RMB100,000,000 24.8 August 31, 2022 20.34% 0.33%	ity nxu August 11, 2022 11,059,789 RMB14.06 RMB100,000,000 24.8 August 22, 2022 20.34% 0.56% arui August 11, 2022 7,112,404 RMB14.06 RMB100,000,000 24.8 August 17, 2022 20.34% 0.33% ang August 11, 2022 7,112,404 RMB14.06 RMB100,000,000 24.8 August 17, 2022 20.34% 0.33% ang August 11, 2022 7,112,404 RMB14.06 RMB100,000,000 24.8 September 2, 2022 20.34% 0.33% August 11, 2022 7,112,404 RMB14.06 RMB100,000,000 24.8 August 17, 2022 20.34% 0.33% August 11, 2022 7,112,404 RMB14.06 RMB100,000,000 24.8 August 17, 2022 20.34% 0.33% August 11, 2022 7,112,404 RMB14.06 RMB100,000,000 24.8 August 31, 2022 20.34% 0.33%	ity nxu August 11, 2022 11,059,789 RMB14.06 RMB155,500,000 24.8 August 12, 2022 20.34% 0.51% 24.8 August 12, 2022 20.34% 0.33% 24.8 August 11, 2022 7,112,404 RMB14.06 RMB100,000,000 24.8 August 17, 2022 20.34% 0.33% 24.8 August 17, 2022 20.34% 0.33% 24.8 August 11, 2022 7,112,404 RMB14.06 RMB100,000,000 24.8 September 2, 2022 20.34% 0.33% 24.8 August 11, 2022 7,112,404 RMB14.06 RMB100,000,000 24.8 August 31, 2022 20.34% 0.33% 24.8 August 11, 2022 20.34% 0.33%	nxu August 11, 2022 11,059,789 RMB14.06 RMB155,500,000 24.8 August 12, 2022 20.34% 0.51% arui August 11, 2022 7,112,404 RMB14.06 RMB100,000,000 24.8 August 15, 2022 20.34% 0.33% ang August 11, 2022 7,112,404 RMB14.06 RMB100,000,000 24.8 August 17, 2022 20.34% 0.33% August 11, 2022 7,112,404 RMB14.06 RMB100,000,000 24.8 September 2, 2022 20.34% 0.33% August 11, 2022 7,112,404 RMB14.06 RMB100,000,000 24.8 August 31, 2022 20.34% 0.33%	arui August 11, 2022 7,112,404 RMB14.06 RMB100,000,000 24.8 August 16, 2022 20.34% 0.33% ou August 11, 2022 7,112,404 RMB14.06 RMB100,000,000 24.8 August 17, 2022 20.34% 0.33% on August 11, 2022 7,112,404 RMB14.06 RMB100,000,000 24.8 September 2, 2022 20.34% 0.33% on August 11, 2022 7,112,404 RMB14.06 RMB100,000,000 24.8 August 31, 2022 20.34% 0.33% on August 11, 2022 7,112,404 RMB14.06 RMB100,000,000 24.8 August 31, 2022 20.34% 0.33%	ou August 11, 2022 7,112,404 RMB14.06 RMB100,000,000 24.8 August 17, 2022 20.34% 0.33% ang August 11, 2022 7,112,404 RMB14.06 RMB100,000,000 24.8 August 17, 2022 20.34% 0.33% August 11, 2022 7,112,404 RMB14.06 RMB100,000,000 24.8 August 31, 2022 20.34% 0.33%	ang August 11, 2022 7,112,404 RMB14.06 RMB100,000,000 24.8 August 17, 2022 20.34% 0.33% August 11, 2022 7,112,404 RMB14.06 RMB100,000,000 24.8 September 2, 2022 20.34% 0.33% August 11, 2022 7,112,404 RMB14.06 RMB100,000,000 24.8 August 31, 2022 20.34% 0.33%	August 11, 2022 7,112,404 RMB14.06 RMB100,000,000 24.8 September 2, 2022 20.34% 0.33% august 11, 2022 7,112,404 RMB14.06 RMB100,000,000 24.8 August 31, 2022 20.34% 0.33%	August 11, 2022 6,401,164 RMB14.06 RMB90,000,000 24.8 August 18, 2022 20.34% 0.30%	August 11, 2022 6,401,164 RMB14.06 RMB70,000,000 24.8 August 18, 2022 20.34% 0.30% August 11, 2022 4,978,683 RMB14.06 RMB70,000,000 24.8 August 18, 2022 20.34% 0.23%
tment August 11, 2022 7,112,404 RMB14.06 RMB100,000,000 24.8 August 17, 2022 20.34% 0.33% ringtum September 22, 2022 14,224,809 RMB14.06 RMB100,000,000 24.8 August 18, 2022 20.34% 0.66% ringtum August 11, 2022 7,112,404 RMB14.06 RMB185,000,000 24.8 August 18, 2022 20.34% 0.66% anagxin August 11, 2022 13,157,948 RMB14.06 RMB185,000,000 24.8 August 17, 2022 20.34% 0.61% iny August 11, 2022 11,059,789 RMB14.06 RMB170,000,000 24.8 August 12, 2022 20.34% 0.51% iny August 11, 2022 11,12404 RMB14.06 RMB160,000,000 24.8 August 12, 2022 20.34% 0.51% ani August 11, 2022 7,112,404 RMB14.06 RMB100,000,000 24.8 August 17, 2022 20.34% 0.53% ang August 11, 2022 7,112,404 RMB14.06 RMB100,000,000 24.8 August 17, 2022	ringtum September 22, 2022 14,224,809 RMB14.06 RMB200,000,000 24.8 August 18, 2022 20.34% 0.66% Fund August 11, 2022 7,112,404 RMB14.06 RMB100,000,000 24.8 August 18, 2022 20.34% 0.65% ngyuan August 11, 2022 13,157,948 RMB14.06 RMB185,000,000 24.8 August 17, 2022 20.34% 0.61% nxu August 11, 2022 12,091,088 RMB14.06 RMB170,000,000 24.8 August 17, 2022 20.34% 0.56% ity nxu August 11, 2022 11,059,789 RMB14.06 RMB160,000,000 24.8 August 12, 2022 20.34% 0.51% ou August 11, 2022 7,112,404 RMB14.06 RMB100,000,000 24.8 August 17, 2022 20.34% 0.51% ou August 11, 2022 7,112,404 RMB14.06 RMB100,000,000 24.8 August 17, 2022 20.34% 0.33% ou August 11, 2022 7,112,404 RMB14.06 RMB100,000,000 24.8 August 17	Fund August 11, 2022 7,112,404 RMB14.06 RMB100,000 24.8 August 18, 2022 20.34% 0.33% ngyuan August 11, 2022 18,42,465 RMB14.06 RMB155,000 24.8 August 17, 2022 20.34% 0.61% uangxin August 11, 2022 13,157,948 RMB14.06 RMB170,000,000 24.8 August 17, 2022 20.34% 0.56% ity nxu August 11, 2022 11,059,789 RMB14.06 RMB160,000,000 24.8 August 12, 2022 20.34% 0.51% ou August 11, 2022 7,112,404 RMB14.06 RMB100,000,000 24.8 August 12, 2022 20.34% 0.53% ou August 11, 2022 7,112,404 RMB14.06 RMB100,000,000 24.8 August 17, 2022 20.34% 0.33% ou August 11, 2022 7,112,404 RMB14.06 RMB100,000,000 24.8 August 17, 2022 20.34% 0.33% ou August 11, 2022 7,112,404 RMB14.06 RMB100,000,000 24.8 August 13, 2022	ngyuan August 11, 2022 18,442,465 RMB14.06 RMB155,300,000 24.8 August 18, 2022 20.34% 0.85% uangxin August 11, 2022 13,157,948 RMB14.06 RMB165,000,000 24.8 August 17, 2022 20.34% 0.56% ity August 11, 2022 12,091,088 RMB14.06 RMB170,000,000 24.8 August 12, 2022 20.34% 0.56% iny August 11, 2022 7,112,404 RMB14.06 RMB100,000,000 24.8 August 16, 2022 20.34% 0.51% ou August 11, 2022 7,112,404 RMB14.06 RMB100,000,000 24.8 August 17, 2022 20.34% 0.33% ou August 11, 2022 7,112,404 RMB14.06 RMB100,000,000 24.8 August 17, 2022 20.34% 0.33% ou August 11, 2022 7,112,404 RMB14.06 RMB100,000,000 24.8 August 17, 2022 20.34% 0.33% ou August 11, 2022 7,112,404 RMB14.06 RMB100,000,000 24.8 August 31, 2022 20.	August 11, 2022 13,157,948 RMB14.06 RMB185,000,000 24.8 August 17, 2022 20.34% 0.61% iny August 11, 2022 12,091,088 RMB14.06 RMB170,000,000 24.8 August 22, 2022 20.34% 0.56% iny nxu August 11, 2022 11,059,789 RMB14.06 RMB100,000,000 24.8 August 12, 2022 20.34% 0.51% arui August 11, 2022 7,112,404 RMB14.06 RMB100,000,000 24.8 August 17, 2022 20.34% 0.33% ang August 11, 2022 7,112,404 RMB14.06 RMB100,000,000 24.8 August 17, 2022 20.34% 0.33% August 11, 2022 7,112,404 RMB14.06 RMB100,000,000 24.8 August 17, 2022 20.34% 0.33% August 11, 2022 7,112,404 RMB14.06 RMB100,000,000 24.8 August 31, 2022 20.34% 0.33% August 11, 2022 7,112,404 RMB14.06 RMB100,000,000 24.8 August 31, 2022 20.34% 0.33% Au	ity nxu August 11, 2022 11,059,789 RMB14.06 RMB155,500,000 24.8 August 22, 2022 20.34% 0.51% nxu August 11, 2022 7,112,404 RMB14.06 RMB100,000,000 24.8 August 13, 2022 20.34% 0.33% nxu August 11, 2022 7,112,404 RMB14.06 RMB100,000,000 24.8 August 17, 2022 20.34% 0.33% nxu August 11, 2022 7,112,404 RMB14.06 RMB100,000,000 24.8 August 17, 2022 20.34% 0.33% nxu August 11, 2022 7,112,404 RMB14.06 RMB100,000,000 24.8 August 31, 2022 20.34% 0.33% nxu August 11, 2022 7,112,404 RMB14.06 RMB100,000,000 24.8 August 31, 2022 20.34% 0.33% nxu August 11, 2022 7,112,404 RMB14.06 RMB100,000,000 24.8 August 31, 2022 20.34% 0.33% nxu August 11, 2022 7,112,404 RMB14.06 RMB100,000,000 24.8 August 31, 2022 20.34% 0.33% nxu August 11, 2022 7,112,404 RMB14.06 RMB100,000,000 24.8 August 19, 2022 20.34% 0.33%	ity arui August 11, 2022 11,059,789 RMB14.06 RMB155,500,000 24.8 August 12, 2022 20.34% 0.51% arui August 11, 2022 7,112,404 RMB14.06 RMB100,000,000 24.8 August 17, 2022 20.34% 0.33% ang August 11, 2022 7,112,404 RMB14.06 RMB100,000,000 24.8 August 17, 2022 20.34% 0.33% ang August 11, 2022 7,112,404 RMB14.06 RMB100,000,000 24.8 September 2, 2022 20.34% 0.33% angkang August 11, 2022 7,112,404 RMB14.06 RMB100,000,000 24.8 August 31, 2022 20.34% 0.33% angkang August 11, 2022 7,112,404 RMB14.06 RMB100,000,000 24.8 August 19, 2022 20.34% 0.33%	nxu August 11, 2022 11,059,789 RMB14.06 RMB155,500,000 24.8 August 12, 2022 20.34% 0.51% arui August 11, 2022 7,112,404 RMB14.06 RMB100,000,000 24.8 August 15, 2022 20.34% 0.33% ang August 11, 2022 7,112,404 RMB14.06 RMB100,000,000 24.8 August 17, 2022 20.34% 0.33% August 11, 2022 7,112,404 RMB14.06 RMB100,000,000 24.8 September 2, 2022 20.34% 0.33% August 11, 2022 7,112,404 RMB14.06 RMB100,000,000 24.8 August 31, 2022 20.34% 0.33% angkang August 11, 2022 7,112,404 RMB14.06 RMB100,000,000 24.8 August 13, 2022 20.34% 0.33%	arui August 11, 2022 7,112,404 RMB14.06 RMB100,000,000 24.8 August 16, 2022 20.34% 0.33% on ang August 11, 2022 7,112,404 RMB14.06 RMB100,000,000 24.8 August 17, 2022 20.34% 0.33% on August 11, 2022 7,112,404 RMB14.06 RMB100,000,000 24.8 September 2, 2022 20.34% 0.33% on August 11, 2022 7,112,404 RMB14.06 RMB100,000,000 24.8 August 31, 2022 20.34% 0.33% on angkang August 11, 2022 7,112,404 RMB14.06 RMB100,000,000 24.8 August 19, 2022 20.34% 0.33% on 33%	ang August 11, 2022 7,112,404 RMB14.06 RMB100,000,000 24.8 August 23, 2022 20.34% 0.33% ang August 11, 2022 7,112,404 RMB14.06 RMB100,000,000 24.8 August 17, 2022 20.34% 0.33% 0.33% August 11, 2022 7,112,404 RMB14.06 RMB100,000,000 24.8 August 31, 2022 20.34% 0.33% angkang August 11, 2022 7,112,404 RMB14.06 RMB100,000,000 24.8 August 19, 2022 20.34% 0.33% 0.33%	ang August 11, 2022 7,112,404 RMB14.06 RMB100,000,000 24.8 August 17, 2022 20.34% 0.33% (3.3%) August 11, 2022 7,112,404 RMB14.06 RMB100,000,000 24.8 August 31, 2022 20.34% 0.33% angkang August 11, 2022 7,112,404 RMB14.06 RMB100,000,000 24.8 August 19, 2022 20.34% 0.33%	August 11, 2022 7,112,404 RMB14.06 RMB100,000,000 24.8 September 2, 2022 20.34% 0.33% angkang August 11, 2022 7,112,404 RMB14.06 RMB100,000,000 24.8 August 19, 2022 20.34% 0.33% angkang August 11, 2022 7,112,404 RMB14.06 RMB100,000,000 24.8 August 19, 2022 20.34% 0.33%		August 11, 202 4,978,683 RMB14.06 RMB70,000,000 24.8 August 18, 2022 20.34% 0.23%

tareholding in the Company		0.62%	0.62%	0.62%	0.44%	0.43%	0.25%	0.25%	0.17%	0.17%	0.14%
Shareholding in the Company as of the Latest Shareholding in Practicable the Company Date upon Listing		%99.0	0.66%	0.66%	0.47%	0.45%	0.26%	0.26%	0.18%	0.18%	0.15%
Discount to the mid-point of the Offer Price Range		20.34%	20.34%	20.34%	20.34%	20.34%	20.34%	20.34%	20.34%	20.34%	20.34%
Corresponding pre-subscription Date on which the valuation of the consideration was Company fully settled		24.8 September 28, 2022	24.8 September 26, 2022	October 8, 2022	October 12, 2022	November 8, 2022	September 30, 2022	October 8, 2022	September 27, 2022	October 19, 2022	September 27, 2022
Corresponding pre-subscription valuation of the Company	(RMB billion)	24.8	24.8	24.8	24.8	24.8	24.8	24.8	24.8	24.8	24.8
Total consideration (2)		RMB200,000,000	RMB200,000,000	RMB200,000,000	RMB141,500,000	US\$20,000,000	RMB80,000,000	RMB80,000,000	RMB55,000,000	RMB54,000,000	RMB45,000,000
Cost per Share ⁽¹⁾		RMB14.06	RMB14.06	RMB14.06	RMB14.06	RMB14.06	RMB14.06	RMB14.06	RMB14.06	RMB14.06	RMB14.06
Number of Shares subscribed		14,224,809	14,224,809	14,224,809	10,064,052	9,778,041	5,689,924	5,689,924	3,911,822	3,840,697	3,200,582
Date of agreement		September 22, 2022	September 22, 2022	September 22, 2022	September 22, 2022	September 22, 2022	September 22, 2022	September 22, 2022	September 22, 2022	September 22, 2022	September 22, 2022
Name of Pre-IPO Investors		Longwan Financial Holdings	Wenzhou Gongchuang	Zhongyuan Hejia	Suzhou NewMargin	3W Global I	Qingdao Heaven-Sent	Lishui Xiangxi	Xiamen Fuxinrui	Hangzhou Longqi	Guangdong Guangxin Equity Investment

Notes:

- The cost per Share is calculated by dividing the consideration paid by each Pre-IPO Investors by the number of Shares subscribed for by each Pre-IPO Investor.
- The total consideration represents the amount paid by each Pre-IPO Investor for subscription of the Shares. Under the Pre-IPO Investment, each Pre-IPO Investor also contributed an amount to the Company which was credited as capital reserve of the Company. For details, see "– 7. Pre-IPO Investments" above. (2)
- On August 11, 2022, Junying Changhong transferred its 7,112,404 shares in the Company to Zibo Junci. For details, see "-7. Pre-IPO Investments" above. (3)

The Company received proceeds of an aggregate amount of approximately RMB8.5 billion from the Pre-IPO Investments, which shall be utilized by the Company for expansion of production capacity of its principal business, capital expenditure, operations, sales and supplement of working capital. As at the Latest Practicable Date, approximately RMB2.8 billion of the proceeds raised by the Company from the Pre-IPO Investments had not been utilized.

The Directors were of the view that the Company would benefit from the capital raised through the Pre-IPO Investments, the Pre-IPO Investors' knowledge and experience, and the endorsement of the Company's performance, strength and prospects reflected by the Pre-IPO Investments.

The Shares held by the Pre-IPO Investors are not subject to any lock-up pursuant to the terms of the Pre-IPO Investments. However, according to the PRC Company Law, the Pre-IPO Investors shall not transfer their Shares in the Company within one year from the Listing Date.

The Pre-IPO Investors were granted certain special rights, including veto right in the general meeting and board meeting, right of first refusal, tag-along right, preemptive right, anti-dilution right, information right, liquidation preference right, right of most favored treatment, and redemption right (the "Special Rights"). In addition, Yongqing Technology, Tsingshan Group and the Company have undertaken to the Series B Investors that the market capitalization of the Company calculated based on the offer price multiplied by the total number of issued shares of the Company immediately prior to its initial public offering (the "Pre-IPO Target Market Capitalization") shall be no less than the pre-agreed amount set out in the shareholders' agreement. Yongqing Technology, Tsingshan Group, the Company and the Series B Investors further agreed that, if there is a material change in the industry in which the Company operates, capital market conditions or other situations as agreed among the aforementioned parties, the Pre-IPO Target Market Capitalization may be adjusted accordingly by consent of the parties.

Except for the redemption right as described below, all the other Special Rights or undertaking with respect to the Pre-IPO Target Market Capitalization calculated based on the low end of the indicative Offer Price range will be terminated or otherwise fulfilled upon Listing, and all Special Rights other than the redemption right as described below shall resume to be exercisable automatically upon (i) the relevant regulatory authorities reject the listing application; (ii) the listing application is returned or is ultimately disapproved by the relevant regulatory authorities; or (iii) the Company fails to achieve the initial public offering of the H Shares on the Hong Kong Stock Exchange within 12 months after the listing application is approved.

Redemption Right

Pursuant to the shareholders' agreement, each Series A Investor and Series B Investor is given the redemption right to, upon the occurrence of specified redemption events, request that Yongqing Technology, a Controlling Shareholder of the Company purchase the Shares such investor then holds at the specified purchase price. Such redemption events include: (a) the Company could not complete the listing on the Hong Kong Stock Exchange, listing on the Shanghai Stock Exchange or listing on the Shenzhen Stock Exchange by December 31, 2025; or (b) the Company fails to complete all necessary formalities for the listing and circulation of the Domestic Unlisted Shares held by such investor (where applicable) within 12 months after the Listing (except when such investor chooses not to apply for full circulation, or the Pre-IPO Investor fails to provide necessary materials for application of full circulation). The purchase price per Domestic Unlisted Share will be determined according to the following formula:

Cost per share paid \times (1+8%×n) – D

"n" equals to the cumulative number of days between the date of settlement of the subscription price by such investor and the date of receipt of the repurchase amount by such investor divided by 365; and "D" equals to the dividend or bonus paid by the Company to such investor in respect of such Domestic Unlisted Share from the date of settlement of the subscription price by such investor in respect of such Domestic Unlisted Share to the date of receipt of the repurchase amount by such investor.

The redemption right to request that Yongqing Technology purchase the Domestic Unlisted Shares each Series A Investor and Series B Investor then holds at the specified purchase price remains effective and exercisable by the Series A Investors and Series B Investors.

Following the Listing, the share capital of the Company will comprise H Shares and Domestic Unlisted Shares. Whereas H Shares will be freely transferable on the Hong Kong Stock Exchange after the Listing, Domestic Unlisted Shares which are not converted into H Shares are not tradeable publicly. As such, our Shareholders who hold Domestic Unlisted Shares upon Listing, if unable to convert such Shares into H Shares, are subject to significantly different risks relating to the lack of liquidity of such Domestic Unlisted Shares they invested in, compared to investors in the Global Offering who invest in H Shares. The redemption right to request that Yongqing Technology, a Controlling Shareholder of the Company, shall purchase the Domestic Unlisted Shares was retained to cater for such risks which investors in the Global Offering are not subject to. In addition, Yongqing Technology bears the corresponding purchase obligation, and such purchase will not be funded by the Company. Therefore, the Company considers that such redemption right does not fall within Guidance Letter HKEx-GL43-12 issued in October 2012 and updated in July 2013 and March 2017 by the Hong Kong Stock Exchange and can survive the Listing.

On the basis that (i) the consideration for each of the Pre-IPO Investments was settled at least 28 clear days prior to the date of the Company's Submission, and (ii) the Special Rights and undertakings granted under the shareholders' agreement to the Pre-IPO Investors will be terminated or otherwise fulfilled upon Listing (save for the redemption right to request that Yongqing Technology, a Controlling Shareholder of the Company, shall purchase the Domestic Unlisted Shares each Pre-IPO Investor then holds at the specified purchase price, which does not fall within Guidance Letter HKEx-GL43-12 issued in October 2012 and updated in July 2013 and March 2017 by the Hong Kong Stock Exchange as described above), the Joint Sponsors have confirmed that, the Pre-IPO Investments are in compliance with the Interim Guidance on Pre-IPO Investments issued by the Hong Kong Stock Exchange in January 2012 and updated in March 2017, the Guidance Letter HKEx-GL43-12 issued by the Hong Kong Stock Exchange in October 2012 and updated in July 2013 and March 2017, and the Guidance Letter HKEx-GL44-12 issued by the Hong Kong Stock Exchange in October 2012 and updated in March 2017.

As advised by the PRC legal advisers to the Company, the Company has complied with applicable PRC laws and regulations in material respects in relation to the changes of shareholdings (including the Pre-IPO Investments) as set out above.

Background of the Pre-IPO Investors

Set out below are the background of the Pre-IPO Investors based on information available to us:

Name of	of	Pre-IPO
Investo	rs	

Background

Qingdao SAIC

A limited partnership established in the PRC, the general partners of which are Shanghai Shangqi Investment Management Partnership (Limited Partnership) (上海尚碩投資 管理合夥企業(有限合夥), "Shangqi Capital") and Shanghai Saic Hengxu Capital Co., Ltd (上海上汽恒旭投資管理有限公 司), "SAIC Hengxu") and the fund manager of which is Shangqi Capital. As of the Latest Practicable Date, Shangqi Capital and SAIC Hengxu held approximately 0.02% partnership interests in Qingdao SAIC, respectively. The general partner of Shangqi Capital is Shanghai Qiyuan Business Consulting Co., Ltd. (上海頎元商務諮詢有限公司, "Shanghai Qiyuan"), and Shanghai Qiyuan is ultimately controlled by Mr. Feng Ji (馮戟). The largest limited partner of Qingdao SAIC is SAIC Motor Corporation Limited (上海汽車集團股份有限公 司), a company listed on the Shanghai Stock Exchange, stock code: 600104), which held approximately 99.63% partnership interests in Qingdao SAIC as of the Latest Practicable Date. Qingdao SAIC focuses on investments in the automotive industry chain and its related fields, including but not limited to intelligent networking, energy, sharing, smart manufacturing and new materials.

Name of Pre-IPO Investors

Background

Jiaxing SAIC

A limited partnership established in the PRC, the general partner and fund manager of which is Shangqi Capital, which held approximately 0.10% partnership interests in Jiaxing SAIC as of the Latest Practicable Date, and the largest limited partner of which is Qingdao SAIC, which held 49.95% partnership interests in Jiaxing SAIC. No other limited partners held 30% or more partnership interests in Jiaxing SAIC as of the Latest Practicable Date. Jiaxing SAIC is an investment fund established solely for the purpose of investing in the Group.

Wenzhou Transportation Group A limited liability company established in the PRC, which is wholly owned by the Wenzhou Municipal People's Government State-owned Assets Supervision and Administration Commission (溫州市人民政府國有資產監督管理委員會). Wenzhou Transportation Group primarily focuses on road passenger transport services operations and urban public transportation.

Tianjin Hexie Haihe

A limited partnership established in the PRC, the general partner of which is Tianjin Yuhui Management Consulting Co., Ltd. (天津煜輝管理諮詢有限公司, "Tianjin Yuhui"), which held approximately 0.015% partnership interests in Tianjin Hexie Haihe as of the Latest Practicable Date. Tianjin Yuhui is wholly owned by Tianjin Chenhui Investment Co.. Ltd. (天津宸輝投資管理有限公司, Management "Tianjin Chenhui"). The largest shareholder of Tianjin Chenhui is Cui Guangfu (崔廣福), holding 20% equity interests in Tianjin Chenhui as of the Latest Practicable Date. The fund manager of Tianjin Hexie Haihe is Tianjin Chenhui. The largest limited partner of Tianjin Hexie Haihe is Yiwu Hexie Jinhong Equity Investment Partnership (Limited (義烏和諧錦弘股權投資合夥企業(有限合夥)), Partnership) which held approximately 99.97% partnership interests in Tianjin Hexie Haihe as of the Latest Practicable Date. Tianjin Hexie Haihe is an equity investment fund which principally focuses on investments in advanced manufacturing and new energy industries.

Name of Pre-IPO Investors

Background

Wuhu Wenming

A limited partnership established in the PRC, the general partner and fund manager of which is Beijing Wenming Investment Fund Management Co., Ltd. (北京聞名投資基金管理有限公司, "Beijing Wenming"), which held 0.1% partnership interests in Wuhu Wenming as of the Latest Practicable Date. Beijing Wenming is ultimately controlled by Hou Changqing (侯長青). The only limited partner of Wuhu Wenming is Hebei Yangyuan Zhihui Beverage Co., Ltd. (河北養元智匯飲品股份有限公司, a company listed on the Shanghai Stock Exchange, stock code: 603156), which held 99.9% partnership interests in Wuhu Wenming as of the Latest Practicable Date. Wuhu Wenming is an investment fund which principally focuses on investments in semiconductor, new energy and technology industries.

Pingan Investment

A limited partnership established in the PRC, the general partner and fund manager of which is Ping An Capital Co., Ltd. (平安資本有限責任公司, "Ping An Capital"), which held 0.02% partnership interests in Pingan Investment as of the Latest Practicable Date. Ping An Capital is an indirectly wholly owned subsidiary of Ping An Insurance (Group) Company of China, Ltd. (中國平安保險(集團)股份有限公司, a company listed on the Hong Kong Stock Exchange, stock code: 2318, and a company listed on the Shanghai Stock Exchange, stock code: 601318). Ping An Insurance (Group) Company of China, Ltd. is a leading integrated financial services company, and Ping An Capital is the core equity investment platform of Ping An Insurance (Group) Company of China, Ltd., focusing on investments in high-end manufacturing, energy conservation and environmental protection, medical and health, modern technology and services, and consumer sectors. Pingan Investment is an investment fund managed by Ping An Capital.

Name of Pre-IPO Investors

Background

SCGC

A limited liability company established in the PRC, and its controlling shareholder is the State-owned Assets Supervision and Administration Commission of the People's Government of Shenzhen Municipal (深圳市人民政府國有資 產監督管理委員會), and no other shareholders hold or control 30% or more equity interests of SCGC. SCGC primarily focuses on venture capital investments to nurture and cultivate entrepreneurship and innovation. SCGC mainly invests in companies in information technology, biomedicine and health, intelligent manufacturing, new energy, new materials, Internet, consumer goods and modern services, etc. during their emerging phrases.

Foshan Manufacturing
Transformation &
Development Fund

A limited partnership established in the PRC, the general partner of which is Foshan Laterite Winning Venture Capital Management Co., Ltd. (佛山紅土製勝創業投資管理有限公司, "Foshan Laterite"), which held approximately 1.34% partnership interests in Foshan Manufacturing Transformation & Development Fund as of the Latest Practicable Date. Foshan Laterite is wholly owned by SCGC. The fund manager of Foshan Manufacturing Transformation & Development Fund is Foshan Red Earth Innovation and Entrepreneurship Industry Guidance Fund Investment Management Co., Ltd. (佛山市紅 土創新創業產業引導基金投資管理有限公司). The largest limited partner of Foshan Manufacturing Transformation & Development Fund is Foshan Financial Investment Holding (佛山市金融投資控股有限公司), Co., Ltd. holding 67.11% partnership interests in Foshan approximately Manufacturing Transformation & Development Fund as of the Latest Practicable Date. No other limited partners held 30% or partnership interests in Foshan Manufacturing Transformation & Development Fund as of the Latest Practicable Date. Foshan Manufacturing Transformation & Development Fund is an private equity investment fund primarily focusing on investment in new materials, new generation of information technology, power equipment, and basic and new manufacturing sectors.

Name of Pre-IPO Investors	Background
HOPU Orient	A limited partnership established in the PRC, the general partner and fund manager of which is Ningbo Meishan Free Trade Port Guopuxing Investment Management Co., Ltd. (寧波梅山保税港區國樸興投資管理有限公司, "Ningbo Guopuxing"). The largest shareholders of Ningbo Guopuxing are Zhang Ran (張然) and Chen Rui (陳蕊), each holding 41% equity interests. As of the Latest Practicable Date, the only limited partner of HOPU Orient is China Orient Asset Management Co., Ltd. (中國東方資產管理股份有限公司, COAMC). HOPU Orient is an investment fund established solely for the purpose of investing in the Group.
CNGR	A joint stock limited liability company established in the PRC with its shares listed on the Shenzhen Stock Exchange (stock code: 300919). The ultimate beneficial owners of CNGR are Deng Weiming (鄧偉明) and Wu Xiaoge (吳小歌). CNGR mainly engages in the R&D, production, and sales of new energy materials.
CITICS Investment	A limited liability company established in the PRC and a wholly owned subsidiary of CITIC Securities Company Limited (中信証券股份有限公司, a company listed on the Hong Kong Stock Exchange, stock code: 6030, and a company listed on the Shanghai Stock Exchange, stock code: 600030). CITICS Investment is a related party of CITIC Securities (Hong Kong) Limited. CITICS Investment primarily focuses on financial product investment, securities

investment, and equity investment.

Name of Pre-IPO Investors

Background

Chuangyi Chengtun

A limited partnership established in the PRC, the general partners of which are SDIC Chuangyi Industry Fund Management Co., Ltd. (國投創益產業基金管理有限公司, "SDIC Chuangyi"), and Beijing Chengtun Tianyu Private Equity Fund Management Co., Ltd. (北京盛屯天宇私募基金 管理有限公司, "Chengtun Tianvu"), which approximately 0.33% and 1.67% partnership interests in Chuangyi Chengtun, respectively, as of the Latest Practicable Date. SDIC Chuangyi is a wholly owned subsidiary of State Development & Investment Corporation Ltd. (國家開發投資 集團有限公司, SDIC). SDIC is wholly owned by the Stateowned Assets Supervision and Administration Commission of Council (國務院國有資產監督管理委員會). the State Chengtun Tianyu is also the fund manager of Chuangyi Chengtun, and is ultimately controlled by Yao Xiongjie (姚雄 傑). The limited partners of Chuangyi Chengtun are Central Enterprises Rural Industry Investment Fund Co., Ltd. (中央企 業鄉村產業投資基金股份有限公司), which held approximately 49.67% partnership interests in Chuangyi Chengtun as of the Latest Practicable Date, and Xiamen Changsheng Investment Partnership (Limited Partnership) (廈門昶盛投資合夥企業(有限合夥)), approximately 48.33% partnership interests in Chuangyi Chengtun as of the Latest Practicable Date. Chuangyi Chengtun is an investment fund which principally focuses on investments in new energy industries.

XCMG No. 1 Fund

A limited partnership established in the PRC, the general partner and fund manager of which is XCMG Equity Investment Co., Ltd. (徐州徐工股權投資有限公司, "XCMG **Investment**"), which held approximately 0.98% partnership interests in XCMG No. 1 Fund as of the Latest Practicable Date. The largest shareholder of XCMG Investment is XCMG Construction Machinery Group Co., Ltd. (徐工集團工程機械 股份有限公司, a company listed on the Shenzhen Stock Exchange, stock code: 000425, "XCMG"), which held 40% equity interests in XCMG Investment. No other shareholders held more than 30% equity interests in XCMG Investment. XCMG is a leading construction machinery company in China. The largest limited partner of XCMG No. 1 Fund is Industrial Investment Partnership Partnership) (徐州徐工產業投資合夥企業(有限合夥)), which held approximately 98.04% partnership interests in XCMG No. 1 Fund as of the Latest Practicable Date. XCMG No. 1 Fund is an investment fund which principally focuses on investments in new energy industries.

Name of Pre-IPO Investors

Background

Wenzhou Chengyuan

A limited partnership established in the PRC, the general partners of which are CNCB Shanghai (信瞰(上海)股權投資 管理合夥企業(有限合夥)) and Wenzhou Haiyu New Material Technology Co., Ltd. (溫州市海羽新材料科技有限公司), "Wenzhou Haiyu," which held approximately 0.004% and 0.38% partnership interests, respectively, in Wenzhou Chengyuan as of the Latest Practicable Date. CNCB Shanghai is ultimately controlled by China CITIC Bank Corporation Limited (a company listed on the Hong Kong Stock Exchange, stock code: 998). The largest shareholder of Wenzhou Haiyu is Zhang Heng (張衡), holding 22% equity interests in Wenzhou Haiyu as of the Latest Practicable Date. The fund manager of Wenzhou Chengyuan is CNCB Shanghai. The largest limited partner of Wenzhou Chengyuan is Wenzhou Xinjing Equity Investment Partnership (Limited (溫州信旌股權投資合夥企業(有限合夥), Partnership) "Wenzhou Xinjing"), which held approximately 51.07% partnership interests in Wenzhou Chengyuan as of the Latest Practicable Date. The general partner of Wenzhou Xinjing is CNCB Shanghai as of the Latest Practicable Date. China CITIC Bank Corporation Limited is an associate to CITIC Securities (Hong Kong) Limited. Wenzhou Chengyuan is an investment fund which principally focuses on investments in new energy industries.

Jiaxing Yuzhi

A limited partnership established in the PRC, the general partner and fund manager of which is Shanghai Yuda Investment Management Co., Ltd. (上海禹達投資管理有限公 司, "Yuda Capital"), which held approximately 0.01% partnership interests in Jiaxing Yuzhi as of the Latest Practicable Date. Yuda Capital is wholly owned by Li Yi (李 毅). Yuda Capital is a professional equity fund management firm in the PRC with a focus on technology, robotics, new energy, consumer and service industries. The largest limited partner of Jiaxing Yuzhi is Yue Hongwei (岳紅偉), who held approximately 30.81% partnership interests in Jiaxing Yuzhi as of the Latest Practicable Date. No other limited partners held 30% or more partnership interests in Jiaxing Yuzhi as of the Latest Practicable Date. Jiaxing Yuzhi is an investment vehicle which focuses on investments in lithium battery related opportunities.

Name of Pre-IPO Investors

Background

Guangdong Guangxin Private Equity

A limited partnership established in the PRC, the general partner and fund manager of which is Guangdong Guangxin Emerging Industry Investment Private Equity Management Co., Ltd. (廣東廣新新興產業投資私募基金管理 有限公司, "Guangxin Fund"), which held approximately 1.18% partnership interests in Guangdong Guangxin Private Equity as of the Latest Practicable Date. The largest shareholder of Guangxin Fund holding 35% of its equity interests is Guangdong Guangxin Holdings Group Ltd. (廣東 省廣新控股集團有限公司), which is owned as to 90% by Guangdong People's Government, and 10% by Department of Finance of Guangdong Province. The limited partners of Guangdong Guangxin Private Equity are Wenzhou Hongfu Dayu Equity Investment Partnership (Limited (溫州弘孚達昱股權投資合夥企業(有限合夥)), Partnership) which held approximately 58.82% partnership interests in Guangdong Guangxin Private Equity as of Practicable Date, and Guangdong Guangxin Industrial Investment Fund Partnership (Limited Partnership) (廣東廣新產業投資基金合夥企業(有限合夥), "Guangdong Guangxin Industrial Investment"), which held 40% partnership interests in Guangdong Guangxin Private Equity as of the Latest Practicable Date. Guangdong Guangxin Private Equity is an investment fund which primarily focuses on investments in new energy and new materials sectors.

Wenzhou Zhenxu

A limited partnership established in the PRC, the general partner and fund manager of which is Shanghai Yijia Private Fund Management Co., Ltd. (上海億嘉私募基金管理有限公 司, "Shanghai Yijia"), which held approximately 0.06% partnership interests in Wenzhou Zhenxu as of the Latest Practicable Date. Shanghai Yijia is controlled by Lin Gongyi (林公義), who is also a limited partner of Wenzhou Zhenxu holding approximately 6.14% partnership interests as of the Latest Practicable Date. The largest limited partner of Wenzhou Zhenxu is Rong Yanlin (戎艷琳), who held approximately 30.68% partnership interests in Wenzhou Zhenxu as of the Latest Practicable Date. No other limited partners held 30% or more partnership interests in Wenzhou Zhenxu as of the Latest Practicable Date. Wenzhou Zhenxu is an investment fund established solely for the purpose of investing in the Group.

Name of Pre-IPO Investors

Background

Guangdong Jiarui

A limited partnership established in the PRC, the general partner and fund manager of which is Beijing Dezaihou Investment Management Center (Limited Partnership) (北京 德載厚投資管理中心(有限合夥), "Beijing Dezaihou"). which held approximately 0.98% partnership interests of Guangdong Jiarui as of the Latest Practicable Date. The general partner of Beijing Dezaihou is Beijing Dezaihou Enterprise Management Co., Ltd. ("Dezaihou Enterprise Management"), which held approximately 7.21% partnership interests in Beijing Dezaihou as of the Latest Practicable Date. Dezaihou Enterprise Management is ultimately controlled by Dong Yang (董揚). The largest limited partner of Guangdong Jiarui is Guangdong Dezaihou Investment Yingxing Equity Partnership (Limited Partnership) (廣東德載厚贏行股權投資合夥企業(有限合夥)), which held approximately 41.98% partnership interests in Guangdong Jiarui as of the Latest Practicable Date. No other limited partners held 30% or more partnership interests in Guangdong Jiarui as of the Latest Practicable Date. Guangdong Jiarui is an investment fund which principally focuses on investments in new energy vehicle industries.

Jiaxing Rongpu

A limited partnership established in the PRC, the general partner and fund manager of which is Zhejiang Winreal Investment Management Co., Ltd. (浙江容億投資管理有限公 司, "Zhejiang Winreal"), which held approximately 0.10% partnership interests in Jiaxing Rongpu as of the Latest Practicable Date. Zhejiang Winreal is ultimately controlled by Huang Jinping (黃金平). The largest limited partner of Jiaxing Rongpu is Zhejiang Rongteng Venture Capital Partnership (Limited Partnership) (浙江容騰創業投資合夥企 業(有限合夥), "Zhejiang Rongteng"), which approximately 59.94% partnership interests in Jiaxing Rongpu as of the Latest Practicable Date. The general partner of Zhejiang Rongteng is Zhejiang Winreal as of the Latest Practicable Date. No other limited partners held 30% or more partnership interests in Jiaxing Rongpu as of the Latest Practicable Date. Jiaxing Rongpu is an investment fund established solely for the purpose of investing in the Group.

Name of Pre-IPO Investors

Background

Wuhan Yunshang

A limited partnership established in the PRC, the general partner of which is Zhejiang Silicon Paradise Chaoyang Venture Capital Co., Ltd. (浙江天堂硅谷朝陽創業投資有限公 司, "Zhejiang Silicon Paradise"), which held approximately 1.00% partnership interests in Wuhan Yunshang as of the Latest Practicable Date. Zhejiang Silicon Paradise is ultimately controlled by Heaven-Sent Industrial Group Co., Ltd. (硅谷天堂產業集團股份有限公司, a company listed on the National Equities Exchange and Quotations, stock code: 833044, "Heaven-Sent Group") as of the Latest Practicable Date. Heaven-Sent Group is a comprehensive industrial group, whose principal business includes private equity fund management business, as well as new energy, new materials, smart manufacturing, precious metals and other industryrelated industrial operation. The fund manager of Wuhan Yunshang is TTGG Venture Capital Group Co., Ltd. (天堂硅 谷創業投資集團有限公司). The largest limited partner of Wuhan Yunshang is Wuhan Silicon Paradise Yunke Venture Capital Partnership (Limited Partnership) (武漢天堂硅谷雲 柯創業投資合夥企業(有限合夥)), which held approximately 29.39% partnership interests in Wuhan Yunshang as of the Latest Practicable Date. Wuhan Yunshang is an investment fund which principally focuses on investments in new energy industries.

Jiaxing Aohao

A limited partnership established in the PRC, the general partner and fund manager of which is Aoyang (Shanghai) Private Equity Fund Management Co., Ltd. (傲洋(上海)私募基金管理有限公司, "Aoyang Shanghai"), which held 0.92% partnership interests in Jiaxing Aohao as of the Latest Practicable Date. The largest shareholder of Aoyang Shanghai is Gan Qian (淦謙), holding 41% equity interests as of the Latest Practicable Date. The largest limited partner of Jiaxing Aohao is Wang Yuanxin (王源鑫), who held approximately 20.15% partnership interests in Jiaxing Aohao as of the Latest Practicable Date. Jiaxing Aohao is an investment fund which focuses on investment in new energy industries.

Name of Pre-IPO Investors

Background

Zibo Junci

A limited partnership established in the PRC, the general partner and fund manager of which is Shanghai Junci Investment Co., Ltd. (上海雋賜投資管理有限公司, "Shanghai Junci"), which held approximately 1.96% partnership interests in Zibo Junci as of the Latest Practicable Date. Shanghai Junci is ultimately controlled by Zhang Fenglin (張鳳林). The limited partners of Zibo Junci are Wenzhou Junying No. 18 Venture Capital Partnership (Limited Partnership) (溫州雋贏十八號創業投資合 夥企業(有限合夥), "Wenzhou Junying"), Zibo Huahui Equity Investment Partnership (Limited Partnership) (淄博華匯股權投 資合夥企業(有限合夥), "Zibo Huahui"), Zibo Oingxian Equity Investment Partnership (Limited Partnership) (淄博慶賢 股權投資合夥企業(有限合夥), "Zibo Qingxian"), Shunlong Equity Investment Partnership (Limited Partnership) (淄博順隆股權投資合夥企業(有限合夥), "Zibo Shunlong") and Zibo Junci Hongchuang No. 2 Equity Investment Fund Partnership (Limited Partnership) (淄博雋賜虹創貳號股權投資 基金合夥企業(有限合夥), "Junci Hongchuang"), which held approximately 42.14%, 21.02%, 11.67%, 11.61% and 11.61% partnership interests in Zibo Junci, respectively, as of the Latest Practicable Date. All of the general partners of Wenzhou Junying, Zibo Huahui, Zibo Qingxian, Zibo Shunlong and Junci Hongchuang are Shanghai Junci. Zibo Junci is an investment fund which principally focuses on investments in technology industries.

Mr. Zhang Xiangkang

A PRC individual, being an individual private investor.

Name of Pre-IPO Investors

Background

Huzhou Lianjie

A limited partnership established in the PRC, the general partner and fund manager of which is Hangzhou Fusion Assets Management Co., Ltd. (杭州核聚資產管理有限公司, "Hangzhou Fusion"), which held approximately 1.09% partnership interests in Huzhou Lianjie as of the Latest Practicable Date. Hangzhou Fusion is ultimately controlled by Jiang Ping (江平). The largest limited partners of Huzhou Lianjie are Qingdao Guochao Chuangfu Equity Investment Partnership (Limited Partnership) (青島國潮創富股權投資合 夥企業(有限合夥), "Qingdao Guochao") and Qingdao Carbon Neutral Equity Investment Partnership (Limited (青島碳中和股權投資合夥企業(有限合夥), Partnership) "Qingdao Carbon Neutral"), each holding approximately 43.62% partnership interests in Huzhou Lianjie as of the Latest Practicable Date. The general partner of each of Qingdao Guochao and Qingdao Carbon Neutral is Hangzhou Fusion. Huzhou Lianjie is an investment fund which principally focuses on investments in power batteries and other new energy vehicle-related industries.

Silver Saddle Fund

A limited partnership established in the PRC, the general partner and fund manager of which is Shanghai Silver Saddle Equity Investment Management Co., Ltd. (上海銀鞍股權投資 管理有限公司, "Shanghai Silver Saddle"), which held approximately 1.10% partnership interests in Silver Saddle Fund as of the Latest Practicable Date. The largest shareholder of Shanghai Silver Saddle holding 27.5% of its equity interests is Sinochem International Corporation (中化 國際(控股)股份有限公司, a company listed on the Shanghai 600500. Exchange, stock code: "Sinochem International"). The largest limited partner of Silver Saddle Fund is Sinochem International, which held approximately 30.84% partnership interests in Silver Saddle Fund as of the Latest Practicable Date. No other limited partners held 30% or more partnership interests in Silver Saddle Fund as of the Latest Practicable Date. Silver Saddle Fund is an investment fund which principally focuses on investments in new materials and new energy.

Name of Pre-IPO Investors

Background

Zhejiang University Education Foundation

A nation-wide non-public foundation approved by the Ministry of Education of the PRC and registered at the Ministry of Civil Affairs of the PRC in July 2006. The foundation accepts donation from all sectors of the society and the funds are mainly used in areas including supporting Zhejiang University's construction of teaching and scientific research facilities, the admission of talents, international exchange funds, fellowships, scholarships and bursaries, the university's educational and other public interest projects.

Longwan Financial Holdings

A limited liability company established in the PRC which is controlled by Wenzhou High-tech Industrial Development Zone State-owned Holding Group Co., Ltd. ("Wenzhou Gaoxin Guokong Group") as to 90% of its equity interests as of the Latest Practicable Date. Wenzhou Gaoxin Guokong Group is wholly owned by the Wenzhou High-tech Industrial Development Zone Finance Bureau (溫州高新技術產業開發區財政局). Longwan Financial Holdings primarily focuses on investment holding.

Wenzhou Gongchuang

A limited liability company established in the PRC and a subsidiary of Wenzhou Industry and Energy Development Group Co., Ltd. (溫州市工業與能源發展集團有限公司, "Wenzhou Industry") as of the Latest Practicable Date. Wenzhou Industry is controlled by Wenzhou Municipal People's Government State-owned Assets Supervision and Administration Commission (溫州市人民政府國有資產監督管理委員會) as to approximately 91.63% of its equity interests. Wenzhou Gongchuang primarily focuses on investment and asset management.

Name of Pre-IPO Investors

Background

Zhongyuan Hejia

A limited partnership established in the PRC, the general partner and fund manager of which is Zhongyuan Hechuang Equity Investment Fund Management (Zhuhai) Co., Ltd. (中源合創股權投資基金管理(珠海)有限公司, "Zhongyuan Hechuang"), which held 0.125% partnership interests in Zhongyuan Hejia as of the Latest Practicable Date. Zhongyuan Hechuang is ultimately controlled by Fan Weizhou (樊位洲). The largest limited partner of Zhongyuan Hejia is Beijing Miaosen Investment Co., Ltd. (北京森森投資有限公司), which held 99.25% partnership interests in Zhongyuan Hejia as of the Latest Practicable Date. Zhongyuan Hejia is an investment fund which principally focuses on investments in high-tech industries such as new energy, new energy vehicles, autonomous driving, and highend manufacturing.

Suzhou NewMargin

A limited partnership established in the PRC, the general partner and fund manager of which is Suzhou NewMargin Future Venture Capital Management Co., Ltd. (蘇州聯創未來 創業投資管理有限公司, "NewMargin Future"), which held approximately 0.70% partnership interests in Suzhou NewMargin as of the Latest Practicable Date. NewMargin Future is ultimately controlled by Yin Baining (尹柏寧). The largest limited partner of Suzhou NewMargin is Jiaxing Changfeng Ruijun Venture Capital Partnership (Limited (嘉興長風瑞鈞創業投資合夥企業(有限合夥), Partnership) "Jiaxing Ruijun"), holding approximately partnership interests in Suzhou NewMargin as of the Latest Practicable Date. The general partner of Jiaxing Ruijun is Jiaxing Changfeng Equity Investment Co., Ltd. (嘉興長風股 權投資有限公司), which is ultimately controlled by Jin Minfan (金敏凡). Suzhou NewMargin is an investment fund primarily focusing on investment in energy conservation, environmental protection and green energy industries.

3W Global I

A limited liability company incorporated under the laws of the Cayman Islands, and a wholly owned subsidiary of 3W Global Fund as of the Latest Practicable Date. 3W Global Fund is managed by 3W Fund Management Limited as its investment manager. 3W Fund Management Limited is an investment management firm with expertise in equity investments. 3W Global I primarily focuses on investment in new energy sector.

Name of Pre-IPO Investors

Background

Qingdao Heaven-Sent

A limited partnership established in the PRC, the general partner and fund manager of which is Tibet Shannan Heaven-Sent Changji Investment Management Co., Ltd. (西藏山南硅 谷天堂昌吉投資管理有限公司, "Tibet Heaven-Sent"), which held 1% partnership interests in Qingdao Heaven-Sent as of the Latest Practicable Date. Tibet Heaven-Sent is a wholly owned subsidiary of Heaven-Sent Group. The limited partners of Qingdao Heaven-Sent holding 30% or more of its partnership interests are Heaven-Sent Group and Oingdao Rongguang Huitong Investment Co., Ltd. (青島榮光匯通投資 有限公司), which held 49.0% and 37.4% partnership interests in Oingdao Heaven-Sent, respectively, as of the Latest Practicable Date. Qingdao Heaven-Sent is an investment fund established solely for the purpose of investing in our Group.

Lishui Xiangxi

A limited partnership established in the PRC, the general partner and fund manager of which is Hangzhou Xiangxing Private Equity Fund Management Co., Ltd. (杭州相興私募基 金管理有限公司, "Hangzhou Xiangxing"), which held 0.75% partnership interests in Lishui Xiangxi as of the Latest Practicable Date. Hangzhou Xiangxing is controlled by Huang Jinshuai (黄金帥) as to 95% of its equity interests. The largest limited partner of Lishui Xiangxi is Guanbang Saide (Zibo) Equity Investment Partnership (Limited Partnership) (貫邦賽德(淄博)股權投資合夥企業(有限合夥), "Guanbang Saide"), which held 53.00% partnership interests in Lishui Xiangxi as of the Latest Practicable Date. The general partner and fund manager of Guanbang Saide is Zhejiang Guanbang Private Equity Fund Management Co., Ltd. (浙江貫邦私募基 金管理有限公司), which is controlled by Zhao Lingzhi (趙靈 芝). No other limited partners held 30% or more partnership interests in Lishui Xiangxi as of the Latest Practicable Date. Lishui Xiangxi is an investment fund established solely for the purpose of investing in our Group.

Name of Pre-IPO Investors

Background

Xiamen Fuxinrui

A limited partnership established in the PRC, the general partner of which is Fujian Fulv Lianxin Fund Management (福建福旅聯信基金管理有限公司. Co.. Ltd. Lianxin"), which held approximately 0.02% partnership interests in Xiamen Fuxinrui as of the Latest Practicable Date. Fulv Lianxin is controlled by Shanghai Lianxin Jusheng Venture Capital Management Co., Ltd. (上海聯信聚 盛創業投資管理有限公司, "Shanghai Lianxin") as to 52% of its equity interests, and the largest shareholder of Shanghai Lianxin is Liao Baoqin (廖寶琴), holding 48.82% of its equity interests. The fund manager of Xiamen Fuxinrui is Fulv Lianxin. The largest limited partner of Xiamen Fuxinrui is Xiang Hongxia (項紅霞), who held approximately 70.89% partnership interests in Xiamen Fuxinrui as of the Latest Practicable Date. Xiamen Fuxinrui is an investment fund which principally focuses on investments in new energy industries.

Hangzhou Longqi

A limited partnership established in the PRC, the general partner and fund manager of which is Hangzhou Longqi Investment Management Co., Ltd. (杭州隆啟投資管理有限公司, "Longqi Management"), which held approximately 1.54% partnership interests in Hangzhou Longqi as of the Latest Practicable Date. Longqi Management is controlled by Lin Jian (林鍵) as to 75% of its equity interests. The largest limited partners of Hangzhou Longqi are Dai Lerong (戴樂容) and Chen Xiuzhen (陳秀珍), each holding approximately 34.94% partnership interests in Hangzhou Longqi as of the Latest Practicable Date. Hangzhou Longqi is an investment fund which principally focuses on investments in new energy industries.

Name of Pre-IPO Investors

Background

Guangdong Guangxin Equity Investment

A limited partnership established in the PRC, the general partner and fund manager of which is Guangxin Fund, which approximately 0.54% partnership interests Guangdong Guangxin Equity Investment as of the Latest Practicable Date. The largest limited partner of Guangdong Guangxin Equity Investment is Guangxinrui (Guangzhou) Consulting Partnership (Limited Partnership) (廣新瑞(廣州) 諮詢合夥企業(有限合夥)), which held approximately 51.07% partnership interests in Guangdong Guangxin Equity Investment as of the Latest Practicable Date. Guangdong Guangxin Industrial Investment is also a limited partner of Guangdong Guangxin Equity Investment, which held approximately 39.46% partnership interests in Guangdong Guangxin Equity Investment. Guangdong Guangxin Equity Investment is an investment fund which principally focuses on investments in new energy industries.

To the best of our knowledge, information and belief and having made all reasonable enquiries, all the Pre-IPO Investors are independent third parties.

Public Float

The 1,969,495,912 Shares held by certain of our existing Shareholders, representing approximately 91.15% of our total issued Shares as of the Latest Practicable Date, or approximately 86.50% of our total issued Shares upon completion of the Global Offering, will not be considered as part of the public float as the Shares they hold are Domestic Unlisted Shares which will not be converted into H Shares and public float following the completion of the Global Offering.

The remaining 191,307,938 Domestic Unlisted Shares held by certain of our existing Shareholders, representing approximately 8.85% of our total issued Shares as of the Latest Practicable Date, or approximately 8.40% of our total issued Shares upon completion of the Global Offering, will be converted into H Shares on a one-for-one basis following the completion of the Global Offering. Such H Shares will be counted towards the public float of the Company following the completion of the Global Offering. See "Share Capital – Conversion of Domestic Unlisted Shares into H Shares."

Pursuant to the applicable PRC law, within the 12 months following the Global Offering, all current Shareholders are not allowed to dispose of any of the Shares held by them.

It is currently expected that the Company will have a market capitalization of over HK\$10.0 billion at the time of the Listing (after completion of the Global Offering). The Company has applied to the Stock Exchange, and the Stock Exchange has granted, a waiver from strict compliance with the requirements of Rule 8.08(1) of the Listing Rules. Therefore, the minimum public float of the Company will be 13.5% of the enlarged issued share capital of the Company upon the completion of the Global Offering, subject to our undertakings including that we will increase the public float percentage to not less than 15.0% through further H-share capital issuance plans, failing which the Company will procure one or more its current Shareholders to apply for H share full circulation to convert certain Domestic Unlisted Shares they own into H shares, completion of which is subject to CSRC's approval, within a period of three years from the Listing Date and make appropriate announcement and/or disclosure after the Listing pursuant to the Listing Rules in respect of such conversion of Domestic Unlisted Shares into H Shares. See "Waivers from Strict Compliance with the Listing Rules" for details.

ACQUISITION OF BATTEROTECH SHANGHAI

BatteroTech Shanghai was a limited liability company incorporated in the PRC on July 23, 2020 and was primarily engaged in the R&D, production and sales of EV and ESS lithium-ion batteries from cell level to system application. At the time of establishment, BatteroTech Shanghai was owned by Wenzhou Futang Enterprise Management Partnership (Limited Partnership) (溫州富堂企業管理合夥企業(有限合夥), "Wenzhou Futang") as to 11.40%, by Wenzhou Chenshan as to 28.60%, by Shenzhen Jiawei Investment Development Co., Ltd. (深圳市加偉投資發展有限公司, "Shenzhen Jiawei"), an independent third party, as to 9.00%, by Ruizhou Energy Co., Ltd. (瑞洲能源有限公司, "Ruizhou Energy"), a wholly owned subsidiary of Yongqing Technology, as to 11.00% and by Ruitu Energy as to 40.00%. Wenzhou Futang and Wenzhou Chenshan are shareholding platforms of the employees of BatteroTech Shanghai, the general partners of which are Mr. Zhong Kaifu (鍾開富), a member of the management team of BatteroTech Shanghai, and Mr. Zhang Wutang (張五堂), a director and the general manager of BatteroTech Shanghai. BatteroTech Shanghai has been controlled by the Controlling Shareholders since its establishment.

On August 16, 2021, the Company acquired the 51% shareholding in BatteroTech Shanghai from Ruitu Energy and Ruizhou Energy at a consideration of RMB40 million and RMB11 million, respectively. The considerations were determined based on the amount of the registered capital of BatteroTech Shanghai being transferred, and were fully settled on August 24, 2021. On the same day, Shanghai Wanlu Investment Co., Ltd. (上海萬祿投資有限公司, "Shanghai Wanlu"), an independent third party, acquired the 9% shareholding in BatteroTech Shanghai from Shenzhen Jiawei at a consideration of RMB11 million. Such consideration was determined based on arm's length negotiations between Shenzhen Jiawei and Shanghai Wanlu. Upon completion of the equity transfer, BatteroTech Shanghai was owned as to 51% of its equity interests by the Company.

On August 16, 2021, the Company, Wenzhou Chenshan, Wenzhou Futang and Shanghai Wanlu further contributed RMB659 million, RMB114.4 million, RMB45.6 million and RMB81 million to BatteroTech Shanghai, respectively, which were fully credited as the registered capital of BatteroTech Shanghai. Upon completion of the capital contribution, the registered capital of BatteroTech Shanghai increased from RMB100 million to RMB1,000 million.

The table below sets forth the shareholding structure of BatteroTech Shanghai as at the Latest Practicable Date.

Name	Registered capital	Equity interest percentage
	(RMB, million)	(%)
The Company	710	71.00
Wenzhou Chenshan	143	14.30
Shanghai Wanlu	90	9.00
Wenzhou Futang	57	5.70
Total	1,000	100.00

As advised by our PRC Legal Advisor, the acquisition of BatteroTech Shanghai has been properly and legally completed according to applicable PRC laws and regulations and any necessary approvals from the relevant authorities have been obtained as at the Latest Practicable Date. The Company had not carried out any major acquisitions during the Track Record Period and up to the Latest Practicable Date pursuant to Rule 4.05A of the Listing Rules.

OUR SUBSIDIARIES

BatteroTech Shanghai

For details of BatteroTech Shanghai, see "- Acquisition of BatteroTech Shanghai" above.

BatteroTech Jiashan

BatteroTech Jiashan was incorporated in the PRC on December 9, 2020. As of the Latest Practicable Date, BatteroTech Jiashan is a wholly owned subsidiary of BatteroTech Shanghai and is primarily engaged in the R&D, production and sales of EV and ESS lithium-ion batteries from cell level to system application.

REPT Qingchuang

REPT Qingchuang was incorporated in the PRC on January 2, 2018. REPT Qingchuang has been wholly owned by the Company since its establishment and primarily serves as a R&D base for EV and ESS lithium-ion batteries from cell level to system application.

Wenzhou Qianshi

Wenzhou Qianshi was incorporated in the PRC on November 15, 2021. Wenzhou Qianshi is an employee shareholding platform of Guangdong REPT BATTERO. As of the Latest Practicable Date, the general partner of Wenzhou Qianshi is Zhejiang Ruiyuan, and its only limited partner is Mr. Xiang Bingqiu (項秉秋), an independent third party.

Zhejiang Ruixu

Zhejiang Ruixu was incorporated in the PRC on December 6, 2019. Zhejiang Ruixu has been wholly owned by the Company since its establishment. As of the Latest Practicable Date, Zhejiang Ruixu has not commenced business operation, and intends to primarily engage in sales of battery products overseas.

Zhejiang Ruiyuan

Zhejiang Ruiyuan was incorporated in the PRC on June 6, 2022. Zhejiang Ruiyuan has been wholly owned by the Company since its establishment. As of the Latest Practicable Date, Zhejiang Ruiyuan has not commenced business operation, and intends to primarily serve as an investment holding platform of the Group.

Guangdong REPT BATTERO

Guangdong REPT BATTERO is a limited liability company incorporated in the PRC on July 27, 2021. As of the Latest Practicable Date, Guangdong REPT BATTERO is controlled by the Company, with 80% of its equity interests directly held by the Company, and 20% of its equity interests indirectly controlled by the Company through Wenzhou Qianshi. As of the Latest Practicable Date, Guangdong REPT BATTERO has not commenced business operation, and intends to primarily engage in the production and sales of EV and ESS lithium-ion batteries from cell level to system application.

REPT SAIC

REPT SAIC is a limited liability company incorporated in the PRC on April 15, 2022. As of the Latest Practicable Date, REPT SAIC is owned as to 51% of its equity interests by the Company, 44% of its equity interests by Liuzhou Saike Technology Development Co., Ltd. (柳州賽克科技發展有限公司, "Liuzhou Saike"), and 5% of its equity interests by Liuzhou Ruiyu Technology Partnership (Limited Partnership) (柳州瑞譽科技合夥企業(有限合夥), "Liuzhou Ruiyu"). Liuzhou Saike is a wholly owned sub-subsidiary of SAIC Motor (上汽集團). Liuzhou Ruiyu is a shareholding platform intended for the employees of REPT SAIC, the general partner of which is Liuzhou Qingyu Information Technology Services Co., Ltd. (柳州青宇信息技術服務有限公司), which is wholly owned by Mr. Yu Zhaoyu, our vice president. As of the Latest Practicable Date, REPT SAIC has commenced trial production, and intends to primarily engage in the production and sales of EV and ESS lithium-ion batteries from cell level to system application.

BatteroTech Wuhan

BatteroTech Wuhan was incorporated in the PRC on August 20, 2019. As of the Latest Practicable Date, BatteroTech Wuhan is wholly owned by BatteroTech Shanghai. As of the Latest Practicable Date, BatteroTech Wuhan has not commenced business operation.

Chongqing REPT BATTERO

Chongqing REPT BATTERO was incorporated in the PRC on March 1, 2023. As of the Latest Practicable Date, Chongqing REPT BATTERO is wholly owned by the Company. As of the Latest Practicable Date, Chongqing REPT BATTERO has not commenced business operation.

BatteroTech Jiaxing

BatteroTech Jiaxing was incorporated in the PRC on April 11, 2023. As of the Latest Practicable Date, BatteroTech Jiaxing is wholly owned by BatteroTech Jiashan. As of the Latest Practicable Date, BatteroTech Jiaxing has not commenced business operation.

Foshan REPT BATTERO

Foshan REPT BATTERO is a limited liability company incorporated in the PRC on October 13, 2023. As of the Latest Practicable Date, Foshan REPT BATTERO is wholly owned by Guangdong REPT BATTERO. As of the Latest Practicable Date, Foshan REPT BATTERO has not commenced business operation, and intends to primarily engage in the production and sales of EV and ESS lithium-ion batteries from cell level to system application.

REPT Battero Germany

REPT Battero Germany was incorporated in Germany on November 3, 2023. As of the Latest Practicable Date, REPT Battero Germany is wholly owned by the Company. As of the Latest Practicable Date, REPT Battero Germany has not commenced business operation, and intends to primarily engage in sales of battery products of the Group in Europe.

Infinitude Holding

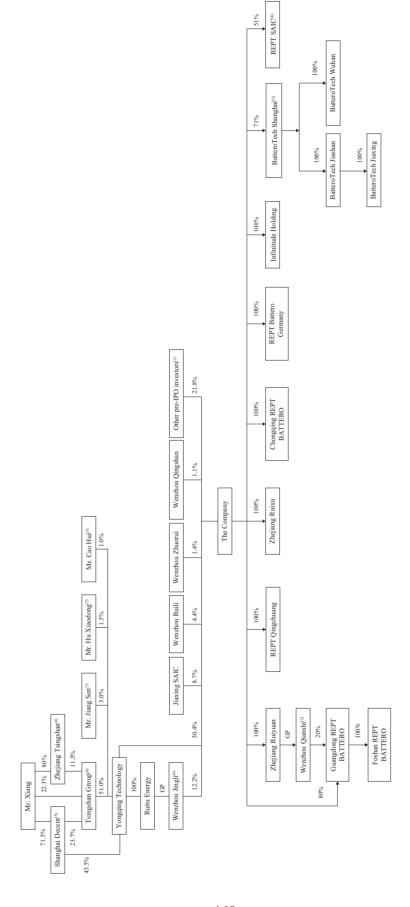
Infinitude Holding was incorporated in the Cayman Islands on November 15, 2023. As of the Latest Practicable Date, Infinitude Holding is wholly owned by the Company. As of the Latest Practicable Date, Infinitude Holding has not commenced business operation, and intends to primarily serve as an overseas investment holding platform of the Group.

COMPLIANCE WITH LAWS AND REGULATIONS

As advised by the PRC Legal Advisor, the Company has fulfilled asset evaluation, capital verification and other necessary procedures in respect of its establishment, and the establishment method and procedures were in compliance with the then applicable PRC laws and regulations; the promoters' agreement among the then shareholders of the Company, pursuant to which the Company was converted into a joint stock limited liability company, was in compliance with applicable PRC laws and regulations and there is no potential dispute regarding such promoters' agreement; the shareholding and capital structure of the Company at the time of its establishment were valid and in compliance with applicable PRC laws and regulations, and the Company has complied with applicable PRC laws and regulations in all material respects in relation to the changes of its shareholdings.

CORPORATE STRUCTURE OF THE COMPANY

Corporate Structure Immediately prior to the Global Offering



Notes:

- See "- Details of The Pre-IPO Investments" for more information about other Pre-IPO Investors and their respective shareholding.
- The only limited partner of Wenzhou Qianshi is Mr. Xiang Bingqiu, an independent third party, who held 0.0005% partnership interests in Wenzhou Qianshi. 5
- equity interests in BatteroTech Shanghai, and Wenzhou Futang, which held 5.70% equity interests in BatteroTech Shanghai. Wenzhou Futang and Wenzhou Chenshan are shareholding platforms of the employees of BatteroTech Shanghai, and Shanghai Wanlu is an independent third party of the Company. The remaining shareholders of BatteroTech Shanghai are Wenzhou Chenshan, which held 14.30% equity interests in BatteroTech Shanghai, Shanghai Wanlu, which held 9.00% (3)
- SAIC. Liuzhou Saike is a wholly owned sub-subsidiary of SAIC Motor (上汽集團). Liuzhou Ruiyu is a shareholding platform intended for the employees of REPT SAIC, the The remaining shareholders of REPT SAIC are Liuzhou Saike, which held 44% equity interests in REPT SAIC, and Liuzhou Ruiyu, which held 5% equity interests in REPT general partner of which is Liuzhou Qingyu Information Technology Services Co., Ltd., which is wholly owned by Mr. Yu Zhaoyu, our vice president. 4
- The remaining shareholders of Shanghai Decent (the "**Remaining Shanghai Decent Shareholders**") are Mr. Xiang Guangtong (項光通), who held 16% equity interests in Shanghai Decent, Mr. Huang Weifeng (黃衛峰), who held 3% equity interests in Shanghai Decent, who held 1.5% equity interests in Shanghai Decent. Mr. Xiang Guangtong is Mr. Xiang's brother. Mr. Zhang Jimin is the spouse of Ms. Xiang Airong (填愛容), who is Mr. Mr. Wang Haijun, who held 1.5% equity interests in Shanghai Decent, Mr. Lv Shen (呂申), who held 1.5% equity interests in Shanghai Decent, and Ms. Sun Jianfen (孫建芬), Kiang's sister. Mr. Wang Haijun is our non-executive Director. Mr. Huang Weifeng, Mr. Lv Shen and Ms. Sun Jianfen are independent third parties of the Company. (5)
- The other shareholder of Zhejiang Tsingshan is Mr. Xiang Guangtong, who held 20% equity interests in Zhejiang Tsingshan. 9

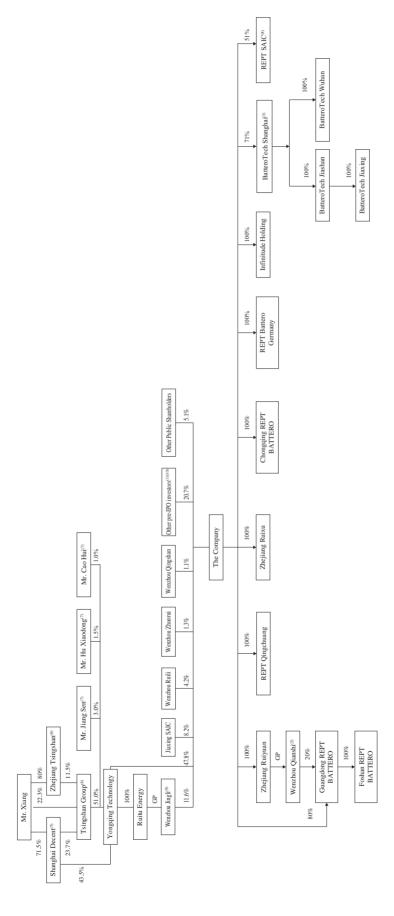
on act-in-concert agreement between any of the Remaining Shanghai Decent Shareholders or Mr. Xiang Guangtong and the members of the group of Controlling Shareholders; shareholders to invest in the Company, and also engages in other businesses, and therefore is not an SPV (the shareholders of which would be presumed to be a group of As (i) none of the Remaining Shanghai Decent Shareholders or Mr. Xiang Guangtong is a close associate of any members of the group of Controlling Shareholders, (ii) there controlling shareholders pursuant to Guidance Letter HKEx-GL89-16) within the meaning of Guidance Letter HKEx-GL89-16, Mr. Xiang Guangtong and the Remaining and (iii) each of Shanghai Decent and Zhejiang Tsingshan is not established solely for the purpose of acting as a common investment holding company (namely SPV) is Shanghai Decent Shareholders do not form a part of the group of Controlling Shareholders.

between any of Mr. Jiang Sen, Mr. Hu Xiaodong, Dr. Cao Hui and the other members of the group of Controlling Shareholders; and (iii) Yongqing Technology is not established or the purpose of acting as a common investment holding company (namely SPV) for its shareholders to invest in the Company and Yongqing Technology also has other equity investments and operates trading business, and therefore is not an SPV (the shareholders of which would be presumed to be a group of controlling shareholders pursuant As (i) Mr. Jiang Sen, Mr. Hu Xiaodong and Dr. Cao Hui are not close associates of any members of the group of Controlling Shareholders, (ii) there is no act-in-concert agreement to Guidance Letter HKEx-GL89-16) within the meaning of Guidance Letter HKEx-GL89-16, Mr. Jiang Sen, Mr. Hu Xiaodong and Dr. Cao Hui do not form a part of the group of Controlling Shareholders. 6

who held 4% equity interest in Tsingshan Group, Mr. Feng Shaode (馮紹德), who held 4% equity interest in Tsingshan Group, Mr. Jiang Haihong (姜梅洪), who held 4% equity nterest in Tsingshan Group, Mr. Xiang Bingxue (項秉事), who held 4% equity interest in Tsingshan Group, Mr. Chen Shangsong (陳上格), who held 3% equity interest in Isingshan Group, Mr. Zhang Jilun (張積倫), who held 2% equity interest in Tsingshan Group, Ms. Xiang Haiyan (項海燕), who held 2% equity interest in Tsingshan Group, and Mr. Xu Yonghe (許永德), who held 1.5% equity interest in Tsingshan Group. Mr. Xiang Guangtong is Mr. Xiang's brother. Ms. Xiang Haiyan is Mr. Xiang's sister. Mr. Zhang limin is the spouse of Mr. Xiang's sister. Mr. Zhang Jilun is Mr. Zhang Jimin's brother. Mr. Sun Yuanlin, Mr. He Congzhen, Mr. Feng Shaode, Mr. Jiang Haihong, Mr. Xiang The remaining shareholders of Tsingshan Group (the "Remaining Tsingshan Group Shareholders") are Mr. Xiang Guangtong, who held 8% equity interest in Tsingshan Group, Mr. Sun Yuanlin (孫元舜), who held 5% equity interest in Tsingshan Group, Mr. Zhang Jimin, who held 5% equity interest in Tsingshan Group, Mr. He Congzhen (何쵏珍), Bingxue, Mr. Chen Shangsong, and Mr. Xu Yonghe are independent third parties of the Company. 8

established solely for the purpose of acting as a common investment holding company (namely SPV) for its shareholders to invest in the Company and Tsingshan Group also has other businesses, and therefore is not an SPV (the shareholders of which would be presumed to be a group of controlling shareholders pursuant to Guidance Letter As (i) none of the Remaining Tsingshan Group Shareholders is a close associate of any members of the group of Controlling Shareholders, (ii) there is no act-in-concert agreement between any of the Remaining Tsingshan Group Shareholders and the other members of the group of Controlling Shareholders; and (iii) Tsingshan Group is not HKEx-GL89-16) within the meaning of Guidance Letter HKEx-GL89-16, the Remaining Tsingshan Group Shareholders do not form a part of the group of Controlling The general partner of Wenzhou Jingli is Ruitu Energy, holding 9.09% partnership interests in Wenzhou Jingli, and the limited partners of Wenzhou Jingli are Shanghai Fuqin and Wenzhou Fuchen, holding 72.73% and 18.18% partnership interests in Wenzhou Jingli, respectively. Jinli No. 1, Jinli No. 2, Jinli No. 3, Jinli No. 4, Jinli No. 5 and Jinli No. 6 are limited partners of Shanghai Fuqin. The number of employees, including former employees, who participates in each of these employee shareholding platforms are 46, 45, 45, 46 and 33, respectively.

(6)



Corporate Structure Immediately Following the Global Offering

– 172 –

HISTORY AND DEVELOPMENT

Notes: See Notes (1) to (9) to the Corporate Structure Immediately prior to the Global Offering.

acquisition of Shares were not financed directly or indirectly by core connected persons, they will not be the core connected persons of the Company upon Listing, and the H Shares held by them will be counted towards the public float for the purpose of Rule 8.08 of the Listing Rules after the Listing. See "Share Capital - Conversion of Domestic Among these pre-IPO investors, 24 Shareholders have applied to convert 191,307,938 Domestic Unlisted Shares in aggregate held by them into H Shares upon Listing, representing approximately 8.40% of the enlarged issued share capital of the Company. As each of these 24 Shareholders will hold less than 10% of the Shares of the Company upon Listing and is not accustomed to take instructions from core connected persons in relation to the acquisition, disposal, voting or other disposition of their Shares and their Unlisted Shares into H Shares." (10)

The information and statistics presented in this section and other sections of this prospectus, unless otherwise indicated, were extracted from different official government publications and other publications, and from the industry report prepared by Frost & Sullivan, an independent market research and consulting company that was commissioned by us, in connection with this Global Offering. The information from official government sources has not been independently verified by us, the Joint Sponsors, the Overall Coordinators, the Joint Global Coordinators, the Joint Bookrunners, the Joint Lead Managers, the Underwriters, the Capital Market Intermediaries, any of their respective directors and advisers, or any other persons or parties involved in the Global Offering, and no representation is given as to its accuracy.

SOURCES OF INFORMATION

We have engaged Frost & Sullivan, an independent market research consultant, to analyze China's lithium-ion battery industry and prepare a report for use in this prospectus, for which we have agreed to pay an engagement fee of RMB600,000. Frost & Sullivan has prepared this report based on data published by government agencies and non-governmental organizations and its research. The forecasts and assumptions contained in the F&S Report are inherently uncertain and may differ materially from actual results due to events or combinations of events that cannot be reasonably foreseen, including the actions of governments, individuals, third parties and competitors. Specific factors resulting in such differences may include risks inherent in the lithium-ion battery industry in China, financial risks, labor risks, supply risks, regulatory risks and environmental issues. Unless otherwise stated, all data and forecasts contained in this section have been derived from the F&S Report and were based on desktop research, expert interviews, and analysis and estimates by Frost & Sullivan. The Directors confirm that, having exercised reasonable care, there have been no adverse changes in market information, taken as a whole since the date of the F&S Report, that would materially limit, contradict or adversely affect these data.

F&S Report

Frost & Sullivan is an independent global consulting firm founded in 1961 in New York and its services include, among others, industry consulting, market strategic consulting and corporate training. Frost & Sullivan conducted (i) primary research, which involved discussing the status of the industry with certain leading industry participants, and interviews with industry experts on a best-effort basis to collect information in aiding in-depth analysis; and (ii) secondary research, which involved reviewing company reports, independent research reports and data based on its own research database.

OVERVIEW OF LITHIUM-ION BATTERY INDUSTRY

Definition and Classification of Lithium-ion Battery

A lithium-ion battery is a type of rechargeable battery composed of cells in which lithium ions move from the negative electrode through electrolytes to the positive electrode during discharge and back when charging.

By cathode materials, lithium-ion batteries can be classified into: (1) LFP battery, with its cathode materials mainly composed of lithium, iron and phosphate; (2) ternary battery, with its cathode materials mainly composed of lithium, nickel, cobalt and manganese (NCM) or lithium, nickel, cobalt and aluminum oxides (NCA); (3) other lithium-ion batteries, including LCO batteries (lithium and cobalt), LMO batteries (lithium and manganese oxide), LMFP batteries (lithium, iron, manganese and phosphate), LTO batteries (lithium titanate oxide). LFP and ternary batteries currently dominate the lithium-ion battery market for new energy applications.

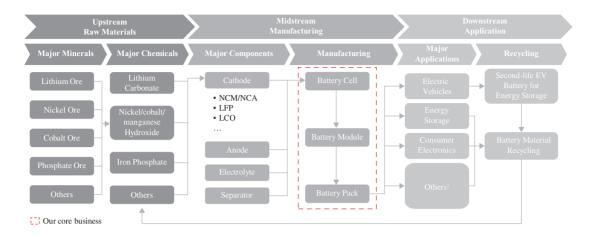
By the package shape of the battery cell, lithium-ion batteries can be classified into cylindrical cell, prismatic cell and pouch cell. Prismatic cell currently takes up the majority share of the lithium-ion battery market for new energy applications.

Overview of Lithium-ion Battery Value Chain

The lithium-ion battery value chain mainly includes five stages: (1) mining and processing of minerals; (2) cell components manufacturing; (3) battery cell, battery module and battery pack manufacturing; (4) battery end uses; (5) battery recycling.

Lithium-ion batteries are mainly used in (1) electric vehicles ("EVs") to power the electric motors; (2) energy storage systems ("ESSs") to store electrical energy in renewables resources and power stations; (3) other uses including consumer electronics, electric two-wheelers and electric tools. Lithium-ion batteries used in EVs and ESSs are together referred to as lithium-ion batteries for new energy applications.

Value Chain Analysis of Lithium-ion Battery Industry



Source: Frost & Sullivan

LITHIUM-ION BATTERY MARKET DEMAND

Overview of EV Battery Demand

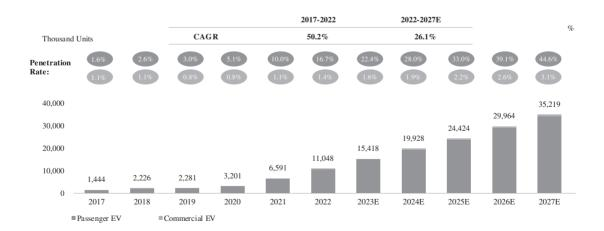
Overview of EV Market

Electric vehicles mainly comprise of battery electric vehicle ("BEV") and plug-in hybrid electric vehicle ("PHEV"). BEV refers to vehicles propelled solely by electric motors using battery. PHEV refers to vehicles that have an internal combustion engine with a motor along with a battery connected in parallel to the internal combustion engine. The extended-range electric vehicle ("EREV") is also a type of PHEV. Electric vehicles can be categorized by vehicle type, into passenger electric vehicle ("passenger EV") and commercial electric vehicle ("commercial EV").

Major economies have issued favorable policies that will drive the growth of the EV market. Major policies mainly focus on setting electrification target, providing subsidies for EV manufacturers, and promoting carbon neutrality and higher emission standards. For example, China 14th Five-Year Plan defines the EV industry as one of the new pillars of China's industrial system and the Chinese government encourages public institutions to adopt more EVs, and targets more than 30% of newly added vehicles to be EVs; in September 2022, Chinese authorities also announced to extend the exemption of purchase taxes on NEVs to the end of 2023. In China, the EV subsidy policy is a fiscal policy that directly subsidizes the EV buyers who purchase the EV. The EV subsidy amount varies depending on the model types, selling prices etc. The EV subsidy policy in China was first introduced in 2010 through *Notice of Launching Pilot Subsidies for Private Purchases of New Energy Vehicles* issued by the Ministry of Finance, Ministry of Technology, Ministry of Industry and Information Technology, and National Development and Reform Commission in May 2010, which provided

Others include electric two-wheelers, electric tools, etc.

up to RMB 60,000 and RMB 50,000 subsidies per car for electric vehicles and plug-in hybrid vehicles respectively in five pilot cities including Shanghai, Shenzhen, Hangzhou, Hefei and Changchun. In 2013, the subsidy program was expanded to more cities in China through Notice of on Continuing on the Promotion and Application of New Energy Vehicles issued by the four ministries mentioned above in September 2013, and the subsidies were set to be based on vehicle types and driving ranges. Since 2018, the subsidy policies have been tightened with decreased subsidies year over year. In December 2021, the four ministries issued Notice of Government Subsidies for Promotion and Application of New Energy Vehicles in 2022, which informed that the subsidies for new energy vehicles would terminate since January 1, 2023. In addition, the Chinese government also announced a tax policy that exempts the vehicle purchase tax of 10% to EV buyers effective since January 1, 2014. Such tax policy has been extended for several times. On June 19, 2023, the PRC government published the Announcement on Extending and Optimizing the Vehicle Purchase Tax Exemption Policy for New Energy Vehicles, according to the which, EVs purchased from January 1, 2024, to December 31, 2025, will be exempted from vehicle purchase tax, with a maximum tax exemption of RMB30,000 for each new energy passenger vehicle, and for new energy vehicles purchased from January 1, 2026, to December 31, 2027, the vehicle purchase tax will be reduced by half, with a maximum tax reduction of RMB15,000 for each new energy passenger vehicle. In the U.S., the Clean Energy for America Act further increases the tax credit per EV assembled in the U.S. Driven by the favorable government policies, continuous technology improvement and cost reduction, global EV market has achieved remarkable growth in the past and is expected to continue to grow. Global EV sales volume increased from 1,444 thousand units in 2017 to 11,048 thousand units in 2022 at a CAGR of 50.2%. The sales volume is expected to further increase to 35,219 thousand units in 2027, representing a 26.1% CAGR between 2022 and 2027, with penetration rates amounting to 44.6% and 3.1% for passenger and commercial EV respectively.



EV Sales Volume Forecast, Global, 2017 - 2027E

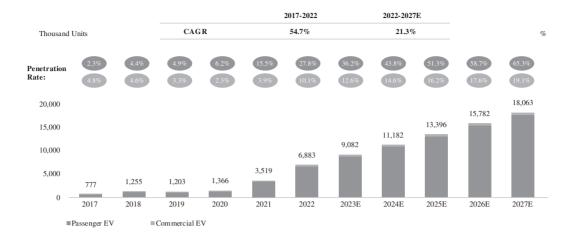
Source: Frost & Sullivan

China was the world's largest EV market by sales volume in 2022, with a sales volume of 6,883 thousand units. Over the past few years, China has promulgated favorable policies that drive the development of the EV industry. Chinese government started granting subsidies to EV buyers in 2010 to level the price difference with the combustion engine vehicles and to support the commercialization of EV. Originally the subsidy was set to end at the end of 2020 and it was extended to the end of 2022 due to the pandemic impact. Since January 1, 2023, the government no longer provides subsidies to EV buyers. Some EV OEMs cut prices in early 2023, considering the increasing competition due to weak demand in Q1 2023 as the first quarter is typically low season for vehicle sales, as well as price cuts in Internal Combustion Engine ("ICE") vehicles as traditional automakers were selling off their older inventories before stricter national emissions standards come into effect in July 2023. However, the price cuts from some of EV OEMs are not expected to be an ongoing trend across the industry, but rather were commercial decisions made by these OEMs at that point of time. The pricing strategies of EV OEMs are affected by a number of factors including customer demands, raw materials costs, competitive dynamics, corporate strategies, etc. and therefore are dynamic. We have seen some EV OEMs increased the selling prices of their car models in the second quarter of 2023. In addition, we have also seen some EV OEMs cutting prices on old car models while keeping launching new car with higher selling prices. The price cuts on the one hand boosted EV sales, but on the other hand added pressure on the margin to the EV OEMs, which may also consequentially impact the EV battery selling prices and the margin for the EV battery manufacturers.

As a result of the termination of the government subsidies and the competition from the ICE vehicles as mentioned above, the EV market in China experienced a temporary slowdown in the beginning of 2023. Total EV sales volume in the first quarter of 2023 was 1,585 thousand units with 26.3% y-o-y growth rate, which was significantly lower than the y-o-y growth rate of 144.1% achieved in the first quarter of 2022. The demand started to recover since the second quarter, in the second quarter of 2023, total EV sales volume in China was 2,159 thousand units with y-o-y growth rate of 60.9%, compared to the y-o-y growth rate of 94.3% achieved in the second quarter of 2022. In the first half of 2023, the total EV sales volume in China reached 3,744 thousand units, with a 44.1% y-o-y growth rate.

The EV market is expected to continue growing significantly, though with relatively lower growth rate compared to previous years. EV sales volume in China is expected to reach 18,063 thousand units, growing at a 21.3% CAGR from 2022 to 2027, with penetration rates being 65.3% and 19.1% for passenger EV and commercial EV respectively.

EV Sales Volume Forecast, China, 2017 - 2027E



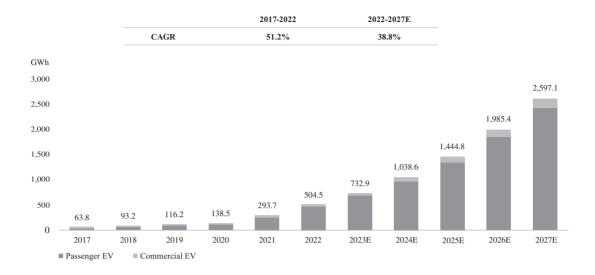
Source: China Association of Automobile Manufacturers, China Passenger Cars Association, Frost & Sullivan

Overview of EV Battery Market

EV battery is the power source of the entire EV and directly affects the performance including cruise range, safety, service life, charging time and adaptability of temperature. Lithium-ion batteries are widely adopted in EVs with its advantages of high energy density, more compact, long cycle life and high safety performance. Although there are several emerging new technology paths for EV batteries such as sodium-ion batteries and fuel cells, those are still in the early development stage and there remains gaps to realize mass production. Lithium-ion batteries will continue to dominate the EV battery market in the near future.

Driven by the increasing demand of downstream EVs, the global and China EV battery markets experienced strong growth and strong momentum is expected to continue in the near future. The global annual EV battery installations increased from 63.8GWh in 2017 to 504.5GWh in 2022 with a CAGR of 51.2%. It is expected to further grow to 2,597.1GWh in 2027, representing a CAGR of 38.8% between 2022 to 2027.

EV Battery Annual Installations¹, Global, 2017 – 2027E



Source: Frost & Sullivan

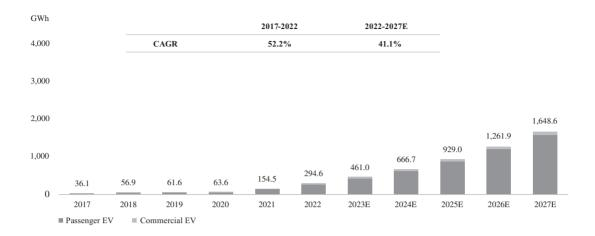
The annual installation of EV battery in China increased from 36.1GWh in 2017 to 294.6GWh in 2022, representing a CAGR of 52.2%.

As a result of the temporary slowdown in the downstream EV market in the beginning of 2023, the EV battery market experienced the similar trend. In the first quarter of 2023, the total EV battery installation in China was 65.9GWh, representing y-o-y growth rate of 28.4% compared to the 120.7% y-o-y growth rate achieved in the first quarter of 2022. As the demand gradually recovered since the second quarter of 2023, the total EV battery installation in China also recovered and recorded 86.2GWh in the second quarter of 2023 with 46.6% y-o-y growth rate. In the first half of 2023, the total EV battery installation in China was 152.1GWh, representing y-o-y growth rate of 38.1% compared to the 109.8% y-o-y growth rate achieved in the first half of 2022. In the third quarter of 2023, the total EV battery installation in China was 103.5GWh with 23.9% y-o-y growth rate. The EV battery market is expected to continue growing significantly through with relatively lower growth rate compared to previous years. It is expected to reach 1,648.6GWh by 2027, with a CAGR of 41.1% between 2022 and 2027.

Note:

Installations refer to the actual batteries volume installed in downstream applications such as EVs and ESSs, which is an industry recognized metric for market size and market share analysis.

EV Battery Annual Installations, China, 2017 - 2027E



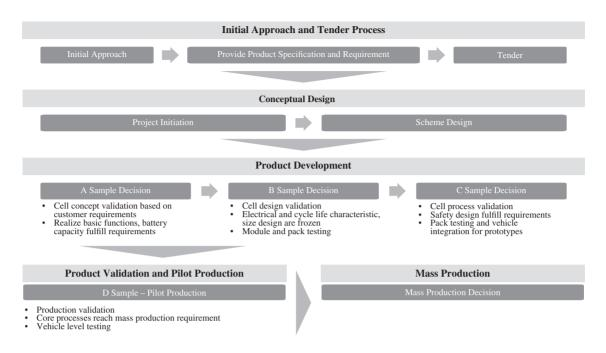
Source: China Automotive Battery Innovation Alliance, Frost & Sullivan

Selection Criteria and Selection Process of EV Battery Suppliers

EV OEMs typically select EV battery suppliers based on the overall viability of the proposal put forward by potential suppliers. There are various factors that are taken into consideration during the selection process, including technical specifications and other qualitative criteria. For the technical specifications, EV manufacturers these days typically expect EV batteries to have an energy density of 170Wh/kg or above (for LFP batteries) or 240Wh/kg or above (for ternary batteries), cycle life of 3,000 times or above (for LFP batteries for mid-to-high end passenger vehicles) or 4,000 times or above (for LFP batteries for commercial vehicles) or 1,500 time (for ternary batteries), and capacity of 100Ah or above.

Apart from the technical specifications, there are also qualitative criteria including the ability to customize products, the consistency of product quality, capability to maintain a stable supply, production lead time, production capacity and allocation of resources, team reputation, customer communication and service, as well as the supplier's historical performance.

Below is a flow of a typical selection process from EV OEMs for EV battery suppliers.



Source: Frost & Sullivan

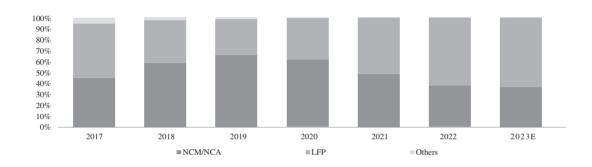
Ternary and LFP Batteries for EV in China

Ternary battery and LFP battery are the major types of lithium-ion batteries that are applied in EVs. Generally, ternary batteries have higher energy density and higher charging efficiency but have to meet higher technical requirements to assure battery safety, while LFP batteries have longer cycle life and lower materials cost. Benefiting from government subsidies, ternary batteries with higher energy density gained the most of market share from 2018 to 2020 in China. From 2021 onwards, LFP battery has become more widely applied in EVs than ternary battery in China mainly due to the following drivers:

- Inherent advantages over ternary battery: LFP battery has better thermal stability with better safety characteristic, higher cycle life which normally reaches 2,000 4,000 times, as well as lower cost. In comparison, ternary batteries usually have a cycle life of 1,500-2,000 times;
- Abundant upstream raw materials: Ferrous lithium phosphate is used as cathode
 material of LFP battery, which is abundant in nature, while ternary battery contains
 metals such as cobalt and nickel, which are scarce resources that are more
 vulnerable to supply and price fluctuations;

- Suitability for vehicle application: Although the energy density of LFP battery is lower than that of ternary battery, the battery capacity is sufficient for daily commuting, which makes LFP battery more suitable for low-and middle-end EVs to keep costs down and provide cost-effective options, which caters to the affordability needs of the large population base in China;
- OEMs applying LFP battery successively: As Chinese EV battery manufacturers
 continue to develop and introduce LFP battery with higher energy density based on
 cutting-edge technologies, downstream OEMs continue to apply more LFP batteries
 to their vehicle models, in consideration of the improving drive range and lower
 safety risks LFP battery provides.

EV Battery Annual Installations Percentage Breakdown, by Battery Type, China, 2017 – 2023E



Source: China Automotive Battery Innovation Alliance, Frost & Sullivan

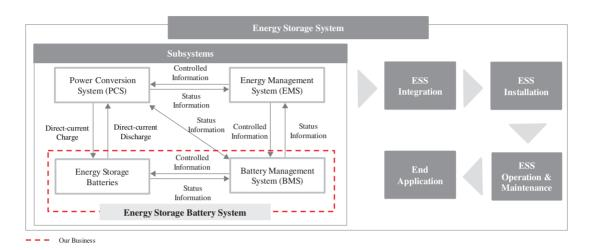
Overview of ESS Battery Demand

Introduction of Energy Storage System and ESS Battery

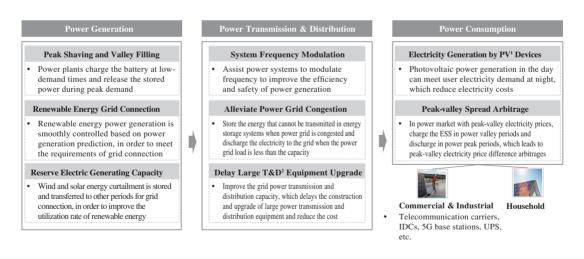
Energy storage system refers to the device of converting various energy forms from power generating systems into a form that can be stored for converting back to electrical energy when needed. With the development of renewable energy, the demand for ensuring energy stability has increased significantly, since renewable energy such as wind and solar power frequently meets problems of intermittency and volatility. There are two major energy storage technologies, namely mechanical energy storage which takes advantage of kinetic or gravitational forces to store energy, as well as electrochemical energy storage which stores energy in a chemical form. Pumped hydro storage is a kind of mechanical energy storage technology and is the most mature power storage technology, accounting for approximately 90% of cumulative installed energy storage capacities globally. Compared to pumped hydro technology, electrochemical energy storage has been growing rapidly in recent years, with its advantage of strong environmental adaptability and economic suitability. Electrochemical energy storage batteries include lithium-ion batteries, lead-acid batteries, sodium-sulfur batteries and flow batteries, among which lithium-ion batteries currently have the dominant position due to cost effectiveness and optimal physical performance.

Electrochemical energy storage battery system is mainly composed of ESS battery (in the form of module), battery management system ("BMS"), energy management system ("EMS"), and power conversion system ("PCS"). According to Frost & Sullivan, ESS battery module takes up approximately 60% of the total cost.

Energy Storage System Overview



Electrochemical energy storage battery system is widely used in various applications in the energy storage systems from power generation, power transmission and distribution to power consumption.



Source: Frost & Sullivan

- 1 PV refers to photovoltaic
- 2 T&D refers to power transmission and distribution

Overview of ESS Market

The ESS market is primarily driven by government policies globally. With the "carbon-neutral" target, governments in major economies have released a series of policies to encourage the development of renewable energy and ESS projects. For example, China issued 14th Five-Year Plan on New Energy Storage Development Implementation Plan, which promotes the scale-up and industrialization of ESS market, targeting to enhance the technological performance of electrochemical ESSs and reduces the systematic cost by over 30% by 2025. To achieve this goal, R&D and commercialization of new energy storage solutions are encouraged to support China's carbon neutrality target. China also issued Blue Book of New Power System Development in January 2023, which encourages the development of energy storage multi-technology routes in multi-application scenarios in large scale to meet the demand of the power system for intra-day balance adjustment. In April 2023, China published Guiding Opinions on Strengthening the Stability of New Power Systems, pointing out that the government should actively promote the construction of new energy storage and fully leverage the advantages of various new energy storage technologies and explore new scenarios for integrated energy storage development so as to improve the power system security and efficiency. U.S.'s Better Energy Storage Technology Act provides US\$50 million for demonstration programs of ESSs in each of fiscal years from 2020 through 2024. Supportive policies, lucrative subsidies and more established business models are expected to drive ESS adoption around the world. Growing integration needs for renewable energy and the increased frequency of extreme events will make energy storage a critical element in many power systems globally.

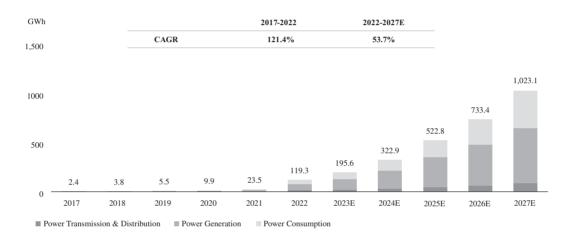
From 2016 to 2022, the global cumulative installations of the ESS market increased from 168.7 GW to 274.6 GW, and the global cumulative installations of electrochemical energy storage increased from 1.8 GW to 80.3 GW, accounting for 29.3% of the total energy storage market in 2022. In particular, from 2016 to 2022, the global cumulative installations of lithium-ion battery energy storage increased from 1.2 GW to 78.8 GW, accounting for 98.2% of the total electrochemical energy storage market in 2022. Lithium-ion battery energy storage is dramatically expanding its market share in the global energy storage industry.

Overview of ESS Lithium-ion Battery Market

According to Frost & Sullivan, global annual ESS battery installations increased at a CAGR of 121.4% from 2.4GWh in 2017 to 119.3GWh in 2022. ESS battery will be applied in a wider range of scenarios in the future. With the increasing global penetration of energy storage in industrial, commercial and household uses, and the rapidly growing number of 5G base stations, power consumption will become one of the most important categories for ESS batteries uses. As a result, it is expected that annual ESS battery installation will continue to increase at a CAGR of 53.7% from 2022 to 2027 and achieve 1,023.1GWh by 2027.

According to Frost & Sullivan, LFP batteries dominate the ESS battery market with over 90% market share. Most of the leading Chinese ESS battery manufacturers have served the global downstream customers and played a critical role in the value chain of global ESS market. According to Frost & Sullivan, over half of the ESS batteries that are produced in China are sold to end customers overseas. As such, compared to the China ESS battery market, the global ESS battery market is more meaningful and relevant for the industry players such as the Company. The leading Chinese manufacturers have established mature energy storage industry chains with large-scale lithium-ion battery production bases, which have contributed to significant competitive advantages in terms of safety and performance, production cost and supply chain.

ESS Battery Annual Installations, by Downstream Applications, Global, 2017 – 2027E



Source: Frost & Sullivan

According to Frost & Sullivan, China annual ESS battery installations increased at a CAGR of 162.6% from 0.2GWh in 2017 to 22.6GWh in 2022. It is expected that annual ESS battery installation will continue to increase at a CAGR of 51.5% from 2023 to 2027 and achieve 234.4GWh by 2027.

GWh 2017-2022 2023-2027E CAGR 162.6% 51.5% 300 234.4 200 162.9 108.9 100 69.7 43.3 22.6 4.2 24 0.2 0.5 0.9 2017 2018 2020 2021 2022 2023E 2024E 2025E 2026E 2027E 2019

■ Power Consumption

ESS Battery Annual Installations, by Downstream Applications, China, 2017-2027E

Source: Frost & Sullivan

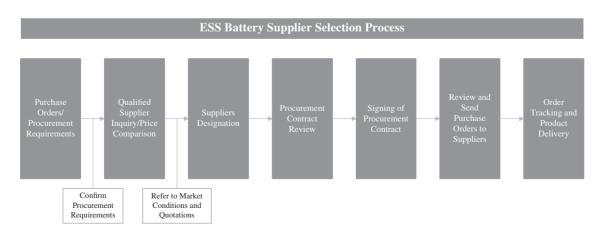
■ Power Transmission & Distribution

Selection Criteria and Selection Process of ESS Battery Suppliers

■ Power Generation

Similar to EV OEMs, ESS customers also select ESS battery suppliers based on the overall viability of the proposal put forward by potential suppliers and consider various factors including technical specification and other qualitative criteria as mentioned above. For example, regarding technical specifications, ESS customers typically expect ESS batteries to have a cycle life of 6,000 times or above.

Below is a flow of a typical selection process from ESS customers for ESS battery suppliers.



Source: Frost & Sullivan

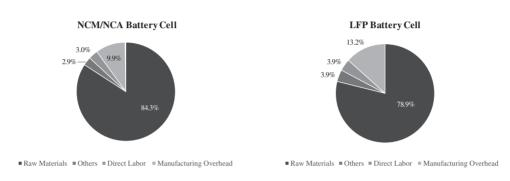
LITHIUM-ION BATTERY PRODUCTION

Lithium-ion Battery Cost Breakdown

EV batteries that are installed in EVs are typically integrated from cell, module to pack.

Raw materials are the largest component of the costs of lithium-ion battery cell, taking around 80% of total costs, followed by manufacturing cost and direct labor cost.

Cost Breakdown of Battery Cell, China, 2022



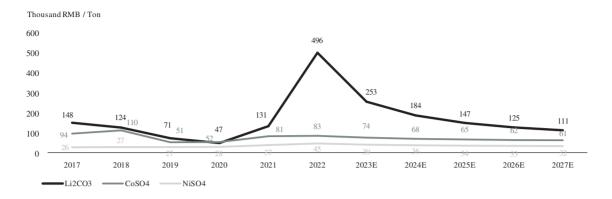
Source: Frost & Sullivan

Lithium-ion Battery Raw Materials Price Analysis

The major raw materials for cathode mainly include lithium carbonate/lithium hydroxide, cobalt sulphate, nickel sulphate and iron phosphate. Prices of these raw materials have increased significantly in 2021 and 2022 due to the strong demand from the growth of EV and ESS markets and constrained raw materials supply globally. Increasing prices in 2021 and 2022 motivated the raw materials suppliers to expand production capacity and also attracted new players to enter the market. As a result, the raw materials supply increased since 2023. In addition, due to the challenging macro economy and the temporary slowdown in the EV market in early 2023, the demand for the raw materials was also impacted. As a result, the prices of the key raw materials decreased significantly in 2023, especially for the key raw material lithium carbonate. The average price of lithium carbonate decreased from RMB496,000 per ton in 2022 to RMB168,900 per ton as at the end of September 2023, which further decreased to RMB131,000 per ton as at the end of November 2023.

According to Frost & Sullivan, the current lithium carbonate prices have fallen to the marginal costs of some players. Starting from September 2023, some of the lithium carbonate producers have announced production cuts, which is expected to provide some support to the price. It is expected that the average price of lithium carbonate to be RMB184,000 per ton in 2024 and RMB147,000 per ton in 2025. In addition, it is expected that the lithium industry to become more mature in the next few years with more big players entering the market, and the fluctuation in lithium carbonate prices would be less significant compared to that in 2022 and 2023.

Average Price of Major Raw Materials, China, 2017 - 2027E

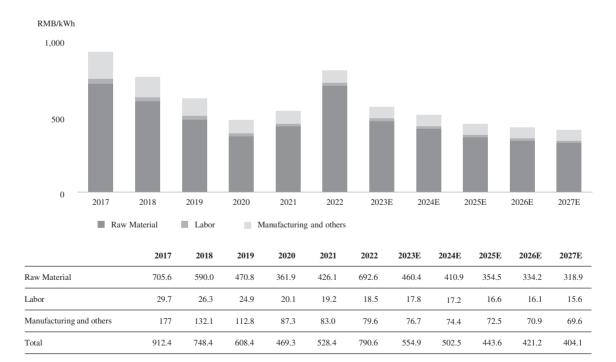


Source: Frost & Sullivan

Lithium-ion Battery Cost Forecast

Driven by continued technology advancement and increasing production scale, the cost of lithium-ion battery had been steadily declining from 2017 to 2020. The recent cost upswing in 2021 and 2022 is largely caused by the rising prices of major raw materials as mentioned above. In the long run, with the supply expansion for upstream raw materials, it is expected that the raw material price will decrease gradually, which will lead to a decline of the cost of lithium-ion battery cell and pack.

Average Cost of EV Battery Cell, China, 2017 - 2027E



Source: Frost & Sullivan

LITHIUM-ION BATTERY PRICES

As the cost of lithium-ion batteries declined significantly from 2017 to 2020, the price of lithium-ion batteries also declined from 2017 to 2020. From 2017 to 2020, the price of EV battery cell decreased from 1.23 RMB/Wh to 0.56 RMB/Wh.

However, in 2021 and 2022, due to the rising price of raw materials, the price of lithium-ion batteries also increased. The price of EV battery cell increased from 0.56 RMB/Wh in 2020 to 0.57 RMB/Wh in 2021 and further increased to 0.86 RMB/Wh in 2022. Similarly, the price of ESS battery pack increased from 1.15 RMB/Wh in 2020 to 1.18 RMB/Wh in 2021 and further increased to 1.34 RMB/Wh in 2022.

In the future, it is expected that the price of lithium-ion batteries will continue to move in line with the cost. The decrease of the raw materials costs and the economics of scale of production are expected to drive down the production cost and the market prices of the lithium-ion batteries.

KEY DRIVERS FOR LITHIUM-ION BATTERY MARKET GROWTH

EV battery market growth

Accelerating vehicle electrification process: With the "net-zero" targets, traditional automotive companies and new EV companies continue to accelerate their deployment of EVs. The accelerating vehicle electrification process will lead the EV battery market to grow rapidly.

Favorable government policies: As mentioned in "- Overview of EV market" in this section, major economies have issued favorable policies that will drive the growth of the EV market. Major policies mainly focus on setting electrification target, providing subsidies for EV manufacturers, and promoting carbon neutrality and higher emission standards. It is expected that such favorable policies will continue to promote the EV penetration and the growth of the EV battery market.

Continuous price and cost reduction for EV batteries: EV battery accounts for 30-40% of the total electric vehicle cost. With the improvements in battery technology, coupled with economies of scale by battery suppliers, battery production costs have dropped significantly in past few years and are expected to continue to reduce in the future. EV battery cost reduction will motivate the further price reduction of EVs, driving the growth of the EV battery industry.

ESS battery market growth

Energy transition in wide application scenarios: Energy storage batteries are deployed in a wide span of scenarios in power system including power generation, power transmission & distribution, power consumption, etc. The rapidly growing renewable energy power system construction will lay the solid foundation for the large-scale deployment of energy storage. As the energy transition accelerates, the energy storage batteries will embrace more opportunities.

Favorable government policies: As mentioned in "- Overview of ESS market" in this section, with the "carbon-neutral" target, governments in major economies have released a series of policies to encourage the development of renewable energy and ESS projects. It is expected that such favorable policies will continue to promote the growth of the installation of energy storage projects and the growth of the ESS battery market.

Continuous price and cost reduction for ESS batteries and energy storage systems: During the past few years, with the advancement in manufacturing technology, expansion of production scale, and the standardization of products, the cost and price of lithium-ion battery storage system have witnessed a decreasing trend. As more market players accumulate experience in R&D and improve the production efficiency, the production cost and other indirect expenses of lithium-ion battery storage system are expected to further decrease, which will further foster the scalable commercialization of lithium-ion battery storage technology.

COMPETITIVE LANDSCAPE

Lithium-ion battery industry, especially EV battery market is highly concentrated in China, with top 10 producers accounting for over 90% of total installations in China in 2022. The ESS battery market is also highly concentrated, with the top 10 global ESS lithium-ion battery producers accounting for nearly 80% of total installations in the world in 2022. As a relatively new player into the industry that established in 2017 and achieved commercial production in 2019, the Group is growing quickly and has been gaining market shares.

In terms of lithium-ion battery installations for new energy applications, we ranked No. 10 globally and No. 6 among the China-based manufacturers in both 2022 and the first half of 2023, according to Frost & Sullivan. In terms of EV battery installations in China, we ranked No. 10 in both 2022 and the first half of 2023, according to the same source. In terms of ESS battery installations, we ranked No. 3 globally in 2022, and No. 4 globally in the first half of 2023, according to the same source.

Although the downstream battery demand from EV market and ESS market remain solid, the competition level in the lithium-ion battery industry has been increasing, as major players expanding the production capacity quite aggressively during the past few years. With the increasing production capacity and battery supply, the capacity utilization rate for the major players declined in 2023 compared to 2022. The change in our market ranking among the lithium-ion battery manufacturers globally in terms of global ESS battery installations also reflected the intense industry competition and the challenging competitive landscape.

There may be risks of overcapacity if the demand was not able to keep pace with the rapid capacity expansions. Under such competitive environment, leading companies with strengths in production scale, cost effectiveness, integrated and stable supply chain will be well-positioned to continue to stay competitive. While companies with smaller scale, less stable supply chain with less cost advantages will be faced with challenges.

Ranking of Manufacturers of Lithium-ion Battery for New Energy Application¹, Global, 2022

Rank	Company	Installations, (GWh)	Market share (%) ²
1	CATL (寧德時代)	229.4	36.8%
2	BYD(比亞迪)	82.6	13.2%
3	LG Energy(LG新能源)	73.5	11.8%
4	Panasonic (松下)	39.2	6.3%
5	Samsung SDI(三星SDI)	30.4	4.9%
6	SK On	27.8	4.5%
7	CALB (中創新航)	20.0	3.2%
8	Gotion (國軒高科)	17.7	2.8%
9	EVE(億緯鋰能)	16.3	2.6%
10	The Company(瑞浦蘭鈞) ³	15.6	2.5%

Source: Frost & Sullivan

Ranking of Manufacturers of Lithium-ion Battery for New Energy Application¹, Global, 2023H1

Rank	Company	Installations, 2023H1 (GWh)	Market share (%) ² , 2023H1
1	CATL (寧德時代)	146.1	35.8%
2	BYD(比亞迪)	60.6	14.8%
3	LG Energy(LG新能源)	46.3	11.3%
4	Panasonic (松下)	22.8	5.6%
5	CALB (中創新航)	16.2	4.0%
6	SK On	15.9	3.9%
7	EVE(億緯鋰能)	15.6	3.8%
8	Samsung SDI(三星SDI)	14.9	3.7%
9	Gotion (國軒高科)	9.4	2.3%
10	The Company (瑞浦蘭鈞)3	7.7	1.9%

Ranking of Manufacturers of EV Battery, China, 2022

Rank	Company	Installations (GWh)	Market share (%) ⁴
1	CATL (寧德時代)	142.0	48.2%
2	BYD(比亞迪)	69.1	23.5%
3	CALB (中創新航)	19.2	6.5%
4	Gotion (國軒高科)	13.3	4.5%
5	Sunwoda(欣旺達)	7.7	2.6%
6	EVE (億緯鋰能)	7.2	2.4%
7	SVOLT (蜂巢能源)	6.1	2.1%
8	Farasis (孚能科技)	5.4	1.8%
9	LG Energy(LG新能源)	5.2	1.8%
10	The Company(瑞浦蘭鈞)	5.1	1.7%

Ranking of Manufacturers of EV Battery, China, 2023H1

Rank	Company	Installations 2023H1 (GWh)	Market share (%) ⁴ , 2023H1
1	CATL(寧德時代)	66.0	43.4%
2	BYD(比亞迪)	45.4	29.9%
3	CALB (中創新航)	12.6	8.3%
4	EVE(億緯鋰能)	6.6	4.4%
5	Gotion (國軒高科)	6.1	4.0%
6	Sunwoda (欣旺達)	3.7	2.5%
7	LG Energy(LG新能源)	2.8	1.9%
8	SVOLT(蜂巢能源)	2.0	1.3%
9	Farasis (孚能科技)	1.9	1.2%
10	The Company(瑞浦蘭鈞)	1.8	1.2%

Source: China Automotive Battery Innovation Alliance, Frost & Sullivan

Ranking of Manufacturers of ESS Battery, Global, 2022

Ranking of Manufacturers of ESS Battery, Global, 2023H1

Rank	Company	Installations (GWh)	Market share (%)	Rank	Company	Installed Capacity, 2023H1 (GWh)	Market share (%), 2023H1
1	CATL (寧德時代)	37.8	31.7%	1	CATL (寧德時代)	34.1	32.8%
2	BYD (比亞迪)	12.2	10.2%	2	BYD (比亞迪)	12.9	12.4%
3	The Company(瑞浦蘭鈞)	10.5	8.8%	3	EVE(億緯鋰能)	9.0	8.7%
4	EVE (億緯鋰能)	9.1	7.6%	4	The Company(瑞浦蘭鈞)	5.9	5.7%
5	Samsung SDI(三星SDI)	6.1	5.1%	5	Hithium (海辰儲能)	5.2	5.0%
6	Gotion (國軒高科)	3.6	3.0%	6	Great Power(鵬輝能源)	5.1	4.9%
7	Great Power(鵬輝能源)	3.3	2.8%	7	Envision (遠景能源)	3.4	3.3%
8	LG Energy(LG新能源)	3.1	2.6%	8	CALB (中創新航)	3.2	3.0%
9	Hithium (海辰儲能)	3.0	2.5%	9	Gotion (國軒高科)	2.9	2.8%
10	ZTT(中天科技)	2.8	2.4%	10	Ganfeng Lithium(贛鋒鋰電	图) 2.5	2.4%

Source: Frost & Sullivan

Notes:

1 New energy applications mainly include electric vehicles and energy storage systems.

- The market share is calculated by dividing lithium-ion battery installations of global manufacturers for new energy application by the market size of global EV battery installations plus ESS battery installations.
- 3 The Company ranked 6th among the China-based lithium-ion battery manufacturers for new energy application.
- 4 The market share is calculated based on installed capacity in China.

KEY SUCCESS FACTORS OF LITHIUM-ION BATTERY MANUFACTURERS

R&D Capabilities: EV and ESS battery products iterate fast with the development of technologies. Battery manufacturers with strong R&D capabilities that can cater to customers' specific needs tend to attract leading EV OEMs and ESS customers. The battery innovation lies in all aspects including battery materials, battery structure, technical characteristics, production process, etc.

Product Customisation Capabilities: Different customers tend to have different technical specification requirements for batteries with different designs, which requires battery manufacturers to have strong product development capabilities to develop new products that cater to the specific needs in a short period of time.

Safety Performance: The safety performance has always been the most crucial factor of EV and ESS battery products. Heat insulation and good heat dissipation system such as air-cooling, liquid-cooling system as well as battery management system which can monitor real-time battery status are important for the safety performance.

Technical Performance: There are various technical parameters that EV OEMs and ESS customers will consider when selecting battery suppliers, including energy density, battery capacity, high-temperature performance, low-temperature performance, cycle times, self-discharge rate (i.e. rate at which the battery loses charge while the battery is not being used), battery degradation, fast charging features, etc.

Product Consistency: Battery product consistency refers to the ability of EV/ESS battery manufacturers to produce batteries with consistent performance and characteristics across multiple units. Consistency is a crucial aspect in ensuring that EV/ESS batteries meet the specified performance criteria and to be reliably integrated into EVs/ESSs.

Production Cost: As selling price is one of the crucial factors that EV OEMs and ESS customers consider when selecting suppliers. Therefore, battery manufacturers which have large production scale, mass production capabilities, high production utilisation rate and production efficiency, as well as stable and low-cost supply chain are able to achieve lower production costs and are in turn more competitive.

Production Lead Time and Production Capabilities: As the downstream demand from EV and ESS industries are increasing rapidly, battery manufacturers with enough production capacity and with capabilities to deliver the products in shorter lead time are more competitive.

KEY TRENDS OF LITHIUM-ION BATTERY MARKETS

Securing Access to Upstream Raw Materials

In light of the recent supply shortage and rising prices of key raw materials, battery manufacturers are adopting multiple strategies to achieve greater upstream control, including acquiring and investing in upstream mineral assets, entering into long-term contracts with key suppliers, establishing joint ventures with key suppliers, as well as establishing in-house production capabilities of key battery components. It is expected that major players will continue to deepen their upstream integration in order to be more competitive. However, direct investment into upstream mine assets goes with risks as this requires large amount of capital, technologies and experiences in mining operations, which could be challenging for battery manufacturers that lack relevant experience in mining industry. On the other hand, the Chinese government has been promoting the development of the key upstream resources such as lithium and nickel for battery materials to ensure stable supply and prices of these materials. For example, in January 2023, Ministry of Industry and Information Technology of PRC, together with the other 5 ministries issued Guiding Opinions on Promoting the Development of the Energy Electronics Industry, which encouraged the industry players to secure the key upstream lithium, nickel, cobalt and platinum resources and promoted the development of substitute materials. In November 2022, Ministry of Industry and Information Technology of PRC and State Administration of Market Regulation together issued Notice on Promoting the Coordinated and Stable Development of the Lithium-ion Battery Industry Supply Chain, which encouraged lithium battery manufacturers, lithium battery material manufacturers, upstream mineral resource companies, lithium battery recycling companies, etc., to coordinate and together guide the upstream and downstream players to stabilize market expectations, clarify supply, demand and prices, and to ensure stable supply.

Continuous Technology Innovation and Breakthroughs on Battery Performance

In recent years, with the advancement of technologies, battery energy density, operating temperature range, charging efficiency, and safety performance have continued to be improved, and the innovation is expected to progress. On anode and cathode materials, more high-performance cathode materials such as high nickel content, lithium-rich manganese bases, and silicon carbon as anode materials will gradually be widely used. On electrolytes, the R&D of solvents, additives, solid electrolytes will continue to progress. Regarding separators, high-strength, high-safety composite separators will become the direction. In addition, battery operation and analysis platforms will also be developed to provide customers with battery intelligent solutions. It is also expected that the technology evolution will be more progressive rather than disruptive, and most of the innovation will be based on the current technologies.

Continuous Price and Cost Reduction

With the advancement of manufacturing technologies, expansion of production scale, standardization of products and intensified competition among manufacturers, the production cost and selling price of lithium-ion batteries have witnessed a decreasing trend. In the future, as most of the market players will accumulate experience in R&D and simplify manufacturing procedures, the production cost and other indirect expenses will decrease further, which will further foster the scalable commercialization of the lithium-ion battery technology.

Battery Recycling

As lithium-ion batteries reach their end-of-service on EV and ESS, treatment of such waste battery would be an important topic. For example, due to different characteristics of downstream applications, waste EV batteries could be recovered for further use in energy storage, low-speed EVs and other fields that require lower battery electrochemical performance. Lithium-ion batteries can also be recycled to extract metals or battery materials. As the cost of battery raw materials has been increasing in recent years, waste battery recycling process can help extract the valuable metals such as nickel, cobalt and lithium to be re-used as raw materials for lithium-ion batteries production, which could to some extent lower raw material cost and provide additional raw materials supply for the battery manufacturers. It is expected that major battery manufacturers will enter into and expand presence in battery recovery and recycle business to achieve cost reduction and environmental protection. Battery recycling will also be an important source of battery supply in the future, and the recycling industry of EV batteries will gradually develop towards standardization, centralization and industrialization.

BARRIERS OF ENTRY

The lithium-ion battery industry is characterized by intensive input of capital and technology, as well as high dependence on stable supply chain. For newcomers, it requires significant amount of efforts and capital for them to build up and demonstrate competitive R&D and production capabilities. As the industry continues to grow, players also need to improve control of its supply chain to stay competitive.

Technology Barrier

It takes significant amount of time and capital for lithium-ion battery manufacturers to achieve breakthroughs in key technologies and mature applications through independent R&D. The industry is still undergoing rapid technical iteration, with a variety of technological paths. A strong team of R&D professionals is also required to realize such technological capabilities. Such characteristics of the industry would create substantial technological entry barriers.

Scale Barrier

The lithium-ion battery industry has significant scale barrier, as its production has the characteristics of economies of scale. Companies with large production scale and abundant capital have considerable scale advantages in raw materials procurement and production operations. Additionally, research and development of lithium-ion batteries requires constant and large amount of capital, which is only affordable to large-scale players.

Brand Barrier

Due to the long service life of lithium-ion batteries, it takes a relatively long period of time for downstream customers to make an accurate assessment of the battery product's performance and safety, which are important for both EV and ESS applications. For EV batteries, OEMs would require constant supply throughout an EV model's life cycle and would not easily switch battery suppliers once the cooperation and brand recognition are established. As newcomers lack brand recognition and reputation, it would be challenging for them to acquire customers and build brand equity in a short period of time.

Supply Chain Barrier

As raw materials costs account for the majority of the total costs of lithium-ion batteries, securing stable, low-cost, and high-quality raw materials is one of the key competitiveness for the battery manufacturers. For newcomers, they face a high barrier in supply chain management as they are not as established and connected as major incumbents especially in terms of scale and reputation, and therefore tend to have less bargaining power when negotiating with suppliers.

Capital Investment Barrier

The lithium-ion battery industry is a capital-intensive manufacturing industry. The cost of product design and development is relatively high in the early stages, and a large amount of capital is required upfront. Simultaneously, operational capital must be used in the production and operation process to ensure raw materials purchases, capital turnover, and production and sales scale expansion. As a result, new entrants face a high barrier.

ALTERNATIVE BATTERY TECHNOLOGIES

While it is expected that lithium-ion batteries will remain dominant in battery technologies in the near future, researchers and industry players continue to explore new materials and technologies to reduce the costs and enhance the performance of batteries to facilitate the energy transition, including sodium-ion batteries which uses sodium as the charge carriers.

Sodium-ion battery technology aims to reduce dependence on lithium resources and develop low-cost and high-safety battery systems. Like lithium-ion batteries, sodium-ion batteries are mainly made up of cathode and anode materials, electrolytes, and separators. Compared to lithium-ion batteries, the advantages of sodium-ion batteries lie in their affordability and safety. Sodium, being more abundant and less expensive, offers a more affordable alternative to lithium-ion batteries. In addition, compared with lithium batteries, sodium-ion batteries are relatively safer and are less prone to overheating or explosion. However, compared to lithium-ion batteries, sodium-ion batteries generally has lower energy density.

It is expected that sodium-ion batteries could take up places in applications that currently use lead-acid batteries, such as electric two-wheeled vehicle, backup power supplies, and low-speed electric vehicle, etc.

However, the sodium-ion battery industry is still in pre-commercialization stage, where the industry players are still conducting R&D and pilot-scale production. Lithium-ion battery producers in China, such as CATL, Great Power, and the Company, as well as non-lithium-ion battery producers such as HiNa Battery Technology Co., Ltd, Natrium Energy Co., Ltd, Zoolnasm Energy Technology Co., Ltd are actively exploring the technologies and its applications. Due to the dynamic and evolving nature, the landscape is yet to reveal clear industry leaders.

The sodium-ion battery industry is expected to commercialize in the next 2-3 years. However, this depends on several factors, especially on raw material pricing, technological breakthroughs, and the implementation of downstream applications. The successful commercialization will rely on addressing these critical aspects, ensuring not only economic viability but also the integration of sodium-ion battery technology into diverse applications.

AN OVERVIEW OF THE LAWS AND REGULATIONS OF THE PRC

A summary of the significant PRC laws, rules and regulations affecting our business activities is set out in this section.

PRINCIPAL REGULATORY AUTHORITIES

We focus on the R&D, manufacturing and sales of lithium-ion EV battery products and ESS battery products, and are mainly subject to the supervision of the National Development and Reform Commission (the "NDRC") and the Ministry of Industry and Information Technology of the PRC (the "MIIT").

The main functions undertaken by the NDRC include: formulating and implementing strategies on national economic and social development; medium and long-term development plans and annual plans, coordinating economic and social development, instructing the promotion of and comprehensively coordinating the reform of economic system and strategic adjustment of economic structure, advising on comprehensive application of economic measures and policies, including the opinions about the development of industries such as EVs and New Energy Storage.

The main functions undertaken by the MIIT include: formulating and implementing industrial planning, plans and policies; monitoring the ordinary operation of industrial sector; and conducting research and publishing relevant information; formulating and implementing the policies on industrial energy conservation and comprehensive utilization of resources and promotion of clean production.

PRINCIPAL REGULATORY LAWS AND REGULATIONS

Our business activities in China shall comply with a large number of legal rules that covers the sections of R&D, manufacturing and sales of lithium-ion EV battery products and ESS battery products, labor issues, intellectual properties, and tax issues and are subject to government's supervision.

REGULATIONS RELATING TO EV & ESS LITHIUM BATTERY INDUSTRIES

There has been an intensive promulgation of regulations on EV batteries since 2013. The company complies principally with a series of regulations on EV batteries and new energy industry including: "Conditions on the Regulation of Lithium-ion Battery Industry" (《鋰離子電池行業規範條件》) and "Interim Measures for the Management of Recycling and Use of Power Storage Batteries for New Energy Vehicles" (《新能源汽車動力蓄電池回收利用管理暫行辦法》) while regulations on the industry were gradually enhanced.

According to the Guiding Catalog for Industrial Restructuring (《產業結構調整指導目錄》(2011年本) (2013修正)), which was promulgated by the NDRC on February 16, 2013 and was effective on May 1, 2013, all of EV & ESS Lithium-ion batteries, LFP for lithium-ion batteries and other cathode materials and lithium-ion battery automated production equipment manufacturing fell into the encouraged industries in the catalog and remained being encouraged according to the Guiding Catalog for Industrial Restructuring (產業結構調整指導目錄(2019年本)》) enacted on December 30, 2019 with the latest amendment on December 30, 2021 by the NDRC.

According to the "Conditions on the Standardization of Lithium Battery Industry" (《鋰離子電池行業規範條件》), which was promulgated by MIIT on August 31, 2015 with the latest amendment on December 10, 2021, EV batteries are divided to Energy Module and Power Module. For Energy Module batteries adopting ternary materials, the energy density should be no less than 210Wh/kg for single battery and 150Wh/kg for battery pack. For Energy Module batteries adopting other energy types, the energy density should be no less than 160Wh/kg for single battery and 115Wh/kg for battery pack. For Power Module batteries, the power density should be no less than 500W/kg for single battery and 350W/kg for battery pack. The capacity maintenance rate should be no less than 80% with a cycle life of more than 1000 times.

In order to lead the common practice of the lithium battery industry, the MIIT has enacted the "Management Measures of Standardization Announcement of Lithium Battery Industry "(《鋰離子電池行業規範公告管理辦法》) according to the "Conditions on the Standardization of Lithium Battery Industry" (《鋰離子電池行業規範條件》), stimulating that the responsible departments of industry and information technology in each province, autonomous region and municipality directly under the Central Government are responsible for the acceptance, verification and submission of announcement applications for lithium battery industry enterprise in the region, and for supervising and checking the implementation of the standardization conditions. The MIIT is responsible for the management of the national lithium battery industry Standardization announcement, the organization of reviewing, sampling, publishing and announcing of application materials recommended by responsible industrial departments in the province level, and for the dynamic management of list of standardization announcement of Lithium Battery Industry.

The Interim Measures for the Management of Recycling and Use of Power Storage Batteries for New Energy Vehicles (《新能源汽車動力蓄電池回收利用管理暫行辦法》) promulgated by 8 departments such as the MIIT, the Ministry of Science and Technology and Ministry of Transportation on January 26, 2018 fully embodies the principle of whole product lifecycle management, clarifies the corresponding responsibilities of relevant enterprises for EV battery recycling in relation to the design, production, sale, usage, maintenance, scrapping, recycling, utilization and other upstream and downstream aspects of the industry chain, ensuring the effective use and environmentally friendly disposal of EV batteries and building a close-ended management system. Vehicle manufacturers should establish recycling channels for EV batteries and should set up recycling service outlets. The cooperation in building and the sharing of scrapped EV battery recycling channels through various forms between vehicle manufacturers, battery manufacturers, enterprises recycling and comprehensively utilizing scrapped vehicles are encouraged.

According to the "Interim Provisions on Tracing Management of Recycling of EV Batteries for NEVs" promulgated by the MIIR on July 2, 2018 and was effective on August 1, 2018, a platform of national monitoring on new energy vehicles and comprehensive management of recycling and utilization of EV batteries shall be established to collect information of whole lifecycle of EV batteries including production, sale, use, scrapping, recycling and utilization.

According to Requirements of the Industry Standards for the Comprehensive Utilization of Wasted Power Storage Batteries of New Energy Vehicles (《新能源汽車廢舊動力蓄電池綜合利用行業規範條件(2019年本)》) and Interim Measures for the Administration of the Announcement of the Industry Standards for the Comprehensive Utilization of Wasted Power Storage Batteries of New Energy Vehicles (《新能源汽車廢舊動力蓄電池綜合利用行業規範公告管理暫行辦法(2019年本)》) promulgated by the MIIT on December 16, 2019 and became effective on January 1, 2020, enterprises shall follow the principle of echelon recovery first, and then recycling recovery to improve the comprehensive utilization according to the national and industrial standards and technical information such as dismantling, disassembling and historical data of power storage batteries provided by new energy vehicle manufacturers and other manufacturers.

According to the Notice of Improving the Policies on Government Subsidies for Promotion and Application of New Energy Vehicles (《關於完善新能源汽車推廣應用財政補 貼政策的通知》) ("2020 Notice 86") jointly promulgated by the MOF, Ministry of Industry and Information Technology, Ministry of Science and Technology and NDRC on April 23, 2020 and came into effect on the same day, the implementation period of the policies on government subsidies for new energy vehicles was extended to the end of 2022, and it confirms that the subsidy standards for 2020 to 2022 will be in principle reduced by 10%, 20% and 30% respectively from a year earlier, and the subsidized vehicles shall be in principle capped at approximately 2 million units per year. The Notice stipulates that since 2020, new energy passenger vehicles and commercial vehicles enterprises shall make a single application for subsidy settlement of 10,000 and 1,000 units respectively, and new energy passenger vehicles must be sold for not more than RMB300,000 before the subsidy, except for the vehicles adopting battery-swapping technology. The abovementioned four departments jointly promulgated the Notice on Further Improving the Policies on Government Subsidies for Promotion and Application of New Energy Vehicles (《關於進一步完善新能源汽車推廣應用 財政補貼政策的通知》) ("2020 Notice 593") on December 31, 2020, which specifies that the subsidy standard for new energy vehicles in 2021 will be reduced by 20% as compared to that of 2020. The abovementioned four departments further jointly issued the Notice on the Fiscal Subsidy Policy for the Promotion and Application of New Energy Vehicles in 2022 ("關於2022 年新能源汽車推廣應用財政補貼政策的通知") (the "2021 Notice 466") on December 31, 2021, which specifies that the subsidy standard for new energy vehicles in 2022 will be reduced by 30% as compared to that of 2021 and it also specifies that the 2022 policies on government subsidies for new energy vehicles will end on December 31, 2022.

On 16 April 2020, MOF, STA and Ministry of Industry and Information Technology jointly issued the Announcement on Relevant Policies for the Exemption of Vehicle Acquisition Tax on New-energy Automobiles ("關於新能源汽車免徵車輛購置税有關政策的公 告") which came into effect on 1 January 2021. According to the New-energy Automobiles Announcement, new-energy automobiles purchased shall be exempt from vehicle acquisition tax between 1 January 2021 and 31 December 2022. According to the Announcement on Continuation of Policies for Exemption of Vehicle Purchase Tax on New Energy Vehicles ("關 於延續新能源汽車免徵車輛購置税有關政策的公告"), which was jointly promulgated by MOF, SAT and Ministry of Industry and Information Technology on 18 September 2022 and became effective on the same day, the new energy vehicles purchased during the period from 1 January 2023 to 31 December 2023 will be exempted from the vehicle purchase tax. On 19 June 2023, MOF, STA and Ministry of Industry and Information Technology jointly issued the Announcement on the Extension and Optimization of Policies for the Exemption of Vehicle Purchase Tax on New-energy Automobiles ("關於延續和優化新能源汽車車輛購置税減免政策 的公告"), stating that purchases of new-energy automobiles that meet the technical specifications could enjoy tax subsidies in the form of vehicle purchase tax exemption or reduction until 2027.

NATIONAL POLICIES THAT MAY SIGNIFICANTLY AFFECT THE EV & ESS INDUSTRY

According to "Made in China 2025" promulgated by the State Council on May 8, 2015, the state will continue to support the development of electric vehicles and fuel cell vehicles to master the core technologies of low carbonization, informatization and intelligence of automobiles, enhance the capabilities of engineering and industrialization of core technologies such as EV batteries, drive motors, efficient internal combustion engines, advanced transmissions, lightweight materials, intelligent controls and to form a complete industrial system and innovation system from key components to complete vehicles, and to promote the quality of domestic energy-efficient vehicles and EV up to international standards.

According to the Action Plan for Promoting the Development of the Automotive EV Battery Industry (《促進汽車動力電池產業發展行動方案》) promulgated by the MIIT, the NDRC, the Ministry of Science and Technology (the "MOST") and the Ministry of Finance on February 20, 2017, the direction of EV battery industry development has been pointed towards the continuous improvement of product quality and safety and further decrease of cost to ensure the supply of high-quality battery in 2018. Promote the R&D and industrialization of new lithium-ion EV battery to achieve large-scale application in 2020. Strengthen the fundamental design on new EV battery systems to achieve technological breakthrough and pilot testing in 2025. In year 2020, China industry leader with global competitiveness and sales of over 40 billion watt-hours shall emerge, when the total production capacity of EV battery industry exceeding 100 billion watt-hours.

According to the Medium and Long-term Development Plan for the Automotive Industry promulgated and effective on 6 April 2017 by the Ministry of Industry and Information Technology, the Development and Reform Commission and the Ministry of Science and Technology(《汽車產業中長期發展規劃》),the State will further accelerate the R&D and industrialisation of new energy vehicle technologies and implement the power battery upgrade project. It will give full play to the role of platforms such as the Power Battery Innovation Center and the Power Battery Industry Innovation Alliance, carry out joint research on key materials for power batteries, single cells, battery management systems and other technologies, and accelerate the realization of revolutionary breakthroughs in power batteries. By 2020, the annual production and sales of new energy vehicles will reach 2 million units, the specific energy of power batteries will reach more than 300 Wh/kg and strive to achieve 350 Wh/kg, and the specific energy of the system will strive to reach 260 Wh/kg and the cost will drop to less than 1 yuan/watt-hour. By 2025, new energy vehicles will account for more than 20% of vehicle production and sales, and the specific energy of the power battery system will reach 350 Wh/kg.

According to the Implementation Plan for Promoting the Renewal and Upgrading of Key Consumer Products and Smooth Resource Recycling (2019-2020) (《推動重點消費品更新升級 暢通資源循環利用實施方案(2019-2020年)》), promulgated and effective on 3 June 2019 by the Development and Reform Commission, the Ministry of Ecology and Environment and the Ministry of Commerce, the development and industrialisation of a new generation of automotive power batteries will be further accelerated, the energy density and safety of batteries will be improved, the platform of batteries will be gradually realized and standardized, and the cost of batteries will be reduced. To guide companies to innovate business models, promote new energy vehicle battery leasing and other alternatives that allow vehicle and electricity to be purchased separately, thus reducing the upfront cost of vehicle purchase.

According to the "Guidance on the Orderly Promotion of the Resumption of Work and Production by Enterprises in the Industrial Communications Industry" promulgated and effective on 24 February 2020 by the Ministry of Industry and Information Technology, the State gives priority to supporting industries with long value chains that could drive the growth in adjacent industries, such as automobiles, electronics, ships, aviation, power equipment and machine tools. Continue to support niche industry leaders in smart photovoltaics, lithium-ion batteries, and manufacturing industries, and further bolster the core competitive edge within the industry value chain. Focus on supporting strategic emerging industries such as 5G, industrial internet, integrated circuits, industrial robots, additive manufacturing, smart manufacturing, new type of display, new energy vehicles, energy conservation and environmental protection.

According to the "Guiding Opinions on Accelerating the Development of New Energy Storage" promulgated by the Development and Reform Commission and the National Energy Administration on 15 July 2021 and taking effect, by 2025, the transformation of new energy storage from the early stage of commercialization to large-scale development will be realized. New energy storage technology innovation capability is significantly improved, the level of

independent and controllable core technology and equipment is significantly enhanced, significant progress is made in terms of high safety, low cost, high reliability and long life, the standard system is basically perfected, the industrial system becomes increasingly complete, the market environment and business model are largely mature, and the installed scale reaches more than 30 million kilowatts. The new energy storage plays a significant role in promoting the process of carbon compliance and carbon neutrality in the energy sector. By 2030, the development of new energy storage will be fully driven by the market.

According to the "Action Plan for Achieving Carbon Peaks by 2030" promulgated by the State Council on 24 October 2021, the green and low-carbon transformation of energy will accelerate the construction of new power systems, actively develop "new energy + energy storage," integrate source-grid-load-storage and multi-energy complementarity, and support the reasonable deployment of energy storage systems for distributed new energy sources. Accelerate the demonstration and application of new types of energy storage, and by 2025, the installed capacity of new types of energy storage will reach more than 30 million kilowatts; in the action of energy saving and carbon reduction and efficiency, strengthen the energy saving and carbon reduction of new infrastructure, adopt DC power supply, distributed energy storage, "photovoltaic + energy storage" and other modes, and explore diversified energy supply; in the action of green and low-carbon transportation we will promote the low-carbon transformation of transportation equipment, and by 2030, the proportion of new energy and clean energy-powered transportation will reach about 40%.

The Implementation Plan for Accelerating the Promotion of Comprehensive Utilization of Industrial Resources promulgated by eight departments, including the Ministry of Industry and Information Technology, the Development and Reform Commission and the Ministry of Science and Technology, which came into effect on 27 January 2022, proposes to improve the recycling and utilization system of used power batteries and promote the safe gradient application of used power batteries in areas such as power backup and charging and replacement. Build a number of demonstration projects for gradient and recycling in key regions such as Beijing, Tianjin and Hebei, the Yangtze River Delta, and the Guangdong, Hong Kong and Macao Greater Bay Area. Cultivate a number of backbone enterprises for gradient and recycling, and increase the R&D and promotion of technologies such as non-destructive testing of power batteries, automated dismantling and efficient extraction of valuable metals.

Guiding Opinions of the Ministry of Industry and Information Technology and Other Five Departments on Promoting the Development of the Energy Electronics Industry (工業和信息 化部等六部門關於推動能源電子產業發展的指導意見), including the Ministry of Industry and Information Technology, the Development and Reform Commission and the Ministry of Science and Technology, which came into effect on 3 January 2023, As an emerging industry that is generated by the integration of and innovation upon electronic information technology and new energy demand and that develops rapidly, energy electronics industry is the generic term of electronic information technologies and products that produce energy, serve energy and apply energy, mainly including solar photovoltaic, new energy storage batteries, application of key terminals, key information technology and products (hereinafter referred to as "photovoltaic, storage, terminal and information") and other fields. With the accelerated

global response to climate change, the evolution of "electrification of energy consumption, low-carbon power production and informatization of production and consumption" is accelerating. Energy electronics is not only an important content of the implementation of the strategy of manufacturing power and network power, but also the material basis of new energy production, storage and utilization, and the backbone of the goal of achieving carbon peak and carbon neutrality.

LAWS AND REGULATIONS ON PRODUCT QUALITY

According to the Product Quality Law of the PRC (《中華人民共和國產品質量法》) (the "Product Quality Law"), promulgated on February 22, 1993 and amended on July 8, 2000, August 27, 2009 and December 29, 2018 by the SCNPC, producers and sellers shall establish a sound internal product quality control system and strictly adhere to a job responsibility system in relation to quality standards and quality liabilities together with implementing corresponding examination and inspection measures. The counterfeiting or imitation of quality marks such as certification marks is prohibited; falsifying the place of origin of product, and falsifying or imitating the name or address of another factory is prohibited; adulteration of, or mixing of improper elements with products under manufacturing or on sale, passing off the sham as the genuine or passing off the inferior as the superior is prohibited. Any manufacturer or seller who violates the Product Quality Law may be subject to (i) administrative penalties including suspension of production or sale, ordered correction of illegal activities, confiscation of products subject to illegal production or sale, imposition of fines, confiscation of illegal gains and, in severe cases, revocation of business license; and (ii) criminal liabilities if the illegal activity constitutes crime.

LAWS AND REGULATIONS RELATING TO PRODUCTION SAFETY

According to the Production Safety Law of the PRC (《中華人民共和國安全生產法》) latest amended by the SCNPC on June 10, 2021 and came into effect on September 1, 2021, an enterprise shall (i) provide production safety conditions as stipulated in Production Safety Law of the PRC and other relevant laws, administrative regulations, national and industry standards, (ii) establish a comprehensive production safety accountability system and production safety rules, and (iii) develop production safety standards to ensure production safety. Any entity that fails to provide required production safety conditions is prohibited from engaging in production activities.

The person-in-charge of an enterprise shall be fully responsible for the safety of production of the enterprise. An enterprise having more than 100 employees shall establish a production safety management institution or be equipped with dedicated production safety management personnel. Personnel who is responsible for managing production safety shall inspect the safety of production regularly based on the characteristics of production of the enterprise and shall deal with any safety issue identified during the inspection in a timely manner. Any unsolved issue shall be reported to the person-in-charge in a timely manner and the person-in-charge shall solve such issue immediately. The inspection and measures taken shall be duly recorded. Enterprises and institutions shall provide their employees with training

on production safety and shall truthfully inform their employees of any potential risks in relation to the workplace and duties, preventive measures and emergency measures. In addition, an enterprise shall provide its employees with protective equipment that meet the national or industry standards and supervise and train them to use such equipment.

According to the Measures for the Supervision and Administration of "Three Simultaneities" for the Safety Facilities of Construction Projects (《建設項目安全設施「三同時」監督管理辦法》) promulgated by the former State Administration of Work Safety (currently known as the Ministry of Emergency Management) on December 14, 2010 and amended on April 2, 2015, the safety facilities in a newly built, reconstructed or expanded construction project must be designed, constructed and put into use in production simultaneously with the main body of the project. The enterprises shall demonstrate and pre-assess the safety conditions of its construction projects, make a safety design chapter, submit to the relevant work safety administrative department for examination or filing, and apply to the work safety administrative department for the completion and acceptance or the filing of its projects. If an enterprise violates the relevant requirements, it may be warned and be ordered to make corrections within a specified time limit. Failure to make correction within the specified time limit may result in the enterprise being ordered to discontinue the construction process or suspend its production and business operation for rectification, and being imposed a fine.

LAWS AND REGULATIONS RELATING TO FIRE PREVENTION

According to the Fire Protection Law of the People's Republic of China (《中華人民共 和國消防法》) promulgated by the Standing Committee of the National People's Congress on April 29, 1998 and last amended on April 29, 2021, the fire prevention design and construction of a construction project must conform to the national fire prevention technical standards for engineering construction. For construction projects that require fire protection design in accordance with the national fire protection technical standards for engineering construction, the fire protection design review and acceptance system for construction projects shall be implemented. If the construction project is completed and the competent department of housing and urban-rural development under the State Council shall apply for fire control acceptance inspection, the construction entity shall apply to the competent department of housing and urban-rural development for fire control acceptance inspection. For construction projects other than those specified in the preceding paragraph, the construction entity shall report to the competent department of housing and urban-rural development for filing after the acceptance, and the competent department of housing and urban-rural development shall conduct spot checks. Construction projects which are subject to fire control acceptance inspection according to law shall not be put into use without fire control acceptance inspection or failing to pass fire control acceptance inspection. Other construction projects which fail to pass random inspection according to law shall cease to use.

LAWS AND REGULATIONS RELATING TO ENVIRONMENTAL PROTECTION

According to the Environmental Protection Law of the People's Republic of China (《中 華人民共和國環境保護法》) (hereinafter referred to as the "Environmental Protection Law") promulgated by the Standing Committee of the National People's Congress on December 26, 1989 and last amended on April 24, 2014, any entity that discharges or will discharge pollutants in the course of operation or other activities must implement effective environmental protection measures to control and properly handle of hazardous substances such as waste gas, waste water, waste residues, dust, malodorous gases, radioactive substances, noise, vibration and electromagnetic radiation generated in the course of such activities. The State implements a pollutant discharge permit management system in accordance with the law. According to the Environmental Protection Law and the Regulations on the Administration of Pollutant Discharge Licensing, which was promulgated by the State Council on January 24, 2021 and came into effect on March 1, 2021, enterprises, business units and other producers and operators that implement the pollutant discharge licensing management shall discharge pollutants according to the requirements of the pollutant discharge license, and shall not discharge pollutants without obtaining the pollutant discharge license. The competent environmental protection authorities impose various administrative penalties on individuals or enterprises in violation of the Environmental Protection Law.

Pursuant to the Regulations on the Administration of Environmental Protection of Construction Projects (《建設項目環境保護管理條例》) promulgated by the State Council on November 29, 1998 and amended on July 16, 2017 and the Interim Measures for Environmental Protection Acceptance Examination Upon Completion of Construction Projects promulgated by the former Ministry of Environmental Protection on November 20, 2017, the PRC implements a system to appraise the environmental impact of construction projects. The construction entity shall submit an environmental impact report or an environmental impact statement for approval prior to the commencement of the construction project, or an environmental impact registration form as required by the environmental protection administrative department of the State Council for record. In addition, after the completion of a construction project for which an environmental impact report or an environmental impact statement has been prepared, the construction entity shall, in accordance with the standards and procedures prescribed by the competent administrative department of environmental protection under the State Council, conduct acceptance checks on the supporting environmental protection facilities and prepare an acceptance report. For construction projects that are constructed in phases or put into production or use in phases, the corresponding environmental protection facilities shall be inspected and accepted in phases. The construction project can only be put into production or use after the completed supporting environmental protection facilities have passed the acceptance inspection. Facilities that have not been carried out or have not passed the acceptance examination shall not be put into production or use.

On 29 April 2020, the newly amended Law of the People's Republic of China on the Prevention and Control of Environmental Pollution by Solid Waste (《中華人民共和國固體廢 物污染環境防治法》) (hereinafter referred to as the "Solid Waste Law") incorporated for the first time the extended producer responsibility system for products such as automotive power batteries into the law, making important arrangements for the construction of a system for the recycling and treatment of waste automotive power batteries from the top-level design. In order to further regulate and guide the treatment process of waste lithium-ion power batteries and implement the provisions of the Solid Waste Law, the Ministry of Ecology and Environment promulgated on 7 August 2021 the "Technical Specification for Pollution Control of Waste Lithium-ion Power Battery Treatment (for Trial Implementation)" (the "Technical Specification"), which will take effect on 1 January 2022. The Technical Specification sets out the general requirements for the treatment of waste lithium-ion power batteries, technical requirements for pollution control in the treatment process, requirements for pollutant emission control and environmental monitoring, and requirements for operational environmental management. The Technical Specification is applicable to the pollution control of the waste lithium-ion power battery treatment process, and can be used as a technical reference basis for the environmental impact assessment, construction and operation, completion environmental protection acceptance and emission permit management of construction projects related to waste lithium-ion power battery treatment. For other types of waste lithium-ion batteries such as energy storage and consumer batteries, as well as the pollution control of lithium-ion battery production waste treatment process, please refer to the Technical Specification for implementation.

LAWS AND REGULATIONS RELATING TO IMPORT AND EXPORT OF GOODS

According to the Foreign Trade Law of the PRC (《中華人民共和國對外貿易法》) promulgated by the SCNPC on May 12, 1994, amended on April 6, 2004 and November 7, 2016, foreign trade operators engaged in goods or technology import and export are required to go through the record-filing registration procedures with the competent department of foreign trade under the State Council or its entrusted institutions, except for those that are not required to complete the record-filing registration as prescribed by laws, administrative regulations and the provisions of the competent department of foreign trade under the State Council. Where a foreign trade operator fails to go through the record-filing registration formalities according to relevant provisions, the customs are entitled to refuse to handle the formalities for declaration and clearance of goods imported or exported by the operator.

According to the Provisions of the PRC on the Administration of Recordation of Customs Declaration Entities (《中華人民共和國海關報關單位備案管理規定》), promulgated by the General Administration of Customs of the PRC on November 19, 2021, which came into effect on January 1, 2022, where the consignee or consignor of imported or exported goods or a customs declaration enterprise applies for recordation, it shall obtain the qualification of market entities; particularly where the consignee or consignor of imported or exported goods applies for recordation, it shall be filed as a foreign trade business. Where the consignee or consignor of imported or exported goods or a customs declaration enterprise has undergone the formalities of recordation for customs declaration entities, branches that meet the requirements of the preceding paragraph may also apply for recordation for customs declaration entities.

LAWS AND REGULATIONS RELATING TO LABOR, SOCIAL INSURANCE AND HOUSING PROVIDENT FUND

According to the Labor Law of the PRC (《中華人民共和國勞動法》) promulgated by the SCNPC on July 5, 1994 and last amended and newly effective on December 29, 2018, the Labor Contract Law of the PRC (《中華人民共和國勞動合同法》) promulgated by the SCNPC on June 29, 2007, effective on January 1, 2008 and amended on December 28, 2012, newly effective on July 1, 2013 and the Implementing Regulations of the Labor Contracts Law of the PRC (《中華人民共和國勞動合同法實施條例》) promulgated by the State Council on September 18, 2008, effective on the same date, employers must strictly abide by state standards and provide relevant trainings to its employees, protect their labor rights and perform its labor obligations. Labor relationships between employers and employees must be executed in written form. Labor contracts shall be categorized into labor contracts with fixed term, labor contracts without fixed term and labor contracts to be expired upon completion of certain tasks. The remuneration payable by employers to its employees shall not be less than local minimum wage. Employers must establish a system for labor safety and sanitation, and strictly comply with national standards and provide relevant education to its employees. Violations of the Labor Contract Law of the PRC and the Labor Law of the PRC may result in the imposition of fines and other administrative and criminal liability in the case of serious violations.

According to the Social Insurance Law of the PRC (《中華人民共和國社會保險法》) promulgated by the SCNPC on October 28, 2010 and last amended and newly effective on December 29, 2018 and the Provisional Regulations on Collection and Payment of Social Insurance Premiums (《社會保險費徵繳暫行條例》) recently amended by the State Council and effective on March 24, 2019, a domestic enterprise shall pay premium for pension insurance, unemployment insurance, maternity insurance, work injury insurance, basic medical insurance for its employees at an appropriate percentage based on the amounts stipulated by the laws. If the relevant payment is not paid in full and on time to the relevant local administrative agency, the employer may be ordered to make up the gap or pay a fine. Meanwhile, the Regulations on Work Injury Insurance (《工傷保險條例》), the Regulations on Unemployment Insurance (《失業保險條例》), the Trial Measures on Employee Maternity Insurance of Enterprises (《企業職工生育保險試行辦法》) and other laws and regulations contain specific clauses on different types of social insurance. Employers governed by such laws and regulations shall pay corresponding insurance premiums for their employees.

According to the Regulations on the Administration of Housing Provident Fund (《住房 公積金管理條例》) promulgated by the State Council on April 3, 1999 and last amended and newly effective on March 24, 2019, employers shall make deposit registration for housing provident fund at the housing provident fund management center and paid the housing provident fund in full and on time. If employers failed to make payment of housing provident fund within the time limit or has shortfall in payment of housing provident fund will be ordered by the housing provident management center to make the payment or make up the shortfall within the prescribed time limit, otherwise, the housing provident fund management center is entitled to apply for compulsory enforcement with the people's court.

REGULATIONS RELATING TO INTELLECTUAL PROPERTY

Trademark

According to the Trademark Law of the PRC (《中華人民共和國商標法》) promulgated by the SCNPC on August 23, 1982 and last amended on April 23, 2019, the Trademark Office of the administrative department for industry and commerce under the State Council shall be responsible for the registration and administration of trademarks in the PRC. The administrative department for industry and commerce under the State Council shall establish a Trademark Review and Adjudication Board to be responsible for handling trademark disputes. The registration of a trademark shall be valid for ten years from the date of approval. If there is a continued need for the use of trademark, a renewal shall be made in accordance with requirements within 12 months before the expiry of the trademark registration. If the renewal is not made within the stipulated period, the valid period may be extended for a further period of six mouths. Each renewal of registration of trademark shall be valid for ten years from the date of the expiry of the previous trademark registration. If no application has been filed before the extension period expires, the registered trademark shall be deregistered. Industrial and commercial administrative authorities have the authority to lawfully investigate any behavior in infringement of the exclusive right under a registered trademark in accordance with the law. In case of a suspected criminal offense, the case shall be timely referred to a judicial authority and decided according to law.

Patent

According to the Patent Law of the PRC (《中華人民共和國專利法》) promulgated by the SCNPC on March 12, 1984 and last amended on October 17, 2020, Inventions refer to new technical solutions for a product, method or its improvement. Utility models refer to new technical solutions for the shape, structure or the combination of both shape and structure of a product, which is applicable for practical use. Designs refers to new designs of the shape, pattern or the combination of shape and pattern, or the combination of the color, the shape and pattern of the whole or part of product with esthetic feeling and industrial application value. The validity period of patent for inventions is 20 years, while the validity of patent for utility models is 10 years, and the validity period of patent for designs is 15 years, all starting from the date of application.

Copyright

According to the Copyright Law of the PRC (《中華人民共和國著作權法》) promulgated by the SCNPC on September 7, 1990 and last amended on November 11, 2020, Chinese citizens, legal persons or non-legal person organizations shall, whether published or not, enjoy copyright in their works, which include, among others, works of literature, art, natural science, social science, engineering technology and computer software created in writing or oral or other forms. A Copyright holder shall enjoy a number of rights, including the right of publication, the right of authorship and the right of reproduction.

Domain Names

According to the Administrative Measures for Internet Domain Names (《互聯網域名管理辦法》) promulgated by the MIIT on August 24, 2017 and effective on November 1, 2017, the establishment of domain name root servers and domain name root server operation institutions, domain name registration management institutions and domain name registration service institutions within the territory of the PRC shall obtain permission from the MIIT or the communications administration department of the province, autonomous region or municipality directly under the Central Government. The application of establishment of domain name root servers and domain name root server operation institutions, domain name registration management institutions shall submit relevant files to the MIIT. The application of establishment of domain name registration service institutions shall submit files to the communications administration department of the province, autonomous region or municipality directly under the Central Government. The validity period of permission of domain name root server operation institutions, domain name registration management institutions and domain name registration service institutions is 5 years.

LAWS AND REGULATIONS ON TAXATION

Enterprise Income Tax

According to the Enterprise Income Tax Law of the PRC (《中華人民共和國企業所得税 法》) (the "EIT Law") promulgated by the Standing Committee of the NPC on March 16, 2007 and last amended on December 29, 2018 and the Implementation Regulations on the EIT Law (《中華人民共和國企業所得税法實施條例》) promulgated by the State Council on December 6, 2007 and last amended on April 23, 2019, taxpayers consist of resident enterprises and non-resident enterprises. Resident enterprises are defined as enterprises that are established in China in accordance with PRC laws, or that are established in accordance with the laws of foreign countries but whose actual or de facto control is administered from within the PRC. Non-resident enterprises are defined as enterprises that are set up in accordance with the laws of foreign countries and whose actual administration is conducted outside the PRC, but have established institutions or premises in the PRC, or have no such established institutions or premises but have income generated from inside the PRC. Under the EIT Law and relevant implementing regulations, a uniform corporate income tax rate of 25% is applicable. However, if non-resident enterprises have no formed permanent establishments or premises in the PRC, or if they have formed permanent establishment institutions or premises in the PRC but there is no actual relationship between the relevant income derived in the PRC and the established institutions or premises set up by them, the enterprise income tax is, in that case, set at the rate of 10% for their income sourced from inside the PRC.

Value-added tax

According to the Provisional Regulations of the PRC on Value-added Tax (《中華人民共和國增值税暫行條例》) promulgated by the State Council on December 13, 1993 and last amended on November 19, 2017 and the Implementation Rules of the Provisional Regulations of the PRC on Value-Added Tax (《中華人民共和國增值税暫行條例實施細則》) promulgated by the MOF on December 25, 1993 and last amended on October 28, 2011, any entities or individuals engaged in sale of goods, provision of processing services, repairs and replacement services or importation of goods within the territory of the PRC are taxpayers of Value-Added Tax and shall pay the VAT in accordance with the law and regulation. The rate of VAT for sale of goods is 17% unless otherwise specified.

According to the Circular of the Ministry of Finance and State Administration of Taxation on Adjusting Value-Added Tax Rate (《關於調整增值稅稅率的通知》) issued by the Ministry of Finance and the State Taxation Administration on April 4, 2018 and came into force on May 1, 2018, the tax rate for the taxable sales or import of goods by the taxpayers would be changed from 17% and 11% to 16% and 10% respectively. Afterwards, further adjustments were made according to the Announcement on Relevant Policies for Deepening the Value-Added Tax Reform (《關於深化增值稅改革有關政策的公告》) jointly issued by the MOF, the SAT and the General Administration of Customs of the PRC on March 20, 2019 and came into force on April 1, 2019, for general VAT taxpayers who engaged in VAT taxable sales or import goods, applicable tax rates that were previously subject to 16% and 10% were adjusted to 13% and 9%.

LAWS AND REGULATIONS ON FOREIGN EXCHANGE CONTROL

According to Regulations on Foreign Exchange Administration of the PRC (《中華人民共和國外匯管理條例》) promulgated by the State Council on January 29, 1996 and last amended on August 5, 2008 and the Regulations for the Administration of Settlement, Sale and Payment of Foreign Exchange (《結匯、售匯及付匯管理規定》) promulgated by the PBOC on June 20, 1996 and came into force on July 1, 1996, under general circumstances, RMB is freely convertible for payments of current account items, such as trade and service-related foreign exchange transactions and dividend payments, but not freely convertible for capital account items, such as direct investment, loan or investment in securities outside China unless prior approval of the State Administration of Foreign Exchange or its local counterparts or branches is obtained.

According to the Notice of the State Administration of Foreign Exchange on Issues concerning the Foreign Exchange Administration of Overseas Listing (《關於境外上市外匯管理有關問題的通知》) promulgated by the SAFE on December 26, 2014, a domestic company shall, within 15 working days after the completion of its overseas listing, go through the registration of overseas listing with the foreign exchange bureau at its place of registration. A domestic issuer may transfer the capital raised through overseas listing to its local bank account or deposit at its overseas account. The use of proceeds shall be consistent with the purposes disclosed in this document or other public documents.

According to the Notice of the State Administration of Foreign Exchange on Further Simplifying and Improving Policies for the Foreign Exchange Administration of Direct Investment (《關於進一步簡化和改進直接投資外匯管理政策的通知》) promulgated by the SAFE on February 13, 2015, came into force on June 1, 2015 and partially repealed on December 30, 2019, to improve the efficiency on foreign exchange management, the SAFE has canceled the administrative approvals of foreign exchange registration of direct domestic investment and direct overseas investment. In addition, the Notice simplifies the procedure of registration of foreign exchange, investors shall register with banks to have the registration of foreign exchange for the direct domestic investment and direct overseas investment.

According to the Notice of the State Administration of Foreign Exchange on Reforming and Standardizing the Foreign Exchange Settlement Management Policy of Capital Account (《國家外匯管理局關於改革和規範資本項目結匯管理政策的通知》) promulgated and came into effective on June 9, 2016 by the SAFE, enterprises registered in China may also convert their foreign debts from foreign currency into RMB on self-discretionary basis. The Notice provides an integrated standard for conversion of foreign exchange under capital account items (including but not limited to foreign currency capital and foreign debts, funds recovered from overseas listing, etc.) on self-discretionary basis, which applies to all enterprises registered in China.

REGULATIONS RELATING TO OVERSEAS OFFERING AND LISTING

On February 17, 2023, with the approval of the State Council, the CSRC promulgated the Trial Administrative Measures of Overseas Securities Offering and Listing by Domestic Companies (《境內企業境外發行證券和上市管理試行辦法》) (the "Trial Measures") and relevant five guidelines, which came into force on March 31, 2023. According to the Trial Measures, (i) PRC domestic companies that seek to offer or list securities overseas, both directly and indirectly, should fulfill the filing procedure and submit relevant information to the CSRC; if a domestic company fails to complete the filing procedure or conceals any material fact or falsifies any major content in its filing documents, such domestic company may be subject to administrative penalties, such as order to rectify, warnings, fines, and its controlling shareholders, actual controllers, the person directly in charge and other directly liable persons may also be subject to administrative penalties, such as warnings and fines; (ii) domestic companies that seek to offer or list securities overseas directly means that PRC companies limited by shares offer or list securities in overseas securities markets; and (iii) any PRC company limited by shares are required to file with the CSRC within three business days after its application for overseas listing is submitted. Failure to complete the filing under the Trial Measures may subject a PRC domestic company to rectification ordered by the CSRC, warning, and fine of RMB1 million to RMB10 million.

Besides, PRC domestic companies seeking to Overseas Offering and Listing shall strictly comply with the laws, administrative regulations and relevant provisions of the PRC government on foreign investment, State-owned assets, industry regulation, overseas investment, etc., shall not disrupt domestic market order, and shall not harm national interests, public interest and the legitimate rights and interests of domestic investors. PRC domestic

companies that conducts Overseas Offering and Listing shall (i) formulate its articles of association, improve its internal control system and standardize its corporate governance, financial affairs and accounting activities in accordance with the PRC Company Law, the PRC Accounting Law and other PRC laws, administrative regulations and applicable provisions; (ii) abide by the legal system of the PRC on confidentiality and take necessary measures to implement the confidentiality responsibility, shall not divulge any state secret or the work secrets of state authorities, and shall also comply with laws, administrative regulations and the relevant provisions of the PRC where involved in the overseas provision of personal information and important data. In addition, the Trial Measures also provides the circumstances where the Overseas Offering and Listing is explicitly prohibited, including: (i) such securities offering and listing is explicitly prohibited by specific PRC laws and regulations; (ii) that constitute threat to or endanger national security; (iii) the PRC domestic company, or its controlling shareholder(s) and the actual controller, have committed relevant crimes such as corruption, bribery, embezzlement, misappropriation of property or undermining the order of the socialist market economy during the latest three years; (iv) the PRC domestic company is currently under investigations for suspicion of criminal offenses or major violations of laws and regulations, and no conclusion has yet been made thereof; or (v) there are material ownership disputes over equity held by the controlling shareholder(s) or by other shareholder(s) that controlled by the controlling shareholder(s) and/or the actual controller.

On February 24, 2023, the CSRC and other relevant government authorities promulgated the Provisions on Strengthening the Confidentiality and Archives Administration of Overseas Securities Issuance and Listing by Domestic Companies ("關於境內企業境外發行證券和上市 相關保密和檔案管理工作的規定") (the "Provision on Confidentiality"), which came into force on March 31, 2023. According to the Provision on Confidentiality, where any PRC domestic company provides or publicly discloses to the relevant securities companies, securities service institutions, overseas regulatory authorities and other entities and individuals, or provides or publicly discloses through its overseas listing subjects, documents and materials involving state secrets and working secrets of state organs, it shall report the same to the competent department with the examination and approval authority for approval in accordance with the law, and submit the same to the secrecy administration department of the same level for filing. Domestic companies providing accounting archives or copies thereof to entities and individuals concerned such as securities companies, securities service institutions and overseas regulatory authorities shall perform the corresponding procedures pursuing to the relevant provisions of the State. The working papers formed within the territory of the PRC by he securities companies and securities service institutions that provide corresponding services for the overseas issuance and listing of domestic companies shall be kept within the territory of the PRC, and those that need to leave the PRC shall go through the examination and approval formalities in accordance with the relevant provisions of the State.

Full Circulation of H Shares

"Full Circulation" represents listing and circulating on the Stock Exchange of the domestic unlisted shares of an H-share listed company, including unlisted domestic shares held by domestic shareholders prior to overseas listing, unlisted domestic shares additionally issued after overseas listing, and unlisted shares held by foreign shareholders. On August 10, 2023, CSRC announced the Guidelines for the "Full Circulation" Program for Domestic Unlisted Shares of H-share Listed Companies (《H股公司境内未上市股份申請"全流通"業務指引》), which allows certain qualified H-share listed companies and H-share companies to be listed for the application of full circulation to CSRC.

According to the Guidelines for the "Full Circulation" Program for Domestic Unlisted Shares of H-share Listed Companies, shareholders of domestic unlisted shares may determine by themselves through consultation the amount and proportion of shares, for which an application will be filed for circulation, provided that the requirements laid down in the relevant laws and regulations and set out in the policies for state-owned asset administration, foreign investment and industry regulation are met, and the corresponding H-share listed company may be entrusted to file the said application for "Full Circulation." To file an application for "Full Circulation," an H-share listed company shall file the application with the CSRC according to the administrative licensing procedures necessary for the "examination and approval of public issuance and listing (including additional issuance) of shares overseas by a joint stock company." After the application for "Full Circulation" being approved by the CSRC, the H-share listed company shall submit a report on the relevant situation to the CSRC within 15 days after the registration with the China Securities Depository and Clearing Corporation Limited of the shares related to the application has been completed.

On December 31, 2019, China Securities Depository and Clearing Corporation Limited and Shenzhen Stock Exchange jointly announced the Measures for Implementation of H-share "Full Circulation" Business. The businesses of cross-border share transfer registration, maintenance of deposit and holding details, transaction entrustment and instruction transmission, settlement, management of settlement participants, services of nominal holders, etc. in relation to the H-share "Full Circulation" business, are subject to these Measures for Implementation.

In order to fully promote the reform of H-shares "Full Circulation" and clarify the business arrangement and procedures for the relevant shares' registration, custody, settlement and delivery, China Securities Depository and Clearing Corporation Limited has issued the Circular on Issuing the Guidelines to the Program for "Full Circulation" of H-shares in February 2020, which specified the business preparation, account arrangement, cross-border share transfer registration and overseas centralized custody, etc. In February 2020, China Securities Depository and Clearing (Hong Kong) Co., Ltd. promulgated the Guidelines to the Program for Full Circulation of H-shares of China Securities Depository and Clearing (Hong Kong) Co., Ltd. (《中國證券登記結算(香港)有限公司H股"全流通"業務指南》) to specify the relevant escrow, custody, agent service of China Securities Depository and Clearing (Hong Kong) Co., Ltd., arrangement for settlement and delivery and other relevant matters.

OVERVIEW

Who We Are

We are a lithium-ion battery manufacturer in China. We focus on the R&D, production and sales of EV and ESS lithium-ion battery products including battery cells, modules and packs (including battery boxes, battery racks and energy storage containers for ESS packs). According to the F&S Report, in China, in 2022 and the six months ended June 30, 2023, we were:

- the tenth largest lithium-ion battery manufacturer globally in both periods in terms of annual installation for new energy applications, which include EV battery and ESS battery;
- the sixth largest lithium-ion battery manufacturer in China in both periods in terms of global annual installations for new energy applications, which include EV battery and ESS battery;
- the tenth largest lithium-ion battery manufacturer globally in both periods in terms of China EV battery installations;
- the third and fourth largest lithium-ion battery manufacturer globally in terms of global ESS battery installations, respectively

According to the F&S Report, there has been an undersupply of EV and ESS battery products in recent years and the markets of EV and ESS battery products still have great potential of increase in the future. According to the same source, the global annual installations for EV batteries is expected to increase at a CAGR of 38.8% from 504.5GWh in 2022 to 2,597.1GWh in 2027, and the global annual installations for lithium-ion ESS batteries is expected to increase at a CAGR of 53.7% from 119.3GWh in 2022 to 1,023.1GWh in 2027. Against this backdrop, downstream customers are more inclined to place orders with lithium-ion battery manufacturers who have adequate production capacity to produce high-performing products with competitive prices. Our strong R&D capabilities and high-quality products, combined with the ability to quickly roll out large-scale production capacity and the pursuit of dual-focus strategy on EV and ESS batteries, enabled us to penetrate the lithium-ion battery market, expand business scale, build up our customer base and achieve robust revenue growth within a short timeframe. More specifically:

• Our R&D capabilities and high-quality products: Our strong R&D capabilities enabled us to design and develop high-quality lithium-ion battery products with features catered to the specific needs of customers in a timely manner, which in turn enhanced our customer loyalty and built up our customer base. For example, as of the Latest Practicable Date, we achieved mass energy density of 180-200Wh/kg for our mass-produced LFP battery cells and 200-230Wh/kg for our prototype composite battery cells, both of which are at the top level in the industry, according

to the F&S Report. See "- Research and Development." For ESS batteries, the ESS battery packs we sold in 2019 were highly customized with features such as frequency adjustment which facilitated stable energy supply and surplus energy storage to suit the special condition of the standalone power grid in the large-scale industrial park in Indonesia operated by a subsidiary of the Tsingshan Group.

- Our mass production capabilities: We have strong execution capabilities in designing, constructing and operating large-scale production facilities. In particular, our capability in comprehensive evaluation of our investment and operating costs in plant construction and production line planning enabled us to achieve quick construction and commissioning of new factories within a short period since our inception. Such capabilities can be evidenced by the 10-month period between commencement of construction and trial production at Wenzhou Facility I and the 3-month period to reach a utilization rate of above 90% in October 2022 for the production lines commissioned in July 2022. Such capabilities, combined with our commitment to product quality and improving production efficiency, enabled us to provide adequate and stable supply of high-quality products to downstream customers. Our growth in sales volume of our battery products were generally in line with the growth in our designed annual production capacity during the Track Record Period.
- Our dual-focus strategy and customer acquisition: We pursue a dual-focus strategy on EV and ESS batteries. The sales of the customized ESS battery packs to Indonesia in 2019 jump-started our business. In 2020, as some of our EV battery products passed the verification processes required by our EV manufacturer customers, we allocated our increased production capacity to seize the opportunities and satisfy the increasing demand from such EV manufacturers. In 2021 and 2022 and the six months ended June 30, 2023, we strategically increased our sales to ESS manufacturer customers to pursue the growth potential, and thus the revenue contribution from sales of ESS battery products increased gradually. As all of our existing and planned production lines are designed to be compatible with the production of different battery products, our dual-focus strategy also provides us with flexibility in arranging our production activities for we may allocate and adjust the production capacity between EV and ESS battery products from time to time based on the actual market demands for our products. We have also been able to expand the depth and breadth of our products to existing customers. For example, we have been able to collaborate more closely with SAIC Motor (上汽集團). The number of SAIC Motor vehicle models that uses our products has been increased from one in the first half of 2020 to over 10 as of June 30, 2023. The above-mentioned efforts, together with our strategy to price our products competitively, allowed us to quickly build up our customer base.

As a result of the above-mentioned advantages and the supply-and-demand dynamics, our sales volume of battery products increased significantly from 1.55GWh in 2020 to 16.61GWh in 2022, representing a CAGR of 227.4%. Our sales volume of battery products increased by 65.3% from 4.70GWh in the six months ended June 30, 2022 to 7.77GWh in the six months ended June 30, 2023. As of June 30, 2023, our designed annual production capacity reached 35.2GWh. From 2020 to 2022, our EV and ESS battery installations grew at a CAGR of 122.4% and 481.4% respectively. According to the F&S Report, such growth outpaced the overall growth of EV and ESS battery installations in China. Our exponential growth from 2020 to 2022 made us a battery manufacturer among the top 10 lithium-ion battery manufacturers in China during the period in terms of lithium-ion battery installations, according to the F&S Report.

Due to the challenging competitive landscape in ESS battery market as a result of its rapid development in recent years, there was a slight change in our market ranking among the lithium-ion battery manufacturers globally in terms of global ESS battery installations. As we have demonstrated our capabilities to quickly roll out high-performing products and new production capability, build up stable relationships with customers, with our pursuit of dual-focus strategy on EV and ESS batteries, our commitment to R&D and the offering of high-quality products, we are well-positioned in competing against our peers and capture growth opportunities in the industry.

We enjoy a unique advantage of resource integration and full industry chain synergies as endowed by Tsingshan Group, our Controlling Shareholder, who built the world's largest stainless steel and nickel businesses from the ground up in less than 20 and 10 years, respectively. Tsingshan Group has strategically expanded along the lithium-ion battery industry value chain through direct control or equity investment, including the mining and refining of nickel, lithium and cobalt, the production of cathode materials, anode materials, separators and electrolytes. Being part of the Tsingshan Group ecosystems facilitates the process of building trusts and business relationships with various raw material suppliers and secure supplies of important raw materials. In addition, we will be able to capitalize on its various strategic endeavors in the upstream of the industry value chain and may have opportunities to make strategic investment in upstream raw material projects together with Tsingshan Group.

Our Market Opportunity

The rapid development of EV and ESS industries presents a significant opportunity. Driven by China's "dual carbon" goals and carbon neutrality initiatives worldwide, the penetration rate of EVs continues to increase, which has led to the surging demand for lithium-ion batteries that power the EVs. Against the same backdrop, the proliferation of renewable energy such as wind and solar power also presents challenges to the scale and stability of power grid connection. As such, ESS have emerged to resolve the challenge faced by power generators, power grids and power users. According to the F&S Report, the global annual installations for EV batteries is expected to increase at a CAGR of 38.8% from 504.5GWh in 2022 to 2,597.1GWh in 2027, and the global annual installations for lithium-ion ESS batteries is expected to increase at a CAGR of 53.7% from 119.3GWh in 2022 to 1,023.1GWh in 2027.

Our Products and Customers

Our EV battery products include LFP battery products and ternary lithium battery products and our ESS battery products are LFP battery products.

Our EV battery products can be used in EVs including passenger vehicles, commercial vehicles (such as buses and trucks) and special vehicles (such as forklifts and construction machineries). We have a diverse and balanced EV battery customer base, covering established automotive companies, such as SAIC-GM-Wuling (上汽通用五菱), SAIC-Passenger Automobile (上汽乘用車), DFPV (Aeolus) (東風乘用車(風神)), DNPV (Venucia) (東風日產(啟辰)) and FAW (一汽奔騰), as well as emerging EV manufacturers, such as Leapmotor (零跑汽車), Hozon Auto (合眾汽車), Hycan (合創汽車), and an emerging auto parts manufacturer Vremt (威睿電動). Our EV battery customer base also covers an established vehicle company headquartered in Netherlands, a luxury vehicle company headquartered in Germany and a U.S. EV manufacturer. For commercial vehicles and special vehicles, we have established partnerships with Yutong Bus (宇通客車), Xiamen King Long (廈門金龍), CRRC (中國中車), SAIC MAXUS (上汽大通), Farizon Auto (吉利商用車), Sany Group (三一集團), XCMG (徐工汽車) and EP Equipment (中力機械) to further expand our customer base and our product range. Our products are also used in overseas market including Middle East, Africa, Southeast Asia and India through direct export and export by OEMs.

Our ESS battery products can be used in different energy storage scenarios, including household energy storage, large-scale industrial energy storage scenarios such as power stations, power grids as well as commercial energy storage scenarios. Our ESS batteries meet the various quality standards across different usage scenarios and countries, and the performance of our products have been widely recognized. Our products are accredited with more than 300 domestic and international certificates. We primarily sell our ESS battery products to household ESS integrators, photovoltaic invertor manufacturers, system integrators and EPC firms. Our household ESS battery customers primarily include SolaX Power (浙江艾羅), Sungrow Energy Storage (陽光儲能), Growatt (古瑞瓦特), and GoodWe (固德威). For commercial and industrial ESS customers, we cooperate with customers including Sungrow Energy Storage (陽光儲能), CLOU Intelligent Energy (科陸智慧能源), Ronghe BESS (融和元储), two large-scale energy storage solutions providers in the United States and a leading renewable energy company in the Asia-Pacific region headquartered in Singapore.

Our R&D Capabilities

Strong R&D capabilities are the key to our success. We have R&D centers in Shanghai and Wenzhou, and an R&D center in Jiashan which is under construction and expected to be put into operation in the second half of 2024, with 2,120 R&D personnel involved in R&D functions as of June 30, 2023. The core members of our R&D team are highly experienced and have extensive connections in the lithium-ion battery industry. Having witnessed the development history of lithium-ion batteries, they possess rich experience and unique insights in the material development, battery cell design technology and manufacturing process of lithium-ion batteries. As such, we are able to analyze and stay abreast with the development

trend of lithium-ion battery technologies to determine our R&D focus accordingly. As of the Latest Practicable Date, we had 2,912 patent applications, including applications for 747 invention patents and 63 design patents, demonstrating our strong R&D capabilities. Among such patents, 1,560 were granted as of the Latest Practicable Date, including 98 invention patents and 46 design patents; 681 were granted in 2022, including 18 invention patents and 11 design patents. All such invention patents were related to lithium-ion battery manufacturing and innovation, covering areas including lithium-ion battery materials and structures, system integration, battery management system, production technologies and equipments and battery recycling.

We have a series of technologies with advantages in terms of battery materials, battery design and battery structure, production technique and equipment, which helped us build up a product portfolio that is able to achieve safety, reliability, excellent driving range and strong performance, while improving production efficiency. We have the following R&D highlights:

- WenDing ("問項") technology. In August 2022, we launched prismatic batteries that utilized our WenDing ("問項") technology. Such technology can be applied to LFP battery products as well as ternary lithium battery products to achieve strong performance.
- Easy-for-Tera cells ("ET電芯"). Our Easy-for-Tera cells ("ET電芯") are flat batteries adopting high-speed winding, cutting or stacking integration technology, which improves the efficiency of the production process and battery performance.
- *Versatile power station.* Our versatile power station can be used in various use cases such as electrical energy storage, vehicle charging and utility power backup.
- Semi-solid prismatic batteries. We have delivered prototypes of semi-solid prismatic batteries to a luxury vehicle company in Europe, with whom we are conducting battery performance tests.
- Sodium-ion battery. We are in the process of developing sodium-ion batteries. Such batteries are likely to reduce the cost of ESS batteries and lower the dependence on lithium.

Our Financial Performance

During the Track Record Period, we achieved rapid growth in revenue as we expanded our production capacity to meet the strong market demand. Our revenue in 2020, 2021 and 2022 were RMB907.0 million, RMB2,109.1 million and RMB14,647.8 million, respectively, representing a CAGR of 301.9%. Our revenue increased by 64.2% from RMB4,016.6 million in the six months ended June 30, 2022 to RMB6,594.8 million in the six months ended June 30, 2023.

COMPETITIVE STRENGTHS

Emerging battery manufacturer in an expanding industry

We are a lithium-ion battery manufacturer in China. We have strong execution capability in designing, constructing and operating large-scale production facilities. In particular, our capability in comprehensive evaluation of our investment and operating costs in plant construction and production line planning enabled us to achieve quick construction and commissioning of new factories within a short period since our inception. Such capabilities, combined with our commitment to product quality and improving production efficiency, enabled us to cater the increasing demand from downstream customers. We pursue a dual-focus strategy on EV and ESS batteries. In 2020, as some of our EV battery products passed the verification processes required by our EV manufacturer customers, we allocated our increased production capacity to seize the opportunities and satisfy the increasing demand from such EV manufacturers. In 2021, 2022 and the six months ended June 30, 2023, we strategically increased our sales to ESS manufacturer customers to pursue the growth potential, and thus the revenue contribution from sales of ESS battery products increased gradually. Our strong R&D capabilities also enabled us to design and develop lithium-ion battery products with high-quality and features catered to the specific needs of customers. Being part of the Tsingshan Group ecosystems also facilitates the process of building trusts and business relationships with various raw material suppliers and secure supplies of important raw materials. These, combined with the favorable supply-and-demand dynamics during the Track Record Period, enabled us to grow exponentially and quickly gained a prominent position in the lithium-ion battery industry within a short period since our inception. Our designed annual production capacity increased by more than ten folds from 2.3GWh in January 2020 to 35.2GWh in June 30, 2023. Our sales volume of battery products increased significantly from 1.55GWh in 2020 to 3.30GWh in 2021, and further to 16.61GWh in 2022. Our sales volume of battery products increased by 65.3% from 4.70GWh in the six months ended June 30, 2022 to 7.77GWh in the six months ended June 30, 2023. According to the F&S Report, in the six months ended June 30, 2023, we were the tenth largest lithium-ion battery manufacturer globally in terms of annual installations for new energy applications, the sixth largest in China in terms of global annual installations for new energy applications, the tenth largest globally in terms of China EV battery installations, and the fourth largest globally in terms of global ESS battery installations.

Amid the global energy transition, the downstream EV industry and ESS industry are expanding, which present significant growth opportunities for us. Driven by downstream demands, we expect to maintain our high growth in the foreseeable future. According to the F&S Report:

• EV sales volume in China is expected to reach 18.1 million units, growing at a CAGR of 21.3% from 2022 to 2027, with penetration rates being 65.3% and 19.1% for passenger EV and commercial EV in 2027, respectively;

- global penetration rate of passenger EV and commercial EV is expected to reach 44.6% and 3.1% respectively, and the global sales volume of EV is expected to increase at a CAGR of 26.1% from 11.0 million units in 2022 to 35.2 million units in 2027:
- EV battery annual installations in China is expected to increase at a CAGR of 41.1% from 294.6GWh in 2022 to 1,648.6GWh in 2027; and
- global EV battery annual installation is expected to increase at a CAGR of 38.8% from 504.5GWh in 2022 to 2,597.1GWh in 2027.

Renewable energy such as wind and solar power has proliferated as part of the global energy transits and carbon neutrality efforts, which presents challenges to the scale and efficiency of power grid. ESS have emerged to resolve the challenges faced by power generators, power grids and power users, and the development of ESS industry has been supported by favorable policies in many countries.

- According to the F&S Report, the global annual ESS battery installations is expected to increase at a CAGR of 53.7% from 119.3GWh in 2022 to 1,023.1GWh in 2027.
- China's ESS market, especially grid energy storage and commercial and industrial energy storage, is also expected to achieve massive growth in the coming years benefiting from various favorable policies.

We believe that we are well-positioned to seize the tremendous growth opportunities in these downstream markets. In addition to our 35.2GWh designed annual production capacity as of June 30, 2023, we have several production facilities under planning or construction, and we expect that our total annual production capacity will reach 62GWh by the end of 2023. Our existing and planned production facilities are located in Wenzhou and Jiashan in Zhejiang, Foshan in Guangdong, Liuzhou in Guangxi and Chongqing, bringing us closer to our customers.

Strong R&D capabilities

Our strong R&D capabilities enable us to continuously improve and optimize product performance while reducing costs. We are able to provide cost-efficient products at massive scale, while achieving strong performance with our products under development or at prototype stage. According to the F&S Report, we were the first in the industry to introduce the 50Ah ESS battery products. In addition, we continue to commercialize our next-generation products through comprehensive development in materials, battery design and battery structure, production technique and equipment. Our products feature high volumetric energy density, high mass energy density, fast-charging technology compatibility, long battery cycle life, high safety and reliability, comprehensive battery management system technology and outstanding system utilization. Such features are realized through our key technologies including SCL

technology, green and detachable CTP technology and minimalism cover, among others, and are supported by our equipment such as the ultrahigh-pressure high speed liquid injection machine. We are also able to customize our products to suit the specific needs of our customers in return for higher prices.

- Our SCL technology improves the safety performance of batteries, increases the volumetric energy density and improve the utilization of battery space.
- Our green and detachable CTP technology enables the dismantling of large battery packs, which reduces the maintenance requirements for batteries and allow for convenient recycling.
- Our minimalism battery top cover technology can increase the effective usable capacity and space of battery cells and reduce battery weight and production cost.
- Our ultra-high pressure high speed liquid injection machine ensures higher efficiency of electrolyte injection inside the battery cell and is effective in improving the stability of the battery's long cycle performance.

As of the Latest Practicable Date, we had 2,912 patent applications, including applications for 747 invention patents and 63 design patents, demonstrating our strong R&D capabilities. Among such patents, 1,560 were granted as of the Latest Practicable Date, including 98 invention patents and 46 design patents; 681 were granted in 2022, including 18 invention patents and 11 design patents.

We are also devoted to developing innovative technology in the industry through the application of advanced material and structure technologies. We have developed various battery prototypes that we expect to put into commercial production, including:

- prismatic LFP and ternary batteries that utilized our WenDing ("問項") technology. The volumetric energy density, mass energy density and driving range of such batteries exceeded industry average, according to the F&S Report.
- Easy-for-Tera cell ("ET電芯") are flat batteries adopting high-speed winding, cutting or stacking integration technology in our flat batteries, which improves the efficiency of the production process and battery performance.
- Twin Star ("雙子星") battery combines the advantages of LFP and ternary batteries, and can be applied in various use cases. It improves user experience through fast-charging and high safety performance.
- Our versatile power station can be used in various use cases such as electrical energy storage, vehicle charging and utility power backup. It is equipped with automatic fire prevention system, including high-sensitivity detectors of temperature, smoke and gas, to improve the safety of the energy storage system.

High-quality and diverse customer base

We pursue a dual-focus strategy and have rapidly built up a high-quality and diverse customer base with our capability to deliver high-quality and cost-effective battery products with distinctive product features and performance focuses to satisfy the needs of different customers in both EV and ESS sectors.

For EV batteries, we have long-term cooperative relationships with automotive manufacturers, including well-known domestic and international brands, as well as emerging EV manufacturers. Our customers include 10 of the top 20 EV manufacturers in China and four of top five emerging EV manufacturers in China, both in terms of sales volume for the year ended December 31, 2022 according to the F&S Report. Our EV battery customer base also covers an established vehicle company headquartered in Netherlands, a luxury vehicle company headquartered in Germany and a U.S. EV manufacturer. With our high-quality products, we continue to obtain new customers. In 2020, 2021 and 2022, our established EV manufacturer customers increased by five, seven and 15, respectively. We are also expanding the depth and breadth of our products to existing customers. For example, we established our cooperation with SAIC Motor and have gained trust and recognition from the customer through our satisfactory proposal from technical, commercial and other perspectives, good interaction with the customer, sufficient allocation of R&D resources to enable the development of customized battery products that meet the customer's requirements within a relatively short period of time, and sufficient allocation of production resources to minimize the time needed to achieve mass production for the relevant products. We have become a major battery supplier to SAIC-GM-Wuling (上汽通用五菱), and our battery products are used in their Wuling Hongguang Mini EV, the top-selling new energy vehicle model in China in 2021 according to the F&S Report. The amount of products we offered to SAIC-GM-Wuling (上汽通用五菱) increased each year during the Track Record Period. We have been able to collaborate more closely with SAIC Motor (上汽集團). The number of SAIC Motor vehicle models that uses our products has been increased from one in the first half of 2020 to over 10 as of June 30, 2023. We were able to expand the application of our products to cover BEV and PHEV, as well as passenger vehicles and commercial vehicles as a part of our expanded collaboration with SAIC Motor. In April 2022, we established two joint ventures at Guangxi, Liuzhou with a wholly-owned sub-subsidiary of SAIC Motor (上汽集團) to build two production facilities for EV battery cell and battery pack with designed annual production capacity of 20GWh each. We are also a major battery supplier to Leapmotor (零跑汽車), which is among the top five emerging EV manufacturers in China for the year ended December 31, 2022, according to the F&S Report. We are able to supply battery products to all LFP vehicle models for this customer. In addition, we are an EV battery cell supplier to Vremt (威睿電動), which assembles our battery cells into battery packs that can be installed in multiple top-selling EVs. We are able to supply battery products to four brands and five vehicle models for this customer. The selection by customers signifies that, after a comprehensive evaluation, we have proven to be the most satisfactory EV battery manufacturer for such customers. The fact that a large number of customers has chosen us is a solid proof of our recognition in the industry.

ESS battery has also been one of our focuses since our inception, and we have obtained a number of high-quality key customers household ESS integrators, photovoltaic inverter manufacturers, system integrators and EPC firms. In 2021 and 2022, we ranked fourth and third in terms of ESS battery installations, according to the F&S Report. Our customers include seven of the top 10 ESS power conversion system manufacturers in China and six of the top 10 ESS integrators in China in terms of annual shipments in 2022. According to F&S, we were the only one among the top ten lithium-ion battery manufacturers globally in terms of annual installation for new energy applications who established such dual-focus strategy since establishment. Leveraging the advantages brought about by the dual-focus strategy and the advantages enjoyed as an early mover, we have launched many well-recognized ESS battery products such as 50Ah ESS battery products and 280Ah ESS battery products and been able to penetrate into many well-known ESS customers. Benefiting from our WenDing ("問頂") technology, we launched 320Ah and 340Ah ESS battery products in May 2023 to meet the market demands of large capacity ESS battery products. In particular, our 320Ah ESS battery products had already obtained many international certifications, such as EU TÜV certification IEC62619, North America UL certification (UL1973, UL9540A), and became the first ESS battery product with energy capacity of more than 300Ah to obtain the UL9540A certification in the industry. To capture overseas demands, we have been in the process of establishing after-sales service centers in Europe. Our ESS battery was mainly adopted in the following scenarios:

- Household ESS sector. We have received extensive recognition in the performance and safety of our battery products for household ESS, and have established stable and long-term cooperation with leading inverter manufacturers, which helped us achieve strong customer recognition and loyalty. Our customers, such as Sungrow Energy Storage (陽光儲能) and Growatt (古瑞瓦特), integrate our battery cells and their inverters into household ESS systems through smart hardware and software, which are sold to end-users in Europe, Australia and the United States, which reflects our contributions to the application of green energy for household worldwide.
- Domestic and overseas commercial and industrial ESS sector. We actively expand our domestic and overseas presence by undertaking energy storage projects with industrial and commercial customers. In China, we have carried out a number of large-scale energy storage projects such as the "State Grid Shandong Xintai 5MW/10MWh Photovoltaic Power Station" and "Gansu Guazhou 130 MWh Project." For overseas projects, we have developed integrated ESSs for power stations for large industrial parks and cities in Indonesia, which has significantly enhanced the operation stability of micro-grids through our technology.

Long-term, stable and cost-effective supply chain

Stable and cost-effective supply chain is crucial to our success. According to the F&S Report, for both LFP and ternary batteries, raw materials costs account for approximately 80% of total production costs. Leveraging our Controlling Shareholder Tsingshan Group's reputation, strong presence throughout the entire new energy industry value chain and extensive cooperation network, we are able to secure stable and reliable raw material supplies, a critical factor to the competitiveness of battery manufacturers. In addition, we have established joint ventures with business partners to secure supplies of battery components.

We have entered into a framework agreement with Yongqing Technology, a subsidiary of Tsingshan Group, to ensure a long-term, stable and predictable supply of raw materials (including lithium compounds, ternary precursors, separators and graphite). Under our framework agreement, Tsingshan Group will supply lithium compounds, ternary precursors, separators and graphite on favorable terms within the three-year agreement period to support our future expansion and enhance our competitiveness in the supply chain against our peers. See "Connected Transactions – Non-exempt Continuing Connected Transactions – Materials Purchasing Framework Agreement." We have also entered into long-term agreements with a number of raw material suppliers to secure cathode materials (including LFP and NCM), anode materials and separators, among others, to ensure stable supply and manage price fluctuation.

Tsingshan Group's industrial chain footprint and development strategies in the new energy industry will also strengthen our competitive edge in supply chain management. Tsingshan Group is striving to develop a comprehensive industrial chain in the new energy materials sector through direct control or equity investment, covering upstream resources such as the mining and refining of nickel, lithium and cobalt, midstream resources such as cathode materials, cathode precursors, anode materials, separators and electrolytes. The broad coverage of Tsingshan Group's business will offer us extensive cooperation opportunities in the future.

Strong mass production capability

The extensive experience and advantages accumulated by Tsingshan Group in mass production of nickel and stainless steel facilitate us in comprehensive evaluation of our investment and operating costs in plant construction and production line planning, as well as various innovations on individual equipment efficiency and equipment integration to reduce our overall costs for equipment. We have developed and acquired production technology and equipment that will enable us to rapidly achieve stable mass production while incurring minimum production cost, thereby seizing the opportunity in the coming "TWh era." Specifically, we believe the following are critical to our success in terms of achieving production efficiency and cost reduction:

• Outstanding manufacturing capabilities. We operate a standardized manufacturing platform for EV and ESS battery products and exercise standardized control on various aspects in the mass production process, such as plant environment, raw materials, equipment, production process and subcomponents of products. These enable us to quickly set up new production lines, while maintaining high product consistency. Unlike some of the peers focusing on EV batteries production who need to convert the production lines for the production of ESS batteries, which is time-consuming and costly, all of our production lines were designed and constructed to be compatible for both EV and ESS battery products, which only require some quick set-up before switch to manufacturing another products.

• Intelligent manufacturing and digitalized production process control. We automate our production process and digitalize our production management through the use of ERP, MES, WMS, WCS and other intelligent control systems and automatic collection of data relating to materials, equipment, personnel, logistics and production environment throughout the entire production process. In particular, we apply intelligent production control such as automatic process route selection, product compliance verification and automatic removal of defective products at all of our factories. In addition, in combination with big data analysis, visual intelligence and other technologies, we have realized intelligent diagnosis and real-time warning on production line operation status. All process data are uploaded to the MES, and can be combined with delivery and after-sale information, enabling us to achieve full information traceability.

Through the optimization of production equipment, production process and production line planning, we are able to reduce our production costs while ensuring high precision. Specifically, through the improvement of our production efficiency, we have been able to lower the per Wh labor costs from RMB0.05 in 2020 to RMB0.03 in 2022, and per Wh manufacturing costs from RMB0.09 in 2020 to RMB0.05 in 2022 for our battery products. In addition, we are able to carry out the construction of our new factories in high speed. We commenced trial production in our Wenzhou Facility I in November 2018 after approximately ten months of construction.

Experienced and dedicated leadership team

Our senior management possesses rich industry experience and solid execution skills with the entrepreneurial spirit of strong determination and pioneering exploration. Our senior management team possesses over 20 years of experience on average in R&D and production. Some of the management members also have extensive experience in the automotive industry. These enable us to achieve an outstanding track record.

Our senior management team is led by Dr. Cao Hui, the chairman of the board and president of the Company, is an expert in the field of lithium-ion battery industry. He previously worked at Shanghai Aerospace Power Technology Co., Ltd, and has been committed to the research and industrialization of EV batteries, ESS batteries and the relevant systems for over 20 years. In 2009, he led the effort in setting up an early batch of GWh production line of EV batteries in Shanghai, and initiated various technological innovations for the EV battery industry. Dr. Cao also led and completed a number of major projects under the 863 Program of the Ministry of Science and Technology and those initiated by Shanghai Science and Technology Commission. In particular, the 863 Program or the State High-Tech Development Plan (國家高技術研究發展計劃) was a program funded and administrated by the government of the PRC, which intended to stimulate the development of advanced technologies in a wide range of fields. As the team leader of an 863 Program's project, Dr. Cao spearheaded the development of the new technology for the battery and module with high-energy density. As of the Latest Practicable Date, he is the inventor of more than 1,000 patents, including 85 PCT patents. Over 600 of the applications for such patents have been granted, including 75 invention patents and one was granted the PCT status both in the U.S. and Japan. In addition, a number of patents have been successfully applied and commercialized.

Our management has implemented a flat management structure and established a set of top-down management practice covering a full range of production and R&D matters to ensure that our operation is conducted in a highly efficient and orderly manner. Our employees are encouraged to "be a pioneer with integrity and efficiency," which is the corporate culture that we have been promoting. In addition, we also have competitive incentive plans to encourage the motivation of our employees.

Commitment to green and sustainable development with high ESG standard

We have a well-established ESG framework and have set up a dedicated team and formulated relevant rules. We implement an effective environmental and occupational health and safety management system, saving energy and protecting the environment. Our products have passed relevant environment inspections, and strictly comply with relevant environmental protection standards. More specifically, we have implemented the following measures and systems:

- Supply chain traceability and management. We have included ESG related performance into our supplier evaluation criteria. We pay close attention to carbon emissions caused by the suppliers, and are committed to working with suppliers to address pollution during raw materials production. For instance, we purchase raw materials from Tsingshan Group, while Tsingshan Group is in the process of installing a 25MW solar farm in its joint-venture lithium salt lake project Centenario-Ratones in Argentina, which will significantly lower the carbon footprint.
- Energy Utilization. We have established a photovoltaic green energy system in our Wenzhou facility. The photovoltaic green energy system is able to save standard coal and reduce the emission of carbon dioxide. We also have set up a special heat recovery system to reduce the consumption of natural gas, which allowed us to save approximately 700,000 m³ of natural gas per annum.
- Discharge and recycle of waste. We use special boilers that reduce the concentration of carbon dioxide and other pollutants in our emissions. We have been able to meet emission standards and comply with the Emission Standard of Air Pollutants for Boiler since our inception. In terms of solid waste recycling, we cooperate with professional resource recycling operators, leverage their expertise and technology and recycle general solid waste through detailed classification, which has increased the recycle value of the solid waste.
- Occupational health and safety. We are committed to occupational health and safety
 of our employees. Since our inception and up to the Latest Practicable Date, we did
 not experience any material accidents involving personal injury or property damage,
 and we were not subject to any material claims, lawsuits, penalties or disciplinary
 actions as a result of any material accidents.

- Corporate social responsibility framework. We have set up a social responsibility management team in which the chairman of the board serves as the responsible person and the chief executive as the management representative. We have been recognized by the ISO 45001:2018 Occupational Health and Safety Management System, and have received the bronze medal for corporate social responsibility awarded by EcoVadis, an international business sustainability ratings platform, in March 2021. Our social responsibility management was widely recognized by our customers in China and abroad during the Track Record Period as they would generally refer to the rates provided by EcoVadis which awarded us the bronze medal as mentioned above, which helped our exports to Europe. As of the Latest Practicable Date, the bronze medal for corporate social responsibility awarded by EcoVadis was expired and we were in the process of reapplying for it.
- Battery recycling. We are also committed to establishing and developing technologies to recycle lithium-ion batteries. In November 2021 and July 2022, we entered into strategic cooperation agreements with GEM (格林美) to jointly promote the safe recycling for EV batteries for the safe recycling, storage and green disposal of lithium-ion batteries, and to provide quality solutions in relation to resources.

We have obtained multiple awards and recognitions in relation to our ESG achievements during the Track Record Period, such as the 2021 Zhejiang Provincial Green Low Carbon Factory award, the 2021 "waste-free factories" of Zhejiang Province, the 2022 Zhejiang Provincial Green Factory and 2022 nation-level green and low-carbon factory.

DEVELOPMENT STRATEGIES

We aspire to become the most competitive EV and ESS battery manufacturer offering innovative, eco-friendly, reliable and safe products with competitive prices, and we plan to achieve such goal by implementing the following development strategies:

Further our dual-focus on EV and ESS batteries

We believe that both the EV and ESS battery markets have significant growth potential. We intend to actively seize the opportunities in both markets through the following initiatives:

• EV batteries. We plan to focus on expanding passenger vehicle customer base, in particular mid- to high- end passenger vehicle manufacturers in China and overseas. In addition, we plan to expand the application of our products to more scenarios, including mining equipment, construction machineries and vessels. We also plan to consolidate and deepen the cooperative relationship with our recognized business partners through various initiatives such as establishing joint ventures, in order to increase our customer penetration rate and strengthen our product offering, thereby increasing our market share.

• ESS batteries. We plan to consolidate and deepen our cooperative relationship with our existing domestic customers and increase penetration rate. In addition, we are contemplating to expand our customer base to include more overseas ESS integrators, thereby increasing our export sales. We also intend to increase the portion of our ESS battery packs in our sales.

Devote to R&D

We intend to further our commitment on R&D to strengthen our market position and roll out competitive products. We plan to focus our R&D efforts to improve energy density, cycle life, safety, fast-charging and cost-effectiveness of our products. In particular, we intend to advance our R&D in the following areas:

- *Composite material system.* We aim to improve the safety performance and power performance of battery products employing the ternary composite phosphate system to meet various application scenarios.
- Lithium manganese-iron phosphate battery system. We have started the development and production of lithium manganese-iron phosphate batteries. Due to the characteristics of high voltage and abundant supply of manganese, lithium manganese-iron phosphate batteries can achieve higher energy density, lower cost per Wh and better performance in low temperature environment compared to LFP batteries, and have better safety performance compared to ternary batteries.
- Solid-state battery. We are currently conducting research in on the all-solid-state battery electrolyte materials, solid-state electrolyte reaction interface performance and solid-state battery production process. The purpose of developing all-solid-state battery is to achieve a balance of safety and energy density.
- Sodium-ion battery. To reduce the cost of ESS batteries and lower the dependence on metals such as lithium, nickel, and cobalt, we have conducted research on anode and cathode material system, electrolyte system and process of the sodium-ion battery production.
- Recycling technologies. We plan to focus on recycling technologies such as EV battery residual energy testing and secondary use solutions and processes to maximize the cost-effectiveness of EV batteries and focus on improving the safety, stability and cycle life of recycled products. We also aim to reduce the costs of battery regrouping application, qualification testing and production through recycling technologies.

Expand our production capacity steadily and orderly according to market demand while pursuing cost leadership

To capture the rapidly growing downstream demands, we plan to further expand our production capacity. Our goal is to have a production capacity of over 150GWh by the end of 2025. As of June 30, 2023, our designed annual production capacity reached 35.2GWh. We plan to increase our production capacity to 62GWh by the end of 2023. We plan to implement the following plans:

- Expansion of existing facilities. We plan to expand our production capacity at our Jiashan facilities to 77GWh by the end of 2025. We also plan to expand our production capacity at our Wenzhou facilities to 50GWh by the end of 2025.
- New production facilities. We plan to establish new production facilities at Foshan, Liuzhou and Chongqing, with planned production capacity of 32GWh, 20GWh and 30GWh, respectively. We plan to complete the construction and commence commercial production at Liuzhou production facility in late December 2023, at Phase I of Foshan production facility in the first half of 2024 and at Phase II of Foshan production facility and Chongqing production facility by the end of 2025. See "- Production Planned Production Facilities" for details of our planned production facilities.

We also believe that having production facilities and capacity globally is crucial to the long-term sustainable growth of our business. We plan to establish production facilities in regions such as Europe, Southeast Asia and South America. Such initiatives will allow us to enhance our presence worldwide, have closer access to local natural resources and raw material and diversify our geopolitical risk exposure. In Europe, we intend to establish production facilities for battery modules and battery packs in the near term and battery cells in the longer term. Establishing assembly facilities for battery modules and packs involves less capital investment, and the fact that the facilities are specifically established for certain customers further secures the return from such investment. In Southeast Asia, we intend to establish production facilities for battery cells. This will enable us to capitalize on the various strategic endeavors of Tsingshan Group in Indonesia in the upstream of the industry chain, and to grasp the rapid growth in demand in the Southeast Asia. In South America, we intend to establish production facilities for battery packs and obtain access to the American markets, also leveraging Tsingshan's existing footprints.

In addition, we intend to reduce our operational cost through developing new production technologies, installing advanced equipment and machinery, and optimizing the production processes and techniques. We have taken several initiatives in recent years to improve our production efficiency, see "- Production - Battery Cells" and "- Equipment and Machinery." Further, we aspire to reduce the consumption of raw materials per Wh through improvement of production efficiency. As we accumulate experience in EV and ESS battery manufacturing, our workforce would become more familiar with the operation and management of production lines, which will also contribute to production efficiency improvement and cost reduction.

Ensure stable and cost-effective supply of raw materials

We plan to capitalize on the unique strategic resources of Tsingshan Group, our Controlling Shareholder, in the upstream of the industry value chain, which covers the mining and refining of nickel, lithium and cobalt, the production of cathode materials, anode materials, separators and electrolytes, to build up a stable supply chain system and actively increase our profit margins. On the one hand, we intend to secure a stable supply of raw materials on a long-term basis in view of the rapid growth in demand for certain key raw materials in recent years. In particular, we plan to continue to enter into long-term agreements with our key suppliers while maintaining a pool of alternative qualified suppliers to avoid temporary shortage. Moreover, going forward, we may enter into new off-take agreements based on our prudent estimate of production needs and prices of relevant raw materials in consideration of their benefits in ensuring the sufficient and stable supply of raw materials historically. On the other hand, we will continue to pay close attention to the market trends of raw material prices especially after experiencing the significant fluctuation in recent years. In anticipation of material increase or decrease in raw material prices, we may choose different measures to mitigate the potential impact. For example, we may stock up key raw materials in anticipation of price increases or when the prices drop to an appropriate level, timely adjust our inventory level as well as utilize our price adjustment mechanism in our sales agreement to pass down the increased prices to our customers. We will continue to refine our inventory management and set safe inventory level to minimize the impact from fluctuation in raw material prices. However, there is no assurance that our estimation or anticipation of the market trends of raw material prices will always be accurate and we could always take the right measures in response to the fluctuation in raw material prices. See "Risk Factors – We are Exposed to Risks Relating to Price Fluctuations of Raw Materials."

In addition, we plan to invest in upstream raw material suppliers to further strengthen our position in the industry value chain. Such investments will allow us to gain a better understanding in the market trend of our raw materials. We will also obtain more control in the cost, quantity and timeliness of our raw material supplies. As of the Latest Practicable Date, we have made an investment of RMB10 million for 5% shareholdings in an upstream electrolytes suppliers, namely Liuzhou Fansaike. As of the same date, Hunan Farnlet New Energy Technology Co., Ltd. (湖南法恩萊特新能源科技有限公司) ("Hunan Farnlet"), an upstream supplier of raw materials for lithium-ion batteries, held a majority of 50.1% shareholding in Liuzhou Fansaike, which mainly produces and sells electrolytes. As of the Latest Practicable Date, according to the publicly available information, Hunan Farnlet was controlled by a third party individual independent from us. As of the Latest Practicable Date, according to the publicly available information, the remaining shareholders of Liuzhou Fansaike include a subsidiary of SAIC-GM-Wuling Automobile Co., Ltd. Trade Union (上汽 通用五菱汽車股份有限公司工會), a subsidiary of SAIC-Motor, and other independent third party shareholders. We have not identified more definitive investment targets so far. When considering investment plans, we will take into account the following criteria:

• Supply of raw material: whether the target will allow us to secure high-quality and stable raw material supplies with low cost;

- *Location*: whether the geographic location is in the vicinity of our production facilities/customers; and
- Form of investment: we may consider, among others, direct equity investment and other forms such as debt or royalty investment that would allow us to gain economic exposure to upstream business.

Promote green and sustainable development with high ESG Standards

We are committed to fulfilling our social responsibilities and promoting green and sustainable development with high ESG standards. In particular, we plan to undertake initiatives in the following aspects:

- Green supply chain. We plan to keep monitoring at our environmental impact across our supply chain, and carrying out comprehensive green supply chain assessment to ensure that our supply chain partners meet all the applicable environmental standards.
- Green production. We plan to implement the eco-design concept at product design phase and integrate the environmental management system into all aspects of production activities. We will pay close attention to the energy-saving and environmental protection technologies of our factories and equipment, including waste heat recovery, solid waste treatment and gas emissions, and recycle all waste materials generated in the manufacturing process to the extent practicable.
- Energy use. We plan to reduce the use of fossil fuel energy in our operations with green energy sources such as solar power, wind power and hydropower to further increase green energy ratio. We plan to install rooftop photovoltaic power generation and intelligent micro-grid ESS projects at our Liuzhou facility. In addition, we plan to utilize facility management and control system to closely monitor various energy consumption data such as electricity, gas and water, and conduct optimal scheduling, balanced forecasting and energy saving management of energy resources.
- Battery recycling. We plan to reduce the environmental impact in the recycling process with our technologies. We also plan to cooperate with the end-users of our ESS battery products for echelon utilization of retired batteries. Furthermore, we plan to extract lithium, nickel, cobalt and other metals from end-of-life lithium-ion batteries, thereby achieving raw materials recycling and costs reduction.

OUR BUSINESS MODEL

We are mainly engaged in the design, R&D, manufacturing and sales of lithium-ion EV battery products and ESS battery products. We have built a high degree of mutual trust, synergy and win-win relationship with partners in the upstream and downstream of the industry chain. Benefitted from the extensive experience and advantages accumulated by Tsingshan Group, our Controlling Shareholder and the world's largest nickel and stainless steel producer by production volume in 2022 according to the F&S Report, we have strong execution capability in designing, constructing and operating large-scale production facilities. We enjoy a unique advantage of resource integration and full industry chain synergies as endowed by Tsingshan Group. Being part of the Tsingshan Group ecosystems facilitate the process of building trusts and business relationships with various raw material suppliers and secure supplies of important raw materials.

We have a broad and diversified EV battery customer base, covering both domestic and international established automakers that manufacture EVs and emerging EV manufacturers. We sell substantially all of our EV battery products in the PRC. Our EV battery products are also used in overseas markets including Europe, Middle East, Africa, Southeast Asia and India.

In household energy storage scenarios, we sell our ESS battery products to household ESS integrators in China, who then install them in their products and may sell to overseas end users in the United States, Europe, Japan, Australia, India, Southeast Asia and Africa. Apart from household energy storage scenarios, our ESS battery products are used in large-scale industrial energy storage scenarios such as power stations and power grids in China and overseas. In addition, our ESS products can be used in commercial energy storage scenarios such as the energy storage of shopping malls or factories.

OUR PRODUCTS

Overview

We primarily sell lithium-ion EV battery products and ESS battery products to our customers.

Our EV battery products include LFP battery products and ternary lithium battery products used in various types of passenger vehicles, commercial vehicles and special vehicles. We were among the top 10 EV battery manufacturers in China in 2020, 2021 and 2022 in terms of annual installations, according to the F&S Report.

Our ESS battery products are LFP battery products for a broad range of household and industrial and commercial energy storage use cases. We have achieved significant growth in the lithium-ion ESS sector since our inception and have accumulated a vast customer base, including many industry-leading ESS manufacturers and integrators, for our ESS battery products. Our ESS battery products also won good reputation in the overseas markets. See "– Research and Development – Our Key Technologies." According to the F&S Report, we were among the top three manufacturers for ESS batteries among China-based manufacturers in 2022 in terms of global annual installations.

Our lithium-ion battery products are able to achieve performance metrics which are comparable to the leading players, such as CATL, CALB, Gotion and EVE, in the industry, in terms of mass and volumetric energy densities, charging speed, battery life cycle and driving range, as applicable in each case.

Our other businesses mainly include sales of wastes, sales of battery components and R&D services. We sold wastes such as low concentration crude NMP which was produced during the production of our lithium-ion battery products during the Track Record Period. However, as we ceased to sell the crude NMP and consigned third-party companies to process it under the new arrangement since July 2022, we expect the revenue from sales of wastes to decrease significantly going forward. We provided battery components to certain EV manufacturers, who would then integrate such battery components into EV battery products. We provide R&D services to our customers for product development, the scope of which primarily entails customizing our battery products to meet the specification requirement for relevant EV models.

The table below sets forth a breakdown of our revenue by product type for the periods indicated:

_	Year Ended December 31,				Six Months Ended June 30,					
	2020)	202	1	2022		202	2	2023	
			(in RMB thou	sands, except	for percen	tages)			
							(unaud	ited)		
EV battery products LFP EV battery	673,192	74.2%	981,507	46.5%	4,642,801	31.7%	1,662,547	41.4%	1,247,794	18.9%
products Ternary lithium EV	527,739	58.2%	879,564	41.7%	4,222,740	28.8%	1,378,006	34.3%	946,475	14.4%
battery products	145,453	16.0%	101,943	4.8%	420,061	2.9%	284,541	7.1%	301,319	4.5%
ESS battery products LFP ESS battery	182,105	20.1%	859,459	40.7%	8,400,597	57.4%	1,881,473	46.8%	4,320,526	65.5%
products Ternary lithium ESS	177,408	19.6%	859,459	40.7%	8,398,738	57.3%	1,879,811	46.8%	4,317,794	65.5%
battery products	4,697	0.5%	-	-	1,859	0.0%	1,662	0.0%	2,732	0.0%
Other businesses										
Sales of wastes(1)	43,744	4.8%	251,167	11.9%	796,789	5.4%	456,113	11.4%	165,218	2.5%
R&D services ⁽²⁾	6,299	0.7%	7,188	0.4%	22,308	0.2%	11,347	0.3%	12,316	0.2%
Others ⁽³⁾	1,646	0.2%	9,823	0.5%	785,283	5.3%	5,095	0.1%	848,940	12.9%
Subtotal	51,689	5.7%	268,178	12.8%	1,604,380	10.9%	472,555	11.8%	1,026,474	15.6%
Total	906,986	100.0%	2,109,144	100.0%	14,647,778	100.0%	4,016,575	100.0%	6,594,794	100.0%

Notes:

- (1) The sales of wastes mainly include revenue from sales of used raw materials such as low concentration crude NMP, and other wastes, such as wasted aluminum foil, wasted copper foil and wasted cells.
- (2) The revenue from provision of R&D services refers to charges on the customers for the upfront R&D services for the purpose of developing customized battery products.
- (3) Others mainly include revenue from sales of battery components.

EV Battery Products

Our EV battery products are produced and sold in the form of battery cells, battery modules and battery packs depending on the needs of our customers. EV batteries that are installed in EVs are typically battery packs.

- A battery cell is the basic unit that converts chemical energy into electrical energy and is the core and smallest function unit in the product. It consists mainly of cathode, anode, separators, electrolytes and housing components.
- A battery module combines more than one battery cell, and is resistant to external shock, heat and vibration.
- A battery pack consists of multiple battery cells or battery modules, battery management system, temperature management system and other control and protection systems. A battery pack can be installed in EVs as a power source, obtains electrical energy from outside and outputs energy externally.

The table below sets forth a summary of our main EV battery products by battery technology.

Product Type	Product Picture	LFP Battery Product Features	Ternary Lithium Battery Product Features
EV Battery Cells	LFP P	mass energy density: 170~200Wh/kg; cycle life: ≥4000 times; capacity: 104~230Ah	mass energy density: 230~280Wh/kg; cycle life: ≥2500 times; capacity: 155~243Ah
	NCM		

Product Type	Product Picture	LFP Battery Product Features	Ternary Lithium Battery Product Features
EV Battery Modules		mass energy density: 160~180Wh/kg; easy for green echelon use; thermal runaway diffusion prevention; explosion suppression and fireproof	mass energy density: 200~220Wh/kg; thermal runaway diffusion prevention; explosion suppression and fireproof
EV Battery Packs		mass energy density: ≥140Wh/kg; high volumetric utilization rate; green, removable CTP; thermal runaway diffusion prevention; explosion suppression and fireproof; super stable structure	N/A

ESS Battery Products

Our ESS battery products are LFP battery products and are mainly produced and sold in battery cells, battery modules and battery packs which include battery boxes, battery racks and energy storage containers. Battery racks and energy storage containers can be directly applied in various energy storage use cases.

- A battery cell, similar to our EV battery cell, is the basic unit that converts chemical energy into electrical energy, and is the core and smallest function unit in the product. A battery cell consists mainly of anode, cathode, electrolytes, separators and housing components.
- A battery module, similar to our EV battery module, stacks the battery cells into a frame to protect them from external shock, heat or vibration.
- A battery pack consists of several battery modules and may be produced in the form of battery boxes, battery racks and energy storage containers.
 - (i) A battery box is the smallest installation and maintenance unit and building block for an ESS, consisting of several battery modules, connectors, high and low voltage interfaces, thermal management devices and BMS control

- modules. Our battery boxes can be used in scenarios that have large scale energy storage requirements such as power stations and power grids, as well as smaller industrial and household energy storage use cases.
- (ii) A battery rack consists of several battery boxes connected together inside a frame and has components including BMS master control module, short-circuit protection elements and high-voltage switching elements. Similar to our battery boxes, our battery racks can be used in scenarios that have large scale energy storage requirements such as power stations and power grids, as well as smaller industrial and household energy storage use cases.
- (iii) An energy storage container contains several battery racks, BMS master control systems, direct current sink cabinet and fire suppression device integrated into a prefabricated cabin. The prefabricated cabin has its own independent power supply system, environment control system, thermal insulation system, safety escape system and emergency system. It is an industrial-level energy storage product designed for scenarios that have large scale energy storage requirements such as power stations and power grids.

The table below sets forth a summary of our main ESS battery products.

Product Type		Product Picture	Product Features
ESS Battery Cells		E F	mass energy density: 145~190Wh/kg; cycle life: 4,000 times~10,000 times; capacity: 50~340Ah
ESS Battery Modules			cycle life: 4,000~8,000 times; in accordance with GB, UL, IEC, JIS and other domestic and international standards
•	ESS battery boxes	D D D D D D D D D D D D D D D D D D D	air-cooled and liquid-cooled standard ESS battery boxes; in compliance with GB, UL, IEC and other domestic and international standards

Product Type		Product Picture	Product Features
ESS Battery Packs	• ESS battery racks	THE STATE OF THE S	voltage level compatible with 850V~1500V; in compliance with GB, UL, IEC and other domestic and international standards
	Energy storage containers		highly integrated; equipped with air-cooled and liquid-cooled heat management systems; voltage of 850V and 1500V; multiple joint high safety fire fighting system; in compliance with GB, UL, IEC and other domestic and international

RESEARCH AND DEVELOPMENT

Our Research and Development

As of June 30, 2023, we had 2,120 employees involved in R&D functions, approximately 17.3% of whom hold a master's degree or above. The core members of our R&D team have over 10 years of experience on average in the R&D of lithium-ion battery technologies with extensive connections in the industry. In addition, our system development personnel have extensive experience in full vehicle development, enabling us to understand and capture the demands of our customers more accurately.

We have R&D centers located in Shanghai and Wenzhou, and an R&D center in Jiashan which is under construction and is expected to be put into operation in the second half of 2024. Our R&D centers focus on the R&D of battery technologies such as electrochemical technology and structural innovation. Our R&D center in Shanghai focuses on the research, development and initial testing of our battery products and systems. Our R&D center in Wenzhou focuses on the design and development of our products and development of our technology and equipment. Our R&D center in Jiashan will focus on the artificial intelligence manufacturing, equipment and structure innovation and the testing and certification of systems. We also have a performance test center that is fully equipped to meet the requirements for performance research of cell, module, system and BMS.

Certain details of our Shanghai R&D center, Wenzhou R&D center and Jiashan R&D center are set out as follows:

R&D center	Departments and major responsibilities		
Shanghai R&D center	• The Battery Technology Department is composed of product team, materials team and pioneer technology team, which are responsible for the development of battery products, raw materials and new technologies, respectively.		
	 The Systems Technology Department mainly focus on the research and development of passenger vehicles, commercial vehicles and ESS. 		
	• The Test Department conducts initial tests of batteries and module systems.		
Wenzhou R&D center	 The Battery Technology Department, consisting of product team and material team, develops new products and provides technical support. 		
	• The Systems Technology Department is responsible for the industrialization of module system products.		
	 Test and Trial Production Department conducts pilot tests of our products and systems, focuses on product certification, standardization and other related work. 		
	 The Process and Equipment Department is responsible for conducting research on new technology and equipment. 		
Jiashan R&D center	 The Artificial Intelligence Manufacturing Department is responsible for the intelligent manufacturing of products to ensure the high quality and reliability of mass-produced products. 		
	• The Process and Equipment Innovation Department is responsible for the development of new production process and new equipment, improving production efficiency and reducing energy consumption.		
	• The System Structure Innovation Department is responsible for the innovation and optimization of the full vehicle and industrial and commercial ESS structure.		
	• The Testing and Certification Department is responsible for the testing of materials, batteries and module systems, covering physical, electrical,		

mechanical, thermal and safety tests.

Research and Development Resources

We have received accreditations including Wenzhou Enterprise R&D Center, Zhejiang High-tech Enterprise R&D Center, CNAS National Accredited Laboratory and TUV Rheinland Eyewitness Laboratory Accreditation. With advanced pilot line equipment and multiple test channels, we have sufficient resources needed for the R&D process and meet our customers' testing needs in a timely manner.

In addition to our in-house R&D capabilities, we engage in R&D collaboration with third parties to jointly develop new technologies and products to meet evolving market demands. We believe that these collaborations will deepen our insight into industry trends and emerging technologies, allowing us to focus on our continuous R&D efforts in a more efficient manner. We have formed in-depth collaboration with universities and research institutions. We have undertaken a number of projects to carry out research in new technologies, providing important technical support for our subsequent product development.

For example, during the Track Record Period, we have entered into a joint development agreement with an automotive manufacturing company to develop multi-system hybrid battery packs. As of the Latest Practicable Date, we have completed the production of sample battery packs and the products are under testing. We have also entered into a tri-party joint development agreement with a university and an automotive company specializing in the manufacturing of BEVs to develop lithium-ion batteries. As of the Latest Practicable Date, the project has been completed.

Although every joint technology agreement varies, for joint technology development agreements with third parties such as our customers and universities with industry expertise, we generally specify in the agreement as to the specific types and the specifications of the products. We will also take the initiative in preparing the design and work plan and work seamlessly with third parties to deliver products that are best suited for their newly developed models, while third parties are generally responsible for the testing and inspection of the product.

The major terms of our joint technology development agreement typically include the following:

Content
The new intellectual property rights and related rights and interests developed independently by each of the two parties belong to themselves respectively, and the new intellectual property rights and related rights and interests jointly developed by both parties shall be shared by both parties.

Major terms	Content		
Confidentiality	Any information obtained during joint development shall not be disclosed to any other third party. The confidentiality obligation under the agreement shall not be affected by termination or lapse of the agreement.		
Term and termination	The term of the agreements varies from six months to one year.		
Development progress	Each party shall inform the other one in writing of any delay or any anticipatory delay in development of the relevant products.		
Allocation of costs	Each party shall bear its own costs.		

In 2020, 2021 and 2022 and the six months ended June 30, 2022 and 2023, our R&D expenses were RMB72.7 million, RMB245.6 million, RMB767.7 million, RMB257.1 million and RMB505.2 million, respectively. See "Financial Information – Period to Period Comparison of Results of Operations – Research and Development Expenses" for details of the rising trend in our R&D expenses during the Track Record Period. During the Track Record Period, all of our R&D expenditures were recognized as expenses in the period when such expenses were incurred.

Our Key Technologies

As a result of our long-term dedication in R&D, we have developed a broad portfolio of key technologies that are used in our products. Leveraging these advanced technologies and our R&D capabilities, together with our manufacturing expertise, supply chain management capabilities and experienced and dedicated leadership team, we are able to develop and produce products that meet our customers' requirements. We are committed to continuously improving R&D capabilities for our technologies, so as to ensure the competitive advantages of our products in various application fields. Set forth below are our key technologies:

- *SCL technology*. This technology effectively increases the volumetric energy density of the battery cell and improves the utilization of battery space by avoiding burrs on the top of pole pieces caused by double cutter step at the die-cutting stage.
- Minimalism battery top cover. This technology simplifies battery structure, increases
 the effective usable capacity and space of battery cells and reduces battery weight
 and production cost.

- Green and detachable CTP. This technology further improves the space utilization of the battery pack by optimizing the individual and module structural design, realizing the de-structuring of the battery pack and effectively improving the pack integration rate. This technology enables the dismantling of large battery packs through the use of structural fixing points between module cells, and do not require traditional structural bottom adhesives, thus reducing the maintenance requirements for batteries and allow for convenient recycling. This system also enables the cells to be adapted to different chassis space sizes, allowing for increased battery volume utilization.
- Internal circulation and auto-equalization technology. This technology enables flexible adjustments in electricity level among different battery cells in the charging process by using special additives in the battery, which improves the consistency of electricity level in batteries and the quality of our products.
- High safety battery technology. This technology allows battery to maintain performance in high temperature by optimizing the selection of positive and negative electrode materials and adopting high safety separator and electrolyte material. It ensures high cathode and anode density, and utilizes semi-solid-state technology to improve battery safety. In addition, it has fireproof characteristics. The relevant product has passed the Japan JET certification and has been enrolled in the Japan SII list. Furthermore, the product has passed nail penetrating test⁽¹⁾.
- Battery management system technology. Our BMS technology covers passenger vehicles, commercial vehicles and ESSs. It improves the reliability and safety of the battery system through a cross-border cloud-based remote debugging technology, which includes remote real-time monitoring and big data analytics. It also improves the effectiveness of liquid cooling systems for energy storage systems through a high-performance temperature management. In addition, through our research on self-heating and auto-equalization technology, we have reached a high heating speed, according to the F&S Report.

Our key technologies and R&D achievements improve our products' structure and manufacturing process. Our key technologies and R&D achievements also improve the performance of our products. Specifically:

Mass energy density. We develop and produce products with high energy density. As
of the Latest Practicable Date, we achieved mass energy density of 180-200Wh/kg
for our mass-produced LFP battery cells and 200-230Wh/kg for our prototype

Note:

⁽¹⁾ Nail penetration test is one of the most rigorous EV battery safety performance tests in the industry. Such test requires that the EV battery pack to not explode or catch fire due to thermal runaway when it is entirely penetrated by a steel nail under required conditions.

composite battery cells, both of which are at the top level in the industry, according to the F&S Report. As of the Latest Practicable Date, we achieved mass energy density of 245-255Wh/kg for our mass-produced ternary lithium battery cells and more than 300Wh/kg for our prototype high nickel lithium battery cells.

- Volumetric energy density. (i) Our proprietary SCL and minimalism battery top cover technologies can effectively improve the space utilization of the cell, increase the height of the cathode pole piece by optimizing the internal space of the cell, simplify the coating process, and reduce the production cost. (ii) Our green and detachable CTP technology further improves the space utilization of the battery pack by optimizing the design of the cell and module structures, realizing the destructuring of the battery pack, thereby effectively improves the integration rate of the battery pack. Our products can reach a volumetric energy density of up to 450Wh/L for LFP battery products, and up to 650Wh/L for ternary battery products. This is considered market-leading, as the industry average volumetric energy density is 300Wh/L to 400Wh/L for LFP battery products and 500Wh/L to 600Wh/L for ternary battery products, according to the F&S Report.
- Fast charging. Through double-layer coating technology and ultra-fast conducting ionic material surface coating technology, our fast charging technology comprehensively improves the low-temperature charging performance (-10°C~-12°C) and fast-charging performance of the battery cell. Mass produced products can realize 15-18 minute fast charging and products on development can realize 9-12 minute fast charging. Our products that have been put into mass production are able to meet the fast charging needs of EV customers.
- Battery cycle life. According to the F&S Report, we are the first in the industry to have developed the internal circulation and auto-equalization technology, which has substantially improved the consistency and cycle life of large-capacity vehicles and ESSs, and further increase the battery life of large energy storage systems. The highly reliable components can further help the products meet the demands for 8,000-12,000 cycles and 15-20 years of calender life. According to the F&S Report, the industry average battery cycle life is approximately 5,000 to 8,000 cycle.
- Safety and reliability. We improve the stable temperature of the thermal box by optimizing the selection of cathode and anode materials and using high safety separators and electrolyte systems. In addition to material selection, we optimize the manufacturing process with over 2,000 quality control points, which ensures product quality. Such technology has obtained accreditation from JET and have been added to the Japan SII list, and has passed the nail penetration test. In addition, a number of our battery cell products have passed the UL9540A thermal runaway test.

Set forth below are our key R&D achievements and prototypes that are or expected to become designated supply products for some customers:

- WenDing ("問項") prismatic batteries. The WenDing ("問項") Technology is applied in our prismatic LFP and ternary batteries. We have become a designated supplier to our customer with our LFP WenDing ("問項") batteries. This is a new technology integrated with improvements in lithium-ion battery structures and in welding techniques for battery tabs and covers, internal electrochemical features and stable solid-liquid interface. Such technology further improves the electrode areal density and enhances the energy density of the battery, which enables longer driving range for EV battery products. The innovation of lithium-ion battery structures was one of the major technological trends in the industry other than material innovation. Therefore, our WenDing ("問項") Technology, with proven applications in our LFP and ternary batteries, was considered as advanced lithium-ion battery technology, according to the F&S Report. The key benefits of our WenDing ("問項") Technology is as follows:
 - (i) For LFP battery products. Up to 450Wh/L volumetric energy density and 190.5Wh/kg mass energy density, enabling a driving range of up to 700km, as compared with 300Wh/L to 400Wh/L volumetric energy density, 160Wh/kg to 180Wh/kg mass energy density, and 300km to 500km driving range that is typical for the current LFP battery products according to the F&S Report.
 - (ii) For ternary battery products. Up to 650Wh/L volumetric energy density and 300Wh/kg mass energy density, enabling a driving range of up to 1,000km, as compared with 500Wh/L to 600Wh/L volumetric energy density, 230Wh/kg to 260Wh/kg mass energy density, and 400km to 700km driving range that is typical for the current ternary battery products according to the F&S Report.
- Easy-for-Tera cells ("ET電芯"). Our Easy-for-Tera cells ("ET電芯") are flat batteries that use stainless steel shell, which are thinner and thus improve the volumetric energy utilization efficiency as compared to traditional aluminum shell. It adopts high-speed winding, cutting or stacking integration technology in our flat batteries, which improves the efficiency of the production process and battery performance. Our Easy-for-Tera cells ("ET電芯") has a mass energy density of 190~210Wh/kg and a volumetric energy density of 420~480Wh/L.
- Twin Star ("雙子星") battery. Our Twin Star ("雙子星") battery applies dual chemistry of cathode material. It is developed from new materials and combines the advantage of LFP and ternary batteries. It has high energy density, safety performance and low production costs. The energy density of Twin Star ("雙子星") batteries can exceed 215Wh/kg and 500Wh/L, and the system energy density can reach approximately 175Wh/kg or higher. It can be applied in various use cases and improves user experience through fast charging and high safety performance. The Twin Star ("雙子星") battery was under the sample testing stage as of the Latest Practicable Date and will be ready for mass production before June 2025.

- Semi-solid state battery. The semi-solid battery under development adopts high nickel cathode and silicon carbon anode matched with semi-solid technology. Such technology can further increase the mass-energy density and performance safety of battery products. We have produced semi-solid electrolyte systems through different gelation routes and have produced semi-solid soft pack battery samples. We are also conducting battery performance tests and have launched samples of semi-solid square batteries in mid-2022. We have sent prototype semi-solid state battery products to a leading luxury vehicle company in Europe for verification.
- Versatile power station. Our versatile power station can be used in various use cases such as electrical energy storage, vehicle charging and utility power backup. It has electrical control functions such as parallel and off-grid switching, alternate use of multiple batteries, multi-level electrical protection and anti-reverse current. It is equipped with automatic fire prevention system, including high-sensitivity detectors of temperature, smoke and gas, to improve the safety of the energy storage system. This system is equipped with a 280Ah long-life LFP battery, which can satisfy the maximum discharge demand of 360kW, realizing fast charging of the vehicle, also supporting continuous charging and discharging at large multiplier, while maintaining a stable temperature. We have sent prototype versatile power station sample to a leading luxury vehicle company in Europe for verification.

Our Research and Development Roadmap

We dedicate our R&D resources to improving the performance and production of our existing products, as well as to the R&D of the next generation of products and materials. The table below illustrates our key R&D programs, key features, and the respective (expected) timelines.

Product	Key features	Timeline		
Semi-solid state battery	The semi-solid battery enhances the reliability, cost-effectiveness and marketability of battery products. It can further increase the massenergy density with enhanced	prismatic battery sample		
	safety performance.	Late 2023 – late 2025: complete construction of production lines and start mass production.		
Solid state battery	The solid state battery has the advantage of achieving a balance of safety and energy density.	Early – late 2027: complete sample prototyping.		
		Early 2028 – late 2030: complete mass production prototyping and evaluation.		

Product	Key features	Timeline
Composito	The commedite metarial eveters	Forly 2022 and 2024, complete
Composite material system	improves the safety performance and power performance of the	Early 2023 – early 2024: complete sample prototyping.
	ternary composite phosphate system to meet various application scenarios.	Mid 2024 – mid 2025: complete construction of production lines and start mass production.
		Mid 2025 – late 2026: continue to optimize and enrich composite material system battery products.
New material system battery	The new material system battery can comprehensively reduce the substantial carbon emissions from	Early 2026 – late 2027: complete sample prototyping.
·	the processing of ore raw materials and can meet the needs of renewable applications.	Early 2028 – late 2029: complete mass production evaluation and testing.
		Early – late 2030: complete construction of production lines and start mass production.
Lithium manganese iron	Lithium manganese-iron phosphate batteries can achieve higher energy density, lower cost per Wh	Early – late 2023: complete sample prototyping.
phosphate battery	•	Late 2023 – late 2024: complete construction of production lines and start mass production.
	compared to ternary batteries.	Early 2025 – late 2030: continue to optimize and enrich lithium manganese iron phosphate battery product portfolio.
Sodium-ion battery	Sodium-ion batteries can reduce the cost of ESS batteries and lower the dependence on lithium.	Early 2022 – late 2023: complete sample prototyping. As of the Latest Practicable Date, we have completed the sample prototyping.
		Early 2024 – late 2025: complete construction of production lines and start mass production, subject to market condition.

To achieve our R&D objectives, we adopt the following R&D principles and methods:

- We combine R&D of future-ready solutions with market-driven, present-focused innovations. On the one hand, we undertake medium- to long-term R&D projects in the direction of the next-generation of batteries based on our understanding of the development in battery technologies; on the other hand, we closely track the customers' demands and engage in targeted short- to medium-term technology innovations. Furthermore, we gain insights from downstream customers to facilitate the choice of our R&D direction;
- We strive to improve R&D efficiency in a cost-effective way, and include cost calculations throughout the R&D process, so that we make technological innovations while keeping a focus on cost reduction;
- We hold technology innovation conferences from time to time, and inspire our R&D
 personnel's creativity and vitality through a scientific management system and
 incentive means. At the same time, we aim to speed up the commercialization of our
 technology reserves through collaboration with universities and research institutions
 on relevant research projects and technology topics; and
- We have a dedicated department to carry out the R&D of next-generation technologies. This will help us maintain a long-term technological advantages in the industry competition.

To underpin future growth, we intend to continue our efforts on the R&D of our products and systems. We plan to capitalize on the strength of our R&D team to further enhance our technological edge in the battery production industry. In particular, we intend to advance our R&D in the following areas:

- *Composite material system*. We aim to improve the safety performance and power performance of the ternary composite phosphate system to meet various application scenarios.
- Recycled material system battery. By recycling used batteries, separating cathode materials, and applying decomposition and staged processing technologies as well as blending applications, we are able to design and construct low-cost materials to produce recyclable batteries. Such technology can comprehensively reduce the substantial carbon emissions from the processing of ore raw materials. Combined with the low cost of renewable materials and new process and equipment technology, we are able to develop new material system batteries that meet the needs of renewable applications. We intend to complete construction of production lines and start mass production by December 2030.

- Lithium manganese-iron phosphate battery system. We have started the development and production of lithium manganese-iron phosphate batteries. Due to the characteristics of high voltage and abundant supply of manganese, lithium manganese-iron phosphate batteries can achieve higher energy density, lower cost per Wh and better performance in low temperature environment compared to LFP batteries, and have better safety performance compared to ternary batteries.
- Solid-state battery. We are currently conducting research in on the all-solid-state battery electrolyte materials, solid-state electrolyte reaction interface performance and solid-state battery production process. The purpose of developing all-solid-state battery is to achieve a balance of safety and energy density. By improving the interface characteristics of solid-state battery, we intend to scale up trial production and ultimately achieve mass production of solid state battery.
- Sodium-ion battery. To reduce the cost of ESS batteries and lower the dependence on lithium, we have conducted research on anode and cathode material system, electrolyte system and process of the sodium-ion battery production. As of the Latest Practicable Date, we had completed the sample prototyping of sodium-ion battery, but had not started to construct the relevant production lines yet. We expected to complete the construction of relevant production lines in late 2025. However, as a result of the continuous decrease in prices of raw materials for lithium-ion batteries since early 2023, the advantage of sodium-ion batteries in cost reduction has declined and may be lost at all if the prices of raw materials for lithium-ion batteries continue to decrease in future. In consideration of the above, we will pay close attention to the market trends and prospect of sodium-ion batteries and be more prudent in allocating our research and development resources and rolling out sodium-ion battery products. In the foreseeable future, we plan to continue the research and development of sodium-ion battery not only for its potential of cost reduction, but also for its other features, for example, outstanding performance in low-temperature environment. However, there is no assurance that our continuous investment will yield the results as we expected. See "Risk Factors - We May not be able to Derive the Desired Benefits From Our Research and Development Efforts, Which May Negatively Affect Our Competitiveness and Profitability."

INTELLECTUAL PROPERTY

We rely on a combination of trademark, trade secret and other intellectual property laws as well as confidentiality agreements with our employees, suppliers, customers and others to protect our intellectual property. As of the Latest Practicable Date, we had 141 registered trademarks in China, which are material to our business. In addition, as of the Latest Practicable Date, we had a total of 1,560 patents and 29 software copyrights, which are material to our business. For details of our intellectual property portfolio, see "Statutory and General Information – Intellectual Property."

We have various measures and tools to minimize our risk exposure to IP rights infringement. We established a series of intellectual property management measures based on the relevant PRC laws and regulations. We have a large patent database that allows for searches on patents in relation to products to be designed and developed. In addition, we incorporate IP search and review into the evaluation of new product design to prevent infringement of IP rights by us. If the IP search results identify potential risks from the supplier side, we will ask the supplier to provide a commitment of non-infringement to minimize our risk exposure to infringement of intellectual property rights. If the IP search results indicate potential risks in relation to a product design specified by customers, we would promptly inform the customers such risks. We also have an in-house IP consultant that monitors our IP status.

Internal Control Measures Relating to Intellectual Property Rights

We adopt a full product-cycle risk tracking mechanism as our internal control mechanism to prevent and control the risk of any intellectual property infringement throughout the process of development of new products and/or technologies. Prior to the application of new products design and the new technologies, we will conduct an infringement risk assessment on the entire design plan, such that to ensure proper alert system and risk management mechanism is applied throughout the process from project launch, design, trial production to mass production. For each of our R&D projects, we are equipped with intellectual property engineers specifically responsible for the project to follow up the R&D of each new product. The responsible intellectual property engineers are required to monitor the relevant intellectual property protection during the entire production process of new products, from the development stage of project initiation, preliminary design, development and sample preparation up to the process of mass production of the products. Through the technical decomposition of product design solutions, we properly protect the inventions and innovations generated at each stage via patents or professional technologies. Meanwhile, we conduct real-time risk investigation on the design plans of each stage to implement full-cycle product control, reduce the risk of infringement and properly protect our patents and technologies at the same time.

Employee Management and Internal Intellectual Property Protection Management System

We require our employees to sign standard agreements stating that service inventions, trade secrets, and R&D achievements obtained by our employees during their service with us shall be our assets and that the titles of such achievements shall be transferred to us. We safeguard our legal rights and interests by identifying and monitoring the potential risk of third-party infringement on our intellectual property rights. We ensure effective protection of our R&D achievements and prevent and control of IP risks through our comprehensive IP protection management system.

External Intellectual Property Management and Risk Control Measures

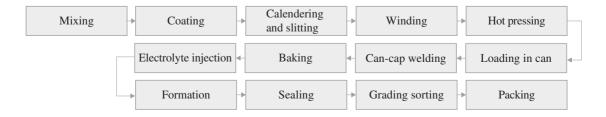
We regularly monitor the status of intellectual property rights of our products under development to avoid infringement in order to minimize the risk of intellectual property right infringement which may have an impact on the sustainable operation of our business. During the supplier selection process, through a combination of supplier due diligence and independent investigation, we strictly assess whether or not the suppliers have legal intellectual property rights or licensed rights over the products they supply, in order to mitigate the risk of exposing ourselves to any intellectual property infringement claims of components sourced from external parties. We include clauses relating to the ownership and protection of intellectual property rights in our R&D agreements with business partners. We require our business partners to avoid infringement of intellectual property rights of other third parties. We also include clauses relating to the ownership and protection of intellectual property rights in our sales agreements to clarify the responsibility for intellectual property infringement, requiring our business partners to protect our intellectual property rights and not to infringe on our intellectual property. We sign confidentiality agreements with our business partners to clarify the protection of trade secrets and technical information and specify the consequences of breach of such agreements. In addition, we also appoint legal professionals to conduct patent infringement risk investigations and analysis, and obtain legal opinions on our core products so as to ensure that there are no potential patent infringement risks for our products.

Our Directors, as advised by our PRC Legal Advisor, confirmed that, during the Track Record Period and up to the Latest Practicable Date, there have been no IP-related legal proceedings and/or lawsuits or arbitrations involving the Group that have had a material adverse effect on our business in the PRC. As of the Latest Practicable Date, our Directors were not aware of any pending IP-related infringements, investigations or lawsuits.

PRODUCTION

Battery Cells

Our battery cells are produced under strictly controlled cleanliness and humidity conditions in our manufacturing facilities. The production process of our battery cells consists of three main stages: electrode manufacturing, cell assembly and cell chemical testing. There are approximately 2,000 control points in the manufacturing process of battery cells, which can be used to monitor the quality of the battery cells. All of these production processes are performed in-house. The following diagram illustrates the key production steps for our battery cells.

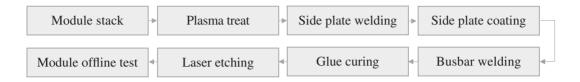


We apply the following technologies in our battery cell production process.

- ISO-6 cleanliness environmental standards for key processes: We have established a comprehensive on-line workshop cleanliness detection system, and manage and control the workshop environment in accordance with the sub-environmental control standard, to meet the optimal cleanliness standard. Particularly, the implementation of such standards enabled significant reduction in the number of dust particles per unit volume of air in our production environment, allowing us to achieve a Class 10,000 cleanroom in a dynamic environment, and thus, improved the quality of our battery products.
- Fully automatic high-speed double-roller rolling and roll contact: This technology is used for pole pieces thickness measurement and closed-loop pressure adjustment, which can improve consistency of pole pieces' thickness. Multi-pole stretching is applied to improve the consistency of stretching. This technology increased the width that the relevant equipment can handle from one meter to 1.5 meters, thereby improving our production efficiency.
- *SCL die-cutting technology:* This proprietary technology reduces quality issues at cutting stage, where the sharp points may pierce through the diaphragm and cause short circuit. It can also improve energy density of the battery cell. We have obtained six patents in relation to this technology.
- High efficiency liquid injection process: This process uses bell type ultra-high
 pressure isobaric liquid injection equipment, achieving high injection pressure of
 maximum 1200KPa and increases injection speed and equipment efficiency.
- High efficiency pulping technology: This proprietary technology was developed to
 match the performance of kneader with disperser, which increases the dispersion
 uniformity of the pulp, reduces pulping time as well as the number of mixers
 required per production line, which in turn improves our production efficiency.
- Adapter welding technology: This proprietary technology allows adapter plate to be welded in the middle area, thereby changing the shape of lugs and reducing short circuits caused by lug insertion. Such technology allowed us to shorten the lugs, reduce the use of raw materials, improve energy density in vertical direction, enhance electrode safety and improve our production efficiency. We have obtained six patents in relation to the welding process, technique and equipment.

Battery Modules

A battery module consists of a number of battery cells connected in series or parallel. The number of battery cells varies according to energy demand and voltage demand of the battery. The following diagram illustrates the key production steps for our battery modules.



We configured a total of 82 error-proof items for module production and we apply the following technologies in our battery module production process:

- The Statistical Process Control (SPC) tool analyses and continuously improves all process variations to reduce the probability of defects, eliminates defect run-off and ensures the quality of our products.
- Through continuous process optimization and the introduction of new equipment, welding surface formation and stability have been significantly improved. Welding spatter has been reduced to 50 parts per million and the overall defective welding rate has been reduced to less than 3.4 parts per million, effectively ensuring our product reliability.

Battery Packs

A battery pack typically contains battery modules, battery management systems, connectors and cooling system. The following diagram illustrates the key production steps for our battery packs.



We apply the following technologies in our battery pack production process:

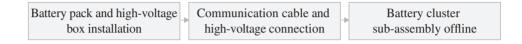
- Automated equipment to monitor the entire battery pack production process.
- MES system that tracks and processes approximately 2,700 data points to accurate monitoring of production process for better quality control.
- Data and intelligent calculations that further improve product safety and efficiency, optimizing the value of the battery throughout its life cycle.

Our ESS battery packs include ESS battery boxes, ESS battery racks and energy storage containers. The diagrams below set forth the production flow of our battery boxes, battery racks and energy storage containers:

Battery boxes:



Battery racks:



Energy storage containers:



Existing Production Facilities

Our production lines are designed to be compatible with the production of different battery products. Our designed annual production capacity reached 35.2GWh as of June 30, 2023. With some alterations, our EV battery production lines can be used for the manufacture of ESS battery products with similar specifications and vice versa. We have also been able to shorten the period we need to improve the production capacity utilization rate at a new production line since our inception.

The table below sets forth our effective production capacity and our production capacity utilization rates of our production lines (excluding production lines that are primarily used for R&D and the manufacturing of prototypes) by production commencement time.

_	Year E	Six months ended June 30,		
_	2020	2021	2022	2023
Wenzhou Facilities				
Production lines commenced in January 2019				
Output (MWh)	1,455	1,901	2,172	715
Effective production capacity (MWh) ⁽¹⁾	2,281	2,281	2,281	1,140
Utilization rate (%)	63.8%	83.4%	95.2%	62.7%

Six months

	Year I	Ended December 3	1,	ended June 30,
_	2020	2021	2022	2023
Production lines commenced in July 2020				
Output (MWh)	186	1,762	1,926	827
Effective production capacity (MWh) ⁽¹⁾	979	1,958	1,958	979
Utilization rate (%)	19.0%	90.0%	98.3%	84.5%
Production lines commenced in January 2022				
Output (MWh)	-	-	7,602	2,195
Effective production capacity (MWh) ⁽¹⁾	_	-	10,316	5,158
Utilization rate (%)	-	-	73.7%	42.6%
Production lines commenced in July 2022				
Output (MWh)	_	-	3,582	2,514
Effective production capacity (MWh) ⁽¹⁾	_	-	4,700	4,700
Utilization rate (%)	-	-	76.2%	53.5%
Production lines commenced in September 2022				
Output (MWh)	_	_	408	357
Effective production capacity (MWh) ⁽¹⁾	_	-	818	1,227
Utilization rate (%)	-	-	49.9%	29.1%
Subtotal				
Output (MWh)	1,641	3,663	15,690	6,608
Effective production capacity (MWh) ⁽¹⁾	3,260	4,239	20,073	13,205
Utilization rate (%)	50.3%	86.4%	78.2%	50.0%
Jiashan Facilities				
Production lines commenced in May 2022				
Output (MWh)	_	-	2,198	1,731
Effective production capacity (MWh) ⁽¹⁾	_	-	3,733	2,800
Utilization rate (%)	-	-	58.9%	61.8%
Production lines commenced in August 2022				
Output (MWh)	_	-	157	109
Effective production capacity (MWh) ⁽¹⁾	_	-	294.6	354
Utilization rate (%)	-	-	53.3%	31.0%
Production lines commenced in November 2022				
Output (MWh)	_	_	23	26
Effective production capacity (MWh) ⁽¹⁾	_	_	283	850
Utilization rate (%)	_	_	8.2%	3.1%
- · · · · · · · · · · · · · · · · · · ·				/0

_	Year	Six months ended June 30,		
_	2020 2021 2022		2023	
Production lines commenced in December				
2022				
Output (MWh)	_	_	7	228
Effective production capacity (MWh) ⁽¹⁾	_	_	67	400
Utilization rate (%)	-	-	9.8%	57.0%
Subtotal				
Output (MWh)	-	_	2,385	2,095
Effective production capacity (MWh) ⁽¹⁾	_	_	4,378	4,404
Utilization rate (%)	-	_	54.5%	47.6%

Note:

In the six months ended June 30, 2023, the overall utilization rate of our production lines at our Wenzhou facilities and Jiashan facilities declined. This was primarily due to the decrease in our sales volume, particularly for our EV battery products. The decrease in our sales volume of EV battery products was primarily attributable to (i) the temporary slowdown in the EV industry in China in early 2023, as a result of the decline in EV subsidies and the competition from ICE vehicles, which directly affected the market demands for EVs, which in turn affected the demand for our EV battery products, (ii) certain EV manufacturers did not place their orders for EV batteries in early 2023 because they expected the price of EV batteries to further decrease as the price of the key raw material, namely lithium carbonate, decreased in early 2023 and was expected to be in the downward trend in the first half of 2023 and (iii) we were leaning our focus towards higher-end car models and the relevant products were still in the process of being upgraded or developed.

Production Planning

We plan production based on customer demand. In general, our customers negotiate the prices and confirm the product specifications with us after the provision of an order forecast, showing the expected total volume of products they expect to order from us during the specified period covered by the forecast. These forecasts are good indications of our customer demands based on which we are able to secure and allocate our internal resources to plan for our production and manage our inventory level in accordance with these forecasts and to accommodate any downward or upward revisions that our customers may make.

⁽¹⁾ Effective production capacity is based on the production rate of machines operating 20 hours a day for 25 working days a month, considering time spent on production line upgrade or adjustment. Effective production capacity reflects the time of commencement of production for each production line.

Planned Production Facilities

We plan to establish four production facilities for our EV and ESS battery products. Among which, we plan to expand the production capacity for two of our production facilities. According to the F&S Report, with the development of electric vehicles and energy storage markets, it is expected that there will be an increase in the demand for lithium-ion battery production capacity, although such demand may increase at a slower pace compared to recent years. As a result, China's leading EV and ESS battery manufacturers are expanding their production capacity. Since our inception, our production capacity has increased, as downstream customers are more inclined to place orders with lithium-ion battery manufacturers who have adequate production capacity to produce high performing products with competitive prices. We expect that our annual production capacity will reach 62GWh by the end of 2023.

The table below sets forth the details of our key planned production facilities as of June 30, 2023:

Location	Total investment made (RMB in millions)	Total investment to be made (RMB in millions)	Designed annual production capacity (GWh)	Construction start time	(Estimated) time of production commencement	Status	Our ownership percentage
Foshan (including Phase I and Phase II)	1,101.1	7,358.9	32	2022.06	Phase I: First half of 2024 Phase II: By the end of 2025	Infrastructure under construction	100.0%(1)
Liuzhou	2,442.1	1,957.9	20	2022.10	Late December 2023 ⁽²⁾	Infrastructure under construction	51.0% ⁽³⁾
Jiashan (including Phase I, Phase II and Phase III)	3,761.0	9,339.0	77	2021.05	Phase I: First half of 2022 Phase II: First half of 2024 Phase III: By the end of 2025	Phase I: partially in production Phase II: Infrastructure under construction Phase III: Construction not yet started	71.0% ⁽⁴⁾
Wenzhou (Facility III)	132.1	5,161.3	24	2023.07	By the end of 2025	Construction commenced	100.0%
Chongqing		5,774.0	30	First half of 2024	By the end of 2025	Construction not yet started	100.0%
Total	7,436.3	29,591.1	183				

Note:

- (1) There was 0.0005% registered capital held by an individual shareholder.
- (2) Liuzhou production facility was put into trial production in July 2023.
- In April 2022, we established two joint ventures at Guangxi, Liuzhou namely REPT SAIC and SAIC REPT EV Batterv Svstem Co., Ltd. (賽克瑞浦動力電池系統有限公司) ("SAIC REPT"), with a wholly-owned subsubsidiary of SAIC Motor (上汽集團) to build two production facilities for EV battery cell and battery pack with designed annual production capacity of 20GWh each. As of the Latest Practical Date, the Company, Liuzhou SAIC Technology Development Co., Ltd. (柳州賽克科技發展有限公司) which is a wholly owned sub-subsidiary of SAIC Motor (上汽集團) and Liuzhou Ruiyu Technology Partnership (Limited Partnership) (柳州瑞譽科技合夥企業(有限合夥)) ("Liuzhou Ruiyu") held 51.0%, 44.0% and 5.0% of shareholdings in REPT SAIC which is our Liuzhou production facility, respectively. Liuzhou Ruiyu is an employee stock ownership platform of REPT SAIC, the general partner of which is Liuzhou Qingyu Information Technology Service Co., Ltd. (柳州青宇信息技術服務有限公司) and is controlled by Mr. Yu Zhaoyu, our vice president, as of the Latest Practicable Date. As of the same date, the Company, Liuzhou SAIC Technology Development Co., Ltd. (柳州賽克科技發展有限公司) which is a wholly owned sub-subsidiary of SAIC Motor (上汽集團) and Liuzhou Chuangling Technology Partnership (Limited Partnership) (柳州創菱科技合夥企業(有限合夥), "Liuzhou Chuangling") held 34.0%, 56.0% and 10.0% of ownership interest in SAIC REPT, respectively. According to the publicly available information, Liuzhou Chuanglin is an employee stock ownership platform of SAIC REPT, the general partner of which is Liuzhou Lingpai Information Technology Service Co., Ltd. (柳 州菱湃信息技術服務有限公司) and is controlled by a third party individual independent from us as of the Latest Practicable Date.
- (4) The Phase I and Phase II of Jiashan facility was managed by BatteroTech Jiashan which is a wholly owned subsidiary of BatteroTech Shanghai. The Phase III of Jiashan facility was separated from and did not share land with Phase I and Phase II of Jiashan facility, which was managed by BatteroTech Jiaxing, a wholly owned subsidiary of BatteroTech Jiashan. We established BatteroTech Shanghai with other joint venture partners, with 71.0% of registered capital held by the Company. As of the Latest Practicable Date, Wenzhou Chenshan held 14.3% equity interests in BatteroTech Shanghai, the general partner of which was Mr. Zhang Wutang, a director and the general manager of BatteroTech Shanghai; Shanghai Wanlu held 9.0% equity interests in BatteroTech Shanghai, which is wholly owned by a third party individual independent from us; and Wenzhou Futang held 5.7% equity interests in BatteroTech Shanghai, the general partner of which was Mr. Zhong Kaifu, a member of the management team of BatteroTech Shanghai. Wenzhou Futang and Wenzhou Chenshan are shareholding platforms of the employees of BatteroTech Shanghai, and Shanghai Wanlu is an independent third party of the Company.

According to above production expansion plan, we expect to have designed annual production capacity of 62GWh, 94GWh and over 150GWh by the end of 2023, 2024 and 2025, respectively. We plan our capacity expansion based on demand for our products from our customers. According to the F&S Report, the global annual installations for EV batteries is expected to increase at a CAGR of 38.8% from 504.5GWh in 2022 to 2,597.1GWh in 2027, and the global annual installations for lithium-ion ESS batteries is expected to increase at a CAGR of 53.7% from 119.3GWh in 2022 to 1,023.1GWh in 2027. Against this backdrop, downstream customers are more inclined to place orders with lithium-ion battery manufacturers who have adequate production capacity to produce high performing products with competitive prices. Benefiting from our strong R&D capabilities, we are able to offer high-performing products that satisfy the requirements of our customers. For example, leveraging our WenDing ("問頂") technology, we launched 320Ah and 340Ah ESS battery products in May 2023 to meet the market demands for large capacity ESS battery products. In addition, we have established long-term strategic relationship with many of our customers, not only because of our competitive price, but also the satisfying quality of our products. Those factors, among others, have equipped us with the competitiveness and the advantages in capturing market demands. However, there is no guarantee that there will be sufficient downstream demand for EV and ESS battery products, and even if there is, there is no guarantee that we will always succeed in competing with other market players for orders from downstream customers. See "Risk Factors - We Face Competition in Our Business" and "- Our business is Exposed to the

Supply-demand Dynamics in the Lithium-ion Battery Industry, and thus is affected by market demand for the end products where our batteries are used." However, we enjoy the flexibility on our production expansion plan, which enables us to plan our production capacity expansion based on demand for our products from our customers and adjust it in response to the substantial fluctuation in the market demand.

We choose the location of our production facilities carefully. For example, Foshan's proximity to our clients in Southern China allows for efficient customer maintenance while reducing logistics costs and improving delivery timeliness. The geographical advantage of the Pearl River Delta, where Foshan is located, is conducive to domestic and overseas customer acquisition. In addition, our planned production facility in Liuzhou is close to the production base of SAIC-GM-Wuling (上汽通用五菱) and have access to the Southeast Asian markets, including Indonesia, Vietnam and Thailand.

We made large prepayments to independent third parties for machinery and equipment procurement for our production facilities, in preparation for commercial production in the second half of 2023, which resulted in the increase of prepayments for property, plant and equipment from RMB547.1 million as of December 31, 2022 to RMB1,487.8 million as of 30 June 2023. We have budgeted RMB37.0 billion for our expansion plan, including RMB7.4 billion spent as of June 30, 2023. We also plan to fund the remaining of these expansions with a mix of cash on hand, cash generated from operations, banking facilities and proceeds from the Global Offering. See "Future Plans and Use of Proceeds."

Equipment and Machinery

We invest significantly in our production equipment and machinery as we believe the quality of our equipment and machinery is essential to increasing automation, ensure reliability as well as cost efficiency. The key equipment and machinery used in our production process include material feeding system, high-speed mixing system, automatic coating machine, roll divider, die divider, automatic winder, heat press, X-ray inspection machine, ultrasonic welder, transfer sheet welder, wrapping machine, shelling machine, sealing welder, front helium inspection machine, drying line, liquid injection machine, chemical composition line and blue film wrapping machine.

We were able to achieve development in production technique and equipment through our high-speed coating equipment, high-speed assembly line, ultrahigh-pressure and high speed liquid injection machine, fast-baking machine, ultrahigh-speed stacker and ultrahigh-speed mixer, among others.

We achieve a significant increase in coating heating efficiency through a new heat transfer structure of heat-conducting oil. With the support of artificial intelligence detection system, we achieve ultra-high precision detection and wet film coating position prediction, while achieving high precision coating requirements under high speed coating conditions through online closed-loop control, providing full guarantee for single line larger scale capacity requirements and product consistency requirements.

- We have adopted a fully automatic core assembly line. Through design optimization of key equipment and development of the automation mechanism of the entire line, we achieved significant increase in the efficiency of the assembly line and improvement in product quality. We also jointly developed equipment with the leading equipment manufacturers in the industry, which provides more reliable control for the stable operation of our high-speed line in mass production. We have obtained six patents in relation to the welding process, technique and equipment used in the assembly line.
- We have jointly developed a new ultrahigh-pressure high speed liquid injection machine to meet the higher production capacity of single production lines. It has now achieved mass production. The ultra-high pressure high speed liquid injection machine ensures higher efficiency of electrolyte injection inside the battery cell and is effective in improving the stability of the battery's long cycle performance.
- We developed the fast-baking machine to solve the problems of high cost and high power consumption of traditional baking machines. By replacing contact-less heating with heating plates, it effectively reduces drying time and increases baking efficiency. The temperature of baking machine's heating plate can be automatically detected and fed back, achieving precision in temperature control.
- The ultrahigh-speed stacker adopts an innovative stacking mechanism that greatly improves the stacking speed, while ensuring the accuracy of the mass production process. Particularly, such mechanism increased the operating speed of stackers from approximately 30 meters per minute to over 60 meters per minute.
- The mixing efficiency of ultrahigh-speed mixer is much higher than that of the traditional mixer. The floor space and height of the mixer are significantly reduced, which reduces the size and height requirements of the mixing plant. The ultrahigh-speed mixer significantly improves the quality of the battery cells, and increases the efficiency and safety of battery modules.

Many of the machines we use only require limited human operation, allowing us to reduce labor costs and focus our production facilities staffing on maintenance and supervisory functions. We purchase the majority of the key production equipment and machinery used in the production process domestically. We purchase and own all of our production equipment and machinery. The estimated service life of our main production equipment are 120 months, and the remaining service life of our main production equipment are 84~120 months.

The following table describes our main production equipment as of June 30, 2023:

	Usage and characteristics of	
Name of the equipment	the equipment	Country of origin
Material feeding system	Feed the raw materials in accordance with prescribed	China
W. L.	proportions.	CI.
High-speed mixing system	Mixing raw materials into slurry.	China
Automatic coating machine	Coating the slurry on the current collector evenly.	China/Japan
Roll divider	The coated coil is pressed to a set thickness, and then divided into different strips of the coil.	China
Die divider	Cut the edges of the coil into pole lugs and slit the coil.	China/Germany
Automatic winder	Winding positive and negative coil and diaphragm into a core.	China
Heat press	Apply pressure and heat to the core to hold it in place.	China
X-ray inspection machine	Detection of structural alignment within the core.	China
Ultrasonic welder	Ultrasonic welding of pole lugs.	China
Transfer sheet welder	Solder adapter tabs.	China/Germany
Wrapping machine	Wrap the core with insulating film and put it into the shell.	China
Sealing welder	Welding of housing and top cover.	China/Germany
Front helium inspection machine	Testing for air tightness.	China
Drying line	Baking to remove water.	China
Liquid injection machine	Injection of electrolyte solutions into the battery cell.	China
Chemical composition line	Charging and discharging of battery cells.	China
Blue film wrapping machine	Insulating blue film for battery wrapping.	China

Our major production equipment and machinery have an estimated average useful lives of 10 years and are depreciated at an average annual rate of 9.5%. Depreciation is calculated on a straight-line basis over its estimated useful life. The remaining useful life of such equipment and machinery is approximately 9.0 years on average. We regularly inspect and maintain our production equipment and machinery, as well as replace consumable parts and components subject to their wear and tear conditions.

QUALITY CONTROL

Our Quality Control Department

Our commitment to high quality and reliability helps strengthen the recognition and trust among our customers. We have established a quality management system that complies with relevant national and international standards, covering the raw material supply chain and product manufacturing. We implement various assessment criteria on raw material suppliers regarding their supplies quality, timeliness of delivery, responsiveness to our service requests and ESG matters. We strictly implement product safety and quality control standards and take corresponding control measures throughout our entire production process, in order to ensure that all of our products meet the relevant national and international safety standards. As of June 30, 2023, we had 995 employees responsible for quality management. Dr. Jianyong Liu, our quality control director, holds a Ph.D. degree in physics from the Chinese Academy of Sciences and has 15 years of research and work experience.

During the Track Record Period and up to the Latest Practicable Date, we did not receive (i) any fines, product recall orders or other penalties from the relevant competent authorities regarding material product quality issues, (ii) any material product returns from our customers, or (iii) any material complaints from consumers. As of the Latest Practicable Date, our Directors and management were not aware of any pending product recalls or investigations/actions by relevant authorities or consumer groups which may lead to a product recall.

Our Quality Accreditations

We have obtained various certification including:

- The IATF16949 certification certified by Shanghai NQA Certification Co., Ltd.;
- ISO9001 certified by Shanghai NQA Certification Co., Ltd.;
- Audit certification (VDA standard, ASES standard, BIQS standard) designated by various international vehicle customers; and
- ISO/IEC17025 accredited by the China National Accreditation Service for Conformity Assessment CNAS,

Our products have also obtained:

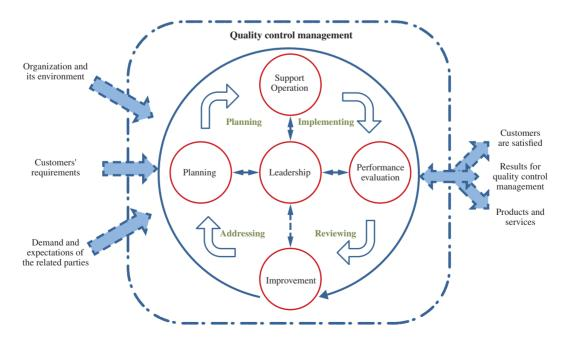
- China's mandatory inspection certification (GB 38031-2020, GB 38032-2020, GB/T 31484-2015, GB/T 31485-2015, GB/T 31486-2015), energy storage type inspection, GB/T 36276-2018, classification society certification GD22-2019; and
- International certification: UN38.3 certification, ROHS certification, hazardous characteristics classification certification, cargo transportation appraisal report (sea, land, air); EU TÜV certification IEC62619, battery directive, REACH certification; North America UL certification (UL1642, UL1973, UL2580, UL9540A); Japan JET certification, Japan JIS C 8715-2:2019; India BIS certification BIS16046 20018.

Our Quality Assurance Program

We are committed to providing customers with high-quality and reliable products, while striving to continuously improving customer satisfaction, enhancing the core competitiveness of the Company, creating and sharing quality value with high-quality products and services so as to earn the respect from our employees, customers, suppliers and other stakeholders.

We have managed our suppliers and the procurement process on the basis of a series of supplier management internal control systems formulated by us. Such supplier management policies define the social responsibility requirements for our suppliers from the aspects of business ethics, labor standards, occupational health and safety, environmental management, trade safety, anti-corruption and anti-commercial bribery. We have promoted our corporate social responsibility requirements and our high attention to corporate social responsibility to all suppliers through various ways. See "Business – Raw Materials, Components and Suppliers – Our Suppliers" for details on our processes and criteria for assessing our raw material suppliers.

We have established our product safety and quality management system to implement the safety review, precise monitoring and early warning in all aspects of our new product projects commencing from design to mass production and user consumption. For example, we employ the MES and ERP systems. Through intelligent processing of data, analysis and mining technology for sales, production, procurement and finance, the MES system enables us to achieve more efficient decision-making and more effective management. The ERP system is applied during the production process to exchange data with equipment, record the manufacturing process data of products in the database, trace data from production planning to shipment, and control production quality. Through integration with the ERP system, the MES system provides production data analysis for management decision-making. Our full life cycle quality control system for our products from design to after-sales is in line with international standards and customer requirements. The flow chart of specific quality system is as follows:



In addition, we strive to build a high-quality, efficient and environmentally friendly customer service system. Our achievements in quality control include the following:

- We have obtained the IATF16949 certification certified by Shanghai NQA Certification Co., Ltd. and have a sound quality management organization structure and management process. We adopt the "customer-centered" concept to ensure that relevant laws and regulations as well as customer requirements are met. We enhance customer trust by making continuous improvements to the quality of our products, thus enabling us to achieve long-term development.
- We employ MES and ERP systems in the quality control process. We monitor product characteristics of key manufacturing processes through the linkage of the systems and related visual inspections, double-frame X-ray surface density measuring instruments and X-Ray inspection equipment. We also achieve SPC statistical analysis and prediction of the quality of the production process by utilizing the MES system together with the fault detection criteria of SPC.
- When the product is detected as abnormal, the MES system can achieve multidimensional information traceability of people, machines, materials, methods and measurements to quickly track the risk range of materials and provide accurate and complete product information support so as to achieve rapid response.

RAW MATERIALS, COMPONENTS AND SUPPLIERS

Raw Materials, Components and Supply Agreements

The key raw materials for our battery products are:

- cathode materials, primarily including LFP, lithium NCM and aluminum foil;
- anode materials, primarily including graphite and copper foil;
- separators; and
- electrolyte solutions.

In 2020, 2021 and 2022 and the six months ended June 30, 2022 and 2023, cost of raw materials amounted to RMB537.1 million, RMB1,662.0 million, RMB10,835.8 million, RMB3,088.8 million and RMB4,370.0 million, respectively, accounting for 67.5%, 68.3%, 79.9%, 74.3% and 69.1% of our cost of sales for the same period. We primarily source raw materials from reputable domestic and international suppliers.

We have experienced fluctuations in the cost of our raw materials during the Track Record Period. In particular, the cost of lithium carbonate, a key raw material for cathode materials for LFP battery products have experienced considerable fluctuations during the Track Record Period. According to the F&S Report, in 2020, 2021 and 2022, the average price for lithium

carbonate was RMB47,100 per ton, RMB131,100 per ton, and RMB496,100 per ton, respectively. Such price increase was primarily due to a shortage in the supplies of lithium carbonate since the last quarter of 2020 resulting from the rising demand for lithium battery products. Such fluctuation resulted in fluctuation in the cost of LFP cathodes from 2020 to 2022. In 2020, 2021 and 2022, the material cost of LFP cathode amounted to RMB191.4 million, RMB661.4 million, RMB6,498.9 million, accounting for 24.0%, 27.2% and 47.9% of our cost of sales, respectively. However, due to the temporary slowdown in the EV industry in early 2023, the average price for lithium carbonate decreased as compared to that in the first half of 2022. According to the F&S Report, the average price for lithium carbonate decreased significantly from RMB461,200 per ton in the six months ended June 30, 2022 to RMB333,100 per ton in the six months ended June 30, 2023. As a result, the average price of the cathode material for LFP battery products decreased from RMB152,200 per ton in the six months ended June 30, 2022 to RMB112,900 per ton in the six months ended June 30, 2023. Despite the decrease in the average prices of raw materials, our total material cost of LFP cathodes amounted to RMB1,638.4 million in the six months ended June 30, 2022 and RMB2,551.7 million in the six months ended June 30, 2023, accounting for 39.4% and 40.3% of our cost of sales, respectively. The raw material cost of LFP cathodes as a percentage of the total cost of sales increased in the six months ended June 30, 2023 as compared to that in the six months ended June 30, 2022 primarily due that in the first half of 2023 we mainly used the raw materials procured in the second half of 2022, the average purchase prices of which were higher than those of the first half of 2022. According to the F&S Report, in the three months ended September 30, 2023, the average price for lithium carbonate was RMB239,900 per ton, and the average price for the cathode material for LFP battery products was RMB82,500 per ton. The price of other raw materials such as copper foil and electrolyte solutions also experienced price fluctuation, though to a lesser extent, during the Track Record Period, primarily due to the rapid increase of demand and the short supply of raw materials. See "Financial Information - Significant Factors Affecting Our Results of Operations - Fluctuation in Prices of Raw Materials" for an analysis of the effect of price fluctuations in raw materials on our gross profit/loss during the Track Record Period. During the same period, we did not engage in hedging activities against the fluctuation in raw material prices.

To ensure the stable supplies of key raw materials, we may engage in strategic cooperation with major suppliers of raw materials to primarily lock the quantity of our key raw materials in advance. For example, we purchased LFP, one of our key raw materials, from our suppliers pursuant to long-term framework agreements at a benchmark price by referring to the then prevailing market prices. Going forward, we do not preclude the possibility that we may enter into new agreements with our major suppliers that lock the prices of key raw materials, for it may benefit us if we could prudently estimate the fluctuation in prices of raw materials and lock the price that would be favorable to us. We have also entered into long-term agreements with our suppliers to purchase other raw materials including electrolyte solutions, graphite, lithium carbonate, copper foil and carbon-coated aluminum foil.

The major terms of the long-term framework agreements we enter into with our suppliers generally include the following:

Purchase order We shall notify the suppliers of the type,

specification, unit price, quantity and date of

delivery of the raw materials we need in writing.

Price Depending on the type of raw material and

> supplier, prices are either fixed in the long-term framework agreements, or determined/adjusted taking into account the then prevailing market

price when placing orders.

Inspection and product returns Product inspection shall take place within a

> specified period after delivery of the raw materials to us. We shall be entitled to return to the suppliers the defective raw materials that do not meet the agreed quality standard, and the suppliers shall remedy the same, including

product return and replacement.

Credit terms and payment method The credit period and payment method shall be in

accordance with the purchase order. We are

typically offered a credit term of 30-90 days.

Confidentiality We usually set confidentiality clauses in the

framework agreements, and the period of confidentiality obligations may be extended to

after the expiration of the agreements.

We entered into long-term off-take agreements with our raw material suppliers. In particular:

In 2022, we secured LFP through off-take agreements with certain raw material suppliers. The total minimum purchase commitment under these agreements was approximately 22,800 tons, representing approximately 55.7% of our LFP procurement in 2022. The purchase prices were subject to the periodic review and adjustments based on prevailing market prices and/or the price mutually agreed of certain feedstock materials involved. As of the Latest Practicable Date, we did not have any outstanding minimum purchase commitment for LFP under off-take agreements, and all off-take agreements for supplies of LFP were expired or terminated.

- We also entered into off-take agreements for PVDF. In 2021 and 2022, the purchase amount of PVDF under the off-take agreement was approximately 10 tons and 31 tons, accounting for approximately 7.9% and 3.4% of the total PVDF purchased during the year, respectively. The average purchase prices under the off-take agreements were generally in line with the prevailing market price in 2021 and were relatively lower than the prevailing market price in 2022 due to the Company's increased bargaining power and the strategic relationship with the supplier. The purchase prices of PVDF under the off-take agreement are subject to monthly review and adjustments, which will increase or decrease based on a fixed formula that links to the prevailing market price of a key raw material. If we are unable to purchase PVDF at the required amounts, we may be required to pay liquidated damages of 1% of the total value of the order to suppliers, and if we are unable to do so for two consecutive months, the liquidated damages will increase to 30% of the total value of the order, and the suppliers will have the right to terminate the agreement unilaterally; likewise, if the suppliers are unable to supply PVDF at the required amounts to us, such supplier may be required to pay liquidated damages to us. As of the Latest Practicable Date, we did not have any outstanding minimum purchase commitment for PVDF under the off-take agreement, and the off-take agreement for supplies of PVDF was terminated as mutually agreed. No dispute was raised by the Company or the PVDF supplier under the off-take agreement during the Track Record Period and up to the Latest Practicable Date.
- In addition, during the Track Record Period, we entered into three off-take agreements for electrolyte solutions, the price of which was calculated based on the prices of several raw materials used to produce electrolyte solutions. Among those raw materials, the price of one key raw material, lithium hexafluorophosphate, under each of those three off-take agreements was locked at a price mutually agreed by both parties. The prevailing market price was one of the factors that the Company and suppliers of electrolyte solutions considered when fixing the price for lithium hexafluorophosphate, while other factors such as the amount of prepayment the Company offered and the prospects of long-term cooperation also played important roles. As a result of the strong pricing power of the Group, the prices for lithium hexafluorophosphate were fixed at a level lower than the then prevailing market price. The price of other raw materials were determined based on the prevailing market price for each order placed under those agreements. In 2021 and 2022, the purchase amount of electrolyte solutions under the off-take agreement was approximately 2,067 tons and 10,257 tons, accounting for approximately 28.1% and 51.8% of the total electrolyte solutions purchased during the year, respectively. Under such agreements, we may be subject to the adverse impact of purchasing raw materials at prices that are higher than the market prices, which in return may adversely affect our results of operations. As of the Latest Practicable Date, all three off-take agreements have expired. During the Track Record Period and up to the Latest Practicable Date, we did not have any dispute with suppliers in relation to the execution of those off-take agreements.

The off-take agreements ensure the sufficient and stable supply of raw materials for our production needs. However, entering into long-term off-take agreements may lead to us having to purchase raw materials that may exceed our actual production needs, and temporarily restrain our liquidity if we are not able to fully utilize our production capacity. It may also result in overstock of raw materials for certain periods and cause more impairment losses of our inventories due to inventory obsolescence. See "Risk Factors - We may be required to purchase certain amounts of raw materials under the long-term off-take agreements entered into with some of our raw material suppliers, which may exceed our production needs." Entering into those off-take agreements did not have any material impact on the Group's impairment loss of inventories, cost structure or pricing strategy to customers during the Track Record Period, as the procurement under those off-take agreements were still within our procurement plan based on our prudent estimation of production needs and the prevailing market trend of the raw material prices during the Track Record Period, and also most of the off-take agreements only locked the quantities of key raw materials concerned and were subject to price adjustment mechanism which gave us the flexibility to respond to the fluctuation in raw material prices. As of the Latest Practicable Date, (i) we did not have any off-take agreement in effect and (ii) we did not enter into any new off-take agreements. Going forward, we may enter into new off-take agreements based on our prudent estimate of production needs and prices of relevant raw materials in consideration of their benefits in ensuring the sufficient and stable supply of raw materials historically.

In addition to satisfying our production needs, we purchase feedstock materials, primarily lithium carbonate, and sell them to our suppliers as a way to help our suppliers source feedstock materials for battery products including LFP and electrolyte solutions, which was an industry norm, according to the F&S Report. Under the accounting policies adopted by us, despite that the we sold feedstock raw materials to those suppliers, no revenue was recorded in our results of operations. The income from our sales of feedstock raw materials to those suppliers was offset by the relevant costs of raw materials purchased by us from those suppliers as those suppliers would use the feedstock raw materials we sold to them to produce the raw materials and then sell those raw materials back to us. In 2020, 2021 and 2022 and the six months ended June 30, 2023, the number of suppliers under the foregoing arrangement was nil, two, three and two, respectively. There was no past or present relationship between those suppliers and the Group, its Shareholders, Directors, senior management and/or their respective associate. We increased the sales of feedstock materials in 2021 in view of the raw materials shortage in the market. We plan to further source feedstock materials such as lithium carbonate for our suppliers so that we could ensure the timely and sufficient supply of our raw materials.

We entered into a materials purchasing framework agreement ("Materials Purchasing Framework Agreement") with Yongqing Technology, pursuant to which, Yongqing Technology and its associates have agreed to sell, and we have agreed to purchase raw materials (including lithium compounds, ternary precursors, separators and graphite). The historical transaction amounts in respect of the raw materials purchased by us from Yongqing Technology and its associates were RMB16.2 million, RMB212.2 million, RMB61.0 million and RMB1.6 million for the years ended December 31, 2020, 2021 and 2022 and the six months ended June 30, 2023, respectively. See "Connected Transactions – Non-exempt Continuing Connected Transactions – II. Materials Purchasing Framework Agreement" for details of our purchase of raw materials from Yongqing Technology during the Track Record Period.

Save as disclosed above, as of the Latest Practicable Date, we mainly relied on (i) our pricing strategy for individual orders and the price adjustment mechanism in our sales framework agreements, which allowed us to reflect the price fluctuation in raw materials on our selling prices of battery products, and (ii) the management of our inventory levels based on the prudent estimation of the market trends and our production needs, to mitigate the impact of raw material cost fluctuations on the supply side. However, we may not have strong bargaining power with customers and suppliers, and may not be able to effectively mitigate the impact of raw material price fluctuations despite all the measures being put in place.

During the Track Record Period and up to the Latest Practicable Date, we did not experience any breach of agreements by suppliers that resulted in suspension or interruption of our production operations.

During the Track Record Period and up to the Latest Practicable Date, we did not experience any significant shortage of raw material supplies, and the raw materials provided by our suppliers did not have any significant quality issues.

Our Suppliers

Our suppliers are primarily raw material providers. We carefully select our suppliers and require them to satisfy various assessment criteria. We only procure raw materials from the suppliers listed on our qualified supplier catalog. All potential suppliers must pass our internal supplier admission standard before entering into our qualified supplier catalog. We consider several factors in the selection of suppliers, including but not limited to the potential supplier's material performance, supplies quality, prices offered, years of operation and quality control accreditations. Potential key raw materials suppliers are subject to onsite inspection conducted by us in order to evaluate their production processes, quality-control, and ESG related performance indicator including carbon emission and pollution management. We also carry out regular on-site audits and audits of qualified suppliers each year.

In each of 2020, 2021 and 2022 and the six months ended June 30, 2023, purchases from our largest supplier for the respective period accounted for 9.7%, 8.4%, 13.3% and 14.5% of our total amount of purchase during the respective period, while our five largest suppliers for the respective period accounted for 36.8%, 33.2%, 44.3% and 52.0% of our total amount of purchase during the respective period. We believe that we have a good cooperation relationship with our key suppliers.

The tables below set forth the details for each our five largest suppliers during the Track Record Period.

For the Year Ended December 31, 2020

Supplier	Amount of Purchase	Percentage to Total Purchase	Business Profile	Registered Capital	Place of Registration	Products Sold to Us	Years of Business Relationship	Credit Terms	Payment Method
Qinghai Taifeng Pulead Lithium- Energy	(RMB'000) 68,836	(%) 9.7	Manufacturing and sales of cathode materials and other lithium battery raw	RMB742.22 million	Qinghai	Cathode materials	5	100% prepaid/ 30 days against monthly	Bank acceptance
Technology Co., Ltd.			materials					clearing	
BTR New Material Group Co., Ltd. ⁽¹⁾	61,710	8.7	Manufacturing and sales of cathode materials, anode materials and other lithium battery raw materials	RMB485.39 million	Guangdong	Graphite	4	60 days against monthly clearing	Bank acceptance
Shenzhen Londian Wason Technologies Co., Ltd.	47,590	6.7	Manufacturing and sales of lithium battery precision structural parts and automobile structural parts	RMB200.00 million	Guangdong	Copper foil	4	30 days against monthly clearing	Bank acceptance
Hunan Zhongke Shinzoom Co., Ltd. ⁽²⁾	41,507	5.9	Manufacturing and sales of anode materials and other lithium battery raw materials	RMB155.39 million	Hunan	Graphite	3	60 days against monthly clearing	Bank acceptance
Shenzhen Kedali Industry Co., Ltd. ⁽³⁾	40,903	5.8	Manufacturing and sales of lithium battery precision structural components and automobile structural components	RMB232.92 million	Guangdong	Structural components	4	90 days against monthly clearing	Bank acceptance
Total	260,546	36.8							

⁽¹⁾ BTR New Material Group Co., Ltd. is a manufacturer of Li-ion electrode materials and a manufacturer of graphite anodes in China, which is a company listed on the Beijing Stock Exchange (stock code: 835185).

⁽²⁾ Hunan Zhongke Shinzoom Co., Ltd. is a subsidiary of Hunan Zhongke Electric Co., Ltd. which is a provider of comprehensive electromagnetic metallurgical solution in China. Hunan Zhongke Electric Co., Ltd. is a company listed on the Shenzhen Stock Exchange (stock code: 300035).

⁽³⁾ Shenzhen Kedali Industry Co., Ltd. is a company in China engaged in research and development and manufacturing of lithium battery precision structural parts and automotive structural parts, which is a company listed on the Shenzhen Stock Exchange (stock code: 002850).

For the Year Ended December 31, 2021

Supplier	Amount of Purchase (RMB'000)	Percentage to Total Purchase	Business Profile	Registered Capital	Place of Registration	Products Sold to Us	Years of Business Relationship	Credit Terms	Payment Method
Tsingshan Group	212,234	8.4	World's leading nickel and stainless steel producer who has strategically expanded along the lithium-ion battery value chain	RMB2,800.00 million	Zhejiang	Graphite, PVDF, copper foil among others	4	30 days against monthly clearing	Bank transfer
Jiujiang Tinci Materials Technology Co., Ltd. ⁽¹⁾	166,805	6.6	Manufacturing and sales of electrolyte and other lithium battery raw materials	RMB418.00 million	Jiangxi	Electrolytes	5	30 days against monthly clearing	Bank acceptance
Changzhou Liyuan New Energy Technology Co., Ltd. (2)	157,819	6.2	Manufacturing and sales of cathode materials and other lithium battery raw materials	RMB720.74 million	Jiangsu	Cathode materials	2	30 days against monthly clearing	Bank acceptance
Qinghai Taifeng Pulead Lithium- Energy Technology Co., Ltd.	155,257	6.1	Manufacturing and sales of cathode materials and other lithium battery raw materials	RMB742.22 million	Qinghai	Cathode materials	5	100% prepaid/ 30 days against monthly clearing	Bank acceptance
Shenyang East Chemical Science-tech Co., Ltd.	149,700	5.9	Manufacturing and sales of lithium battery raw materials	RMB10.00 million	Liaoning	NMP, CNT	5	60 days against monthly clearing	Bank acceptance
Total	841,815	33.2							

⁽¹⁾ Jiujiang Tinci Materials Technology Co., Ltd. is a subsidiary of Guangzhou Tinci Materials Technology Co., Ltd., which is a company specialized in lithium-ion battery materials, daily chemical materials and specialty chemicals in China. Guangzhou Tinci Materials Technology Co., Ltd. is a company listed on the Shenzhen Stock Exchange (stock code: 002709).

⁽²⁾ Changzhou Liyuan New Energy Technology Co., Ltd. is a subsidiary of Jiangsu Lopal Tech. Co., Ltd., which is a LFP cathode material and sustainable automotive specialty chemical manufacturer in China. Jiangsu Lopal Tech. Co., Ltd. is a company listed on the Shanghai Stock Exchange (stock code: 603906).

For the Year Ended December 31, 2022

Supplier	Amount of Purchase (RMB'000)	Percentage to Total Purchase (%)	Business Profile	Registered Capital	Place of Registration	Products Sold to Us	Years of Business Relationship	Credit Terms	Payment Method
Changzhou Liyuan New Energy Technology Co., Ltd.	1,965,075	13.3	Manufacturing and sales of cathode materials and other lithium battery raw materials	RMB720.74 million	Jiangsu	Cathode materials	2	30 days against monthly clearing	Bank acceptance
Supplier A ⁽¹⁾	1,747,649	11.8	Manufacturing and sales of cathode materials and other lithium battery raw materials	RMB89.23 million	Guangdong	Cathode materials	5	30 days against monthly clearing	Bank acceptance
Qinghai Taifeng Pulead Lithium- Energy Technology Co., Ltd.	1,180,802	8.0	Manufacturing and sales of cathode materials and other lithium battery raw materials	RMB742.22 million	Qinghai	Cathode materials	5	30 days against monthly clearing	Bank acceptance
Jiujiang Tinci Materials Technology Co., Ltd.	829,570	5.6	Manufacturing and sales of electrolyte and other lithium battery raw materials	RMB418.00 million	Jiangxi	Electrolytes	5	30 days against monthly clearing	Bank acceptance
Chengxin Lithium Group Co., Ltd. (2)	827,066	5.6	Mining and processing of lithium compounds	RMB865.34 million	Sichuan	Lithium carbonate	2	Payable by 10th of the following month	Bank acceptance
Total	6,550,162	44.3							

⁽¹⁾ Supplier A is a company engaged in the research and development, production, import, sale, and export of nano-lithium iron phosphate and lithium-ion battery core materials in China and is listed on the Shenzhen Stock Exchange.

⁽²⁾ Chengxin Lithium Group Co., Ltd. is a company principally engaged in production and sales of new energy lithium battery materials and is listed on the Shenzhen Stock Exchange (stock code: 002240).

For the Six Months Ended June 30, 2023

Supplier	Amount of Purchase (RMB'000)	Percentage to Total Purchase (%)	Business Profile	Registered Capital	Place of Registration	Products Sold to Us	Years of Business Relationship	Credit Terms	Payment Method
Beijing Easpring Material Technology Co., Ltd. ⁽¹⁾	801,706	14.5	Manufacturing and sales of cathode materials for lithium-ion batteries	RMB506.50 million	Beijing	Ternary materials	1	45 days against monthly clearing	Bank acceptance
Changzhou Liyuan New Energy Technology Co., Ltd.	795,887	14.4	Manufacturing and sales of cathode materials and other lithium battery raw materials	RMB720.74 million	Jiangsu	Cathode materials	2	30 days against monthly clearing	Bank acceptance
Supplier A	685,456	12.4	Manufacturing and sales of cathode materials and other lithium battery raw materials	RMB89.23 million	Guangdong	Cathode materials	5	30 days against monthly clearing	Bank acceptance
Qinghai Taifeng Pulead Lithium- Energy Technology Co., Ltd.	390,877	7.1	Manufacturing and sales of cathode materials and other lithium battery raw materials	RMB742.22 million	Qinghai	Cathode materials	5	30 days against monthly clearing	Bank acceptance
Shanghai Putailai New Energy Technology Co., Ltd ⁽²⁾	200,078	3.6	Manufacturing and sales of separators and other lithium battery raw materials	RMB2,016.2 million	Shanghai	Separators	4	30 days against monthly clearing	Bank acceptance
Total	2,874,004	52.0							

⁽¹⁾ Beijing Easpring Material Technology Co., Ltd. is a China-based company principally engaged in the research and development, manufacturing and sales of lithium-ion battery materials and is listed on the Shenzhen Stock Exchange (stock code: 300073).

⁽²⁾ Shanghai Putailai New Energy Technology Co., Ltd is a China-based company principally engaged in the research, development, production and sales of new energy lithium-ion battery materials and processing equipment and is listed on the Shanghai Stock Exchange (stock code: 603659).

Save as disclosed above, none of our Directors or their respective associates or any Shareholder holding more than 5% of our issued share capital held any interest in any of our five largest suppliers during the Track Record Period.

MARKETING, SALES AND CUSTOMERS

Our Customers

The customers of our EV battery products are primarily EV manufacturers and EV battery pack manufacturers designated by EV manufacturers, and our EV battery products are used in passenger vehicles, commercial vehicles, specialized vehicles and construction machinery such as forklift trucks, unmanned sweepers, low speed vehicles and construction vehicles. The EV battery products we sold to EV battery pack manufacturers were mainly EV battery cells and modules. EV manufacturers may designate EV battery pack manufacturers to assemble battery packs. Under such arrangement, we generally enter into the contract with the designated EV battery pack manufacturers. EV manufacturers that cooperated with us under such arrangement would typically communicate with us as to their requirement of battery cells or modules and we would sell the battery cells or modules to the designated EV battery pack manufacturers. The EV battery pack manufacturers would further assemble those EV battery cells and modules together with other components, such as the BMS and the EMS, into EV battery packs and sell the battery packs to EV manufacturers. Customers of our ESS battery products are primarily household ESS integrators, photovoltaic inverter manufacturers and system integrators, who assemble their products and sell to domestic and overseas end users. Customers for our ESS battery products also include EPC firms. For further information on our major ESS customers, see "Business - Overview - Our Products and Customers." The duration of the framework sales agreements with our major ESS customers is generally one year. We also have individual purchase orders from other ESS customers. As of the Latest Practicable Date, we have total confirmed and indicative orders from our customers of 56.4GWh for our ESS battery products and 81.0GWh for our EV battery products, the majority of which were expected to be delivered gradually within next two to three years, subject to further confirmation from our customers. The indicative orders for our ESS battery products and EV battery products are subject to confirmation from customers, and depending on the prevailing market conditions, the corresponding confirmed orders then may depart from the amount set out in the indicative orders.

In each of 2020, 2021 and 2022 and the six months ended June 30, 2023, sales to our largest customer for the respective period accounted for 38.6%, 24.5%, 11.7% and 12.7% of our revenue during the respective period, while our five largest customers for the respective periods accounted for 69.7%, 51.0%, 38.2% and 37.6% of our revenue during the respective period.

The tables below set forth the details for each our five largest customers during the Track Record Period.

For the Year Ended December 31, 2020

Customer	Revenue Contribution (RMB'000)	Percentage to Total Revenue	Business Profile	Registered Capital	Place of Registration	Products Purchased from Us	Years of Business Relationship	Credit Terms	Payment Method
Suzhou KeyPower Technologies Co., Ltd. ⁽¹⁾	350,396	38.6	Manufacturing and sales of EV battery packs	RMB50.00 million	Jiangsu	EV battery products	4	90 days against monthly clearing	Bank acceptance
Customer A	75,458	8.3	R&D, manufacturing and sales of EVs	RMB6,000.00 million	Shanghai	EV battery products	3	45 days against monthly clearing	Bank acceptance, Bank transfer
Zhejiang E-P Equipment Co., Ltd.	73,060	8.1	Electric storage equipment, intelligent handling robots and forklift development, manufacturing and services	RMB340.00 million	Zhejiang	Battery products for special vehicles	4	Installment payment according to the contract	Bank acceptance, Bank transfer
Customer B	71,204	7.9	Manufacturing and sales of auto parts	USD25.00 million	Anhui	EV battery products	4	Installment payment according to the contract	Bank transfer
Customer C	61,720	6.8	Manufacturing and sales of ESS and energy storage solutions	RMB330.00 million	Jiangsu	ESS and EV battery products	4	Installment payment according to the contract	Bank transfer
Total	631,838	69.7							

⁽¹⁾ Suzhou KeyPower Technologies Co., Ltd., as the EV battery pack manufacturer designated by SAIC-GM-Wuling (上汽通用五菱), purchased EV battery cells from us, which assembled those EV battery cells together with other components, such as the BMS and EMS, into EV battery packs, and then sold those EV battery packs to SAIC-GM-Wuling (上汽通用五菱).

For the Year Ended December 31, 2021

Customer	Revenue Contribution	Percentage to Total Revenue	Business Profile	Registered Capital	Place of Registration	Products Purchased from Us	Years of Business Relationship	Credit Terms	Payment Method
	(RMB'000)	(%)							
Suzhou KeyPower Technologies Co., Ltd.	516,354	24.5	Manufacturing and sales of EV battery packs	RMB50.00 million	Jiangsu	EV battery products	4	90 days against monthly clearing	Bank acceptance
Customer D	154,794	7.3	Manufacturing and sales of lithium battery raw materials	RMB10.00 million	Liaoning	Waste sales	6	60 days against monthly clearing	Bank acceptance
SolaX Power Network Technology (Zhejiang) Co., Ltd.	142,926	6.8	Manufacturing and sales of ESS and energy storage solutions	RMB120.00 million	Zhejiang	ESS battery cells and ESS battery modules	4	60 days against monthly clearing	Bank transfer
Foxess Co., Ltd. ⁽¹⁾	136,413	6.5	Manufacturing and sales of ESS and providing energy storage solutions	RMB50.00 million	Zhejiang	ESS battery cells and ESS battery modules	3	30 days against monthly clearing	Bank acceptance
Zhejiang E-P Equipment Co., Ltd.	125,414	5.9	Electric storage equipment, intelligent handling robots and forklift development, manufacturing and services	RMB340.00 million	Zhejiang	Battery products for special vehicles	4	Installment payment according to the contract	Bank acceptance, Bank transfer
Total	1,075,901	51.0							

⁽¹⁾ Foxess Co., Ltd. is an associate of Yongqing Technology under the definition of IAS 24 "Related Party Disclosures", and Yongqing Technology is a Controlling Shareholder of the Company. We sell ESS battery cells and ESS battery modules to Foxess Co., Ltd.. In 2020, 2021 and 2022 and the six months ended June 30, 2023, revenue from Foxess Co., Ltd. were RMB11.4 million, RMB136.4 million, RMB656.5 million, and RMB182.6 million, accounting for 1.3%, 6.5%, 4.5% and 2.8% of our total revenue, respectively.

For the Year Ended December 31, 2022

Customer	Revenue Contribution (RMB'000)	Percentage to Total Revenue	Business Profile	Registered Capital	Place of Registration	Products Purchased from Us	Years of Business Relationship	Credit Terms	Payment Method
Customer E ⁽¹⁾	1,708,342	11.7	Manufacturing and sales of ESS and providing energy storage solutions	RMB1,485.19 million	Anhui	ESS battery products	3	Installment payment according to the contract	Bank acceptance
Suzhou KeyPower Technologies Co., Ltd.	1,204,656	8.2	Manufacturing and sales of EV battery packs	RMB50.00 million	Jiangsu	EV battery products	4	90 days against monthly clearing	Bank acceptance
Customer F ⁽²⁾	1,161,621	7.9	R&D, manufacturing and sales of EVs	RMB2,908.00 million	Zhejiang	EV battery products	2	45 days against monthly clearing	Bank acceptance
Tsingshan Group	861,478 ⁽³⁾	5.9	World's leading nickel and stainless steel producer who has strategically expanded along the lithium-ion battery value chain	RMB2,800.00 million	Zhejiang	Battery components	6	Installment payment according to the contract	Bank transfer
Foxess Co., Ltd.	656,481	4.5	Manufacturing and sales of ESS and providing energy storage solutions	RMB57.62 million	Zhejiang	ESS battery cells and ESS battery modules	3	30 days against monthly clearing	Bank acceptance
Total	5,592,578	38.2							

⁽¹⁾ Customer E is a subsidiary of a company listed on the Shenzhen Stock Exchange that develops, produces, sells and provides services for solar PV inverters, wind power converters and other power supply.

⁽²⁾ Customer F is a smart EV company based in China primarily focusing on the mid to high-end segment of China's NEV market and is listed on the Hong Kong Stock Exchange.

⁽³⁾ Including rental revenue from Tsingshan Stainless Steel Co., Ltd. (青山不銹鋼有限公司) ("**Tsingshan Stainless Steel**"), a subsidiary of Tsingshan Group, of RMB1.5 million in 2022.

For the Six Months Ended June 30, 2023

Customer	Revenue Contribution (RMB'000)	Percentage to Total Revenue	Business Profile	Registered Capital	Place of Registration	Products Purchased from Us	Years of Business Relationship	Credit Terms	Payment Method
Tsingshan Group	835,301 ⁽¹⁾	12.7	World-leading nickel and stainless steel producer who has strategic expanded along the lithium- ion battery value chain	RMB2,800.00 million	Zhejiang	Battery components	6	Installment payment according to the contract	Bank transfer
Customer E	567,925	8.6	Manufacturing and sales of ESS and providing energy storage solutions	RMB511.54 million	Anhui	ESS battery products	3	30 days/60 days against monthly clearing	Bank acceptance
SolaX Power Network Technology (Zhejiang) Co., Ltd.	442,634	6.7	Manufacturing and sales of energy storage systems and solutions	RMB120.00 million	Zhejiang	ESS battery cells and ESS battery modules	4	60 days against monthly clearing	Bank transfer and bank acceptance
Shenzhen Clou Electronics Co., Ltd. (2)	331,892	5.0	Manufacture and sale of electrical installations and distribution systems	RMB1,408.35 million	Guangdong	ESS battery products	2	Installment payment according to the contract	Bank transfer and bank acceptance
CRRC Corporation Limited ⁽³⁾	305,901	4.6	Rail transit equipment supplier, with business unit for energy storage batteries and accessories	RMB23,000.00 million	Hunan	ESS battery products	Less than one year	Installment payment according to the contract	Bank transfer and bank acceptance
Total	2,483,653	37.6							

⁽¹⁾ Including rental revenue from Tsingshan Stainless Steel of RMB2.6 million in 2022.

⁽²⁾ Shenzhen Clou Electronics Co., Ltd. is a high-tech enterprise with a number of national and provincial technical centers and laboratories in China and is listed on the Shenzhen Stock Exchange (stock code: 002121).

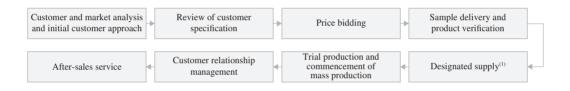
⁽³⁾ CRRC Corporation Limited is a Chinese state-owned rolling stock manufacturer and is listed on both the Hong Kong Stock Exchange (stock code: 1766) and the Shanghai Stock Exchange (stock code: 601766).

Save as disclosed above, none of our Directors or their respective associates or any Shareholder holding more than 5% of our issued share capital held any interest in any of our five largest customers during the Track Record Period.

Sales and Marketing

Our products are sold under the brands of REPT and BatteroTech. As of June 30, 2023, we had 187 employees in sales and marketing, focusing on business development, customer service, brand promotion and sales contract management. We have designated sales teams covering passenger vehicle customers, commercial vehicle customers and ESS battery products customers. For leading market players, we have specific sales force working on their profile and requests. Our sales and marketing teams also seek to expand our customer base through presenting our strength and showcasing our products at industry conventions and forums.

The flowchart below illustrates our typical customer acquisition and sales process:



Note:

(1) Designated supply is where the customer shall be bound to purchase the agreed amount of products specified in the procurement agreements.

Pricing

We price our products based on various factors including raw material costs, production overheads, order volumes, delivery requirements, warranty offered, competitors' pricings, prevailing market conditions, payment methods and specification of products requested by customers. According to the F&S Report, our pricing for battery products are generally in line with the prevailing market trend. In certain circumstances, including for attracting new customers, entering new markets or strategic projects, we may match down on the pricing of leading enterprises in the industry and the pricing of our direct competitors.

In general, we align our pricing with the fluctuations in the pricing and the actual supply of raw materials to mitigate the impact of raw material price fluctuations. We have primarily two ways to achieve this.

(a) <u>Price adjustment mechanism for framework sales agreements</u>. In response to the rapid raw material price increase, in November 2021, with major customers that entered into fixed price framework sales agreement with us, we started to adjust our pricing by entering into supplemental agreements with them. As the increasing trend of raw material prices persisted, in the second quarter of 2022, we started to

introduce price adjustment mechanism into our contracts with customers in response to fluctuations in raw material prices. Such practice was also an industry norm in 2022, according to the F&S Report. In particular, we actively adjust the sales price of our products after taking into consideration of the fluctuation of certain raw material prices (typically lithium carbonate, sometimes may also include others such as LFP, graphite, copper foil, separator and electrolyte). For example, the selling prices of our battery products will change by a pre-determined amount in response to the per unit increase or decrease in the market prices of the relevant raw material in the specified period. The exact pricing adjustment formulae and parameters used vary across different customers, which are affected by the timing of the contracts, the prevailing prices of the relevant raw material and is also subject to the negotiation results with that specific customer. We typically review our pricing on a monthly or quarterly basis for those framework sales agreements with price adjustment mechanism. After reviewing and adjusting the pricing according to the prescribed price adjustment mechanism therein, such price would apply to the orders placed under such framework agreement for the following month or quarter as the case may be. As of the Latest Practicable Date, all our previous fixed price framework sales agreements have been completed, and we had not entered into any new framework sales agreement without price adjustment mechanism since then.

(b) <u>Individual orders</u>. For customers who place individual orders with us from time to time, the prices are negotiated each time when the order is placed, taking into consideration of the prevailing market prices of the key raw materials.

During the Track Record Period, the pricing of our products fluctuated significantly due to the change in the price of raw materials. We closely monitor the price fluctuations in our raw material purchases and review the pricing of our products when necessary. We conduct review on the pricing of our products on a regular basis to capture the fluctuation of prices in the market. In particular, we inspect the price trend of key raw materials from time to time to grasp the current and future purchase price, and to identify the potential discrepancies between supply and demand in the industry. Our price adjustment mechanism in framework sales agreements and the availability of individual orders give us some flexibility to adjust the pricing of our products. However, there is no guarantee that we could manage to fully mitigate the impact from raw material prices fluctuations. Particularly, our pricing strategies mentioned above may not be able to fully cover the risks associated with the decrease in raw material prices in 2023. See "Risk Factors – We are Exposed to Risks Relating to Price Fluctuations of Raw Materials."

The impact of the price fluctuations in raw materials is mainly reflected on our gross profit margin. Cost of raw materials account for a substantial majority of our battery products production costs, the remaining of which are manufacturing costs and direct labor costs. We have adopted measures such as control of logistics expenses, package recycling and other measures to reduce costs.

Sales Agreements

We typically enter into framework sales agreements with our major customers, under which our customers will enter into individual purchase orders with us. Our framework sales agreements typically contain the following terms:

Specification

Since our business involves the development of products and technologies for customers, we usually set relevant technical parameters in the sales contract. Those parameters specify certain characteristics of the products to be delivered.

Price

We specify the price of each product and service provided to customers in the framework sales agreement, including unit price and total price. We also have price adjustment mechanism that gives us more flexibility in pricing.

Payment term

We grant credit period to our customers according to their credit profile and historical performance. We typically grant credit terms of one to three months to eligible customers.

Delivery term

We bear the costs and risks in the delivery process.

Duration, termination and renewal

The term of the agreement generally ranges from one year to three years and may vary on a case-by-case basis. The renewal of framework agreements are negotiated on a case-by-case basis.

Minimum purchase requirement

We may specify a minimum purchase requirement in the framework sales agreements. To the extent that the framework sales agreements do not specify a minimum purchase requirement, the exact purchase amount may be specified when each of the individual sales orders under the framework sales agreements are placed.

Warranty period

For EV battery products, we usually provide our customers with a warranty of eight years or 120,000 kilometres for private passenger vehicles, and five years or 200,000 kilometres for commercial passenger vehicles; for ESS battery products, the warranty period varies on clients' needs. We usually provide our customers with a warranty period of one to five years for ESS battery cells, and the warranty period for ESS battery module and systems are generally longer. The warranty period is deemed to have expired if any of the warranty conditions are met.

Confidentiality

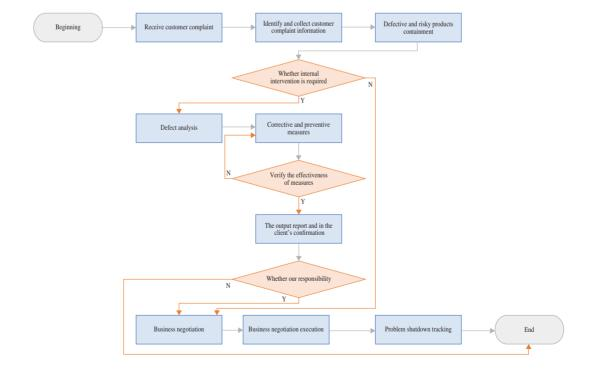
We usually set confidentiality clauses in the framework sales contracts with customers, and the period of confidentiality obligations may be extended to after the expiration of the sales contract.

Customer Service

We believe that timely and quality after-sale services are one of the important competitive factors, as they are directly related to customer satisfaction and help in shaping the customer's purchase decisions. We have adopted a Disposing Customer Complaint and Return Procedure to effectively handle customer complaints and returned products. Our achievements in customer service include the following:

- Our high coverage ratio of customer service outlets enables us to respond to customer complaints in a timely manner. In addition to leveraging our own customer service outlets, we entered into strategic cooperation with an auto service provider to provide customer services. We plan to leverage on their network resources to set up as many as 50 after-sales service outlets, with 15 regional technical experts serving our customers nationwide.
- We have a rapid response mechanism. We require after-sale customer requests to be responded within two hours, eight hours, one business day and two business days for local, same province, inter-province, and domestic long-distance customer requests, respectively. In addition, we assign technical staff to provide guidance on-site so as to provide accurate feedback to abnormal performances of our products.

The chart below sets forth our after-sales customer complaints handling procedure:



Generally, we would accept sales return if there exist product defects for which we are responsible and the relevant products in question are still within the warranty duration prescribed in sales contracts or production specification. We may accept sales return negotiated with our customers on a case by case basis under specific situations for commercial consideration despite the fact that there is no product defect. For example, we had negotiated and accepted an one-off sales return of our EV battery products of RMB157 million from an EV battery pack manufacturer in consideration of the long-term strategic cooperation with it and the relevant EV manufacturer, although there was no product defect. Such sales return partially resulted in the decrease in revenue from sales of EV battery products in the six months ended June 30, 2023 as compared to that in the six months ended June 30, 2022. See "Financial Information – Period-to-period Comparison of Results of Operations." Save for the abovementioned sales return, we did not experience other major sales return during the Track Record period. During the Track Record Period and up to the Latest Practicable Date, save for above-mentioned sales return, we did not encounter other major sales return, nor did we encounter material sales return or cancel of orders due to product defects.

During the Track Record Period and as of the Latest Practicable Date, we have not received any material customer complaints.

Overlapping Customer and Suppliers

During the Track Record Period, to the best knowledge and belief of our Directors, we had three major suppliers who are also our customers.

- Tsingshan Group is a Controlling Shareholder and related party of the Company. Tsingshan Group is our major supplier and also our major customer. We purchased electrolytes, PVDF and copper foil from Tsingshan Group as it has an extensive cooperation network and good relationships with upstream battery materials producers. We mainly sold ESS battery products and battery components to Tsingshan Group. In 2020, 2021 and 2022 and the six months ended June 30, 2023, revenue from Tsingshan Group accounted for 0.1%, 0.7%, 5.9% and 12.7% of our total revenue, respectively, and purchases from Tsingshan Group accounted for 2.3%, 8.4%, 0.4% and 0.6% of our total purchases, respectively. The terms and conditions of the sales agreement with Tsingshan Group were generally in line with the terms and conditions with other comparable customers. The prices for sales made to Tsingshan Group were negotiated on an arm's length basis and we believe the gross profit margin for such sales would be similar had Tsingshan Group not also been our supplier.
- Jiujiang Tinci Materials Technology Co., Ltd. is our major supplier and also our customer. In addition to purchasing raw materials from Jiujiang Tinci Materials Technology Co., Ltd., we also sold wastes to them. In each of 2020, 2021 and 2022 and the six months ended June 30, 2023, revenue from Jiujiang Tinci Materials Technology Co., Ltd. accounted for less than 1% of our total revenue. In 2020, 2021 and 2022 and six months ended June 30, 2023, purchases from Jiujiang Tinci

Materials Technology Co., Ltd. accounted for 4.9%, 6.6%, 5.6% and 3.5% of our total purchases, respectively. The terms and conditions of the sales agreement with Jiujiang Tinci Materials Technology Co., Ltd. were generally in line with the terms and conditions with other comparable customers. The gross profit margin of the sales to Jiujiang Tinci Materials Technology Co., Ltd. during the Track Record Period was generally marginal.

Shenyang East Chemical Science-tech Co., Ltd. is our major supplier and also our customer. We purchased electronic grade high concentration NMP to use as solvent in the production process from Shenyang East Chemical Science-tech Co., Ltd. and sold back the low concentration crude NMP to Shenyang East Chemical Sciencetech Co., Ltd. after completing the production of our battery products to optimize the utilization of NMP. In 2020, 2021 and 2022 and the six months ended June 30, 2023, revenue from Shenyang East Chemical Science-tech Co., Ltd. accounted for 3.2%, 7.3%, 0.8% and nil of our total revenue, respectively. The decrease of revenue in both absolute terms and as percentages of our total revenue from Shenyang East Chemical Science-tech Co., Ltd. from 2021 to 2022, was primarily due to our adoption of new arrangement since July 2022 in relation to the disposal of crude NMP. Under such new arrangement, instead of selling crude NMP, we consigned third-party companies to process the crude NMP, and thus no revenue was recognized from the sales of crude NMP from then on. In 2020, 2021 and 2022, purchases from Shenyang East Chemical Science-tech Co., Ltd. accounted for 4.4%, 5.9% and 1.5% of our total purchases, respectively. In the six months ended June 30, 2023, we paid processing fees to Shenyang East Chemical Science-tech Co., Ltd. under the new arrangement, which accounted for 0.1% of our total processing fees in the same period. The terms and conditions of the sales agreement with Shenyang East Chemical Science-tech Co., Ltd. were generally in line with the terms and conditions with other comparable customers. The gross profit margin of the sales to Shenyang East Chemical Science-tech Co., Ltd. during the Track Record Period was generally marginal. See "Financial Information - Principal Components of Statement of Profit or Loss and Other Comprehensive Income - Revenue - Revenue by Product - Battery Type," and "- Cost of Sales."

According to the F&S Report, it is a common practice in the industry to have overlapping customers and suppliers, for example, purchasing raw material from supplier and selling the waste material to them.

BUSINESS SUSTAINABILITY

Overview

We were established in 2017. Since our inception, we have achieved significant growth. Our total revenue increased significantly from RMB907.0 million in 2020 to RMB2,109.1 million in 2021, and further to RMB14,647.8 million in 2022, representing a CAGR of 301.9%. Our total revenue increased by 64.2% from RMB4,016.6 million in the six months ended June 30, 2022 to RMB6,594.8 million in the six months ended June 30, 2023. We sold 1.55GWh, 3.30GWh and 16.61GWh of our battery products in 2020, 2021 and 2022 respectively, representing a CAGR of 227.4%. Our sales volume increased by 65.3% from 4.70GWh in the six months ended June 30, 2023.

Despite our growth in revenue, we are not yet profitable. We have incurred gross losses and net losses during the Track Record Period. In 2020, 2021 and 2022 and the six months ended June 30, 2022 and 2023, we recorded gross profits of RMB111.1 million, gross losses of RMB324.9 million, gross profits of RMB1,088.3 million, gross losses of RMB141.3 million and gross profits of RMB267.2 million, respectively. During the same periods, we recorded net losses of RMB53.3 million, RMB804.2 million, RMB450.8 million, RMB705.5 million and RMB919.7 million, respectively. We recorded a net loss in 2022, primarily as our ESS battery products were sold at a loss in the first half of 2022, which offset part of the gross profit from the sale of both EV and ESS battery products in the second half of 2022, as well as the various operating expenses we incurred. We recorded a net loss in the six months ended June 30, 2023, primarily due to the temporary slowdown in the EV industry in early 2023, which resulted in (i) the recognition of a gross loss from our EV battery products in the six months ended June 30, 2023, which was primarily attributable to (a) a decrease in average selling price of our EV battery products due to the decrease in prices of key raw materials, and (b) an increase in the unit manufacturing costs of our EV battery products due to the decrease in sales of our EV battery products and (ii) the increase in net impairment losses on financial assets in the six months ended June 30, 2023, mainly attributable to the provision for impairment losses of trade receivables we prudently recorded for certain EV battery products customers on an individual basis in consideration of their operating performance, liquidity position and our communication with them on the payment schedules. The significant increase in our operating expenses mainly attributable to the increase in R&D expenses as a percentage of our revenue from 6.4% in the six months ended June 30, 2022 to 7.7% in the six months ended June 30, 2023 also contributed to the net loss for the six months ended June 30, 2023. More specifically, our R&D expenses increased by 96.5% from RMB257.1 million in the six months ended June 30, 2022 to RMB505.2 million in the six months ended June 30, 2023 as we increased our R&D activities to meet the requirements of our customers and maintain our competitive advantages in the markets, primarily due to (i) an increase in salaries and welfare of RMB73.7 million attributable to an increase in number of R&D personnel and an increase in per capita salaries to attract more talents, and (ii) an increase in raw materials and consumables expenses of RMB136.3 million for our increased R&D activities. We dedicate our R&D resources to improving the performance and production of our existing products, as well as to the R&D of the next generation of products and materials.

We recorded net operating cash outflows in 2021 and 2022, which were primarily attributable to our net losses for the respective periods as well as significant increases in various working capital balances as our scale of operations grew, including trade and bills receivables, inventory and restricted cash, partially offset by significant increases in trade and bill payables.

Historical Losses

Our losses during the Track Record Period were primarily attributable to the following reasons:

Low Utilization Rate Resulting from Production Capacity Expansion

Our growth depends to a large extent on our ability to expand our production capacity to meet the growing demand. As such, we have significantly increased our production capacity and output in the past few years. Our designed annual production capacity increased by more than ten folds from 2.3GWh in January 2020 to 35.2GWh in June 30, 2023.

As we expand our production capacity, we typically experience a production ramp-up period before we reach an optimal production utilization rate. During ramp-up period, we would record higher per Wh manufacturing and labor cost. In particular, we experienced longer ramp-up period for our earlier production lines. For example, for our production lines in Wenzhou that commenced production in January 2019, the utilization rate remained below 70% in 2020 and it only exceeded 80% in 2021. Such long ramp-up period compressed our margin during the Track Record Period. We have been able to achieve an accelerated ramp-up period nearly 80% of our newer production lines commissioned after January 2022. Such production lines were able to achieve utilization rates of more than 80% within the first six months of commission. In particular, for the production lines commissioned in Wenzhou in July 2022, it only took approximately three months to reach an utilization rate of above 90% in October 2022. Such shorter ramp-up period was the result of improved production planning through our effective review and analysis of production process.

We were also in the process of improving our production efficiency. We have taken several initiatives in recent years to improve our production efficiency, including developing new production technologies, installing advanced equipment and machinery, and optimizing the production processes and techniques. We have obtained several patents and developed proprietary production technologies such as SCL die-cutting technology, high efficiency pulping technology and adapter welding technology, which allowed us to improve our product quality and reduce the use of raw materials. In terms of equipment, machinery and production processes, we utilized equipment and technique such as high-speed assembly line and ultrahigh-pressure and high-speed liquid injection machine to achieve reduction in production time and improvement in product quality. See "– Production – Battery Cells" and "– Equipment and Machinery." In addition, we have a database that helps us identify and document errors and redundancy in our production process, which improved our production efficiency. As such, our product yield had experienced an increase during the Track Record Period.

The shortened ramp-up period and improved production efficiency has resulted in a decrease in our per Wh manufacturing cost and per Wh direct labor cost. Our unit manufacturing cost for our battery products decreased from RMB0.09 per Wh in 2020 to RMB0.05 per Wh in 2022. However, our unit manufacturing cost increased from RMB0.07 per Wh in the six months ended June 30, 2022 to RMB0.09 per Wh in the six months ended June 30, 2023 due to the increase in unit manufacturing cost of our EV battery products. Such increase was mainly attributable to the decrease in the sales of our EV battery products in the six months ended June 30, 2023, which reduced the economies of scale of manufacturing our EV battery products as the fixed costs thereof did not decrease to the same extent. Our unit direct labor cost decreased from RMB0.05 per Wh in 2020 to RMB0.03 per Wh in 2022, and decreased from RMB0.05 per Wh in the six months ended June 30, 2022 to RMB0.04 per Wh in the six months ended June 30, 2023.

Raw Material Prices Fluctuation

The prices of raw materials directly affect our cost of sales and our gross profit. In 2020, 2021 and 2022 and the six months ended June 30, 2022 and 2023, costs of raw materials accounted for 67.5%, 68.3%, 79.9%, 74.3% and 69.1% of our cost of sales for the respective periods and 59.2%, 78.8%, 74.0%, 76.9% and 66.3% of our revenue for the respective periods. Historically, the price of raw materials experienced significant fluctuation. In particular, the average prices of lithium carbonate increased significantly from RMB47,100 per ton in 2020 to RMB496,100 per ton in 2022, and decreased from RMB461,200 per ton in the six months ended June 30, 2022 to RMB333,100 per ton in the six months ended June 30, 2023, according to the F&S Report. As a result, the average price of the cathode material for LFP battery products increased significantly from RMB37,300 per ton in 2020 to RMB157,800 per ton in 2022, and decreased from RMB152,200 per ton in the six months ended June 30, 2022 to RMB112,900 per ton in the six months ended June 30, 2023. According to the F&S Report, in the three months ended September 30, 2023, the average price for lithium carbonate was RMB239,900 per ton, and the average price for the cathode material for LFP battery products was RMB82,500 per ton. The fluctuations in the price of lithium carbonate had a significant impact on our cost of sales. As a result of such fluctuations, our unit costs of raw materials increased from RMB0.35 per Wh in 2020 to RMB0.65 per Wh in 2022, which decreased from RMB0.66 per Wh in the six months ended June 30, 2022 to RMB0.56 per Wh in the six months ended June 30, 2023.

In addition, prior to November 2021, our pricing policy lacked price adjustment mechanism, partially due to our lack of bargaining power as a new entrant of the industry, as well as the fact that the prices of key raw materials have not experienced significant increases of similar scale. As a result, we were not able to adjust the selling price of our products in time and in the same magnitude as the increase in raw material costs to pass down the increased raw material costs. In November 2021, we started to adjust our pricing by entering into supplemental agreements with our customers. In the second quarter of 2022, we started to

introduce price adjustment mechanism into our contracts with customers in response to fluctuations in raw material prices. In particular, we actively adjust the sales price of our products after taking into consideration of the fluctuation of certain raw material prices (typically lithium carbonate).

The increase in per Wh raw material costs, combined with the fixed-price arrangement in our sales contracts prior to November 2021, more than offset the decrease in our per Wh manufacturing and direct labor costs and led to gross losses in 2021.

The decrease in the price of lithium carbonate in the first half of 2023 had a negative impact on our sales volume during the same period as certain EV manufacturers did not place their orders for EV batteries in early 2023 because they expected the price of EV batteries to further decrease as the price of lithium carbonate was in the downward trend in the first half of 2023. In addition, the selling prices of our battery products decreased rapidly in the first half of 2023. Meanwhile, the relevant costs of raw materials did not decrease to the same extent as there was a lag of time before the decrease in market prices of raw materials leads to a decrease in our own cost of sales. When raw material prices decrease, there is no assurance that we can always maintain the selling prices of our products at a level that is favorable to us. We may not have strong bargaining power with customers and suppliers, and may not be able to effectively mitigate the impact of raw material price fluctuations despite all the measures being put in place. As a result of the above, our results of operations was negatively affected and we recorded a gross loss for our EV battery products in the first half of 2023. See "Risk Factors – We are Exposed to Risks Relating to Price Fluctuations of Raw Materials."

Product Mix and Pricing Strategy

We pursue a dual-focus strategy on both EV and ESS batteries. During the Track Record Period, revenue from sales of both EV and ESS battery products increased rapidly. In 2020, as some of our EV battery products passed the verification processes required by our EV manufacturer customers, we allocated our increased production capacity to seize the opportunities and satisfy the increasing demand from such EV manufacturers. In 2021 and 2022, we strategically increased our sales to ESS manufacturer customers to pursue the growth potential, and thus the revenue contribution from sales of ESS battery products increased gradually. Our dual-focus strategy contributed significantly to our sales increase in the six months ended June 30, 2023. We further increase the revenue contribution from sales of ESS battery products in the six months ended June 30, 2023, which enabled us to achieve a growth in our overall revenue despite the decline in the sales of our EV battery products. Going forward, we will continue to leverage on the flexibility of our dual-focus strategy to allocate our resources to our EV and ESS battery products in response to the fluctuation in market demands for our EV and ESS battery products, which may directly affect the revenue contribution from sales of our EV and ESS battery products.

Our ability to price our EV battery products is substantially affected by the prevailing market trend. This, combined with the lack of price adjustment mechanism in response to raw material price hike prior to November 2021, resulted in gross losses of RMB103.3 million from the sales of EV battery products in 2021. As we started to adjust our pricing in November 2021 by entering into supplemental agreements with our customers and we started to introduce price adjustment mechanism into our contracts with customers in the second quarter of 2022, we recorded a gross profit of RMB146.2 million from the sales of EV battery products in 2022.

We have seen certain EV manufacturers cut the selling prices of EVs in early 2023, considering the increasing competition due to weak demand expected in the first quarter of 2023 as the first quarter is typically low season for vehicle sales, as well as price cuts in ICE vehicles as traditional automakers were selling off their older inventories before stricter national emissions standards come into effect in July 2023. See "Industry Overview – Lithium-ion Battery Market Demand – Overview of EV Battery Demand – Overview of EV Battery." The price cuts on the one hand boosted EV sales, but on the other hand added pressure on the margin to the EV OEMs, which may also consequentially impact the EV battery selling prices and the margin for the EV battery manufacturers. As a result, selling prices of certain types of our EV battery products decreased in the first half of 2023. We believe that the price cuts are not expected to be an ongoing trend across the industry, but rather were commercial decisions made by these EV manufacturers at that point of time. In fact, we have seen some EV manufacturers increased the selling prices of their models in the second quarter of 2023. Therefore, the abovementioned price cuts by EV manufacturers for their products are not expected to have any material adverse impact on our sales, business operations and prospects.

For ESS battery products, we choose to price our battery products competitively to promote our brand awareness and obtain customer recognition in order to capture market opportunities at early stages of ESS industry development. In particular, as discussed above, before November 2021, our pricing policy lacked price adjustment mechanisms for us to pass on the increase wholly or partially of the increased raw material prices. We also entered some fixed-price contracts for our ESS battery products in 2021 that guarantee the delivery of a large quantity of ESS battery products with extended delivery periods. After June 30, 2022, the negative impact of above-mentioned fixed-price contracts has been mitigated by the supplemental agreements with those ESS customers to adjust the selling price of the remaining products under those contracts.

The gross losses of our ESS battery products in 2020 and 2021 were partially attributable to the product mix. We sold a considerable amount of small capacity ESS battery products for household use cases, which is expected to be the strongest growing segment in the market for ESS batteries according to the F&S Report. Small capacity battery products tend to have higher per Wh manufacturing cost as the various fixed costs such as depreciation and amortization of equipment and utility costs to be borne by a unit of battery would be similar, regardless of the actual capacity of the product. This, combined with our strategy to price our products competitively, resulted in gross losses for our ESS battery products in 2020 and 2021.

We have competitive edges in the ESS battery industry, including:

- (i) Dual-focus strategy and early-mover advantage: we were the only one among the top ten lithium-ion battery manufacturers globally in terms of annual installation for new energy applications who established such dual-focus strategy since establishment. Leveraging the advantages brought about by the dual-focus strategy and the advantages enjoyed as an early mover, we have launched many well-recognized ESS battery products such as 50Ah ESS battery products and 280Ah ESS battery products and been able to penetrate into many well-known ESS customers. Benefiting from our WenDing ("問項") technology, we launched 320Ah and 340Ah ESS battery products in May 2023 to meet the market demands for large capacity ESS battery products. In particular, our 320Ah ESS battery products had already obtained many international certifications, such as EU TÜV certification IEC62619, North America UL certification (UL1973, UL9540A), and became the first ESS battery product with energy capacity of more than 300Ah to obtain the UL9540A certification in the industry;
- (ii) Technologies and high-quality products: we enjoyed technological advantages and launched high-quality ESS battery products with industrial influence. For example, according to the F&S Report, we were the first in the industry to introduce the 50Ah ESS battery products, which then became one of the most popular products in the household ESS batteries. We also managed to pass verification process and obtain relevant certificates from overseas customers, especially for those in Europe. For example, we have obtained many international certificates for our ESS battery products, such as EU TÜV certification IEC62619; North America UL certification (UL1642, UL1973, UL2580, UL9540A); Japan JET certification, Japan JIS C 8715-2:2019; India BIS certification BIS16046 20018;
- (iii) Production capabilities: unlike some of the peers focusing on EV batteries production who need to convert the production lines for the production of ESS batteries, which is time-consuming and costly, all of our production lines were designed and constructed to be compatible for both EV and ESS battery products, which only require some quick set-up before switching to manufacturing another products; and
- (iv) Customer base: as a result of above, we have accumulated a very high-quality ESS customer base with many well-known ESS manufacturers who recognized our products, such as Sungrow Energy Storage (陽光儲能), Growatt (古瑞瓦特), two large-scale energy storage solutions providers in the United States and a leading renewable energy company in the Asia-Pacific region headquartered in Singapore. See "Overview Our Products and Customers."

In consideration of above, we continued to devote our resources in the ESS batteries market despite the fact that historically we had recorded gross losses of our ESS battery products in 2020, 2021 and the six months ended June 30, 2022 as we implement a dual-focus strategy on EV and ESS batteries. As a result of (i) our adjustment of prices of our ESS battery products in response to the fluctuation of raw material prices, which was also in line with the prevailing market trends according to the F&S Report, (ii) our further improved production efficiency, and (iii) our improved product offering, we managed to turn the gross losses of our ESS battery products into gross profits in 2022 and the six months ended June 30, 2023. We believe that the market of ESS batteries is an emerging one with vast growth potential. According to the F&S Report, the global annual ESS battery installations is expected to increase at a CAGR of 53.7% from 119.3GWh in 2022 to 1,023.1GWh in 2027, outpacing the expected growth in the global EV battery annual installations during the same period. In addition, China's ESS market, especially grid energy storage and commercial and industrial energy storage, is also expected to achieve massive growth in the coming years benefiting from various favorable policies.

Operational Expenditure

The ability to develop battery technologies and introduce new products that meet the demand and preference of our customers is crucial to our growth. As such, we have devoted significant resources to R&D activities. During the Track Record Period, our R&D expenses increased significantly. Factors such as salaries to our R&D personnel, the purchase of R&D equipment and related increase in depreciation, and the raw materials and consumables expenses have contributed to the increase in our R&D expenses. Our R&D achievements include SCL technology, minimalism battery top cover, green and detachable CTP, internal circulation and auto-equalization technology, high safety battery technology and battery management system technology. These enabled us to develop products meet customers' requirements which in turn has driven our growth. In 2020, 2021 and 2022 and six months ended June 30, 2022 and 2023, our R&D expenses were RMB72.7 million, RMB245.6 million, RMB767.7 million, RMB257.1 million and RMB505.2 million, respectively, accounting for 8.0%, 11.6%, 5.2%, 6.4% and 7.7% of our revenue, respectively.

Separately, as we continued to scale up our operation, our administrative expenses also increased significantly during the Track Record Period. In 2020, 2021 and 2022 and the six months ended June 30, 2022 and 2023, our administrative expenses were RMB34.0 million, RMB160.6 million, RMB346.8 million, RMB151.8 million and RMB239.7 million, respectively, accounting for 3.7%, 7.6%, 2.4%, 3.8% and 3.6% of our revenue, respectively. In 2021, we significantly increased the number of our administrative personnel and office equipment to catch up with the administrative tasks resulting from our rapid growth and support our future expansion, which resulted in a rebound of our administrative expenses as a percentage of revenue from 2020 to 2021. Such percentage decreased from 7.6% in 2021 to 2.4% in 2022 and from 3.8% in the six months ended June 30, 2022 to 3.6% in the six months ended June 30, 2023 as our operational scale grew further.

The EV industry market conditions

The EV subsidy policy in China was first introduced in 2010 through the Notice of Launching Pilot Subsidies for Private Purchases of New Energy Vehicles issued by the Ministry of Finance, Ministry of Technology, Ministry of Industry and Information Technology, and National Development and Reform Commission in May 2010. In 2013, the subsidy program was expanded to more cities in China through the Notice of on Continuing on the Promotion and Application of New Energy Vehicles issued by the four ministries mentioned above in September 2013. Since 2018, the subsidy policies have been tightened with decreased subsidies year over year. In April 2020, December 2020 and December 2021, a series of Notices Government Subsidies for Promotion and Application of New Energy Vehicles were issued, which reduced the subsidy standard by 10%, 20% and 30% for 2020, 2021 and 2022, respectively, using subsidies in previous year as the baseline. In December 2021, the four ministries issued Notice of Government Subsidies for Promotion and Application of New Energy Vehicles in 2022 (the "2022 Notice"), which informed that the subsidies for new energy vehicles would terminate since January 1, 2023. In addition, there were price cuts in ICE vehicles as traditional automakers were selling off their older inventories before stricter national emissions standards come into effect in July 2023. The issuance of the 2022 Notice and the competition from ICE vehicles, directly affected the market demands for EVs and resulted in a temporary slowdown in China's EV industry in early 2023. See "Industry Overview - Lithium-ion Battery Market Demand - Overview of EV Battery Demand -Overview of EV Demand."

This decline in market conditions affected our results of operations, particularly for the six months ended June 30, 2023. In particular, there was a decrease in sales volume of our EV battery products by 17.3% from 2.20GWh in the six months ended June 30, 2022 to 1.82GWh in the six months ended June 30, 2023. Also, we had a sales return of approximately RMB157 million of our EV battery products as the end-user of those EV battery products upgraded their car models in response to the market competition and thus changed the demands for our EV battery products.

Our gross profit was also affected by the EV market conditions. We recorded gross losses of RMB32.1 million, with a negative gross profit margin of 2.6%, for our EV battery products in the six months ended June 30, 2023, partially because (i) the average selling price of our EV battery product decreased by 9.2% from RMB0.76 per Wh in the six months ended June 30, 2022 to RMB0.69 per Wh in the six months ended June 30, 2023, primarily due to the decrease in prices of raw materials, (ii) there was an increase in the unit manufacturing costs of our EV battery products by 50% from RMB0.06 per Wh in the six months ended June 30, 2022 to RMB0.09 per Wh, primarily due to the decrease in sales of our EV battery products in the six months ended June 30, 2023 which reduced the economies of scale of manufacturing our EV battery products as the fixed costs thereof did not decrease to the same extent, and (iii) we offered a one-off discount in the aggregate of approximately RMB28 million on the selling price of our EV battery products sold to one of our major OEM customers, in consideration of the temporary slowdown in the EV industry in China in early 2023 and the long-term strategic cooperation with the customer.

However, the impact from the termination of EV subsidy is not expected to be substantial over the long term, considering (i) the high growth of EV market in China during the subsidy decline period over the last two years with total sales volume of EVs of approximately 6.6 million in 2021 increasing to 11.0 million in 2022, (ii) the maturity of the overall EV markets in China with more advanced manufacturing technology, expansion of production scale, intensified competition among EV manufacturers which could lead to the overall decrease in costs of EVs to mitigate the impact of termination of subsidy, (iii) the high consumer demand, and (iv) the overall supportive policies in favor of the development of EVs in China, for example the tax exemption for vehicle purchases which was extended to 2027. As a result, even after the decline and termination of the EV subsidies, the China's EV market still maintained a relatively high growth rate, and our Directors are of the view that such positive trend is expected to continue after China's EV industry undergoes short term adjustment. Affected by the temporary slowdown in market conditions in early 2023, our timeline to achieve profitability will be affected. However, we plan to mitigate the negative impact of the market conditions and achieve profitability through the strategies and measures described below.

Path to Profitability

We were able to record a gross profit in 2022 and the six months ended June 30, 2023. In light of the continuous market competition in the lithium-ion battery industry in the second half of 2023, we expect to record net losses in 2023. Against such backdrop, we will need to set out our product prices more competitively in the short term in consideration of market share growth. We believe that we will be able to become profitable and generate operating cash inflow in 2025, and we plan to achieve that through the following in addition to our adjustment of product prices:

Improving Production Efficiency

As discussed in "– Historical Losses – Low Utilization Rate Resulting from Production Capacity Expansion" above, we have taken several initiatives in recent years to improve our production efficiency. We will continue to utilize our production technologies, equipment and machinery, and further optimize our production processes and techniques to improve our production efficiency and aim to reduce the consumption of raw materials per Wh through improvement of production efficiency. In addition, as we accumulate experience in EV and ESS battery manufacturing, our workforce would become more familiar with the operation and management of production lines, which will also contribute to production efficiency improvement. In particular, we plan to undertake initiatives such as improving the cutting and recycling techniques for various cathode materials to more effectively utilize raw materials in our production process and improve our production efficiency in general. Improved production efficiency and utilization rate will result in lower per Wh depreciation and amortization costs, which contributes to our ability to become profitable.

We plan to further expand our production capacity in the near future. Our goal is to have a designed production capacity of 62GWh by the end of 2023 and over 150GWh by the end of 2025. As we further expand our production capacity, we will be able to designate production lines for different products, which will allow us to reduce the time needed to coordinate the production of different types of products across our production facilities and/or alter production schedules in response to the changes in market demand, thereby improving our production efficiency.

These new production facilities will also experience ramp-up periods, which in turn will negatively affect our ability to profit. However, as we have been able to shorten the ramp up period for our newly established production facilities during the Track Record Period, we do not expect the new capacity to have similar scale of negative impact on our ability to profit as compared with our production facilities established in the earlier years of our operating history. Moreover, as our operational scale grows, such new capacity will account for a decreasing proportion of our overall capacity, which further dilute the negative impact on our capability to make a profit. In addition, we have witnessed a trend of lower per Wh manufacturing and direct labor costs. We expect such trends to continue as we accumulate more experience in production and improve our production efficiency.

Strengthening Resilience to Raw Material Cost Fluctuations

As we expand our business and production scale, we will need more raw materials. In response to the rapid and sharp fluctuation in raw material prices, we have historically taken and going forward will continue to take measures such as (i) strategic cooperation with major suppliers of raw materials to primarily lock the quantity of our key raw materials in advance based on our prudent estimation of market trend and according to our production plan and (ii) leveraging on our advantages among the supply chain from Tsingshan Group's network to help our suppliers source feedstock materials, such as lithium carbonate. Being part of the Tsingshan Group ecosystems facilitates the process of building trusts and business relationships with various raw material suppliers. We will also be able to capitalize on Tsingshan's various strategic endeavors in the upstream of the industry value chain and have opportunities to make strategic investment in upstream raw material suppliers and secure supplies of important raw materials.

We have entered into a framework agreement with a subsidiary of Tsingshan Group, to ensure a long-term, stable and predictable supply of raw materials. Under our framework agreement, Tsingshan Group will provide us with the supply of lithium compounds, ternary precursors, separators and graphite on terms no less favorable than prevailing market prices within the three-year agreement period. See "Connected Transactions – Non-exempt Continuing Connected Transactions." The expected maximum quantity and as a percentage of the total expected procurement volume of raw material supplies are set out as below:

	2023		2024		2025	
		As a		As a		As a
		percentage of		percentage of		percentage of
		the total		the total		the total
	Expected	expected	Expected	expected	Expected	expected
	maximum	procurement	maximum	procurement	maximum	procurement
	quantity	volume ⁽¹⁾	<u>quantity</u>	volume ⁽¹⁾	quantity	volume ⁽¹⁾
Lithium						
compounds						
(in LCE tons)	3,000	less than 25%	20,000	less than 70%	40,000	less than 90%
Ternary precursor						
(tons)	N/A	N/A	5,000	less than 35%	8,000	less than 40%
Separator (m ²)	N/A	N/A	200 million	less than 30%	500 million	less than 45%
Graphite (tons)	N/A	N/A	20,800	less than 40%	33,600	less than 40%

Note:

(1) The increasing trend of expected maximum quantity as a percentage of the total expected procurement volume from 2023 to 2025 is mainly due to the increasing supply capability of Yongqing Technology and its associates based on their estimated capacity, which will be gradually released from 2023 to 2025 based on their expansion plan and production program. We may further adjust the total expected procurement volume of those raw materials for the corresponding periods from time to time according to our production plans and based on the dynamic market demands for our products. In addition, for the avoidance of doubt, there are sufficient alternative raw material suppliers that are independent third parties of the Company to source relevant raw materials.

The annual caps of the transactions under the Materials Purchasing Framework Agreement are expected to account for less than 5% for the year ending December 31, 2023, and less than 30% for the years ending December 31, 2024 and 2025, respectively, of the Group's total cost of sales. As the total expected procurement volume of raw materials above exceeded the expected maximum quantity of raw materials under the Material Purchasing Framework Agreement, we will also procure raw materials from independent third parties. In consideration of the long-term strategic cooperation with our major suppliers and our pool of alternative qualified suppliers, we believe that we are able to obtain sufficient and stable supply of raw materials independent from our Controlling Shareholder.

In addition, we plan to invest in upstream raw material suppliers to further strengthen our position in the industry value chain. Such investments will allow us to secure raw material supplies at a more competitive pricing level. See "– Development Strategies – Ensure stable and cost-effective supply of raw materials."

To further mitigate the impact of the rapid increase in prices of raw materials by the end of 2021 and in 2022, we started to adjust our pricing in November 2021 by entering into supplemental agreements with our customers. In the second quarter of 2022, we started to introduce price adjustment mechanism into our contracts with customers in response to fluctuations in raw material prices. The price adjustment mechanism allows us to adjust the selling prices of our products when there is fluctuation in the market prices of key raw materials such as lithium carbonate. Such price adjustment mechanism allows us to pass down the increasing raw material prices to customers and maintain our profitability when raw material prices increase.

However, when raw material prices are rapidly decreasing, the price adjustment mechanism could lead to a decrease in the selling prices of our products as our customers may request price decreases pursuant to the price adjustment mechanism. Meanwhile, there could be a lag of time before the decrease in market prices of raw materials leads to a decrease in battery manufacturers' own cost of sales in consideration of the raw materials in stock. See "-Business Sustainability – Historical Losses – Raw Material Prices Fluctuation." To mitigate the impact from the decrease in prices of raw materials in the first half of 2023, we took a more prudent procurement strategy of raw materials and implemented a refined inventory management including reducing the stock-up amount and maintaining a lower level of raw material inventories in consideration of the expected continuous decrease in raw material prices in the second half of 2023, as well as closely monitoring the market trend of raw material prices. We also paid close attention to the market condition of raw materials and stay close relationship with our suppliers to monitor the market trend of raw material prices. However, there is no guarantee that we could manage to mitigate the impact from decrease in prices of raw materials on the selling prices of our battery products despite all the measures being put in place, which would directly affect our business and results of operations. See "Risk Factors - We are Exposed to Risks Relating to Price Fluctuations of Raw Materials."

Increasing Sales Revenue

The rapid development of EV and ESS industries presents a significant opportunity. According to the F&S Report, the global annual installations for EV batteries is expected to increase at a CAGR of 38.8% from 504.5GWh in 2022 to 2,597.1GWh in 2027, and the global annual installations for lithium-ion ESS batteries is expected to increase at a CAGR of 53.7% from 119.3GWh in 2022 to 1,023.1GWh in 2027. Going forward, we aim to continue our dual-focus strategy and strategically allocate our production capacity for both EV and ESS battery products to capitalize on the expected strong growths in both areas.

In addition to the planned production capacity expansion to meet the expected strong growth in market demand, we plan to further increase our sales through the following:

- Improved product offerings and increasing bargaining power. As there has been a growing demand for EV and ESS products, we believe that with our expanded production capacity, commitment to R&D, and increased brand awareness and customer loyalty, we will continue to improve the product offerings and increase our bargaining power for the sales of our products. We intend to further our commitment on R&D to strengthen our market position and roll out competitive products. We have developed various battery prototypes that we expect to put into commercial production, including the WenDing ("問頂") prismatic batteries, Easy-for-Tera cells, Twin-star ("雙子星") battery, semi-solid state battery and versatile power station. We are also in the process of developing new products such as lithium manganeseiron phosphate battery system, solid-state battery and sodium-ion battery. The R&D initiatives are expected to increase our R&D expenses, but we believe that an expanded product offering from our R&D activities will further improve our sales. In addition, as we attain market recognition, establish trusted relationship with our customers and become a more important part of our customers' supply chain, potential and existing customers are becoming more willing to accept pricing terms that are more favorable to us. For example, starting in the second quarter of 2022, we started to include price adjustment mechanism into sales contracts with customers under which the sales price of our products are adjusted in accordance with the fluctuation of raw material prices, and would only match down on the pricing of leading enterprises in the industry and the pricing of our direct competitors in certain circumstances, including for attracting new customers, entering new markets or strategic projects.
- Optimizing customer base and improving product mix. To capture the rapidly growing downstream demands, we plan to further expand our production capacity to over 150GWh by the end of 2025. Going forward, we aim to continue our dual-focus strategy and strategically allocate our production capacity for both EV and ESS battery products to capitalize on the expected strong growths in both areas. For EV batteries, we plan to focus on optimizing our customer base to cater to the needs of more mid- to high- end passenger vehicle manufacturers, expanding our product offerings to cover more commercial vehicles and special vehicles, as well as increasing the sales of our EV battery modules and battery packs. We plan to achieve this through more targeted sales and marketing activities and actively promote our high-performance battery products to expand our customer base and increase our sales amount, although we expect that there may potentially be periods of temporary slowdown in the sales of EV battery products while we are developing and upgrading our existing products. For ESS batteries, we plan to enhance our position in household ESS batteries while expanding our presence in the industrial ESS sectors by increasing the sales of our ESS battery boxes and racks. Such strategies are likely to bring us more orders for large capacity batteries. Historically, our ESS battery products were sold at a loss, which partially offset the gross profit from the

sales of EV battery products in 2020. This is primarily the result of production efficiency issue particularly during the production ramp-up stage and our competitive pricing strategy. As we continuously improved our production efficiency as discussed in "-Historical Losses-Low Utilization Rate Resulting from Production Capacity Expansion" above and strengthen our bargaining power as discussed above, we have been able to sell our ESS battery products at a profit and achieve an overall gross profit since the third quarter of 2022.

Forming Economies of Scale

Higher margins are typically associated with the economies of scale. As we grow our operational scale and achieve better economies of scale, we expect our operation expenses, largely of relatively fix nature, to account for a decreasing proportion of our revenue.

We believe that we will be able to form better economies of scale from higher utilization of our production capacity to meet growing customer demands. To capture the rapidly growing downstream demands, we plan to further expand our production capacity. Our goal is to have a production capacity of over 150GWh by the end of 2025. As of June 30, 2023, our designed annual production capacity reached 35.2GWh. More specifically, we plan to (i) expand our production capacity at our Jiashan facilities to 77GWh by the end of 2025, (ii) expand our production capacity at our Wenzhou facilities to 50GWh by the end of 2025, (iii) establish new production facilities at Foshan, Liuzhou and Chongqing, with planned production capacity of 32GWh, 20GWh and 30GWh, respectively, and to commence commercial production at Liuzhou production facility in late December 2023, at Phase I of Foshan production facility in the first half of 2024 and at Phase II of Foshan production facility and Chongqing production facility by the end of 2025. As we build up more production capacity and improve the performance of our EV and ESS battery products, which result in increased brand awareness, we are able to expand our customer base and obtain more orders, and we expect such trend to continue. Increased order volumes and improved production efficiency would drive up the utilization rate of our production lines.

Although we may face overcapacity of production in China's lithium-ion battery industry in the future, we will be well-positioned to face potential future competition with strengths in advantages in raw material supplies, production scale and cost competitiveness as a result of our improvement in production efficiency, as well as our strategic long-term relationships with our customers. Besides, our lithium-ion battery products are also welcomed by overseas customers, which equips us with more flexibility in facing potential more fierce competition in China's lithium-ion battery industry in the future.

Selling and distribution expenses and administrative expenses are less variable in nature. Our selling and distribution expenses accounted for a decreasing portion of our revenue. In 2020, 2021 and 2022 and the six months ended June 30, 2022 and 2023, selling and distribution expenses was 3.8%, 3.4%, 2.2%, 2.5% and 2.4% of our total revenue, respectively. Our revenue also generally outgrew the increase in our administrative expenses. In 2020, 2021 and 2022 and the six months ended June 30, 2022 and 2023, our administrative expenses were 3.7%, 7.6%,

2.4%, 3.8% and 3.6% of our revenue, respectively. Our R&D expenses experienced increases during the Track Record Period as we need from time to time to increase our investment in R&D activities to meed the requirements of our customers and maintain our competitive advantages in the markets. In particular, our R&D expenses was 8.0%, 11.6%, 5.2%, 6.4% and 7.7% of our revenue in 2020, 2021 and 2022 and the six months ended June 30, 2022 and 2023, respectively. We dedicate our R&D resources to improving the performance and production of our existing products, as well as to the R&D of the next generation of products and materials. Our key R&D programs include semi-solid state battery, solid-state battery, composite material system, new material system battery, lithium manganese iron phosphate battery and sodium-ion battery. We have also been devoting significant resources to the development and application of our WenDing ("問頂") technology. Leveraging on this technology, we launched 320Ah and 340Ah ESS battery products in May 2023 to meet the market demands for large capacity ESS battery products. In particular, our 320Ah ESS battery product had already obtained many international certifications, such as ETÜV certification IEC62619, North America UL certification (UL1973, UL9540A), and became the first ESS battery product with energy capacity of more than 300Ah to obtain the UL9540A certification in the industry.

Despite the net losses, cash outflow from operating activities, net current liabilities we recorded during the Track Record Period, our Directors believe that our business is sustainable and we will be able to generate sufficient working capital to operate our business in a sustainable manner based on (i) the expected increase of sales revenue to be generated from our confirmed orders and project pipelines in development; (ii) our price adjustment mechanism with customers in response to fluctuations in raw material prices and therefore expected improvement in gross margin; (iii) strengthened cost control; and (iv) the strong liquidity and capital resources we maintained during the Track Record Period. In particular, as of October 31, 2023, we had unutilized banking facilities of RMB13,420.5 million. We also recorded net current assets of RMB3,056.8 million as of June 30, 2023. After making reasonable enquiries with the Company about the Company's working capital requirements, nothing has come to the Joint Sponsors' attention that would lead them to cast doubt on our Directors' view above.

WAREHOUSING, LOGISTICS AND INVENTORY MANAGEMENT

We have an operation and management system that is designed to cater to customer needs. Our supply chain is coordinated to achieve synergy and allocation of resources amongst order placement, procurement management, product manufacturing, shipping and other processes. We have also adopted digitized management system that covers the entire supply and delivery chain to ensure the efficient operation. We also employ highly efficient smart logistics system and data system to improve operation efficiency, precise management, and achieve optimal inventory turnover efficiency.

Our warehousing and distribution system, as supported by a smart management system, allows us to timely deliver our products while managing our rapidly growing operating scale.

Warehousing

We employ an information platform that integrates smart logistics systems and smart manufacturing production lines. We integrate our logistics systems with automated logistics equipment. Meanwhile, we use a three-dimensional warehouse in the logistics field for fire protection, effectively guaranteeing the storage safety of our products. We have achieved:

- efficient coordination among warehousing, delivery and production requirements;
- a high degree of automation in the entire logistics process; and
- smart monitoring and controlling of the quality status, storage environment, precise traceability and operation process of materials and finished products.

Inventory Control

We implement a lean management and control model for the entire delivery chain, and formulated optimal work in progress inventory standards on rolling basis based on production capabilities and customer needs. At the same time, with the help of the ERP information management system and data-based reporting platform, we apply scientific value stream mapping analysis method to find bottleneck points. We strive to actively monitor and precisely manage the entire process of raw material procurement, production and work in process, finished product inventory and product shipment.

Transportation and Packaging

We have an established product shipping management system that covers the entire product delivery process. Driven by customer order requirements, our information system connects inventory information at various check points, and uses the Transport Management System to monitor the actual logistics delivery process in real time to achieve reliable, safe and timely delivery of products to customers. We also independently developed recyclable packaging with reliable quality and high operating efficiency, covering all types of products to be delivered, and allowing precise and efficient delivery.

INFORMATION TECHNOLOGY

We believe that information technology are essential to maintain our competitive position. We utilize a number of information technology systems to manage all aspects of our operations, including but not limited to sales management, material procurement, production, quality control, inventory management, financial reporting and human resources. The following information technology systems are the most critical to our business among our collective integrated information systems:

ERP System

ERP system is employed to integrate business information and intelligence to facilitate management. Through intelligent processing of data statistics, analysis and technology for sales, production, procurement and finance, we can achieve more efficient decision-making and more effective management.

MES System

MES system is employed during the production process to exchange data with equipment, record the manufacturing process data of products in the database, trace data from production planning to shipment, and control production quality through process logic. Through integration with the ERP system, the MES system provides production data analysis for management decision-making.

PLM System

PLM system provides a complete and unified R&D collaborative management platform for project management, R&D design, and technical documentation. The life cycle of a product is controlled in the project from project proposal to mass production. The system defines each stage of the project, including project planning and confirmation, product design and development (sample A), process design and development (sample B), product and process confirmation (sample C), feedback, assessment and corrective actions, and performs the division and management of tasks at each stage so as to manage each product in a more rational way.

OA System

OA system facilitates inter-departmental collaboration and cross-system connection. In personnel affairs attendance management, we use this system to handle employees' employment and removal, unusual change, attendance accounting and other work. This system can also be used for conference booking, communications and contact, knowledge management and visitor registration, to make office operations easier and more efficient.

WMS System

WMS system has functions including receipt, dispatch, transfer and management, integrating batch management, material management, inventory, instant inventory management and other applications of the system. WMS system can effectively control and track the logistics and cost management of the entire process, achieving comprehensive management of enterprise warehousing.

WCS System

WCS system enables real-time monitoring of the operation and working conditions of devices. WCS is the warehouse control system. On the one hand, the WCS system interacts with the WMS system for information, accepts the WMS system commands and sends them to the PLC system to drive the transmission line for corresponding operation. On the other hand, it reflects the status and data of the PLC system in real time and provides the interface debugging and calling for the PLC system and transmission line.

The capabilities and the stability of our IT infrastructure are vital to our business operations. The IT department performs system checks, data back-ups, system maintenance and other activities to secure the continual operation of the critical IT systems and facilities. During the Track Record Period and up to the Latest Practicable Date, we did not experience any material failure or general breakdown of our IT systems which had resulted in a material adverse impact on our overall business operations.

PROPERTIES

We own and lease certain properties in China primarily to be used as production facilities and offices. These properties are used for non-property activities as defined under Rule 5.01(2) of the Listing Rules.

According to section 6(2) of the Companies (Exemption of Companies and Prospectuses from Compliance with Provisions) Notice, this document is exempted from compliance with the requirements of section 342(1)(b) of the Companies (Winding Up and Miscellaneous Provisions) Ordinance in relation to paragraph 34(2) of the Third Schedule to the Companies (Winding Up and Miscellaneous Provisions) Ordinance which require a valuation report with respect to all our interests in land or buildings, for the reason that, as of June 30, 2023, none of our properties has a carrying amount of 15% or more of our consolidated total assets.

The table below sets forth a summary of our properties related to production and operation in the PRC as of the Latest Practicable Date:

Property right	Property number	Function	Approximate Gross Floor area
			(sq.m.)
Owned property	4	For offices, storage, production, research and development purposes	1,071,956.92
Land use rights	11	For offices, storage, production, research and development purposes	2,155,515.59
Leased property	15	For offices, storage, production, research and development purposes	39,636.02

Owned Land and Properties

As of the Latest Practicable Date, we had the right to use 11 parcels of land with a total gross land area of approximately 2,155,515.59 sq.m. located in China. As of the Latest Practicable Date, our PRC Legal Advisor confirmed that we had obtained all relevant land use rights certificates of such 11 parcels of land in China.

As of the Latest Practicable Date, we owned three properties in Wenzhou, China, and one property in Jiashan, China, with an aggregate area of 1,071,956.92 sq.m. primarily used for storage, production, R&D and staff dormitory purposes. According to our PRC Legal Advisor, we are legally entitled to have ownership of such properties and to occupy, use, transfer mortgage or otherwise dispose of such properties in accordance with applicable PRC laws.

Property title defect in relation to Jiashan Phase I

For 498,044.07 sq.m. of properties, we did not obtained the property ownership certificate of Jiashan Phase I during the Track Record Period. However, we have obtained land use permits, building permits, and construction permits from relevant competent government authorities for the above-mentioned properties. For 496,647.68 sq.m. of such properties, we completed construction inspection and acceptance but did not obtain the property ownership certificates during the Track Record Period. There were three properties with a total size of 1,396.39 sq.m., including a warehouse, a storage tank and a garbage chamber, the construction approval of which were not complete during the Track Record Period. As a result, those three properties did not complete the construction inspection and acceptance and did not obtain the property ownership certificate during the Track Record Period. For the garbage chamber, BatteroTech Jiashan has dismantled it as a whole as of the Latest Practicable Date. The Management Committee of Jiashan Economic and Technological Development Zone, the relevant competent authority for construction completion inspection and acceptance matters, have confirmed in an interview that it accepted the rectification measures of BatteroTech Jiashan and confirmed that it will not impose any administrative penalty on BatteroTech Jiashan due to the above non-compliance. In addition, Jiashan County Housing and Urban-Rural Development Bureau confirmed in writing that BatteroTech Jiashan has not been subject to any administrative penalties in relation to construction completion inspection and acceptance matters from the relevant authorities during the Track Record Period. Based on above, our PRC Legal Advisor is of the view that the title defect will not have a material adverse impact on production and business operations. As of the Latest Practicable Date, BatteroTech Jiashan had obtained the corresponding property ownership certificates.

Leased Properties

As of the Latest Practicable Date, we had 15 leased properties in the PRC that are related to our production and operation with a total area of 39,636.02 sq.m., which were used for offices, production, R&D and storage purposes.

As of the Latest Practicable Date, all above-mentioned leases have not been registered and filed with the relevant PRC authorities. We sought cooperation from the landlords of the leased properties to register such executed lease agreements. Registration of lease agreements requires the submission of certain documents of landlords, including their identity documentation and property ownership certificates, to the relevant authorities and therefore the registration is subject to cooperation of landlords of which we have limited control. Our PRC Legal Advisor is of the view that the non-registration and filing of the relevant property lease will not affect the validity of the lease contracts and the legal use of the leased properties, but relevant local housing authorities may require us to complete the filing within the prescribed period and we may be subject to penalties of RMB1,000 to RMB10,000 for each of such properties if we fail to file within the prescribed period. In accordance with the relevant provisions of the Civil Code of PRC, the lack of registration and recording of the property leases did not affect the validity of such leases, therefore, we did not receive any rectification order or been subject to any fines in respect of non-registration of any of our lease as of the

Latest Practicable Date. Accordingly, our PRC Legal Advisor and we believe that the failure to register these lease agreements will not have any material adverse effect on our operations and financial position. In order to ensure on-going compliance with the PRC law and regulations relating to the registration of executed lease agreements, we will continue to seek cooperation from the landlords of the leased properties to register executed lease agreements with the relevant PRC government authorities and will adopt a variety of measures to mitigate such regulatory risk in the future.

As of the Latest Practicable Date, one leased property of the above-mentioned leases has not provided title certificate of leased premise mainly because the landlord was not willing to cooperate and provide us with the title certificate. The reasons that the landlord failed to provide us with the relevant title certificate are beyond our control. We have maintained regular and active communications with such landlord regarding the progress of their rectification of the title defect and we have obtained confirmation from all the relevant lessor in which they promised to guarantee our use under the lease agreements. In addition, we have established internal guidelines and enhanced our internal control procedures to improve our evaluation of the newly leased buildings from a compliance perspective, and we will make careful inspections of the title of leased buildings before signing the lease in the future. We will also consult our external legal advisor with regard to reviewing the title certificates and other documents of our new leased buildings in order to ensure ongoing compliance with applicable Chinese laws and regulation. These leased property is mainly used as a warehouse and is not part of BatteroTech Shanghai's main production and operation premises and is highly alternative. As the aforesaid building is mainly used for non-production and non-operating purposes, if the leased property cannot be continued to lease to us due to defect in the right of the leased property, we can promptly find alternative premises. As such, our PRC Legal Advisor and we are of the view that such title defect will not result in any material adverse impact on our production and operation.

As of the Latest Practicable Date, we were not subject to any material claims arising from or in respect of any defect in our leasehold interest in any of our leased properties.

COMPLIANCE AND LEGAL PROCEEDINGS

We may from time to time become a party to various legal, arbitration or administrative proceedings arising in the ordinary course of our business. As of June 30, 2023, there were no litigation, arbitration or administrative proceedings pending or threatened against us or any of the Directors which could have a material and adverse effect on our financial condition or results of operations.

Except for the non-compliance incidents disclosed below, as advised by our PRC Legal Advisor, we had complied with the relevant PRC laws and regulations in all material respects during the Track Record Period and up to the Latest Practicable Date.

Social Insurance and Housing Provident Funds

According to the relevant PRC laws and regulations, we are required to make contributions to the social insurance fund and housing provident fund for the benefit of our employees in China. During the Track Record Period, certain of our PRC subsidiaries did not register for and/or make full contributions to social insurance and housing provident fund in accordance with the Regulations on Administration of Housing Provident Fund《住房公積金 管理條例》and the Social Insurance Law of the PRC 《中華人民共和國社會保險法》. Such non-compliance incidents occurred primarily due to (i) the implementation or interpretation of the PRC laws and regulations by local authorities varies, and our lack of correct understanding of certain administrative personnel handling the social security insurance and housing provident fund contributions at the project companies of the relevant PRC laws and regulations, and (ii) in some cases, certain employees voluntarily made the decision to not make such contributions in lieu of receiving cash payments. We estimate that the aggregate shortfall of social insurance and housing provident fund contributions in 2020, 2021 and 2022 and the six months ended June 30, 2023 amounted to approximately RMB0.9 million, RMB22.1 million, RMB78.1 million and RMB45.8 million, respectively. We have made full provision for such shortfall for each of the year or period during the Track Record Period.

Our PRC Legal Advisor advised us that, pursuant to relevant PRC laws and regulations, if we fail to pay the full amount of social insurance contributions as required, we may be ordered to pay the outstanding social insurance premiums within a prescribed time limit and may be subject to an overdue fine of 0.05% of the delayed payment per day from the date on which the payment is payable. If such payment is not made within the stipulated period, the competent authority may further impose a fine from one to three times the amount of the overdue payment. Our PRC Legal Advisor advised us that, pursuant to relevant PRC laws and regulations, if we fail to pay the full amount of housing provident fund as required, the housing provident fund management center may order us to make the outstanding payment within a prescribed time limit. If the payment is not made within such time limit, an application may be made to the PRC courts for compulsory enforcement. As advised by our PRC Legal Advisor, if we fail to pay the outstanding amount of our social insurance and housing provident fund as requested, the relevant competent government authority might impose penalties on us, the potential amount of which is determined on a case by case basis. However, as advised by our PRC Legal Advisor, as long as we pay the outstanding housing provident fund in full in a timely manner upon receipt of the order of correction of non-compliance from the relevant competent authorities, our risk of being charged overdue fines or penalties is remote.

As advised by our PRC Legal Advisor, the non-compliance of the employee benefit contribution would not have a material adverse impact on our business based on the following grounds:

- (a) We have obtained confirmation via interviews with relevant competent personnel from competent social insurance and housing provident fund authorities including Longwan District Human Resources and Social Security Bureau of Wenzhou City, Longwan District Management Department of Wenzhou Housing Provident Fund Management Centre, Huimin Street Human Resources and Social Security Office of Jiashan County and Jiashan County Management Department of Jiaxing Housing Provident Fund Management Centre, from October 18, 2022 to October 31, 2022, confirming that such authorities will not penalize us;
- (b) We have obtained written confirmations dated from July 10, 2023 to July 28, 2023 from competent social insurance and housing provident fund authorities including Longwan District Human Resources and Social Security Bureau of Wenzhou City, Longwan District Management Department of Wenzhou Housing Provident Fund Management Centre, Huimin Street Human Resources and Social Security Office of Jiashan County and Jiashan County Management Department of Jiaxing Housing Provident Fund Management Centre. These confirmations state, in respect of the relevant periods stated therein, no administrative penalties had been imposed and/or the relevant subsidiary was in compliance with relevant laws and regulations;
- (c) According to the Urgent Notice of the General Office of the Ministry of Human Resources and Social Security on Effectively Implementing the Essence of the Executive Meeting of the State Council and the Measures on the Stable Collection of Social Insurance Contributions which was promulgated on September 21, 2018, local governmental authorities are prohibited from centralized collecting of historical unpaid social insurance premiums and housing provident funds in order not to exert additional burden to the enterprises; and
- (d) Following recent enforcement practice of relevant laws and regulations, no overdue fines or penalties will be imposed on us unless we fail to make up the shortfall relating to social insurance and/or housing provident fund within the prescribed time limit when ordered by the competent authorities. According to the certificates issued by the social insurance and housing provident fund department responsible for the Group's social insurance and housing provident fund, and verified by our PRC Legal Advisor's independent searches, we have not been subject to any social insurance and/or housing fund arrears recovery, rectification orders or penalties by the competent authorities.

We have proactively maintained communication with local government authorities in relation to the implementation and interpretation of the relevant PRC laws and regulations. We will continue to seek and follow their guidances in relation to matters regarding social insurance and housing provident fund.

We have taken the following rectification measures: (i) strengthen legal compliance training to our management team; (ii) enhance our internal control policy to manage our social insurance fund and housing provident fund contributions; and (iii) our human resources staff will prepare monthly reports of salary and contribution amounts, which shall be reviewed by our human resources department head and our finance department head to enforce our internal control policy.

Labor Dispatch

According to the Labor Contract Law of the PRC and the Interim Provisions on Labor Dispatch, the number of dispatched contract workers hired by an employer shall not exceed 10% of the total number of its employees (including both directly hired employees and dispatched contract workers). The employers who fail to comply with the relevant requirements on labor dispatch shall be ordered by the labor administrative authorities to make correction within a stipulated period. Where correction is not made within the stipulated period, the employers may be subject to a penalty ranging from RMB5,000 to RMB10,000 per dispatched worker exceeding the 10% threshold.

During the Track Record Period, the total dispatched contract workers hired by the Company have exceeded 10% of its total number of employees. Specifically, in April 2021, the number of dispatched contract worker hired by the Company was 1,330, accounting for approximately 67.7% of the then total number of its employees. In July 2021, we had proactively and fully rectified such non-compliance incidents by reducing the number of dispatched contract workers to below 10% in the absence of any notice of warning from relevant PRC authorities that requires correction of labor dispatch non-compliance issues within a stipulated period.

Our PRC Legal Advisor is of the opinion that the risk of the Company being penalized for its labor dispatch non-compliance during the Track Record Period is remote, after conducting independent searches and given that such non-compliance incidents during the Track Record Period had been rectified proactively by the Company before receiving any notice of warning that requires the correction within a stipulated period, and we have obtained compliance letters dated from July 10, 2023 to July 21, 2023 from the competent authorities, including Shanghai Public Credit Information Service Center, Longwan District Human Resources and Social Security Bureau of Wenzhou City and Human Resources and Social Security Bureau of Jiashan County, proving that none of us or our subsidiaries had been subject to any labor related administrative order, penalties or other disciplinary actions from relevant PRC authorities in relation to our labor dispatch non-compliance incidents during the Track Record Period.

We have adopted the relevant policies to ensure our use and management of dispatched workers are in compliance with the relevant PRC laws and regulation. For example, we require our human resources department to calculate, on monthly basis, the ratio of dispatched contract workers to ensure it does not exceed 10%. See "– Risk Management and Internal Control."

Certain Permits and Approvals

During the Track Record Period, we did not obtain certain permits or approvals for our projects. The relevant properties are used or planned to be used as production facilities. Due to insufficient understanding and knowledge on the PRC laws and regulations, we were not able to timely complete certain inspections and filings or obtain the relevant permits. More specifically, we did not fully appreciate the exact timing we were legally required to obtain certain permission or complete certain process, particularly for projects with multiple phases. With such lack of clear understanding of the applicable regulations, we commenced the construction work or production activities before the permission is obtained or the verification process is completed. As of the Latest Practicable Date, we had fully rectified all those non-compliances.

Battero Tech Shanghai Project

We were not able to obtain energy-saving review approval in accordance with the Measures for Energy-Saving Review of Fixed Asset Investment Projects (《固定資產投資項目節能審查辦法》) (the "Energy Saving Measures") and other relevant regulations, nor the acceptance check of the constructed supporting environmental protection facilities in accordance with the Regulations on the Administration of Environmental Protection of Construction Projects (《建設項目環境保護管理條例》) (the "Environmental Protection Regulations") and other relevant regulations for BatteroTech Shanghai production facility (the "BatteroTech Shanghai Project") before commencing production in July 2021.

In relation to the energy-saving review approval, according to the Energy Saving Measures, for projects that commenced construction or operation before obtaining the energy saving review approval, the relevant competent authority may require suspension of the construction or operation and rectification within a specific period of time. For projects that fail to rectify within the specific time period or are unable to rectify at all, the relevant competent authority may require such projects to shut down.

The Development and Reform Commission of Shanghai Fengxian District, the competent authority for such matter, confirmed in an interview that (i) there had been no administrative penalties nor pending investigations for BatteroTech Shanghai in relation to energy saving review matters by the authority and (ii) if the Battero Shanghai Project meets the energy-saving review requirements, the authority would issue an energy-saving review approval for the BatteroTech Shanghai Project, in which case it would not impose penalties on BatteroTech Shanghai.

In relation to the acceptance check of the constructed supporting environmental protection facilities, according to the Environmental Protection Regulations, where a project owner, in violation of relevant provisions, puts the construction project into production or use before completing the acceptance check of the constructed supporting environmental protection facilities, the relevant competent authority may order the project owner to take corrective actions within a specific period of time, and may also impose a fine of not less than RMB200,000 but not more than RMB1,000,000.

The Fengxian Branch of Shanghai Ecological Environment Bureau, the competent authority for such matter confirmed in an interview that BatteroTech Shanghai did not receive any administrative penalty for the non-compliance.

Based on the above, our PRC Legal Advisor is of the view that the non-compliance in relation to BatteroTech Shanghai Project's acceptance check of the constructed supporting environmental protection facilities will not have a material adverse impact on our production and business operations.

As of the Latest Practicable Date, we had fully rectified those non-compliance.

Foshan Phase I

We were not able to obtain energy-saving review approval and environmental impact assessment review approval in accordance with the Energy Saving Measures and the Regulations on the Administration of Environmental Protection of Construction Projects (《建 設項目環境保護管理條例》) (the "Environmental Protection Regulations") and other relevant regulations for Foshan Phase I project ("Foshan Phase I"), a project of Guangdong REPT BATTERO, before commencing construction in June 2022.

In relation to the energy saving review, as described above, according to the Energy Saving Measures, for projects that commenced construction or operation before obtaining the energy saving review approval, the relevant competent authority may require suspension of the construction or operation and rectification within a specific period of time. For projects that fail to rectify within the specific time period or are unable to rectify at all, the relevant competent authority may require such project to close down.

The Development and Reform Bureau of Nanhai District of Foshan City, a competent authority for such matter, confirmed in an interview that (i) there has been no administrative penalties nor pending investigations for Guangdong REPT BATTERO in relation to energy saving review matters by the authority, and (ii) the authority has not received any penalty notice from higher authorities in relation to Foshan Phase I in terms of energy saving review matters. In addition, the Development and Reform Bureau of Nanhai District of Foshan City provided a written confirmation that Guangdong REPT BATTERO has not been subject to administrative penalties from the authority for violations of relevant PRC laws and regulations during the Track Record Period.

In relation to the environmental impact assessment review, according to the Environmental Protection Regulations, for projects that commenced construction before obtaining the environmental impact assessment approval, the relevant competent authority may require suspension of the relevant construction or restoration within a specific period of time, and may also impose a fine between 1% to 5% of the total investment amount of such project.

The Nanhai Branch of Foshan Ecological Environment Bureau, the competent authority for such matter, confirmed in an interview that as Foshan Phase I is still in the initial infrastructure stage, (i) the authority will not require environmental impact assessment procedures at this stage, (ii) the authority will not impose any administrative penalties or require suspension of operations on Guangdong REPT BATTERO, and (iii) there has been no administrative penalties nor pending investigations for Guangdong REPT BATTERO in relation to environmental protection matters by the authority.

Based on the above, our PRC Legal Advisor is of the view that the non-compliance in relation to Foshan Phase I's energy-saving review approval and environmental impact assessment matters will not have a material adverse impact on our production and business operations.

As of the Latest Practicable Date, we had fully rectified this non-compliance.

Jiashan Phase I

We were not able to complete the environmental protection, fire safety and construction completion inspection and acceptance process in accordance with the Environmental Protection Regulations, Fire Protection Law of the People's Republic of China (《中華人民共和國消防法》) (the "Fire Protection Law"), Regulations on Quality Management of Construction Works (《建設工程質量管理條例》) (the "Quality Management Regulations") and other relevant regulations for phase I of Jiashan facility project ("Jiashan Phase I"), a project of BatteroTech Jiashan, before commencing production in June 2022.

- In relation to environmental protection inspection and acceptance processes, according to the Environmental Protection Regulations, production facilities are required to complete relevant environmental protection inspection and acceptance processes before commencing production. For projects that commenced production before completing the environmental protection inspection and acceptance processes, the relevant competent authority may require rectification within a period of time and may impose a fine between RMB200,000 to RMB1 million. For projects that fail to rectify within the specified time period, the relevant competent authority may impose a fine between RMB1 million and RMB2 million. If the project results in significant damage to the environment or ecosystem, the relevant competent authority may suspend the operation or production of such project. As of the Latest Practicable Date, we had completed the environmental protection inspection and acceptance process in accordance with relevant laws and regulations and fully rectified this non-compliance.
- In relation to fire protection inspection and acceptance processes, according to the Fire Protection Law, projects that are subject to fire protection inspection and acceptance processes according to PRC law are required to complete fire protection inspection and acceptance processes before commencing operation. For projects that commenced operations before passing the fire protection inspection and acceptance, the relevant competent authorities may require suspension of construction, operation or production and may impose a fine between RMB30,000 to RMB300,000. Before commencement of construction, we had also taken relevant measures to ensure the fire safety in Jiashan Phase I. We established a fire emergency response team with the Jiashan Fire Department, which provides training to us on a regular basis. In addition, we conduct fire inspection and patrol on a regular basis and we keep inspection records, thus to eliminate potential fire hazards in a timely manner. We have also established a factory-level fire department and a team-level emergency response team to ensure the safe production of our Jiashan Phase I facility. As of the Latest Practicable Date, this non-compliance has been fully rectified.
- In relation to construction completion inspection and acceptance processes, according to the Quality Management Regulations, construction projects are required to complete construction completion inspection and acceptance processes. For projects put into operations before completing construction completion inspection and acceptance processes, the relevant competent authorities may require rectification and may impose a fine between 2% to 4% of the contract value of such

construction project. The maximum potential penalties which may be imposed on us for failing to complete construction completion inspection and acceptance processes for Jiashan Phase I is RMB31 million.

During the Track Record Period, BatteroTech Jiashan completed construction inspection and acceptance for 496,647.68 sq.m. of Jiashan Phase I, but did not obtain the property ownership certificates. There remained three property with a total size of 1,396.39 sq.m., including a warehouse, a storage tank and a garbage chamber, the construction approval of which were not obtained during the Track Record Period. Such non-compliance was primarily due to the insufficient understanding and knowledge on the relevant requirements under the PRC laws and regulations. For the storage tank and garbage chamber, the Company inadvertently believed that these two building did not constitute separate properties, and thus no construction approval would be required before construction. For the warehouse, the Company misunderstood that they could commence the construction in parallel with the process of application for the approval due to internal miscommunication. As a result, those three properties did not complete the construction inspection and acceptance and did not obtained the property ownership certificate during the Track Record Period. For the garbage chamber, BatteroTech Jiashan has dismantled it as a whole as of the Latest Practicable Date. The Management Committee of Jiashan Economic and Technological Development Zone, as the relevant competent authority for construction completion inspection and acceptance matters, have confirmed in an interview dated June 26, 2023 that it accepted the rectification measures of BatteroTech Jiashan and confirmed that it will not impose any administrative penalty on BatteroTech Jiashan due to the above non-compliance. In addition, Jiashan County Housing and Urban-Rural Development Bureau, as the competent authority, confirmed in writing that BatteroTech Jiashan has not been subject to any administrative penalties in relation to construction completion inspection and acceptance matters from the relevant authorities during the Track Record Period. As of the Latest Practicable Date, BatteroTech Jiashan had obtained the corresponding property ownership certificates, and fully rectified this noncompliance.

The Jiashan facility project was initially divided into two phases as Phase I and Phase II which shared the same land and were managed by BatteroTech Jiashan. The Phase III of Jiashan facility was separated from and did not share land with Phase I and Phase II of Jiashan facility, which was managed by BatteroTech Jiaxing, a wholly owned subsidiary of BatteroTech Jiashan. The Jiashan Branch of Jiaxing Ecological and Environmental Bureau and the Planning and Construction Bureau of the Management Committee of Jiashan Economic and Technological Development Zone, the relevant competent authorities for environmental protection, fire safety and construction completion inspection and acceptance matters, had confirmed in interviews that (i) Jiashan Phase I was allowed to apply for environmental protection, fire protection and construction completion inspection and acceptance after the completion of construction of the both Jiashan Phase I and II, and (ii) the competent authorities would not impose any administrative penalty on BatteroTech Jiashan or require BatteroTech Jiashan to suspend production and operation. In addition, the Jiashan Branch of Jiaxing Ecological Environmental Bureau and Jiashan County Housing and Urban-Rural Development

Bureau confirmed in writing that BatteroTech Jiashan had not been subject to any administrative penalties in relation to environmental protection, fire protection and construction completion inspection and acceptance matters from the relevant authorities during the Track Record Period.

Based on the above, our PRC Legal Advisor is of the view that, the historical non-compliance in relation to Jiashan Phase I's environmental protection, fire protection and construction completion inspection and acceptance matter will not have a material adverse impact on our production and business operations.

As of the Latest Practicable Date, we had fully rectified those non-compliance.

Jiashan 2GWh Project

We were not able to obtain the approval of environmental impact evaluation in accordance with the Environmental Protection Regulations and other relevant regulations for a project of BatteroTech Jiashan primarily for R&D purpose with a planned annual production capacity of 2GWh ("Jiashan 2GWh Project") before commencing construction in May 2023.

In relation to the approval of environmental impact evaluation, according to the Environmental Protection Regulations, where a project owner, in violation of relevant provisions, commences the construction of a project without submitting for approval its environmental impact report or report form in accordance with the law, the relevant competent authority may order the project owner to cease construction, and according to the circumstances of violation of law and damage, impose a fine of not less than 1% but not more than 5% of the total investment of the construction project on the project owner, and order it to restore to the original state.

The Jiashan Branch of Jiaxing Ecological Environment Bureau confirmed in writing that BatteroTech Jiashan has not been subject to any administrative penalties in relation to environment protection matters from the relevant authorities during the Track Record Period. In addition, before commencing construction, BatteroTech Jiashan had obtained the "construction after obtaining the land" approval from Management Committee of Jiashan Economic and Technological Development Zone, under which the BatteroTech Jiashan obtained other construction related approval and acceptance in a short period before construction.

Based on the above, our PRC Legal Advisor is of the view that the non-compliance in relation to Jiashan 2GWh Project's environmental impact evaluation will not have a material adverse impact on our production and business operations.

As of the Latest Practicable Date, we had fully rectified this non-compliance.

Based on the foregoing, our Directors are of the view that the non-compliance incidents relating to BatteroTech Shanghai Project, Foshan Phase I, Jiashan Phase I and Jiashan 2GWh Project will not have a material adverse effect on our production and business operations. Our

Directors confirm that during the Track Record Period and up to the Latest Practicable Date, we have not experienced any events or complaints that would have a material adverse effect on our production and business operations.

Our Rectification Measures

In order to ensure strict compliance of PRC laws and regulation in the future and further strengthen our internal control system regarding construction work, we have taken some measures to ensure on-going compliance. We have established internal procedures which aims to ensure that our subsidiaries will obtain all necessary permits, licenses and regulatory approvals prior to commencing any construction work in the future. We have designated personnel responsible for obtaining relevant permits, licenses and approvals for property development and they are required to obtain internal approval before undertaking any construction work for new projects. In order to avoid any unapproved commencement of construction works, we will designate staff members to inspect our construction site on a regular basis to prevent commencement of construction work before obtaining all necessary permits. They will also conduct evaluation of any issue detected and implement appropriate measures for rectification. We believe such measures are adequate and effective. In the future, we will obtain all necessary permits, licenses and regulatory approvals prior to commencing production and/or construction work for our projects. In particular, we have established internal guidelines and enhanced our internal control procedures to improve our evaluation of our new projects, and we will make careful inspections before commencing production and/or construction work in the future. We have engaged four certified public accountants to work as assistant to the CFO, head of accounting, head of internal audit, and expense accountant, respectively. We have also hired an internal control counsel to assist with internal control matters. We will also consult our external legal advisor with regard to reviewing the necessary permits, licenses and regulatory approvals for our projects in order to ensure compliance with applicable Chinese laws and regulation. In addition, we will conduct feasibility studies which specifically give regards to local laws and regulations for any future overseas projects.

SUITABILITY

As of the Latest Practicable Date, our Directors confirm that we had not been subject to any fine, request for suspension of production or confiscation of any income or products from competent authorities with respect to such non-compliance incidents disclosed above.

Having considered the facts and circumstances leading to the non-compliance incidents disclosed in this prospectus, the advice given by our PRC Legal Advisor, the relevant precautionary measures we took, the relevant rectifications made and being made, and on-going compliance measures mentioned above, our Directors are of the view that the non-compliance incidents will not have a material adverse impact on our business operations or financial condition as a whole.

After considering the above precautionary and rectification measures already taken and being taken by our Group, our business model and operation scale, our Directors are satisfied that our internal control system is adequate and effective for our current operation and consider that the non-compliance incidents do not have any material impact on the suitability of our Directors under Rules 3.08 and 3.09 of the Listing Rules and our suitability for listing under Rule 8.04 of the Listing Rules.

The Joint Sponsors have conducted due diligence on the enhanced internal control measures in relation to its non-compliance incidents, including in particular discussing with the management of the Company and the internal control consultant of the Company with a view to understanding the implementation of such measures and specifically how each of such non-compliance incidents is addressed on a control level and, reviewing the relevant internal control policies. Based on the foregoing, and our Directors' confirmation that we have not identified recurrence of such non-compliance incidents since the implementation of the relevant measures, nothing has come to the attention of the Joint Sponsors that would lead them to cast doubts on the Directors' views on the effectiveness and adequateness of the enhanced internal measures.

Based on (i) as confirmed by our Directors and based on the Joint Sponsors' reasonable due diligence, the non-compliance incidents did not involve any fraudulent misconduct, dishonesty or corrupt conduct on the part of our Directors that could impugn on their character, integrity or competence; (ii) the willingness and commitment of our Directors in rectifying the non-compliance incidents as noted by the Joint Sponsors since they started working with the Company for the preparation of the proposed Listing in early 2022; (iii) the effective adoption and implementation of enhanced internal control measures as discussed above and (iv) our Directors having attended directors' training in the course of preparing for the proposed Listing and consulting professional advisers to become familiar with the applicable legal requirements and taking an active interest in rectifying the non-compliances and ensuring on-going compliance after the Listing, nothing has come to the attention of the Joint Sponsors that would lead them to cast doubts on the suitability of our Directors in the context of Rules 3.08 and 3.09 of the Listing Rules.

SEASONALITY

According to the F&S Report, the sales of EVs in China exhibit noticeable seasonality, and this phenomenon can be attributed to various factors, including seasonal demand fluctuations, policy influences, holidays, and climate conditions, among others. The proportion of EV sales in China tends to be higher in the second half of the year compared to the first half. Specifically, from 2018 to 2022, the proportion of new energy vehicle sales in the first half of the year averaged less than 40% of the annual total, while the second half, especially the fourth quarter, is the peak season for EV sales, according to F&S Report. There are many reasons behind the seasonality, including a higher number of holidays in the fourth quarter, with many people choosing to purchase cars during this period to use them for holiday traveling. Additionally, Chinese automotive dealers and manufacturers typically employ various measures, including promotional activities, to achieve their annual sales targets before the year-end, thereby boosting sales. As affected by seasonality, the sales volume of our EV battery

products in the first half of the year were generally lower than that in the second half of the year. See "Risk Factors - Our business is exposed to the supply-demand dynamics in the lithium-ion battery industry, and thus is affected by market demand for the end products where our batteries are used."

COMPETITION

The lithium-ion battery market in China is highly competitive and concentrated, particularly the EV battery market, and we expect that the competition will be even more intense in the future. According to the F&S Report, the top five EV battery manufacturers accounted for approximately 85.3% of total EV battery installation volume in China in 2022, with the largest EV battery manufacturer accounted for 48.2% of the total EV battery annual installations in China in 2022. ESS market is still at the initial stage of development. Comparing to the annual installations of 294.6 GWh in EV battery market in 2022 in China, ESS battery only achieved annual installations of 22.7 GWh in 2022. According to the F&S Report, the top five China-based ESS battery manufacturers accounted for approximately 61.3% of the global total ESS battery installation volume in 2022. We generally compete with other large scale lithium-ion battery manufacturers. According to the F&S Report, the primary competitive factors in our markets are: product safety, technological innovation, product performance and price, industrial chain resource integration capability, mass production capabilities, customer service and support and corporate reputation. We believe that positive factors pertaining to our competitive position include R&D capabilities, resource integration capability along industrial chain, precise consumer targeting and product defining capabilities. See "Industry Overview."

To distinguish ourselves from our competitors, we are committed to the improvement of product performance and technology development with strategies in cooperation with our major customers. Such approach enriches our R&D capabilities and capabilities to tailor our lithium-ion batteries to cater to the evolving needs of our major customers. With our leading technology in product safety and quality as well as supply chain management, we continue to bring innovations in lithium-ion battery manufacturing, and deliver differentiated and high quality products, which position us favorably in the competitive environment and will continue to play a crucial part in our future competition.

AWARDS AND ACHIEVEMENTS

The table below sets forth some of our recent major awards and achievements.

Awarded Project	Award Name	Awarding Institution	Award year		
_	Nation-level Green and Low-carbon Factory 2022	Industry and Information Technology Department of Zhejiang Province	2023		
_	China Energy Storage Industry Best Energy Storage Battery Supplier Award 2022	China International Energy Storage Conference and China Energy Storage Website	2022		
_	China PV, ES and Charging Industry Energy Storage Battery Brand 2022	China Wind Energy, PV and Energy Storage Website	2022		
Zhejiang provincial green low-carbon industrial parks and factories in 2021	Zhejiang Provincial Green Low Carbon Factory in 2021	Economy and Information Technology Department of Zhejiang	2021		
Provincial-level high- tech enterprise R&D center	Zhejiang Rui Pu energy lithium-ion battery and system high-tech enterprise R&D center	Science Technology Department of Zhejiang Province	2021		

Awarded Project	Award Name	Awarding Institution	Award year
The second batch of "waste-free factories" of Zhejiang Province in 2021	The second batch of "waste-free factories" of Zhejiang Province in 2021	Ecology and Environment Department of Zhejiang Province	2021
_	Bronze medal for corporate social responsibility	EcoVadis	2021
Digital workshop of Zhejiang Province in 2020	Digital workshop of Zhejiang Province in 2020	Economy and Information Technology Department of Zhejiang	2020
Leading Innovation and Entrepreneurship Team of Zhejiang Province in 2020	Leading Innovation and Entrepreneurship Team of Zhejiang Province in 2020	Science Technology Department of Zhejiang Province	2020

In June 2023, the Global Battery Alliance officially accepted the Company as one of its members. The Global Battery Alliance was established by World Economic Forum in 2017 as the first world-wide battery association, which consists of more than 140 enterprises, government and non-government organizations and other entities, covering every aspect of the battery industry and taking actions in area such as Environmental, Social and Governance and cyclic economy. In July 2023, the Carbon Neutrality Committee of China Energy Conservation Association accepted the Company as one of its members. The Carbon Neutrality Committee of China Energy Conservation Association, which is a professional organization serving governments, enterprises and research institutes to participate in the carbon market.

ENVIRONMENTAL, SOCIAL AND GOVERNANCE MATTERS

Metrics and Targets on Environmental, Social and Climate-related Risks

In order to better assess and manage our environmental, social and climate risks, we have set the following emission targets:

- Greenhouse gas emission reduction target: From 2023 until the end of 2025, we strive to reduce greenhouse gas emissions per unit of products. Our greenhouse gas emission level in 2020, 2021 and 2022 were 26.0 thousand tons per GWh, 25.3 thousand tons per GWh and 18.5 thousand tons per GWh, respectively. We aim to reduce our greenhouse gas emission per unit of battery products by 5% by end of each year of 2023, 2024 and 2025.
- Waste treatment target: We discharged waste per unit of our battery products of 834.3 ton per GWh in 2020, 731.8 ton per GWh in 2021 and 621.2 ton per GWh in 2022. We strive to maintain the waste recycling rate at over 99% rate going forward. Our waste recycling rates in 2020, 2021 and 2022 were 99.7%, 97.6% and 99.0%, respectively. We aim to reduce our waste per unit of battery products by 2% by end of each year of 2023, 2024 and 2025.
- Wastewater and exhaust gas reduction emission targets: We are dedicated to achieving the discharge of wastewater and exhaust gas in fully compliance with the applicable standards. In 2022, we discharged 9,580.5 tons of wastewater, but we recorded nil discharge of wastewater in 2020 and 2021. We emitted 51.9 million cubic meters per GWh, 25.3 million cubic meters per GWh and 41.5 million cubic meters per GWh of exhaust gas in 2020, 2021 and 2022, respectively. The exhaust gas emitted decrease from 2020 to 2021, primarily due to the technical improvement, such natural gas boiler reforming, which reduced the unit exhaust gas emission. The increase in wastewater discharged and exhaust gas emitted per GWh in 2022 was primarily due to the rapid increase in our production capacity in 2022, which exceeded our then limited capacity to recycle the wastewater and exhaust gas. We will strive to increase our capacity to recycle the wastewater discharged and exhaust gas emitted from our production processes. We aim to reduce wastewater and exhaust gas emission per unit of products, and we plan to further increase our recycling rate on wastewater and exhaust gas going forward. We aim to reduce our wastewater and exhaust gas emission per unit of battery products by 2% by end of each year of 2023, 2024 and 2025.

According to Frost & Sullivan, our pollutant emissions are in line with EV and ESS battery industry average, and such metrics and measurements are in line with the industry norm. For example, based on the publicly available information, the greenhouse gas emission level of CATL and CALB in 2022 was 10.5 thousand tons of CO₂ equivalents per GWh and 28.4 thousand tons of CO₂ equivalents per GWh, respectively. The CATL's recycling rate of general industrial solid waste was 99.9%.

In 2020, 2021 and 2022 and the six months ended June 30, 2022 and 2023, the costs we incurred in complying with the requirements of the relevant environmental laws and regulations and our expenditures related to environmental protection amounted to approximately RMB19.2 million, RMB10.3 million, RMB27.1 million, RMB14.4 million and RMB33.5 million, respectively. We expect that our cost of complying with relevant environmental laws and regulations will increase as we expand our business.

Environmental Protection and Management Measures

We are dedicated to creating a long-lasting and positive environmental, social, and governance impact on our customers, suppliers and the communities that our operations may impact. Our efforts and achievements include the following:

Waste Management

To reduce waste emissions, we are committed to recycling of wastes and using low-polluting raw materials wherever possible. We also conduct tests on wastewater and gas emissions on a regular basis.

In 2020, we obtained the "Environmental Management System" certification from Beijing Xinjiyuan Certification Co., Ltd. and we have been continuously holding such certification since then. We have established and operated an environmental management system in accordance with the requirements of the ISO14001 standard to identify and control environmental management risks and to continuously improve our environmental management performance.

We manage and control the process of collection, storage, and transfer of waste, in accordance with the relevant PRC laws and regulations. Our management department will collect, store and inspect hazardous waste material regularly until it is transferred to a qualified waste disposal unit for further processing. We abide by the requirements for discharge as adopted in laws and regulations. Our plants are equipped with different equipment or systems for recycling and processing exhaust gas. The exhaust gas is recycled and reused, while those which cannot be recycled, in strict compliance with the "Emission Standard for Pollutants for Battery Industry" (《電池工業污染物排放標準》), are discharged when emission standards are met after effective treatment.

We conduct regular training on environmental protection to enhance the environmental awareness of our employees. We have developed contingency plans for environmental emergencies and organize regular staff drills to ensure that waste will not escape into the environment under special circumstances.

Carbon emission management

We are committed to achieving the carbon peaking and carbon neutral goals. We are committed to building a green and low-carbon factory to minimize the impact of our manufacturing operations on the environment. We have established and operated an energy management system in accordance with the GB/T23331-2020 standard, ISO 50001:2018 ISO5001 standard, and other related standards. We have adopted a series of measures such as technology and management to continuously reduce energy consumption and carbon emissions in the process of manufacturing operations. We have obtained the energy management system certification in 2021 from BCC Inc. which was a certification company established in 1994 and approved by Certification and Accreditation Administration of the People's Republic of China, and continue to hold the energy management system certification. We actively implement the concept of eco-design in our production. In terms of product design, we have optimized the selection of raw materials, the production process, the use of packaging materials, and the use of energy resources, and have reduced the use of toxic and hazardous substances to meet the requirements of eco-design evaluation.

In addition, we actively introduce green design concepts and design green products with a low carbon footprint.

We purchase energy-efficient power equipment and actively encourage the recycling of surplus energy and excess pressure to reduce the energy consumption in our production systems. We continuously conduct energy-saving reviews, reducing the energy consumption in the production system through management measures. We have built in the use of solar energy to supplement/replace grid electricity use. For example, we have built photovoltaic power plants, surplus heat recycling systems, battery charging and discharging performance testing grid feedback system and other energy saving systems. In particular, we managed to generate appropriately 2,610 MWh electricity in 2022 by our photovoltaic power plants, saving energy equivalent to approximately 1,044 ton standard coal⁽¹⁾.

We strictly abide by the emission permit system and is in compliance with the relevant environmental assessment and industry standards. The relevant treatment facilities and equipment are managed under the responsibility of dedicated personnel, who are professionally trained and qualified to ensure the normal operation of environmental protection facilities and equipment. We monitor the main pollutants of boiler flue gas on a monthly basis. General organic emissions, noise, particulates, gas emissions and liquid waste emissions are monitored according to the relevant monitoring frequency requirements as required under the Regulation on the Administration of Permitting of Pollutant Discharges (《排污許可管理條例》). The monitoring data will be used as a basis for continuous improvement in environmental protection, and the relevant data will be made public on the provincial website for social supervision.

⁽¹⁾ calculating based on that 1 KWh electricity equals to 0.4 kg standard coal.

Our manufacturing operations are subject to relevant environmental laws and regulations in the PRC. The environmental protection inspection department of the local government conducts regular inspections on the Company's environmental protection. Our PRC Legal Advisor advised us that, from during the Track Record Period and up to the Latest Practicable Date, we have not been subject to significant penalties by the governmental authorities for non-compliance with the applicable PRC environmental laws and regulations.

Sustainable Supply Chain Management Policy

We actively promote the construction of green supply chains. Taking advantage of self-generated products, we establish green supply chains, and actively influence suppliers to improve the environmental friendliness of products and reduce carbon emission. In response to the national "dual carbon" goals, we set carbon reduction targets to increase the proportion of renewable energy use.

Our ESG-Related Accreditations

We have obtained various ESG-related accreditations including:

- The ISO14001 Environmental Management System Certification certified by Beijing Xinjiyuan Certification Co., Ltd.;
- The ISO45001 Occupational Health and Safety Management System Certification certified by Beijing Xinjiyuan Certification Co., Ltd.;
- The IECQ QC 080000 Hazardous Substance Management System Certification certified by Shanghai NQA Certification Co., Ltd.; and
- The ISO50001 energy management certification certified by BCC Inc.

Occupational Health and Safety

We have well-established quality management, environmental management, occupational health and safety management and energy management systems, and have obtained certifications from third-party certification institutions.

Our operations are subject to the relevant PRC laws and regulations relating to employees' health and safety. We are committed to complying with PRC regulatory requirements, preventing and reducing hazards and risks that may cause damage to employees' health or company's property, and ensuring the health and safety of our employees and surrounding communities. During the Track Record Period and up to the Latest Practicable Date, we have not had any significant accidents during our operations, and we are not aware of any material personal or property damage claim related to health and occupational safety.

In order to ensure that our operations comply with applicable laws and regulations, we have established and improved a series of policies and procedures on health and work safety, including safety production responsibility system, equipment safety management, high-risk operations, management of hazardous chemicals, accident and emergency, hierarchical management and control of safety risk, and hidden danger investigation and management, in accordance with relevant national laws and regulations and GB/T45001 standards.

In order to improve our employees' awareness of safe operations, we implement the concept of occupational health and safety throughout the entire production process, which effectively reduces non-compliant operation. We have passed the certification review conducted by a third-party institution for our occupational health and safety management system, and thus continue to hold the certificate of the occupational health and safety management system granted by Beijing Xinjiyuan Certification Co., Ltd. in 2020. We have carried out self-assessment and external review for safety production standardization of enterprises as required, and have held a level III safety production standardization certificate.

LICENSES, PERMITS AND APPROVALS

Our Directors, as advised by our PRC Legal Advisor, confirmed that, we have obtained all necessary licenses, permits and approvals for conducting operating activities are important to our operations, and such licenses, permits and approvals are still valid as of the Latest Practicable Date.

INSURANCE

As of the Latest Practicable Date, we believe that our insurance coverage is in line with the industry practice and adequate to cover our key assets, facilities and liabilities, including but not limited to all property related risks insurance, cargo transportation appointment insurance, employer liability insurance and product liability insurance. We procured insurance policies by type and amount that we consider sufficient, and evaluated such insurance policies from time to time based on our past experience, changes in production and industry developments.

We are committed to minimizing the risks of product liability claims, warranty claims and product recalls through stringent quality control. In addition, in the event that one or more of our suppliers is determined to be liable (in whole or in part), we will assess the compensation or contributions sought from the relevant suppliers (if applicable) in accordance with the terms and conditions of the supply contracts entered into with the relevant suppliers, taking into account various commercial considerations, including but not limited to the amount sought, the financial ability of the relevant supplier and the risk of interruption in the supply of our products to our customers as a result of claims for compensation or contributions that may be made by us. See "Risk Factors – We may be involved in product liability claims, and our product liability insurance may not be sufficient to cover potential liability from product liability claims."

EMPLOYEES

We believe that our long-term growth depends on the expertise, experience and development of our employees. Our human resources department is responsible for recruiting, managing and training our employees. We recruit employees primarily through referrals, headhunters, recruitment websites and on-campus recruitment. We provide training programs to our employees, including new hire training for new employees and continuing technical training for our production and R&D personnel to enhance their skill and knowledge. We take measures to promote equal opportunities, anti-discrimination, and diversity among employees.

As of June 30, 2023, we had 12,096 full-time employees. Generally, we enter into labor contracts with our employees. Substantially all of our employees were in China. The table below sets forth the number of our employees by function as of June 30, 2023.

_	Number of employees	Percent of total
Sales and marketing	153	1.3%
Production	7,893	65.3%
Quality control	995	8.2%
Administrative	98	0.8%
Finance	58	0.5%
R&D	2,120	17.5%
Management	153	1.3%
Procurement	67	0.6%
Warehousing and logistics	559	4.6%
Total	12,096	100.0%

Our Directors consider that our Group has maintained a good relationship with our employees and is expected to remain amicable in the future. During the Track Record Period and up to the Latest Practicable Date, there was no incident of disruption of work which had an adverse impact on our operation, or no material dispute between our Group and our employees. During the Track Record Period and up to the Latest Practicable Date, we did not experience any material labor disputes or strikes which may have a material and adverse effect on our business, financial condition or results of operations.

RISK MANAGEMENT AND INTERNAL CONTROL

We are exposed to various risks during our business operations. We have established risk management systems consisting of appropriate policies and procedures, and we continue to improve these systems. We have adopted, among other things, the following risk management measures: (i) our Board of Directors is responsible for monitoring our internal control system, reviewing its effectiveness, and maintaining our risk at an appropriate and effective level. A review of our risk management and internal control system has been conducted and will be

conducted at least annually, which will include a review of all material controls, including financial, operational and compliance controls; (ii) our audit department is responsible for the evaluation of the risks faced by us on an annual basis, and prepares a risk assessment report based on the evaluation results and submits it to the audit committee and the Board of Directors for approval; (iii) we require all departments to proactively identify the risks they face and various internal and external factors that affect the occurrence of the risks; (iv) we will monitor sanctions related risks in our course of business and will use our best endeavors to ensure that we do not sell our products to any entities subject to economic sanctions; and (v) we will engage external professional advisors, where necessary, and work with our internal audit and legal team to conduct regular review to ensure the effectiveness of all registrations, licences, permits, filings and approvals.

We have engaged an independent internal control consultant to help identify and advise on mitigating risks relating to our operation. During the review by our independent internal control consultant, certain deficiencies were identified based on sample review and we have adopted the appropriate internal control measures to improve such deficiencies. In particular, the internal control consultant had identified that we did not have formal written policies and procedures which provided clear guidance on the selection, management and compliance of dispatched workers. To rectify such deficiencies, we have adopted the relevant policies to ensure our use and management of dispatched workers are in compliance with the relevant PRC law. For example, our human resources department keeps monthly record of the number of dispatched contract workers to ensure that the number of dispatched contract workers do not exceed 10% of the total number of our employees.

We had adopted additional internal control measures to comply with the Listing Rules. Except as described in the above, we are not aware of any material internal control weaknesses or incidents during the Track Record Period and up to the Latest Practicable Date.

We are committed to establishing and maintaining risk management and internal control systems. We have adopted and implemented a comprehensive risk management policy encompassing risks that may arise in R&D, procurement management, production management, sales management, and the construction of new projects. Our risk management and internal control systems also cover the general functional operations such as human resources, financial management, asset management, warehousing and logistics management, information system management and corporate governance as well as decision-making processes. Meanwhile, we are committed to supervising and evaluating the effectiveness of risk management and internal control system to ensure that the system is rectified and effectively controlled as our business develops.

We have established a professional internal control team, which is responsible for establishing risk management and internal control systems, conducting internal audit and providing internal control consultation. As of June 30, 2023, the members of our internal control management team have an average of more than five years of relevant work experience, and hold relevant professional certificates.

We pursue a zero-tolerance policy towards bribery, corruption, extortion and embezzlement. We have adopted internal procedures that contain relevant requirements for confidentiality, integrity, conflicts of interest and other guidelines on the code of behaviors. We also provide our employees with education in respect of anti-bribery and anti-corruption through various channels such as integrity training at the same time publicizing the integrity regulations to our suppliers. We also designated responsible departments to monitor the compliance of above internal procedures. For example, we have put in place a whistle-blowing channel where external suppliers, employees and other relevant parties can file complaint or report violation acts. When receiving whistle-blowing or internal report of relevant incidents, we will initiate the investigation procedures and engage external professional parties if necessary. Our Directors confirmed that during the Track Record Period and up to the Latest Practicable Date, we did not encounter any incidents of breaches of our anti-corruption, anti-bribery and anti-money laundering policies and procedures.

To ensure the quality, efficiency, compliance and transparency of bidding and procurement of new projects, we have set up a team of bidding evaluation personnel covering professional technology and economics to participate in the selection of suppliers in the bidding and procurement process. At the same time, we have established a supervision mechanism for the bidding and procurement process, supervised by internal control team to impose control on compliance in the process of reviewing potential candidates' qualifications and bidding document and in the tender process, providing consulting services to business activities on bidding and procurement risks.

The following discussion and analysis of our financial condition and results of operations should be read in conjunction with our financial statements and notes included in "Appendix I – Accountants' Report." The financial information as set out in the Accountants' Report incorporates the financial statements of the Company during the Track Record Period. You should read the whole Accountants' Report and not rely merely on the information in this section. For the purpose of this section, unless the context otherwise requires, references to 2020, 2021 and 2022 refer to our financial years ended December 31 of such years.

The following discussion and analysis contain forward-looking statements that involve risks and uncertainties. These statements are based on assumptions and analyses made by us in light of our experience and perception of historical trends, current conditions and expected future developments, as well as other factors we believe are appropriate under the circumstances. You should not place undue reliance on any such statements. Our actual future results and timing of selected events could differ materially from those anticipated in these forward-looking statements as a result of various factors, including those set forth under "Risk Factors," "Forward-Looking Statements" and elsewhere in this prospectus.

OVERVIEW

We are a lithium-ion battery manufacturer in China. We focus on the R&D, production and sales of EV and ESS lithium-ion battery products including battery cells, modules and packs (including battery boxes, battery racks and energy storage containers for ESS packs). Established in October 2017, we achieved bulk delivery for lithium-ion batteries in April 2019. Our EV battery products include LFP battery products and ternary lithium battery products used in various types of passenger vehicles, commercial vehicles and special vehicles. Our ESS battery products are LFP battery products for a broad range of application in household, commercial and industrial energy storage. According to the F&S Report, in the six months ended June 30, 2023, we were the tenth largest lithium-ion battery manufacturer globally in terms of annual installations for new energy application, the sixth largest in China in terms of global annual installations, and the fourth largest globally in terms of global ESS battery installations.

During the Track Record Period, we achieved significant growth. Our total revenue increased significantly from RMB907.0 million in 2020 to RMB2,109.1 million in 2021, and further to RMB14,647.8 million in 2022, representing a CAGR of 301.9%. Our total revenue increased by 64.2% from RMB4,016.6 million for the six months ended June 30, 2022 to RMB6,594.8 million for the six months ended June 30, 2023. We sold 1.55GWh, 3.30GWh and 16.61GWh of our battery products in 2020, 2021 and 2022, respectively, representing a CAGR of 227.4%. For the six months ended June 30, 2022 and 2023, we sold 4.70GWh and 7.77GWh of our battery products, respectively.

SIGNIFICANT FACTORS AFFECTING OUR RESULTS OF OPERATIONS

End Markets that We Serve and Fluctuation in Customer Demand

We provide battery products that are used for EVs and ESSs. Accordingly, our results of operations have been and are expected to continue to be affected by downstream demand for EVs and ESSs. Strong growths in China's EV market and EV battery annual installations, as well as the global ESS market, were major drivers for our growth during the Track Record Period, and are expected to continue to drive our growth in the future.

Factors such as purchase price, charging time, driving range, safety and battery life are critical to customer demand for EVs. In addition, the demand for EVs is also supported by favorable government regulations and policies. Driven by various favorable factors, the market demand for EVs have grown significantly in recent years. According to the F&S Report, the sales volume of EVs in China increased from approximately 777 thousand units in 2017 to approximately 6,883 thousand units in 2022, representing a CAGR of 54.7%. The EV battery annual installations in China grew along with the increase in the sales volume of EVs, which increased from 36.1GWh in 2017 to 294.6GWh in 2022, representing a CAGR of 52.2%. According to the same source, China's EV in terms of sales volume and EV battery annual installations will further grow at a CAGR of 21.3% and 41.1%, respectively, from 2022 to 2027.

The strong demands for our EV battery products could provide us with stronger bargaining power and help us to become profitable. According to the F&S Report, there has been an undersupply of EV battery products in recent years and the markets of EV battery products still have great potential of increase in the future. To capture sales opportunities brought by such undersupply, we have been expanding and will continue to expand our EV battery production capacity and output. Higher margins are typically associated with the economies of scale from higher utilization of our production capacity to meet growing customer demands. Our ability to price our products is also substantially affected by the prevailing market trend.

The demand for ESS battery products is affected by various factors such as policies that promote renewable power generation and energy storage adoption, the cost of renewable energy, and the cost of corresponding energy storage system. According to the F&S Report, the global ESS battery annual installations increased from 2.4GWh in 2017 to 119.3GWh in 2022, representing a CAGR of 121.4%. According to the same source, the global ESS battery annual installations will further grow at a CAGR of 53.7% from 2022 to 2027. Any given long-term contracts for ESS battery products with large volume might also affect our overall profitability within a short period of time to the extent that we are not able to timely adjust our selling prices to reflect, among others, fluctuations in raw materials prices.

Expansion and Management of Production Capacity and Improvement of Efficiency

Growth in our revenue and market share depends to a large extent on our ability to expand our production capacity to meet growing demand. In order to meet growing customer demand for our products, we have significantly increased our production capacity and output in the past few years, and have expanded, trained and managed our workforce along with the increase in our production capacity. As of June 30, 2023, our designed annual production capacity reached 35.2GWh. We expect our designed annual production capacity to reach 62GWh by 2023. See "Business – Production – Existing production Facilities" and "Business – Production – Planned Production Facilities." Separately, as we expand our production capacity, we typically experience a production ramp-up period before we can reach the optimal utilization rate. During ramp-up period, we would record higher unit manufacturing and direct labor costs. As such, as we continue our rapid expansion plan, our profitability can be affected. However, as products manufactured at these new production lines during the ramp-up period will account for a lesser proportion of our overall production output, the negative impact of the ramp-up period of those new production lines on our profitability will be less pronounced going forward as compared with the Track Record Period.

The ability to manage production ramp-up, maintain and improve our production efficiency also affects our profitability and results of operations. We have taken several initiatives in recent years to improve our production efficiency, including (i) developing new production technologies, (ii) installing advanced equipment and machinery, (iii) optimizing the production processes and techniques. Our ability to rapidly implement new technologies and improve manufacturing processes gives us the flexibility to optimize the use of our production lines. We have also been able to shorten the period we need to reach the optimal utilization rate from the commencement of production at a new production line since our inception. See "Business - Production - Existing Production Facilities." In addition, we have improved our capability to coordinate the production of different types of products across our production facilities and/or alter production schedules in response to the changes in market demand. Such ability would in turn bring us more customers and help us attract more sales opportunities, while utilizing our production capacity efficiently. Going forward, as we continue to expand our production capacity and establish additional production facilities, we are committed to continuing to maintain and improve our production efficiency. More specifically, through the improvement of our production efficiency, we lowered the unit direct labor costs of our battery products from RMB0.05 per Wh in 2020 to RMB0.03 per Wh in 2022 and from RMB0.05 per Wh in the six months ended June 30, 2022 to RMB0.04 per Wh in the six months ended June 30, 2023, and the unit manufacturing costs of our battery products from RMB0.09 per Wh in 2020 to RMB0.05 per Wh in 2022. Going forward, we expect that the further improvement of our production efficiency will help us become profitable.

Fluctuation in Prices of Raw Materials

The prices of the raw materials directly affect our cost of sales and our gross profit. Historically, the price of raw materials experienced significant fluctuation. In 2020, 2021 and 2022 and for the six months ended June 30, 2022 and 2023, costs of raw materials accounted for 67.5%, 68.3%, 79.9%, 74.3% and 69.1% of our cost of sales for the respective periods and 59.2%, 78.8%, 74.0%, 76.9% and 66.3% of our revenue for the respective periods, respectively. Cathode materials, primarily including LFP, lithium NCM and aluminum foil, and anode materials, primarily including graphite and copper foil, accounted for the majority of our raw materials costs. In particular, 2020, 2021 and 2022 and for the six months ended June 30, 2022 and 2023, the cost of cathode materials amounted to RMB191.4 million, RMB661.4 million, RMB6,498.9 million, RMB1,638.4 million and RMB2,551.7 million, accounting for 24.0%, 27.2%, 47.9%, 39.4% and 40.3% of our cost of sales, respectively. According to the F&S Report, the average price of lithium carbonate, the major raw material for LFP, decreased by 33.8% from RMB71,200 per ton in 2019 to RMB47,100 per ton in 2020. As a result, the average price of the cathode materials for LFP battery products decreased by 25.8% from RMB50,300 per ton in 2019 to RMB37,300 per ton in 2020. Such decrease was primarily due to the oversupply of raw materials such as lithium carbonate in the market in the first half year of 2020 as the market demand was not as strong as expected. Correspondingly, we recorded a gross profit of RMB111.1 million in 2020. However, according to the F&S Report, the average prices of lithium carbonate increased by 178.3% from RMB47,100 per ton in 2020 to RMB131,100 per ton in 2021, which further increased significantly to RMB496,100 per ton in 2022. As a result, the average price of the cathode material for LFP battery products increased by 61.1% from RMB37,300 per ton in 2020 to RMB60,100 per ton in 2021, which further increased by 162.6% to RMB157,800 per ton in 2022. Such increase was primarily due to an overall increase in demand for EVs in the market as the result of rapid development of EV industry. Since our adjustment of selling prices of our battery products lagged behind the increase in purchase prices of raw material in 2021, we recorded a gross loss of RMB324.9 million correspondingly in 2021. Despite the significant increase in prices of raw materials in 2022, we recorded a gross profit of RMB1,088.3 million in 2022 due to (i) our adjustment of prices of both of our EV and ESS battery products in response to the rapid increase of raw material prices, (ii) our further improved production efficiency, and (iii) our improved product offering. However, due to the temporary slowdown in the EV industry in early 2023, the average price for lithium carbonate decreased as compared to that in 2022. According to the F&S Report, the average price for lithium carbonate decreased from RMB461,200 per ton in the six months ended June 30, 2022 to RMB333,100 per ton in the six months ended June 30, 2023. Despite the decrease in the average prices of raw materials, the material cost of cathode materials amounted to RMB1,638.4 million in the six months ended June 30, 2022 and RMB2,551.7 million in the six months ended June 30, 2023, accounting for 39.4% and 40.3% of our cost of sales, respectively. Such increase was primarily due to that in the first half of 2023, we mainly used the raw materials procured in the second half of 2022, the prices of which were higher than those used in the first half of 2022. According to the F&S Report, in the three months ended September 30, 2023, the average price for lithium carbonate was RMB239,900 per ton, and the average price for the cathode material for LFP battery products was RMB82,500 per ton. See "Risk Factors – Risks Relating to Our Industry and Business – We are Exposed to Risks Relating to Price Fluctuations of Raw Materials."

The following sensitivity analysis illustrates the effects of hypothetical fluctuations in our average price of raw materials on our gross profit/(loss) before income tax for the periods indicated, assuming all other factors affecting our profitability had remained unchanged.

	Year E	Ended Decembe	ded December 31, Six Months End				
	2020	2021	2022	2022	2023		
		(in	RMB thousand	ds)			
Change in average price of raw materials							
-/+ 5%	+/-26,855	+/-83,101	+/-541,790	+/-154,440	+/-218,498		
-/+ 10%	+/-53,711	+/-166,202	+/-1,083,579	+/-308,880	+/-436,997		
-/+ 15%	+/-80,566	+/-249,303	+/-1,625,369	+/-463,320	+/-655,495		
-/+ 20%	+/-107,421	+/-322,404	+/-2,167,158	+/-617,760	+/-873,993		

In response to the rapid and sharp fluctuation in prices of raw materials, we have historically taken and going forward will continue to take measures such as (i) strategic cooperation with major suppliers of raw materials to primarily lock the quantity of our key raw materials in advance based on our prudent estimation of market trend and according to our production plan, (ii) adjusting our selling price by entering into supplemental agreements with some of our customers since November 2021 and introducing price adjustment mechanism into contracts with some of our customers in the second quarter of 2022, and (iii) leveraging on our unique supply chain advantages from Tsingshan Group's network to actively help our suppliers to source feedstock materials, such as lithium carbonate, thereby ensuring sufficient supply of our raw materials at competitive prices. Being part of the Tsingshan Group ecosystems facilitates the process of building trusts and business relationships with various raw material suppliers. We will also be able to capitalize on Tsingshan's various strategic endeavors in the upstream of the industry value chain and have opportunities to make strategic investment in upstream raw material suppliers and secure supplies of important raw materials. See "Business - Raw Materials, Components and Suppliers - Raw Materials, Components and Supply Agreements." However, we may not have strong bargaining power with customers and suppliers, and may not be able to effectively mitigate the impact of raw material price fluctuations despite all the measures being put in place.

Product Mix

We have a diversified product mix. By usage, we offer EV battery products and ESS battery products. By cathode materials, we offer LFP battery products and ternary lithium battery products. By product type, we offer battery cells, battery modules and battery packs (including battery boxes, battery racks and energy storage containers for ESS packs) that can be used for EVs or ESSs. Meanwhile, we offer battery products with a wide range of capacity. Factors such as production process and efficiency and capacity of battery products affect the per Wh manufacturing and direct labor costs, while market acceptance and supply-demand dynamics have strong effect on the per Wh selling price. As such, on a per Wh basis, the selling price and production costs vary widely across our different products, and our profitability has been and will continue to be affected by the mix of our products.

In general, LFP battery products, our main battery products during the Track Record Period, have lower selling prices than ternary lithium battery products, reflecting the cost differences between the major cathode materials. The major cathode materials for LFP battery products is LFP, while the major cathode materials for ternary lithium battery products typically include nickel and cobalt in addition to lithium, combined with aluminum or manganese, which in the aggregate cost more than LFP alone. Small capacity battery products tend to have higher per Wh manufacturing and direct labor cost as the various fixed costs, such as depreciation and amortization of equipment and utility costs, to be borne by a unit of battery would be similar, regardless of the actual energy capacity. Therefore, these small capacity battery products usually have higher per Wh selling prices to cover the higher per Wh costs. To the extent that we are not able to charge a higher selling price or we choose to price these products more competitively, we may sell these products at a loss. During the Track Record Period, the gross losses from the sales of our ESS battery products are partially attributable to the competitive pricing of small capacity battery products. In addition, battery cells, battery modules and battery packs (including battery boxes, battery racks and energy storage containers for ESS packs) involve different levels of production activities and need different amounts of raw materials per Wh, hence the differences in per Wh production costs and selling prices. Battery modules and battery packs typically have higher per Wh selling prices and per Wh production costs than battery cells, as battery modules and battery packs involve more complex manufacturing processes. However, to the extent we are not able to set a price that is sufficient to cover the incremental production costs either as a result of insufficient bargaining power or less-than-optimal production efficiency, we would need to sell these products at a loss, this partially resulted in our gross losses in the past. Lastly, different supply-demand dynamics in different markets can also result in different per Wh selling prices for battery products used for EVs and ESSs.

Research and Development and New Customers Orders

The ability to develop battery technologies and introduce new products that meet the demand and preference of our customers is crucial to our growth. As such, we have devoted significant resources to R&D activities. During the Track Record Period, our R&D expenses increased significantly. Factors such as salaries to our R&D personnel, the purchase of R&D equipment and related increase in depreciation, and the raw materials and consumables expenses have contributed to the increase in our R&D expenses.

Our supply arrangements with our new customers typically require an upfront R&D process for us to tailor our products to the customers' specifications. Such R&D activities would incur expenses and costs, and we may charge those customers a R&D service fee for those R&D activities.

After the R&D process and before a new product enters into mass production stage, we conduct trial production and deliver prototypes to our customers. Prototypes typically have higher selling prices because the production costs are typically higher on per Wh basis at the trial production phase due to the limited output and the time needed to configure the production lines. Historically, the higher selling prices of the prototypes cannot offset the higher per unit production costs, and we were not able to record gross profit from the sale of these prototypes.

The Impact of COVID-19

The outbreak of COVID-19 pandemic has materially and adversely affected the global economy since the first quarter of 2020. In response, the PRC government and the governments of other countries have implemented numerous anti-pandemic measures, including travel bans and restrictions, quarantines, remote work arrangement and shutdowns. Particularly, the resurgence of COVID-19 pandemic due to the transmitted Omicron in the PRC in 2022 resulted in extended duration of aforementioned measures. However, after the new measures issued by the PRC government in late 2022 which aimed to ease the restrictive anti-pandemic measures taken before, substantially all of the cities in the PRC eased or lifted the restrictive measures in January 2023.

During the Track Record Period and up to the Latest Practicable Date, we did not experience temporary closure or shutdown of our offices or production facilities due to the COVID-19 pandemic. However, as a result of those restrictive and anti-pandemic measures implemented before in places where our operation, production and R&D located, the mobility of some of our employees was affected and some of our employees had to work remotely during their quarantine. In particular, during the outbreak of COVID-19 in Shanghai in the first half of 2022, the employees in our R&D department in Shanghai were required to work from home, which resulted in some delay of our R&D processes in certain projects. Such delay only had limited impact on our overall R&D progress, as we managed to catch up the progress very soon after our R&D employees resumed their normal R&D activities. In response, we implemented various precautionary measures and flexibly adjusted work arrangement of our employees in line with government guidelines and regulations, which ensured that we could maintain sufficient number of personnel at our office, production facilities and R&D centers to continue our daily operation, production and R&D activities. We have and will continue to closely track the health and wellness status of our employees by routinely check their temperature before they could enter into our offices and production facilities while the COVID-19 related restrictive and anti-pandemic measures are still in place. Moreover, the construction of ancillary infrastructures and site visits by our customers in some of our production facilities were affected as the result of COVID-19 pandemic prevention and control measures. However, as the new measures issued by the PRC government in late 2022, the construction and site visits in our production facilities that were affected before have already resumed.

As our raw materials suppliers scattered over the country, the production activities of some of them were affected, which in turn resulted in the delay or failure to deliver raw materials we ordered to us. However, such delay or failure to deliver raw materials to us did not materially affect our operation or production activities, because we actively contacted with our suppliers and strategically procured key raw materials in advance according to our production plan, and thus our inventories were sufficient to support our normal production activities to fulfill orders from our clients when abovementioned delay or failure to deliver raw materials occurred. During the Track Record Period and up to the Latest Practicable Date, our production activities have not encountered any material disruption, nor has our product delivery been materially affected by the COVID-19 pandemic.

However, there is no assurance that our operation or production activities will not be affected in the future due to the COVID-19 pandemic and relevant restrictive measures. See "Risk Factors – Risks Relating to Our Industry and Business – We face risks related to health epidemics, including the COVID-19 pandemic, which could have a material adverse effect on our business and results of operations." To address the potential risk, we have a working group in place to monitor and manage the risk in relation to the COVID-19 pandemic according to our emergence management procedures, and have set emergency plans to deal with different levels of outbreak in our offices and production facilities while the COVID related restrictive and anti-pandemic measures are still in place. Accordingly, our Directors believe that the outbreak of COVID-19 has not had, and will not have, any material adverse impact on the Group's business, financial condition or results of operations.

BASIS OF PRESENTATION

Our financial statements have been prepared in accordance with International Financial Reporting Standards (the "IFRSs"), which comprise all standards and interpretations approved by the International Accounting Standards Board. All IFRSs effective for the Track Record Period commencing from 1 January 2023, together with the relevant transitional provisions, have been early adopted by us in the preparation of the financial statement throughout the Track Record Period.

SIGNIFICANT ACCOUNTING POLICIES AND ESTIMATES

Note 2.3 to "Appendix I – Accountants' Report" to this document sets forth certain significant accounting policies, which are important for understanding our financial conditions and results of operations. Some of our accounting policies involve subjective assumptions, estimates and judgments that are discussed in note 3 to "Appendix I – Accountants' Report." In the application of our accounting policies, our management is required to make estimates and assumptions about the carrying amounts of assets and liabilities that are not readily apparent from other sources. Our estimates and associated assumptions are based on historical experience and other factors that are considered to be relevant. Actual results may differ from these estimates. Our estimates and underlying assumptions are reviewed by our management on an ongoing basis. See note 3 to "Appendix I – Accountants' Report."

RESULTS OF OPERATIONS

The table below summarizes our results of operations and as percentages of our total revenue for the periods indicated.

		1	Year Ended D	ecember 31	,		Six	Months E	nded June 30,		
	2020)	202	1	2022		2022		2023		
				(in RMB	thousands, exc	ept for perc	centages)				
								(unaudited)			
Revenue	906,986	100.0%	2,109,144	100.0%	14,647,778	100.0%	4,016,575	100.0%	6,594,794	100.0%	
Cost of sales	(795,888)	(87.8)%	(2,434,024)	(115.4)%	(13,559,490)	(92.6)%	(4,157,865)	(103.5)%	(6,327,560)	(95.9)%	
Gross profit/(loss)	111,098	12.2%	(324,880)	(15.4)%	1,088,288	7.4%	(141,290)	(3.5)%	267,234	4.1%	
Other income and gains Selling and distribution	12,307	1.4%	35,323	1.7%	167,818	1.1%	23,976	0.6%	85,990	1.3%	
expenses	(34,036)	(3.8)%	(72,346)	(3.4)%	(320,795)	(2.2)%	(98,897)	(2.5)%	(157,715)	(2.4)%	
Administrative expenses	(34,007)	(3.7)%	(160,612)	(7.6)%	(346,787)	(2.4)%	(151,759)	(3.8)%	(239,655)	(3.6)%	
R&D expenses Impairment losses on financial	(72,716)	(8.0)%	(245,558)	(11.6)%	(767,685)	(5.2)%	(257,142)	(6.4)%	(505,246)	(7.7)%	
assets, net	(1,951)	(0.2)%	(1,585)	(0.1)%	(81,050)	(0.6)%	(2,182)	(0.1)%	(249,102)	(3.8)%	
Other expenses	(11,199)	(1.2)%	(1,892)	(0.1)%	(75)	(0.0)%	_	_	(5,817)	(0.1)%	
Finance costs	(22,775)	(2.5)%	(32,659)	(1.5)%	(188,925)	(1.3)%	(78,178)	(1.9)%	(113,114)	(1.7)%	
Share of profits and losses of											
Joint ventures					(1,587)	(0.0)%			(681)	(0.0)%	
Loss before tax	(53,279)	(5.9)%	(804,209)	(38.1)%	(450,798)	(3.1)%	(705,472)	(17.6)%	(918,106)	(13.9)%	
Income tax expenses					(25)	(0.0)%			(1,628)	(0.0)%	
Loss for the year/period	(53,279)	(5.9)%	(804,209)	(38.1)%	(450,823)	(3.1)%	(705,472)	(17.6)%	(919,734)	(13.9)%	
Attributable to:											
Owners of the parent	(40,843)	(4.5)%	(717,227)	(34.0)%	(354,121)	(2.4)%	(609,030)	(15.2)%	(710,215)	(10.8)%	
Non-controlling interests	(12,436)	(1.4)%	(86,982)	(4.1)%	(96,702)	(0.7)%	(96,442)	(2.4)%	(209,519)	(3.2)%	

NON-IFRS MEASURE

To supplement our consolidated statements of profit or loss that are presented in accordance with IFRS, we also use adjusted EBITDA as a non-IFRS measure, which is not required by, or presented in accordance with IFRS. We believe that this non-IFRS measure facilitates comparisons of operating performance from period to period by eliminating potential impacts of certain items. We believe that this measure provides useful information to investors and others in understanding and evaluating our consolidated statements of profit or loss in the same manner as they help our management. However, our presentation of adjusted EBITDA (non-IFRS measure) may not be comparable to similar item measures presented by other companies. The use of this non-IFRS measure has limitations as an analytical tool, and you should not consider it in isolation from, or as substitute for analysis of, our consolidated statements of profit or loss or financial condition as reported under IFRS.

We define adjusted EBITDA (non-IFRS measure) as loss for the year adding back income tax expenses, financial cost, depreciation and amortization and share incentive expense, and deducting interest income. The share incentive expense is non-cash equity-settled employee related expense arising from grant of share incentive awards.

C' M. .41. E. 1. 1

	Year En	ded Decembe	r 31,	Six Months June 3					
	2020	2021	2022	2022	2023				
	(in RMB thousands, except for percentages) (unaudited)								
Loss for the year/period	(53,279)	(804,209)	(450,823)	(705,472)	(919,734)				
Income tax expenses	_	_	25	_	1,628				
Finance cost	22,775	32,659	188,925	78,178	113,114				
Interest income	(2,523)	(9,211)	(96,071)	(14,093)	(67,166)				
Depreciation and amortization	89,441	166,371	514,280	168,516	420,519				
Share incentive expense		42,608	133,637	63,912	77,127				
Adjusted EBITDA									
(non-IFRS measure)	56,414	(571,782)	289,973	(408,959)	(374,512)				
Adjusted EBITDA margin (non-IFRS measure)	6.2%	(27.1)%	2.0%	(10.2)%	(5.7)%				

We recorded negative adjusted EBITDA (non-IFRS measures) of RMB571.8 million in 2021, primarily due to that we recorded gross loss for the corresponding year. We managed to record positive adjusted EBITDA (non-IFRS measures) of RMB290.0 million in 2022. Such change was primarily because we managed to turn gross losses into gross profits in 2022. However, due to (i) the gross losses of our EV battery products, and (ii) our increased operating expenses and impairment losses on financial assets, we recorded negative adjusted EBITDA (non-IFRS measures) of RMB374.5 million with negative adjusted EBITDA margin (non-IFRS measure) of 5.7% in the six months ended June 30, 2023, which was decreased from negative adjusted EBITDA (non-IFRS measures) of RMB409.0 million with negative adjusted EBITDA margin (non-IFRS measure) of 10.2% in the six months ended June 30, 2022, primarily due to the fact that we managed to turn the gross losses of RMB141.3 million in the six months ended June 30, 2022 into the gross profits of RMB267.2 million in the six months ended June 30, 2023. See "- Principal Components of Statement of Profit or Loss and Other Comprehensive Income - Gross Profit/(Loss) and Gross Profit Margin."

PRINCIPAL COMPONENTS OF STATEMENT OF PROFIT OR LOSS AND OTHER COMPREHENSIVE INCOME

Revenue

Revenue by Product - Usage

Our revenue is derived from the sales of our battery products, which can be used in EV and ESS, as well as revenue from other businesses. The table below sets forth a breakdown of our revenue by product usage for the periods indicated.

		Ye	ear Ended De	Six Months Ended June 30,						
-	2020)	202	2021		2022		2	2023	
-	(in RMB thousands, except for percentages)									
						•	(unaud	ited)		
EV battery products LFP EV battery	673,192	74.2%	981,507	46.5%	4,642,801	31.7%	1,662,547	41.4%	1,247,794	18.9%
products Ternary lithium EV	527,739	58.2%	879,564	41.7%	4,222,740	28.8%	1,378,006	34.3%	946,475	14.4%
battery products	145,453	16.0%	101,943	4.8%	420,061	2.9%	284,541	7.1%	301,319	4.5%
ESS battery products LFP ESS battery	182,105	20.1%	859,459	40.7%	8,400,597	57.4%	1,881,473	46.8%	4,320,526	65.5%
products Ternary lithium ESS	177,408	19.6%	859,459	40.7%	8,398,738	57.3%	1,879,811	46.8%	4,317,794	65.5%
battery products	4,697	0.5%	-	-	1,859	0.0%	1,662	0.0%	2,732	0.0%
Other businesses										
Sales of wastes(1)	43,744	4.8%	251,167	11.9%	796,789	5.4%	456,113	11.4%	165,218	2.5%
R&D services ⁽²⁾	6,299	0.7%	7,188	0.4%	22,308	0.2%	11,347	0.3%	12,316	0.2%
Others ⁽³⁾	1,646	0.2%	9,823	0.5%	785,283	5.3%	5,095	0.1%	848,940	12.9%
Subtotal	51,689	5.7%	268,178	12.8%	1,604,380	10.9%	472,555	11.8%	1,026,474	15.6%
Total	906,986	100.0%	2,109,144	100.0%	14,647,778	100.0%	4,016,575	100.0%	6,594,794	100.0%

Notes:

⁽¹⁾ The sales of wastes primarily include revenue from sales of used raw materials such as low concentration crude NMP, and other wastes, such as wasted aluminum foil, wasted copper foil and wasted battery cells. See "Business – Marketing, Sales and Customers – Our Customers." Starting in July 2022, instead of selling crude NMP, we consigned third-party companies to process the crude NMP, and thus no revenue was recognized from the sales of crude NMP from then on. Under the new arrangement, the processing fees of the crude NMP were included in inventories and recorded as our cost of sales when relevant battery products are sold. Therefore, as the revenue from sales of crude NMP as wastes constituted a substantial majority of the revenue from sales of wastes before adopting the new arrangement, we expect our revenue contribution from sales of wastes as a percentage of our total revenue to decrease significantly going forward.

⁽²⁾ The revenue from provision of R&D services refers to charges on the customers for the upfront R&D services for the purpose of developing customized battery products.

⁽³⁾ Others mainly include revenue from sales of battery components.

We pursue a dual-focus strategy on both EV and ESS batteries. During the Track Record Period, revenue from sales of both EV and ESS battery products increased rapidly. In 2020, as some of our EV battery products passed the verification processes required by our EV manufacturer customers, we allocated our increased production capacity to seize the opportunities and satisfy the increasing demand from such EV manufacturers, which resulted in a larger revenue contribution from our EV battery products as compared with that of our ESS battery products. In 2021, we strategically increased our sales to ESS manufacturer customers to pursue the growth potential, and thus the revenue contribution from sales of ESS battery products increased to a level similar to sales of EV battery products. In 2022, as a result of the continuous expansion of our production capacity and customer bases, the sales of both of our EV and ESS battery products increased significantly as compared with those in 2021. In particular, the sales of our ESS battery products surpassed the sales of our EV battery products in 2022 primarily due to (i) our further expansion of production capacity in 2022, (ii) our allocation of more increased production capacity to our ESS battery products to meet the increasing downstream demands for our ESS battery products, and (iii) the strong overseas demands for our ESS battery products for both household and commercial industrial applications. Against the backdrop of decrease in downstream demands of EVs in the overall industry in the first half of 2023 as compared to that of the second half of 2022 as the macro-economy was still in the process of restoration in China and overseas, we leveraged the flexibility of our dual-focus strategy to allocate more production capacity to our ESS battery products that had a higher gross profit margin as compared to that of our EV batteries to meet the increasing downstream demands for ESS battery products in the six months ended June 30, 2023. As a result, the revenue from our ESS battery products in the six months ended June 30, 2023 increased significantly both in terms of absolute and as a percentage to our total revenue of the same period as compared that in the six months ended June 30, 2022.

The revenue from other businesses increased significantly from RMB268.2 million in 2021 to RMB1,604.4 million in 2022, primarily due to (i) a significant increase in sales of battery components since the second half of 2022, and (ii) the significant increase in sales of wastes in line with our increased output of battery products. The revenue from other businesses increased significantly from RMB472.6 million in the six months ended June 30, 2022 to RMB1,026.5 million in the six months ended June 30, 2023, primarily due to the sales of battery components in the six months ended June 30, 2023, which was partially offset by the decrease in revenue from sales of wastes in the six months ended June 30, 2023 as a result of the new arrangement for the disposal of crude NMP since July 2022 as mentioned above.

Revenue by Product - Battery Type

			Year Ended	December		Six	0,					
	202	20	2021 2022			2	2022			3		
				(in RMB	thousands, ex	cept for pe	ercentages) (unaudited)					
LFP battery products Ternary lithium battery	705,148	77.7%	1,739,022	82.5%	12,621,477	86.2%	3,257,817	81.1%	5,264,269	79.8%		
products Other businesses.	150,149 51,689	16.6%	101,944 268,178	4.7%	421,921 1,604,380	2.9%	286,203 472,555	7.1%	304,051 1,026,474	4.6%		
Total	906,986	100.0%	2,109,144	100.0%	14,647,778	100.0%	4,016,575	100.0%	6,594,794	100.0%		

During the Track Record Period, we generated a substantial majority of revenue from sales of LFP battery products. The exponential growth of revenue from our LFP battery products during the Track Record Period was mainly attributable to (i) our increased sales volume of ESS battery products, the substantial majority of which were LFP battery products, and (ii) the preference of LFP battery products of our EV manufacturer customers due to the lower cost and higher battery safety of LFP battery products.

Revenue by Region

		1	Year Ended	Six Months Ended June 30,							
	2020 2021				202	2	202	22	2023		
	(in RMB thousands, except for per										
				(unaudited)							
PRC ⁽¹⁾	904,476	99.7%	2,091,700	99.2%	14,480,096	98.8%	3,905,432	97.2%	6,218,709	94.3%	
Overseas ⁽¹⁾⁽²⁾	2,510	0.3%	17,444	0.8%	167,682	1.2%	111,143	2.8%	376,085	5.7%	
Total	906,986	100.0%	2,109,144	100.0%	14,647,778	100.0%	4,016,575	100.0%	6,594,794	100.0%	

Notes:

⁽¹⁾ Based on the location of our customer who signed the sales and purchase agreements with us. Some of our PRC customers are ESS system integrators that export their products integrating our battery products to overseas end users.

⁽²⁾ Mainly includes Indonesia, Australia, Morocco, Turkey, India, Brazil, Poland and Belgium.

PRC is our major market, and we generated a substantial majority of revenue from customers in the PRC during the Track Record Period. During the same period, the majority of our revenue from overseas was derived from the direct sales of ESS battery products for industrial uses to overseas customers, the sales volume of which was easily affected by the demands of our customers for their large-scale commercial ESS projects.

Sales Volume and Average Selling Price of Battery Products

		Yea	ar Ended	December 3		Six Months Ended June 30,					
	2	020	2	021	2	022	2	022	2023		
	Sales volume	Average selling price	Sales volume	Average selling price	Sales volume	Average selling price	Sales volume	Average selling price	Sales volume ⁽¹⁾	Average selling price ⁽¹⁾	
	(GWh)	(RMB/Wh)	(GWh)	(RMB/Wh)	(GWh)	(RMB/Wh)	(GWh)	(RMB/Wh)	(GWh)	(RMB/Wh)	
Product type – Usage EV battery products LFP EV battery	1.24	0.54	1.87	0.52	6.13	0.76	2.20	0.76	1.82	0.69	
products Ternary lithium EV	1.05	0.50	1.73	0.51	5.66	0.75	1.87	0.74	1.44	0.66	
battery products	0.19	0.76	0.14	0.67	0.48	0.88	0.34	0.85	0.38	0.78	
ESS battery products LFP ESS battery	0.31	0.59	1.43	0.60	10.48	0.80	2.50	0.75	5.95	0.73	
products Ternary lithium ESS	0.31	0.57	1.43	0.60	10.48	0.80	2.49	0.75	5.94	0.73	
battery products	0.01	0.53			0.00	0.88	0.00	0.82	0.01	0.38	
Total	1.55	0.55	3.30	0.56	16.61	0.79	4.70	0.75	7.77	0.72	
Product type – Battery type											
LFP battery products Ternary lithium battery	1.35	0.52	3.14	0.55	16.13	0.78	4.36	0.75	7.38	0.71	
products	0.20	0.75	0.16	0.64	0.48	0.88	0.34	0.85	0.39	0.78	
Total	1.55	0.55	3.30	0.56	16.61	0.79	4.70	0.75	7.77	0.72	
Location of customer											
PRC	1.55	0.55	3.29	0.55	16.46	0.78	4.61	0.74	7.29	0.71	
Overseas		0.99	0.01	1.08		1.08	0.09	1.23	0.48	0.78	
Total	1.55	0.55	3.30	0.56	16.61	0.79	4.70	0.75	7.77	0.72	

Note:

⁽¹⁾ The sales volume and the average selling prices in the six months ended June 30, 2023 has accounted for the effect of sales return of 0.23GWh EV battery products. See "- Period-to-Period Comparison of Results of Operations - Six Months Ended June 30, 2023 Compared to Six Months Ended June 30, 2022 - Revenue - EV Battery Products."

Our sales volume of battery products increased significantly from 1.55GWh in 2020 to 16.61GWh in 2022, representing a CAGR of 227.4%, primarily due to (i) the rapid development of both EV and ESS industries, (ii) the rapid expansion of our production capacity, and (iii) our continuous efforts to expand our customer base. Our sales volume of battery products increased from 4.70GWh in the six months ended June 30, 2022 to 7.77GWh in the six months ended June 30, 2023, primarily due to the significant increase in sales volume of our ESS battery products, attributable to (i) the rapid development of the global ESS industry and our strategic allocation of more resources to our ESS battery products, (ii) the expansion of our production capacity, and (iii) our continuous efforts in expanding our ESS customer base. In the same period, the fluctuations in our average selling prices were mainly due to (i) the fluctuation in prevailing market prices of battery products, (ii) the fluctuation in costs of raw materials, and (iii) the adjustment of selling prices of our battery products. The average selling price of our battery products remained relatively stable at RMB0.55 per Wh in 2020 and RMB0.56 per Wh in 2021, which further increased to RMB0.79 per Wh in 2022, primarily due to our adjustment of selling prices in response to the increased purchase price of key raw materials. The average selling price of our battery products decreased from RMB0.75 per Wh in the six months ended June 30, 2022 to RMB0.72 per Wh in the six months ended June 30, 2023, primarily due to the overall downward industry trend of selling prices of lithium-ion battery products as a result of the decrease in the prices of the key raw material, lithium carbonate, in the six months ended June 30, 2023 as compared to the corresponding period in 2022.

From 2020 to 2022 and in the six months ended June 30, 2023, the average selling prices of our EV battery products were lower than those of our ESS battery products, primarily due to different product mix. As compared with our ESS battery products, our EV battery products had a larger proportion of large capacity batteries which generally had lower average selling prices on a per Wh basis.

During the Track Record Period, the average selling prices of LFP battery products were lower than those of ternary lithium battery products, primarily due to the relatively lower cost of raw materials for LFP battery products, which enabled us to set a more competitive price for our LFP battery products.

During the Track Record Period, the average selling prices of our battery products to overseas were generally higher than those to the PRC primarily due to (i) that products sold to overseas were mainly customized ESS battery products with functions and features catering to the special local conditions, and (ii) the higher costs involved in overseas sales.

Cost of Sales

Cost of Sales by Nature

Our cost of sales primarily consists of (i) raw material costs, including (a) cathode materials, primarily including LFP (for LFP battery products), lithium NCM (for ternary lithium battery products) and aluminum foil, (b) anode materials, primarily including graphite and copper foil, (c) separators, (d) electrolyte solutions, and (e) other materials, primarily including top cover, aluminum shell; (ii) manufacturing costs, including the depreciation and amortization of our plants and other manufacturing costs; (iii) direct labor costs, being the staff-related costs of our manufacturing operations; and (iv) other costs for the sales of wastes, R&D services, and others.

		Y	ear Ended D	Six I	Months E	nded June 30),				
	202	20	2021	l	2022	2	2022	2	2023		
	(in RMB thousands, except for percentages)										
							(unaudi	ted)			
Cost of Sales for											
Battery Products											
Raw material costs											
Cathode materials	191,392	24.0%	661,350	27.2%	6,498,935	47.9%	1,638,434	39.4%	2,551,679	40.3%	
Anode materials	126,839	15.9%	365,513	15.0%	1,768,638	13.0%	592,066	14.2%	743,842	11.8%	
Separators	38,083	4.8%	87,828	3.6%	446,832	3.3%	139,700	3.4%	233,767	3.7%	
Electrolyte solutions	56,453	7.1%	268,390	11.0%	1,102,621	8.1%	389,744	9.4%	358,929	5.7%	
Other materials	124,339	15.7%	278,938	11.5%	1,018,766	7.6%	328,858	7.9%	481,751	7.6%	
Sub-total	537,106	67.5%	1,662,019	68.3%	10,835,792	79.9%	3,088,802	74.3%	4,369,968	69.1%	
Manufacturing costs											
Depreciation and											
amortization	48,355	6.1%	98,401	4.0%	341,624	2.5%	109,178	2.6%	302,162	4.8%	
Other manufacturing											
costs	91,321	11.5%	220,149	9.0%	488,410	3.6%	234,890	5.7%	361,800	5.7%	
Sub-total	139,676	17.6%	318,550	13.0%	830,034	6.1%	344,068	8.3%	663,962	10.5%	
Direct labor costs	71,224	8.9%	174,614	7.2%	499,924	3.7%	254,631	6.1%	286,346	4.5%	
Cost of Sales for											
Other Businesses											
Other costs	47,882	6.0%	278,841	11.5%	1,393,740	10.3%	470,364	11.3%	1,007,284	15.9%	
Total	795,888	100.0%	2,434,024	100.0%	13,559,490	100.0%	4,157,865	100.0%	6,327,560	100.0%	

Raw materials costs remained the largest component of our cost of sales throughout the Track Record Period. Manufacturing costs and direct labor costs as a percentage of our total cost of sales decreased from 2020 to 2022 primarily due to (i) the increase in raw materials costs as a result of the increase in purchase price of raw materials, and (ii) the improvement of production efficiency and economies of scale. Our other costs increased in absolute terms during from 2020 to 2022, primarily due to (i) our increased sales of wastes which was in line with our increased production volume of battery products, and (ii) a significant increase in sales of battery components in the second half of 2022 as we established cooperation with a U.S. EV manufacturer in relation to the sales of battery components. Our other costs increased in both absolute amount and as a percentage of our total cost of sales from the six months ended June 30, 2022 to the six months ended June 30, 2023, primarily due to the significant increase in our sales of battery components since the second half of 2022 for the above-mentioned reason. Our manufacturing costs as a percentage of our total cost of sales increased from 8.3% in the six months ended June 30, 2022 to 10.5% in the six months ended June 30, 2023, primarily due to the increase in unit costs of our EV battery products mainly attributable to the decrease in sales of our EV battery products which reduced the economies of scale of manufacturing our EV battery products as the fixed costs did not decrease to the same extent. Our direct labor costs decreased from 6.1% in the six months ended June 30, 2022 to 4.5% in the six months ended June 30, 2023, primarily due to the decrease in unit direct labor costs of our ESS battery products as a result of our continuous efforts to improve the production efficiency. Starting in July 2022, instead of selling crude NMP, which previously constituted a substantial majority of the revenue from sales of wastes, we consigned third-party companies to process the crude NMP. See "- Principal Components of Statement of Profit or Loss and Other Comprehensive Income - Revenue." Therefore, no cost of sales for the selling of crude NMP has been recognized since July 2022, which resulted in a decrease in the other costs overall as a percentage of our total costs in 2022 as compared to 2021.

The table below set forth a breakdown of the total cost of sales and unit cost of sales for the periods indicated:

	Ye	ar Ended Do	ecember 3	1,		Six 1),			
2020	0	202	1	202	2	2022	2	2023		
			(in RMB	per Wh, exce	pt for per	centages)				
						(unaudi	ited)			
	Unit		Unit		Unit		Unit	Unit		
Cost of	cost of	Cost of	cost of	Cost of	cost of	Cost of	cost of	Cost of	cost of	
sales sales		sales	sales	sales sale		sales sales sales		sales	sales	
542,758	0.44	1,084,796	0.58	4,496,594	0.73	1,579,440	0.72	1,279,877	0.70	
68.2%		44.6%		33.2%		38.0%		20.2%		
205,248	0.64	1,070,387	0.76	7,669,156	0.73	2,108,059	0.85	4,040,397	0.68	
25.8%		44.0%		56.5%		50.7%		63.8%		
	Cost of sales 542,758 68.2% 205,248	2020 Unit Cost of cost of sales 542,758 0.44 68.2% 205,248 0.64	2020 Unit Cost of sales cost of cost of sales 542,758 0.44 1,084,796 68.2% 44.6% 205,248 0.64 1,070,387	2020	Unit Unit Cost of sales cost of cost of sales cost of cost of cost of sales cost of cost of cost of cost of sales 542,758 0.44 1,084,796 0.58 4,496,594 68.2% 44.6% 33.2% 205,248 0.64 1,070,387 0.76 7,669,156	2020 2021 2022 (in RMB per Wh, except for p	2020 2021 2022 2022 (in RMB per Wh, except for percentages) Unit Unit Unit Unit Unit Cost of cost of cost of sales sales	2020 2021 2022 (in RMB per Wh, except for percentages) Unit Unit Unit Unit Unit Unit Cost of cost of cost of sales s	2020 2021 2022 2022 2022 2022 2022 2023 (in RMB per Wh, except for percentages) (unaudited) Cost of cost of cost of cost of cost of sales Cost of cost of cost of cost of cost of cost of sales sales	

	Year Ended December 31,							Months E	nded June 3	0,		
	2020	0	202	1	202	2	2022	2	2023			
				(in RMB	per Wh, exce	pt for per	ercentages)					
							(unaudi	ited)				
		Unit		Unit		Unit		Unit		Unit		
	Cost of	cost of	Cost of	cost of	Cost of	cost of	Cost of	cost of	Cost of	cost of		
	sales sales		sales	sales	sales	sales sales		sales sales		sales		
Product Type - Battery Type												
LFP battery products	608,862	0.45	2,019,125	0.64	11,784,031	0.73	3,427,555	0.78	4,994,801	0.68		
As % to total cost of sales	76.5%		83.0%		86.9%		82.4%		78.9%			
Ternary lithium battery products	139,144	0.70	136,058	0.85	381,719	0.79	259,944	0.82	325,473	0.83		
As % to total cost of sales	17.5%		5.6%		2.8%		6.3%		5.1%			

The table below set forth a breakdown of the unit cost of raw materials and as percentages of unit cost of sales for the periods indicated.

_		Year	Ended D	ecember 3	1,		Six Months Ended June 30,					
_	2020		2021 2022		22 202		2	202	3			
			(in RMB per Wh, except for pe					rcentages)				
							(unaud	ited)				
Product type - Usage												
EV battery products	0.33	76.2%	0.47	81.2%	0.64	87.9%	0.61	84.5%	0.56	80.1%		
ESS battery products	0.40	60.1%	0.55	73.0%	0.66	89.8%	0.70	83.2%	0.56	82.8%		
Product type - Battery type												
LFP battery products	0.32	70.1%	0.49	76.6%	0.64	87.9%	0.65	83.4%	0.56	82.1%		
Ternary lithium battery												
products	0.55	79.3%	0.72	85.0%	0.66	89.8%	0.72	87.7%	0.69	82.7%		

Cost of raw materials as percentage of the total cost of sales of each product continued increasing during from 2020 to 2022 driven by both our efforts to improve production efficiency, and shorten the ramp-up period for new production facilities, as well as fluctuations in purchase prices of raw materials. However, as a percentage of the total cost of sales, the cost of raw materials decreased in the six months ended June 30, 2023 as compared to that of the six months ended June 30, 2022, primarily due to the decrease in price of raw materials. See "– Period-to-Period Comparison of Results of Operations."

Gross Profit/(Loss) and Gross Profit Margin

Gross Profit/(Loss) and Gross Profit Margin by Product - Usage

		Y	ear Ended D	ecember 31		Six	Months E	nded June 3	30,	
	202	0	202	21	202	22	20	22	202	23
	Gross Profit/ (loss)	Gross Profit Margin	Gross Profit/ (loss)	Gross Profit Margin						
				(in RMB th	nousands, ex	cept for pei	centages)			
							(unau	dited)		
EV battery products	130,434	19.4%	(103,289)	(10.5)%	146,207	3.1%	83,107	5.0%	(32,083)	(2.6)%
LFP EV battery products Ternary lithium EV battery	118,840	22.5%	(69,175)	(7.9)%	102,555	2.4%	51,974	3.8%	(12,671)	(1.3)%
products	11,594	8.0%	(34,114)	(33.5)%	43,652	10.4%	31,133	10.9%	(19,412)	(6.4)%
ESS battery products	(23,143)	(12.7)%	(210,928)	(24.5)%	731,441	8.7%	(226,586)	(12.0)%	280,129	6.5%
LFP ESS battery products Ternary lithium ESS	(22,555)	(12.7)%	(210,928)	(24.5)%	734,892	8.8%	(221,712)	(11.8)%	282,139	6.5%
battery products	(588)	(12.5)%	0	0.0%	(3,451)	(185.6)%	(4,874)	(293.3)%	(2,010)	(73.6)%
Other businesses	3,807	7.4%	(10,663)	(4.0)%	210,640	13.1%	2,189	0.5%	19,188	1.9%
Total	111,098	12.2%	(324,880)	(15.4)%	1,088,288	7.4%	(141,290)	(3.5)%	267,234	4.1%

In 2020, we recorded gross losses of our ESS battery products as compared with gross profits of our EV battery products in the same year. In 2021, we recorded gross losses for both EV and ESS battery products, while the negative gross profit margin of our ESS battery products was higher than that of our EV battery products. This is primarily due to differences in product mix for EV battery products and ESS battery products. More specifically, our ESS battery products had a higher proportion of small capacity batteries, which were less profitable during the Track Record Period as (i) our production efficiency of small capacity batteries had not achieved the optimal level and was still in the process of improvement, (ii) we set the selling prices of our small capacity batteries at a relatively competitive level to capture our market share, and such pricing in turn prevented us from recouping the higher per Wh costs for those small capacity battery products and (iii) small capacity battery products tend to have higher per Wh manufacturing and direct labor costs as the various fixed costs such as depreciation and amortization of equipment and utility costs to be borne by a unit of battery would be similar, regardless of the actual capacity, which in turn exacerbated the production efficiency issue. We managed to turn the gross losses of our EV and ESS battery products into a gross profit in 2022, primarily due to (i) our adjustment of prices of both of our EV and ESS battery products in response to the rapid increase of raw material prices, which was also in line with the prevailing market trends according to the F&S Report, (ii) our further improved production efficiency, and (iii) our improved product offering. The gross profit margin of our ESS battery products was higher than that of our EV battery products in 2022, primarily due

to (i) the higher selling prices of our ESS battery products and (ii) our improved production efficiency of ESS battery products benefited from the economies of scale brought by the larger sales volume of such products in 2022. We recorded gross losses for our EV battery products in the six months ended June 30, 2023, compared with gross profits in the six months ended June 30, 2022, primarily due to (i) the temporary slowdown in the EV industry in early 2023 and the increasing competition in the EV industry, (ii) that we offered a one-off discount in the aggregate of approximately RMB28 million on the selling price of our EV battery products sold to one of our major OEM customers, in consideration of the temporary slowdown in the EV industry in China in early 2023 and the long-term strategic cooperation with the customer, and (iii) the higher unit manufacturing costs attributable to the decrease in sales of our EV battery products, while the fixed costs did not decrease to the same extent.

In 2021, we recorded gross loss of our other businesses of RMB10.7 million, with a negative gross profit margin of 4.0%, primarily due to the gross loss for the sales of our wastes, mainly including crude NMP, as a result of the increase in corresponding raw material costs and that our selling price for those crude NMP did not increase to the same extent. In 2022, we also managed to turn the gross loss of our other businesses into gross profit of RMB210.7 million, with a gross profit margin of 13.1%. Such change was primarily due the fact that we significantly increased our sales of battery components in the second half of 2022, which were profitable.

Gross Profit/(Loss) and Gross Profit Margin by Product - Battery Type

		Y	ear Ended l	December 3		Six	Months E	nded June	30,			
	2020		202	21	202	2	202	22	2023			
	Gross Profit/ (loss)	Gross Profit Margin	Gross Profit/ (loss)	Gross Profit Margin	Gross Profit/ (loss)	Gross Profit Margin	Gross Profit/ (loss)	Gross Profit Margin	Gross Profit/ (loss)	Gross Profit Margin		
				(in RMB thousands, except for percentages)								
							(unaud					
LFP battery product Ternary lithium battery	96,286	13.7%	(280,103)	(16.1)%	837,446	6.6%	(169,738)	(5.2)%	269,468	5.1%		
products	11,005	7.3%	(34,114)	(33.5)%	40,202	9.5%	26,259	9.2%	(21,422)	(7.0)%		
Other businesses	3,807	7.4%	(10,663)	(4.0)%	210,640	13.1%	2,189	0.5%	19,188	1.9%		
Total	111,098	12.2%	(324,880)	(15.4)%	1,088,288	7.4%	(141,290)	(3.5)%	267,234	4.1%		

During the Track Record Period, the gross profit or loss from the sales of our LFP battery products was primarily affected by (i) the fluctuation in purchase prices of raw materials, (ii) the release of the benefit of economies of scale as the result of our expansion of production capacity, (iii) the prevailing industry trend, and (iv) product mix, particularly in different battery capacity. The gross profit or loss from the sales of our ternary lithium battery products experienced stronger fluctuation during the Track Record Period, primarily due to (i) the relatively small production volume of our ternary lithium battery products as a result of the then limited production capacity and we were yet to form economies of scale for the ternary lithium battery products, and (ii) the strong fluctuation in purchase prices of cathode materials of ternary lithium battery products.

Gross Profit/(Loss) and Gross Profit Margin by Region

		Ye	ear Ended D	Six	Months E	nded June	30,			
	2020		202	21	202	2	2022		2023	
	Gross Profit/ (loss)	Gross Profit Margin	Gross Profit/ (loss)	Gross Profit Margin	Gross Profit/ (loss)	Gross Profit Margin	Gross Profit/ (loss)	Gross Profit Margin	Gross Profit/ (loss)	Gross Profit Margin
		(in RMB thousands, except for percentages)								
							(unaud	lited)		
PRC	109,805	12.1%	(333,607)	(15.9)%	1,071,086	7.4%	(161,011)	(4.1)%	210,764	3.4%
Overseas	1,293	51.5%	8,727	50.0%	17,202	10.3%	19,721	17.7%	56,470	15.0%
Total	111,098	12.2%	(324,880)	(15.4)%	1,088,288	7.4%	(141,290)	(3.5)%	267,234	4.1%

During the Track Record Period, sales to overseas customers were more profitable than sales to domestic customers primarily because the products we sold to overseas were mainly customized ESS battery packs that commanded higher selling prices and resulted in a higher gross profit margin. The gross profit margin for the sales to overseas customers decreased from 51.5% in 2020 and 50.0% in 2021 to 10.3% in 2022, primarily because (i) the competitive prices we offered to our overseas customers in 2022 due to the increasing competition in overseas markets and in consideration of obtaining more market share, and (ii) the rapid increase in raw material prices in 2022. Our gross profit margin for sales to overseas customers decreased from 17.7% in the six months ended June 30, 2022 to 15.0% in the six months ended June 30, 2023, primarily due to our adjustment of selling prices in response to the increasing competition.

Other Income and Gains

Our other income and gains primarily comprise (i) government grants, (ii) interest income, (iii) foreign exchange gains, net, (iv) financial assets at fair value through profit or loss, and (v) others. Our government grants included (i) government grants related to assets, which were primarily related to our investment in equipment and plant, and (ii) government grants related to income, which were primarily subsidies for our R&D activities. None of these government grants are subject to any unfulfilled condition.

		Yea	ır Ended De	Six l	Months Ended June 30,					
	202	2020 2021		1	2022	2	20	22	20	23
			(in R	MB thousand	ges)	ges)				
			(unaudited)							
Government grants										
Related to assets	2,098	17.0%	4,032	11.4%	8,939	5.3%	3,422	14.3%	8,745	10.2%
Related to income	6,936	56.4%	15,533	44.0%	43,196	25.7%	2,322	9.7%	1,967	2.3%
Interest income	2,523	20.5%	9,211	26.0%	96,071	57.2%	14,093	58.8%	67,166	78.1%
Foreign exchange										
gains, net	_	_	4,939	14.0%	11,962	7.1%	3,230	13.5%	2,397	2.8%
Financial assets at										
fair value through										
profit or loss	_	_	_	_	2,186	1.3%	_	_	1,959	2.3%
Others	750	6.1%	1,608	4.6%	5,464	3.4%	909	3.8%	3,756	4.3%
Total	12,307	100.0%	35,323	100.0%	167,818	100.0%	23,976	100.0%	85,990	100.0%
-										
as % of Total										
Revenue		1.4%		1.7%		1.1%		0.6%		1.3%

Selling and Distribution Expenses

Our selling and distribution expenses primarily include (i) warranties granted to the battery products sold and after services, (ii) salaries and welfare for employees for our sales and distribution personnel, (iii) marketing fees, (iv) entertainment fees incurred from our sales and marketing activities, (v) traveling expenses, (vi) depreciation and amortization for properties and equipment related to selling and distribution activities, and (vii) share incentive expense.

_		Yes	ar Ended Do		Six N	Months Er	Ended June 30,				
	202	2020		1	2022	2022		2022		23	
-			(ii	tages)							
Warranties and after											
services	20,061	58.9%	36,652	50.7%	239,078	74.5%	68,499	69.3%	91,658	58.1%	
Salaries and welfare	6,640	19.5%	20,766	28.7%	37,964	11.8%	15,584	15.8%	18,189	11.5%	
Marketing fees	3,338	9.8%	5,381	7.4%	8,270	2.6%	2,241	2.3%	17,183	10.9%	
Entertainment fees	1,854	5.4%	2,755	3.8%	6,135	1.9%	1,461	1.5%	5,904	3.7%	
Traveling expenses	1,211	3.6%	2,664	3.7%	3,458	1.1%	1,791	1.8%	4,005	2.5%	
Depreciation and											
amortization	58	0.2%	459	0.6%	6,176	1.9%	190	0.2%	7,442	4.7%	
Share incentive											
expense	_	_	_	_	550	0.2%	_	0.0%	1,310	0.8%	
Others	874	2.6%	3,669	5.1%	19,164	6.0%	9,131	9.1%	12,024	7.8%	
Total	34,036	100.0%	72,346	100.0%	320,795	100.0%	98,897	100.0%	157,715	100.0%	
as M. of Total											
as % of Total		2 007		2 101		2 207		2 501		2 10	
Revenue		3.8%		3.4%		2.2%		2.5%		2.4%	

During the Track Record Period, expenses for warranties and after services were the largest component of our selling and distribution expenses. As expenses for warranties and after services are directly linked to our sales volume, we expect such expenses to grow in line with our sales and continue to account for the largest component of our selling and distribution expenses.

Administrative Expenses

Our administrative expenses primarily comprise (i) salaries and welfare for our administrative personnel, (ii) office expenses, (iii) depreciation and amortization for properties and equipment related to administrative activities, (iv) consultancy fee paid to various agencies such as audit, applications of patents and legal advice, (v) traveling expenses, (vi) taxes, and (vii) share incentive expense.

_		Year Ended December 31,							Six Months Ended June 30,			
_	202	2020		2021 2022		2 20		22	20	23		
			(in R	RMB thousan	ds, except f	or percen	tages)					
							(unau	dited)				
Salaries and welfare	12,043	35.4%	71,034	44.2%	129,016	37.2%	54,243	35.7%	80,758	33.7%		
Office expenses	3,368	9.9%	23,828	14.8%	24,685	7.1%	10,744	7.1%	19,501	8.1%		
Depreciation and												
amortization	9,664	28.4%	15,949	9.9%	48,927	14.1%	24,587	16.2%	35,194	14.7%		
Consultancy fee	2,828	8.3%	8,293	5.2%	18,066	5.2%	8,736	5.8%	27,364	11.4%		
Traveling expenses	482	1.4%	1,349	0.8%	2,101	0.6%	1,222	0.8%	2,381	1.0%		
Taxes	3,065	9.0%	3,768	2.3%	22,040	6.4%	4,330	2.9%	23,719	9.9%		
Share incentive expense	-	-	29,706	18.5%	90,121	26.0%	44,559	29.4%	46,053	19.2%		
Others	2,557	7.6%	6,685	4.3%	11,831	3.4%	3,338	2.1%	4,685	2.0%		
Total	34,007	100.0%	160,612	100.0%	346,787	100.0%	151,759	100.0%	239,655	100.0%		
as % of Total Revenue		3.7%		7.6%		2.4%		3.8%		3.6%		

In 2020, 2021 and 2022 and the six months ended June 30, 2022 and 2023, we recorded consultancy fee of RMB2.8 million, RMB8.3 million, RMB18.1 million, RMB8.7 million and RMB27.4 million, respectively. Such increase was primarily due to the growth of our business, which required for more expertise in areas, such as auditing, legal advice, environmental consultancy and talent recruiting.

Research and Development Expenses

Our R&D expenses primarily comprise (i) salaries and welfare for R&D personnel, (ii) expenses for raw materials and consumables used in our R&D activities, (iii) depreciation and amortization of facilities and equipment for R&D activities, (iv) consultancy fee for R&D activities in relation to consigned R&D, intelligent property agency and expert consultancy, (v) share incentive expense, (vi) office expenses, and (vii) traveling expenses.

_		Yea	r Ended De	Six !	Months Ended June 30,					
_	202	2020		2021		2022		2022		23
			(in F	or percen	tages)					
							(unau	dited)		
Salaries and welfare Raw materials and	40,122	55.2%	118,706	48.3%	390,586	50.9%	129,433	50.3%	203,129	40.2%
consumables	17,142	23.6%	74,554	30.4%	223,760	29.1%	72,406	28.2%	208,656	41.3%
Depreciation and										
amortization	12,102	16.6%	17,720	7.2%	44,993	5.9%	14,066	5.5%	33,054	6.5%
Consultancy fee	19	0.0%	1,205	0.5%	19,972	2.6%	2,320	0.9%	9,106	1.8%
Share incentive expense	-	-	12,903	5.3%	41,272	5.4%	19,355	7.5%	27,767	5.5%
Office expenses	170	0.2%	6,778	2.8%	28,338	3.7%	7,538	2.9%	12,175	2.4%
Traveling expense	357	0.5%	838	0.3%	2,641	0.3%	1,825	0.7%	2,342	0.5%
Others ⁽¹⁾	2,804	3.9%	12,854	5.2%	16,123	2.1%	10,199	4.0%	9,017	1.8%
Total	72,716	100.0%	245,558	100.0%	767,685	100.0%	257,142	100.0%	505,246	100.0%
as % of Total Revenue		8.0%		11.6%		5.2%		6.4%		7.7%

⁽¹⁾ Mainly including testing fees and maintenance expense.

In 2020, 2021 and 2022 and the six months ended June 30, 2022 and 2023, we recorded research and development expenses of RMB72.7 million, RMB245.6 million, RMB767.7 million, RMB257.1 million and RMB505.2 million, respectively. Such increase was primarily due to the increasing research and developments activities brought about by the overall growth of our business to satisfy the different needs of our customers and also maintain our competitive advantages in the lithium-ion battery industry.

During the Track Record Period, the salaries and welfare remained as the largest part of our research and development expenses. In 2020, 2021 and 2022 and the six months ended June 30, 2022 and 2023, the amounts of salaries and welfare expenses were RMB40.1 million, RMB118.7 million, RMB390.6 million, RMB129.4 million and RMB203.1 million, respectively. Such increase was primarily due to an increase in number of R&D personnel and an increase in per capita salaries to attract more talents.

In 2020, 2021 and 2022 and the six months ended June 30, 2022 and 2023, the amounts of consultancy fees of were RMB19,000, RMB1.2 million, RMB20.0 million, RMB2.3 million and RMB9.1 million, respectively. Such increase was primarily due to the increasing need of external professional advice and expertise in relation to our R&D activities in response to the overall growth of our business and different needs of our customers.

In 2020, 2021 and 2022, the amount of others were RMB2.8 million, RMB12.9 million and RMB16.1 million, respectively. Such increase was primarily due to the overall growth of our business which requires more R&D activities, which incurred more fees and expenses for sample testing and R&D equipment.

Finance Costs

Our finance costs primarily comprise (i) interest expenses on bank loans and other loans, and (ii) interest expenses on lease liabilities.

The table below sets forth a breakdown of our finance costs and as percentages of our total revenue for the periods indicated.

_		Ye	ar Ended D		Six I	Months E	nded Jun	d June 30, 2023			
	202	0	202	2021		2022 20)22 20		23	
			(in	RMB thousa	ınds, except j	ages)					
				(unaudited							
Interest expenses on bank loans and other											
loans	11,851	52.0%	30,673	93.9%	227,390	120.4%	111,352	142.4%	120,774	106.8%	
Interest expenses on lease liabilities	10,924	48.0%	1,986	6.1%	1,814	0.9%	935	1.2%	810	0.7%	
Less: interest capitalized ⁽¹⁾	-	-	-	-	(40,279)	(21.3)%	(34,109)	(43.6)%	(8,470)	(7.5)%	
Total	22,775	100.0%	32,659	100.0%	188,925	100.0%	78,178	100.0%	113,114	100.0%	
as % of Total Revenue		2.5%		1.5%		1.3%		1.9%		1.7%	

⁽¹⁾ Interests on borrowings directly attributable to construction of our production facilities were capitalized.

Income Tax Expenses

Note:

We did not record income tax expenses in 2020 and 2021 and the six months ended June 30, 2022, primarily due to that we did not record taxable income during the corresponding year or period. We recorded income tax expenses of RMB25,000 and RMB1.6 million in 2022 and the six months ended June 30, 2023, respectively, primarily due to that one of our subsidiaries recorded taxable income in the corresponding year/period.

PERIOD-TO-PERIOD COMPARISON OF RESULTS OF OPERATIONS

Six Months Ended June 30, 2023 Compared to Six Months Ended June 30, 2022

Revenue

	Six Month June		
	2022	2023	% Change
	(in RMB thousa (unaudited)	ands, except for	percentages)
Revenue			
EV battery products	1,662,547	1,247,794	(24.9)%
ESS battery products	1,881,473	4,320,526	129.6%
Other businesses	472,555	1,026,474	117.2%
Total	4,016,575	6,594,794	64.2%

Our revenue increased by 64.2% from RMB4,016.6 million in the six months ended June 30, 2022 to RMB6,594.8 million in the six months ended June 30, 2023, primarily due to the strong growth in revenue from our ESS battery products and our other businesses.

EV Battery Products

	Six Month June		
	2022	2023	% Change
	(in RMB thousa (unaudited)	unds, except for	percentages)
EV battery products	1,662,547	1,247,794	(24.9)%
Percentage of revenue	41.4%	18.9%	
	Six Month	s Ended	
	June	30,	
	2022	2023	% Change
EV battery products			
Sales volume (GWh)	2.20	1.82	(17.3)%
Average selling price (RMB/Wh)	0.76	0.69	(9.2)%

Our revenue from sales of EV battery products decreased by 24.9% from RMB1,662.5 million in the six months ended June 30, 2022 to RMB1,247.8 million in the six months ended June 30, 2023, primarily due to the decrease in sales volume of our EV battery products by 17.3% from 2.20GWh in the six months ended June 30, 2022 to 1.82GWh in the six months ended June 30, 2023, which was primarily because (i) the temporary slowdown in the EV industry in China in early 2023, as a result of the decline in EV subsidies and the competition from ICE vehicles, directly affected the market demands for EVs, (ii) certain EV manufacturers did not place their orders for EV batteries in early 2023 because they expected the price of EV batteries to further decrease as the price of lithium carbonate, decreased and the expectation that such decrease may continue, (iii) we were leaning our focus towards higher-end car models and the relevant products were still in the process of being upgraded or developed, and (iv) the sales return of approximately RMB157 million of our EV battery products. Such customer was a designated EV battery pack supplier of an EV manufacturer that directly requested the use of our products, and the reason for the sales return was that the EV manufacturer upgraded its car models in response to the market competition and thus changed the demands for our EV battery products. We have established business relationship with such customer since 2019, and it was among the top five largest customers in 2020, 2021 and 2022. We negotiated with the customer and accepted the sales return in consideration of long-term strategic cooperation with it and the EV manufacturer, and that those EV battery products could be compatible for other similar car models in the markets and ready for resales after limited adjustment. Such sales return was one-off in nature and was the result of commercial negotiation and was not due to any product defects of ours and there was no dispute between us and the customer in relation to such sales return. Our relationship with the customer and the EV manufacturer was unaffected by the sales return and we continue to provide EV battery products for such EV manufacturer afterwards. The decrease in the average selling price of our EV battery products from RMB0.76 per Wh in the six months ended June 30, 2022 to RMB0.69 per Wh in the six months ended June 30, 2023 also drove the decrease in our revenue from sales of EV battery products, which was primarily due to the decrease in prices of key raw materials, and it was in line with the prevailing trend in the EV battery market.

ESS Battery Products

	Six Months Ended June 30,			
	2022	2023	% Change	
	(in RMB thouse (unaudited)	unds, except for	percentages)	
ESS battery products Percentage of revenues	1,881,473 46.8%	4,320,526 65.5%	129.6%	
	Six Month June			
	2022	2023	% Change	
ESS battery products Sales volume (GWh)	2.50	5.95	138.0%	
Average selling price (RMB/Wh)	0.75	0.73	(2.7)%	

Our revenue from sales of ESS battery products increased by 129.6% from RMB1,881.5 million in the six months ended June 30, 2022 to RMB4,320.5 million in the six months ended June 30, 2023, primarily due to a 138.0% increase in sales volume from 2.50GWh in the six months ended June 30, 2022 to 5.95GWh in the six months ended June 30, 2023, which was attributable to (i) the rapid development of the ESS industry globally and our allocation of more resources to develop our ESS battery products in responses to the increase in market demand, (ii) the expansion of our production capacity, and (iii) our continuous efforts in expanding our ESS customer base. The increase in sales volume was partially offset by a 2.7% decrease in the average selling price from RMB0.75 per Wh in the six months ended June 30, 2022 to RMB0.73 per Wh in the six months ended June 30, 2023. Such decrease was primarily due to the decrease in prices of key raw materials, and it was in line with the prevailing trend in the ESS battery market.

Other Businesses

Our revenue from other businesses increased by 117.2% from RMB472.6 million for the six months ended June 30, 2022 to RMB1,026.5 million for the six months ended June 30, 2023, primarily due to the sales of battery components in the six months ended June 30, 2023. During the same period, we offered a sales discount of approximately RMB56.0 million to a major customer for the sales of battery components in consideration of increasing market competition and the strategic long-term co-operation with this customer.

Cost of Sales			
	Six Month June		
	2022	2023	% Change
	(in RMB thousa (unaudited)	ends, except for	percentages)
Cost of Sales for Battery Products			
Cost of Sales			
Raw material costs			
Cathode materials	1,638,434	2,551,679	55.7%
Anode materials	592,066	743,842	25.6%
Separators	139,700	233,767	67.3%
Electrolytes	389,744	358,929	(7.9)%
Other materials	328,858	481,751	46.5%
Sub-total	3,088,802	4,369,968	41.5%

Six Months Ended

	DIM INTOINTING E	Hucu	
	June 30,		
	2022	2023	% Change
	(in RMB thousands (unaudited)	s, except for	percentages)
Manufacturing costs			
Depreciation and amortization	109,178	302,162	176.8%
Other manufacturing costs	234,890	361,800	54.0%
Sub-total	344,068	663,962	93.0%
Direct labor costs	254,631	286,346	12.5%
Cost of Sales for Other Businesses			
Other costs	470,364	1,007,284	114.1%
Total	4,157,865	6,327,560	52.2%
Percentage of revenue	103.5%	95.9%	

Our cost of sales increased significantly from RMB4,157.9 million in the six months ended June 30, 2022 to RMB6,327.6 million in the six months ended June 30, 2023, primarily due to (i) a 41.5% increase in raw materials costs, as a result of a significant increase in sales volume of our battery products; (ii) a 93.0% increase in manufacturing costs as a result of our increased number of production facilities in operation in the six months ended June 30, 2023 and the 65.3% increase in sales volume; and (iii) a 114.1% increase in other costs, as a result of an increase in costs for sales of battery components.

Cost of Raw Materials Per Wh

	Six Months June 3		
	2022	2023	% Change
	(in RMB per W	h, except for p	percentages)
EV battery products	0.61	0.56	(8.2)%
Percentage of per unit cost of sales	84.5%	80.1%	
ESS battery products	0.70	0.56	(20.0)%
Percentage of per unit cost of sales	83.2%	82.8%	
Total	0.66	0.56	(15.2)%
Percentage of per unit cost of sales	83.8%	82.1%	

The unit cost of raw materials for our EV battery products decreased by 8.2% from RMB0.61 per Wh in the six months ended June 30, 2022 to RMB0.56 per Wh in the six months ended June 30, 2023, primarily due to the decrease in prices of raw materials in the six months ended June 30, 2023. For the same reason, the unit cost of raw materials for ESS battery products decreased by 20.0% from RMB0.70 per Wh for the six months ended June 30, 2022 to RMB0.56 per Wh in the six months ended June 30, 2023. Correspondingly, the unit cost of raw materials as a percentage of unit cost of sales of our EV battery products and ESS battery products decreased from 84.5% and 83.2% in the six months ended June 30, 2022 to 80.1% and 82.8% in the six months ended June 30, 2023, respectively.

Manufacturing Costs Per Wh

	Six Mont June		
	2022	2023	% Change
	(in RMB per	Wh, except for	percentages)
EV battery products	0.06	0.09	50.0%
Percentage of per unit cost of sales	8.9%	13.3%	
ESS battery products	0.08	0.08	_
Percentage of per unit cost of sales	9.7%	12.2%	
Total	0.07	0.09	28.6%
Percentage of per unit cost of sales	9.3%	12.5%	

The unit manufacturing costs of our EV battery products increased by 50% from RMB0.06 per Wh in the six months ended June 30, 2022 to RMB0.09 per Wh in the six months ended June 30, 2023, primarily due to the decrease in sales of our EV battery products in the six months ended June 30, 2023, which reduced the economies of scale of manufacturing our EV battery products as the fixed costs thereof did not decrease to the same extent. The unit manufacturing costs of our ESS battery products remained relatively stable at RMB0.08 per Wh in the six months ended June 30, 2022 and 2023. As the result, the unit manufacturing costs of our battery products increased by 28.6% from RMB0.07 per Wh in the six months ended June 30, 2022 to RMB0.09 per Wh in the six months ended June 30, 2023.

Direct Labor Costs Per Wh

	Six Mont		
	2022	2023	% Change
	(in RMB per	Wh, except for	percentages)
EV battery products	0.05	0.05	_
Percentage of per unit cost of sales	6.6%	6.5%	
ESS battery products	0.06	0.03	(50.0)%
Percentage of per unit cost of sales	7.1%	5.0%	
Total	0.05	0.04	(20.0)%
Percentage of per unit cost of sales	6.9%	5.4%	

The unit direct labor costs of our EV battery products remained relatively stable as RMB0.05 per Wh in the six months ended June 30, 2022 and 2023, respectively. The unit direct labor costs of our ESS battery products decreased by 50.0% from RMB0.06 per Wh in the six months ended June 30, 2022 to RMB0.03 per Wh in the six months ended June 30, 2023, primarily due to continuous efforts to improve the production efficiency. As a result, the unit director labor costs of our battery products decrease by 20.0% from RMB0.05 per Wh in the six months ended June 30, 2022 to RMB0.04 per Wh in the six months ended June 30, 2023, reflecting our improvement of production efficiency.

Gross Profit/(Loss) and Gross Profit Margin

	Six Months Ended June 3	
	2022	2023
	(in RMB thousands	
	(unaudited)	
Gross Profit/(Loss)		
EV Battery Products	83,107	(32,083)
ESS Battery Products	(226,586)	280,129
Other businesses	2,189	19,188
Total	(141,290)	267,234
Gross Profit/(loss) Margin	(3.5)%	4.1%

We managed to turn the gross losses of RMB141.3 million in the six months ended June 30, 2022 into gross profits of RMB267.2 million in the six months ended June 30, 2023, primarily due to that we managed to turn the gross losses of our ESS battery products in the six months ended June 30, 2022 into the gross profits in the six months ended June 30, 2023. Such change was primarily due to (i) the decrease of prices of key raw materials, (ii) our further improved production efficiency, and (iii) our strategic adjustment of our product offering.

In the six months ended June 30, 2023, our battery products average selling price decreased by 2.7% to RMB0.72 per Wh from RMB0.75 per Wh in the six months ended June 30, 2022, which was primarily due to the decrease in the prices of key raw materials, and it was in line with the prevailing market trend.

On the other hand, our per unit cost of sales for our battery products decreased by 11.5% from RMB0.78 per Wh in the six months ended June 30, 2022 to RMB0.69 per Wh in the six months ended June 30, 2023, among which (i) our raw material costs decreased by 15.2% from RMB0.66 per Wh in the six months ended June 30, 2022 to RMB0.56 per Wh in the six months ended June 30, 2023 primarily due to the decrease in purchase prices of raw materials; and (ii) our manufacturing costs and director labor costs together decreased by 7.7% from RMB0.13 per Wh in the six months ended June 30, 2022 to RMB0.12 per Wh in the six months ended June 30, 2023, primarily due to (a) our continuous efforts in improving production efficiency, and (b) the benefit of economies of scale as we further increased our production capacity.

EV Battery Products

Six Months Ended June 30,

_	2022	2	2023	3
	(in RMB (unaudi		ept for percent	tages)
	Gross	Gross	Gross	Gross
	Profit/	Profit	Profit/	Profit
	(Loss)	Margin	(Loss)	Margin
EV battery products	83,107	5.0%	(32,083)	(2.6)%

We recorded gross profits of RMB83.1 million, with a gross profit margin of 5.0%, for our EV battery products in the six months ended June 30, 2022. However, we recorded gross losses of RMB32.1 million, with a negative gross profit margin of 2.6%, for our EV battery products in the six months ended June 30, 2023. Such change was primarily due to (i) a 9.2% decrease in average selling price of our EV battery products from RMB0.76 per Wh in the six months ended June 30, 2022 to RMB0.69 per Wh in the six months ended June 30, 2023, and (ii) an increase in the unit manufacturing costs of our EV battery products by 50.0% from RMB0.06 per Wh in the six months ended June 30, 2022 to RMB0.09 per Wh in the six months ended June 30, 2023, primarily due to the decrease in sales of our EV battery products in the six months ended June 30, 2023 which reduced the economies of scale of manufacturing our EV battery products as the fixed costs thereof did not decrease to the same extent. The 8.2% decrease in the unit raw material costs of our EV battery products from RMB0.61 per Wh in the six months ended June 30, 2022 to RMB0.56 per Wh in the six months June 30, 2023 partially offset the negative impact from the decrease of average selling prices and increase of unit manufacturing costs. In addition, we offered a one-off discount in the aggregate of approximately RMB28 million on the selling price of our EV battery products sold to one of our major OEM customers, in consideration of the temporary slowdown in the EV industry in China in early 2023 and the long-term strategic cooperation with the customer, which also led to the gross losses for our EV battery products in the six months ended June 30, 2023.

ESS battery products

	Six	Months	Ended	June	30.
--	-----	--------	-------	------	-----

	2022	,	2023	3
	(in RMB i (unaudi		ds, except for percentages)	
	Gross	Gross	Gross	Gross
	Profit/	Profit	Profit/	Profit
	(Loss)	Margin	(Loss)	Margin
ESS battery products	(226,586)	(12.0)%	280,129	6.5%

We managed to turn the gross losses from our ESS battery products of RMB226.6 million with a negative profit margin of 12.0% in the six months ended June 30, 2022 to the gross profits of RMB280.1 million with a gross profit margin of 6.5% in the six months ended June 30, 2023. Such change was primarily due to (i) a 20.0% decrease in unit cost of raw materials of our ESS battery products from RMB0.70 per Wh in the six months ended June 30, 2022 to RMB0.56 per Wh in the six months ended June 30, 2023, as a result of the decrease in the prices of raw materials, and (ii) a 50.0% decrease in unit direct labor costs of our ESS battery products from RMB0.06 per Wh in the six months ended June 30, 2022 to RMB0.03 per Wh in the six months ended June 30, 2023, as a result of our economies of scale as we rapidly increased our production capacity and improved production efficiency. The 2.7% decrease in the average selling price of our ESS battery products from RMB0.75 per Wh in the six months ended June 30, 2022 to RMB0.73 per Wh in the six months ended June 30, 2023 partially offset the gain from decrease in unit cost of raw materials and direct labor costs.

Other Income and Gains

Other income and gains increased significantly from RMB24.0 million in the six months ended June 30, 2022 to RMB86.0 million in the six months ended June 30, 2023, primarily due to an increase in interest income of RMB53.1 million, which was attributable to an increase in bank balances and time deposits, primarily as a result of the receiving of proceeds from Pre-IPO Investments in the second half of 2022.

Selling and Distribution Expenses

	Six Months Ended June 30,		
	2022	2023	% Change
	(in RMB thousand (unaudited)	ds, except for	percentages)
Selling and distribution expenses Percentage of revenue	98,897 2.5%	157,715 2.4%	59.5%

Selling and distribution expenses increased by 59.5% from RMB98.9 million in the six months ended June 30, 2022 to RMB157.7 million in the six months ended June 30, 2023, primarily due to (i) a significant increase in warranties and after services fees of RMB23.2 million, attributable to an increase in sales volume of our battery products, (ii) an increase in marketing fees of RMB14.9 million, attributable to the increasing needs of marketing and promotion services to further enhance our market recognition, and (iii) an increase in depreciation and amortization of RMB7.3 million attributable to our purchase of properties and equipment related to selling and distribution activities for our expansion. As a percentage of our revenue, selling and distribution expenses decreased from 2.5% in the six months ended June 30, 2022 to 2.4% in the six months ended June 30, 2023 as we achieved improved economies of scale along with our business grew.

Administrative Expenses

	Six Months Ended June 30,		
	2022	2023	% Change
	(in RMB thousands, (unaudited)	except for	percentages)
Administrative expenses	151,759	239,655	57.9%
Percentage of revenue	3.8%	3.6%	

Administrative expenses increased by 57.9% from RMB151.8 million in the six months ended June 30, 2022 to RMB239.7 million in the six months ended June 30, 2023, primarily due to (i) an increase in salaries and welfare of RMB26.5 million, attributable to an increase in number of our administrative personnel for our expansion and an increase in per capita salaries, (ii) an increase in depreciation and amortization of RMB10.6 million attributable to our purchase of properties and equipment related to administrative activities for our expansion, (iii) an increase in consultancy fees of RMB18.6 million for the increasing needs of auditing and legal services, and (iv) an increase in tax of RMB19.4 million, attributable to the increase in property tax for our expansion of production facilities. As a percentage of our revenue, administrative expenses decreased from 3.8% in the six months ended June 30, 2022 to 3.6% in the six months ended June 30, 2023, primarily due to stronger economies of scale and the improvement of our efficiency in management.

Research and Development Expenses

	Six Months Ended June 30,		
	2022	2023	% Change
	(in RMB thousands, (unaudited)	except for	percentages)
R&D expenses Percentage of revenue	257,142 6.4%	505,246 7.7%	96.5%

R&D expenses increased by 96.5% from RMB257.1 million in the six months ended June 30, 2022 to RMB505.2 million in the six months ended June 30, 2023, primarily due to (i) an increase in salaries and welfare of RMB73.7 million attributable to an increase in number of R&D personnel and an increase in per capita salaries to attract more talents, and (ii) an increase in raw materials and consumables expenses of RMB136.3 million for our increased R&D activities. As a percentage to our revenue, research and development expenses increased from 6.4% in the six months ended June 30, 2022 to 7.7% in the six months ended June 30, 2023, primarily due to an overall increase in need of our R&D activities to meet customers' demands and maintain our competitive advantages in response to the increasing market competition.

Impairment Losses on Financial Assets

Our impairment losses on financial assets increased significantly from RMB2.2 million in the six months ended June 30, 2022 to RMB249.1 million in the six months ended June 30, 2023, primarily due to the provision for impairment losses of trade receivables we prudently recorded for certain EV battery products customers on an individual basis in consideration of their operating performance, liquidity position and our communication with them on the payment schedules.

Other Expenses

We did not record other expenses in the six months ended June 30, 2022, while we recorded other expenses of RMB5.8 million in the six months ended June 30, 2023.

Finance Costs

Our finance cost increased by 44.6% from RMB78.2 million in the six months ended June 30, 2022 to RMB113.1 million in the six months ended June 30, 2023 primarily due to an increase in interest-bearing bank borrowings to finance the construction of our production facilities and daily operation. See "– Indebtedness."

Loss for the Period

As a result of the foregoing, our loss for the period increased from RMB705.5 million in the six months ended June 30, 2022 to RMB919.7 million in the six months ended June 30, 2023.

Year Ended December 31, 2022 Compared to Year Ended December 31, 2021

Revenue

	Year Ended December 31,			
	2021	2022	% Change	
	(in RMB thouse	ands, except for	percentages)	
Revenue				
EV battery products	981,507	4,642,801	373.0%	
ESS battery products	859,459	8,400,597	877.4%	
Other businesses	268,178	1,604,380	498.3%	
Total	2,109,144	14,647,778	594.5%	

Our revenue increased significantly from RMB2,109.1 million in 2021 to RMB14,647.8 million in 2022, primarily due to the strong growth in revenues from all our products.

EV Battery Products

	Year Ended December 31,			
	2021	2022	% Change	
	(in RMB thouse	ands, except for	· percentages)	
EV battery products	981,507	4,642,801	373.0%	
Percentage of revenue	46.5%	31.7%		
	Year Ended D	ecember 31,		
	2021	2022	% Change	
EV battery products				
Sales volume (GWh)	1.87	6.13	227.8%	
Average selling price (RMB/Wh)	0.52	0.76	46.2%	

Our revenue from sales of EV battery products increased significantly from RMB981.5 million in 2021 to RMB4,642.8 million in 2022, primarily due to (i) a 227.8% increase in sales volume from 1.87GWh in 2021 to 6.13GWh in 2022, which was attributable to (a) the rapid development of EV industry in the PRC, (b) our continuous effort to expand our customer base of our EV battery products from 78 customers in 2021 to 147 customers in 2022, and (c) the expansion of our effective production capacity, and (ii) a 46.2% increase in average selling price from RMB0.52 per Wh in 2021 to RMB0.76 per Wh in 2022, which was primarily attributable to our update of selling prices in response to the increased purchase price of key raw materials. In response to raw material price increase, in November 2021, we started to adjust our pricing by entering into supplemental agreements with our customers. In the second quarter of 2022, we started to introduce price adjustment mechanism into our contracts with customers in response to fluctuations in raw material prices. The new pricing mechanism is made possible by the market dynamics and our increasing bargaining power. The higher selling price of our EV battery products was also in line with the prevailing trend in the EV battery market.

ESS Battery Products

	Year Ended December 31,		
	2021	2022	% Change
	(in RMB thouse	unds, except for	percentages)
ESS battery products	859,459	8,400,597	877.4%
Percentage of revenues	40.7%	57.4%	
	Year Ended D	ecember 31,	
	2021	2022	% Change
ESS battery products			
Sales volume (GWh)	1.43	10.48	632.9%
Average selling price (RMB/Wh)	0.60	0.80	33.3%

Our revenue from sales of ESS battery products increased significantly from RMB859.5 million in 2021 to RMB8,400.6 million in 2022, primarily due to (i) a significant increase in sales volume from 1.43GWh in 2021 to 10.48GWh in 2022, which was attributable to (a) the rapid development of the global ESS industry and our allocation of more resources to develop our ESS battery products in responses to the increase in market demand, (b) the expansion of our effective production capacity, and (c) our continuous efforts in expanding our customer base of our ESS battery products from 206 customers in 2021 to 273 customers in 2022, and (ii) a 33.3% increase in the average selling price from RMB0.60 per Wh in 2021 to RMB0.80 per Wh in 2022, primarily due to our adjustment of selling prices in response to the increased purchase price of key raw materials. The higher selling price of our ESS battery products was also in line with the prevailing trend in the ESS battery market.

Other Businesses

Our revenue from other businesses increased significantly from RMB268.2 million in 2021 to RMB1,604.4 million in 2022, primarily due to a significant increase in revenue from sales of wastes and others, which was attributable to (i) an increase in sales of wastes, primarily crude NMP, generated in our manufacturing process, which was in line with our rapidly increased production volume of battery products, (ii) an increase in average selling price of wastes due to the increase in market prices of raw materials that could be recycled from the wastes, and (iii) a significant increase in sales of battery components in 2022. Despite the increase in an absolute amount from 2021 to 2022, the revenue from sales of wastes as a percentage of our total revenue decreased from 11.9% in 2021 to 5.4% in 2022, primarily due to our adoption of new arrangement for the disposal of crude NMP since July 2022. See "- Principal Components of Statement of Profit or Loss and Other Comprehensive Income – Revenue – Revenue by Product – Battery Type."

Cost of Sales

Cost of Butes			
	Year Ended I	December 31,	
	2021	2022	% Change
	(in RMB thous	ands, except for	percentages)
Cost of Sales for Battery Products			
Cost of sales			
Raw material costs			
Cathode materials	661,350	6,498,935	882.7%
Anode materials	365,513	1,768,638	383.9%
Separators	87,828	446,832	408.8%
Electrolytes	268,390	1,102,621	310.8%
Other materials	278,938	1,018,766	265.2%
Sub-total	1,662,019	10,835,792	552.0%

	Year Ended December 31,		31,	
	2021	2022	% Change	
	(in RMB thousa	nds, except for	· percentages)	
Manufacturing costs				
Depreciation and amortization	98,401	341,624	247.2%	
Other manufacturing costs	220,149	488,410	121.9%	
Sub-total	318,550	830,034	160.6%	
Direct labor costs	174,614	499,924	186.3%	
Cost of Sales for Other Businesses				
Other costs	278,841	1,393,740	399.8%	
Total	2,434,024	13,559,490	457.1%	
Percentage of revenue	115.4%	92.6%		

Our cost of sales increased significantly from RMB2,434.0 million in 2021 to RMB13,559.5 million in 2022, primarily due to (i) a 552.0% increase in raw materials costs, as a result of (a) a 403.3% increase in sales volume of our battery products, and (b) an increase in purchase prices of raw materials; (ii) a 160.6% increase in manufacturing costs as a result of our increased number of production facilities in operation in 2022 and the 403.3% increase in sales volume; (iii) a 186.3% increase in direct labor costs as a result of an increase in the number of our production employees from approximately 3,231 as of December 31, 2021 to approximately 5,249 as of December 31, 2022 and the 403.3% increase in sales volume; and (iv) a significant increase in other costs, as a result of an (a) increase in costs for sales of wastes, which was mainly attributable to an increase in the production volume of our battery products and (b) a significant increase in sales of battery components since the second half of 2022.

Cost of Raw Materials Per Wh

	Year Ended December 31,		
	2021	2022	% Change
	(in RMB per	Wh, except for	percentages)
EV battery products	0.47	0.64	36.2%
Percentage of per unit cost of sales	81.2%	87.9%	
ESS battery products	0.55	0.66	20.0%
Percentage of per unit cost of sales	73.0%	89.8%	
Total	0.50	0.65	30.0%
Percentage of per unit cost of sales	77.1%	89.1%	

Due to a rapid increase in the purchase prices of our raw materials, the unit cost of raw materials for our EV battery products increased by 36.2% from RMB0.47 per Wh in 2021 to RMB0.64 per Wh in 2022. For the same reason, the unit cost of raw materials for ESS battery products increased by 20.0% from RMB0.55 per Wh in 2021 to RMB0.66 per Wh in 2022. Due to the increasing raw material costs and our continuous efforts to improve the production efficiency which lowered the unit manufacturing and direct labor costs, the unit cost of raw materials as a percentage of unit cost of sales of our EV battery products and ESS battery products increased from 81.2% and 73.0% in 2021 to 87.9% and 89.8% in 2022, respectively.

Manufacturing Costs Per Wh

	Year Ended December 31,		·• <u>•</u>	
	2021	2022	% Change	
	(in RMB per	Wh, except for	percentages)	
EV battery products	0.07	0.06	(14.3)%	
Percentage of per unit cost of sales	12.3%	7.7%		
ESS battery products	0.13	0.05	(61.5)%	
Percentage of per unit cost of sales	17.3%	6.3%		
Total	0.10	0.05	(50.0)%	
Percentage of per unit cost of sales	14.8%	6.8%		

Direct Labor Costs Per Wh

	Year Ended December 31,		
	2021	2022	% Change
	(in RMB per Wh	except for	percentages)
EV battery products	0.04	0.03	(25.0)%
Percentage of per unit cost of sales	6.5%	4.4%	
ESS battery products	0.07	0.03	(57.1)%
Percentage of per unit cost of sales	9.7%	3.9%	
Total	0.05	0.03	(40.0)%
Percentage of per unit cost of sales	8.1%	4.1%	

In 2022, both of our unit manufacturing costs and direct labor costs decreased both in absolute terms and as a percentage of our unit cost of sales, reflecting further improvement of our production efficiency.

Gross Profit/(Loss) and Gross Profit Margin

	Year Ended December 31,		
	2021	2022	
	(in RMB thousands, except for percentages)		
Gross Profit/(Loss)			
EV Battery Products	(103,289)	146,207	
ESS Battery Products	(210,928)	731,441	
Other businesses	(10,663)	210,640	
Total	(324,880)	1,088,288	
Gross Profit/(loss) Margin	(15.4)%	7.4%	

We managed to turn the gross loss of both of our EV and ESS battery products into gross profit in 2022 and recorded a gross profit of RMB1,088.3 million in total, with a gross profit margin of 7.4%. Such change was primarily due to (i) our adjustment of prices of our ESS battery products in response to the rapid increase of raw material prices, which was also in line with the prevailing market trends according to the F&S Report, (ii) our further improved production efficiency, and (iii) our improved product offering.

In 2022, our battery products average selling price increased by 41.1% to RMB0.79 per Wh from RMB0.56 per Wh, which reflected our efforts in adjusting our selling price in response to raw material price increase and our increasing bargaining power. In particular, in response to raw material price increase, in November 2021, we started to adjust our pricing by entering into supplemental agreements with our customers. In the second quarter of 2022, we started to introduce price adjustment mechanism into our contracts with customers in response to fluctuations in raw material prices. The new pricing mechanism is made possible by the market dynamics and our increasing bargaining power.

On the other hand, our per unit cost of sales for our battery products increased by 12.3% from RMB0.65 per Wh in 2021 to RMB0.73 per Wh in 2022, among which (i) our raw material costs increased by 30.0% from RMB0.50 per Wh in 2021 to RMB0.65 per Wh in 2022 primarily due to increases in raw material prices; (ii) our manufacturing costs decreased by 50.0% from RMB0.10 per Wh in 2021 to RMB0.05 per Wh in 2022, and our direct labor costs decreased by 40.0% from RMB0.05 per Wh in 2021 to RMB0.03 per Wh in 2022, primarily due to (i) our continuous efforts in improving production efficiency, and (ii) the benefit of economies of scale as we further increase our production capacity.

In 2022, we also managed to turn the gross loss of our other businesses into gross profit of RMB210.7 million, with a gross profit margin of 13.1%, as compared to the gross loss of RMB10.7 million in 2021. Such change was primarily due to the fact that we significantly increased our sales of battery components in the second half of 2022, which were profitable.

EV Battery Products

	Year Ended December 31,				
	20	21	20	22	
	(in RM	AB thousands, e	xcept for percen	itages)	
	Gross	Gross Profit	Gross	Gross Profit	
	Profit/(Loss)	Margin	Profit/(Loss)	Margin	
EV battery products	(103,289)	(10.5)%	146,207	3.1%	

We managed to turn the gross loss from our EV battery products of RMB103.3 million with negative gross profit margin of 10.5% in 2021 to gross profit of RMB146.2 million with gross profit margin of 3.1% in 2022, primarily due to (i) a 46.2% increase in the average selling price of our EV battery products from RMB0.52 per Wh in 2021 to RMB0.76 per Wh in 2022 as we adjusted our selling prices in response to the rapid increase in purchase price of key raw materials in 2022, and (ii) a 14.3% decrease in unit manufacturing cost of our EV battery products from RMB0.07 per Wh in 2021 to RMB0.06 per Wh in 2022, and a 25.0% decrease in unit direct labor costs of our EV battery products from RMB0.04 per Wh in 2021 to RMB0.03 per Wh in 2022, as a result of our economies of scale as we expanded our production capacity and improved production efficiency. The 36.2% increase in unit cost of raw materials from RMB0.47 per Wh in 2021 to RMB0.64 per Wh in 2022 partially offset the gain from higher average selling prices and lower manufacturing costs.

ESS battery products

	Year Ended December 31,				
	20	21	20	22	
	(in RM	AB thousands, e.	xcept for percen	etages)	
	Gross	Gross Profit	Gross	Gross Profit	
	Profit/(Loss)	Margin	Profit/(Loss)	Margin	
ESS battery products	(210,928)	(24.5)%	731,441	8.7%	

We managed to turn the gross loss from our ESS battery products of RMB210.9 million with a negative profit margin of 24.5% in 2021 to the gross profit of RMB731.4 million with a gross profit margin of 8.7% in 2022. Such change was primarily due to (i) a 33.3% increase in the average selling price of our ESS battery products from RMB0.60 per Wh in 2021 to RMB0.80 per Wh in 2022 as we adjusted our selling prices of some ESS battery products in responses to the rapid increase in purchase prices of raw materials, and (ii) a 61.5% decrease in unit manufacturing costs of our ESS battery products from RMB0.13 per Wh in 2021 to RMB0.05 per Wh in 2022 and a 57.1% decrease in unit direct labor costs of our ESS battery products from RMB0.07 per Wh in 2021 to RMB0.03 per Wh in 2022, as a result of our economies of scale as we rapidly increased our production capacity and improved production efficiency. The 20.0% increase in unit cost of raw materials from RMB0.55 per Wh in 2021 to RMB0.66 per Wh in 2022 partially offset the gain from higher average selling prices and lower manufacturing and direct labor costs.

Other Income and Gains

Other income and gains increased by 375.1% from RMB35.3 million in 2021 to RMB167.8 million in 2022, primarily due to (i) an increase in interest income of RMB86.9 million, which was attributable to an increase in our time deposits, and (ii) an increase in government grants of RMB32.6 million as subsidies for our construction of production facilities and contributions for the development of local economies.

Selling and Distribution Expenses

	Year Ended December 31,			
	2021	2022	% Change	
	(in RMB thousands,	except for	percentages)	
Selling and distribution expenses	72,346	320,795	343.4%	
Percentage of revenue	3.4%	2.2%		

Selling and distribution expenses increased by 343.4% from RMB72.3 million in 2021 to RMB320.8 million in 2022, primarily due to (i) a significant increase in warranties and after services fees of RMB202.4 million, attributable to an increase in sales volume of our battery products, and (ii) an increase in salaries and welfare of RMB17.2 million, attributable to an increase in the number of our sales employees and the increased per capita salaries. As a percentage of our revenue, selling and distribution expenses decreased from 3.4% in 2021 to 2.2% in 2022 as we achieved improved economies of scale along with our business growth.

Administrative Expenses

	Year Ended December 31,			
	2021	2022	% Change	
	(in RMB thousands,	except for	percentages)	
Administrative expenses	160,612	346,787	115.9%	
Percentage of revenue	7.6%	2.4%		

Administrative expenses increased by 115.9% from RMB160.6 million in 2021 to RMB346.8 million in 2022, primarily due to (i) an increase in salaries and welfare of RMB58.0 million, attributable to an increase in number of our administrative personnel for our expansion and an increase in per capita salaries, (ii) an increase in depreciation and amortization of RMB33.0 million attributable to our purchase of properties and equipment related to administrative activities for our expansion, and (iii) an increase in share incentive expense of RMB60.4 million. As a percentage of our revenue, administrative expenses decreased from 7.6% in 2021 to 2.4% in 2022, primarily due to stronger economies of scale and the improvement of our efficiency in management.

Research and Development Expenses

	Year Ended December 31,		
	2021	2022	% Change
	(in RMB thousands,	except for	percentages)
R&D expenses	245,558	767,685	212.6%
Percentage of revenue	11.6%	5.2%	

R&D expenses increased by 212.6% from RMB245.6 million in 2021 to RMB767.7 million in 2022, primarily due to (i) an increase in salaries and welfare of RMB271.9 million attributable to an increase in number of R&D personnel and an increase in per capita salaries to attract more talents, (ii) an increase in expenses for raw materials and consumables of RMB149.2 million for our increased R&D activities, and (iii) an increase in share incentive expense of RMB28.4 million. As a percentage to our revenue, R&D expenses decreased from 11.6% in 2021 to 5.2% in 2022, as we achieved better economies of scale.

Impairment Losses on Financial Assets

Our net impairment losses on financial assets increased significantly from RMB1.6 million in 2021 to RMB81.1 million in 2022, primarily due to the fact that we recorded an amount of impairment losses for one of our customers because of its deteriorate liquidity position.

Other Expenses

We recorded other expenses of RMB1.9 million in 2021, while our other expenses in 2022 was RMB75,000.

Finance Costs

Our finance costs increased significantly from RMB32.7 million in 2021 to RMB188.9 million in 2022, primarily due to the increase in interest-bearing bank borrowings to finance the construction of our production facilities and daily operation. See "– Indebtedness."

Loss for the Year

As a result of the foregoing, our loss for the year decreased from RMB804.2 million in 2021 to RMB450.8 million in 2022.

Year Ended December 31, 2021 Compared to Year Ended December 31, 2020

Revenue

	Year ended Do		
	2020	2021	% Change
	(in RMB thousa	ends, except for	percentages)
Revenue			
EV battery products	673,192	981,507	45.8%
ESS battery products	182,105	859,459	372.0%
Other businesses	51,689	268,178	418.8%
Total	906,986	2,109,144	132.5%

Our revenue increased by 132.5% from RMB907.0 million in 2020 to RMB2,109.1 million in 2021, primarily due to the growth in revenues from all our products, particularly the strong growth in revenue from our ESS battery products.

EV Battery Products

	Year ended Dec		
	2020	2021	% Change
	(in RMB thousar	nds, except for	· percentages)
EV battery products	673,192	981,507	45.8%
Percentage of revenue	74.2%	46.5%	
	Year ended De	cember 31,	
	2020	2021	% Change
EV battery products			
Sales volume (GWh)	1.24	1.87	50.8%
Average selling price (RMB/Wh)	0.54	0.52	(3.7)%

Our revenue from sales of EV battery products increased by 45.8% from RMB673.2 million in 2020 to RMB981.5 million in 2021, primarily due to a 50.8% increase in sales volume from 1.24 GWh in 2020 to 1.87 GWh in 2021, which was attributable to (i) our expansion of effective production capacity from 3,260 MWh in 2020 to 4,239 MWh in 2021, and (ii) our continuous efforts to expand our customer base of our EV battery products from 41 customers in 2020 to 78 customers in 2021. Such increase was partially offset by a 3.7% decrease in the average selling price of our EV battery products from RMB0.54 per Wh in 2020 to RMB0.52 per Wh in 2021, which was in line with the market trend in 2021, despite the increase in purchase prices of raw materials.

ESS Battery Products

	Year ended Dec		
	2020	2021	% Change
	(in RMB thousar	ids, except for	percentages)
ESS battery products	182,105	859,459	372.0%
Percentage of revenues	20.1%	40.7%	
	Year ended Dec	cember 31,	
	2020	2021	% Change
ESS battery products			
Sales volume (GWh)	0.31	1.43	361.3%
Average selling price (RMB/Wh)	0.59	0.60	1.7%

Our revenue from sales of our ESS battery products increased significantly from RMB182.1 million in 2020 to RMB859.5 million in 2021, primarily due to a significant increase in our sales volume of ESS battery products from 0.31GWh in 2020 to 1.43GWh in 2021, which was attributable to (i) the rapid growth of ESS industry, (ii) rapid expansion of our effective production capacity from 3,260 MWh in 2020 to 4,239 MWh in 2021 and strategic allocation of resources to ESS battery products to implement our dual-focus strategy on both EV and ESS, and (iii) our continuous efforts to expand our customer base of our ESS battery products from 156 customers in 2020 to 206 customers in 2021. The average selling price of our ESS battery product remained relatively stable at RMB0.59 per Wh in 2020 and RMB0.60 per Wh in 2021, which was in line with the industry pricing trend of ESS battery products in 2021, despite the increase in purchase prices of raw materials.

The above mismatch between the market trend of the average selling prices of EV and ESS battery products and the purchase prices of raw materials in 2021 was primarily due to that the adjustment in selling prices by the manufacturers lagged behind the increase in purchase prices of raw materials. According to the F&S Report, the rapid increase in purchase prices of raw materials mainly happened by the end of 2021, while the manufacturers of lithium-ion battery products did not manage to adjust their selling prices correspondingly in the same year given the limitation of time.

Other Businesses

Our revenue from other businesses increased significantly from RMB51.7 million in 2020 to RMB268.2 million in 2021, primarily due to a significant increase in revenue from sales of wastes, which was attributable to (i) an increase in sales of wastes, primarily crude NMP, generated in our manufacturing process, which was in line with the increase in our production volume, and (ii) an increase in average selling prices of wastes due to the increased market prices of raw materials that could be recycled from the wastes.

Cost of Sales

	Year ended De		
	2020	2021	% Change
	(in RMB thousa	ends, except for	percentages)
Cost of Sales for Battery Products			
Cost of sales			
Raw material costs			
Cathode materials	191,392	661,350	245.5%
Anode materials	126,839	365,513	188.2%
Separators	38,083	87,828	130.6%
Electrolytes	56,453	268,390	375.4%
Other materials	124,339	278,938	124.3%
Sub-total	537,106	1,662,019	209.4%

	Year ended December 31,			
	2020	2021	% Change	
	(in RMB thousa	nds, except for	percentages)	
Manufacturing costs				
Depreciation and amortization	48,355	98,401	103.5%	
Other manufacturing costs	91,321	220,149	141.1%	
Sub-total	139,676	318,550	128.1%	
Direct labor costs	71,224	174,614	145.2%	
Cost of Sales for Other Businesses				
Other costs	47,882	278,841	482.4%	
Total	795,888	2,434,024	205.8%	
Percentage of revenue	87.8%	115.4%		

Our cost of sales increased by 205.8% from RMB795.9 million in 2020 to RMB2,434.0 million in 2021, primarily due to (i) an 209.4% increase in cost of raw materials, as a result of (a) a 114.3% increase in the sales volume of our battery products in 2021, and (b) an increase in the purchase prices of our raw materials, such as lithium carbonate in 2021; (ii) a 128.1% increase in manufacturing costs as a result of a 114.3% increase in sales volume of our battery products in 2021; (iii) a 145.2% increase in direct labor costs as a result of a 114.3% increase in sales volume of our battery products, and (iv) a significant increase in other costs, primarily due to the increase in costs for sales of wastes, attributable to an increase in the production volume of our battery products.

Cost of Raw Materials Per Wh

	Year Ended December 31,			
	2020	2021	% Change	
	(in RMB per	Wh, except for	percentages)	
EV battery products	0.33	0.47	42.4%	
Percentage of per unit cost of sales	76.2%	81.2%		
ESS battery products	0.40	0.55	37.5%	
Percentage of per unit cost of sales	60.1%	73.0%		
Total	0.35	0.50	42.9%	
Percentage of per unit cost of sales	71.8%	77.1%		

Due to the rapid increase in the purchase prices of our raw materials, the unit cost of raw materials for our EV battery products increased by 42.4% from RMB0.33 per Wh in 2020 to RMB0.47 per Wh in 2021. For the same reason, the unit cost of raw materials for our ESS battery products increased by 37.5% from RMB0.40 per Wh in 2020 to RMB0.55 per Wh in 2021. Due to the increasing raw material costs and our continuous efforts to improve the production efficiency which lowered the unit manufacturing and direct labor costs, the unit cost of raw materials as a percentage of the unit cost of sales of both of our EV and ESS battery products increased from 76.2% and 60.1% in 2020 to 81.2% and 73.0% in 2021, respectively.

Manufacturing Costs Per Wh

	Year Ended I	Year Ended December 31,	
	2020	2021	% Change
	(in RMB per	Wh, except for	percentages)
EV battery products	0.07	0.07	_
Percentage of per unit cost of sales	15.7%	12.3%	
ESS battery products	0.18	0.13	(27.8)%
Percentage of per unit cost of sales	26.5%	17.3%	
Total	0.09	0.10	11.1%
Percentage of per unit cost of sales	18.7%	14.8%	

Direct Labor Costs Per Wh

	Year Ended I		
	2020	2021	% Change
	(in RMB per	Wh, except for	percentages)
EV battery products	0.04	0.04	_
Percentage of per unit cost of sales	8.1%	6.5%	
ESS battery products	0.09	0.07	(22.2)%
Percentage of per unit cost of sales	13.4%	9.7%	
Total	0.05	0.05	_
Percentage of per unit cost of sales	9.5%	8.1%	

In 2021, our unit manufacturing and direct labor costs remained relatively stable in absolute terms as compared with 2020, while decreased significantly as a percentage of our unit cost of sales from 2020. The unit manufacturing costs for our EV battery products increased from RMB0.09 per Wh in 2020 to RMB0.10 per Wh in 2021, primarily as a result of increase in sales volume of our ESS battery products, which include a higher proportion of small capacity battery products which generally have higher per unit manufacturing cost.

Gross Profit/(Loss) and Gross Profit Margin

	Year ended December 31,			
	2020	2021		
	(in RMB thousands, except for percentages)			
Gross Profit/(Loss)				
EV Battery Products	130,434	(103,289)		
ESS Battery Products	(23,143)	(210,928)		
Others	3,807	(10,663)		
Total	111,098	(324,880)		
Gross Profit/(loss) Margin	12.2%	(15.4)%		

We recorded gross profit of RMB111.1 million in 2020, with gross profit margin of 12.2%. However, our gross profit turned into gross loss of RMB324.9 million in 2021, with negative gross profit margin of 15.4%. Such change was primarily due to that (i) our EV battery products recorded gross loss in 2021 instead of gross profit as in 2020, and (ii) our gross loss from ESS battery products further increased.

In 2021, our battery products average selling price remained relatively stable at RMB0.56 per Wh as compared with RMB0.55 per Wh in 2020, which was in line with market trend. Also, as most of our sales contracts did not contain any price adjustment mechanism, we were not able to increase the selling price of our battery products to our customers despite the steep increases in raw material prices.

On the other hand, our per unit cost of sales for our battery products increased by 35.4% from RMB0.48 per Wh in 2020 to RMB0.65 per Wh in 2021, among which (i) our raw material costs increased by 42.9% from RMB0.35 per Wh in 2020 to RMB0.50 per Wh in 2021 primarily due to steep increases in raw material prices; (ii) our manufacturing costs increased by 11.1% from RMB0.09 per Wh in 2020 to RMB0.10 per Wh in 2021 primarily due to a significant increase in sales volume of our small capacity ESS battery products; and (iii) our direct labor costs remained relatively stable at RMB0.05 in 2020 and 2021.

EV Battery Products

	Year ended December 31,				
	2020		2021		
	(in RMB	thousands, ex	scept for percentages)		
	Gross		Gross		
	Profit/	Gross	Profit/	Gross	
	(Loss)	Margin	(Loss)	Margin	
EV Battery Products	130,434	19.4%	(103,289)	(10.5)%	

We recorded gross profit from our EV battery products of RMB130.4 million in 2020, with a gross profit margin of 19.4%, while we recorded gross loss from our EV battery products of RMB103.3 million in 2021, with negative gross profit margin of 10.5%. Such change was primarily due to (i) a 42.4% increase unit cost of raw materials of our EV battery products from RMB0.33 per Wh in 2020 to RMB0.47 per Wh in 2021, which in turn was the result of the rapid increase in purchase price of raw materials as a result of supply shortage in the market in 2021, and (ii) the fact that we were not able to timely adjust our selling prices of EV battery products in responses to the rapid increase in purchase prices of raw materials due to prevailing market trend, and the average selling price for our EV battery products decreased by 3.7% from RMB0.54 per Wh in 2020 to RMB0.52 per Wh in 2021.

ESS battery products

	Year ended December 31,					
	2020		202	1		
	(in RMB thousands, except for percentages)					
	Gross		Gross			
	Profit/	Gross	Profit/	Gross		
	(Loss)	Margin	(Loss)	Margin		
ESS Battery Products	(23,143)	(12.7)%	(210,928)	(24.5)%		

The gross loss from our ESS battery products increased from RMB23.1 million in 2020 to RMB210.9 million in 2021, primarily due a significant increase in sales volume of our ESS battery products. Our negative gross profit margin of ESS battery products increased from 12.7% in 2020 to 24.5% in 2021, primarily due to (i) a 37.5% increase unit cost of raw materials from RMB0.40 per Wh in 2020 to RMB0.55 per Wh in 2021, which in turn was the result of the rapid increase in purchase price of raw materials as a result of supply shortage in the market in 2021, and (ii) the fact that we were not able to timely adjust our selling prices of ESS battery products in responses to the rapid increase in purchase prices of raw materials due to prevailing market trend, and the average selling price for our ESS battery products remained relatively stable at RMB0.59 per Wh in 2020 and RMB0.60 per Wh in 2021.

Other Income and Gains

Other income and gains increased by 187.0% from RMB12.3 million in 2020 to RMB35.3 million in 2021, primarily due to (i) an increase in government grants of RMB10.5 million primarily as subsidies for our increased R&D activities in 2021; (ii) an increase in interest income of RMB6.7 million for our increased time deposits; and (iii) foreign exchange gains of RMB4.9 million from the acquisition of Batterotech Jiashan in 2021, the consideration of which was denominated in USD.

Selling and Distribution Expenses

	Year ended Decem	ber 31,		
	2020	2021	% Change	
	(in RMB thousands,	except for	percentages)	
Selling and distribution expenses	34,036	72,346	112.6%	
Percentage of revenue	3.8%	3.4%		

Selling and distribution expenses increased by 112.6% from RMB34.0 million in 2020 to RMB72.3 million in 2021, primarily due to (i) an increase in warranties and after services of RMB16.6 million attributable to an increase in sales volume of our battery products, and (ii) an increase in salaries and welfare of RMB14.1 million attributable to an increase in the number of our sales employees and an increase in per capita salaries. As a percentage of our revenue, selling and distribution expenses decreased from 3.8% in 2020 to 3.4% in 2021.

Administrative Expenses

	Year ended Decem	ber 31,	
	2020	2021	% Change
	(in RMB thousands,	except for	percentages)
Administrative expenses Percentage of revenue	34,007 3.7%	160,612 7.6%	372.3%

Administrative expenses increased significantly from RMB34.0 million in 2020 to RMB160.6 million in 2021, primarily due to (i) an increase in salaries and welfare of RMB59.0 million mainly attributable to (a) an increase in number of our administrative personnel for our expansion project and an increase in per capita salaries, and (b) the reduction of social securities contribution as part of the favorable government policies as the result of the COVID-19 in 2020, (ii) the share incentive expense of RMB29.7 million recorded in 2021, (iii) an increase in office expenses of RMB20.5 million, and (iv) an increase in depreciation and amortization of RMB6.3 million attributable to an increase in property and equipment related to our administrative activities. As a percentage of our revenue, administrative expenses increased from 3.7% in 2020 to 7.6% in 2021, primarily because we increased our administrative personnel and office equipment in 2021 to catch up with the administrative tasks resulting from our rapid growth as well as to support our future expansion.

Research and Development Expenses

	Year ended Deco	ember 31,	
	2020	2021	% Change
	(in RMB thousand	ds, except for	percentages)
R&D expenses	72,716	245,558	237.7%
Percentage of revenue	8.0%	11.6%	

R&D expenses increased by 237.7% from RMB72.7 million in 2020 to RMB245.6 million in 2021, primarily due to (i) an increase in salaries and welfare of RMB78.6 million attributable to an increase in number of R&D personnel in 2021 and an increase in per capita salaries as a way to attract talents, (ii) an increase in material expenses of RMB57.4 million, and (iii) a share incentive expense of RMB12.9 million in 2021. As a percentage of our revenue, R&D expenses increased from 8.0% in 2020 to 11.6% in 2021, primarily due to the increased number of R&D personnel we hired to support our key R&D programs. See "Business – Research and Development – Our Research and Development Roadmap."

Impairment losses on financial assets

Our net impairment losses on financial assets decreased by 20.0% from RMB2.0 million in 2020 to RMB1.6 million in 2021, primarily due to the collection of trade receivables aged more than six months from certain customers.

Other Expenses

Other expenses decreased by 83.0% from RMB11.2 million in 2020 to RMB1.9 million in 2021, primarily attributable to a one-off payment in 2020 in relation to the acquisition of Batterotech Wuhan.

Finance Costs

Finance costs increased by 43.4% from RMB22.8 million in 2020 to RMB32.7 million in 2021, primarily due to the increase in interest-bearing bank borrowings to finance the construction of our production facilities and daily operation. See "– Indebtedness."

Loss for the Year

As a result of the foregoing, our loss for the year increased significantly from RMB53.3 million in 2020 to RMB804.2 million in 2021.

LIQUIDITY AND CAPITAL RESOURCES

During the Track Record Period, we financed our operations primarily through banking facilities, equity fund raised, loans from related parties and cash generated from operating activities. As of June 30, 2023, we had RMB4,021.5 million in cash and cash equivalents. We fully received proceeds of an aggregate amount of approximately RMB8.5 billion from the Pre-IPO Investments by November 2022. See "History and Development – Establishment and Development of the Company – Pre-IPO Investments."

Going forward, we believe our liquidity requirements will be satisfied by using funds from a combination of proceeds from Pre-IPO Investments, banking facilities and net proceeds from the Global Offering.

Taking into account the net proceeds from the Global Offering and banking facilities available to us, our Directors believe that we have sufficient working capital to meet our present and future cash requirements for at least the next 12 months from the date of publication of this prospectus. After making reasonable inquiries of our management about our working capital, the Joint Sponsors concur with the Directors' view.

Net Current Assets/Liabilities

The table below sets forth our current assets and liabilities as of the dates indicated.

Ac of

A c of

	As	of December 3	As of June 30,	As of October 31,	
	2020	2021	2022	2023	2023
			(in RMB thousand	(s)	(unaudited)
Current assets:					
Inventories Trade and bills	244,570	720,654	3,245,649	3,028,454	3,659,451
receivables	611,826	1,053,510	4,194,057	3,553,114	3,807,994
Contract assets Prepayments, other receivables and other assets	6,686 36,959	20,935	113,426 717,908	166,995 437,134	144,511 753,991
Financial assets at fair value through profit or	50,454	037,137	17,186	116,959	675,000
Due from related parties	17,219	41,604	1,405,883	763,802	926,931
Restricted cash	40,850	817,327	1,843,528	1,857,888	601,038
equivalents	146,430	580,507	4,901,062	4,021,452	5,748,454
Total current assets	1,154,994	3,873,676	16,438,699	13,945,798	16,317,370

	As	of December 3	As of June 30,	As of October 31,	
	2020	2021	2022	2023	2023
			(in RMB thousan	ds)	(unaudited)
Current liabilities:					
Trade and bills payables Other payables and	586,609	1,660,312	6,773,324	5,902,947	6,376,029
accruals	208,521	1,196,526	2,787,628	3,663,832	4,695,347
Contract liabilities Interest-bearing bank	8,855	158,538	184,408	303,411	154,080
borrowings	173,205	367,136	465,209	843,396	2,193,094
Lease liabilities Deferred government	6,464	8,760	9,616	11,239	10,239
grants	3,904	6,389	13,355	22,707	41,602
Due to related parties	1,132,459	3,029,579	117,383	55,184	55,695
Tax payable	_	-	25	_	_
Provisions	2,139	2,804	48,534	86,302	99,162
Total current liabilities	2,122,156	6,430,044	10,399,482	10,889,018	13,625,248
Net current assets/(liabilities)	(967,162)	(2,556,368)	6,039,217	3,056,780	2,692,122

Comparison between October 31, 2023 and June 30, 2023

Our net current assets decreased from RMB3,056.8 million as of June 30, 2023 to RMB2,692.1 million as of October 31, 2023, primarily due to (i) an increase in current liabilities, including (a) an increase in trade and bills payables of RMB473.1 million, (b) an increase in other payables and accruals of RMB1,031.5 million, and (c) an increase in interest-bearing bank borrowings of RMB1,349.7 million; and (ii) a decrease in restricted shares of RMB1,256.9 million. Such increase in current liabilities was mostly offset by an increase in the current assets, including (i) an increase in inventories of RMB451.0 million, (ii) an increase in prepayments, other receivables and other assets of RMB316.9 million, (iii) an increase in financial assets at fair value through profit or loss of RMB558.0 million, and (iv) an increase in cash and cash equivalents of RMB1,727.0 million.

Comparison between June 30, 2023 and December 31, 2022

Our net current assets decreased from RMB6,039.2 million as of December 31, 2022 to RMB3,056.8 million as of June 30, 2023, primarily due to (i) a decrease in current assets, including (a) a decrease in the trade and bills receivables of RMB640.9 million, (b) a decrease in the amount due from related parties of RMB642.1 million, and (c) a decrease in cash and cash equivalents of RMB879.6 million, and (ii) an increase in current liabilities, including (a) an increase in other payables and accruals of RMB876.2 million, and (b) an increase in the interest-bearing bank borrowings of RMB378.2 million. Such change was partially offset by a decrease in trade and bills payables of RMB870.4 million. See "– Selected Balance Sheet Items," and "– Cash Flow."

Comparison between December 31, 2022 and December 31, 2021

Our net current liabilities of RMB2,556.4 million as of December 31, 2021 turned into net current assets of RMB6,039.2 million as of December 31, 2022, primarily due to (i) an increase in current assets, including (a) an increase in inventories of RMB2,525.0 million, (b) an increase in trade and bills receivables of RMB3,140.5 million, (c) an increase in due from related parties of RMB1,364.3 million, (d) an increase in restricted cash of RMB1,026.2 million, and (e) an increase in cash and cash equivalent of RMB4,320.6 million mainly as a result of the Pre-IPO Investment; and (ii) a decrease in amounts due to related parties of RMB2,912.2 million for our repayment of loans from related parties. Such increase in current assets was partially offset by an increase in current liabilities, including (i) an increase in trade and bills payables of RMB5,113.0 million, and (ii) an increase in other payables and accruals of RMB1,591.1 million. These changes are largely in line with the growth of our operational scale. See "History and Development – Establishment and Development of the Company – Pre-IPO Investment," and "– Selected Balance Sheet Items," and "– Cash Flow."

Comparison between December 31, 2021 and December 31, 2020

Our net current liabilities increased from RMB967.2 million as of December 31, 2020 to RMB2,556.4 million as of December 31, 2021, primarily due to an increase in current liabilities, including (i) an increase in trade and bills payables of RMB1,073.7 million, (ii) an increase in other payables and accruals of RMB988.0 million, and (iii) an increase in amount due to related parties of RMB1,897.1 million. Such increase in current liabilities was partially offset by an increase in current assets, including (i) an increase in inventories of RMB476.1 million, (ii) an increase in trade and bills receivables of RMB441.7 million, (iii) an increase in prepayments, other receivables and other assets of RMB602.2 million, (iv) an increase in restricted cash of RMB776.5 million, and (v) an increase in cash and cash equivalents of RMB434.1 million. These changes are largely in line with the growth of our operational scale. See "– Selected Balance Sheet Items," and "– Cash Flow."

SELECTED BALANCE SHEET ITEMS

Inventories

Our inventories include (i) raw materials, (ii) work in progress, and (iii) finished goods. As of December 31, 2020, 2021 and 2022 and June 30, 2023, raw materials accounted for 46.3%, 55.2%, 38.9% and 21.6% of our inventories, respectively.

The table below sets forth a breakdown of our inventory balances as of the dates indicated.

			As of Dece	mber 31,			As of Ju	ine 30,
	202	0	202	2021 2022		2023		
				(in RMB t				
Raw materials	113,229	46.3%	398,149	55.2%	1,263,202	38.9%	652,061	21.6%
Work in progress	67,578	27.6%	171,054	23.7%	522,294	16.1%	670,334	22.1%
Finished goods	63,763	26.1%	151,451	21.1%	1,460,153	45.0%	1,706,059	56.3%
Total	244,570	100.0%	720,654	100.0%	3,245,649	100.0%	3,028,454	100.0%

Our inventories increased significantly from 2020 to 2022 as we continued to expand our production scale. As the prices of key raw materials for our battery products, such as LFP, increased sharply, and due to the shortage of supply of raw materials in 2021, we strategically procured these raw materials in advance to secure our raw material supplies according to our production plan. As a result, raw materials accounted for a larger portion of our inventories as of December 31, 2021 as compared with December 31, 2020 and 2022. However, our inventories decreased from RMB3,245.6 million as of December 31, 2022 to RMB3,028.5 million as of June 30, 2023, primarily due to the decrease in amount of raw materials in inventories which was mostly offset by an increase in our finished goods.

Our raw materials increased significantly from RMB398.1 million as of December 31, 2021 to RMB1,263.2 million as of December 31, 2022, primarily due to (i) the significant increase in raw material prices in 2022, and (ii) the increase in procurement of raw materials in line with our rapid business growth. Our finished goods increased significantly from RMB151.5 million as of December 31, 2021 to RMB1,460.2 million as of December 31, 2022, primarily due to (i) our increased output to satisfy our customer demands, and (ii) we received more orders from our customers for our products towards the end of 2022. Our raw materials decreased significantly from RMB1,263.2 million as of December 31, 2022 to RMB652.1 million as of June 30, 2023, primarily due to the continuous decrease in the raw material prices in the first half of 2023, while we prioritized to utilize our raw materials in stock first and became more prudent at procuring raw materials.

Aging Analysis and Impairment

The table below sets forth an aging analysis of our inventories as of the dates indicated.

	As of December 31,			As of June 30,
	2020	2021	2022	2023
		(in RMB	thousands)	
Within one year	231,138	699,108	3,206,155	3,010,461
Between one to two years	12,070	16,934	29,652	11,954
Between two to three years	1,362	4,233	7,792	3,866
Over three years		379	2,050	2,173
Total	244,570	720,654	3,245,649	3,028,454

The table below sets forth the movements in the loss allowance for impairment of inventories as of the dates indicated.

	As of	As of June 30,		
	2020	2021	2022	2023
At the beginning of the year	23,592	7,152	89,772	64,986
Provision for impairment losses, net	(16,440)	82,620	(24,786)	264,692
At the end of the year	7,152	89,772	64,986	329,678

We recorded the net provision for impairment losses of inventories of RMB82.6 million as of December 31, 2021, primarily due to the rapid increase in purchase prices of raw materials in 2021 and the fact that we did not manage to adjust the selling prices of our battery products accordingly in a timely manner, which together resulted in the net realizable value of our inventories lower than their costs. We recorded the reversal of impairment losses of RMB24.8 million as of December 31, 2022, primarily due to the increase in the selling prices of our battery products, which increased the net realizable value of our inventories, which resulted in the net realizable value of our inventories higher than their costs. We recorded the net provision for impairment losses of inventories of RMB264.7 million as of June 30, 2023, primarily due to the decrease in average selling prices of our EV and ESS battery products as a result of decrease in raw material prices in the first half of 2023, which resulted in the net realizable value of our inventories lower than their costs.

Turnover Days

				Six
				Months
				Ended
_	Year End	ed December	31,	June 30 ,
_	2020	2021	2022	2023
Inventory turnover days ⁽¹⁾	89	72	53	90

Note:

We implement stringent controls and periodically review on inventory efficiency. Our inventory turnover days decreased from 89 days in 2020 to 72 days in 2021, and further to 53 days in 2022, primarily due to our improvement in production efficiency and inventory management. However, our inventory turnover days increased from 53 days in 2022 to 90 days in the six months ended June 30, 2023, primarily due to the slowdown of sales attributable to the decrease in orders in the first half of 2023 as affected by the overall market condition.

Subsequent Utilization

As of October 31, 2023, 77.1% of our total inventories as of June 30, 2023, or RMB2.590.4 million, were utilized or sold.

The table below sets forth the subsequent utilization as of October 31, 2023 in terms of amount and as a percentage of our inventories as of June 30, 2023 by type.

	As of October 31, 2023 (in RMB thousands, except for percentages)		
Raw materials	533,781	77.3%	
Work in progress	726,831	100.0%	
Finished goods	1,329,747	68.5%	
Total	2,590,359	77.1%	

⁽¹⁾ Inventory turnover days for each year/period equals the average of the beginning and ending balances of inventory for that year/period divided by cost of sales for that year/period and multiplied by 365 days for the year ended December 31 and by 181 days for the six months ended June 30.

Trade and Bills Receivables

Our trade and bills receivables primarily arise from sales of our products on credit. We typically grant credit terms of one to three months to eligible customers. See "Business – Marketing, Sales and Customers – Our Customers."

The table below sets forth our trade and bills receivables as of the dates indicated.

	As o	of December 3	31,	As of June 30,
	2020	2021	2022	2023
	(in RMB thousands)			
Trade receivables	417,100	626,834	3,614,199	2,964,824
Bills receivables	196,779	430,314	664,546	920,053
Impairment	(2,053)	(3,638)	(84,688)	(331,763)
Total	611,826	1,053,510	4,194,057	3,553,114

During the Track Record Period, our trade and bills receivables grew significantly as our sales increased. All trade and bills receivables above were attributable to independent third parties.

We seek to maintain strict control over our outstanding receivables and have a credit control department to minimize credit risk. Our senior management regularly reviews the recoverability of our outstanding balances and when appropriate, provides for impairment of these trade receivables. Trade receivables relating to customers with known financial difficulties or significant doubt on collection are assessed individually for impairment allowance. The remaining trade receivables are grouped and collectively assessed for impairment allowance. Under the collective approach, an impairment analysis is performed at each reporting date using a provision matrix to measure expected credit losses. The provision rates are based on aging analysis for grouping of customers that have similar loss patterns. Generally, trade receivables are written off according to management approval. See note 20 to "Appendix I – Accountants' Report." We believe that our exposure to the risks of being unable to collect payments is small.

Aging Analysis and Impairment

The table below sets forth an aging analysis of our trade and bills receivables as of the dates indicated.

	As	of December 3	31,	As of June 30,
_	2020	2021	2022	2023
	(in RMB thousands)			
Within three months	500,130	828,764	3,636,705	2,069,501
Three months to				
six months	102,211	194,882	529,776	1,103,413
Six months to one year	6,891	20,626	18,230	376,787
Between one to two years	2,594	9,238	9,346	3,413
Total	611,826	1,053,510	4,194,057	3,553,114

The table below sets forth the movements in the loss allowance for impairment of trade receivables as of the dates indicated.

	As of	f December 31	. ,	As of June 30,
_	2020	2021	2022	2023
	(in RMB thousands)			
At the beginning of the year	102	2,053	3,638	84,688
Impairment losses, net	1,951	1,585	81,050	247,075
At the end of the year	2,053	3,638	84,688	331,763

During the Track Record Period, as a result of our effective collection and credit control, a substantial majority of our trade receivables aged within six months, and the impairment losses we recorded represent a relatively minor portion of the balance of our trade receivables. We recorded the net impairment losses of RMB81.1 million in 2022, primarily due to that we provided impairment losses of RMB74.5 million for one of our customers who suffered deteriorate liquidity position. We recorded the net impairment losses of RMB247.1 million in the six months ended June 30, 2023, primarily due to the provision for impairment losses we prudently made in the six months ended June 30, 2023 for certain EV battery products customers in consideration of their operating performance, liquidity position and our communication with them on the payment schedules.

Turnover Days

				Six Months
				Ended
_	Year End	ed December	31,	June 30,
_	2020	2021	2022	2023
Trade receivables turnover days ⁽¹⁾⁽²⁾	114	95	70	112

Note:

- (1) Trade receivables turnover days for each year/period equals the average of the beginning and ending balances of trade receivables for that year/period divided by revenue for that year/period and multiplied by 365 days for the year ended December 31 and by 181 days for the six months ended June 30.
- (2) Including the amount of due from the related parties in trade natures. The turnover days for trade receivables attributable only to independent third parties were 104 days, 97 days 60 days, and 103 days, respectively.

Our trade receivables turnover days of 114 days in 2020 exceeded our credit terms of one to three months, primarily because we recorded a large amount of trade receivables towards the end of 2020, most of which were not due or fully settled as of December 31, 2020. Our trade receivables turnover days decrease from 114 days in 2020 to 95 days in 2021, and further decreased to 70 days in 2022, primarily due to our enhanced collection efforts. However, our trade receivable turnover days increased from 70 days in 2022 to 112 days in the six months ended June 30, 2023, primarily due to the delay of payment from our customers against the backdrop of unfavorable overall market conditions in the first half of 2023 together with the impact of spring festive.

Subsequent Settlement

The temporary slowdown in China's EV market in early 2023 affected cash flow management of some of our customers. As of October 31, 2023, 71.2% of our trade and bills receivables as of June 30, 2023, or RMB2,766.0 million, were settled.

The table below sets forth the subsequent settlement as of October 31, 2023 in terms of amount and as a percentage of our trade and bills receivables as of June 30, 2023 by aging.

	As of October 30, 2023		
	(in RMB thousands, except for percentages)		
Within three months	1,734,117	82.8%	
Three months to six months	850,543	75.9%	
Six months to one year	181,318	27.8%	
One to two years			
Total	2,765,978	71.2%	

Based on the our prudent estimation and judgment, and in accordance with the our accounting policies, we have made sufficient provision for impairment for our trade and bills receivables for each aging group during the Track Record Period. For trade and bills receivables relating to customers with known financial difficulties or significant doubt on collection, the Company has assessed individually for impairment allowance and recorded impairment losses of RMB173.9 million for the six months ended of June 30, 2023. For other customers, the Company still maintained stable cooperations with them and the management did not identify any known financial difficulties or significant doubt on collection, and thus performed an impairment analysis using a provision matrix to measure expected credit losses on collective basis. Accordingly, we recorded impairment loss of RMB73.2 million for the six months ended June 30, 2023, with increased rates of expected loss especially for the trade receivables aged one to two years, in consideration of the slower collection of our trade receivables resulting from tightened cash flow of our customers mainly due to overall economy and market condition in the first half of 2023. In particular, for trade receivables aging more than six months, the Company has conducted internal analysis and initiated the communications with the relevant customers to facilitate the repayment.

Contract Assets

The table below sets forth our contract assets as of the dates indicated.

	As of	December 3	1,	As of June 30,	
	2020	2021	2022	2023	
	(in RMB thousands)				
Contract assets arising from: Sale of products	6,686	20,935	113,426	169,022	
Impairment				(2,027)	
Total	6,686	20,935	113,426	166,995	

During the Track Record Period, we recorded contract assets from the sales of products, the receipt of the consideration of which is conditional. Contract assets will be transferred to receivables upon the expiration of warranty period when we have unconditional right to receive consideration from the customers. Our contract assets increased from RMB20.9 million as of December 31, 2021 to RMB113.4 million as of December 31, 2022 and further to RMB167.0 million as of June 30, 2023, primarily due to the growth of our overall business and sales volume of our battery products.

The Group and the Company seeks to maintain strict control over its outstanding contract assets and has a credit control process to minimize credit risk. As of June 30, 2023, we recorded impairment to contract assets of RMB2.0 million to reflect the credit risk of one of our major OEM customers. In view of the aforementioned and the fact that the Group's and the Company's contract assets relate to a large number of diversified customers, there is no significant concentration of credit risk. The Group and the Company does not hold any collateral or other credit enhancements over its contract assets balances. Contract assets are non-interest-bearing.

The table below sets forth the expected timing of recovery for contract assets as of the dates indicated.

	As of	December 3	1,	As of June 30,
_	2020	2021	2022	2023
Within one year	35	1,490	97,425	78,058
After one year	6,651	19,445	16,001	88,937
Total	6,686	20,935	113,426	166,995

Subsequent Certification

As of October 31, 2023, 20.2% of our contract assets as of June 30, 2023, or RMB34.1 million, were certified.

Prepayments, Other Receivables and Other Assets

Our current portion of prepayments, other receivables and other assets primarily include (i) prepayment for raw materials, (ii) value-added-tax recoverable, and (iii) deposits and other receivables. Value-added tax recoverable primarily represent the value-added input tax in excess of the value-added output tax, which is expected to be deductible or recoverable within one year.

_	As of December 31,			As of June 30,
_	2020	2021	2022	2023
		(in RMB the	ousands)	
Prepayments	10,717	552,499	310,066	121,121
Value-added-tax recoverable	24,254	73,017	148,377	265,008
Deposits and other receivables ⁽¹⁾	1,988	13,623	259,465	51,005
Total	36,959	639,139	717,908	437,134

Note:

⁽¹⁾ Including capitalized listing expenses.

Our prepayments, other receivables and other assets increased significantly from RMB37.0 million as of December 31, 2020 to RMB639.1 million as of December 31, 2021, primarily due to (i) an increase in prepayment for raw materials of RMB541.8 million, as we were required to make a large amount of prepayment under a raw material supply agreement with a large procurement amount we entered into in 2021, and (ii) an increase in value-added-tax recoverable of RMB48.8 million. Our prepayments, other receivables and other assets increased from RMB639.1 million as of December 31, 2021 to RMB717.9 million as of December 31, 2022, primarily due to (i) an increase in deposits and other receivables of RMB245.8 million, mainly of which were investment amount receivables for the subscription of REPT SAIC by the other joint venture partner, and (ii) an increase in value-added-tax recoverable of RMB75.4 million, which was partially offset by a decrease in prepayments of RMB242.4 million due to the subsequent settlement with our raw materials suppliers. Our prepayment, other receivables and other assets decreased from RMB717.9 million as of December 31, 2022 to RMB437.1 million as of June 30, 2023, primarily due to (i) the decrease in prepayments for the procurement of raw materials as a result of our adjustment of procurement strategies in response to the fluctuation of prices of raw materials in the first half of 2023, and (ii) the full settlement of the foregoing outstanding investment amounts and the subsequent of our prepayments to our suppliers.

Aging Analysis

The table below sets forth an aging analysis of our current portion of prepayments, other receivables and other assets as of the dates indicated.

	As of December 31,			As of June 30,	
_	2020	2021	2022	2023	
Within six months	35,629	638,516	693,618	400,700	
Six months to one year	197	324	21,332	2,269	
Between one to two years	4	162	2,958	34,165	
Over two years	1,129	137			
Total	36,959	639,139	717,908	437,134	

Subsequent Utilization

As of October 31, 2023, 52.9% of our current portion of prepayments, other receivables and other assets as of June 30, 2023, or RMB231.2 million, were utilized.

Financial Assets at Fair Value through Profit or Loss

The table below sets forth the our financial assets at fair value through profit or loss as of the dates indicated.

_	As o	f December 31,	<u>, </u>	As of June 30,
	2020	2021	2022	2023
		(in RMB tho	usands)	
Other unlisted investment, at fair value	50,454	_	15,000	115,497
Forward foreign exchange contracts			2,186	1,462
Total	50,454	<u> </u>	17,186	116,959

The unlisted investments were wealth management products issued by banks in Mainland China. They were mandatorily classified as financial assets at fair value through profit or loss as their contractual cash flows are not solely payments of principal and interest. As of December 31, 2020, 2021 and 2022 and June 30, 2023, the unlisted investments amounting to RMB50.5 million, nil, RMB15.0 million and RMB115.5 million, respectively, were pledged for issuance of bills payables.

We form our portfolio of wealth management products with the view of achieving (i) a relatively low level of risk, (ii) good liquidity and (iii) an enhanced yield. Our investment decisions are made on a case-by-case basis and after due and careful consideration of a number of factors, including but not limited to our overall financial condition, market and investment conditions, economic developments, investment cost, duration of investment and the expected returns and potential risks of such investment.

We have also established a set of internal control measures to safeguard our exposure to investment risks in connection with the purchase of wealth managements. Such measures include: (i) our investment in wealth management products shall be authorized and approved by our financial department, (ii) our finance department is responsible for ensuring that the wealth management products are properly recorded in our financial statements and monitoring the performance of our wealth management products, and any significant or adverse fluctuation in the wealth management products shall be reported to our management in a timely manner.

Any proposed investment in wealth management products which are not made in accordance with our treasury policy shall be subject to the approval of our Board.

After Listing, we intend to continue our investments in the wealth management products strictly in accordance with our internal policies and measures and the requirements under Chapter 14 of the Listing Rules.

Amount Due from Related Parties

The table below sets forth the amount of due from related parties as of the dates indicated.

_	As o	f December 3	31,	As of June 30,
_	2020	2021	2022	2023
Due from related parties – current	17,219	41,604	1,405,883	763,802
Due from related parties – non-current	1,880	1,887	1,887	2,333
Total	19,099	43,491	1,407,770	766,135

The amounts due from related parties are trade-related, unsecured, interests-free and repayable on demand. The management of the Company considers there is no significant credit risk for amounts due from related parties. See note 38 to "Appendix I – Accountants' Report."

Restricted Cash

Our restricted cash primarily consist of (i) restricted time deposits, which comprises (a) time deposits pledged for bills payables and (b) time deposits pledged for letter of guarantee, and (ii) restricted bank deposits.

	As o	As of June 30,		
_	2020	2021	2022	2023
Restricted time deposits Pledged for bills payables Pledged for letter of	40,746	810,300	1,749,158	1,409,165
guarantee	102 2	7,024 3	34,359 60,011	48,691 400,032
Total	40,850	817,327	1,843,528	1,857,888

As of December 31, 2020, 2021 and 2022, and June 30, 2023, our restricted cash were RMB40.9 million, RMB817.3 million, RMB1,843.5 million and RMB1,857.9 million, respectively. The continuous increase in our restricted time deposits from 2020 to 2022 was primarily due to a significant increase in the amount of pledged deposits for bill payables, attributable to (i) our rapid business growth during the Track Record Period, and (ii) an increase in use of bank acceptance bills to settle with our suppliers. See "– Trade and Bills Payables."

Investments in Joint Ventures

The table below sets forth the share of net assets from our joint ventures as of the dates indicated.

	As o	f December 31	ι,	As of June 30,
_	2020	2021	2022	2023
_		(in RMB the	ousands)	
Shares of net assets	_	_	132,391	168,933

Particulars of the joint venture are as follows:

Name	Particulars of issued shares held	Place of registration and business	Percentage of ownership interest attributable to the Group	Principal activity
Tune	issued shares here	und business		Timespur detrity
SAIC REPT EV Battery System Co., Ltd. (賽克瑞浦動力電池系統有 限公司) ("SAIC REPT")	Registered capital of RMB1 each	China	34%	Manufacture and sale of battery products
Zhejiang Qingruida Precision Technology Co., Ltd. (浙江 青瑞達精密科技有限公司) ("Qingruida")	Registered capital of RMB1 each	China	40%	Manufacture and sale of battery accessories

SAIC REPT, which is considered a material joint venture of the Group, acts as the Group's strategic partner engaged in manufacture of battery products and is accounted for using the equity method. As of the Latest Practicable Date, the Company, Liuzhou SAIC Technology Development Co., Ltd. ("柳州賽克科技發展有限公司") which is a wholly owned sub-subsidiary of SAIC Motor (上汽集團) and Liuzhou Chuangling Technology Partnership (Limited Partnership) ("柳州創菱科技合夥企業(有限合夥)") held 34.0%, 56.0% and 10.0% of ownership interest in SAIC REPT, respectively.

Qingruida, which is considered a joint venture of the Group, acts as the Group's strategic partner engaged in manufacture of battery accessories and is accounted for using the equity method. As of the Latest Practicable Date, the Company and Wenzhou Jianeng Business Management Co., Ltd. ("溫州嘉能商業管理有限公司") held 40.0% and 60.0% of ownership interest in Qingruida, respectively. As of the same date, Qingruida was not put into production.

Trade and Bills Payables

Our trade and bills payables primarily comprise payables to our suppliers for raw materials. Our trade payables are non-interest-bearing and are normally settled on 90 to 180-day terms.

The table below sets forth an aging analysis of our trade and bills payables as of the dates indicated.

	As	of December 3	31,	As of June 30,
	2020	2021	2022	2023
Within one year	586,119	1,660,128	6,772,880	5,814,714
One to two years	490	184	444	88,214
Over two years				19
Total	586,609	1,660,312	6,773,324	5,902,947

As of December 31, 2020, 2021 and 2022, our trade and bills payables were RMB586.6 million, RMB1,660.3 million and RMB6,773.3 million, respectively. The continuous increase in our trade and bills payables during the Track Record Period was primarily due to our rapid business growth. As of June 30, 2023, our trade and bills payables decreased from RMB6,773.3 million as of December 31, 2022 to RMB5,902.9 million, primarily due to our repayment of amounts due to our suppliers and our more prudent procurement of raw materials in the first half of 2023.

Turnover Days

				Six Months
				Ended
_	Year End	led December	31,	June 30,
_	2020	2021	2022	2023
Trade and bills payables				
turnover days ⁽¹⁾	180	168	114	181

Note:

(1) Trade and bills payables turnover days for each year/period equals the average of the beginning and ending balances of trade and bills payables for that year/period divided by cost of sales for that year/period and multiplied by 365 days for the year ended December 31 and by 181 days for the six months ended June 30.

Our trade and bills payables turnover days decreased from 180 days in 2020 to 168 days in 2021, and further decreased to 114 days in 2022, primarily due to an increase in prepayment for raw materials and the short credit terms provided by our suppliers in response to the supply shortage of raw materials in the market. Our trade and bills payables turnover days increased from 114 days in 2022 to 181 days in six months ended June 30, 2023, as we negotiated with our suppliers to extend the payment period in consideration of the slowdown of the overall market condition in the first half of 2023.

Subsequent Settlement

As of October 31, 2023, 82.4% of our trade and bills payables as of June 30, 2023, or RMB4,861.5 million, were settled.

Other Payables and Accruals

Our other payables and accruals primarily comprise (i) payable for purchase of property, plant and equipment, (ii) salary payables, (iii) deposit received from our suppliers and customers, and (iv) other tax payables.

The table below sets forth our other payables and accruals as of the dates indicated.

	As of December 31,			As of June 30,
	2020	2021	2022	2023
_				
Payables for purchase of property, plant and				
equipment	139,601	913,246	2,199,559	3,105,719
Salary payables	30,307	113,900	307,610	311,290
Deposit received	_	134,624	184,371	125,366
Other tax payables	3,145	3,908	35,722	64,844
Others ⁽¹⁾	35,468	30,848	60,366	56,613
Total	208,521	1,196,526	2,787,628	3,663,832

Note:

Our other payables and accruals increased significantly from RMB208.5 million as of December 31, 2020 to RMB1,196.5 million as of December 31, 2021, primarily due to (i) an increase in payables for purchase of property, plant and equipment of RMB773.6 million attributable to the construction of our production facilities in 2021, (ii) an increase in salary payables of RMB83.6 million attributable to an increase in scale of our personnel in line with our rapid business growth, and (iii) an increase in deposit received of RMB134.6 million from our suppliers for the ensurance of equipment quality and from our customers to reserve our production capacity. Our other payables and accruals increased from RMB1,196.5 million as of December 31, 2021 to RMB2,787.6 million as of December 31, 2022, primarily due to an increase in payables for purchase of property, plant and equipment of RMB1,286.3 million attributable to our expansion of our production facilities. Our other payables and accruals increased from RMB2,787.6 million as of December 31, 2022 to RMB3,663.8 million as of June 30, 2023, primarily due to an increase in payables for purchase of property, plant and equipment of RMB906.2 million attributable to our increased procurement of equipment and construction of plants for phase I of Foshan production facility, phase II of Jiashan production facility and Liuzhou production facility in the first half of 2023.

⁽¹⁾ Others mainly include payables for labor expenses, utility, rent and consultancy fees of agencies.

The table sets forth an aging analysis of our payables for property, plant and equipment as of the dates indicated.

	As o	As of June 30,				
	2020	2021	2022	2023		
	(in RMB thousands)					
Within six months	139,337	912,691	1,649,350	2,203,502		
Six months to one year	_	_	460,279	838,545		
Between one to two years	_	555	89,404	62,957		
Over two years	264		526	715		
Total	139,601	913,246	2,199,559	3,105,719		

Contract Liabilities

Our contract liabilities comprise advances received from our customers. We typically require our customers to pay part of the consideration for their purchases from us upon or prior to the delivery of the products. The table below sets forth our contract liabilities as of the dates indicated.

_	As of	f December 31	,	As of June 30,
	2020	2021	2022	2023
Advances received from				
customers	8,855	158,538	184,408	303,411

As of December 31, 2020, 2021 and 2022 and June 30, 2023, our contract liabilities were RMB8.9 million, RMB158.5 million, RMB184.4 million and RMB303.4 million, respectively. The increase in our contract liabilities was primarily due to the increase in sales of our products along with our business growth.

Subsequent Recognition

As of October 31, 2023, 68.8% of our contract liabilities as of June 30, 2023, or RMB211.2 million, were recognized as revenue.

CASH FLOWS

The table below sets forth our cash flows for the periods indicated.

	Year E	nded Decemb	er 31,	Six Months Ended June 30,
	2020	2021	2022	2023
		(in RMB th	nousands)	
Operating profit/(loss) before				
working capital changes	61,579	(459,442)	563,819	221,374
Changes in working capital	112,446	(1,507,063)	(2,890,363)	164,957
Interest received	2,523	9,211	96,071	67,166
Net cash flows generated from/(used in) operating				
activities Net cash flows used in	176,548	(1,957,294)	(2,230,473)	453,497
investing activities	(689,374)	(2,920,950)	(3,981,731)	(3,902,802)
Net cash generated from financing activities	631,197	5,307,490	10,531,636	2,570,166
Net increase in cash and				
cash equivalents	118,371	429,246	4,319,432	(879,139)
Net foreign exchange				
difference	(2,005)	4,831	1,123	(471)
Cash and cash equivalents at beginning of	(, ,	,	,	, ,
the year/period	30,064	146,430	580,507	4,901,062
Cash and cash equivalents				
at end of the year/period	146,430	580,507	4,901,062	4,021,452

Operating Activities

In 2021 and 2022, we recorded net cash used in operating activities of RMB1,957.3 million and RMB2,230.5 million, respectively, primarily due to that (i) we have not managed to record net profit, and (ii) we were still at the stage of rapid growth in scale of our business, as a result of which, we recorded significant increase in trade and bills receivables, inventories and prepayment to our suppliers for the expansion of our business during the year/period, respectively.

In the six months ended June 30, 2023, we had net cash generated from operating activities of RMB453.5 million, primarily due to our loss before tax of RMB918.1 million, as adjusted for the items including (i) non-cash and non-operating items, primarily comprising (a) finance costs of RMB113.1 million, (b) depreciation of property, plant and equipment of RMB405.3 million, (c) net provision for impairment of trade receivables of RMB247.1 million, (d) net provision for product warranty of RMB88.9 million, (e) provision for impairment of inventories of RMB264.7 million, and (f) a share incentive expense of RMB77.1 million; and (ii) changes in working capital, which primarily comprised (a) a decrease in trade and bills receivables of RMB338.3 million, which was due to an increase in our sales, (b) a decrease in amounts due from related parties of RMB641.6 million, as the sales to our related parties decreased, (c) a decrease in trade and bills payables of RMB870.4 million, which was the result of our settlement with our suppliers, and (d) an increase in contract liabilities of RMB119.0 million as a result of an increase in sales of our products along with our business growth.

In 2022, we had net cash used in operating activities of RMB2,230.5 million, primarily due to our loss before tax of RMB450.8 million, as adjusted for the items including (i) non-cash and non-operating items, primarily comprising (a) finance costs of RMB188.9 million, (b) depreciation of property, plant and equipment of RMB490.8 million, (c) net provision for impairment of trade receivables of RMB81.1 million, (d) net provision for product warranty of RMB239.1 million, and (e) a share incentive expense of RMB133.6 million; and changes in working capital, which primarily comprised (a) an increase in trade and bills receivables of RMB3,210.8 million, which was due to an increase in our sales, (b) an increase in amounts due from related parties of RMB1,364.3 million, as we increased our sales to our related parties, (c) an increase in inventories of RMB2,498.2 million, which was attributable to the expansion of our production activities, (d) an increase in trade and bills payables of RMB5,113.0 million, which was the result of our rapid business growth, and (e) an increase in restricted cash of RMB1,026.2 million as we increased the use of bank acceptance notes to settle with our suppliers and pledged our deposits.

In 2021, we had net cash used in operating activities of RMB1,957.3 million, primarily due to our loss before tax of RMB804.2 million, as adjusted for the items including: (i) non-cash and non-operating items, primarily comprising (a) a provision for product warranty of RMB36.7 million, (b) a provision for impairment of inventories of RMB82.6 million, (c) a depreciation of property, plant and equipment of RMB151.1 million, (d) finance costs of RMB32.7 million, and (e) a share incentive expense of RMB42.6 million; and (ii) changes in working capital, which primarily comprised (a) an increase in trade and bills receivables of RMB443.2 million, which was due to an increase in our sales, (b) an increase in prepayments and other receivables and other assets of RMB581.2 million, which was primarily due to the prepayment we made to secure raw materials supply, (c) an increase in other non-current assets of RMB512.5 million, (d) an increase in inventories of RMB558.7 million, which was attributable to the expansion of our production activities, (e) an increase in trade and bills payables of RMB1,073.2 million, which was the result of our rapid business growth, and (f) an increase in restricted cash of RMB776.5 million as we increased the use of bank acceptance notes to settle with our suppliers and pledged our deposits.

In 2020, we had net cash generated from operating activities of RMB176.5 million, primarily due to our loss before tax of RMB53.3 million, as adjusted for the following items: (i) non-cash and non-operating items primarily comprised (a) a provision for product warranty of RMB20.1 million, (b) a depreciation of property, plant and equipment of RMB69.6 million, (c) a depreciation of right-of-use assets of RMB19.1 million, and (d) finance costs of RMB22.8 million; and (ii) changes in working capital, which primarily comprised (a) an increase in trade and bills receivables of RMB517.7 million, which was due to an increase in our sales, (b) an increase in amounts due to related parties of RMB360.4 million, (c) an increase in inventories of RMB85.9 million, which was attributable to the expansion of our production activities, and (d) an increase in trade and bills payables of RMB386.0 million which was the result of our rapid business growth.

Going forward, we aim to improve our net operating cash outflow through (i) the increase of sales revenue to be generated from our confirmed orders and project pipelines in development, through continuous expanding our customer base; (ii) our price adjustment mechanism with customers in response to fluctuations in raw material prices, upgrade in product offerings and therefore expected improvement in gross margin; (iii) strengthened cost control, through further improvement of production efficiency, optimization of production process and reduction of wastes; and (iv) improvement in working capital efficiency, through (a) establishing cash flow management and monitoring mechanism, (b) closely monitoring the operation status of our customers and the aging analysis of the trade receivables to reduce the impairment losses, and (c) refined inventory management to accelerate the turnover of the inventories and maintain an optimal inventory level. See "Business – Business Sustainability – Path to Profitability."

Investing Activities

In the six months ended June 30, 2023, we had net cash used in investing activities of RMB3,902.8 million, primarily due to the purchase of items of property, plant and equipment of RMB3,615.0 million.

In 2022, we had net cash used in investing activities of RMB3,981.7 million, primarily due to the purchase of items of property, plant and equipment of RMB3,713.0 million.

In 2021, we had net cash used in investing activities of RMB2,921.0 million, primarily due to (i) the purchase of items of property, plant and equipment of RMB2,362.7 million, (ii) the acquisition of subsidiaries under common control of RMB443.3 million, and (iii) the purchase of right-of-use assets of RMB154.6 million.

In 2020, we had net cash used in investing activities of RMB689.4 million, primarily due to the purchase of property, plant and equipment of RMB727.8 million.

Financing Activities

In the six months ended June 30, 2023, we had net cash generated from financing activities of RMB2,570.2 million, primarily due to new bank loans of RMB2,808.1 million, which was partially offset by repayment of bank loans of RMB325.6 million.

In 2022, we had net cash generated from financing activities of RMB10,531.6 million, primarily due to (i) the proceeds from contribution from shareholders of RMB8,940.8 million as the result of the Pre-IPO Investment, (ii) new bank loans of RMB5,290.9 million, (iii) new loans from related parties of RMB2,184.2 million, which was partially offset by (i) repayment of bank loans of RMB1,190.4 million, and (ii) repayment of loans from related parties of RMB4,837.9 million.

In 2021, we had net cash generated from financing activities of RMB5,307.5 million, primarily due to (i) proceeds from contribution from shareholders of RMB2,615.0 million, (ii) new bank loans of RMB538.1 million, and (iv) new loans of related parties of RMB5,269.5 million, which was partially offset by (i) repayment of bank loans of RMB241.0 million, and (ii) repayment of loans from related parties of RMB3,342.4 million.

In 2020, we had net cash generated from financing activities of RMB631.2 million, primarily due to (i) proceeds from contribution from original shareholders of subsidiaries acquired under common control of RMB231.0 million, (ii) new bank loans of RMB100.8 million, and (iii) new loans of related parties of RMB463.8 million, which was partially offset by repayment of loans from related parties of RMB134.9 million.

INDEBTEDNESS

The following table sets forth our indebtedness as of the dates indicated:

	As of December 31,			As of June 30,	As of October 31,	
-	2020	2021	2022	2023	2023	
		(in RMB th	nousands)		(unaudited)	
Interest-bearing bank borrowings Loans and related interests due to related	281,205	578,576	4,651,174	7,134,912	9,095,464	
partiesLease liabilities	638,930 44,079	2,576,484 41,585	2,599 35,444	- 32,976	- 29,503	
Contingent liabilities						
Total	964,214	3,196,645	4,689,217	7,167,888	9,124,967	

Interest-bearing Bank Borrowings

The table below sets forth our borrowings as of the dates indicated.

	As o	f December 3	As of June 30,	As of October 31,	
	2020	2021	2022	2023	2023
		(in RMB th	nousands)		
					(unaudited)
Current					
Bank loans - secured	100,927	274,373	105,038	682,457	1,290,760
Bank loans – unsecured	_	_	200,231	_	200,048
Current portion of					
long-term bank					
loans – secured	72,278	92,763	4,777	5,379	314,447
Current portion of long-					
term bank					
loans – unsecured	_	_	1,148	2,320	227,014
Current portion of long-					
term other					
loans – secured	_	_	154,015	153,240	160,825
Non-current					
Bank loans – secured	108,000	211,440	3,896,585	4,692,696	5,240,009
Bank loans - unsecured	_	_	26,880	1,411,320	1,461,193
Other loans - secured	_	_	262,500	187,500	201,167
Total	281,205	578,576	4,651,174	7,134,912	9,095,464

As of December 31, 2020, 2021 and 2022 and June 30, 2023, we had bank borrowings with effective interest rate ranging from 2.80% to 4.80% of RMB281.2 million, RMB578.6 million, RMB4,651.2 million and RMB7,134.9 million, respectively. As of October 31, 2023, we had interest-bearing bank borrowings of RMB9,095.5 million. Such bank loans were primarily used for capital expenditure and operational purposes, most of which were secured by the pledge of certain of the Group's leasehold land or bills receivables, or the guarantee from the companies controlled by our Controlling Shareholder. See note 27 to "Appendix I – Accountants' Report." As of the Latest Practicable Date, there were no other loans or guarantees provided by the Controlling Shareholders or any of their close associates to or for the benefit of the Group.

As of October 31, 2023, we had unutilized banking facilities of RMB13,420.5 million.

Loans and Related Interests Due to Related Parties

The table below set forth a breakdown of our outstanding balance of loans and related interests due to related parties as of the date indicated. Such loans were mainly used for our production expansion plans and the below balance as of the dates indicated is of non-trade nature.

_	As of December 31,			As of June 30,	As of October 31,
_	2020	2021	2022	2023	2023
	(in RMB thousands)				
					(unaudited)
Yongqing Technology ⁽¹⁾	583,000	1,073,057	2,599	_	_
Tsingshan Group ⁽¹⁾	55,930	1,503,427			
Total	638,930	2,576,484	2,599		

Note:

⁽¹⁾ Yongqing Technology and Tsingshan Group are the Controlling Shareholders of the Company.

Yongqing Technology

As of December 31, 2020, we had balance of loans of RMB583.0 million, which were interest-free. As of December 31, 2021, we had balance of loans and interests payables of RMB1,073.1 million, including loans of RMB76.0 million that were interest free, loans of RMB990.0 million that bore an interest rate of 6.36%, and the interest payable of RMB7.1 million. As of December 31, 2022, we had balance of interests payable of RMB2.6 million, with principal of the loans due to Yongqing Technology being fully paid. As of February 28, 2023, we had fully paid the outstanding balance of related interests due to Yongqing Technology.

Tsingshan Group

As of December 31, 2020, we had balance of loans of RMB55.9 million that were interest-free. As of December 31, 2021, we had balance of loans and interests payable of RMB1,503.4 million, including loans of RMB1,500.0 million that bore an interest rate of 6.36%, and the interests payable of RMB3.4 million. As of December 31, 2022, we had fully paid the outstanding balance of principal and interest due to Tsingshan Group.

Those loans are unsecured and repayable on demand. As of the Latest Practicable Date, all loans and interests due to related parties have been repaid in full. See note 38 to "Appendix I – Accountants' Report."

Lease Liabilities

_	As of December 31,			As of June 30,	As of October 31,		
_	2020	2021	2022	2023	2023		
	(in RMB thousands)						
Current Lease liabilities	6,464	8,760	9,616	11,239	10,239		
Non-current Lease liabilities	37,615	32,825	25,828	21,737	19,264		
Total	44,079	41,585	35,444	32,976	29,503		

As of December 31, 2020, 2021 and 2022, June 30 and October 31, 2023, we recorded lease liabilities of RMB44.1 million, RMB41.6 million, RMB35.4 million, RMB33.0 million and RMB29.5 million, respectively. Such decrease was primarily due to our repayment of rent.

Our Directors confirmed that there has not been any material increase in our indebtedness since October 31, 2023 to the date of this prospectus. As of the Latest Practicable Date, there was no material restrictive covenant in our indebtedness which could significantly limit our ability to obtain future financing, nor was there any material default on our indebtedness or breach of covenant during the Track Record Period and up to the Latest Practicable Date. As of the Latest Practicable Date, except for bank loans, we did not have plans for other material external debt financing.

Contingent Liabilities

As of December 31, 2020, 2021 and 2022 and June 30 and October 31, 2023, and up to the Latest Practicable Date, we did not have any contingent liabilities.

CAPITAL EXPENDITURE AND COMMITMENTS

Capital Expenditure

Our principal capital expenditures during the Track Record Period primarily relate to purchases of property, plant and equipment and purchases of intangible assets. The table below sets forth our capital expenditure for the periods indicated.

Six

	Year E	nded Decemb	er 31,	Months Ended June 30,
	2020	2021	2022	2023
Purchases of property, plant and equipment	727,815	2,362,742	3,713,042	3,615,029
assets	6,948	6,283	25,198	10,739
Purchase of right-of-use assets		154,615	245,142	256,124
Total capital expenditure	734,763	2,523,640	3,983,382	3,881,892

Our capital expenditure was RMB734.8 million, RMB2,523.6 million, RMB3,983.4 million and RMB3,881.9 million in 2020, 2021 and 2022 and the six months ended June 30, 2023, respectively, primarily including the purchase of property, plant and equipment due to the construction of production facilities. See "Business – Production – Existing Production Facilities," and "– Planned Production Facilities."

We plan to finance our capital expenditure with the proceeds from the Pre-IPO Investments, net proceeds from the Global Offering and banking facilities. See "Business – Production – Planned Production Facilities."

Capital Commitments

Our capital commitments are related to the construction of plants which had been contracted but not yet paid for. As of December 31, 2020, 2021 and 2022, and June 30, 2023, our capital commitments were RMB643.4 million, RMB3,679.6 million, RMB5,461.7 million and RMB5,104.2 million, respectively.

The table below sets forth our capital commitments as of the dates indicated.

	As of December 31,			As of June 30,
	2020	2021	2022	2023
Contracted, but not provided for: Purchase of items of property, plant and				
equipment	643,398	3,679,610	5,461,749	5,104,152

Six

KEY FINANCIAL RATIOS

	Year Ende	d/As of Decem	ber 31,	Months Ended/ As of June 30,
-	2020	2021	2022	2023
Return on assets ⁽¹⁾	(2.0)%	(8.9)%	(1.7)%	(3.2)%
Return on equity ⁽²⁾	(16.2)%	(35.9)%	(3.9)%	(8.7)%
Gearing ratio ⁽³⁾	293.0%	142.5%	40.9%	67.6%
Current ratio ⁽⁴⁾	0.5	0.6	1.6	1.3
Quick ratio ⁽⁵⁾	0.4	0.5	1.3	1.0

Notes:

⁽¹⁾ Return on assets is calculated based on the total profit/(loss) for the relevant year/period divided by the ending balance of total assets and multiplied by 100%.

⁽²⁾ Return on equity is calculated based on the total profit/(loss) for the relevant year/period divided by the ending balance of total equity and multiplied by 100%.

⁽³⁾ Gearing ratio is calculated based on the interest-bearing bank borrowings, lease liabilities and loans and related interests due to related parties divided by the ending balance of total equity and multiplied by 100%.

⁽⁴⁾ Current ratio is calculated based on the total current assets divided by the total current liabilities as at the end of the respective year/period.

⁽⁵⁾ Quick ratio is calculated as total current assets less inventories divided by the total current liabilities as at the end of the respective year/period.

Gearing Ratio

Our gearing ratio increased from 40.9% as of December 31, 2022 to 67.6% as of June 30, 2023, primarily due to (i) an increase in our interest-bearing bank borrowings of RMB2,483.7 million, and (ii) a decrease in our total equity of RMB842.6 million mainly attributable to our loss for the period of RMB919.7 million.

Our gearing ratio decreased from 142.5% as of December 31, 2021 to 40.9% as of December 31, 2022, primarily due to a significant increase in our total equity of RMB9,208.7 million, mainly attributable to the proceeds of an aggregate amount of approximately RMB8.5 billion from the Pre-IPO Investments by November 2022. See "History and Development – Establishment and Development of the Company – Pre-IPO Investments."

Our gearing ratio decreased from 293.0% as of December 31, 2020 to 142.5% as of December 31, 2021, primarily due to a significant increase in our total equity of RMB1,913.8 million, mainly attributable to the capital increase in 2021. See "History and Development – Establishment and Development of the Company - Subscription in the Company's Register Capital by the Employee Shareholding Platforms in August 2021" and "History and Development – Establishment and Development of the Company – Capital Increase in November 2021."

Current Ratio

Our current ratio decreased from 1.6 as of December 31, 2022 to 1.3 as of June 30, 2023, primarily due to the decrease in current assets, including (i) a decrease in the trade and bills receivables of RMB640.9 million, (ii) a decrease in the amount due from related parties of RMB641.6 million, and (iii) a decrease in cash and cash equivalents of RMB879.6 million.

Our current ratio increased from 0.6 as of December 31, 2021 to 1.6 as of December 31, 2022, primarily due to (i) an increase in inventories of RMB2,525.0 million, (ii) an increase in trade and bills receivables of RMB3,140.5 million, (iii) an increase in due from related parties of RMB1,364.3 million, (iv) an increase in restricted cash of RMB1,026.2 million, (v) an increase in cash and cash equivalent of RMB4,320.6 million, and (vi) a decrease in amounts due to related parties of RMB2,912.2 million, which was partially offset by an increase in trade and bills payables of RMB5,113.0 million.

Our current ratio increased from 0.5 as of December 31, 2020 to 0.6 as of December 31, 2021, primarily due to (i) an increase in inventories of RMB476.1 million, (ii) an increase in trade and bills receivables of RMB441.7 million, and (iii) an increase in restricted cash of RMB776.5 million.

Quick Ratio

Our quick ratio increased from 0.4 as of December 31, 2020 to 0.5 as of December 31, 2021, and further to 1.3 as of December 31, 2022. Our quick ratio decreased to 1.0 as of June 30, 2023. The trend of our quick ratio was generally in line with the current ratio as disclosed above.

DISCLOSURE ABOUT FINANCIAL RISK

We are exposed to various types of risks, including interest rate risk, foreign currency risk, credit risk, liquidity risk.

Interest Rate Risk

We are exposed to risk of changes in fair value relates primarily to our bank borrowings with a floating interest rate. See note 42 to "Appendix I – Accountants' Report."

Foreign Currency Risk

Foreign currency risk is the risk of loss resulting from changes in foreign currency exchange rates. Fluctuations in exchange rates between RMB and other currencies in which we conduct business may affect our financial condition and results of operations. We seek to limit our exposure to foreign currency risk by minimizing our net foreign currency position. See note 42 to "Appendix I – Accountants' Report." We also engaged in foreign exchange hedging activities to address our exposure to foreign currency risk.

Credit Risk

We trade only with recognized and creditworthy third parties and there is no requirement for collateral. It is our policy that all customers who wish to trade on credit terms are subject to credit verification procedures. In addition, receivable balances are monitored on an ongoing basis. Concentrations of credit risk are managed by customer/counterparty and by industry section. See note 42 to "Appendix I – Accountants' Report."

Liquidity Risk

We monitor our exposure to liquidity risk by monitoring the current ratio. See "- Key Financial Ratios." The liquidity of us is primarily dependent on its ability to maintain adequate cash inflows from operations to meet its debt obligations as they fall due, and its ability to obtain external financing to meet its committed future capital expenditure. See note 42 to "Appendix I – Accountants' Report."

The table below sets out the maturity profile of our financial liabilities as of December 31, 2020, 2021 and 2022 and June 30, 2023, based on the contractual undiscounted payments.

	On demand	Less than one year	One to five years	Total
		(in RMB th	housands)	
As of December 31, 2020				
Lease liabilities Interest-bearing bank	_	8,281	39,880	48,161
borrowings	_	185,048	117,602	302,650
Trade and bills payables Financial liabilities included in other payables and	_	586,609	-	586,609
accruals	_	35,468	_	35,468
Due to related parties	1,132,459			1,132,459
Total	1,132,459	815,406	157,482	2,105,347
	On	Less than	One to	
	demand	one year	five years	Total
		(in RMB th	housands)	
As of December 31, 2021				
Lease liabilities Interest-bearing bank	_	10,411	35,896	46,307
borrowings	_	387,742	225,304	613,046
Trade and bills payables	_	1,660,312	_	1,660,312
Financial liabilities included in other payables and				
accruals	_	165,472	_	165,472
Due to related parties				
Due to related parties	3,145,107			3,145,107

	On demand	Less than one year	One to five years	Over five years	Total
As of December 31,					
2022					
Lease liabilities	_	11,070	27,838	_	38,908
Interest-bearing bank		650 404	2 0 5 0 4 0 0	1 = 1 1 20 6	# 422 220
borrowings	_	659,434	3,058,489	1,714,306	5,432,229
Trade and bills		6 772 224			6 772 224
payables Financial liabilities	_	6,773,324	_	_	6,773,324
included in other					
payables and					
accruals	_	197,895	_	_	197,895
Due to related parties	117,383	_	_	_	117,383
Total	117,383	7,641,723	3,086,327	1,714,306	12,559,739
	On	Less than	One to	Over	
	demand	one year	five years	five years	Total
		(in RMB thousands)			
As of June 30, 2023					
Lease liabilities	_	12,246	22,599	_	34,845
Interest-bearing bank		12,210	22,500		3 1,0 12
borrowings	_	742,712	5,135,739	1,819,916	7,698,367
Trade and bills					
payables	_	5,902,947	_	_	5,902,947
Financial liabilities					
included in other					
payables and					
accruals	_	145,537	-	_	145,537
Due to related parties	55,184			36,000	91,184
Total	55,184	6,803,442	5,158,338	1,855,916	13,872,880

OFF-BALANCE SHEET ARRANGEMENTS

We have not entered into, nor do we expect to enter into, any off-balance sheet arrangements. We also have not entered into any financial guarantees or other commitments to guarantee the payment obligations of manufacturing partners. In addition, we have not entered into any derivative contracts that are indexed to our equity interests and classified as owners' equity. We do not have any variable interest in any unconsolidated entity that provides financing, liquidity, market risk or credit support to us or engages in leasing or hedging or R&D services with us.

DIVIDEND

As confirmed by our PRC Legal Advisor, according to relevant PRC laws, any future net profit that we make will have to be first applied to make up for our historically accumulated losses, after which we will be obliged to allocate 10% of our net profit to our statutory common reserve fund. We will, therefore, only be able to declare dividends after: (i) all our historically accumulated losses have been made up for; and (ii) we have allocated sufficient net profit to our statutory common reserve fund as described above. We may stop allocate the net profit when the aggregate balance of the statutory common reserve fund has reached more than 50% of our registered capital.

Since inception, we have not declared or paid any dividends on our shares. We do not have any present plan to declare or pay any dividends on our Shares in the foreseeable future.

Any future plan to pay dividends will be made at the discretion of our Board of Directors subject to approval of our Shareholders. Any declaration as well as the amount of such declaration and payment will be subject to our Articles of Association and the relevant laws. Even if we decide to pay dividends, the form, frequency and amount may be based on a number of factors, including our future operations and earnings, capital requirements and surplus, general financial condition, contractual restrictions and other factors that the Board of Directors may deem relevant.

DISTRIBUTABLE RESERVE

As of June 30, 2023, the Company did not have any distributable reserves.

DISCLOSURE REQUIRED UNDER RULES 13.13 to 13.19 OF THE LISTING RULES

Our Directors confirm that, as of the Latest Practicable Date, they were not aware of any circumstances that would give rise to a disclosure requirement under Rules 13.13 to Rules 13.19 of the Listing Rules.

RELATED-PARTY TRANSACTIONS

Related party transactions are set out in note 38 to "Appendix I – Accountants' Report." Our Directors confirm that these transactions were conducted in the ordinary and usual course of business and at arm's length basis.

UNAUDITED PRO FORMA FINANCIAL INFORMATION

The following unaudited pro forma statement of adjusted consolidated net tangible assets prepared in accordance with paragraph 4.29 of the Rules Governing the Listing of Securities on the Stock Exchange of Hong Kong Limited and with reference to Accounting Guideline 7 Preparation of Pro Forma Financial Information for inclusion in Investment Circulars issued by the Hong Kong Institute of Certified Public Accountants for illustration purposes only, and is set out here to illustrate the effects of the Global Offering on the consolidated net tangible assets attributable to ordinary shareholders of the Company as of June 30, 2023 as if the Global Offering had taken place on June 30, 2023.

The unaudited pro forma statement of adjusted consolidated net tangible assets has been prepared for illustrative purpose only and, because of its hypothetical nature, it may not give a true picture of the consolidated net tangible assets attributable to ordinary shareholders of the Company had the Global Offering been completed as of June 30, 2023 or as at any future dates.

The unaudited pro forma statement of adjusted consolidated net tangible assets is prepared based on the consolidated net tangible assets attributable to ordinary shareholders of the Company as of June 30, 2023, as extracted from the Company's Accountants' Report included in Appendix I to the prospectus and is adjusted for the effects described below.

	Consolidated		Unaudited pro			
	net tangible		forma adjusted			
	assets of the	consolidated net				
	Group		tangible assets			
	attributable to	Estimated net	attributable to	Unaudited pro forma adjusted consolidated net tangible assets per Share as of		
	owners of the	Proceeds from	owners of the			
	Company as of	the Global	Company as of			
	June 30, 2023	Offering	June 30, 2023	June 30, 2023		
	RMB'000	RMB'000	RMB'000	RMB	HK\$	
	(Note 1)	(Note 2)		(<i>Note 3</i>)	(<i>Note 4</i>)	
Based on an Offer Price of						
HK\$18.20 per Share	10,081,033	1,823,407	11,904,440	5.23	5.75	
Based on an Offer Price of						
HK\$19.40 per Share	10,081,033	1,946,947	12,027,980	5.28	5.81	
Based on an Offer Price of						
HK\$20.60 per Share	10,081,033	2,070,488	12,151,521	5.34	5.87	

Notes:

^{1.} The consolidated net tangible assets of the Group attributable to owners of the Company as of June 30, 2023 is arrived at after deducting other intangible assets of RMB34,826,000 as of June 30, 2023 from the consolidated equity attributable to owners of the Company of RMB10,115,859,000 as of June 30, 2023 set out in the Accountants' Report in Appendix I to this prospectus.

^{2.} The estimated net proceeds from the Global Offering are based on estimated low end, mid-point and high end offer prices of HK\$18.20, HK\$19.40 and HK\$20.60 per Share after deduction of underwriting fees and commissions and other related expenses payable by the Company.

- 3. The unaudited pro forma adjusted consolidated net tangible assets attributable to Shareholders of the Company per Share is arrived at by dividing the unaudited pro forma adjusted net tangible assets by 2,276,874,050 shares, being the number of shares in issue assuming that the Global Offering had been completed on June 30, 2023.
- 4. For the purpose of this unaudited pro forma statement of adjusted net tangible assets, the balances stated in RMB are converted into HK\$ at the rate of RMB1.0000 to HK\$1.0992.
- No other adjustment has been made to the unaudited pro forma adjusted consolidated net tangible asset of the Group to reflect any trading result or other transactions entered into subsequent to June 30, 2023.

LISTING EXPENSES

Listing expenses represent professional fees, underwriting commission and fees incurred in connection with the Listing and the Global Offering. Our listing expenses are estimated to be approximately RMB121.0 million (including underwriting commission) accounted for 5.9% of the gross proceeds of the Global Offering, assuming that an Offer Price of HK\$19.40 per Share (being the mid-point of the Offer Price range stated in this prospectus), among which, approximately RMB93.6 million is directly attributable to the issuance of Shares and will be charged to equity upon completion of the Listing, and approximately RMB27.4 million has been or will be charged to our consolidated statement of comprehensive income. The listing expenses we incurred in the Track Record Period and expect to incur would consist of approximately RMB51.4 million underwriting related expenses and fees (including underwriting commissions, SFC transaction levy, Stock Exchange trading fee and AFRC transaction levy), approximately RMB55.4 million non-underwriting-related expenses and fees including fees for the Joint Sponsors, legal advisors and reporting accountant and approximately RMB14.2 million for other non-underwriting-related fees and expenses. During the Track Record Period, we incurred RMB42.2 million of listing expenses, among which, RMB22.8 million was included in deposits and other receivables and will be subsequently charged to our equity upon completion of the Listing and RMB19.4 million was charged to our consolidated statement of comprehensive income.

The listing expenses above are the latest practicable estimate for reference only, and the actual amount may differ from this estimate.

NO MATERIAL ADVERSE CHANGE

Our Directors confirmed that, up to the date of this prospectus, there has been no material adverse change in our financial or trading position or prospects since June 30, 2023, and there has been no event since June 30, 2023 that would materially affect the information as set out in the Accountants' Report in Appendix I to this prospectus.

SHARE CAPITAL

Immediately before the Global Offering

As of the Latest Practicable Date, the registered share capital of the Company was RMB2,160,803,850, comprising 2,160,803,850 Domestic Unlisted Shares with a nominal value of RMB1.00 each.

Upon the Completion of the Global Offering

Immediately after completion of the Global Offering, the share capital of the Company will be as follows.

	Approximate 9 of the enlarge issued shar			
	Number of	capital after the		
Description of Shares	Shares	Global Offering		
Domestic Unlisted Shares in issue	1,969,495,912	86.50%		
H Shares to be converted from Domestic Unlisted Shares	191,307,938 ⁽¹⁾	8.40%		
H Shares to be issued pursuant to the Global Offering	116,070,200	5.10%		
Total	2,276,874,050	100%		

Note:

OUR SHARES

The H Shares in issue following the completion of the Global Offering and the Domestic Unlisted Shares are ordinary Shares in the share capital of the Company, and are considered as one class of Shares. However, H Shares may only be subscribed for and traded in Hong Kong dollars.

Apart from certain qualified domestic institutional investors in the PRC, the qualified PRC investors under the Shanghai-Hong Kong Stock Connect and the Shenzhen-Hong Kong Stock Connect and other persons who are entitled to hold the H Shares pursuant to relevant PRC laws and regulations or upon approvals of any competent authorities, H Shares generally cannot be subscribed for by or traded between legal or natural PRC persons. Domestic Unlisted Shares can be subscribed for by and traded between legal or natural PRC persons, qualified foreign institutional investors and foreign strategic investors.

⁽¹⁾ See "- Conversion of Domestic Unlisted Shares into H Shares."

The Domestic Unlisted Shares and the H Shares of the Company are regarded as one class of Shares under the Articles of Association and will rank *pari passu* with each other in all respects and, in particular, will rank equally for all dividends or distributions declared, paid or made after the date of this prospectus. All dividends for H Shares will be paid in Hong Kong dollars or in the form of additional H Shares whereas all dividends for Domestic Unlisted Shares will be paid in Renminbi. However, the transfer of Domestic Unlisted Shares is subject to such restrictions as PRC laws may impose from time to time. Save for the Global Offering and otherwise disclosed in the prospectus, the Company does not propose to carry out any public or private issue or to place securities simultaneously with the Global Offering or within the next six months from the Listing Date. The Company has not approved any share issue plan other than the Global Offering.

CONVERSION OF DOMESTIC UNLISTED SHARES INTO H SHARES

The Domestic Unlisted Shares are currently not listed or traded on any stock exchange. According to the stipulations by the State Council's securities regulatory authority and the Articles of Association, the Domestic Unlisted Shares may be converted into H Shares, and such converted H Shares may be listed or traded on an overseas stock exchange, provided that prior to the conversion and trading of such converted shares any requisite internal approval processes shall have been duly completed. In addition, such conversion, trading and listing shall in all respects comply with the regulations prescribed by the State Council's securities regulatory authorities and the regulations, requirements and procedures prescribed by the relevant overseas stock exchange and complete the filing process procedure with CSRC.

Approval of the Stock Exchange is required if any of the Domestic Unlisted Shares are to be converted into and traded as H Shares on the Stock Exchange. Based on the methodology and procedures for the conversion of the Domestic Unlisted Shares into H Shares as described in this section, the Company can apply for the listing of all or any portion of its Domestic Unlisted Shares on the Stock Exchange as H Shares in advance of any proposed conversion to ensure that the conversion process can be completed promptly upon notice to the Stock Exchange and delivery of shares for entry on the H Share register. As any listing of additional shares after the initial listing of the Company on the Stock Exchange is ordinarily considered by the Stock Exchange to be a purely administrative matter, it does not require such prior application for listing at the time of its initial listing in Hong Kong.

Approval of Shareholders at a general meeting is not required for the listing and trading of the converted shares on an overseas stock exchange. Any application for listing of the converted shares on the Stock Exchange after the initial listing of the Company is subject to prior notification by way of announcement to inform the Shareholders and the public of any proposed conversion.

After all the requisite approvals have been obtained, the following procedure will need to be completed in order to effect the conversion: the relevant Domestic Unlisted Shares will be withdrawn from the domestic share register and the Company will re-register such Shares on its H Share register maintained in Hong Kong and instruct its H Share Registrar to issue H Share certificates. Registration on the H Share Register will be conditional on (a) its H Share Registrar lodging with the Stock Exchange a letter confirming the proper entry of the relevant H Shares on the H Share register and the due dispatch of H Share certificates and (b) the admission of the H Shares to trade on the Stock Exchange in compliance with the Listing Rules, the General Rules of HKSCC and the HKSCC Operational Procedures in force from time to time. Until the converted shares are re-registered on the H Share Register, such Shares would not be listed as H Shares.

Following the completion of the Global Offering and filing procedure with the CSRC on October 19, 2023, the Domestic Unlisted Shares held by the following Shareholders will be converted into H Shares on a one-for-one basis and listed on Stock Exchange for trading:

	Description of Shares held as of the	Number of Shares to be Converted to H Shares ⁽¹⁾	
Shareholder	Latest Practicable Date		
Tianjin Hexie Haihe	Domestic Unlisted Shares	21,337,214	
Pingan Investment	Domestic Unlisted Shares	21,337,214	
Foshan Manufacturing Transformation & Development Fund	Domestic Unlisted Shares	21,194,965	
Wenzhou Chengyuan	Domestic Unlisted Shares	18,442,465	
Zhongyuan Hejia	Domestic Unlisted Shares	9,957,366	
Jiaxing Yuzhi	Domestic Unlisted Shares	6,578,974	
Guangdong Guangxin Private Equity	Domestic Unlisted Shares	3,627,326	
Wenzhou Zhenxu	Domestic Unlisted Shares	11,059,789	
SCGC	Domestic Unlisted Shares	10,668,607	
Suzhou NewMargin	Domestic Unlisted Shares	10,064,052	
Guangdong Jiarui	Domestic Unlisted Shares	4,267,442	
Jiaxing Rongpu	Domestic Unlisted Shares	7,112,404	
Jiaxing Aohao	Domestic Unlisted Shares	5,049,807	

Shareholder	Description of Shares held as of the Latest Practicable Date	Number of Shares to be Converted to H Shares ⁽¹⁾
Zibo Junci	Domestic Unlisted Shares	7,112,404
Mr. Zhang Xiangkang	Domestic Unlisted Shares	3,556,202
Huzhou Lianjie	Domestic Unlisted Shares	2,133,721
Qingdao Heaven-Sent	Domestic Unlisted Shares	2,844,962
Lishui Xiangxi	Domestic Unlisted Shares	5,689,924
Silver Saddle Fund	Domestic Unlisted Shares	2,489,342
Hangzhou Longqi	Domestic Unlisted Shares	1,920,348
Xiamen Fuxinrui	Domestic Unlisted Shares	1,173,546
Guangdong Guangxin Equity Investment.	Domestic Unlisted Shares	3,200,582
Zhejiang University Education Foundation	Domestic Unlisted Shares	711,241
3W Global I	Domestic Unlisted Shares	9,778,041

Note:

(1) As each of the Shareholders above will hold less than 10% of the Shares of the Company upon Listing and is not accustomed to take instructions from core connected persons in relation to the acquisition, disposal, voting or other disposition of their Shares and their acquisition of Shares were not financed directly or indirectly by core connected persons, they will not be the core connected persons of the Company upon Listing, and the H Shares held by them will be counted towards the public float for the purpose of Rule 8.08 of the Listing Rules after the Listing.

As far as we are aware, save for the Shareholders listed above, none of the other Shareholders currently proposes to convert any of their Domestic Unlisted Shares into H Shares.

TRANSFER OF SHARES ISSUED PRIOR TO THE GLOBAL OFFERING

According to the PRC Company Law, the Shares issued by the Company prior to the Global Offering are restricted from trading within one year from the Listing Date.

RESTRICTIONS OF SHARE TRANSFER BY DIRECTORS, SUPERVISORS AND SENIOR MANAGEMENT

The Directors, Supervisors and members of senior management shall declare their shareholdings in the Company and any changes in their shareholdings. Shares transferred by the Directors, Supervisors and members of the senior management each year during their term of office shall not exceed 25% of their total respective shareholdings in the Company. The Shares that the aforementioned persons held in the Company cannot be transferred within one year from the date on which the shares are listed and traded, nor within half a year after they leave their positions in the Company. The Articles of Association may contain other restrictions on the transfer of our Shares held by our Directors, Supervisors and members of senior management.

REGISTRATION OF SHARES NOT LISTED ON AN OVERSEAS STOCK EXCHANGE

According to the Notice of Centralized Registration and Deposit of Non-overseas Listed Shares of Companies Listed on an Overseas Stock Exchange (《關於境外上市公司非境外上市股份集中登記存管有關事宜的通知》) issued by the CSRC, an overseas listed company is required to register its shares that are not listed on the overseas stock exchange with China Securities Depository and Clearing Corporation Limited within 15 Business Days after listing and provide a written report to the CSRC regarding the centralized registration and deposit of its non-overseas listed shares as well as the current offering and listing of shares.

SHAREHOLDERS' APPROVAL FOR THE GLOBAL OFFERING

Approval from holders of the Shares is required for the Company to issue H Shares and seek the listing of H Shares on the Hong Kong Stock Exchange. The Company has obtained such approval at the Shareholders' general meeting held on November 11, 2022.

SHAREHOLDERS' GENERAL MEETINGS

For details of circumstances under which the Shareholders' general meeting is required, see "Appendix V – Summary of the Articles of Association" and "Appendix IV – Summary of Principal Legal and Regulatory Provisions."

SUBSTANTIAL SHAREHOLDERS

So far as is known to the Directors as at the Latest Practicable Date, immediately following the completion of the Global Offering, each of following persons will have an interest and/or short position (as applicable) in the Shares or underlying Shares which would fall to be disclosed to the Company and the Hong Kong Stock Exchange under the provisions of Divisions 2 and 3 of Part XV of the SFO, or will be, directly or indirectly, interested in 10% or more of the Shares, once the Shares are listed on the Hong Kong Stock Exchange:

			As of the Latest Practicable Date		Immediately following the Completion of the Global Offering		
Name of Shareholder	Nature of Interest	Description of Shares	Number of Shares Held or Interested	Approximate Percentage of Shareholding	Number of Shares Held or Interested	Approximate Percentage of Shareholding in the Domestic Unlisted Shares	Approximate Percentage of Shareholding in the Total Issued Share Capital
				(%)			(%)
Wenzhou Jingli	Beneficial owner	Domestic Unlisted Shares	264,000,000	12.22%	264,000,000	13.40%	11.59%
Yongqing Technology ⁽¹⁾	Beneficial owner	Domestic Unlisted Shares	1,089,419,482	50.42%	1,089,419,482	55.31%	47.85%
	Interest in controlled corporations	Domestic Unlisted Shares	264,000,000	12.22%	264,000,000	13.40%	11.59%
Ruitu Energy ⁽¹⁾	Interest in controlled corporations	Domestic Unlisted Shares	264,000,000	12.22%	264,000,000	13.40%	11.59%
Shanghai Fuqin ⁽¹⁾	Interest in controlled corporations	Domestic Unlisted Shares	264,000,000	12.22%	264,000,000	13.40%	11.59%
Tsingshan Group ⁽²⁾	Interest in controlled corporations	Domestic Unlisted Shares	1,353,419,482	62.64%	1,353,419,482	68.72%	59.44%
Shanghai Decent ⁽²⁾	Interest in controlled corporations	Domestic Unlisted Shares	1,353,419,482	62.64%	1,353,419,482	68.72%	59.44%
Mr. Xiang ⁽³⁾	Interest in controlled corporations	Domestic Unlisted Shares	1,353,419,482	62.64%	1,353,419,482	68.72%	59.44%
Dr. Cao Hui ⁽¹⁾⁽⁴⁾	Interest in controlled corporations	Domestic Unlisted Shares	360,000,000	16.66%	360,000,000	18.28%	15.81%
Jiaxing SAIC	Beneficial owner	Domestic Unlisted Shares	187,828,067	8.69%	187,828,067	9.54%	8.25%

SUBSTANTIAL SHAREHOLDERS

			As of the Latest Practicable Date		Immediately following the Completion of the Global Offering		
Name of Shareholder	Nature of Interest	Description of Shares	Number of Shares Held or Interested	Approximate Percentage of Shareholding	Number of Shares Held or Interested	Approximate Percentage of Shareholding in the Domestic Unlisted Shares	Approximate Percentage of Shareholding in the Total Issued Share Capital (%)
Qingdao SAIC ⁽⁵⁾	Beneficial owner	Domestic Unlisted Shares	56,285,178	2.60%	56,285,178	2.86%	2.47%
	Interest in controlled corporations	Domestic Unlisted Shares	187,828,067	8.69%	187,828,067	9.54%	8.25%

Notes:

- (1) As of the Latest Practicable Date, Yongqing Technology held 100% equity interests in Ruitu Energy, which was the general partner of Wenzhou Jingli. Shanghai Fuqin held approximately 72.7% limited partnership interests in Wenzhou Jingli. Ruitu Energy was the general partner of Shanghai Fuqin and Dr. Cao Hui held approximately 41.1% limited partnership interests in Shanghai Fuqin. Therefore, each of Yongqing Technology, Ruitu Energy, Shanghai Fuqin and Dr. Cao Hui was deemed to be interested in the 264,000,000 Shares held by Wenzhou Jingli under the SFO.
- (2) As of the Latest Practicable Date, Tsingshan Group and Shanghai Decent held 51% and 43.5% equity interests in Yongqing Technology, respectively. Therefore, each of Tsingshan Group and Shanghai Decent was deemed to be interested in the 1,089,419,482 and 264,000,000 Shares directly held by Yongqing Technology and Wenzhou Jingli, respectively, under the SFO.
- (3) See "History and Development Corporate Structure Immediately Prior to the Global Offering." As of the Latest Practicable Date, Mr. Xiang directly held approximately 22.3% equity interests in Tsingshan Group. Mr. Xiang also held indirect equity interests in Tsingshan Group through (a) Shanghai Decent, of which Mr. Xiang was an approximately 71.5%-shareholder, which directly held approximately 23.7% equity interests in Tsingshan Group and (b) Zhejiang Tsingshan, of which Mr. Xiang was an approximately 80%-shareholder, which directly held approximately 11.5% equity interests in Tsingshan Group. Therefore, Mr. Xiang directly and indirectly controlled approximately 57.5% equity interests in Tsingshan Group and was deemed to be interested in the 1,089,419,482 and 264,000,000 Shares directly held by Yongqing Technology and Wenzhou Jingli, respectively, under the SFO.
- (4) As of the Latest Practicable Date, Dr. Cao Hui was the general partner of Wenzhou Ruili. Therefore, Dr. Cao Hui was deemed to be interested in the 96,000,000 Shares held by Wenzhou Ruili under the SFO.
- (5) See "History and Development Background of the Pre-IPO Investors." As of the Latest Practicable Date, Qingdao SAIC held 49.95% limited partnership interests in Jiaxing SAIC. Therefore, Qingdao SAIC was deemed to be interested in the 187,828,067 Shares held by Jiaxing SAIC under the SFO. As of the Latest Practicable Date, Shangqi Capital was the general partner and fund manager of Jiaxing SAIC and was also one of the general partners and the fund manager of Qingdao SAIC; Shanghai Qiyuan is the general partner of Shangqi Capital; and Mr. Feng Ji (馮戟) held 80% equity interests in Shanghai Qiyuan. SAIC Hengxu is the other general partner of Qingdao SAIC. SAIC Motor (上汽集團) directly held approximately 99.63% limited partnership interests in Qingdao SAIC. Therefore, each of Shangqi Capital, Shanghai Qiyuan, Mr. Feng Ji, SAIC Hengxu and SAIC Motor was deemed to be interested in the 187,828,067 Shares directly held by Jiaxing SAIC, and the 56,285,178 Shares directly held by Qingdao SAIC under the SFO.

OVERVIEW

As at the Latest Practicable Date, Yongqing Technology was interested in approximately 62.6% of the total issued Shares, comprising approximately 50.4% direct interest and approximately 12.2% indirect interest through Wenzhou Jingli, whose general partner is Ruitu Energy, a wholly-owned subsidiary of Yongqing Technology. Yongqing Technology is owned by Tsingshan Group as to 51% of its equity interests, and Tsingshan Group is ultimately controlled by Mr. Xiang directly and indirectly through Shanghai Decent and Zhejiang Tsingshan as to 57.5% of its equity interests. See "History and Development" for the corporate structure of the Group.

Immediately following the completion of the Global Offering, Yongqing Technology will hold approximately 59.4% of the total issued Shares, comprising approximately 47.8% direct interest and approximately 11.6% indirect interest through Wenzhou Jingli. Mr. Xiang, through Tsingshan Group, who is a 51% shareholder of Yongqing Technology, will control the exercise of the approximately 59.4% voting rights in the Company. Accordingly, Mr. Xiang, Zhejiang Tsingshan, Shanghai Decent, Tsingshan Group, Yongqing Technology, Ruitu Energy and Wenzhou Jingli are a group of Controlling Shareholders.

DELINEATION OF BUSINESS BETWEEN US AND THE CONTROLLING SHAREHOLDERS

Principal Business of the Group

The principal business of the Group includes R&D, manufacturing and sales of lithium-ion EV battery products and ESS battery products. Our EV battery products are LFP battery products and ternary lithium battery products used in various types of passenger vehicles, commercial vehicles, and special vehicles. Our ESS battery products are LFP battery products used in different energy storage scenarios, including household energy storage, large-scale commercial and industrial energy storage scenarios as well as smaller commercial energy storage scenarios. For details, see "Business – Our Products and Customers."

Principal Business of the Controlling Shareholders

The ultimate Controlling Shareholder, Mr. Xiang, is an entrepreneur with more than 20 years' experience in the stainless steel sector and more than 10 years' experience in nickel mining and refining industry. Mr. Xiang is the founder of Tsingshan Group.

Tsingshan Group was incorporated in the PRC in June 2003. Tsingshan Group and its affiliates primarily engage in nickel and stainless steel businesses. Tsingshan Group has strategically set foot in various areas along the lithium-ion battery industry value chain including the mining and refining of nickel, lithium and cobalt, and the production of cathode materials, anode materials, separators and electrolytes. In 2022, Tsingshan Group ranked the 238th in the Fortune Global 500 in terms of revenue. Yongqing Technology is mainly an investment holding subsidiary of Tsingshan Group.

Shanghai Decent primarily engages in management of overseas investment project, import of bulk raw materials, and export of electromechanical products and construction equipment. Shanghai Decent has formed its stainless steel production and supply chain which covers upstream raw material development and investment, global procurement, shipping logistics, stainless steel product processing, and international trade, as well as a production services system supporting it. Shanghai Decent ranked 43rd in "Shanghai Top 100 Enterprises" in 2022. Zhejiang Tsingshan primarily engages in marketing planning for steel companies, corporate image planning, enterprise management consulting and investment holding. Ruitu Energy is mainly an investment holding platform. Wenzhou Jingli is mainly an employee shareholding platform of the Company.

The Group is the only business entity engaging in battery manufacturing controlled by the Controlling Shareholders.

COMPETING INTEREST

Each of the Controlling Shareholders confirms that he/it does not have any interest in a business, apart from the business of the Group, which competes or is likely to compete (directly or indirectly) with our principal business and would require disclosure under Rule 8.10 of the Listing Rules.

NON-COMPETITION UNDERTAKING

Mr. Xiang, Zhejiang Tsingshan, Shanghai Decent, Tsingshan Group, Yongqing Technology, Ruitu Energy and Wenzhou Jingli (each being our Controlling Shareholder) entered into a non-competition undertaking in favor of the Company on December 4, 2023 (the "Non-competition Undertaking"), pursuant to which each of the Controlling Shareholders has irrevocably and unconditionally undertaken that during the term of the Non-competition Undertaking, he/it, shall not, and shall procure his/its subsidiaries and controlled entities (excluding the Group) not to, operate any business in the PRC that competes with the principal business of the Group, i.e., R&D, manufacturing and sales of lithium-ion EV battery products and ESS battery products (the "Restricted Business"), or directly or indirectly hold any equity interests in any Restricted Business, or directly or indirectly participate in or acquire any rights or interests in any Restricted Business by other means.

The Non-competition Undertaking does not apply to circumstances where the Controlling Shareholders or his/its subsidiaries (excluding the Group) hold equity interests in a company engaged in the Restricted Business other than any member of the Group, or participate in or acquire any rights or interests in any Restricted Business by other means, provided that:

(i) according to the latest consolidated audited accounts of such company, the revenue contribution of the Restricted Business in which such company (and its related assets) is engaged accounts for less than 30% of the consolidated revenue of such company; or

(ii) the Controlling Shareholders and his/its subsidiaries (excluding the Group) directly and indirectly hold less than 50% equity or other interests in such company, and the Controlling Shareholders and his/its subsidiaries (excluding the Group) have no right to appoint a majority of the directors of the board of such company.

Pursuant to the Non-competition Undertaking, the above restrictions shall remain in full effect so long as: (i) the Shares remain listed on the Hong Kong Stock Exchange; (ii) the Group still operates the Restricted Business in the PRC; and (iii) the Controlling Shareholders remain as our Controlling Shareholders.

New Business Opportunities

The Controlling Shareholders undertaken in the Non-competition Undertaking that if any of them or his/its subsidiaries (excluding the Group) are recommended or provided with new business opportunities which compete with the Restricted Business (the "New Business Opportunities") in the PRC during the term of the Non-competition Undertaking, the New Business Opportunities should be recommended or introduced to the Group following the procedures set out below:

- (i) the Controlling Shareholders or his/its subsidiaries (excluding the Group) shall provide the Group with a written notification (the "Offer Notice") which includes all reasonable and necessary information known to such Controlling Shareholder or his/its subsidiary relating to the New Business Opportunities for the Group to consider (a) whether the New Business Opportunities compete with the Restricted Business; and (b) whether engaging in such New Business Opportunities would be in the interests of the Group;
- (ii) the Controlling Shareholders or his/its subsidiaries (excluding the Group) will have the right to participate in the New Business Opportunities provided that: (a) they have received a written rejection of the New Business Opportunities from the Group; or (b) they have not received any written response regarding the acceptance of the New Business Opportunities within ten (10) Business Days upon receipt of the Offer Notice by the Group. The major terms of the New Business Opportunities finally accepted by such Controlling Shareholder or his/its subsidiary shall not be more favorable than those offered to the Group; and
- (iii) if the Group decides to take up the New Business Opportunities, the Controlling Shareholders or his/its subsidiaries (excluding the Group) will be obligated to provide the New Business Opportunities to the Group.

If any of the Controlling Shareholders or his/its subsidiaries (excluding the Group) is aware of any material changes in the conditions of the New Business Opportunities they recommended, such Controlling Shareholder or his/its subsidiary (as the case maybe) shall notify the Group of such changes in the manner as set out above.

INDEPENDENCE OF THE GROUP FROM THE CONTROLLING SHAREHOLDERS

Taking into consideration the following factors, the Directors are of the view that the Group is able to carry on its business independently from the Controlling Shareholders and their respective close associates after the completion of the Global Offering.

(a) Operational Independence

The Group operates independently from the Controlling Shareholders and their respective close associates.

The Group holds and enjoys the benefits of all relevant licenses necessary to carry out its business in all material respects. The Group has obtained, among other things, all material qualifications and authorization, operational equipment, premises, intellectual properties and domain names that are needed for its business.

The Group also has a full-time management team and team of staff to carry out its operation and administration independently from the Controlling Shareholders. The Group has established a complete organizational structure, comprising various separate departments each charged with specific responsibilities. The support functions comprising accounting, administration, corporate secretarial, compliance and human resource management will also continue to be handled by a team of staff employed directly by us and are separated from the Controlling Shareholders, despite that the Group has entered into certain continuing connected transactions with the Controlling Shareholders and their associates on normal commercial terms as disclosed under "Connected Transactions" which will not impact the Group's independent operation of business. The Group has also established a set of internal control procedures and adopted corporate governance practices to facilitate the independent and effective operation of our business. For details, please refer to "– Corporate Governance Measures" in this section.

Based on the above, our Directors are satisfied that the Group is able to operate independently from the Controlling Shareholders and their respective close associates.

(b) Financial Independence

The Group is able to operate independently from the Controlling Shareholders and their respective close associates from the financial perspective.

During the Track Record Period, the Group primarily financed our business operation through banking facilities, equity fund raised and cash generated from operations. As of October 31, 2023, the Group had sufficient funds to carry on its operations and we had approximately RMB13,420.5 million of unutilized and unrestricted banking facilities granted by several commercial banks which are all independent third parties. Any outstanding loans and related interests due to related parties has been settled in full as of the Latest Practicable Date. As at the Latest Practicable Date, there were no other loans or guarantees provided by

RELATIONSHIP WITH THE CONTROLLING SHAREHOLDERS

the Controlling Shareholders or any of their close associates to or for the benefit of the Group. Based on the foregoing, the Directors are of the view that the Group is capable of obtaining financing from external sources independently and without reliance on the Controlling Shareholders and their respective close associates upon the Listing.

The Group has established its own finance department responsible for the financial management, accounting, and taxation in the ordinary and usual course of business of the Company. The Group also has its own risk management and internal control system, independent accounting and financial management system and independent management for cash receipts and payments. Our accounting and finance function are independent from the Controlling Shareholder and their close associates.

Based on the above, the Directors are of the view that the Group is financially independent from the Controlling Shareholders and their respective close associates.

(c) Management Independence

The Board consists of twelve Directors, including three executive Directors, five non-executive Directors and four independent non-executive Directors. For further details, see "Directors, Supervisors and Senior Management."

The Directors are of the view that the Board and the senior management of the Group are able to function independently from the Controlling Shareholders and their respective close associates for the following reasons:

- (i) each of the Directors is aware of and understand their fiduciary duties which, among other things, requiring them to act in the best interests of the Company and the Shareholders as a whole;
- (ii) the executive Directors, who have extensive experience in the industry that the Group is engaged in and are responsible for the day-to-day management of the Group's business, do not hold any positions with the Controlling Shareholders;
- (iii) notwithstanding that Mr. Hu Xiaodong and Mr. Wang Haijun, our non-executive Directors, hold positions with the Controlling Shareholders (Mr. Hu Xiaodong currently serves as a director of Ruitu Energy and the chairman of Yongqing Technology, and Mr. Wang Haijun currently serves as a director and the president of Shanghai Decent), they are responsible for advising on business plans, major decisions and investment activities of the Group, supervising senior management, and are mainly participating in our Company's management through attending board meetings, and are not responsible for the day-to-day management and operation of our Company;
- (iv) none of the members of the senior management of the Company have any ongoing management role with the Controlling Shareholders;

RELATIONSHIP WITH THE CONTROLLING SHAREHOLDERS

- (v) the decision-making mechanism of the Board as specified in the Articles of Association has set out relevant provisions to avoid conflicts of interests, including requiring a Director to abstain from voting on any resolution approving any contract, transaction or arrangement in which such Director or any of his/her close associates have a material interest;
- (vi) the Company will adopt corporate governance policies, including but not limited to, rules relating to the procedure for board meetings and decision-making protocols on connected transactions, setting out circumstances that require the relevant Directors, who hold roles with Controlling Shareholders, to abstain from voting on the relevant board resolutions:
- (vii) the Controlling Shareholders have provided a Non-Competition Undertaking in favor of the Group, and will notify the Group of New Business Opportunities. See "- Non-Competition Undertaking" for further details; and
- (viii) the Company has four independent non-executive Directors who have extensive experience in different professions. They have been appointed pursuant to the requirements under the Listing Rules to ensure that the decisions of the Board are made only after due consideration of independent and impartial opinions. Our Directors believe that the presence of our independent non-executive Directors from different backgrounds provides a balance of views and opinions.

DIRECTORS' INTEREST IN COMPETING BUSINESS

As at the Latest Practicable Date, none of the Directors is interested in any business apart from the Group's business which competes or is likely to compete, directly or indirectly, with the Group's business.

CORPORATE GOVERNANCE MEASURES

In order to further safeguard the interests of the Shareholders, the Company will adopt the following corporate governance measures to manage any potential conflicts of interest with the Controlling Shareholders and their respective close associates:

(i) as part of the preparation for the Global Offering, the Company has amended the Articles of Association to comply with the Listing Rules which will become effective upon the Listing. In particular, the Articles of Association will provide that, a Director shall abstain from voting on any resolution approving any contract, transaction or arrangement in which such Director or any of his/her close associates has a material interest nor shall such Director be counted in the quorum present at the Board meeting;

RELATIONSHIP WITH THE CONTROLLING SHAREHOLDERS

- (ii) the Company has established internal control mechanisms to identify connected transactions. Upon the Listing, if the Company enters into connected transactions with the Controlling Shareholders or any of their associates, the Company will comply with the applicable requirements under the Listing Rules;
- (iii) the Company is committed that the Board shall include a balanced composition of executive Directors and non-executive Directors (including independent non-executive Directors). The Company has appointed four independent non-executive Directors, and believes that the independent non-executive Directors (i) possess sufficient experiences, (ii) are free of any business or other relationship which could interfere in any material manner with the exercise of their independent judgment, and (iii) will be able to provide an impartial and external opinion to protect the interests of the Shareholders as a whole. For details of the independent non-executive Directors, see "Directors, Supervisors and Senior Management"; and
- (iv) the Company has appointed Red Solar Capital Limited as its compliance advisor, which will provide advice and guidance to the Company in respect of compliance with the applicable laws and the Listing Rules including various requirements relating to directors' duties and corporate governance.

The Directors consider that the above corporate governance measures are sufficient to manage potential conflict of interests between the Controlling Shareholders and their respective close associates and the Group and to protect the interests of the Shareholders, in particular, the minority Shareholders.

OVERVIEW

As at the Latest Practicable Date, Yongqing Technology held approximately 62.6% interest in our share capital, including approximately 50.4% direct interest and approximately 12.2% indirect interest through Wenzhou Jingli, whose general partner is Ruitu Energy, a wholly-owned subsidiary of Yongqing Technology.

Yongqing Technology is owned by Tsingshan Group as to 51% of its equity interests, and Tsingshan Group is ultimately controlled by Mr. Xiang. Immediately following the completion of the Global Offering, Yongqing Technology will hold approximately 59.4% interest in our share capital, including approximately 47.8% direct interest and approximately 11.6% indirect interest through Wenzhou Jingli. Mr. Xiang, Yongqing Technology and Tsingshan Group will remain as our substantial shareholders upon the Listing and therefore, Mr. Xiang, Yongqing Technology and Tsingshan Group and their respective associates will become our connected persons upon the Listing.

SUMMARY OF THE CONNECTED PERSONS

The table below sets forth certain entities which will become connected persons of the Company upon the Listing and have entered into certain transactions with the Group which will constitute continuing connected transactions under Chapter 14A of the Listing Rules upon the Listing.

Name	Connected Relationship		
Tsingshan Stainless Steel Co., Ltd. (青山不銹鋼有限公司, "Tsingshan	a wholly owned subsidiary and an associate of Tsingshan Group		
Stainless Steel")			
Tsingshan Group	Our Controlling Shareholder		
Yongqing Technology	Our Controlling Shareholder		

SUMMARY OF THE CONTINUING CONNECTED TRANSACTIONS

The Group has entered into the following transactions that will constitute continuing connected transactions under Rule 14A.31 of the Listing Rules upon Listing:

					Propo	sed Annual	Caps
	Nature of	Connected	Relevant Listing		For the yea	r ending De	cember 31,
No.	Transactions	Party	Rules	Waiver Sought	2023	2024	2025
					RMB (million)	RMB (million)	RMB (million)
Fully	Exempt Continuing	Connected Tran	saction				
1	Lease of properties from our Group to Tsingshan Stainless Steel	Tsingshan Stainless Steel	14A.76(1)	N/A	N/A	N/A	N/A
Non-	Exempt Continuing (Connected Trans	actions				
2	Product Sales Framework Agreement	Tsingshan Group	14A.35, 14A.36, 14A.52, and 14A.53	Waiver from announcement and independent shareholders' approval requirements	4,299.00	195.00	195.00
3	Materials Purchasing Framework Agreement	Yongqing Technology	14A.35, 14A.36, 14A.52, and 14A.53	Waiver from announcement and independent shareholders' approval requirements	3,825.00	11,125.00	16,642.00

FULLY EXEMPT CONTINUING CONNECTED TRANSACTION

Lease of properties from our Group to Tsingshan Stainless Steel

During the Track Record Period, the Company entered into lease agreements with Tsingshan Stainless Steel, an associate of Tsingshan Group, pursuant to which the Company leased certain properties to Tsingshan Stainless Steel. The rental and related fees were determined by the parties at arm's length negotiations with reference to the historical rental price and the prevailing market rental and related fees of similar properties located in similar areas.

The aforementioned transaction is made in the ordinary and usual course of our business and is expected to continue after the Listing, therefore constituting continuing connected transactions of our Company under Chapter 14A of the Listing Rules. As the highest applicable percentage ratios for the aforementioned transaction for the purpose of Chapter 14A of the Listing Rules will be less than 0.1% on an annual basis, such transaction will constitute a de minimis continuing connected transaction of our Company that will be fully exempt from reporting, annual review, announcement and independent shareholders' approval requirements pursuant to Rule 14A.76(1) of the Listing Rules upon Listing.

NON-EXEMPT CONTINUING CONNECTED TRANSACTIONS

I. Products Sales Framework Agreement

On December 4, 2023, the Company entered into a product sales framework agreement (the "**Product Sales Framework Agreement**") with Tsingshan Group, pursuant to which, the Group has agreed to sell, and Tsingshan Group and its associates have agreed to purchase battery products including but not limited to energy storage systems, ESS battery pack, battery modules accessories, and battery components (collectively, the "**Battery Products**") with a term commencing from the Listing Date to December 31, 2025. The Product Sales Framework Agreement will be renewable subject to the negotiation between the parties to the agreement and compliance with the requirements of the Listing Rules.

Subject to terms of the Product Sales Framework Agreement, Tsingshan Group and its associates will enter into specific agreements or place purchase orders with the Group to set out specific terms and conditions in respect of the purchase of the Battery Products. The commercial terms of the agreements or orders are similar to the commercial terms with other independent third parties. The consideration payable by Tsingshan Group and its associates under the Product Sales Framework Agreement will be paid at the time and according to the method to be agreed in specific agreements or purchase orders.

Reasons and benefits for the transactions

It is in our ordinary and usual course of business to sell the Battery Products. Tsingshan Group and its associates need the Battery Products mainly for their power grid energy storage and power grid frequency adjustment control systems, and also for sales to an EV manufacturer as described below.

The Directors consider the Product Sales Framework Agreement to be consistent with the business and commercial objectives of the Group, as the long-term collaboration with Tsingshan Group and its associates enables us to further explore the lithium battery market and improve our brand reputation.

Pricing basis

The price of the Battery Products to be sold by the Group under the Product Sales Framework Agreement shall be determined on an arm's length basis with reference to prices provided to independent third parties by the Group, and in any event shall not be lower than the prices provided to independent third parties by the Group if under similar conditions.

Historical figures and annual caps

The historical transaction amounts in respect of the Battery Products sold by the Group to Tsingshan Group and its associates were approximately RMB1.3 million, RMB15.3 million, RMB860.0 million and RMB832.7 million for the years ended December 31, 2020, 2021 and 2022 and the six months ended June 30, 2023, respectively. The fluctuations in transaction amount during the Track Record Period were due to:

- (i) the fluctuation of demand of power grid energy storage and power grid frequency adjustment control systems of associates of Tsingshan Group in Indonesia. Such demand was mainly affected by the construction progress of the industrial park under construction of associates of Tsingshan Group in Indonesia, as it was only when the relevant associates of Tsingshan Group in Indonesia complete a phase of construction would the power grid energy storage and power grid frequency adjustment control systems be required; and
- (ii) the arrangements between the Group and Tsingshan Group and/or its associates in relation to provision of certain battery components to Tsingshan Group and/or its associates in 2022 and 2023 for their supplying to a U.S. EV manufacturer, which led to the significant increase in the transaction amount in 2022 and the first quarter of 2023. (1)

Notes:

(1) The Group negotiated the terms for product supply, including product specifications, pricing terms, and payment terms, with the U.S. EV manufacturer directly in 2021. However, the U.S. EV manufacturer requested that the signing entity of the agreement should be the Group's Controlling Shareholder Yongqing Technology, considering its internal requirement for suppliers in respect of size and track record of operations. As such, Yongqing Technology and the U.S. EV manufacturer entered into an agreement in relation to the supply of battery components in December 2021, which specifically required that the relevant products shall be produced by the Group and will expire in December 2023, and BatteroTech Jiashan entered into an agreement with Yongqing Technology to provide the same. The Group is currently negotiating with the U.S. EV manufacturer and plans to enter into the supply agreement directly with the U.S. EV manufacturer or its subsidiaries after the expiry of the agreement between Yongqing Technology and the U.S. EV manufacturer as the Group is able to meet the supplier requirements from the U.S. EV manufacturer independently.

The U.S. EV manufacturer issues purchase orders to Yongqing Technology for battery components periodically which Yongqing Technology will pass through to the Group immediately. Upon receipt of such purchase orders, the Group will be informed of the quantities and time of delivery as specified in the purchase orders and arrange the delivery of goods to the U.S. EV manufacturer directly.

The price charged by the Group to Yongqing Technology (tax exclusive) has been slightly lower than the price charged by Yongqing Technology to the U.S. EV manufacturer (tax exclusive), and the difference is approximately 0.01% of the total purchase amount since March 2023. The difference in amount is the reimbursement provided by the Group to Yongqing Technology for services provided by relevant employees of Yongqing Technology, including foreign exchange settlement and communication and coordination services. Such reimbursement is solely for the purpose of covering necessary costs of Yongqing Technology incurred as a result of the transaction between the U.S. EV manufacturer and the Group.

The U.S. EV manufacturer settles payment with Yongqing Technology monthly after the Group has finished delivery of battery components to the U.S. EV manufacturer for such month. The Group also enters into supply contracts with Yongqing Technology in each month, which sets out the quantities of battery components to be delivered by the Group, and the sales price per unit, which is determined based on the latest available monthly settlement price per unit between the U.S. EV manufacturer and Yongqing Technology, and adjusted (if needed) by the difference between the actual total settlement price between the U.S. EV manufacturer and Yongqing Technology for last month and the sales price between the Group and Yongqing Technology for last month. This method of determination of sales price is due to that the U.S. EV manufacturer would not be able to determine the sales price for a particular month until the Group has finished delivery of battery components to the U.S. EV manufacturer for such month. Without taking into account the difference resulted from the reimbursement as described above, the total revenue recognized by the Group in respect of the sales of battery components, taken as a whole, equals to the total amount paid to Yongqing Technology by the U.S. EV manufacturer in respect of the sales of battery components, taken as a whole.

It's expected that the total transaction amount of the battery components supplied to Tsingshan Group and/or its associates for their supplying to the U.S. EV manufacturer for the year ending December 31, 2023 would be not more than RMB4,104.0 million.⁽²⁾

The proposed annual caps in respect of the Battery Products to be sold by the Group to Tsingshan Group and its associates under the Product Sales Framework Agreement for the years ending December 31, 2023, 2024 and 2025 are RMB4,299.00 million, RMB195.00 million and RMB195.00 million, respectively. The decrease in the annual caps is due to the fact that the Group plans to enter into the supply agreement directly with the U.S. EV manufacturer or its subsidiaries after the expiry of the agreement between Yongqing Technology and the U.S. EV manufacturer.

Basis of the annual caps

In arriving at the above annual caps, the Directors have considered, among other things, the following factors: (i) the historical transaction amounts during the Track Record Period; (ii) the expected selling price of the Battery Products, which is expected to remain at the same level as compared to the market price of the Battery Products sold by the Group during the Track Record Period; (iii) the expected maximum future demand of Tsingshan Group and its associates for the Battery Products of approximately 150MWh for each of the three years ending December 31, 2025, which is estimated based on their budget and estimated capacity in the future, including the estimation of the ESS batteries demand from Tsingshan Group and/or its associates based on the needs of relevant industrial parks under construction of associates of Tsingshan Group in Indonesia; (iv) as disclosed above, the demand from Tsingshan Group and/or its associates in 2023 for the battery components estimated based on the maximum production volume of the Group, which leads to the significant increase in the proposed annual cap for the year ending December 31, 2023; and (v) the estimated supply capability of the Group of the Battery Products.

Listing Rule Implications

The transactions contemplated under the Products Sales Framework Agreement are conducted in the ordinary and usual course of business on normal commercial terms or better. As one or more of the applicable percentage ratios in respect of the proposed annual caps of the transactions contemplated under the Products Sales Framework Agreement will be more than 5%, the Products Sales Framework Agreement and the transactions contemplated thereunder will be subject to the reporting, annual review, announcement and independent shareholders' approval requirements under Chapter 14A of the Listing Rules upon Listing.

⁽²⁾ For avoidance of doubt, the expected maximum total transaction amount of the battery components referred to herein is the Company's best estimates of the maximum transaction amount of the battery components for the year ending December 31, 2023 based on the maximum production rate of the production lines dedicated to the production of the relevant battery components, and does not represent the Company's estimates for the actual transaction amount for the year ending December 31, 2023 as at the Latest Practicable Date.

II. Materials Purchasing Framework Agreement

On December 12, 2022, the Company entered into a strategic cooperation agreement in relation to material procurement (as modified by a supplemental agreement) (the "Materials Purchasing Framework Agreement") with Yongqing Technology, pursuant to which, Yongqing Technology and its associates have agreed to sell, and the Group has agreed to purchase raw materials (including but not limited to lithium compounds, ternary precursors, separators and graphite), with a term of three years commencing from January 1, 2023 for producing battery products. The Materials Purchasing Framework Agreement will be renewable subject to the negotiation between the parties to the agreement and compliance with the requirements of the Listing Rules.

Subject to terms of the Materials Purchasing Framework Agreement, the Group will enter into specific agreements or place purchase orders with Yongqing Technology and its associates to set out specific terms and conditions in respect of the supply of raw materials. The consideration payable by the Group under the Materials Purchasing Framework Agreement for purchasing raw materials will be paid at the time and according to the method to be agreed in specific agreements or purchase orders.

Reasons and benefits for the transactions

The main objective of the Group's sourcing strategy is to ensure stable supply and cost competitiveness. The Group generally selects its suppliers based on various criteria including the reliability of delivery time, pricing of the materials and location of the suppliers' facilities. Yongqing Technology and its associates are not the sole and exclusive suppliers for the raw materials required by our Group for its business, and the Group also sources raw materials from selected suppliers which are independent third parties. Yongqing Technology and its associates also supplies similar raw materials to independent third parties. As the Group has been procuring raw materials from Yongqing Technology and its associates during the Track Record Period and given (i) the pricing basis below, (ii) the high quality of the products supplied by Yongqing Technology and its associates and the (iii) stability of raw materials supply by Yongqing Technology and its associates, our Directors consider that it is in the interest of the Company and our Shareholders for the Group to continue to purchase the required raw materials from Yongqing Technology and its associates going forward provided that the prices offered by Yongqing Technology and its associates are fair and reasonable as compared to market rates.

Pricing basis

The price of raw materials to be purchased by the Group under the Materials Purchasing Framework Agreement shall be determined on an arm's length basis with reference to traded prices on such raw material listed on the website of the Shanghai Metal Market ("SMM"), and if under similar conditions of purchase, shall not be less favorable than (i) then trade price of such raw material listed on the website of the SMM; (ii) price of such raw material provided to independent third parties by Yongqing Technology and its associates during relevant time; and (iii) quotation of such raw material obtained by the Group from independent third parties during relevant time (if available).

Historical figures and annual caps

The historical transaction amounts in respect of the raw materials purchased by the Group from Yongqing Technology and its associates were approximately RMB16.2 million, RMB212.2 million, RMB61.0 million and RMB1.6 million for the years ended December 31, 2020, 2021, and 2022 and the six months ended June 30, 2023, respectively. The increase in historical transaction amount from 2020 to 2021 is mainly due to the increase in the business scale of the Group, leading to a corresponding increase in Group's demand for raw materials. The decrease in historical transaction amount from 2021 to 2022 and the six months ended June 30, 2023 is mainly due to the Group's growing capabilities to establish direct contractual relationship with suppliers independently without contracting with Tsingshan Group, an associate of Yongqing Technology, as a middleman for sourcing raw materials along with the continuous increase in the business scale of the Group. In addition, the relatively low transaction amount for the six months ended June 30, 2023 is also due to the delay in the construction and trial production of upstream raw material projects that Yongqing Technology and its associates invested in, limiting supply capabilities of such companies during such period. Such projects have gradually started trial production since the fourth quarter of 2023 and are expected to start mass production in 2024.

The proposed annual caps in respect of the raw materials to be purchased by the Group from Yongqing Technology and its associates contemplated under the Materials Purchasing Framework Agreement for the years ending December 31, 2023, 2024 and 2025 are RMB480 million, RMB4,590 million and RMB8,917 million, respectively.

Basis of the annual caps

In arriving at the above annual caps, the Directors have considered, among other things, the following factors: (i) the prevailing market price or brokers' price forecast of the raw materials; (ii) the estimated sales volume of the Group's battery products and the corresponding demand for the relevant raw materials based on the Group's expansion plan of production capacity till 2025: as of June 30, 2023, the designed annual production capacity of the Group was 35.2GWh, and the Group plans to increase its production capacity to 62GWh by the end of 2023, and targets to reach over 150GWh by the end of 2025; and (iii) the expected maximum quantity of raw materials supplies as set out in the Materials Purchasing Framework Agreement, which was determined by taking into consideration of the increasing supply capability of Yongqing Technology and its associates based on their estimated capacity, which will be gradually released from 2023 to 2025 based on their expansion plan and production program, as well as the raw materials demand of the Company based on its capacity expansion plans as disclosed above, leading to the increase in the proposed annual caps for the years ending December 31, 2023 to 2025.

The following table sets forth details of the expected maximum purchase quantity under the Materials Purchasing Framework Agreement and as a percentage of the total expected procurement volume:

		F	61,				
	20)23	2024		20	2025	
	Expected maximum quantity ⁽¹⁾	As a percentage of the total expected procurement volume ⁽²⁾	Expected maximum quantity ⁽¹⁾	As a percentage of the total expected procurement volume ⁽²⁾	Expected maximum quantity ⁽¹⁾	As a percentage of the total expected procurement volume ⁽²⁾	
Lithium compounds (in LCE tons) Ternary precursor	3,000	less than 25%	20,000	less than 70%	40,000	less than 90%	
(tons)	N/A N/A N/A	N/A N/A N/A	5,000 200 million 20,800	less than 35% less than 30% less than 40%	8,000 500 million 33,600	less than 40% less than 45% less than 40%	

Notes:

- (1) Such quantity is based on the supply capabilities of the projects owned by Yongqing Technology and its associates as well as the raw materials demand of the Group.
- (2) The increasing trend of expected maximum quantity as a percentage of the total expected procurement volume from 2023 to 2025 is mainly due to the increasing supply capability of Yongqing Technology and its associates based on their estimated capacity, which will be gradually released from 2023 to 2025 based on their expansion plan and production program. We may further adjust the total expected procurement volume of those raw materials for the corresponding periods from time to time according to our production plans and based on the dynamic market demands for our products. In addition, for the avoidance of doubt, there are sufficient alternative raw material suppliers that are independent third parties for the Company to source relevant raw materials.

The following table sets forth details of the estimated purchase prices of raw materials supplies under the Materials Purchasing Framework Agreement:

	For the years ending December 31,			
	2023 2024		2025	
Estimated Purchase Prices				
Lithium Compounds (RMB/ton) ⁽¹⁾	160,000	150,000	150,000	
Ternary Precursors (RMB/ton) ⁽²⁾	N/A	80,000	80,000	
Separators (RMB/m ²) ⁽³⁾	N/A	2	2	
Graphite (RMB/ton) ⁽⁴⁾	N/A	38,000	38,000	

Notes:

(1) Such purchase prices are based on latest average trading prices for 2024 lithium carbonate future contracts of approximately RMB140,000 per ton as of October 31, 2023 pursuant to price quotes from Guangzhou Futures Exchange.

- (2) Such purchase prices are based on the average market prices for the last six months ended October 31, 2023 of RMB80,586 per ton pursuant to price quotes from the SMM.
- (3) As the selling prices for the separators were relatively stable historically, the prices of separators are based on the average market prices for the last six months ended October 31, 2023 of RMB1.85 per m² pursuant to price quotes from the SMM.
- (4) As the selling prices for the graphite were relatively stable historically, the prices of graphite are based on average market prices for the last six months ended October 31, 2023 of RMB36,813 per ton pursuant to price quotes from the SMM.

The annual caps of the transactions under the Materials Purchasing Framework Agreement are expected to account for less than 5% for the year ending December 31, 2023, and less than 30% for the years ending December 31, 2024 and 2025, respectively, of the Group's total cost of sales. The increase in the proposed annual caps in respect of the transactions under the Materials Purchasing Framework Agreement for the years ending December 31, 2023, 2024, and 2025 as compared to the historical transaction figures during the Track Record Period is mainly due to (i) the expected significant increase in the production capacity of the Group, leading to a corresponding increase in Group's demand for raw materials; and (ii) upstream raw material projects that Yongqing Technology and its associates invested in gradually started trial production since the fourth quarter of 2023 and are expected to start mass production in 2024, enhancing supply capabilities of Yongqing Technology and its associates and providing opportunities for the Group to expand raw materials sourcing channels.

The estimated amount of total expected procurement volume of the raw materials required to achieve the expected production capacity is based on the estimated average amount of raw materials required per GWh according to the past operation experiences. As disclosed above, for lithium compounds, ternary precursors, separators and graphite, such estimated volume required exceeds the expected maximum volume under the Materials Purchasing Framework Agreement. As such, we will also purchase raw materials from independent third parties.

Listing Rule Implications

The transactions contemplated under the Materials Purchase Framework Agreement are conducted in the ordinary and usual course of business on normal commercial terms or better. As one or more of the applicable percentage ratios in respect of the proposed annual caps of the transactions contemplated under the Materials Purchase Framework Agreement will be more than 5%, the Products Sales Framework Agreement and the transactions contemplated thereunder will be subject to the reporting, annual review, announcement and independent shareholders' approval requirements under Chapter 14A of the Listing Rules upon Listing.

MEASURES TO SAFEGUARD THE INTERESTS OF OUR SHAREHOLDERS

To safeguard the interests of the Company and Shareholders as a whole, including the minority Shareholders, the Company will put in place certain internal approval and monitoring procedures relating to the proposed connected transactions contemplated under the agreements mentioned above, which include the following:

• we will formulate internal guidelines according to the Listing Rules, which provide approval procedures for connected transactions based on their nature and amounts;

- if under similar conditions of purchase, the commercial terms and pricing of the connected transactions should be no less favorable than the terms and prices provided by independent third parties or provided to independent third parties in respect of similar products or services;
- the Company shall collect the transaction amount information regularly and conduct analysis of the data to manage the connected transactions;
- the independent non-executive Directors and auditors will conduct annual review of the non-exempt continuing connected transactions mentioned above and provide annual confirmations in accordance with the Listing Rules that the non-exempt continuing connected transactions are conducted in accordance with terms of the relevant agreements, on normal commercial terms and in accordance with the pricing policy and do not exceed the proposed applicable annual caps;
- in respect of the connected transactions not governed by the existing framework agreements (if any), the relevant operating entities shall communicate with the headquarters in advance and provide necessary documents to facilitate related decision-making and disclosure process; and
- additional approvals are required for transactions exceeding the proposed annual caps (if applicable).

WAIVER APPLICATION FOR NON-EXEMPT CONTINUING CONNECTED TRANSACTIONS

The abovementioned non-exempt continuing connected transactions will be subject to the reporting, annual review, announcement and independent shareholders' approval requirements under Chapter 14A of the Listing Rules.

As the above non-exempt continuing connected transactions are expected to continue on a recurring and continuing basis, our Directors consider that compliance with the above announcement and independent shareholders' approval requirements will be impractical, will incur unnecessary administrative costs for us, and will be unduly burdensome to us.

Accordingly, we have applied to the Hong Kong Stock Exchange for, and the Hong Kong Stock Exchange has granted a waiver to us under Rule 14A.105 of the Listing Rules from compliance with the announcement and independent shareholders' approval requirements in respect of the above non-exempt continuing connected transactions.

The waiver granted by the Hong Kong Stock Exchange for the non-exempt continuing connected transactions under the Products Sales Framework Agreement and the Materials Purchasing Framework Agreement will expire on December 31, 2025, respectively.

CONFIRMATIONS FROM THE DIRECTORS AND THE COMPANY

The Directors (including the independent non-executive Directors) are of the view that the non-exempt continuing connected transactions as set out above have been and will be entered into in our ordinary and usual course of business and on normal commercial terms or better to the Company, and are fair and reasonable and in the interests of the Company and the Shareholders as a whole, and the proposed annual caps for those transactions are fair and reasonable and in the interests of the Company and the Shareholders as a whole.

The Company confirms that it will comply with the applicable requirements under the Listing Rules and will immediately inform the Hong Kong Stock Exchange if any of the proposed annual caps for its non-exempt continuing connected transactions as set out above is exceeded, or when there is a material change in the terms of these transactions.

CONFIRMATION FROM THE JOINT SPONSORS

Based on the information and representation provided by the Company and participation in the due diligence and discussion with the Company, the Joint Sponsors are of the view that the non-exempt continuing connected transactions as set out above have been or will be entered into in the ordinary and usual course of business of the Company on normal commercial terms or better to the Company which are fair and reasonable, and in the interests of the Company and the Shareholders as a whole, and the proposed annual caps for those non-exempt continuing connected transactions are fair and reasonable and in the interests of the Company and the Shareholders as a whole.

OVERVIEW

The Board currently consists of twelve Directors, including three executive Directors, five non-executive Directors and four independent non-executive Directors. The Board is responsible for and has the general power over the management and operation of the business of the Company, including determining business strategies and investment plans, implementing resolutions passed at the general meetings, and exercising other powers, functions and duties as conferred by the Articles of Association. The Board also assumes the responsibilities for developing and reviewing the policies and practices of the Company on internal control and compliance with legal and regulatory requirements.

The Supervisory Committee currently consists of three Supervisors, including one employee representative Supervisor and two shareholder representative Supervisors. The Supervisory Committee is responsible for supervising the performance of duty of the Board and the senior management of the Company and overseeing the operations, financial activities, internal control and risk conditions of the Group. The employee representative Supervisor is elected by our employees, while shareholder representative Supervisors are elected at the Shareholders' general meetings.

The senior management is currently comprised of six members who are responsible for the day-to-day management and operation of the Company.

None of the Directors, Supervisors or members of the senior management of the Company is related to any other Directors, Supervisors and members of the senior management.

DIRECTORS

The following table sets forth the key information about the Directors as at the Latest Practicable Date.

Name	Age	Position	Responsibilities	Date of first appointment	Date of joining the Group
Dr. Cao Hui (曹輝)	45	Chairman of the Board, executive Director and president	Formulation of the strategic direction and the day-to-day management of the Group	Appointed on October 25, 2017 as the chairman of the Board and president, on March 31, 2022 as a Director, and re-designated as an executive Director on November 11, 2022	October 8, 2017

Name	Age	Position	Responsibilities	Date of first appointment	Date of joining the Group
Dr. Wu Yanjun (吳艷軍)	49	Executive Director, Board secretary and one of the joint company secretaries	Formulation of corporate development strategies as well as external cooperation, financing and investment of the Group	Appointed on March 31, 2022 as a Director and the board secretary, re-designated as an executive Director and appointed as one of the joint company secretaries on November 11, 2022	February 8, 2022
Ms. Huang Jiehua (黄潔華)	42	Executive Director and chief financial officer	Responsible for the accounting and financial management of the Group	Appointed on August 1, 2021 as the chief financial officer, and on August 4, 2022 as a Director, and re-designated as an executive Director on November 11, 2022	August 1, 2021
Mr. Hu Xiaodong (胡曉東)	50	Non-executive Director	Advising on business plans, major decisions and investment activities of the Group	Appointed on June 12, 2020 as a Director, and re-designated as a non-executive Director on November 11, 2022	June 12, 2020
Mr. Wang Haijun (王海軍)	55	Non-executive Director	Advising on business plans, major decisions and investment activities of the Group	Appointed on March 31, 2022 as a Director, and re-designated as a non-executive Director on November 11, 2022	March 31, 2022
Ms. Xiang Yangyang (項陽陽)	34	Non-executive Director	Advising on business plans, major decisions and investment activities of the Group	Appointed on March 31, 2022 as a Director, and re-designated as a non-executive Director on November 11, 2022	March 31, 2022

Name	Age	Position	Responsibilities	Date of first appointment	Date of joining the Group
Mr. Wei Yong (衛勇)	51	Non-executive Director	Advising on business plans, major decisions and investment activities of the Group	Appointed on April 11, 2022 as a Director, and re-designated as a non-executive Director on November 11, 2022	April 11, 2022
Mr. Yu Xinhua (俞信華)	49	Non-executive Director	Advising on business plans, major decisions and investment activities of the Group	Appointed on August 4, 2022 as a Director, and re-designated as a non-executive Director on November 11, 2022	August 4, 2022
Ms. Wong Sze Wing (黄斯穎)	45	Independent non- executive Director	Supervising and providing independent judgment to the Board	November 11, 2022	Listing Date
Dr. Wang Zhenbo (王振波)	50	Independent non- executive Director	Supervising and providing independent judgment to the Board	November 11, 2022	Listing Date
Dr. Ren Shenggang (任勝鋼)	48	Independent non- executive Director	Supervising and providing independent judgment to the Board	November 11, 2022	Listing Date
Dr. Simon Chen	64	Independent non- executive Director	Supervising and providing independent judgment to the Board	November 11, 2022	Listing Date

Executive Directors

Dr. Cao Hui (曹輝), aged 45, was appointed as the chairman of the Board and the president of the Company on October 25, 2017, as a Director on March 31, 2022, and was re-designated as an executive Director on November 11, 2022. Dr. Cao is responsible for the formulation of the strategic direction of the Group and the day-to-day management of the Company. He has also served as a director of Guangdong REPT BATTERO since October 2017, a director of REPT SAIC since April 2022, a director of Chongqing REPT BATTERO since March 2023, and the general partner of Wenzhou Ruili since August 2021.

Dr. Cao has over 20 years of experience in lithium-ion battery industry. Prior to joining the Company in October 2017, Dr. Cao successively served as a senior engineer at Shanghai Institute of Space Power-Sources (上海空間電源研究所) from March 2006 to February 2009, and a vice general manager of Shanghai Aerospace Power Technology Co., Ltd. (上海航天電源技術有限責任公司) from February 2009 to October 2017.

Dr. Cao obtained a bachelor's degree and a master's degree in metallurgy of non-ferrous metals from Central South University (中南大學) in July 2000 and June 2003, respectively, and a doctoral degree in materials physics and chemistry from the Shanghai Institute of Microsystem and Information Technology, Chinese Academy of Sciences (中國科學院上海微系統與信息技術研究所) in March 2006. He was recognized as a researcher (研究員) by the Professional and Technical Position Evaluation Committee of Shanghai Aerospace Bureau (上海航天局專業技術職務評審委員會) in August 2014.

Dr. Cao has received multiple awards for his achievements, including the third prize of the "Shanghai Science and Technology Award" (上海市科學技術獎) by the People's Government of Shanghai in November 2015; "Shanghai Youth May Fourth Medal" (上海市青年五四獎章) by the Shanghai Committee of the Communist Youth League and the Shanghai Municipal Human Resources and Social Security Bureau in April 2016; "Shanghai Pioneer in Outstanding Technologies" (上海市優秀技術帶頭人) by the Shanghai Science and Technology Committee in April 2017; and an "Outstanding Talent in 'Special Support Plan for High-level Talents of Wenzhou City" (溫州市"高層次人才特殊支持計劃"傑出人才) by the Office of the Leading Group for Talent Work, Wenzhou City Committee of the Communist Party of China in December 2019.

Dr. Wu Yanjun (吳艷軍), aged 49, was appointed as a Director and the Board secretary on March 31, 2022, and was re-designated as an executive Director and appointed as one of the joint company secretaries on November 11, 2022. Dr. Wu is responsible for the formulation of corporate development strategies as well as the external cooperation, financing and investment of the Group. He has served as a director of REPT SAIC since April 2022, and a director of Chongqing REPT BATTERO since March 2023. He has also served as a director of XCMG Tsingshan (Xuzhou) New Energy Vehicle Co., Ltd. (徐工青山(徐州)新能源汽車股份有限公司), an associate of Mr. Xiang, since May 2021.

Prior to joining the Group in February 2022, Dr. Wu successively served as a marketing manager at Canadian Inco Metals (Shanghai) Co., Ltd. (加商英可金屬(上海)有限公司) from April 2005 to July 2009, a marketing manager for Vale Minerals China Co., Ltd. (淡水河谷英可金屬(上海)有限公司) from March 2009 to February 2010, and a nickel and stainless steel industry consultant for Shanghai Jinyan Business Consulting Firm (General Partnership) (上海金研商務諮詢事務所(普通合夥)) from February 2010 to October 2010. Dr. Wu then served as a deputy general manager of Shanghai Dingtang Metals Co., Ltd. (上海鼎唐金屬材料有限公司) from October 2010 to June 2011, a deputy general manager of Yangjiang Century Tsingshan Nickel Industry Co., Ltd. (陽江世紀青山鎳業有限公司) (currently known as Guangdong Century Tsingshan Nickel Industry Co., Ltd. (廣東世紀青山鎳業有限公司)) from June 2011 to March 2013, vice president of Tsingtuo Industrial Group Co., Ltd. (青拓實業集團有限公司) (currently known as Tsingtuo Group Co., Ltd. (青拓集團有限公司)) from March 2013 to February 2014, and the general manager of Shanghai Tsingshan Trading Co., Ltd. (上海青山貿易有限公司) from March 2014 to February 2022.

Dr. Wu obtained a bachelor's degree in metal materials and heat treatment from Central South University of Technology (中南工業大學) (now known as Central South University) in July 1998, a master's degree in materials science from Central South University in June 2001, and a doctoral degree in microelectronics and solid state electronics from Shanghai Jiao Tong University (上海交通大學) in March 2005. Dr. Wu obtained the qualification of intermediate economist (中級經濟師) issued by the Ministry of Human Resources and Social Security of the PRC in November 2022.

Ms. Huang Jiehua (黃潔華), aged 42, was appointed as the chief financial officer of the Company on August 1, 2021, as a Director on August 4, 2022, and was re-designated as an executive Director on November 11, 2022. Ms. Huang is responsible for the accounting and financial management of the Group. She has served as a supervisor of Zhejiang Ruiyuan since May 2022, and a supervisor of REPT SAIC since April 2022.

Prior to joining the Group in August 2021, Ms. Huang served in REPT Technology Group Co., Ltd. (瑞浦科技集團有限公司) consecutively as a deputy general manager of finance department from August 2011 to April 2016, and the general manager of finance department from May 2016 to July 2021.

Ms. Huang obtained an associate degree in accounting, through long-distance education, from Zhejiang Institute of Economics and Trade (浙江經貿職業技術學院) in February 2008.

Non-executive Directors

Mr. Hu Xiaodong (胡曉東) (with former name as Hu Dong (胡冬)), aged 50, was appointed as a Director on June 12, 2020 and re-designated as a non-executive Director on November 11, 2022. He has also served as a director and vice chairman of the board of BatteroTech Shanghai since July 2020 and July 2022, respectively, a director of BatteroTech Jiashan since December 2020, a director of BatteroTech Wuhan since January 2021, a director of Zhejiang Ruiyuan since June 2022, a director of Guangdong REPT BATTERO since July 2021, and a director of BatteroTech Jiaxing since April 2023.

Mr. Hu has served as the chairman of the board of Yongqing Technology since September 2019. He has served as a director of Ruitu Energy since November 2022. He has also served as a director of Zhejiang Yongtuo New Material Technology Co., Ltd. (浙江永拓新材料科技有限公司) since September 2021, a director of Zhejiang Qingmowan Energy Technology Co., Ltd. (浙江青墨灣能源科技有限公司) since October 2021, a director of Ruizhou Energy Co., Ltd. (瑞洲能源有限公司) since June 2020, a director of Wenzhou Xinyongtuo New Materials Co., Ltd. (溫州新永拓新材料有限公司) since January 2022, and a director of Zhejiang Weiming Shengqing Energy New Materials Co., Ltd. (浙江偉明盛青能源新材料有限公司) since August 2022.

Mr. Hu served in various positions as the deputy secretary of the Communist Party of China committee of Taishun County of Wenzhou City and the district mayor of Lucheng District of Wenzhou City from September 1997 to April 2019; and the general manager of Wenzhou Mingcheng Construction Investment Group Co., Ltd. (溫州市名城建設投資集團有限公司) from April 2019 to September 2019.

Mr. Hu obtained an associate degree in Chinese secretary of the department of administration from Wenzhou University (溫州大學) in July 1994; a bachelor's degree in law, through long-distance education, from Peking University (北京大學) in July 2005; and a master's degree in economics and management, through long-distance education, from the Central Party School of the Communist Party of China (中共中央黨校) in July 2012.

Mr. Wang Haijun (王海軍), aged 55, was appointed as a Director on March 31, 2022 and re-designated as a non-executive Director on November 11, 2022.

Mr. Wang has served as a director and the president of Shanghai Decent since February 2007 and April 2007, respectively. Prior to that, he served as the general manager of Zhejiang Tsingshan Iron & Steel Co., Ltd. (浙江青山鋼鐵有限公司) from March 2004 to March 2005, and the chairman of the board of Tsingshan Holding Group Shanghai International Trading Co., Ltd. (青山控股集團上海國際貿易有限公司) from January 2005 to March 2007. From June 1992 to August 1995, Mr. Wang served as a deputy director of the liquid hydrogen and liquid oxygen rocket engine research laboratory at Beijing Aerospace Propulsion Institute (北京航天動力研究所). From August 1995 to March 2004, he served in multiple positions in Danieli Beijing Representative Office (意大利達涅利公司北京代表處), with his last positions as a deputy chief representative of Beijing Representative Office, and simultaneously, the chief representative of Shanghai Representative Office.

Mr. Wang obtained a master's degree in aerospace propulsion from the First Research Institute of the Ministry of Astronautics Industry (航空航天工業部第一研究院, currently known as China Academy of Launch Vehicle Technology (中國運載火箭技術研究院)) in August 1992.

Ms. Xiang Yangyang (項陽陽), aged 34, was appointed as a Director on March 31, 2022 and re-designated as a non-executive Director on November 11, 2022.

Ms. Xiang has served as the general manager of the strategic investment department of Shanghai Decent since July 2018. She served in multiple positions in Citibank N.A., Singapore, including a management associate from July 2013 to August 2016. From December 2016 to July 2018, Ms. Xiang served in Golden Harbor International Pte Ltd as a deputy general manager.

Ms. Xiang obtained a bachelor's degree in economics and business from Brandeis University in May 2013. Ms. Xiang has been a candidate of the Finance CEOs Program of PBC School of Finance, Tsinghua University since 2019. Ms. Xiang Yangyang is the daughter of Mr. Xiang Guangda, our Controlling Shareholder.

Mr. Wei Yong (衛勇), aged 51, was appointed as a Director on April 11, 2022 and re-designated as a non-executive Director on November 11, 2022.

Mr. Wei has served as the acting chief financial officer and vice president of SAIC Motor (上汽集團) (a company listed on the Shanghai Stock Exchange, stock code: 600104) since September 2016 and July 2019, respectively. He has also served as the general manager of SAIC HK Investment Co., Ltd. (上海汽車香港投資有限公司) since September 2016. Prior to that, Mr. Wei served as a special officer of the strategic committee of the board of Shanghai Automotive Industry Corporation (Group) (上海汽車工業(集團)總公司) (currently known as Shanghai Automotive Industry Corporation (Group) (上海汽車工業(集團)有限公司)) from October 2003 to December 2004. Mr. Wei held various positions in SAIC Motor (上汽集團), including (i) the deputy head of the president office from December 2004 to April 2011; (ii) an executive director of capital operation department from April 2011 to August 2015; (iii) a securities business representative from March 2012 to July 2019; (iv) the head of office of the board from June 2014 to March 2017; (v) an executive director of securities business department from August 2015 to September 2016; (vi) the general manager of both securities business department and financial business department from September 2016 to August 2019; and (vii) the board secretary from May 2018 to July 2019. From September 2016 to September 2021, he served as the general manager of SAIC Investment Management Co., Ltd. (上海汽車 集團投資管理有限公司).

Mr. Wei successively served in the comprehensive affairs division of the research office of Shanghai Committee of the Communist Party of China as (i) a senior staff member from December 1996 to April 2000, (ii) a principal staff member from April 2000 to February 2001, and (iii) deputy division researcher from February 2001 to January 2002, and in the economy division of the research office of Shanghai Committee of the Communist Party of China as a deputy division director from January 2002 to October 2003.

Mr. Wei obtained a bachelor's degree in economics from School of Finance majoring in insurance, and a master's degree in economics majoring in monetary banking from Shanghai University of Finance and Economics (上海財經大學) in June 1993 and December 1995, respectively.

Mr. Yu Xinhua (俞信華), aged 49, was appointed as a Director on August 4, 2022 and re-designated as a non-executive Director on November 11, 2022.

Mr. Yu joined IDG Capital in October 2005, and currently serves as a partner, primarily responsible for investments in advanced technology and smart manufacturing sectors.

Mr. Yu obtained a bachelor's degree in thermal processing technology and equipment from Zhejiang University (浙江大學) in June 1997. Mr. Yu was recognized multiple times as one of the top investors in China by the list of "Forbes China Top 100 Venture Capitalists" (福布斯中國創投人排行榜Top 100) in 2021 and the list of "China Venture Top 100 Best Venture Capitalists in China" (投中中國最佳創業投資人Top 100) in 2020.

Independent Non-executive Directors

Ms. Wong Sze Wing (黃斯穎), aged 45, was appointed as our independent non-executive director on November 11, 2022 with effect from the Listing Date.

Ms. Wong served as a manager at PricewaterhouseCoopers from September 2001 to October 2006. She then successively served as the chief financial officer of Orange Sky Entertainment Group (International) Holding Company Limited (橙天娛樂集團(國際)控股有限 公司) from August 2007 to July 2008. She served as the joint company secretary of Yingde Gases Group Company Limited (盈德氣體集團有限公司) from February 2009 to March 2017 and has served as its chief financial officer since July 2010. She has been an independent non-executive director of Orange Sky Golden Harvest Entertainment (Holdings) Limited (a company listed on the Hong Kong Stock Exchange, stock code: 1132) since April 2010, an independent non-executive director of Rici Healthcare Holdings Limited (a company listed on the Hong Kong Stock Exchange, stock code: 1526) since June 2016, an independent non-executive director of Wangsu Science and Technology Co., Ltd. (網宿科技股份有限公司, a company listed on the Shanghai Stock Exchange, stock code: 300017) since April 2017, an independent non-executive director of Ganfeng Lithium Co., Ltd. (江西贛鋒鋰業股份有限 公司, a company listed on the Hong Kong Stock Exchange, stock code: 1772, and listed on the Shenzhen Stock Exchange, stock code: 002460) since July 2018, and an independent non-executive director of Giant Biogene Holding Co., Ltd (a company listed on the Hong Kong Stock Exchange, stock code: 2367) since April 2022. She also served as an independent director of Zhejiang Dahua Technology Co., Ltd. (浙江大華技術股份有限公司, a company listed on the Shenzhen Stock Exchange, stock code: 002236) from May 2017 to August 2020 and an independent non-executive director of Xinjiang La Chapelle Fashion Co., Ltd. (新疆拉 夏貝爾服飾股份有限公司, a company listed on the Hong Kong Stock Exchange, stock code: 06116) from January 2021 to June 2021.

Ms. Wong obtained a bachelor's degree in business administration from University of Hong Kong in November 2001. She also obtained an executive master of business administration degree from China Europe International Business School in July 2012. Ms. Wong became a chartered member and then a fellow of the Hong Kong Institute of Certified Public Accountants.

Dr. Wang Zhenbo (王振波), aged 50, was appointed as our independent non-executive director on November 11, 2022 with effect from the Listing Date.

Dr. Wang has served in Harbin Institute of Technology (哈爾濱工業大學) since July 1998, consecutively held positions as a lecturer, and an associate researcher, and currently serves as a professor and doctoral supervisor since December 2013 and April 2011, respectively, with his researches mainly focusing on advanced chemical power supplies, hydrogen fuel cells, electrocatalysis, and nanoelectrode materials. He served as the head of department of electrochemical engineering of Harbin Institute of Technology from May 2019 to May 2021. He has also served as a distinguished professor at Shenzhen University (深圳大學) since September 2020.

Dr. Wang obtained a bachelor's degree in electrochemical production process in July 1998, a master's degree in applied chemistry in January 2003, and a doctoral degree in applied chemistry in December 2005 from Harbin Institute of Technology.

Dr. Wang was selected as a member of Young and Middle-Aged Industrial Leaders of Science and Technology by Ministry of Science and Technology of the PRC (科技部中青年科技創新領軍人才) in October 2018, as a member of National High-Level Personnel (國家級高層次人才) in February 2019, as a member of Industry Leading Talent of Taishan, Shandong Province (山東省泰山產業領軍人才) in December 2017, as a member of Program of Innovative and Entrepreneurial Talent of Jiangsu Province (江蘇省「雙創人才」) in July 2019, and was elected in the Longjiang Scholars Program of Heilongjiang Province (黑龍江省「龍江學者」) as a distinguished professor in October 2017. He was awarded the Highly Cited Chinese Researchers by Elsevier for eight consecutive years from 2014 to 2021. He won the First Prize of Natural Science in Heilongjiang Province (黑龍江省自然科學一等獎) twice in July 2008 and December 2018, respectively, the Second Prize of Zhejiang Province Achievement Transformation Award (浙江省科技成果轉化二等獎) in 2012, and the First Prize of Harbin Institute of Technology Teaching Achievement Award (哈爾濱工業大學教學成果一等獎) in December 2019.

Dr. Ren Shenggang (任勝鋼), aged 48, was appointed as our independent non-executive director on November 11, 2022 with effect from the Listing Date.

Dr. Ren has served in Central South University (中南大學) since July 2004, and is currently serving as a professor since October 2010, the secretary of Party Committee since January 2019 and a doctoral supervisor since July 2012 at business school, the director of the center for research on national governance policy and business organization since December 2019, and the deputy executive director of the collaborative innovation center of building a resource-conserving, environment-friendly society and ecological civilization, which was approved as a "2011 Collaborative Innovation Center" of Hunan Province, since September 2018.

Dr. Ren obtained a doctoral degree in management in June 2004 from Fudan University. He was selected into the "Program for New Century Excellent Talents in University" of the Ministry of Education (教育部新世紀優秀人才支持計劃) in December 2012.

Dr. Simon Chen, aged 64, was appointed as our independent non-executive director on November 11, 2022 with effect from the Listing Date.

Dr. Chen has served as an independent director in TSP Canada Towers Inc. since November 2014. Prior to that, he served in the faculty of civil engineering (currently known as the college of civil engineering and architecture) of Zhejiang University (浙江大學) as a lecturer from August 1985 to December 1988. After that, he served as a postdoctoral researcher in the University of Alberta from August 1993 to October 1994, and the chief engineer in Waiward Construction Management Inc. from October 1994 to March 1997. He then served in Atomic Energy of Canada Ltd from May 1997 to July 2006. He then served as the SCM

strategic manager in Suncor Energy Inc. from 2007 to 2008, an onshore manager in Westinghouse-Shaw Consortium from 2008 to 2011, a technical advisor in China General Nuclear Power Corporation (中國廣核集團有限公司) in April 2014, and a senior manager in TC Energy Corporation from April 2014 to October 2020.

Dr. Chen obtained a bachelor's degree in civil engineering and a master's degree in structural engineering from the faculty of civil engineering of Zhejiang University in July 1982 and July 1985, respectively. He then obtained a doctoral degree in structural engineering from the University of Alberta in November 1993.

SUPERVISORS

The following table sets forth the key information about the Supervisors as at the Latest Practicable Date.

Name	Age	Position	Responsibilities	Date of first appointment as Supervisor	Date of joining the Group
Mr. Qu Enci (瞿恩慈)	40	Shareholder representative Supervisor and Chairman of the Supervisory Committee	Overseeing the operations, financial activities, internal control and risk conditions of the Group	March 31, 2022	March 31, 2022
Mr. Fang Yihui (房熠暉)	35	Shareholder representative Supervisor	Overseeing the operations, financial activities, internal control and risk conditions of the Group	August 4, 2022	August 4, 2022
Ms. Jin Shanyan (金珊燕)	51	Employee representative Supervisor and financial manager	Overseeing the operations, financial activities, internal control and risk conditions of the Group	March 31, 2022	January 1, 2018

Mr. Qu Enci (瞿恩慈), aged 40, was appointed as a shareholder representative Supervisor and the chairman of the Supervisory Committee of the Company on March 31, 2022. He has also served as a supervisor of Guangdong REPT BATTERO since January 2022, and a supervisor of BatteroTech Jiaxing since April 2023.

Mr. Qu has held various positions in relation to financial management in subsidiaries of Tsingshan Group since February 2011. He has served as the deputy general manager of finance from November 2019 to January 2022 and the general manager of finance of Yongqing Technology since January 2022. Mr. Qu used to serve as the accountant in charge of Zhejiang Tsingshan Iron & Steel Co., Ltd. (浙江青山鋼鐵有限公司) from February 2006 to April 2007, and the financial director of Gihooo Group Industry Co., Ltd. (傑豪集團有限公司) from April 2007 to January 2011.

Mr. Qu obtained an associate degree in financial accounting from Zhejiang Forestry Institution (浙江林學院) (now known as Zhejiang A&F University (浙江農林大學)) in June 2004 and a bachelor's degree, through long-distance education, in business administration from Shanghai Jiao Tong University in January 2007. He obtained the senior accountant qualification from the Human Resources and Social Security Department of Fujian Province in September 2019.

Mr. Fang Yihui (房熠暉), aged 35, was appointed as a shareholder representative Supervisor of the Company on August 4, 2022.

Mr. Fang has served as a deputy general manager of Beijing Wenming Investment Fund Management Co., Ltd. (北京聞名投資基金管理有限公司) since September 2019. Prior to that, he served as a manager of institutions department of China Securities Co., Ltd. Beijing Anli Road Business Department (中信建投証券股份有限公司北京安立路證券營業部) (currently known as China Securities Co., Ltd. Beijing Chaoyang Branch, 中信建投証券股份有限公司北京朝陽分公司) from September 2015 to July 2018.

Mr. Fang obtained a master of business administration degree from Oklahoma City University in July 2015. He obtained securities practice qualification from the Securities Association of China in March 2016, and fund practice qualification from the Asset Management Association of China in November 2021.

Ms. Jin Shanyan (金珊燕), aged 51, was appointed as an employee representative Supervisor of the Company on March 31, 2022. She has also served as a supervisor of Chongqing REPT BATTERO since March 2023.

Ms. Jin joined the Company in January 2018 and has served as a financial manager of the Company since then. Prior to joining our Group, from May 2012 to December 2018, Ms. Jin served in multiple positions in Tsingshan Group, with her last positions as the director of accounting department and an assistant to the general manager of finance.

Ms. Jin obtained an associate degree in accounting, through long-distance education, from Zhejiang Finance and Economics Institution (浙江財經學院) (now known as Zhejiang University of Finance and Economics (浙江財經大學)) in June 2005, and a bachelor's degree in accounting, through long-distance education, from Lanzhou University (蘭州大學) in July 2013. She obtained the intermediate accountant qualification from the Wenzhou Municipal Human Resources and Social Security Bureau in May 2011.

SENIOR MANAGEMENT

The following table sets forth the key information about the senior management as at the Latest Practicable Date.

Name	Age	Position	Responsibilities	Date of first appointment	Date of joining the Group
Dr. Cao Hui (曹輝)	45	Chairman of the Board, executive Director and president	Formulation of the strategic direction and the day-to-day management of the Group	Appointed on October 25, 2017 as the chairman of the Board and president, on March 31, 2022 as a Director, and re-designated as an executive Director on November 11, 2022	October 8, 2017
Dr. Wu Yanjun (吳艷軍)	49	Executive Director, Board secretary and one of the joint company secretaries	Formulation of corporate development strategies as well as external cooperation, financing and investment of the Group	Appointed on March 31, 2022 as a Director and the board secretary, redesignated as an executive Director and appointed as one of the joint company secretaries on November 11, 2022	February 8, 2022
Ms. Huang Jiehua (黃潔華)	42	Executive Director and chief financial officer	Responsible for the accounting and financial management of the Group	Appointed on August 1, 2021 as the chief financial officer, and on August 4, 2022 as a Director, and re-designated as an executive Director on November 11, 2022	August 1, 2021

<u>Name</u>	Age	Position	Responsibilities	Date of first appointment	Date of joining the Group
Dr. Hou Min (侯敏)	47	Vice president	R&D of cell, module and system technology and test and trial production platform management of the Group	November 1, 2017	November 1, 2017
Mr. Yu Zhaoyu (余招宇)	45	Vice president	Construction of production facilities and production operations of the Group	October 8, 2017	October 8, 2017
Mr. Cao Kai (曹楷)	41	Vice president	R&D of passenger car pack and BMS technology in the technology center of the Group, and system manufacturing management of the Group	Appointed on February 1, 2018 as the director of system technology and on April 20, 2022 as a vice president	January 22, 2018

For the biographical details of Dr. Cao Hui, Dr. Wu Yanjun and Ms. Huang Jiehua, please refer to "– Executive Directors."

Dr. Hou Min (侯敏), aged 47, was appointed as a vice president of the Company on November 1, 2017 and is responsible for the R&D of cell, module and system technology and test and trial production platform management of the Group. Dr. Hou has also served as the general manager of REPT Qingchuang since November 2017.

Prior to joining the Group in November 2017, Dr. Hou served as an assistant researcher in Chengdu Institute of Organic Chemistry, Chinese Academy of Sciences (中國科學院成都有機化學研究所) from 2003 to 2005, and consecutively as a R&D engineer and the director of R&D of Shanghai Nandu Energy Technology Co., Ltd. (上海南都能源科技有限公司) from 2006 to 2009. She then served as the manager of technology center of Shanghai Aerospace Power Technology Co., Ltd. (上海航天電源技術有限責任公司) from 2009 to 2017.

Dr. Hou obtained a bachelor's degree in chemical engineering and technology, and a master's degree in applied chemistry from Harbin Institute of Technology in July 2000 and July 2003, respectively. She obtained a doctoral degree in chemical engineering and technology from Harbin Institute of Technology in January 2022. She was recognized as a senior engineer by the Professional and Technical Position Evaluation Committee of Shanghai Aerospace Bureau (上海航天局專業技術職務評審委員會) in August 2013, and a chief senior engineer by the Shanghai Natural Science Research Series Senior Professional and Technical Title Qualification Evaluation Committee (上海市自然科學研究系列高級專業技術職務任職資格評審委員會) in December 2020.

Dr. Hou has also received multiple honors for her achievements in battery industry, including the second prize of "Technology Innovation Individual Award" by Shanghai Academy of Spaceflight Technology in February 2015; the third prize of "Science and Technology Invention Award" by the China Aerospace Science and Technology Corporation in April 2015; the third prize of "Shanghai Science and Technology Award" by Shanghai Municipal People's Government in November 2015; the honorary title of "Star of Effectiveness and Excellence" (創效創優明星) by Shanghai Academy of Spaceflight Technology in January 2017; and the honorary title of "Red-Flag Bearer on March 8th" (三八紅旗手) by Shanghai Academy of Spaceflight Technology in March 2017, and she was selected as a Leading Talent for Scientific and Technological Innovation in "Special Support Plan for High-level Talents" of Wenzhou City by the Leading Group for Talent Work of Wenzhou Municipal Committee of the Communist Party of China in October 2020. She was appointed as an expert of Wenzhou Science and Technological Innovation Think Tank (溫州市科技創新智庫專家) in October 2021. Dr. Hou has participated in the development of more than 100 patents, and has published several academic papers.

Mr. Yu Zhaoyu (余招宇), aged 45, was appointed as a vice president of the Company on October 8, 2017 and is responsible for the construction of production facilities and production operations of the Group. He has also served as the chairman of the Board of REPT Qingchuang since January 2018, a director and the general manager of Zhejiang Ruixu since December 2019, the chairman of the board and general manager of REPT SAIC since April 2022, a director of Wenzhou Xinke Technology Co., Ltd. (溫州芯殼科技有限公司), since April 2022, and the chairman and manager of Chongqing REPT BATTERO since March 2023. He has also served as the executive director and general manager of Liuzhou Qingyu Information Technology Services Co., Ltd. (柳州青宇信息技術服務有限公司) since April 2022.

Prior to joining the Group in October 2017, Mr. Yu worked as a director of process engineering department in Zhejiang Narada Power Source Co., Ltd. (浙江南都電源動力股份有限公司) (a company listed on the Shenzhen Stock Exchange, stock code: 300068) from February 2009 to February 2011, and manager of manufacturing center of Shanghai Aerospace Power Technology Co., Ltd. (上海航天電源技術有限責任公司) from March 2015 to September 2017.

Mr. Yu obtained a bachelor's degree in metallurgical engineering from Central South University in June 2003. He was recognized as a senior engineer by China Aerospace Science and Technology Corporation in August 2014.

Mr. Yu has received the honorary title of "Star of Effectiveness and Excellence" (創效創優明星) by Shanghai Academy of Spaceflight Technology in February 2015, and was recognized as a leading talent in scientific and technological innovation of "Luofeng Leading Goose Plan" (羅峰領雁計劃) of Wenzhou City in July 2020.

Mr. Cao Kai (曹楷), aged 41, was appointed as the director of system technology of the Company on February 1, 2018, and as a vice president of the Company on April 20, 2022. He is responsible for the R&D of passenger car pack and BMS technology in the technology center of the Group, and system manufacturing management of the Group. He has also served as a director of SAIC REPT EV Battery System Co., Ltd. (賽克瑞浦動力電池系統有限公司) since April 2022.

Prior to joining the Group in February 2018, Mr. Cao worked in Raintree Scientific Instruments (Shanghai) Co., Ltd. (睿勵科學儀器(上海)有限公司) from January 2006 to December 2006. He then held a professional technical position in Pan Asia Technical Automotive Center Co., Ltd. (泛亞汽車技術中心有限公司) from December 2009 to April 2016. He served in several positions in Changzhou Durui Lianxing Investment Management Co., Ltd. (常州杜瑞聯行投資管理有限公司), including an assistant chief engineer for EV batteries from April 2016 to August 2016 and a counsel from August 2016 to February 2018.

Mr. Cao obtained a bachelor's degree in automotive engineering from Tsinghua University in July 2002, and a master's degree in optical engineering from Shanghai Institute of Optics and Fine Mechanics, Chinese Academy of Sciences in July 2005.

Save as disclosed in this section, none of the Directors, Supervisors or senior management has held any directorship in any public company the securities of which are listed on any securities market in Hong Kong or overseas during the three years immediately preceding the Latest Practicable Date.

As at the Latest Practicable Date:

- (i) none of the Directors had any interests in any business, which competes or is likely to compete, either directly or indirectly, with our business;
- (ii) none of the Directors, Supervisors or members of the senior management of the Company is related to any other Directors, Supervisors and members of the senior management;

- (iii) save as disclosed in the section headed "Statutory and General Information," none of the Directors, Supervisors or members of the senior management holds any interest in the Shares which would be required to be disclosed pursuant to Part XV of the Securities and Futures Ordinance; and
- (iv) there is no additional matter with respect to the appointment of the Directors or Supervisors that needs to be brought to the attention of the Shareholders, and there is no additional information relating to the Directors or Supervisors that is required to be disclosed pursuant to Rule 13.51(2) of the Listing Rules.

JOINT COMPANY SECRETARIES

Dr. Wu Yanjun (吳艷軍) is one of our joint company secretaries. For the biographical details of Dr. Wu, please refer to "- Executive Directors."

Ms. Zhang Xiao (張瀟) is one of our joint company secretaries. Ms. Zhang is an assistant vice president of SWCS Corporate Services Group (Hong Kong) Limited, a professional services provider specializing in corporate services, and has over ten years of experience in the corporate secretarial field. Ms. Zhang has been admitted as an associate member of both The Hong Kong Chartered Governance Institute and The Chartered Governance Institute in the United Kingdom in 2019.

Ms. Zhang obtained a bachelor's degree in computer science from The Chinese University of Hong Kong in 2010 and a master's degree in corporate governance from The Open University of Hong Kong (currently known as Hong Kong Metropolitan University) in 2018.

BOARD COMMITTEES

The Company has established three Board committees, namely the Audit Committee, the Remuneration and Appraisal Committee and the Nomination Committee.

Audit Committee

The Audit Committee consists of three Directors, namely Ms. Wong Sze Wing, Dr. Simon Chen and Dr. Ren Shenggang, with Ms. Wong Sze Wing currently serving as the chairlady. Ms. Wong Sze Wing has the appropriate professional experiences as required under Rules 3.10(2) and 3.21 of the Listing Rules. The Audit Committee is mainly responsible for reviewing and overseeing the financial reporting procedure and internal control system of the Group.

Remuneration and Appraisal Committee

The Remuneration and Appraisal Committee consists of three Directors, namely Dr. Wang Zhenbo, Dr. Cao Hui and Ms. Wong Sze Wing, with Dr. Wang Zhenbo currently serving as the chairman. The Remuneration and Appraisal Committee is mainly responsible for evaluating the remuneration policies for Directors and senior management of the Group and making recommendations thereon to the Board.

Nomination Committee

The Nomination Committee consists of three Directors, namely Dr. Cao Hui, Dr. Wang Zhenbo and Dr. Ren Shenggang, with Dr. Cao Hui currently serving as the chairman. The Nomination Committee is mainly responsible for identifying, screening and recommending to the Board qualified candidates to serve as the Directors and monitoring the procedures for evaluating the performance of the Board.

DIVERSITY

The Company has adopted the board diversity policy which sets out the objective and approach for achieving and maintaining diversity of the Board in order to enhance its effectiveness. In accordance with the board diversity policy, the Company seeks to achieve board diversity by taking into account a number of factors, including but not limited to gender, age, cultural and educational background, professional experience, skills, knowledge and/or length of service.

The Board currently consists of nine male and three female members, with three executive Directors, five non-executive Directors and four independent non-executive Directors, of ages ranging from 33 to 63 with diversified backgrounds and experience. We consider that our Board has a balanced mix of skill-set, experience, expertise, and diversity which enhances decision-making capability and the overall effectiveness of the Board in achieving sustainable business operation and enhancing shareholder value. In recognition of the importance of gender diversity, the Company has taken, and will continue to take steps to promote gender diversity in the Board. The Company will continue to consider increasing the proportion of female Board members over time when selecting suitable new or additional candidates for appointments to the Board so as to ensure that appropriate gender diversity is achieved.

Upon the Listing, the Nomination Committee will from time to time (i) discuss and agree on expected goals to ensure board diversity, and (ii) review and, where necessary, update the board diversity policy to ensure that the policy remains effective. The Company will (i) disclose the biographical details of each Director and (ii) report on the implementation of the board diversity policy (including whether the Company has achieved board diversity) in its annual corporate governance report.

CODE PROVISION C.2.1 OF THE CORPORATE GOVERNANCE CODE

Dr. Cao Hui is the chairman of the Board and the president of the Company. In view of Dr. Cao's experience, personal profile and his roles in the Company as mentioned above, the Board considers it beneficial to the business prospects and operational efficiency of the Company that Dr. Cao, in addition to acting as the chairman of the Board, continues to act as the president of the Company after the Listing.

While this will constitute a deviation from Code Provision C.2.1 of the Corporate Governance Code as set out in Appendix 14 to the Listing Rules, the Board believes that this structure will not impair the balance of power and authority between the Board and the management of the Company, given that:

- (i) there is sufficient check and balance in the Board as the decision to be made by the Board requires approval by at least a majority of the Directors and our Board has five non-executive director as well as four independent non-executive Directors out of the twelve Directors, which is in compliance with the Listing Rules;
- (ii) Dr. Cao and the other Directors are aware of and undertake to fulfill their fiduciary duties as Directors, which require, among other things, that they act for the benefit and in the best interest of the Company and make decisions for the Company accordingly;
- (iii) the balance of power and authority is ensured by the operations of the Board which comprises experienced and high caliber individuals who meet regularly to discuss issues affecting the operations of the Company; and
- (iv) the overall strategic and other key business, financial, and operational policies of the Company are made collectively after thorough discussion at both Board and senior management levels. The Board will continue to review the effectiveness of the corporate governance structure of the Company in order to assess whether separation of the roles of the chairman of the Board and the president of the Company is necessary.

Save as disclosed above, we are in compliance with the requirements under all Code Provisions of the Corporate Governance Code as set out in Appendix 14 of the Listing Rules.

DIRECTORS' AND SUPERVISORS' REMUNERATION AND REMUNERATION OF FIVE HIGHEST PAID INDIVIDUALS

The Directors, Supervisors and senior management members who receive remuneration from the Company are paid in forms of salaries, allowances, discretionary bonuses, share award scheme and other benefits in kind. The remuneration of the Directors, Supervisors and senior management members is determined with reference to the remuneration paid by relevant companies in the same industry and the achievement of major operating indicators of the Company.

The aggregate amount of remuneration (including salaries, allowances, contribution to pension schemes, share award scheme and discretionary bonuses) and other benefits in kind paid to the Directors for each of the years ended December 31, 2020, 2021 and 2022 and the six months ended June 30, 2023 amounted to RMB0.55 million, RMB16.13 million, RMB50.30 million and RMB25.98 million, respectively. The aggregate amount of remuneration (including salaries, allowances, share award scheme and discretionary bonuses) and other benefits in kind paid to the five highest paid individuals (including the Directors) for each of the years ended December 31, 2020, 2021 and 2022 and the six months ended June 30, 2023 amounted to RMB3.38 million, RMB36.88 million, RMB105.13 million and RMB52.76 million, respectively.

Under the arrangement currently in force, the Company estimates that the aggregate fixed remuneration (before tax) payable to the Directors and Supervisors for the year ending December 31, 2023 is approximately RMB2.32 million.

During the Track Record Period, no fees were paid by the Company to any of the Directors (or former Directors) or the five highest paid individuals as an inducement to join the Company or as compensation for loss of office. None of the Directors or Supervisors waived their remuneration during the Track Record Period.

Information on the service contracts entered into between the Company and the Directors is set out in "Appendix VI – Statutory and General Information."

SHARE INCENTIVE SCHEMES

In order to incentivize employees for their contribution to the Group and to attract and retain suitable personnel to the Group, the Company adopted the 2021 Share Incentive Scheme, the 2022 Share Incentive Scheme and the Share Incentive Scheme of BatteroTech Shanghai. For further details, see "Appendix VI – Statutory and General Information – The Share Incentive Schemes."

COMPLIANCE ADVISOR

The Company has appointed Red Solar Capital Limited as our compliance advisor in compliance with Rules 3A.19 and 19A.05 of the Listing Rules. The material terms of the compliance advisor's agreement are as follows:

- (i) Red Solar Capital Limited shall act as our compliance advisor for the purpose of Rules 3A.19 and 19A.05 of the Listing Rules for a period commencing on the Listing Date and ending on the date on which we comply with Rule 13.46 of the Listing Rules in respect of our financial results for the first full financial year commencing after the Listing Date, or until the agreement is terminated, whichever is earlier;
- (ii) the compliance advisor will provide us with certain services, including proper guidance and advice as to compliance with the requirements under the Listing Rules and applicable laws, regulations and rules;
- (iii) the compliance advisor will, as soon as reasonably practicable, inform us of any amendment or supplement to the Listing Rules announced by the Hong Kong Stock Exchange from time to time, and of any amendment or supplement to the applicable laws, regulations and rules; and
- (iv) the compliance advisor will act as one of the key channels of communication of the Company with the Hong Kong Stock Exchange.

FUTURE PLANS AND USE OF PROCEEDS

FUTURE PLANS AND PROSPECTS

See "Business – Development Strategies" for a detailed description of our future plans.

USE OF PROCEEDS

We estimate that we will receive net proceeds from the Global Offering of approximately HK\$2,118.8 million, after deducting underwriting commissions, fees and estimated expenses payable by us in connection with the Global Offering, assuming an Offer Price of HK\$19.4 per Share, being the mid-point of the indicative Offer Price range stated in this prospectus.

We currently intend to apply these net proceeds for the following intended purposes in the amounts set forth below:

- 1. approximately 80.0%, or HK\$1,695.0 million (equivalent to approximately RMB1,542.1 million), will be used for the expansion of our production capacity, which is one of our key development strategies as detailed in "Business Development Strategies" and "Business Production Planned Production Facilities." As of the June 30, 2023, our designed annual production capacity reached 35.2GWh. In response to the growing downstream demands, we will further expand our production capacity. In particular:
 - (i) approximately 30.5%, or HK\$646.2 million (equivalent to approximately RMB587.9 million), will be used to pay part of the expenses for the construction of production facility in Wenzhou, Zhejiang province ("Wenzhou Facility III"), with a designed annual production capacity of approximately 24.0GWh, to expand our production capacity of both EV and ESS battery products. In particular:
 - (a) approximately 17.4%, or HK\$368.7 million (equivalent to approximately RMB335.4 million), will be used for the payment of construction costs of (1) two main plants, both of which are compatible with production of both EV and ESS battery products, and (2) ancillary infrastructures, such as warehouses, employee dormitories and dining halls; and
 - (b) approximately 13.1%, or HK\$277.6 million (equivalent to approximately RMB252.5 million), will be used for the purchase and installation of equipment for manufacturing and testing of battery products.

The construction of Wenzhou Facility III commenced in July 2023. We expect to put it into production by the end of 2025.

FUTURE PLANS AND USE OF PROCEEDS

- (ii) approximately 11.8%, or HK\$250.0 million (equivalent to approximately RMB227.5 million), will be used to pay part of the expenses for the construction of production facility in Foshan, Guangdong province ("Foshan Facility I"), with a designed annual production capacity of approximately 16.0GWh, to expand our production capacity of both EV and ESS battery products. In particular:
 - (a) approximately 0.7%, or HK\$14.8 million (equivalent to approximately RMB13.5 million), will be used for the payment of part of construction costs of (1) two main plants, which are compatible with production of both EV and ESS battery products, and (2) ancillary infrastructures, such as warehouses, employee dormitories and dining halls; and
 - (b) approximately 11.1%, or HK\$235.2 million (equivalent to approximately RMB214.0 million), will be used for the purchase and installation of equipment for manufacturing and testing of battery products.

The construction of Foshan Facility I commenced in June 2022, and is expected to be put into production in the first half of 2024.

- (iii) approximately 37.7%, or HK\$798.8 million (equivalent to approximately RMB726.7 million), will be used to pay part of the expenses for the construction of production facility in Chongqing ("Chongqing Facility"), with a designed annual production capacity of approximately 30.0GWh, to expand our production capacity of both EV and ESS battery products. In particular:
 - (a) approximately 20.2%, or HK\$428.0 million (equivalent to approximately RMB389.4 million), will be used for the payment of construction costs of (1) four main plants, which are compatible with production of both EV and ESS battery products, and (2) ancillary infrastructures, such as warehouses, employee dormitories and dining halls; and
 - (b) approximately 17.5%, or HK\$370.8 million (equivalent to approximately RMB337.3 million), will be used for the purchase and installation of equipment for manufacturing and testing of battery products.

The construction of Chongqing Facility is expected to be commenced in the first half of 2024. We expect to put it into production by the end of 2025.

The allocation of the net proceeds from the Global Offering for the construction of plants and ancillary infrastructures, and the purchase and installation of equipment for manufacturing and testing of battery products for our production facilities as disclosed above, was mainly determined based on (i) the scale and number of plants and the ancillary infrastructures needed to support our production activities, (ii) the types and number of equipment required to design and produce our battery products, (iii) the schedule of construction and production, and (iv) the availability in amount and time of other finance resources for our expansion plans.

We made large prepayments to independent third parties for machinery and equipment procurement for our production facilities, in preparation for commercial production in the second half of 2023, which resulted in the increase of prepayments for property, plant and equipment from RMB547.1 million as of December 31, 2022 to RMB1,487.8 million as of 30 June 2023. We estimate that the total investment amount of the above three production facilities under construction will be RMB15,297.4 million, of which RMB1,542.1 million will be the net proceeds from the Global Offering, and RMB13,755.3 million will be raised from other sources, including banking facilities and cash on hand. The estimated total investment amount of above production facilities is determined based on the feasibility study reports issued by third parties, which takes into consideration of, among other factors, the planned production capacity, the size of lands, number and scale of plants and ancillary infrastructures and the equipment needed for production. Such investment amounts will mainly be used for civil engineering, construction of plants and ancillary infrastructures, purchase and installation of equipment and preparation of production. The table below sets forth our proposed allocation of net proceeds for the expansion of our production capacity:

Project	Total investment amount of the Project (in RMB million)	Investment made as of June 30, 2023 (in RMB million)	Net proceeds to be used in this project (in RMB million)		
			2023	2024	2025
Wenzhou Facility III	5,293.4	132.1	_	587.9	_
Foshan Facility I	4,230.0	1,101.1	_	227.5	_
Chongqing Facility	5,774.0			726.7	
Total	15,297.4	1,233.2		1,542.1	

The table below sets forth our expected designed annual production capacity as of December 31, 2023, 2024 and 2025, if our production expansion plan is executed as we planned. See "Business – Production – Planned Production Facilities."

	Designed annual production capacity as of December 31,			
	2023	2024	2025	
	(in GWh)			
Total	62	94	over 150	

As all of our existing and planned production lines are designed to be compatible with the production of different battery products, we may allocate and adjust above designed annual production capacity between EV and ESS battery products from time to time based on the actual market demands for our products in the future.

- 2. approximately 10.0%, or HK\$211.9 million (equivalent to approximately RMB192.8 million), will be used for R&D, which is one of our key development strategies. Such amount will be used to fund the R&D of core technologies for advanced lithium-ion batteries, advanced materials and optimized manufacturing processes. The net proceeds allocated below are mainly determined based on (i) the types and amount of equipment, experimental materials and consumables needed for our R&D activities and also our verification platform, (ii) the schedule of our R&D activities and the construction of our verification platform, and (iii) the availability in amount and time of other finance resources for our R&D activities. In particular:
 - approximately 3.0%, or HK\$63.6 million (equivalent to approximately (i) RMB57.8 million), will be used to develop the next-generation battery products and core technologies, including ultra-long cycle life ESS batteries and ultra-fast charging EV batteries. For ESSs, ESS battery products with long cycle life are favored by the markets as the batteries can operate for longer, which potentially reduce the replacement costs. As part of our development strategies, we plan to further increase the cycle life of our ESS battery products. For EVs, fast charging is one of the most important factors consumers would take into account when purchasing EVs, which in turn is one of the factors our EV battery customers would consider when purchasing our EV battery products. To meet such fast charging needs, we devoted our efforts and plan to further shorten the charging time of our EV battery products. We believe such increased cycle life of ESS battery products and shortened charging time of EV battery products would help us maintain our technological advantages for the future competition;

- approximately 3.0%, or HK\$63.6 million (equivalent to approximately RMB57.8 million), will be used to develop the high-energy density semi-solid state, quasi-solid state and solid state batteries, and sodium-ion batteries and technologies, and establish a comprehensive analysis and verification platform. Compared to liquid batteries, solid state batteries have many competitive advantages such as higher energy density, enhanced reliability and high charging efficiency, which is generally considered as the development trend of the next generation battery in the lithium-ion battery industry, according to the F&S Report. See "Business - Development Strategies -Devote to R&D." To maintain our technological advantages, we devoted our efforts to develop technologies to decrease the proportion of liquid materials in our batteries by developing the semi-solid batteries and quasi-solid batteries, and aim to develop the solid batteries in the future. We also plan to establish a comprehensive analysis and verification platform for our battery products in Wenzhou, which will have functions such as researching and verifying new battery cells, modules and packs, and also testing of environmental applicability and durability of battery cells, modules and packs. We plan to commence the construction of such platform in January 2024, and put it into operation from June 2024.
- (iii) approximately 2.5%, or HK\$53.0 million (equivalent to approximately RMB48.2 million), will be used to develop the EV and ESS battery systems that focus on high energy density, high safety, ultra-long cycle life and multi-application scenarios, such as passenger vehicles, commercial vehicles, specialty vehicles and household and commercial ESSs. Battery systems integrate systems such as BMS, EMS and PCS, which are expected to be of high safety and able to bring advantages to EV battery systems advantages such as long driving range and high system integration efficiency, and advantages to ESS battery systems such as long cycle life and intelligent remote monitoring management. We believe our battery systems with above features could help us maintain our technological advantages; and
- (iv) approximately 1.5%, or HK\$31.8 million (equivalent to approximately RMB28.9 million), will be used to develop the environment-friendly EV batteries and renewable materials technologies with lower costs. We plan to produce environment-friendly EV batteries through the use of renewable improving the design of electrodes and optimizing manufacturing processes. Such environment-friendly EV batteries are expected to be able to satisfy the national safety and performance requirements of EV batteries, and at the same time save costs and reduce carbon emission. We plan to devote our time and efforts to make breakthrough in renewable materials technologies in fields such as recycling of cathode materials and refined use of recycled materials in multi-application scenarios. Currently, the environmentfriendly EV batteries and renewable materials are emerging technologies and potential market for competition, according to the F&S Report. Therefore, if we could seize the opportunities and achieve breakthrough in this area before our competitors, we believe this could help maintain our technological advantages.

We believe our R&D plans above could be well supported by our sufficient R&D expertise and experience by taking into consideration of our strong R&D capabilities and the fruitful R&D activities in the past few years since our establishment in 2017. We have R&D centers in Shanghai and Wenzhou and another one in Jiashan which is under construction, with 2,120 R&D personnel involved in R&D functions as of June 30, 2023. Led by Dr. Cao Hui, the chairman of the board and president of the Company, who is an expert with more than 20 years of experience in lithium-ion industry, our R&D team have made breakthrough in a series of technologies in the industry. Since established in 2017, we have successfully developed and commercialized many cutting-edge technologies, such as WenDing technology, Easy-for-Tera cells, versatile power station and semi-solid prismatic batteries. See "Business – Overview – Our R&D Capabilities," and "Directors, Supervisors and Senior Management – Directors – Executive Directors."

3. approximately 10.0%, or HK\$211.9 million (equivalent to approximately RMB192.8 million), will be used for working capital and other general corporate purposes.

If the Offer Price is set at HK\$20.60 per Share, being the high end of the indicative Offer Price range, the net proceeds from the Global Offering will increase to approximately HK\$2,254.6 million. If the Offer Price is set at HK\$18.20 per Share, being the low end of the indicative Offer Price range, the net proceeds from the Global Offering will decrease to approximately HK\$1,983.0 million. The above allocation of the net proceeds from the Global Offering will be adjusted on a pro rata basis in the event that the Offer Price is fixed at a higher or lower level compared to the mid-point of the indicative Offer Price range stated in this prospectus.

To the extent that our net proceeds are not sufficient to fund our development plan, we intend to fund the shortfall through a variety of means, including proceeds from Pre-IPO Investments, banking facilities and cash on hand.

If the net proceeds of the Global Offering are not immediately applied to the above purposes, we will only deposit those net proceeds into short-term interest-bearing accounts at licensed commercial banks and/or other authorized financial institutions (as defined under the SFO, the Law of the People's Republic of China on Commercial Banks (《中華人民共和國商業銀行法》) and other relevant laws in the PRC). If we urgently need the funds for the above purposes, but cannot immediately obtain the net proceeds from the Global Offering, we will use self-raised funds to meet the relevant funding requirements and replace these self-raised funds with the net proceeds from the Global Offering when the proceeds become available to us.

We will issue an appropriate announcement if there is any material change to the above proposed use of proceeds.

In preparation of the Global Offering, the Company has sought the following waivers from strict compliance with the relevant provisions of the Listing Rules:

MANAGEMENT PRESENCE IN HONG KONG

Rule 8.12 of the Listing Rules provides that a new applicant for listing on the Hong Kong Stock Exchange must have a sufficient management presence in Hong Kong and, under normal circumstances, at least two of the new applicant's executive directors must be ordinarily resident in Hong Kong. Rule 19A.15 of the Listing Rules further provides that the requirement in Rule 8.12 may be waived by having regard to, among other considerations, the applicant's arrangements for maintaining regular communication with the Stock Exchange.

The Company's business operations are mostly located in the PRC and most of the Company's assets are located in the PRC. The Company's executive Directors are based in the PRC as the Board believes it would be more effective and efficient for its executive Directors to be based in a location where the Company's operations are located. Therefore, no executive Directors will, in the foreseeable future be ordinarily resident in Hong Kong for the purpose of satisfying the requirements under Rule 8.12 and Rule 19A.15 of the Listing Rules.

Accordingly, pursuant to Rule 19A.15 of the Listing Rules, the Company has applied to the Stock Exchange for, and the Stock Exchange has granted the Company, a waiver from strict compliance with the requirements under Rule 8.12 and Rule 19A.15 of the Listing Rules, provided that the Company implements the following arrangements, which are in line with Guidance Letter HKEX-GL9-09 of the Stock Exchange:

- the Company has appointed Dr. Wu Yanjun (吳艷軍) ("**Dr. Wu**"), an executive Director and Ms. Zhang Xiao (張瀟) ("**Ms. Zhang**"), one of the joint company secretaries of the Company, as the authorized representatives of the Company (the "**Authorized Representatives**") for the purpose of Rule 3.05 of the Listing Rules. The Authorized Representatives will serve as the Company's principal channel of communication with the Stock Exchange. They can be readily contactable by phone, fax and email to deal promptly with enquiries from the Stock Exchange and will also be available to meet with the Stock Exchange to discuss any matters on short notice. The contact details of our authorized representatives have been provided to the Stock Exchange.
- (ii) all the Directors who are not ordinarily resident in Hong Kong possess or can apply for valid travel documents to visit Hong Kong and can meet with the Stock Exchange within a reasonable period. In addition, each Director has provided (if available) his/her contact details, including mobile phone numbers, office phone numbers, email addresses and fax numbers, to the Authorized Representatives and to the Stock Exchange. The Directors have also provided the contact information of their emergency contacts to the Authorized Representatives, so that each of the

Authorized Representatives would be able to contact all the Directors (including the independent non-executive Directors) promptly at all times if and when the Stock Exchange wishes to contact the Directors.

(iii) the Company has appointed Red Solar Capital Limited as its compliance advisor for the period commencing on the Listing Date and ending on the date on which the Company complies with Rule 13.46 of the Listing Rules in respect of the Company's financial results for the first full financial year commencing after the Listing Date, or until the agreement is terminated, whichever is earlier. The Company's compliance advisor will act as the Company's additional and alternative channel of communication with the Stock Exchange, and its representatives will be readily available to answer enquiries from the Stock Exchange.

JOINT COMPANY SECRETARIES

Pursuant to Rules 3.28 and 8.17 of the Listing Rules, the Company must appoint a company secretary who possesses the necessary academic or professional qualifications or relevant experience and is therefore capable to discharge the functions of the company secretary.

Note 1 to Rule 3.28 of the Listing Rules provides that the Hong Kong Stock Exchange considers the following academic or professional qualifications to be acceptable:

- (i) a member of The Hong Kong Chartered Governance Institute;
- (ii) a solicitor or barrister (as defined in the Legal Practitioners Ordinance); and
- (iii) a certified public accountant (as defined in the Professional Accountants Ordinance).

In addition, Note 2 to Rule 3.28 of the Listing Rules provides that in assessing "relevant experience," the Hong Kong Stock Exchange will consider the individual's:

- (i) length of employment with the issuer and other issuers and the roles he played;
- (ii) familiarity with the Listing Rules and other relevant law and regulations including the Securities and Futures Ordinance, Companies Ordinance, Companies (Winding Up and Miscellaneous Provisions) Ordinance, and the Takeovers Code;
- (iii) relevant training taken and/or to be taken in addition to the minimum requirement under Rule 3.29 of the Listing Rules; and
- (iv) professional qualifications in other jurisdictions.

The Company has appointed Dr. Wu and Ms. Zhang, as the joint company secretaries of the Company to jointly discharge the duties and responsibilities of company secretary of the Company with reference to their work experience and qualifications. Dr. Wu is currently an executive Director and the Board secretary. He joined the Company in February 2022. For further biographical details of Dr. Wu, see "Directors, Supervisors and Senior Management -Executive Directors." Although Dr. Wu does not possess the qualifications set out in Rule 3.28 of the Listing Rules, the Company has appointed him as one of the joint company secretaries of the Company due to his experience in corporate governance matters, investment and financing related matters, information disclosure, investor relationship and corporate secretarial affairs. Ms. Zhang has been appointed as the other joint company secretary of the Company with effect from the Listing Date to assist Dr. Wu in discharging the duties of a company secretary of the Company. Ms. Zhang is an associate member of The Hong Kong Chartered Governance Institute and The Chartered Governance Institute in the United Kingdom and is therefore qualified under Rule 3.28 of the Listing Rules to act as a joint company secretary of the Company. For further biographical details of Ms. Zhang, see "Directors, Supervisors and Senior Management – Joint Company Secretaries."

The following arrangements have been, or will be, put in place to assist Dr. Wu in acquiring the qualifications and experience required under Rule 3.28 of the Listing Rules:

- (i) In preparation of the application of the Listing, Dr. Wu has attended training on the respective obligations of the Directors, supervisors, senior managements and the Company under the relevant Hong Kong laws and the Listing Rules organized by the Hong Kong legal advisers to the Company.
- (ii) Ms. Zhang will work closely with Dr. Wu to jointly discharge the duties and responsibilities as the joint company secretaries of the Company and to assist Dr. Wu to acquire the relevant experience as required under the Listing Rules for an initial period of three years from the date of the Listing, a period which should be sufficient for Dr. Wu to acquire the relevant experience as required under the Listing Rules.
- (iii) The Company will ensure that Dr. Wu continues to have access to the relevant training and support in relation to the Listing Rules and the duties required for a company secretary of an issuer listed on the Hong Kong Stock Exchange. Furthermore, both Dr. Wu and Ms. Zhang will seek advice from the Company's Hong Kong legal and other professional advisers as and when required. Dr. Wu also undertakes to take no less than 15 hours of relevant professional training in each financial year of the Company.
- (iv) Before the end of the three-year period, the qualifications and experience of Dr. Wu and the need for on-going assistance of Ms. Zhang will be further evaluated by the Company. The Company will then endeavor to demonstrate to the Hong Kong Stock Exchange's satisfaction that Dr. Wu, having had the benefit of the assistance of Ms. Zhang for the immediately preceding three years, has acquired the relevant experience

(within the meaning of Note 2 to Rule 3.28 of the Listing Rules) such that a further waiver from Rules 3.28 and 8.17 of the Listing Rules will not be necessary. The Company understands that the waiver will be revoked by the Hong Kong Stock Exchange if Ms. Zhang ceases to provide assistance to Dr. Wu during the three-year period or where there are material breaches of the Listing Rules by the Company.

The Company have applied to the Stock Exchange for, and the Stock Exchange has granted the Company, a waiver from strict compliance with the requirements of Rules 3.28 and 8.17 of the Listing Rules. Prior to the expiry of the three-year period, the Company will liaise with the Stock Exchange to enable it to assess whether Dr. Wu has acquired the relevant experience within the meaning of Note 2 to Rule 3.28 of the Listing Rules.

CONTINUING CONNECTED TRANSACTIONS

Pursuant to Chapter 14A of the Listing Rules, a new applicant must, after listing, comply with the announcement, circular and shareholders' approval requirements (as applicable) for continuing connected transactions entered into by the new applicant or its subsidiaries.

The Company has conducted, and is expected to continue after the Listing, certain connected transactions which will constitute continuing connected transactions of the Company under the Listing Rules upon the Listing.

Accordingly, pursuant to Rule 14A.105 of the Listing Rules, the Company has applied to the Stock Exchange for, and the Stock Exchange has granted, a waiver from strict compliance with certain requirements under Chapter 14A of the Listing Rules. See "Connected Transactions."

PUBLIC FLOAT

Pursuant to Rule 8.08 of the Listing Rules, there must be an open market in the securities for which listing is sought and a sufficient public float of an issuer's listed securities shall be maintained. This normally means that at least 25% of the issuer's total issued share capital must at all times be held by public. However, Rule 8.08(1)(d) of the Listing Rules provides that the Hong Kong Stock Exchange may, at its discretion, accept a lower percentage of between 15% and 25%, if a new applicant meets the following requirements under Rule 8.08(1)(d) of the Listing Rules:

- (a) the issuer shall have an expected market capitalization at the time of listing of over HK\$10 billion;
- (b) the number of securities concerned and the extent of their distribution would enable the market to operate properly with a lower percentage;
- (c) the issuer will make appropriate disclosure of the lower prescribed percentage of public float in the initial listing document;

- (d) the issuer will confirm the sufficiency of the public float in annual reports after listing; and
- (e) a sufficient portion (to be agreed in advance with the Hong Kong Stock Exchange) of any securities intended to be marketed contemporaneously within and outside Hong Kong must normally be offered in Hong Kong.

It is currently expected that our Company will have a market capitalization of over HK\$10.0 billion at the time of the Listing (after completion of the Global Offering).

We have applied to the Hong Kong Stock Exchange to exercise its discretion under Rule 8.08(1)(d) of the Listing Rules to grant, and the Hong Kong Stock Exchange has granted, a waiver from strict compliance with Rule 8.08(1) of the Listing Rules so that the minimum percentage of our Shares from time to time held by the public will be 13.5% of the enlarged issued share capital of the Company upon the completion of the Global Offering, subject to the conditions that we:

- (a) will make appropriate disclosure of the lower percentage of the public float in this prospectus;
- (b) will ensure an open market in the H Shares, and the number of H Shares to be held by the public and their distribution would enable the market to operate properly with a lower percentage;
- (c) will confirm the sufficiency of its public float in successive annual reports after the completion of the Listing; and
- (d) will implement appropriate measures and mechanisms to ensure continual maintenance of the minimum 13.5% public float of H Shares.

We undertake that we will increase the public float percentage to not less than 15.0% through further H-share capital issuance plans, failing which the Company will procure one or more its current Shareholders to apply for H share full circulation to convert certain Domestic Unlisted Shares they own into H shares, completion of which is subject to CSRC's approval, within a period of three years from the Listing Date and make appropriate announcement and/or disclosure after the Listing pursuant to the Listing Rules in respect of such conversion of Domestic Unlisted Shares into H Shares.

Further, in order to ensure continual compliance with the Company's obligations under the Listing Rules in relation to the minimum public float, the Company will implement appropriate measures and mechanisms, including monitoring its H Share register, relevant disclosures made under Part XV of the Securities and Futures Ordinance and other relevant sources of information available to the Company. In the event that the public float percentage falls below the minimum percentage prescribed by the Hong Kong Stock Exchange, the Directors and the Controlling Shareholders will take appropriate steps, which may include:

- (a) a further issue of equity; and/or
- (b) the Controlling Shareholders placing a portion of their shares to independent third parties,

to ensure that the minimum percentage of public float prescribed by the Hong Kong Stock Exchange is complied with.

OVERALL COORDINATORS AND JOINT GLOBAL COORDINATORS

Morgan Stanley Asia Limited CLSA Limited

HONG KONG UNDERWRITERS

Morgan Stanley Asia Limited

CLSA Limited

The Hongkong and Shanghai Banking Corporation Limited

China Galaxy International Securities (Hong Kong) Co., Limited

DBS Asia Capital Limited

China International Capital Corporation Hong Kong Securities Limited

Guotai Junan Securities (Hong Kong) Limited

CMB International Capital Limited

BOCI Asia Limited

ABCI Securities Company Limited

Tiger Brokers (HK) Global Limited

Futu Securities International (Hong Kong) Limited

Valuable Capital Limited

UNDERWRITING ARRANGEMENTS AND EXPENSES

Hong Kong Public Offering

Hong Kong Underwriting Agreement

Pursuant to the Hong Kong Underwriting Agreement, the Company is offering initially 11,607,200 Hong Kong Offer Shares for subscription by the public in Hong Kong on and subject to the terms and conditions of this prospectus.

Subject to (a) the Listing Committee granting listing of, and permission to deal in, the H Shares to be issued and sold pursuant to the Global Offering as mentioned herein and (b) to certain other conditions set out in the Hong Kong Underwriting Agreement, the Hong Kong Underwriters have agreed severally and not jointly to subscribe or procure subscribers for their respective applicable proportions of the Hong Kong Offer Shares now being offered which are not taken up under the Hong Kong Public Offering on and subject to the terms and conditions of this prospectus and the Hong Kong Underwriting Agreement.

The Hong Kong Underwriting Agreement is conditional upon and subject to, among other things, the International Underwriting Agreement having been signed and becoming unconditional and not having been terminated in accordance with its terms.

Grounds for Termination

The obligations of the Hong Kong Underwriters to subscribe or procure subscribers for the Hong Kong Offer Shares under the Hong Kong Underwriting Agreement are subject to termination. If at any time prior to 8:00 a.m. on the day that trading in the H Shares commences on the Stock Exchange:

- (a) there develops, occurs, exists or comes into force:
 - (i) any new law or regulation or any change or development involving a prospective change in existing law or regulation, or any change or development involving a prospective change in the interpretation or application thereof by any court or other competent authority in or affecting Hong Kong, the PRC, Singapore, the United States, the United Kingdom, the European Union (or any member thereof), Japan or any other jurisdiction relevant to the Group (each a "Relevant Jurisdiction"); or
 - (ii) any change or any development involving a prospective change, or any event or series of events likely to result in or representing a change or development, or any prospective change, in local, national, regional or international financial, political, military, industrial, economic, currency market, fiscal or regulatory or market conditions or any monetary or trading settlement system (including, without limitation, conditions in stock and bond markets, money and foreign exchange markets and inter-bank markets, and credit markets) in or affecting any Relevant Jurisdiction; or
 - (iii) any event or series of events or circumstances in the nature of force majeure (including, without limitation, acts of government, strikes, lock-outs, fire, explosion, earthquake, flooding, tsunami, volcanic eruption, civil commotion, riots, rebellion, public disorder, acts of war (whether declared or undeclared), acts of terrorism (whether or not responsibility has been claimed), acts of God, outbreak, escalation, mutation or aggravation of diseases, epidemics or pandemics including, without limitation, SARS, swine or avian flu, H5N1, H1N1, H1N7, H7N9, Ebola virus, Middle East respiratory syndrome (MERS), COVID-19 and such related/mutated forms, economic sanction, any local, national, regional or international outbreak or escalation of hostilities (whether or not war is or has been declared) or other state of emergency or calamity or crisis in whatever form) political change, paralysis of government operations in or affecting any Relevant Jurisdiction; or

- (iv) the imposition of any moratorium, suspension or restriction (including, without limitation, any imposition of or requirement for any minimum or maximum price limit or price range) in or on trading in securities of generally on the Stock Exchange, the New York Stock Exchange, the NASDAQ Global Market, the London Stock Exchange, the Tokyo Stock Exchange, the Singapore Stock Exchange, the Beijing Stock Exchange, the Shanghai Stock Exchange or the Shenzhen Stock Exchange; or
- (v) the imposition of any general moratorium on commercial banking activities in Hong Kong (imposed by the Financial Secretary or the Hong Kong Monetary Authority or other competent Governmental Authority), New York (imposed at Federal or New York State level or other competent Governmental Authority), London, Singapore, the PRC, the European Union (or any member thereof), Japan or any Relevant Jurisdiction or any disruption in commercial banking or foreign exchange trading or securities settlement or clearance services, procedures or matters in any Relevant Jurisdiction; or
- (vi) any (A) change or prospective change in exchange controls, currency exchange rates or foreign investment regulations (including, without limitation, a change of the Hong Kong dollars or RMB against any foreign currencies, a change in the system under which the value of the Hong Kong dollars is linked to that of the United States dollars or RMB is linked to any foreign currency or currencies), or (B) any change or prospective change in Taxation (as defined in the Hong Kong Underwriting Agreement) in any Relevant Jurisdiction adversely affecting an investment in the H Shares; or
- (vii) the issue or requirement to issue by the Company of a supplemental or amendment to this prospectus, Preliminary Offering Circular (as defined in the Hong Kong Underwriting Agreement) or Offering Circular (as defined in the Hong Kong Underwriting Agreement) or other documents in connection with the offer and sale of the H Shares pursuant to the Companies Ordinance, the Companies (Winding Up and Miscellaneous Provisions) Ordinance, the Listing Rules, or the relevant CSRC rules or upon any requirement or request of the Stock Exchange, the SFC or the CSRC; or
- (viii) any change or development involving a prospective change which has the effect of materialisation of any of the risks set out in the section headed "Risk Factors" in this prospectus; or
- (ix) any litigation, dispute, legal action or claim of any third party or regulatory, administrative investigation or action being threatened or instigated against any member of the Group or any of the chairman, the president, the directors, supervisors and controlling shareholders of the Company, or any of the aforesaid being charged with an indictable offence or prohibited by operation of law or otherwise disqualified from taking part in the management of a company; or

- (x) save as disclosed in this prospectus, any contravention by any of the members of the Group, the Directors, and the Supervisors of the Companies Ordinance, the PRC Company Law, the Listing Rules or any other applicable laws; or
- (xi) the chairman, any executive Directors, the president or the chief financial officer of the Company vacating his or her office; or
- (xii) a Governmental Authority or a regulatory body or organisation in any Relevant Jurisdiction commencing any investigation or other action or proceedings, or announcing an intention to investigate or take other action or proceedings, against any member of the Group or any of the chairman, the president, the Directors or the Supervisors of the Company; or
- (xiii) any adverse change or prospective adverse change in the assets, business, prospects, management, shareholder's equity, earnings, profits, losses, properties, results of operations, in the position or condition (financial or otherwise) or prospects of any member of the Group (including any litigation or claim of any third party being threatened or instigated against any member of the Group); or
- (xiv) any order or petition for, or any valid demand by creditors for repayment of indebtedness or a petition being presented for the winding-up or liquidation of any member of the Group, or any member of the Group making any composition or arrangement with its creditors or entering into a scheme of arrangement or any resolution being passed for the winding-up of any member of the Group or a provisional liquidator, receiver or manager being appointed over all or part of the assets or undertaking of any member of the Group or anything analogous thereto occurs in respect of any member of the Group; or
- (xv) a prohibition by any Governmental Authority (as defined in the Hong Kong Underwriting Agreement) on the Company for whatever reason from allotting, issuing or selling the Offer Shares pursuant to the terms of the Global Offering; or
- (xvi) the imposition of economic sanctions, in whatever form, directly or indirectly, by, or for, any Relevant Jurisdiction on the Company or any member of the Group,

which, in any such case individually or in the aggregate, in the sole and absolute opinion of the Joint Sponsors and the Overall Coordinators (for themselves and on behalf of the Hong Kong Underwriters): (A) is or will be or may be materially adverse to, or materially and prejudicially affects, the assets, liabilities, business, management, shareholder's equity, profit, losses, results of operations, position or condition (financial or otherwise), or prospects of the Company or the Group as a whole; or (B) has or will have or may have a material adverse effect on the success

of the Global Offering or the level of Offer Shares being applied for or accepted or subscribed for or purchased or the distribution of Offer Shares and/or has made or is likely to make or may make it impracticable or inadvisable or incapable for any material part of the Hong Kong Underwriting Agreement, the Hong Kong Public Offering or the Global Offering to be performed or implemented as envisaged; or (C) makes or will make it or is likely to make it impracticable or inadvisable or incapable to proceed with the Hong Kong Public Offering and/or the Global Offering or the delivery of the Offer Shares on the terms and in the manner contemplated by this prospectus, the Formal Notice (as defined in the Hong Kong Underwriting Agreement), the Preliminary Offering Circular (as defined in the Hong Kong Underwriting Agreement) or the Offering Circular (as defined in the Hong Kong Underwriting Agreement); or (D) would have or may have the effect of making a part of the Hong Kong Underwriting Agreement (including underwriting) incapable of performance in accordance with its terms or which prevents the processing of applications and/or payments pursuant to the Global Offering or pursuant to the underwriting thereof; or

- (b) there has come to the notice of the Joint Sponsors and the Overall Coordinators (for themselves and on behalf of the Hong Kong Underwriters):
 - (i) that any statement contained in, among other things, this prospectus and/or any notices, announcements, advertisements, communications issued or used by or on behalf of the Company in connection with the Global Offering (including any supplement or amendment thereto) was or has become untrue, incorrect in any material respect or misleading or any forecasts, estimate, expressions of opinion, intention or expectation expressed in, among other things, this prospectus and/or anv notices. announcements. advertisements. communications so issued or used by or on behalf of the Company in connection with the Global Offering are not fair and honest and made on reasonable grounds or, where appropriate, based on reasonable assumptions, when taken as a whole; or
 - (ii) material non-compliance of this prospectus, the relevant CSRC filings or any other documents used in connection with the contemplated subscription and sale of the Offer Shares or any aspect of the Global Offering with any applicable laws (including, without limitation, the Companies Ordinance, the Companies (Winding Up and Miscellaneous Provisions) Ordinance, the Securities and Futures Ordinance, the Listing Rules and the relevant CSRC rules); or
 - (iii) any matter has arisen or has been discovered which would, had it arisen or been discovered immediately before the date of this prospectus, not having been disclosed in, among other things, this prospectus, constitutes a material omission therefrom; or

- (iv) either (i) there has been a material breach of any of the representations, warranties, undertakings or provisions of either the Hong Kong Underwriting Agreement or the International Underwriting Agreement by any of the Warrantors or (ii) any of the representations, warranties and undertakings given by the Company and Yongqing Technology in the Hong Kong Underwriting Agreement or the International Underwriting Agreement, as applicable, is (or would when repeated be) untrue, or incorrect in any material respect, or misleading; or
- (v) any material breach of any of the obligations of the Company and Yongqing Technology under the Hong Kong Underwriting Agreement or the International Underwriting Agreement; or
- (vi) a significant portion of the orders in the bookbuilding process at the time of the International Underwriting Agreement is entered into, has been withdrawn, terminated or cancelled; or
- (vii) any expert, whose consent is required for the issue of this prospectus with the inclusion of its reports, letters or opinions and references to its name included in the form and context in which it respectively appears, has withdrawn its consent (other than the Joint Sponsors) prior to the issue of this prospectus; or
- (viii) the grant or agreement to grant by the Listing Committee of the Stock Exchange of the listing of the Main Board of, and permission to deal in, the H Shares on the Main Board is refused or not granted, other than subject to customary conditions, on or before the Listing Date, or if granted, such grant or agreement to grant is subsequently withdrawn, cancelled, qualified (other than by customary conditions), revoked or withheld; or
- (ix) the Company has withdrawn, among other things, this prospectus (and/or any other documents issued or used in connection with the Global Offering) or the Global Offering,

then the Joint Sponsors and the Overall Coordinators may (for themselves and on behalf of the Hong Kong Underwriters), in their sole and absolute discretion and upon giving notice in writing to the Company, terminate the Hong Kong Underwriting Agreement with immediate effect.

Undertakings to the Stock Exchange pursuant to the Listing Rules

Undertakings by the Company

Pursuant to Rule 10.08 of the Listing Rules, the Company has undertaken to the Stock Exchange that, no further shares or securities convertible into equity securities of the Company (whether or not of a class already listed) may be issued or form the subject of any agreement to such an issue within six months from the Listing Date (whether or not such issue of Shares or securities will be completed within six months from the Listing Date), except under any of the circumstances provided under Rule 10.08 of the Listing Rules.

Undertakings by the Controlling Shareholders

Pursuant to Rule 10.07 of the Listing Rules, each of our Controlling Shareholders has undertaken to us and to the Stock Exchange that except pursuant to the Global Offering, it/he will not, and will procure that the relevant registered holder(s) will not, without the prior written consent of the Stock Exchange or unless otherwise in compliance with the applicable requirements of the Listing Rules:

- (a) in the period commencing on the date by reference to which disclosure of its shareholdings in the Company is made in this prospectus and ending on the date which is six months from the Listing Date, either directly or indirectly, dispose of, nor enter into any agreement to dispose of or otherwise create any options, rights, interests or encumbrances in respect of, any of our securities that it/he is shown to beneficially own in this prospectus (the "Relevant Shares"); or
- (b) in the period of a further six months commencing on the date on which the period referred to in paragraph (a) above, either directly or indirectly, expires, dispose of, nor enter into any agreement to dispose of or otherwise create any options, rights, interests or encumbrances in respect of, any of the Relevant Shares if, immediately following such disposal or upon the exercise or enforcement of such options, rights, interests or encumbrances, it/he will cease to be a controlling shareholder (as defined in the Listing Rules) of the Company or a member of a group of the Controlling Shareholders of the Company or would together with the other Controlling Shareholders cease to be "Controlling Shareholders" (as defined in the Listing Rules) of the Company.

Each of our Controlling Shareholders has further undertaken to us and the Stock Exchange that, within the period commencing on the date by reference to which disclosure of its/his shareholdings in the Company is made in this prospectus and ending on the date which is 12 months from the Listing Date, it/he will and will procure that the relevant registered holder(s) will:

(a) when it/he pledges or charges any securities in the Company beneficially owned by it/him in favor of an authorized institution pursuant to Note (2) to Rule 10.07(2) of the Listing Rules, immediately inform us in writing of such pledge or charge together with the number of our securities so pledged or charged; and

(b) when it/he receives indications, either verbal or written, from the pledgee or chargee that any of our pledged or charged securities beneficially owned by it/him will be disposed of, immediately inform us in writing of such indications.

The Company will inform the Stock Exchange as soon as we have been informed of the matters referred to in paragraphs (i) and (ii) above (if any) by the Controlling Shareholders and subject to the then requirements of the Listing Rules disclose such matters by way of an announcement which is published in accordance with Rule 2.07C of the Listing Rules as soon as possible.

Undertakings pursuant to the Hong Kong Underwriting Agreement

Pursuant to the Hong Kong Underwriting Agreement, the Company has undertaken to each of the Joint Sponsors, the Sponsor-OCs, the Overall Coordinators, the Joint Global Coordinators, the Joint Bookrunners, the Joint Lead Managers, the Hong Kong Underwriters and the Capital Market Intermediaries that except for the issue, offer or sale of the Offer Shares by the Company pursuant to the Global Offering, at any time from the date of this Agreement up to and including the date falling six months after the Listing Date (the "First Six Month Period"), it will not without the prior written consent of the Joint Sponsors and the Overall Coordinators (for themselves and on behalf of the Hong Kong Underwriters) and unless in compliance with the requirements of the Listing Rules:

- (a) allot, issue, sell, accept subscription for, offer to allot, issue or sell, contract or agree to allot, issue or sell, mortgage, charge, pledge, hypothecate, lend, grant or sell any option, warrant, contract or right to subscribe for or purchase, grant or purchase any option, warrant, contract or right to allot, issue or sell, or otherwise transfer or dispose of or create an Encumbrance (as defined in the Hong Kong Underwriting Agreement) over, or agree to transfer or dispose of or create an Encumbrance (as defined in the Hong Kong Underwriting Agreement) over, either directly or indirectly, conditionally or unconditionally, any legal or beneficial interest in the share capital or any other equity securities of the Company or any interest in any of the foregoing (including, without limitation, any securities convertible into or exchangeable or exercisable for or that represents the right to receive, or any warrants or other rights to purchase any Shares or other equity securities of the Company), or deposit any Shares or other equity securities of the Company with a depositary in connection with the issue of depositary receipts; or
- (b) enter into any swap or other arrangement that transfers to another, in whole or in part, any of the economic consequences of ownership (legal or beneficial) of the H Shares or any other equity securities of the Company or any interest in any of the foregoing (including, without limitation, any securities convertible into or exchangeable or exercisable for or that represent the right to receive, or any warrants or other rights to purchase, any Shares or any other equity securities of the Company); or

- (c) enter into any transaction with the same economic effect as any transaction described in paragraph (a) or (b) above; or
- (d) offer to or agree to do any of the foregoing or announce any intention to do so,

in each case, whether any of the foregoing transactions is to be settled by delivery of share capital or such other equity securities, in cash or otherwise (whether or not the issue of such share capital or other equity securities will be completed within the First Six Month Period). The Company further agrees that, in the event the Company is allowed to enter into any of the transactions described in paragraph (a), (b) or (c) above or offers to or agrees to or announces any intention to effect any such transaction during the period of six months commencing on the date on which the First Six Month Period expires (the "Second Six Month Period"), it will take all reasonable steps to ensure that such an issue or disposal will not, and no other act of the Company will, create a disorderly or false market for any Shares or other securities of the Company.

Yongqing Technology has undertaken to each of the Joint Sponsors, the Sponsor-OCs, the Overall Coordinators, the Joint Global Coordinators, the Joint Bookrunners, the Joint Lead Managers, the Hong Kong Underwriters and the Capital Market Intermediaries to use best endeavours to procure the Company to comply with the aforesaid undertakings.

Pursuant to the Hong Kong Underwriting Agreement, Yongqing Technology has undertaken to each of the Joint Sponsors, the Sponsor-OCs, the Overall Coordinators, the Joint Global Coordinators, the Joint Bookrunners, the Joint Lead Managers, the Hong Kong Underwriters and the Capital Market Intermediaries, without the prior written consent of the Joint Sponsors and the Overall Coordinators (for themselves and on behalf of the Hong Kong Underwriters) and unless in compliance with the requirements of the Listing Rules and/or pursuant to the Global Offering:

it will not, and will procure that the relevant registered holder(s) will not, at any time during the First Six Month Period, (i) offer, accept subscription for, pledge, charge, allot, issue, sell, lend, mortgage, contract to allot, issue or sell, sell any option or contract to purchase, purchase any option or contract to sell, grant or agree to grant any option, right or warrant to purchase or subscribe for, lend or otherwise transfer, dispose of or create an Encumbrance (as defined in the Hong Kong Underwriting Agreement) over, either directly or indirectly, conditionally or unconditionally, any of its share capital or other securities of the Company or any interest therein (including, without limitation, any securities convertible into or exercisable or exchangeable for or that represent the right to receive any shares or any other equity securities of the Company); or (ii) enter into any swap or other arrangement that transfers to another, in whole or in part, any of the economic consequences of ownership (legal or beneficial) of such share capital or securities or any interest therein, as applicable, or any interest in any of the foregoing (including, without limitation, any securities convertible into or exchangeable or exercisable for or that represent the right to receive, or any warrants or other rights

to purchase, any shares or any other equity securities of the Company); or (iii) enter into any transaction with the same economic effect as any transaction specified in paragraph (i) or (ii) above; or (iv) offer to or agree to do any of the foregoing or announce any intention to effect any transactions specified in (i), (ii) or (iii) above, in each case, whether any of the foregoing transactions is to be settled by delivery of share capital or such other securities, in cash or otherwise (whether or not the foregoing transactions will be completed within the First Six-Month Period);

- (b) it will not, and will procure that the relevant registered holder(s) will not, at any time during the Second Six Month Period, enter into any of the transactions specified in (i), (ii) or (iii) above or offer to or agree to or announce any intention to effect any such transaction if, immediately following any sale, transfer or disposal or upon the exercise or enforcement of any option, right, interest or encumbrance pursuant to such transaction, he or it will cease to be a controlling shareholder (as defined in the Listing Rules) of the Company; and
- (c) until the expiry of the Second Six Month period, in the event that it enters into any of the transactions specified in (i), (ii) or (iii) above or offer to or agrees to or announce any intention to effect any such transaction, it will take all reasonable steps to ensure that he, she or it will not create a disorderly or false market in the securities of the Company.

provided that, subject to strict compliance with any requirements of applicable laws (including, without limitation and for the avoidance of doubt, the requirements of the Stock Exchange or of the SFC or of any other relevant Governmental Authority (as defined in the Hong Kong Underwriting Agreement)), nothing above shall prevent Yongqing Technology from using equity securities of the Company beneficially owned by it as security in favor of an authorized institution (as defined in the Banking Ordinance (Chapter 155 of the Laws of Hong Kong)) for a *bona fide* commercial loan.

International Offering

The International Offering

In connection with the International Offering, it is expected that the Company will enter into the International Underwriting Agreement with the International Underwriters. Under the International Underwriting Agreement, among others, the International Underwriters will, subject to certain conditions set out therein, severally and not jointly, agree to procure subscribers or purchasers for the International Offer Shares, failing which they agree to subscribe for or purchase their respective proportions of the International Offer Shares which are not taken up under the International Offering.

It is expected that the International Underwriting Agreement may be terminated on similar grounds as the Hong Kong Underwriting Agreement. Potential investors should note that if the International Underwriting Agreement is not entered into, or is terminated, the Global Offering will not proceed.

Commission and Expenses

The Underwriters and the Capital Market Intermediaries will receive an underwriting commission equal to 1.75% of the aggregate Offer Price of all the Offer Shares (the "Fixed Fees"). The Company may, at our sole and absolute discretion, pay to one or more Underwriters or Capital Market Intermediaries an incentive fee of up to 0.75% of the aggregate Offer Price of all the Offer Shares (the "Discretionary Fees"). The ratio of Fixed Fees and Discretionary Fees payable to all Underwriters is therefore 70:30. For unsubscribed Hong Kong Offer Shares reallocated to the International Offering, we will pay an underwriting commission at the rate applicable to the International Offering and such commission will be paid to the relevant International Underwriters and not the Hong Kong Underwriters.

The aggregate commissions and fees, together with the listing fees, SFC transaction levy, the Stock Exchange trading fee and AFRC transaction levy, legal and other professional fees, printing and other expenses payable by us relating to the Global Offering are estimated to amount to approximately HK\$133.0 million in total (based on the Offer Price of HK\$19.40 per Offer Share which is the mid-point of the Offer Price range).

An aggregate amount of US\$600,000 is payable by the Company as sponsor fees to the Joint Sponsors.

Indemnity

The Company and Yongqing Technology, jointly and severally, agreed to indemnify the Joint Sponsors, the Sponsor-OCs, the Overall Coordinators, the Joint Global Coordinators, the Joint Bookrunners, the Joint Lead Managers, the Hong Kong Underwriters and the Capital Market Intermediaries for certain losses which they may suffer or incur, including losses arising from their performance of their obligations under the Hong Kong Underwriting Agreement and any breach by the Company of the Hong Kong Underwriting Agreement.

Activities by Syndicate Members

We describe below a variety of activities that underwriters of the Hong Kong Public Offering and the International Offering, together referred to as "Syndicate Members" and their affiliates, may each individually undertake, and which do not form part of the underwriting or the stabilizing process.

The Syndicate Members and their affiliates are diversified financial institutions with relationships in countries around the world. These entities engage in a wide range of commercial and investment banking, brokerage, funds management, trading, hedging,

investing and other activities for their own account and for the account of others. In relation to our H Shares, those activities could include acting as agent for buyers and sellers of our H Shares, entering into transactions with those buyers and sellers in a principal capacity, proprietary trading in our H Shares and entering into over the counter or listed derivative transactions or listed and unlisted securities transactions (including issuing securities such as derivative warrants listed on a stock exchange) which have our H Shares as their or part of their underlying assets. Those activities may require hedging activity by those entities involving, directly or indirectly, buying and selling our H Shares. All such activities could occur in Hong Kong and elsewhere in the world and may result in the Syndicate Members and their affiliates holding long and/or short positions in our H Shares, in baskets of securities or indices including our H Shares, in units of funds that may purchase our H Shares, or in derivatives related to any of the foregoing.

In relation to issues by Syndicate Members or their affiliates of any listed securities having our H Shares as their or part of their underlying assets, whether on the Stock Exchange or on any other stock exchange, the rules of the relevant exchange may require the issuer of those securities (or one of its affiliates or agents) to act as a market maker or liquidity provider in the security, and this will also result in hedging activity in our H Shares in most cases.

Such activities may affect the market price or value of our H Shares, the liquidity or trading volume in our H Shares and the volatility of their share price, and the extent to which this occurs from day to day cannot be estimated.

It should be noted that when engaging in any of these activities, the Syndicate Members will be subject to certain restrictions, including the following:

- (a) the Syndicate Members must not, in connection with the distribution of the Offer Shares, effect any transactions (including issuing or entering into any option or other derivative transactions relating to the Offer Shares), whether in the open market or otherwise, with a view to stabilizing or maintaining the market price of any of the Offer Shares at levels other than those which might otherwise prevail in the open market; and
- (b) the Syndicate Members must comply with all applicable laws and regulations, including the market misconduct provisions of the SFO, including the provisions prohibiting insider dealing, false trading, price rigging and stock market manipulation.

No stabilizing manager will be appointed, and it is anticipated that no stabilization activities will be carried out in relation to the Global Offering.

Hong Kong Underwriters' Interests in the Company

Save for its obligations under the Hong Kong Underwriting Agreement and as disclosed in this prospectus, as of the Latest Practicable Date, none of the Hong Kong Underwriters had any shareholding interests in the Company or the right or option (whether legally enforceable or not) to subscribe for or to nominate persons to subscribe for securities in the Company.

Following the completion of the Global Offering, the Hong Kong Underwriters and their affiliated companies may hold a certain portion of our H Shares as a result of fulfilling their obligations under the Underwriting Agreements.

Other Services to the Company

Certain of the Joint Sponsors, the Sponsor-OCs, the Overall Coordinators, the Joint Global Coordinators, the Joint Bookrunners, the Joint Lead Managers, the Hong Kong Underwriters, the Capital Market Intermediaries or their respective affiliates have, from time to time, provided and expect to provide in the future investment banking and other services to the Company and our respective affiliates, for which such Joint Sponsors, Sponsor-OCs, Overall Coordinators, Joint Global Coordinators, Joint Bookrunners, Joint Lead Managers, Hong Kong Underwriters, Capital Market Intermediaries or their respective affiliates have received or will receive customary fees and commissions.

Other Services Provided by the Joint Sponsors, the Sponsor-OCs, Overall Coordinators, the Joint Global Coordinators, the Joint Bookrunners, the Joint Lead Managers, the Underwriters and the Capital Market Intermediaries

The Joint Sponsors, the Sponsor-OCs, Overall Coordinators, the Joint Global Coordinators, the Joint Bookrunners, the Joint Lead Managers, the Underwriters and the Capital Market Intermediaries may in their ordinary course of business provide financing to investors subscribing for the Offer Shares offered by this prospectus. Such Joint Sponsors, Sponsor-OCs, Overall Coordinators, Joint Global Coordinators, Joint Bookrunners, Joint Lead Managers, Underwriters and Capital Market Intermediaries may enter into hedges and/or dispose of such Offer Shares in relation to the financing which may have a negative impact on the trading price of our H Shares.

Sponsor's Independence

Each of the Joint Sponsors satisfies the independence criteria applicable to sponsors set out in Rule 3A.07 of the Listing Rules.

THE GLOBAL OFFERING

This prospectus is published in connection with the Hong Kong Public Offering as part of the Global Offering. The Global Offering comprises:

- (i) the Hong Kong Public Offering of 11,607,200 H Shares in Hong Kong as described below in the paragraph headed "- The Hong Kong Public Offering" below; and
- (ii) the International Offering of an aggregate of initially 104,463,000 H Shares (a) in the United States to QIBs in reliance on Rule 144A or another available exemption; and (b) outside the United States (including to professional and institutional investors within Hong Kong) in offshore transactions in accordance with Regulation S as described in "The International Offering" below.

Investors may apply for Offer Shares under the Hong Kong Public Offering or apply for or indicate an interest for Offer Shares under the International Offering, but may not do both.

The Offer Shares will represent approximately 5.10% of the enlarged issued share capital of the Company immediately after completion of the Global Offering and the conversion of Domestic Unlisted Shares into H Shares.

The number of Offer Shares to be offered under the Hong Kong Public Offering and the International Offering may be subject to reallocation as described in the paragraph headed "– The Hong Kong Public Offering – Reallocation and Clawback" below.

THE HONG KONG PUBLIC OFFERING

Number of Offer Shares initially offered

The Company is initially offering 11,607,200 H Shares for subscription by the public in Hong Kong at the Offer Price, representing approximately 10% of the total number of Offer Shares available under the Global Offering. Subject to the reallocation of Offer Shares between the International Offering and the Hong Kong Public Offering, the Hong Kong Offer Shares will represent approximately 0.51% of the enlarged share capital of the Company immediately following the completion of the Global Offering and conversion of Domestic Unlisted Shares into H Shares.

The Hong Kong Public Offering is open to members of the public in Hong Kong as well as to institutional and professional investors. Professional investors generally include brokers, dealers, companies (including fund managers) whose ordinary business involves dealing in shares and other securities and corporate entities which regularly invest in shares and other securities.

Completion of the Hong Kong Public Offering is subject to the conditions as set out in the paragraph headed "- The International Offering - Conditions of the Hong Kong Public Offering" below.

Allocation

Allocation of Offer Shares to investors under the Hong Kong Public Offering will be based solely on the level of valid applications received under the Hong Kong Public Offering. The basis of allocation may vary, depending on the number of Hong Kong Offer Shares validly applied for by applicants. Such allocation could, where appropriate, consist of balloting, which would mean that some applicants may receive a higher allocation than others who have applied for the same number of Hong Kong Offer Shares, and those applicants who are not successful in the ballot may not receive any Hong Kong Offer Shares.

The total number of Offer Shares initially available for subscription under the Hong Kong Public Offering (after taking into account of any reallocation referred to below) is to be divided equally into two pools for allocation purposes. The Offer Shares in pool A will be allocated on an equitable basis to applicants who have applied for Offer Shares with an aggregate price of HK\$5 million (excluding the brokerage, SFC transaction levy, Stock Exchange trading fee and AFRC transaction levy payable) or less. The Offer Shares in pool B will be allocated on an equitable basis to applicants who have applied for Offer Shares with an aggregate price of more than HK\$5 million (excluding the brokerage, SFC transaction levy, Stock Exchange trading fee and AFRC transaction levy payable) and up to the total value in pool B. Investors should be aware that applications in pool A and applications in pool B may receive different allocation ratios. If Offer Shares in one (but not both) of the pools are undersubscribed, the surplus Offer Shares will be transferred to the other pool to satisfy demand in this other pool and be allocated accordingly. For the purpose of this paragraph only, the "price" for Offer Shares means the price payable on application therefor (without regard to the Offer Price as finally determined). Applicants can only receive an allocation of Offer Shares from either pool A or pool B but not from both pools. Multiple or suspected multiple applications and any application for more than 5,803,600 Offer Shares (being approximately 50% of the 11,607,200 Hong Kong Offer Shares initially available under the Hong Kong Public Offering) are liable to be rejected.

Reallocation and Clawback

The allocation of the Offer Shares between the Hong Kong Public Offering and the International Offering is subject to adjustment. Paragraph 4.2 of Practice Note 18 of the Listing Rules requires a clawback mechanism to be put in place which would have the effect of increasing the number of Offer Shares under the Hong Kong Public Offering to a certain percentage of the total number of Offer Shares to be offered under the Global Offering if certain prescribed total demand levels are reached.

If the number of Offer Shares validly applied for under the Hong Kong Public Offering represents (a) 15 times or more but less than 50 times, (b) 50 times or more but less than 100 times and (c) 100 times or more of the total number of Offer Shares initially available under

the Hong Kong Public Offering, then Offer Shares will be reallocated to the Hong Kong Public Offering from the International Offering. As a result of such reallocation, the total number of Offer Shares available under the Hong Kong Public Offering will be increased to 34,821,200 Offer Shares (in the case of (a)), 46,428,200 Offer Shares (in the case of (b)) and 58,035,200 Offer Shares (in the case of (c)), representing approximately 30%, 40% and 50% of the total number of Offer Shares available under the Global Offering, respectively. In each case, the additional Offer Shares reallocated to the Hong Kong Public Offering will be allocated between pool A and pool B and the number of Offer Shares allocated to the International Offering will be correspondingly reduced in such manner as the Overall Coordinators deem appropriate.

In addition, the Overall Coordinators may at their sole absolute discretion reallocate Offer Shares from the International Offering to the Hong Kong Public Offering to satisfy valid applications under the Hong Kong Public Offering. In accordance with the Guidance Letter HKEX-GL91-18 issued by the Stock Exchange, if (a) the International Offering is undersubscribed and the Hong Kong Public Offering is fully subscribed or oversubscribed or the International Offering is fully subscribed or oversubscribed and the Hong Kong Public Offering is oversubscribed by less than 15 times of the total number of Offer Shares initially available under the Hong Kong Public Offering, then the Overall Coordinators may only reallocate Offer Shares from the International Offering to the Hong Kong Public Offering other than pursuant to Practice Note 18 of the Listing Rules on the following conditions in accordance with Guidance Letter HKEX-GL91-18 (the "Allocation Cap"):

- (i) the maximum total number of Offer Shares available under the Hong Kong Public Offering following such reallocation would be 23,214,200 Shares, representing double the number of Hong Kong Offer Shares initially available under the Hong Kong Public Offering and approximately 20% of the total number of Offer Shares available under the Global Offering; and
- (ii) the final Offer Price shall be fixed at the bottom of the indicative Offer Price range stated in this prospectus.

If the Hong Kong Public Offering is not fully subscribed, the Overall Coordinators may reallocate all or any unsubscribed Hong Kong Offer Shares to the International Offering, in such proportions as the Overall Coordinators deem appropriate. The Allocation Cap is not triggered.

The Offer Shares to be offered in the Hong Kong Public Offering and the Offer Shares to be offered in the International Offering may, in certain circumstances, be reallocated between these offerings at the discretion of the Overall Coordinators, subject to the PN18 Clawback and the Allocation Cap (as applicable).

Details of any reallocation of the Offer Shares between the Hong Kong Public Offering and the International Offering will be disclosed in the results announcement which is expected to be published on Friday, December 15, 2023.

Applications

Each applicant under the Hong Kong Public Offering will also be required to give an undertaking and confirmation in the application submitted by him that he and any person(s) for whose benefit he is making the application have not applied for or taken up, or indicated an interest for, and will not apply for or take up, or indicate an interest for, any Offer Shares under the International Offering, and such applicant's application is liable to be rejected if the said undertaking and/or confirmation is breached and/or untrue (as the case may be) or it has been or will be placed or allocated Offer Shares under the International Offering.

The listing of H Shares on the Stock Exchange is sponsored by the Joint Sponsors. Applicants under the Hong Kong Public Offering are required to pay, on application, the maximum price of HK\$20.60 per Offer Share in addition to any brokerage, SFC transaction levy, Stock Exchange trading fee and AFRC transaction levy payable on each Offer Share. If the Offer Price, as finally determined in the manner described in the section headed "– Pricing and Allocation" below, is less than the maximum Offer Price of HK\$20.60 per Hong Kong Offer Share, appropriate refund payments (including the brokerage, SFC transaction levy, Stock Exchange trading fee and AFRC transaction levy attributable to the surplus application monies) will be made to successful applicants, without interest. Further details are set out in "How to Apply for the Hong Kong Offer Shares."

References in this prospectus to applications, application monies or the procedure for application relate solely to the Hong Kong Public Offering.

THE INTERNATIONAL OFFERING

Number of Offer Shares offered

Subject to reallocation as described above, the International Offering will consist of an aggregate of 104,463,000 H Shares to be initially offered by us.

Allocation

The International Offering will include selective marketing of Offer Shares to institutional and professional investors and other investors anticipated to have a sizeable demand for such Offer Shares. Professional investors generally include brokers, dealers, companies (including fund managers) whose ordinary business involves dealing in shares and other securities and corporate entities which regularly invest in shares and other securities. Allocation of Offer Shares pursuant to the International Offering will be effected in accordance with the "book-building" process described in the paragraph headed "– Pricing and Allocation" below and based on a number of factors, including the level and timing of demand, the total value of the relevant investor's invested assets or equity assets in the relevant sector and whether or not it is expected that the relevant investor is likely to buy further Offer Shares, and/or hold or sell its Offer Shares, after the listing of the Offer Shares on the Stock Exchange.

Such allocation is intended to result in a distribution of the Offer Shares on a basis which would lead to the establishment of a solid professional and institutional shareholder base to the benefit of the Company and our Shareholders as a whole.

The Joint Sponsors, the Overall Coordinators and the Joint Global Coordinators may require any investor who has been offered Offer Shares under the International Offering and who has made an application under the Hong Kong Public Offering to provide sufficient information to the Joint Sponsors, the Overall Coordinators and the Joint Global Coordinators so as to allow them to identify the relevant application under the Hong Kong Public Offering and to ensure that it is excluded from any application of Offer Shares under the Hong Kong Public Offering.

PRICING AND ALLOCATION

The International Underwriters will be soliciting from prospective investors indications of interest in acquiring Offer Shares in the International Offering. Prospective professional and institutional investors will be required to specify the number of Offer Shares under the International Offering they would be prepared to acquire either at different prices or at a particular price. This process, known as "book-building," is expected to continue up to, and to cease on or around, the last day for lodging applications under the Hong Kong Public Offering.

The Offer Price is expected to be fixed by agreement between the Overall Coordinators and us on the Price Determination Date, which is expected to be on or about Thursday, December 14, 2023 and in any event no later than 12:00 noon on Thursday, December 14, 2023.

The Offer Price will not be more than HK\$20.60 per Offer Share and is expected to be not less than HK\$18.20 per Offer Share unless otherwise announced, as further explained below, not later than the morning of the last day for lodging applications under the Hong Kong Public Offering. Prospective investors should be aware that the Offer Price to be determined on the Price Determination Date may be, but is not expected to be, lower than the indicative Offer Price range stated in this prospectus.

If, for any reason, the Offer Price is not agreed between the Overall Coordinators and us by 12:00 noon on Thursday, December 14, 2023, the Global Offering will not proceed and will lapse.

Announcement of Offer Price Reduction

The Overall Coordinators (for themselves and on behalf of the Underwriters) may, where considered appropriate, based on the level of interest expressed by prospective professional and institutional investors during the book-building process, and with the consent of the Company, reduce the number of Offer Shares offered in the Global Offering and/or the indicative Offer Price range below that stated in this prospectus at any time on or prior to the morning of the last day for lodging applications under the Hong Kong Public Offering. In such a case, the Company will, as soon as practicable following the decision to make such reduction,

and in any event not later than the morning of the day which is the last day for lodging applications under the Hong Kong Public Offering, cause there to be published on the websites of the Company at www.chinarept.com and the Stock Exchange at www.hkexnews.hk notices of the reduction, and the cancellation of the Global Offering and relaunch of the offer at the revised number of Offer Shares and/or the revised Offer Price. In the absence of any such notices, the number of Offer Shares will not be reduced and the Offer Price, if agreed upon by the Overall Coordinators, for themselves and on behalf of the Underwriters, and the Company, will under no circumstances be set outside the Offer Price range as stated in this prospectus.

If there is any change to the offer size due to change in the number of Offer Shares offered in the Global Offering (other than pursuant to the reallocation mechanism as disclosed in this prospectus), or change to the Offer Price which leads to the resulting price falling outside the indicative Offer Price range as stated in this prospectus, or if the Company becomes aware that there has been a significant change affecting any matter contained in this prospectus or a significant new matter has arisen, the inclusion of information in respect of which would have been required to be in this prospectus if it had arisen before this prospectus was issued, after the issue of this prospectus and before the commencement of dealings in our H Shares as prescribed under Rule 11.13 of the Listing Rules, we are required to cancel the Global Offering and relaunch the offer and issue a supplemental prospectus or a new prospectus.

The Offer Shares to be offered in the International Offering and the Offer Shares to be offered in the Hong Kong Public Offering may, in certain circumstances, be reallocated as between these offerings at the discretion of the Overall Coordinators.

Announcement of Results

The final Offer Price, the level of indications of interest in the Global Offering, the results of applications and the basis of allotment of Offer Shares available under the Hong Kong Public Offering are expected to be announced on or around Friday, December 15, 2023 on the websites of the Company at www.chinarept.com and the Stock Exchange at www.hkexnews.hk.

HONG KONG UNDERWRITING AGREEMENT

The Hong Kong Public Offering is fully underwritten by the Hong Kong Underwriters under the terms of the Hong Kong Underwriting Agreement and is conditional upon the International Underwriting Agreement being signed and becoming unconditional.

The Company expects to enter into the International Underwriting Agreement relating to the International Offering on or around the Price Determination Date.

These underwriting arrangements, and the respective Underwriting Agreements, are summarized in "Underwriting" in this prospectus.

SHARES WILL BE ELIGIBLE FOR CCASS

All necessary arrangements have been made enabling the H Shares to be admitted into CCASS.

If the Stock Exchange grants the listing of, and permission to deal in, the H Shares and the Company complies with the stock admission requirements of HKSCC, the H Shares will be accepted as eligible securities by HKSCC for deposit, clearance and settlement in CCASS with effect from the date of commencement of dealings in the H Shares on the Stock Exchange or any other date HKSCC chooses. Settlement of transactions between participants of the Stock Exchange is required to take place in CCASS on the second settlement day after any trading day.

All activities under CCASS are subject to the General Rules of HKSCC and HKSCC Operational Procedures in effect from time to time.

CONDITIONS OF THE HONG KONG PUBLIC OFFERING

Acceptance of all applications for Offer Shares pursuant to the Hong Kong Public Offering will be conditional on:

- (a) the Stock Exchange granting listing of, and permission to deal in, the Offer Shares being offered pursuant to the Global Offering (subject only to allotment) and the H Shares to be converted from the Domestic Unlisted Shares on the Main Board of the Stock Exchange and such listing permission not subsequently having been revoked prior to the commencement of dealings in the H Shares on the Stock Exchange;
- (b) the Offer Price having been fixed on or around the Price Determination Date;
- (c) the execution and delivery of the International Underwriting Agreement on or around the Price Determination Date: and
- (d) the obligations of the Underwriters under each of the respective Underwriting Agreements becoming and remaining unconditional and not having been terminated in accordance with the terms of the respective agreements.

If, for any reason, the Offer Price is not agreed between the Overall Coordinators and us on or before 12:00 noon on Thursday, December 14, 2023, the Global Offering will lapse.

The consummation of each of the Hong Kong Public Offering and the International Offering is conditional upon, among other things, the other offering becoming unconditional and not having been terminated in accordance with its terms.

If the above conditions are not fulfilled or waived prior to the times and dates specified, the Global Offering will lapse and the Stock Exchange will be notified immediately. Notice of the lapse of the Hong Kong Public Offering will be published by the Company on the websites of the Company at www.chinarept.com and the Stock Exchange at www.hkexnews.hk on the next day following such lapse. In such eventuality, all application monies will be returned, without interest, on the terms set out in "How to Apply for the Hong Kong Offer Shares." In the meantime, all application monies will be held in a separate bank account(s) with the receiving bank or other licensed bank(s) in Hong Kong licensed under the Banking Ordinance (Chapter 155 of the Laws of Hong Kong) (as amended).

Share certificates for the Offer Shares are expected to be issued on Friday, December 15, 2023 but will only become valid evidence of title at 8:00 a.m. on Monday, December 18, 2023 provided that (i) the Global Offering has become unconditional in all respects and (ii) the right of termination as described in "Underwriting – Underwriting Arrangements and Expenses – Hong Kong Public Offering – Grounds for Termination" has not been exercised.

DEALINGS IN THE H SHARES

Assuming that the Hong Kong Public Offering becomes unconditional at or before 8:00 a.m. in Hong Kong on Monday, December 18, 2023, it is expected that dealings in the Offer Shares on the Stock Exchange will commence at 9:00 a.m. on Monday, December 18, 2023.

The H Shares will be traded in board lots of 200 H Shares each and the stock code of the H Shares will be 0666.

IMPORTANT NOTICE TO INVESTORS OF HONG KONG OFFER SHARES

FULLY ELECTRONIC APPLICATION PROCESS

We have adopted a fully electronic application process for the Hong Kong Public Offering and below are the procedures for application.

This prospectus is available at the website of the Hong Kong Stock Exchange at www.hkexnews.hk under the "HKEXnews > New Listings > New Listing Information" section, and our website at www.chinarept.com.

The contents of this prospectus are identical to the prospectus as registered with the Registrar of Companies in Hong Kong pursuant to Section 342C of the Companies (Winding Up and Miscellaneous Provisions) Ordinance.

APPLICATIONS FOR THE HONG KONG OFFER SHARES

1 Who can apply

If you apply for Hong Kong Offer Shares, then you may not apply for or indicate an interest for International Offer Shares.

You can apply for Hong Kong Offer Shares if you or the person(s) for whose benefit you are applying:

- are 18 years of age or older;
- have a Hong Kong address (for the White Form eIPO service only); and
- are outside the United States (within the meaning of Regulation S), and are a person described in paragraph (h)(3) of Rule 902 of Regulation S.

Unless permitted by the Listing Rules or a waiver and/or consent has been granted by the Hong Kong Stock Exchange to us, you cannot apply for any Hong Kong Offer Shares if you or the person(s) for whose benefit you are applying for:

- are an existing beneficial owner of our Shares and/or a substantial shareholder of any of our subsidiaries;
- are director, chief executive officer or supervisor of ours and/or any of our subsidiaries;

- are a close associate of any of the above persons; or
- have been allocated or have applied for any International Offer Shares or otherwise participate in the International Offering.

2 Application Channels

The Hong Kong Public Offering period will begin at 9:00 a.m. on Friday, December 8, 2023 and end at 12:00 noon on Wednesday, December 13, 2023 (Hong Kong time).

To apply for Hong Kong Offer Shares, you may use one of the following application channels:

Application Channel	Platform	Target Investors	Application Time
White Form eIPO Service	www.eipo.com.hk	Investors who would like to receive a physical H Share certificate. Hong Kong Offer Shares successfully applied for will be allotted and issued in your own name.	From 9:00 a.m. on Friday, December 8, 2023 to 11:30 a.m., Wednesday, December 13, 2023, Hong Kong time. The latest time for completing full payment of application monies will be 12:00 noon on Wednesday, December 13, 2023, Hong Kong time.
HKSCC EIPO channel	Your broker or custodian who is an HKSCC Participant will submit an EIPO application on your behalf through HKSCC's FINI system in accordance with your instruction.	Investors who would not like to receive a physical H Share certificate. Hong Kong Offer Shares successfully applied for will be allotted and issued in the name of HKSCC Nominees, deposited directly into CCASS and credited to your designated HKSCC Participant's stock account.	Contact your broker or custodian for the earliest and latest time for giving such instructions, as this may vary by broker or custodian.

The **White Form eIPO** service and the **HKSCC EIPO** channel are facilities subject to capacity limitations and potential service interruptions and you are advised not to wait until the last day of the application period to apply for Hong Kong Offer Shares.

For those applying through the **White Form eIPO** service, once you complete payment in respect of any application instructions given by you or for your benefit through the **White Form eIPO** service to make an application for Hong Kong Offer Shares, an actual application shall be deemed to have been made. If you are a person for whose benefit the **electronic application instructions** are given, you shall be deemed to have declared that only one set of **electronic application instructions** has been given for your benefit. If you are an agent for another person, you shall be deemed to have declared that you have only given one set of **electronic application instructions** for the benefit of the person for whom you are an agent and that you are duly authorized to give those instructions as an agent.

For the avoidance of doubt, giving an application instruction under the **White Form eIPO** service more than once and obtaining different application reference numbers without effecting full payment in respect of a particular reference number will not constitute an actual application.

If you apply through the **White Form eIPO** service, you are deemed to have authorized the **White Form eIPO** Service Provider to apply on the terms and conditions in this prospectus, as supplemented and amended by the terms and conditions of the **White Form eIPO** service.

By instructing your **broker** or **custodian** to apply for the Hong Kong Offer Shares on your behalf through the **HKSCC EIPO** Channel, you (and, if you are joint applicants, each of you jointly and severally) are deemed to have instructed and authorized HKSCC to cause HKSCC Nominees (acting as nominee for the relevant HKSCC Participants) to apply for Hong Kong Offer Shares on your behalf and to do on your behalf all the things stated in this prospectus and any supplement to it.

For those applying through **HKSCC EIPO** channel, an actual application will be deemed to have been made for any application instructions given by you or for your benefit to HKSCC (in which case an application will be made by HKSCC Nominees on your behalf) provided such application instruction has not been withdrawn or otherwise invalidated before the closing time of the Hong Kong Public Offering.

HKSCC Nominees will only be acting as a nominee for you and neither HKSCC nor HKSCC Nominees shall be liable to you or any other person in respect of any actions taken by HKSCC or HKSCC Nominees on your behalf to apply for Hong Kong Offer Shares or for any breach of the terms and conditions of this prospectus.

Only one application may be made for the benefit of any person. If you are suspected of making more than one application through the **White Form eIPO** service or any other channel, all of your applications are liable to be rejected.

3 Information Required to Apply

You must provide the following information with your application:

For Individual/Joint Applicants

For Corporate Applicants

- Full name(s)² as shown on your identity document
- Identity document's issuing country or jurisdiction
- Identity document type, with order of priority:
 - i. HKID card; or
 - ii. National identification document; or
 - iii. Passport; and
- Identity document number

- Full name(s)² as shown on your identity document
- Identity document's issuing country or jurisdiction
- Identity document type, with order of priority:
 - i. LEI registration document; or
 - ii. Certificate of incorporation; or
 - iii. Business Registration Certificate; or
 - iv. Other equivalent document; and
- Identity document number

Notes:

- 1. If you are applying through the **White Form eIPO** service, you are required to provide a valid e-mail address, a contact telephone number and a Hong Kong address. You are also required to declare that the identity information provided by you follows the requirements as described in Note 2 below. In particular, where you cannot provide a HKID number, you must confirm that you do not hold a HKID card.
- 2. The applicant's full name as shown on their identity document must be used. If an applicant's identity document contains both an English and Chinese name, both English and Chinese names must be used. Otherwise, either English or Chinese names will be accepted. The order of priority of the applicant's identity document type must be strictly followed and where an individual applicant has a valid HKID card, the HKID number must be used when making an application to subscribe for shares in a public offer. Similarly for corporate applicants, a LEI number must be used if an entity has a LEI certificate.
- 3. If the applicant is a trustee, the client identification data ("CID") of the trustee, as set out above, will be required. If the applicant is an investment fund (i.e. a collective investment scheme, or CIS), the CID of the asset management company or the individual fund, as appropriate, which has opened a trading account with the **broker** will be required, as above.
- 4. The maximum number of joint applicants on FINI is capped at 4⁽¹⁾ in accordance with market practice.
- 5. If you are applying as a nominee, you must provide: (i) the full name (as shown on the identity document), the identity document's issuing country or jurisdiction, the identity document type; and (ii), the identity document number, for each of the beneficial owners or, in the case(s) of joint beneficial owners, for each joint beneficial owner. If you do not include this information, the application will be treated as being made for your benefit.

6. If you are applying as an unlisted company and (i) the principal business of that company is dealing in securities; and (ii) you exercise statutory control over that company, then the application will be treated as being for your benefit and you should provide the required information in your application as stated above.

"Unlisted company" means a company with no equity securities listed on the Stock Exchange or any other stock exchange.

"Statutory control" means you:

- control the composition of the board of directors of the company;
- control more than half of the voting power of the company; or
- hold more than half of the issued share capital of the company (not counting any part of it which
 carries no right to participate beyond a specified amount in a distribution of either profits or
 capital).
- (1) Subject to change, if the Company's Articles of Association and applicable company law prescribe a lower cap

For those applying through **HKSCC EIPO** channel, and making an application under a power of attorney, we and the Overall Coordinators, as our agent, have discretion to consider whether to accept it on any conditions we think fit, including evidence of the attorney's authority.

Failing to provide any required information may result in your application being rejected.

4 Permitted Number of Hong Kong Offer Shares for Application

Board lot size : 200 shares

Permitted Number of Hong Kong Offer Shares for application and amount payable on application/successful allotment Hong Kong Offer Shares are available for application in specified board lot sizes only. Please refer to the amount payable associated with each specified board lot size in the table below.

The maximum Offer Price is HK\$20.60 per Share.

If you are applying through the HKSCC EIPO channel, you are required to pre-fund your application based on the amount specified by your broker or custodian, as determined based on the applicable laws and regulations in Hong Kong. By instructing your broker or custodian to apply for the Hong Kong Offer Shares on your behalf through the HKSCC EIPO channel, you (and, if you are joint applicants, each of you jointly and severally) are deemed to have instructed and authorized HKSCC to cause HKSCC Nominees (acting as nominee for the relevant HKSCC Participants) to arrange payment of the final Offer Price, brokerage, SFC transaction levy, the Hong Kong Stock Exchange trading fee and the AFRC transaction levy by debiting the relevant nominee bank account at the designated bank for your broker or custodian.

If you are applying through the **White Form eIPO** service, you may refer to the table below for the amount payable for the number of Shares you have selected. You must pay the respective amount payable on application in full upon application for Hong Kong Offer Shares.

REPT BATTERO Energy Co., Ltd. (HK\$20.60 per Hong Kong Offer Share)

NUMBER OF HONG KONG OFFER SHARES THAT MAY BE APPLIED FOR AND PAYMENTS

Amount payable on application (2)	No. of Hong Kong Offer Shares applied for	Amount payable on application ⁽²⁾	No. of Hong Kong Offer Shares applied for	Amount payable on application (2)	No. of Hong Kong Offer Shares applied for	Amount payable on application (2)	No. of Hong Kong Offer Shares applied for
HK\$		HK\$		HK\$		HK\$	
31,211,626.50 41,615,502.00 52,019,377.50 62,423,253.00 72,827,128.50 83,231,004.00 93,634,879.50 104,038,755.00 120,759,863.70	1,500,000 2,000,000 2,500,000 3,000,000 4,000,000 4,500,000 5,000,000 5,803,600 ⁽¹⁾	1,664,620.08 1,872,697.59 2,080,775.10 4,161,550.20 6,242,325.30 8,323,100.40 10,403,875.50 12,484,650.60 14,565,425.70 16,646,200.80 18,726,975.90	80,000 90,000 100,000 200,000 300,000 400,000 500,000 600,000 700,000 800,000 900,000	104,038.75 124,846.51 145,654.26 166,462.01 187,269.77 208,077.51 416,155.02 624,232.54 832,310.05 1,040,387.56 1,248,465.05	5,000 6,000 7,000 8,000 9,000 10,000 20,000 30,000 40,000 50,000	4,161.55 8,323.10 12,484.65 16,646.19 20,807.75 24,969.31 29,130.85 33,292.40 37,453.96 41,615.50 62,423.25	200 400 600 800 1,000 1,200 1,400 1,600 1,800 2,000 3,000

⁽¹⁾ Maximum number of Hong Kong Offer Share you may apply for.

No application for any other number of the Hong Kong Offer Shares will be considered and any such application is liable to be rejected.

5 Multiple Applications Prohibited

You or your joint applicant(s) shall not make more than one application for your own benefit, except where you are a nominee and provide the information of the underlying investor in your application as required under the paragraph headed "- Applications for Hong Kong Offer Shares - Information Required to Apply" in this section. If you are suspected of submitting or cause to submit more than one application, all of your applications will be rejected.

⁽²⁾ The amount payable is inclusive of brokerage, SFC transaction levy, the Stock Exchange trading fee and AFRC transaction levy. If your application is successful, brokerage will be paid to the Exchange Participants (as defined in the Listing Rules) and the SFC transaction levy, the Stock Exchange trading fee and AFRC transaction levy are paid to the Stock Exchange (in the case of the SFC transaction levy, collected by the Stock Exchange on behalf of the SFC; and in the case of the AFRC transaction levy, collected by the Stock Exchange on behalf of the AFRC).

Multiple applications made either through (i) the **White Form eIPO** service, (ii) **HKSCC EIPO** channel, or (iii) both channels concurrently are prohibited and will be rejected. If you have made an application through the **White Form eIPO** service or **HKSCC EIPO** channel, you or the person(s) for whose benefit you have made the application shall not apply for any International Offer Shares.

6 Terms and conditions of an application

By applying for Hong Kong Offer Shares through the **White Form eIPO** service or **HKSCC EIPO** channel, you (or as the case may be, HKSCC Nominees will do the following things on your behalf):

- (a) undertake to execute all relevant documents and instruct and authorise us and/or the Overall Coordinators (or their agents or nominees), as our agents, to execute any documents for you and to do on your behalf all things necessary to register any Hong Kong Offer Shares allocated to you in your name or in the name of HKSCC Nominees as required by the Articles of Association, and (if you are applying through the HKSCC EIPO channel) to deposit the allotted Hong Kong Offer Shares directly into CCASS for the credit of your designated HKSCC Participant's stock account on your behalf;
- (b) confirm that you have read and understand the terms and conditions and application procedures set out in this prospectus and the designated website of the White Form eIPO Service Provider (or as the case may be, the agreement you entered into with your broker or custodian), and agree to be bound by them;
- (c) (if you are applying through the HKSCC EIPO channel) agree to the arrangements, undertakings and warranties under the participant agreement between your broker or custodian and HKSCC and observe the General Rules of HKSCC and the HKSCC Operational Procedures for giving application instructions to apply for Hong Kong Offer Shares;
- (d) confirm that you are aware of the restrictions on offers and sales of shares set out in this prospectus and they do not apply to you, or the person(s) for whose benefit you have made the application;
- (e) confirm that you have read this prospectus and have only relied on the information and representations contained in this prospectus in making your application and will not rely on any other information or representations, except those contained in any supplement to this prospectus;
- (f) agree that none of us, the Joint Sponsors, the Overall Coordinators, the Joint Global Coordinators, the Joint Bookrunners, the Joint Lead Managers, the Underwriters, the Capital Market Intermediaries, the H Share Registrar, HKSCC, any of our or their

affiliates or any of their respective directors, officers, employees, agents or advisers, or any other persons or parties involved in the Global Offering is or will be liable for any information and representations not contained in this prospectus (and any supplement to it);

- (g) agree to disclose the details of your application and your personal data and any other personal data which may be required about you and the person(s) for whose benefit you have made the application to us, the Joint Sponsors, the Overall Coordinators, the Joint Global Coordinators, the Joint Bookrunners, the Joint Lead Managers, the Underwriters, the Capital Market Intermediaries, receiving bank(s), the H Share Registrar, HKSCC, HKSCC Nominees, the Hong Kong Stock Exchange, the SFC and any other statutory regulatory or governmental bodies or otherwise as required by laws, rules or regulations, for the purposes under the paragraph headed "— Personal Data Purposes" and "— Personal Data Transfer of personal data" in this section;
- (h) agree (without prejudice to any other rights which you may have once your application (or as the case may be, HKSCC Nominees' application) has been accepted) that you will not rescind it because of an innocent misrepresentation;
- (i) agree that subject to Section 44A(6) of the Companies (Winding Up and Miscellaneous Provisions) Ordinance, any application made by you or HKSCC Nominees on your behalf cannot be revoked once it is accepted, which will be evidenced by the notification of the result of the ballot by the H Share Registrar by way of publication of the results at the time and in the manner as specified in the paragraph headed "— *Publication of Results*" in this section;
- (j) confirm that you are aware of the situations specified in the paragraph headed "- Circumstances in which You Will Not Be Allocated Hong Kong Offer Shares" in this section;
- (k) agree that your application or HKSCC Nominees' application, any acceptance of it and the resulting contract will be governed by and construed in accordance with the laws of Hong Kong;
- (l) agree to comply with the Companies Ordinance, Companies (Winding Up and Miscellaneous Provisions) Ordinance, the Articles of Association, and that neither we nor any of the Joint Sponsors, the Overall Coordinators, the Joint Global Coordinators, the Joint Bookrunners, the Joint Lead Managers, the Underwriters and the Capital Market Intermediaries will breach any law inside and/or outside Hong Kong as a result of the acceptance of your offer to purchase, or any action arising from your rights and obligations under the terms and conditions contained in this prospectus;

- (m) confirm that (a) your application or HKSCC Nominees' application on your behalf is not financed directly or indirectly by the Company, any of the directors, chief executives, substantial Shareholder(s) or existing shareholder(s) of the Company or any of its subsidiaries or any of their respective close associates; and (b) you are not accustomed or will not be accustomed to taking instructions from the Company, any of the directors, chief executives, substantial shareholder(s) or existing shareholder(s) of the Company or any of its subsidiaries or any of their respective close associates in relation to the acquisition, disposal, voting or other disposition of the Shares registered in your name or otherwise held by you;
- (n) warrant that the information you have provided is true and accurate;
- (o) confirm that you understand that we, our Directors and the Overall Coordinators will rely on your declarations and representations in deciding whether or not to make any allotment of any of the Hong Kong Offer Shares to you and that you may be prosecuted for making a false declaration;
- (p) agree to accept the Hong Kong Offer Shares applied for, or any lesser number allocated to you under the application;
- (q) declare and represent that this is the only application made and the only application intended by you to be made to benefit you or the person for whose benefit you are applying;
- (r) represent, warrant and undertake that (i) you understand that the Hong Kong Offer Shares have not been and will not be registered under the U.S. Securities Act; and (ii) you and any person for whose benefit you are applying for the Hong Kong Offer Shares are outside the United States (as defined in Regulation S) or are a person described in paragraph (h)(3) of Rule 902 of Regulation S;
- (s) undertake and confirm that you or the person(s) for whose benefit you have made the application have not applied for or taken up, or indicated an interest for, and will not apply for or take up, or indicate an interest for, any International Offer Shares nor have participated in the International Offering;
- (t) confirm that you are aware of the restrictions on the Global Offering set out in this prospectus;
- (u) (if you are making the application for your own benefit) warrant that no other application has been or will be made for your benefit by giving **electronic application instructions** to HKSCC directly or through the **White Form eIPO** service or by any one as your agent or by any other person;

- (v) (if you are making the application as an agent for the benefit of another person) warrant that: (i) no other application has been or will be made by you as agent for or for the benefit of that person or by that person or by any other person as agent for that person by giving application instructions to HKSCC; and (ii) you have due authority to give **electronic application instructions** on behalf of that other person as its agent; and
- (w) if the laws of any place outside Hong Kong apply to your application, agree and warrant that you have complied with all these laws and none of us nor any of the Joint Sponsors, the Overall Coordinators, the Joint Global Coordinators, the Joint Bookrunners, the Joint Lead Managers, the Underwriters and the Capital Market Intermediaries will breach any of these laws as a result of the acceptance of your offer to purchase, or any action arising from your rights and obligations under the terms and conditions contained in this prospectus.

PUBLICATION OF RESULTS

Results of Allocation

You can check whether you are successfully allocated any Hong Kong Offer Shares through:

Platform	Date/Time
Platform	Date/Time

Applying through White Form eIPO service or HKSCC EIPO channel:

Website

The designated results of allocation at www.iporesults.com.hk (alternatively:

www.eipo.com.hk/eIPOAllotment) with a "search by ID" function.

The full list of (i) wholly or partially successful applicants using the White Form eIPO service and HKSCC EIPO channel, and (ii) the number of Hong Kong Offer Shares conditionally allotted to them, among other things, will be displayed on the "Allotment Results" page of the White Form eIPO service at www.iporesults.com.hk (alternatively:

www.eipo.com.hk/eIPOAllotment)

The Hong Kong Stock Exchange's website at www.hkexnews.hk and our website at www.chinarept.com which will provide links to the above mentioned websites of the H Share Registrar.

No later than 11:00 p.m. on Friday, December 15, 2023 (Hong Kong time).

24 hours, from 11:00 p.m.,

Friday, December 15, 2023 to 12:00 midnight,

Thursday, December 21,

2023 (Hong Kong time).

Telephone

+852 2862 8555 – the allocation results telephone enquiry line provided by the H Share Registrar.

Between 9:00 a.m. and 6:00 p.m., from Monday, December 18, 2023 to Thursday, December 21, 2023 (Hong Kong time) on a business day.

For those applying through **HKSCC EIPO** channel, you may also check with your **broker** or **custodian** from 6:00 p.m., Thursday, December 14, 2023 (Hong Kong time).

HKSCC Participants can log into FINI and review the allotment result from 6:00 p.m., Thursday, December 14, 2023 (Hong Kong time) on a 24-hour basis and should report any discrepancies on allotments to HKSCC as soon as practicable.

Allocation Announcement

We expect to announce the results of the final Offer Price, the level of indications of interest in the Global Offering, the level of applications in the Hong Kong Public Offering and the basis of allocations of Hong Kong Offer Shares on the Hong Kong Stock Exchange's website at www.hkexnews.hk and our website at www.chinarept.com by no later than 11:00 p.m. on Friday, December 15, 2023 (Hong Kong time).

CIRCUMSTANCES IN WHICH YOU WILL NOT BE ALLOCATED HONG KONG OFFER SHARES

You should note the following situations in which no Hong Kong Offer Shares will be allocated to you or the person(s) for whose benefit you are applying for:

1. If your application is revoked:

Your application or the application made by HKSCC Nominees on your behalf may be revoked pursuant to Section 44A(6) of the Companies (Winding Up and Miscellaneous Provisions) Ordinance.

2. If we or our agents exercise discretion to reject your application:

We, the Overall Coordinators, the H Share Registrar and our/their respective agents and nominees have full discretion to reject or accept any application, or to accept only part of any application, without giving any reasons.

3. If the allocation of Hong Kong Offer Shares is void:

The allocation of Hong Kong Offer Shares will be void if the Hong Kong Stock Exchange does not grant permission to list our Shares either:

- within three weeks from the closing date of the application lists; or
- within a longer period of up to six weeks if the Hong Kong Stock Exchange notifies
 us of that longer period within three weeks of the closing date of the application
 lists.

4. If:

- you make multiple applications or suspected multiple applications. You may refer to the paragraph headed "- Applications for Hong Kong Offer Shares 5. Multiple Applications Prohibited" in this section on what constitutes multiple applications;
- your application instruction is incomplete;
- your payment (or confirmation of funds, as the case may be) is not made correctly;
- the Underwriting Agreements do not become unconditional or are terminated; or
- we or the Overall Coordinators believe that by accepting your application, we or they would violate applicable securities or other laws, rules or regulations.

5. If there is money settlement failure for allotted Shares:

Based on the arrangements between HKSCC Participants and HKSCC, HKSCC Participants will be required to hold sufficient application funds on deposit with their designated bank before balloting. After balloting of Hong Kong Offer Shares, the Receiving Bank will collect the portion of these funds required to settle each HKSCC Participant's actual Hong Kong Offer Share allotment from their designated bank.

There is a risk of money settlement failure. In the extreme event of money settlement failure by a HKSCC Participant (or its designated bank), who is acting on your behalf in settling payment for your allotted shares, HKSCC will contact the defaulting HKSCC Participant and its designated bank to determine the cause of failure and request such defaulting HKSCC Participant to rectify or procure to rectify the failure.

However, if it is determined that such settlement obligation cannot be met, the affected Hong Kong Offer Shares will be reallocated to the International Offering. Hong Kong Offer Shares applied for by you through the **broker** or **custodian** may be affected to the extent of the settlement failure. In the extreme case, you will not be allocated any Hong Kong Offer Shares due to the money settlement failure by such HKSCC Participant. None of us, the Joint Sponsors, the Overall Coordinators, the Joint Global Coordinators, the Joint Bookrunners, the Joint Lead Managers, the Underwriters, the Capital Market Intermediaries, the H Share Registrar and HKSCC is or will be liable if Hong Kong Offer Shares are not allocated to you due to the money settlement failure.

DESPATCH/COLLECTION OF H SHARE CERTIFICATES AND REFUND OF APPLICATION MONIES

You will receive one H Share certificate for all Hong Kong Offer Shares allocated to you under the Hong Kong Public Offering (except pursuant to applications made through the **HKSCC EIPO** channel where the H Share certificate will be deposited into CCASS as described below).

We will not issue: (i) temporary document of title in respect of our Shares; or (ii) receipt for sums paid on application.

H Share certificates will only become valid evidence of title at 8:00 a.m. on Monday, December 18, 2023 (Hong Kong time), provided that the Global Offering has become unconditional and the right of termination described in the section headed "Underwriting" has not been exercised. Investors who trade Shares prior to the receipt of the H Share certificates or the H Share certificates becoming valid do so entirely at their own risk.

The right is reserved to retain any H Share certificate(s) and (if applicable) any surplus application monies pending clearance of application monies.

The following sets out the relevant procedures and time:

White Form eIPO Service HKSCC EIPO channel

Despatch/collection of H Share certificate¹

For application of 1,000,000 Hong Kong Offer Shares or more Collection in person from our H
Share Registrar at Shops
1712-1716, 17th Floor,
Hopewell Centre, 183 Queen's
Road East, Wan Chai, Hong
Kong.

Time: from 9:00 a.m. to 1:00 p.m. on Monday, December 18, 2023² (Hong Kong time).

H Share certificate(s) will be issued in the name of HKSCC Nominees, deposited into CCASS and credited to your designated HKSCC Participant's stock account.

No action by you is required.

White Form eIPO Service

HKSCC EIPO channel

If you are an individual, you must not authorise any other person to collect for you. If you are a corporate applicant, your authorised representative must bear a letter of authorization from your corporation stamped with your corporation's chop.

Both individuals and authorised representatives must produce, at the time of collection, evidence of identity acceptable to the H Share Registrar.

Note: If you do not collect your H Share certificate(s) personally within the time above, it/they will be sent to the address specified in your application instructions by ordinary post at your own risk.

For application of less than 1,000,000 Hong Kong Offer Shares Your H Share certificate(s) will be sent to the address specified in your application instructions by ordinary post at your own risk.

Time: Friday, December 15 2023

Notes:

- 1. Except in the event of a tropical cyclone warning signal number 8 or above, a black rainstorm warning and/or an "extreme conditions" announcement issued after a super typhoon in force in Hong Kong in the morning on the Listing Date rendering it impossible for the relevant share certificates to be dispatched to HKSCC in a timely manner, the Company shall procure the Share Registrar to arrange for delivery of the supporting documents and share certificates in accordance with the contingency arrangements as agreed between them. You may refer to "– Severe Weather Arrangements" in this section.
- 2. As agreed with the issuer and communicated to the subscribers in the relevant subscription channel/application forms (if any).

	White Form eIPO Service	HKSCC EIPO channel								
Refund mechanism for surplus application monies paid by you										
Date	Monday, December 18, 2023	Subject to the arrangement between you and your broker or custodian.								
Responsible party	H Share Registrar	Your broker or custodian								
Application monies paid through single bank account	Any refund will be despatched to the bank account in the form of White Form e-Refund payment instructions.	Your broker or custodian will arrange refund to your designated bank account subject to the arrangement between you and it.								
Application monies paid through multiple bank accounts	Refund cheque(s) will be dispatched to the address as specified in your application instructions by ordinary post at your own risk.									

SEVERE WEATHER ARRANGEMENTS

The Opening and Closing of the Application Lists

The application lists will not open or close on Wednesday, December 13, 2023 if, there is (are):

- a tropical cyclone warning signal number 8 or above;
- a "black" rainstorm warning; and/or
- **Extreme Conditions**

(collectively, "Severe Weather Signals") in force in Hong Kong at any time between 9:00 a.m. and 12:00 noon on Wednesday, December 13, 2023.

Instead they will open between 11:45 a.m. and 12:00 noon and/or close at 12:00 noon on the next business day which does not have any of those warnings in Hong Kong in force at any time between 9:00 a.m. and 12:00 noon.

Prospective investors should be aware that a postponement of the opening/closing of the application lists may result in a delay in the listing date. Should there be any changes to the dates mentioned in the section headed "Expected Timetable" in this prospectus, an announcement will be made and published on the Hong Kong Stock Exchange's website at www.hkexnews.hk and our website at www.chinarept.com of the revised timetable.

If any of those warnings is hoisted on Friday, December 15, 2023, the H Share Registrar will make appropriate arrangements for the delivery of the H Share certificates to the CCASS Depository's service counter so that they would be available for trading on Monday, December 18, 2023.

If any of those warnings is hoisted on Monday, December 18, 2023, for physical H Share certificates of over 1,000,000 offer shares issued under your own name, you may pick them up from the H Share Registrar's office after any of those warnings is lowered or cancelled (e.g. in the afternoon of Monday, December 18, 2023 or on Tuesday, December 19, 2023).

If any of those warnings is hoisted on Friday, December 15, 2023, for physical H Share certificates of less than 1,000,000 offer shares issued under your own name, despatch will be made by ordinary post when the post office re-opens after any of those warnings is lowered or cancelled (e.g. in the afternoon of Friday, December 15, 2023 or on Monday, December 18, 2023).

Prospective investors should be aware that if they choose to receive physical H Share certificates issued in their own name, there may be a delay in receiving the H Share certificates.

ADMISSION OF OUR SHARES INTO CCASS

If the Hong Kong Stock Exchange grants the listing of, and permission to deal in, our Shares and we comply with the stock admission requirements of HKSCC, our Shares will be accepted as eligible securities by HKSCC for deposit, clearance and settlement in CCASS with effect from the Listing Date or any other date HKSCC chooses. Settlement of transactions between Exchange Participants is required to take place in CCASS on the second settlement day after any trading day.

All activities under CCASS are subject to the General Rules of HKSCC and HKSCC Operational Procedures in effect from time to time.

All necessary arrangements have been made enabling the Shares to be admitted into CCASS.

You should seek the advice of your **broker** or other professional advisor for details of the settlement arrangement as such arrangements may affect your rights and interests.

PERSONAL DATA

The following Personal Information Collection Statement applies to any personal data collected and held by us, the Joint Sponsors, the Overall Coordinators, the Joint Global Coordinators, the Joint Bookrunners, the Joint Lead Managers, the Underwriters, the Capital Market Intermediaries, the H Share Registrar and the receiving bank(s) about you in the same way as it applies to personal data about applicants other than HKSCC Nominees. This personal data may include client identifier(s) and your identification information. By giving application instructions to HKSCC, you acknowledge that you have read, understood and agree to all of the terms of the Personal Information Collection Statement below.

Personal Information Collection Statement

This Personal Information Collection Statement informs applicant for, and holder of, Hong Kong Offer Shares, of the policies and practices of ours and the H Share Registrar in relation to personal data and the Personal Data (Privacy) Ordinance (Chapter 486 of the Laws of Hong Kong).

Reasons for the collection of your personal data

It is necessary for applicants and registered holders of Hong Kong Offer Shares to ensure that personal data supplied to us or our agents and the H Share Registrar is accurate and up-to-date when applying for Hong Kong Offer Shares or transferring Hong Kong Public Shares into or out of their names or in procuring the services of the H Share Registrar.

Failure to supply the requested data or supplying inaccurate data may result in your application for the Hong Kong Offer Shares being rejected, or in the delay or the inability of us or the H Share Registrar to effect transfers or otherwise render their services. It may also prevent or delay registration or transfers of Hong Kong Offer Shares which you have successfully applied for and/or the despatch of H Share certificate(s) to which you are entitled.

It is important that applicants for and holders of Hong Kong Offer Shares inform us and the H Share Registrar immediately of any inaccuracies in the personal data supplied.

Purposes

Your personal data may be used, held, processed, and/or stored (by whatever means) for the following purposes:

- processing your application and refund cheque and White Form e-Refund payment instruction(s), where applicable, verification of compliance with the terms and application procedures set out in this prospectus and announcing results of allocation of Hong Kong Offer Shares;
- compliance with applicable laws and regulations in Hong Kong and elsewhere;

- registering new issues or transfers into or out of the names of the holders of our Shares including, where applicable, HKSCC Nominees;
- maintaining or updating our register of members;
- verifying identities of applicants for and holders of our Shares and identifying any duplicate applications for our Shares;
- facilitating Hong Kong Offer Shares balloting;
- establishing benefit entitlements of holders of our Shares, such as dividends, rights issues, bonus issues, etc.;
- distributing communications from us and our subsidiaries;
- compiling statistical information and profiles of the holder of our Shares;
- disclosing relevant information to facilitate claims on entitlements; and
- any other incidental or associated purposes relating to the above and/or to enable us and the H Share Registrar to discharge our or their obligations to applicants and holders of our Shares and/or regulators and/or any other purposes to which the applicants and holders of the Shares may from time to time agree.

Transfer of personal data

Personal data held by us and the H Share Registrar relating to the applicants for and holders of Hong Kong Offer Shares will be kept confidential, but we and the H Share Registrar may, to the extent necessary for achieving any of the above purposes, disclose, obtain or transfer (whether within or outside Hong Kong) the personal data to, from or with any of the following:

- our appointed agents such as financial advisers, receiving bank(s) and overseas principal share registrar;
- HKSCC or HKSCC Nominees, who will use the personal data and may transfer the
 personal data to the H Share Registrar for the purposes of providing its services or
 facilities or performing its functions in accordance with its rules or procedures and
 operating FINI and CCASS (including where applicants for the Hong Kong Offer
 Shares request a deposit into CCASS);
- any agents, contractors or third-party service providers who offer administrative, telecommunications, computer, payment or other services to us or the H Share Registrar in connection with their respective business operation;

- the Hong Kong Stock Exchange, the SFC and any other statutory regulatory or governmental bodies or otherwise as required by laws, rules or regulations including for the purpose of the Hong Kong Stock Exchange's administration of the Listing Rules and the SFC's performance of its statutory functions; and
- any persons or institutions with which the holders of Hong Kong Offer Shares have or propose to have dealings, such as their bankers, solicitors, accountants or stockbrokers, etc.

Retention of personal data

We and the H Share Registrar will keep the personal data of the applicants and holders of Hong Kong Offer Shares for as long as necessary to fulfil the purposes for which the personal data were collected. Personal data which is no longer required will be destroyed or dealt with in accordance with the Personal Data (Privacy) Ordinance (Chapter 486 of the Laws of Hong Kong).

Access to and correction of personal data

Applicants for and holders of Hong Kong Offer Shares have the right to ascertain whether we or the H Share Registrar hold their personal data, to obtain a copy of that data, and to correct any data that is inaccurate. We and the H Share Registrar have the right to charge a reasonable fee for the processing of such requests. All requests for access to data or correction of data should be addressed to us and the H Share Registrar, at our and their registered address disclosed in the section headed "Corporate Information" in this prospectus or as notified from time to time, for the attention of the secretary, or the H Share Registrar for the attention of the privacy compliance officer.



Ernst & Young 27/F, One Taikoo Place 979 King's Road Quarry Bay, Hong Kong 安永會計師事務所 香港鰂魚涌英皇道 979號 太古坊一座 27樓

Tel 電話: +852 2846 9888 Fax 傳真: +852 2868 4432 ey.com

ACCOUNTANTS' REPORT ON HISTORICAL FINANCIAL INFORMATION TO THE DIRECTORS OF REPT BATTERO ENERGY CO., LTD. AND MORGAN STANLEY ASIA LIMITED AND CITIC SECURITIES (HONG KONG) LIMITED

Introduction

We report on the historical financial information of REPT BATTERO Energy Co., Ltd. (the "Company") and its subsidiaries (together, the "Group") set out on pages I-5 to I-117, which comprises the consolidated statements of profit or loss and other comprehensive income, statements of changes in equity and statements of cash flows of the Group for each of the years ended 31 December 2020, 2021 and 2022, and the six months ended 30 June 2023 (the "Relevant Periods"), and the consolidated statements of financial position of the Group and the statements of financial position of the Company as at 31 December 2020, 2021 and 2022 and 30 June 2023 and material accounting policy information and other explanatory information (together, the "Historical Financial Information"). The Historical Financial Information set out on pages I-5 to I-117 forms an integral part of this report, which has been prepared for inclusion in the prospectus of the Company dated 8 December 2023 (the "Prospectus") in connection with the initial listing of the shares of the Company on the Main Board of The Stock Exchange of Hong Kong Limited (the "Stock Exchange").

Directors' responsibility for the Historical Financial Information

The directors of the Company are responsible for the preparation of the Historical Financial Information that gives a true and fair view in accordance with the basis of preparation set out in note 2.1 to the Historical Financial Information, and for such internal control as the directors determine is necessary to enable the preparation of the Historical Financial Information that is free from material misstatement, whether due to fraud or error.

Reporting accountants' responsibility

Our responsibility is to express an opinion on the Historical Financial Information and to report our opinion to you. We conducted our work in accordance with Hong Kong Standard on Investment Circular Reporting Engagements 200 Accountants' Reports on Historical Financial Information in Investment Circulars issued by the Hong Kong Institute of Certified Public Accountants ("HKICPA"). This standard requires that we comply with ethical standards and plan and perform our work to obtain reasonable assurance about whether the Historical Financial Information is free from material misstatement.

Our work involved performing procedures to obtain evidence about the amounts and disclosures in the Historical Financial Information. The procedures selected depend on the reporting accountants' judgment, including the assessment of risks of material misstatement of the Historical Financial Information, whether due to fraud or error. In making those risk assessments, the reporting accountants consider internal control relevant to the entity's preparation of the Historical Financial Information that gives a true and fair view in accordance with the basis of preparation set out in note 2.1 to the Historical Financial Information in order to design procedures that are appropriate in the circumstances, but not for the purpose of expressing an opinion on the effectiveness of the entity's internal control. Our work also included evaluating the appropriateness of accounting policies used and the reasonableness of accounting estimates made by the directors, as well as evaluating the overall presentation of the Historical Financial Information.

We believe that the evidence we have obtained is sufficient and appropriate to provide a basis for our opinion.

Opinion

In our opinion, the Historical Financial Information gives, for the purposes of the accountants' report, a true and fair view of the financial position of the Group and the Company as at 31 December 2020, 2021 and 2022 and 30 June 2023 and of the financial performance and cash flows of the Group for each of the Relevant Periods in accordance with the basis of preparation set out in note 2.1 to the Historical Financial Information.

Review of interim comparative financial information

We have reviewed the interim comparative financial information of the Group which comprises the consolidated statement of profit or loss and other comprehensive income, statement of changes in equity and statement of cash flows for the six months ended 30 June 2022 and other explanatory information (the "Interim Comparative Financial Information"). The directors of the Company are responsible for the preparation of the Interim Comparative Financial Information in accordance with the basis of preparation set out in note 2.1 to the Historical Financial Information. Our responsibility is to express a conclusion on the Interim Comparative Financial Information based on our review. We conducted our review in accordance with Hong Kong Standard on Review Engagements 2410 Review of Interim Financial Information Performed by the Independent Auditor of the Entity issued by the HKICPA. A review consists of making inquiries, primarily of persons responsible for financial and accounting matters, and applying analytical and other review procedures. A review is substantially less in scope than an audit conducted in accordance with Hong Kong Standards on Auditing and consequently does not enable us to obtain assurance that we would become aware of all significant matters that might be identified in an audit. Accordingly, we do not express an audit opinion. Based on our review, nothing has come to our attention that causes us to believe that the Interim Comparative Financial Information, for the purposes of the accountants' report, is not prepared, in all material respects, in accordance with the basis of preparation set out in note 2.1 to the Historical Financial Information.

Report on matters under the Rules Governing the Listing of Securities on the Stock Exchange and the Companies (Winding Up and Miscellaneous Provisions) Ordinance

Adjustments

In preparing the Historical Financial Information, no adjustments to the Underlying Financial Statements as defined on page I-4 have been made.

Dividends

We refer to note 11 to the Historical Financial Information which states that no dividends have been paid by the Company in respect of the Relevant Periods.

Ernst & Young

Certified Public Accountants Hong Kong 8 December 2023

I. HISTORICAL FINANCIAL INFORMATION

Preparation of Historical Financial Information

Set out below is the Historical Financial Information which forms an integral part of this accountants' report.

The financial statements of the Group for the Relevant Periods, on which the Historical Financial Information is based, were audited by Ernst & Young in accordance with Hong Kong Standards on Auditing issued by the HKICPA (the "Underlying Financial Statements").

The Historical Financial Information is presented in Renminbi ("RMB") and all values are rounded to the nearest thousand (RMB'000) except when otherwise indicated.

The Board refers to the board of Directors.

CONSOLIDATED STATEMENTS OF PROFIT OR LOSS AND OTHER COMPREHENSIVE INCOME

		Year ei	nded 31 Dece	Six months ended 30 June		
	Notes	2020	2021	2022	2022	2023
		RMB'000	RMB'000	RMB'000	RMB'000 (unaudited)	RMB'000
REVENUE Cost of Sales	5	906,986 (795,888)	2,109,144 (2,434,024)	14,647,778 (13,559,490)	4,016,575 (4,157,865)	6,594,794 (6,327,560)
Gross profit/(loss) Other income and gains Selling and distribution expenses Administrative expenses Research and development costs Impairment losses on	5	111,098 12,307 (34,036) (34,007) (72,716)	(324,880) 35,323 (72,346) (160,612) (245,558)	1,088,288 167,818 (320,795) (346,787) (767,685)	(141,290) 23,976 (98,897) (151,759) (257,142)	267,234 85,990 (157,715) (239,655) (505,246)
financial and contract assets, net Other expenses Finance costs	7	(1,951) (11,199) (22,775)	(1,585) (1,892) (32,659)	(81,050) (75) (188,925)	(2,182) - (78,178)	(249,102) (5,817) (113,114)
Share of profits and losses of joint ventures				(1,587)		(681)
LOSS BEFORE TAX Income tax expense	6 10	(53,279)	(804,209)	(450,798) (25)	(705,472)	(918,106) (1,628)
LOSS FOR THE YEAR/PERIOD		(53,279)	(804,209)	(450,823)	(705,472)	(919,734)
Attributable to: Owners of the parent Non-controlling interests		(40,843) (12,436)	(717,227) (86,982)	(354,121) (96,702)	(609,030) (96,442)	(710,215) (209,519)
		(53,279)	(804,209)	(450,823)	(705,472)	(919,734)
TOTAL COMPREHENSIVE INCOME FOR THE YEAR/PERIOD		(53,279)	(804,209)	(450,823)	(705,472)	(919,734)
Attributable to: Owners of the parent Non-controlling interests		(40,843) (12,436)	(717,227) (86,982)	(354,121) (96,702)	(609,030) (96,442)	(710,215) (209,519)
		(53,279)	(804,209)	(450,823)	(705,472)	(919,734)
LOSS PER SHARE ATTRIBUTABLE TO ORDINARY EQUITY HOLDERS OF THE PARENT Basic and diluted - For loss for the						
year/period (RMB)	12	(0.14)	(1.08)	(0.20)	(0.40)	(0.33)

CONSOLIDATED STATEMENTS OF FINANCIAL POSITION

		As	As at 30 June		
	Notes	2020	2021 2022		2023
		RMB'000	RMB'000	RMB'000	RMB'000
NON-CURRENT ASSETS					
Property, plant and					
equipment	13	1,290,089	4,240,292	8,743,370	11,922,379
Right-of-use assets	14	107,342	291,801	489,054	737,330
Other intangible assets	15	6,692	10,295	28,777	34,826
Investments in joint ventures Prepayments, other receivables and other	16	_	_	132,391	168,933
assets	17	94,210	606,688	607,225	1,547,842
Equity investments designated at fair value through other					
comprehensive income	18	_	_	_	10,000
Due from related parties	38	1,880	1,887	1,887	2,333
Total non-current assets		1,500,213	5,150,963	10,002,704	14,423,643
CURRENT ASSETS					
Inventories	19	244,570	720,654	3,245,649	3,028,454
Trade and bills receivables	20	611,826	1,053,510	4,194,057	3,553,114
Contract assets Prepayments, other receivables and other	21	6,686	20,935	113,426	166,995
assets	17	36,959	639,139	717,908	437,134
Financial assets at fair value	1,	30,737	000,100	, 17,500	137,131
through profit or loss	22	50,454	_	17,186	116,959
Due from related parties	38	17,219	41,604	1,405,883	763,802
Restricted cash	23	40,850	817,327	1,843,528	1,857,888
Cash and cash equivalents	23	146,430	580,507	4,901,062	4,021,452
Total current assets		1,154,994	3,873,676	16,438,699	13,945,798
CURRENT LIABILITIES					
Trade and bills payables	24	586,609	1,660,312	6,773,324	5,902,947
Other payables and accruals	25	208,521	1,196,526	2,787,628	3,663,832
Contract liabilities Interest-bearing bank and	26	8,855	158,538	184,408	303,411
other borrowings	27	173,205	367,136	465,209	843,396
Lease liabilities	14	6,464	8,760	9,616	11,239
Deferred government grants	28	3,904	6,389	13,355	22,707
Due to related parties Tax payable	38	1,132,459	3,029,579	117,383 25	55,184
Provisions	29	2,139	2,804	48,534	86,302
Total current liabilities		2,122,156	6,430,044	10,399,482	10,889,018

		As	at 31 Decem	ber	As at 30 June
	Notes	2020	2021	2022	2023
		RMB'000	RMB'000	RMB'000	RMB'000
NET CURRENT (LIABILITIES)/ASSETS		(967,162)	(2,556,368)	6,039,217	3,056,780
TOTAL ASSETS LESS CURRENT LIABILITIES		533,051	2,594,595	16,041,921	17,480,423
NON-CURRENT LIABILITIES Interest-bearing bank and					
other borrowings	27	108,000	211,440	4,185,965	6,291,516
Lease liabilities	14	37,615	32,825	25,828	21,737
Deferred government grants	28	39,733	60,296	155,012	268,223
Provisions	29	18,590	47,154	223,543	253,981
Due to related parties	38				36,000
Total non-current liabilities		203,938	351,715	4,590,348	6,871,457
Net assets		329,113	2,242,880	11,451,573	10,608,966
EQUITY Equity attributable to owners of the parent					
Paid-in capital/share capital	30	300,000	1,463,415	2,160,804	2,160,804
(Deficits)/reserves	31	(71,648)	565,576	8,588,143	7,955,055
Non-controlling interests		228,352 100,761	2,028,991 213,889	10,748,947 702,626	10,115,859 493,107
Total equity		329,113	2,242,880	11,451,573	10,608,966

CONSOLIDATED STATEMENTS OF CHANGES IN EQUITY

Year ended 31 December 2020

	Attributable to owners of the parent						
	Notes	Paid-in capital	Merger reserve*	Accumulated losses*	Total	Non- controlling interests	Total equity
		RMB'000	RMB'000	RMB'000	RMB'000	RMB'000	RMB'000
At 1 January 2020 Loss for the year		300,000		(148,622) (40,843)	151,378 (40,843)	(12,436)	151,378 (53,279)
Total comprehensive income for the year Business combination under		-	-	(40,843)	(40,843)	(12,436)	(53,279)
common control	31(ii)		117,817		117,817	113,197	231,014
At 31 December 2020		300,000	117,817	(189,465)	228,352	100,761	329,113

Year ended 31 December 2021

Attributable to owners of the parent

					Share			Non-	
		Paid-in	Capital	Merger	incentive	Accumulated		controlling	Total
	Notes	capital	reserve*	reserve*	reserve*	losses*	Total	interests	equity
		RMB'000	RMB'000	RMB'000	RMB'000	RMB'000	RMB'000	RMB'000	RMB'000
At 1 January 2021		300,000	_	117,817	-	(189,465)	228,352	100,761	329,113
Loss for the year						(717,227)	(717,227)	(86,982)	(804,209)
Total comprehensive									
income for the year	r	_	_	_	-	(717,227)	(717,227)	(86,982)	(804,209)
Contribution from shareholders	30(a)	1,163,415	1,451,585	_	_	_	2,615,000	_	2,615,000
Business combination	' '	1,103,113	1, 13 1,3 03				2,013,000		2,013,000
under common control	31(ii)	_	(774)	(117,817)	_	_	(118,591)	(64,941)	(183,532)
Contribution from	31(11)		(774)	(117,017)			(110,371)	(04,741)	(103,332)
non-controlling	21(::)							242.000	242.000
interests Acquisition of	31(ii)	_	_	_	_	_	_	243,900	243,900
non-controlling									
interests	31(i)(a)	-	(21,151)	_	-	-	(21,151)	21,151	-
Share incentive									
plan expense	32				42,608		42,608		42,608
At 31 December 2021	1	1,463,415	1,429,660		42,608	(906,692)	2,028,991	213,889	2,242,880

Year ended 31 December 2022

	Notes	Paid-in capital/ share capital	Capital	Share incentive reserve*	Accumulated losses*	Total	Non- controlling interests	Total equity
		RMB'000	RMB'000	RMB'000	RMB'000	RMB'000	RMB'000	RMB'000
At 1 January 2022 Loss for the year		1,463,415	1,429,660	42,608	(906,692) (354,121)	2,028,991 (354,121)	213,889 (96,702)	2,242,880 (450,823)
Total comprehensive income for the year		-	-	-	(354,121)	(354,121)	(96,702)	(450,823)
Contribution from shareholders	<i>30(c)</i>	697,389	8,243,390	-	_	8,940,779	-	8,940,779
Contribution from non-controlling interests Acquisition of	33	-	-	-	-	-	588,000	588,000
non-controlling interests Conversion into	31(i)(b)	-	(339)	_	-	(339)	(2,561)	(2,900)
a joint stock company Share incentive plan expense	30(b) 32	_ 	(736,366)	133,637	736,366	133,637		133,637
At 31 December 2022		2,160,804	8,936,345	176,245	(524,447)	10,748,947	702,626	11,451,573

4,843,534

702,886

Six months ended 30 June 2022 (unaudited)

Attributable to owners of the parent Paid-in Share Noncapital/ Capital incentive Accumulated controlling **Total** share capital losses* Total interests Notes reserve* reserve equity RMB'000 RMB'000 RMB'000 RMB'000 RMB'000 RMB'000 RMB'000 At 1 January 2022 (audited) 1,463,415 1,429,660 42,608 (906,692)2.028.991 213,889 2,242,880 (96,442) Loss for the period (609,030)(609,030)(705,472)Total comprehensive income for the year (609,030)(609,030)(96,442) (705,472)Contribution from shareholders 30(c)300,461 3,059,539 3,360,000 3,360,000 Contribution from noncontrolling interests 33 588,000 588,000 Acquisition of noncontrolling interests 31(i)(b)(339)(339)(2,561)(2,900)Conversion into a joint stock company 30(b)(736,366)736,366 Share incentive plan expense 32 63,912 63,912 63,912

1,763,876

3,752,494

106,520

(779,356)

Six months ended 30 June 2023

At 30 June 2022 (unaudited)

Attributable to owners of the parent Share Non-Capital incentive Accumulated controlling **Total** Notes Share capital reserve* reserve* losses* **Total** interests equity RMB'000 RMB'000 RMB'000 RMB'000 RMB'000 RMB'000 RMB'000 At 1 January 2023 2,160,804 8,936,345 176,245 (524,447)10,748,947 702,626 11,451,573 Loss for the period (710,215)(710,215)(209,519)(919,734)Total comprehensive income (710,215)for the period (710,215)(209,519)(919,734)Share incentive plan expense 32 77,127 77,127 77,127 At 30 June 2023 2.160.804 8.936.345 493,107 10,608,966 253.372 (1,234,662)10,115,859

^{*} These accounts comprise the consolidated (deficits)/reserves of RMB(71,648,000), RMB565,576,000, RMB8,588,143,000 and RMB7,955,055,000 in the consolidated statements of financial position as at 31 December 2020, 2021 and 2022 and 30 June 2023, respectively.

CONSOLIDATED STATEMENTS OF CASH FLOWS

		Year ei	nded 31 Decer	nber	Six months 30 Ju	
	Notes	2020	2021	2022	2022	2023
	110105	RMB'000	RMB'000	RMB'000	RMB'000 (unaudited)	RMB'000
CASH FLOWS FROM OPERATING ACTIVITIES		(52.270)	(904.200)	(450.700)	(705 472)	(010 100)
Loss before tax Adjustments for reconcile loss before tax to net cash flows:		(53,279)	(804,209)	(450,798)	(705,472)	(918,106)
Finance costs Disposal of items of property,	7	22,775	32,659	188,925	78,178	113,114
plant and equipment Share of profits and losses of joint ventures	13	_	_	1,587	_	92 681
Interest income Fair value loss/(gain) on financial assets at fair value through	6	(2,523)	(9,211)	(96,071)	(14,093)	(67,166)
profit or loss Depreciation of property, plant and		193	453	(2,186)	_	3,515
equipment Depreciation of right-of-use assets Amortization of other intangible	13 14	69,557 19,103	151,094 12,597	490,755 16,809	158,362 8,001	405,303 10,526
assets Amortization of deferred	15	781	2,680	6,716	2,153	4,690
government grants Provision for impairment of trade	28	(2,098)	(4,032)	(8,939)	(3,422)	(8,745)
receivables, net Provision for impairment of	20	1,951	1,585	81,050	2,182	247,075
contract assets, net Provision for product warranty, net (Reversal of)/provision for	21 29	20,060	36,653	239,078	68,419	2,027 88,946
impairment of inventories Exchange loss/(gain), net Share incentive expense	19	(16,440) 1,499 ———————————————————————————————————	82,620 (4,939) 42,608	(24,786) (11,962) 133,637	118,481 (3,230) 63,912	264,692 (2,397) 77,127
		61,579	(459,442)	563,819	(226,529)	221,374
(Increase)/decrease in trade and bills receivables (Increase)/decrease in prepayments and other receivables and other		(517,702)	(443,159)	(3,210,758)	(1,161,197)	338,272
assets Decrease/(increase) in amounts due		(54,668)	(1,093,675)	125,312	(194,164)	67,557
from related parties Increase/(decrease) in amounts due to		20,095	(24,392)	(1,364,279)	(99,992)	641,635
related parties Increase in inventories Increase/(decrease) in trade and bills		360,415 (85,903)	(40,434) (558,704)	(308,028) (2,498,187)	3,968 (1,371,048)	(14,670) (44,720)
payables Increase/(decrease) in other payables		385,958	1,073,159	5,113,012	2,226,102	(870,377)
and accruals Decrease in provision Increase in contract liabilities Increase in restricted cash		42,750 (3,151) 5,494 (40,842)	214,360 (7,424) 149,683 (776,477)	269,855 (16,959) 25,870 (1,026,201)	191,609 (1,366) 230,408 (1,363,079)	(36,643) (20,740) 119,003 (14,360)

		Year e	nded 31 Decer	nber	Six month 30 Ju	
	Notes	2020	2021	2022	2022	2023
		RMB'000	RMB'000	RMB'000	RMB'000 (unaudited)	RMB'000
Cash flows generated from/(used in) operating activities		174,025	(1,966,505)	(2,326,544)	(1,765,288)	386,331
Interest received		2,523	9,211	96,071	14,093	67,166
Net cash flows generated from/(used in) operating activities		176,548	(1,957,294)	(2,230,473)	(1,751,195)	453,497
CASH FLOWS FROM INVESTING ACTIVITIES Purchases of items of property, plant and equipment Proceeds from disposal of items of property, plant and equipment Purchase of right-of-use assets Purchase of other intangible assets Receipt of government grants for property, plant and equipment Acquisition of subsidiaries Investments in joint ventures Purchases of non-controlling interests Acquisition of subsidiaries under common control Purchase of financial assets at fair value through profit or loss Proceeds from disposal of financial assets at fair value through profit or loss	28 34 31	(727,815) - (6,948) 14,929 (100,710) 131,170	(2,362,742) 1,588 (154,615) (6,283) 27,080 (32,722) - (443,256) (147,600) 197,600	(3,713,042) (245,142) (25,198) 110,621 (91,070) (2,900) - (1,182,814) 1,167,814	(1,819,894)	(3,615,029) (256,124) (10,739) 131,308 (48,930) - (115,000)
Net cash flows used in investing activities		(689,374)	(2,920,950)	(3,981,731)	(1,794,850)	(3,902,802)

		Year ended 31 December Six months ended 30 June				
	Notes	2020	2021	2022	2022	2023
		RMB'000	RMB'000	RMB'000	RMB'000 (unaudited)	RMB'000
CASH FLOWS FROM FINANCING ACTIVITIES						
Proceeds from contribution from shareholders		_	2,615,000	8,940,779	2,900,000	_
Proceeds from contribution from original shareholders of subsidiaries acquired under						
common control Contribution from non-controlling		231,014	259,724	-	_	-
interests		_	243,900	310,000	_	218,000
New bank loans		100,793	538,069	5,290,865	3,075,443	2,808,146
New loans from related parties		463,836	5,269,504	2,184,232	2,126,496	, , , ₋
Repayment of bank loans		_	(240,953)	(1,190,442)	(394,180)	(325,560)
Repayment of loans from related						
parties		(134,906)	(3,342,437)	(4,837,929)	(2,953,870)	(2,599)
Interest paid		(11,808)	(19,931)	(135,124)	(16,781)	(111,152)
Payment of listing expenses		_	(3,226)	(19,109)	(6,203)	(10,713)
Principal portion of lease payments		(12,151)	(10,174)	(9,822)	(4,842)	(5,146)
Interest paid for lease payment		(5,581)	(1,986)	(1,814)	(935)	(810)
Net cash flows generated from						
financing activities		631,197	5,307,490	10,531,636	4,725,128	2,570,166
NET INCREASE/(DECREASE) IN CASH AND CASH		110 271	420.246	4 210 422	1 170 002	(970-120)
EQUIVALENTS Cash and cash equivalents at		118,371	429,246	4,319,432	1,179,083	(879,139)
beginning of year/period Effect of foreign exchange rate		30,064	146,430	580,507	580,507	4,901,062
changes, net		(2,005)	4,831	1,123	3,230	(471)
CASH AND CASH						
EQUIVALENTS AT END OF YEAR/PERIOD		146,430	580,507	4,901,062	1,762,820	4,021,452
ANALYSIS OF BALANCES OF CASH AND CASH EQUIVALENTS Cash and cash equivalents as stated						
in the statement of financial position	23	146,430	580,507	4,901,062	1,762,820	4,021,452
Cash and cash equivalents as stated in the statement of cash flows		146,430	580,507	4,901,062	1,762,820	4,021,452

STATEMENTS OF FINANCIAL POSITION OF THE COMPANY

		As	As at 30 June		
	Notes	2020	2021	2022	2023
		RMB'000	RMB'000	RMB'000	RMB'000
NON GURDENIA AGREGA					
NON-CURRENT ASSETS	1.2	1 212 420	2 004 012	4.750.570	4 975 922
Property, plant and equipment	13	1,212,429	3,084,012	4,758,579	4,875,923
Right-of-use assets	14	73,302	110,714	239,738	237,724
Other intangible assets	15 16	6,135	6,352	17,765	19,591
Investments in joint ventures Investments in subsidiaries	10 1	7,510	692 509	132,391	168,933
	1	7,310	682,598	1,667,845	2,630,637
Prepayments, other receivables and other assets	17	29 625	195 066	30,569	22 014
Equity investments designated at fair	1/	38,625	185,966	30,309	23,914
value through other	10				10.000
comprehensive income	18	102	110	110	10,000
Due from related parties	38	103	110	110	110
Total non-current assets		1,338,104	4,069,752	6,846,997	7,966,832
CURRENT ASSETS					
Inventories	19	239,342	680,702	2,158,919	1,973,405
Trade and bills receivables	20	609,863	1,050,738	3,719,742	2,694,168
Contract assets	21	6,686	20,920	75,622	130,601
Prepayments, other receivables and					
other assets	17	24,575	371,655	239,067	121,963
Financial assets at fair value through					
profit or loss	22	50,454	_	17,186	116,959
Due from related parties	38	24,446	37,346	2,721,078	3,692,043
Restricted cash	23	13,090	442,790	1,146,022	1,077,724
Cash and cash equivalents	23	3,495	523,573	4,554,868	3,515,273
Total current assets		971,951	3,127,724	14,632,504	13,322,136
CURRENT LIABILITIES					
CURRENT LIABILITIES	2.4	550.260	1 25 4 022	4.067.220	2.051.002
Trade and bills payables	24	559,360	1,254,832	4,867,228	3,951,992
Other payables and accruals	25	176,891	769,963	1,416,363	1,456,627
Contract liabilities	26	8,855	155,156	137,504	113,299
Interest-bearing bank and other	27	172 205	267 126	162 127	100 550
borrowings Lease liabilities	27	173,205	367,136	463,437	489,559
	14 28	896	1,459	1,990	3,125
Deferred government grants Due to related parties	28 38	3,904 1,083,529	6,389	10,365 398,431	10,720 895,864
Provisions	29	2,139	2,137,250 2,744	42,719	78,898
FIOVISIONS	29	2,139		42,719	
Total current liabilities		2,008,779	4,694,929	7,338,037	7,000,084
NET CURRENT					
(LIABILITIES)/ASSETS		(1,036,828)	(1,567,205)	7,294,467	6,322,052
TOTAL ACCEDE LEGG CURRENT					
TOTAL ASSETS LESS CURRENT LIABILITIES		301,276	2,502,547	14,141,464	14,288,884
DIADILITIES		301,270			17,200,004

		As	As at 30 June		
	Notes	2020	2021	2022	2023
		RMB'000	RMB'000	RMB'000	RMB'000
NON-CURRENT LIABILITIES					
Interest-bearing bank and other					
borrowings	27	108,000	211,440	2,701,689	2,851,343
Lease liabilities	14	6,341	8,315	8,834	8,130
Deferred government grants	28	39,733	60,296	99,880	136,301
Due to related parties	38	_	_	_	36,000
Provisions	29	18,590	46,761	205,097	224,462
Total non-current liabilities		172,664	326,812	3,015,500	3,256,236
Net assets		128,612	2,175,735	11,125,964	11,032,648
EQUITY					
Paid-in capital/share capital	30	300,000	1,463,415	2,160,804	2,160,804
(Deficits)/reserves	30	(171,388)	712,320	8,965,160	8,871,844
(Deficies)/Teserves		(1/1,300)		0,903,100	0,0/1,044
Total equity		128,612	2,175,735	11,125,964	11,032,648

Dorgantage of

II. NOTES TO THE HISTORICAL FINANCIAL INFORMATION

1. CORPORATE AND GROUP INFORMATION

REPT BATTERO Energy Co., Ltd. (the "Company", formerly known as "REPT Energy Co., Ltd.") was a limited liability company incorporated in the People's Republic of China (the "PRC") on 25 October 2017 by Mr. Yu Zhaoyu (余招宇), Mr. Liu Si (劉思), Mr. Bao Zheng (包正), Mr. Jiang Sen (姜森), Irestal (Shanghai) Stainless Pipe Co., Ltd.* ("瑞思拓(上海)不銹鋼管有限公司") ("Irestal"), Zhejiang Tsingshan Enterprise Management Co., Ltd.* ("浙江青山企業管理有限公司"), Ruipu Technology Group Co., Ltd.* ("瑞浦科技集團有限公司"). The registered office of the Company is located at Room A205, Building C, No. 205, Binhai 6th Road, Jinhai 2nd Road, Konggang New District, Longwan District, Wenzhou, Zhejiang Province.

During the Relevant Periods, the Company and its subsidiaries (together, the "Group") are principally engaged in the R&D, manufacturing and sales of lithium-ion battery products.

As at the date of this report, the Company had direct and indirect interests in its subsidiaries, all of which are private limited liability companies, the particulars of which are set out below:

		Place and date of incorporation	Registered	Percentage of equity attributable to the Company		Principal	
Name	Notes		paid-in capital	Direct	Indirect	activities	
BatteroTech Corporation Limited* ("上海蘭鈞新能源科技有限公司") ("BatteroTech Shanghai")	(a)	Shanghai 23 July 2020	RMB1,000,000,000	71%	-	Battery R&D, production and sales	
BatteroTech Co., Ltd.* ("蘭鈞新能源科技有限公司") ("BatteroTech Jiashan")	(b)	Zhejiang 9 December 2020	RMB820,000,000	-	71%	Battery R&D, production and sales	
Wuhan BatteroTech Corporation Limited* ("武漢蘭鈞新能源科技有 限公司") ("BatteroTech Wuhan")	(c)	Hubei 20 August 2019	RMB50,000,000	-	71%	Battery R&D	
Shanghai REPT Qingchuang New Energy Co., Ltd.* ("上海瑞 浦青創新能源有限公司") ("REPT Qingchuang")	(d)	Shanghai 2 January 2018	RMB10,000,000	100%	-	Battery R&D	
Guangdong REPT BATTERO Energy Co., Ltd.* ("廣東瑞浦蘭鈞 能源有限公司") ("Guangdong REPT BATTERO")	(e)	Guangdong 27 July 2021	RMB350,000,000	80%	20%	Battery production and sales	
Zhejiang Ruixu Technology Co., Ltd.* ("浙江瑞旭科技有限公司") ("Zhejiang Ruixu")	(f)	Zhejiang 6 December 2019	RMB1,010,000	100%	-	Battery sales	
Wenzhou Xinke Technology Co., Ltd.* ("溫州芯殼科技有限公司") ("Wenzhou Xinke")	(g)	Zhejiang 24 April 2020	RMB1,000,000	-	100%	Aluminum shell processing and machining	
Wenzhou Qianshi Mining Technology Partnership (Limited Partnership)* ("溫州乾石礦業科技合夥企業(有 限合夥)") ("Wenzhou Qianshi")	(h)	Zhejiang 15 November 2021	RMB100,000,000	-	99.99%	Shareholding platform	
Zhejiang Ruiyuan Technology Co., Ltd. * ("浙江瑞園科技有限公司") ("Zhejiang Ruiyuan")	(i)	Zhejiang 6 June 2022	RMB100,000,000	100%	-	Shareholding platform	

Name		Place and date of incorporation	Registered paid-in capital	Percentage of equity attributable to the Company		Principal
	Notes			Direct	Indirect	activities
REPT SAIC EV Battery Co., Ltd. * ("瑞浦賽克動力電池有限公司") ("REPT SAIC")	<i>(j)</i>	Guangxi 15 April 2022	RMB1,200,000,000	51%	-	Battery production and sales
Chongqing REPT BATTERO Energy Co., Ltd.* ("重慶瑞浦蘭鈞能源有限公司") ("Chongqing REPT BATTERO")	(k)	Chongqing 1 March 2023	RMB800,000,000	100%	-	Battery production and sales
BatteroTech (Jiaxing) Co., Ltd.* ("嘉興蘭鈞科技有限公司") ("BatteroTech Jiaxing")	(1)	Zhejiang 11 April 2023	RMB1,000,000,000	-	71%	Battery research and development, production and sales

- (a) BatteroTech Shanghai is registered as a limited liability company under PRC law. The statutory financial statements for the years ended 31 December 2020, 2021 and 2022, prepared under PRC Generally Accepted Accounting Principles ("PRC GAAP") were audited by Zhejiang South Audit Group Co., Ltd., certified public accountants registered in the PRC.
- (b) BatteroTech Jiashan is registered as a limited liability company under PRC law. The statutory financial statements for the year ended 31 December 2021 and 2022, prepared under PRC GAAP were audited by Zhejiang South Audit Group Co., Ltd., certified public accountants registered in the PRC.
- (c) BatteroTech Wuhan is registered as a limited liability company under PRC law. No audited financial statements have been prepared for this entity for the years ended 31 December 2020, 2021 and 2022, as the entity was not subject to any statutory audit requirements under the relevant rules and regulations in its jurisdiction of incorporation.
- (d) REPT Qingchuang is registered as a limited liability company under PRC law. No audited financial statements have been prepared for this entity for the years ended 31 December 2020 and 2021, as the entity was not subject to any statutory audit requirements under the relevant rules and regulations in its jurisdiction of incorporation. The statutory financial statements for the year ended 31 December 2022, prepared under PRC GAAP was audited by Zhejiang South Audit Group Co., Ltd., certified public accountants registered in the PRC.
- (e) Guangdong REPT BATTERO is registered as a limited liability company under PRC law. No audited financial statements have been prepared for this entity for the year ended 31 December 2021, as the entity was not subject to any statutory audit requirements under the relevant rules and regulations in its jurisdiction of incorporation. The statutory financial statements for the year ended 31 December 2022, prepared under PRC GAAP was audited by Zhejiang South Audit Group Co., Ltd., certified public accountants registered in the PRC
- (f) Zhejiang Ruixu is registered as a limited liability company under PRC law. No audited financial statements have been prepared for this entity for the years ended 31 December 2020, 2021 and 2022, as the entity was not subject to any statutory audit requirements under the relevant rules and regulations in its jurisdiction of incorporation.
- (g) Wenzhou Xinke is registered as a limited liability company under PRC law. No audited financial statements have been prepared for this entity for the years ended 31 December 2020, 2021 and 2022, as the entity was not subject to any statutory audit requirements under the relevant rules and regulations in its jurisdiction of incorporation.

- (h) Wenzhou Qianshi is registered as a limited liability company under PRC law. No audited financial statements have been prepared for this entity for the years ended 31 December 2021 and 2022, as the entity was not subject to any statutory audit requirements under the relevant rules and regulations in its jurisdiction of incorporation.
- (i) Zhejiang Ruiyuan is registered as a limited liability company under PRC law. No audited financial statements have been prepared for this entity for the period ended 31 December 2022, as the entity was not subject to any statutory audit requirements under the relevant rules and regulations in its jurisdiction of incorporation.
- (j) REPT SAIC is registered as a limited liability company under PRC law. The statutory financial statements for the year ended 31 December 2022, prepared under PRC GAAP was audited by Zhejiang South Audit Group Co., Ltd., certified public accountants registered in the PRC.
- (k) Chongqing REPT BATTERO is registered as a limited liability company under PRC law. No audited financial statements have been prepared for this entity since its incorporation.
- (1) BatteroTech Jiaxing is registered as a limited liability company under PRC law. No audited financial statements have been prepared for this entity since its incorporation.

The Group was ultimately controlled by Mr. Xiang Guangda.

The following table illustrates the details of investments in subsidiaries of the Company:

	As at 31 December				
	2020	2021	2022	2023	
	RMB'000	RMB'000	RMB'000	RMB'000	
REPT Qingchuang	6,500	7,500	10,000	10,000	
Zhejiang Ruixu	1,010	1,010	1,010	1,010	
BatteroTech Shanghai	_	668,988	695,287	708,129	
Guangdong REPT BATTERO	_	5,100	279,498	399,498	
REPT SAIC	_	_	612,000	612,000	
Zhejiang Ruiyuan	_	_	70,050	100,000	
Chongqing REPT BATTERO				800,000	
	7,510	682,598	1,667,845	2,630,637	

^{*} The English names of these companies registered in the PRC represent the translated names of these companies as no English names have been registered.

2.1 BASIS OF PREPARATION

The Historical Financial Information has been prepared in accordance with International Financial Reporting Standards ("IFRSs"), which comprise all standards and interpretations approved by the International Accounting Standards Board. All IFRSs effective for the accounting period commencing from 1 January 2023, together with the relevant transitional provisions, have been early adopted by the Group in the preparation of the Historical Financial Information throughout the Relevant Periods.

The Historical Financial Information has been prepared under the historical cost convention, except for wealth management products, bills receivables classified as the financial assets at fair value through other comprehensive income and equity investments designated at fair value through other comprehensive income which have been measured at fair value.

Basis of consolidation

The Historical Financial Information includes the financial statements of the Company and its subsidiaries for Relevant Periods. A subsidiary is an entity (including a structured entity), directly or indirectly, controlled by the Company. Control is achieved when the Group is exposed, or has rights, to variable returns from its involvement with the investee and has the ability to affect those returns through its power over the investee (i.e., existing rights that give the Group the current ability to direct the relevant activities of the investee).

Generally, there is a presumption that a majority of voting rights results in control. When the Company has, directly or indirectly, less than a majority of the voting or similar rights of an investee, the Group considers all relevant facts and circumstances in assessing whether it has power over an investee, including:

- (a) the contractual arrangement with the other vote holders of the investee;
- (b) rights arising from other contractual arrangements; and
- (c) the Group's voting rights and potential voting rights.

The financial statements of the subsidiaries are prepared for the same relevant periods as the Company, using consistent accounting policies. The results of subsidiaries are consolidated from the date on which the Group obtains control, and continue to be consolidated until the date that such control ceases.

Profit or loss and each component of other comprehensive income are attributed to the owners of the parent of the Group and to the non-controlling interests, even if this results in the non-controlling interests having a deficit balance. All intra-group assets and liabilities, equity, income, expenses and cash flows relating to transactions between members of the Group are eliminated in full on consolidation.

The Group reassesses whether or not it controls an investee if facts and circumstances indicate that there are changes to one or more of the three elements of control described above. A change in the ownership interest of a subsidiary, without a loss of control, is accounted for as an equity transaction.

If the Group loses control over a subsidiary, it derecognises (i) the assets (including goodwill) and liabilities of the subsidiary, (ii) the carrying amount of any non-controlling interest and (iii) the cumulative translation differences recorded in equity; and recognizes (i) the fair value of the consideration received, (ii) the fair value of any investment retained and (iii) any resulting surplus or deficit in profit or loss. The Group's share of components previously recognized in other comprehensive income is reclassified to profit or loss or retained profits, as appropriate, on the same basis as would be required if the Group had directly disposed of the related assets or liabilities.

2.2 ISSUED BUT NOT YET EFFECTIVE INTERNATIONAL FINANCIAL REPORTING STANDARDS

The Group has not applied the following new and revised IFRSs, that have been issued but are not yet effective, in the Historical Financial Information.

Amendments to IFRS 10 and IAS 28 (2011)

Amendments to IFRS 16

Amendments to IAS 1

Amendments to IAS 7 and IFRS 7

- Effective for annual periods beginning on or after 1 January 2024
- No mandatory effective date yet determined but available for adoption
- As a consequence of the 2022 Amendments, the effective date of the 2020 Amendments was deferred to annual periods beginning on or after 1 January 2024

The Group is in the process of making an assessment of the impact of these new and revised IFRSs upon initial application. So far, the Group considers that these new and revised IFRSs may result in changes in accounting policies but are unlikely to have a significant impact on the Group's financial performance and financial position.

2.3 MATERIAL ACCOUNTING POLICY INFORMATION

Investments in associates and joint ventures

An associate is an entity in which the Group has a long term interest of generally not less than 20% of the equity voting rights and over which it is in a position to exercise significant influence. Significant influence is the power to participate in the financial and operating policy decisions of the investee, but is not control or joint control over those policies.

A joint venture is a type of joint arrangement whereby the parties that have joint control of the arrangement have rights to the net assets of the joint venture. Joint control is the contractually agreed sharing of control of an arrangement, which exists only when decisions about the relevant activities require the unanimous consent of the parties sharing control.

The Group's investments in associates and joint ventures are stated in the consolidated statement of financial position at the Group's share of net assets under the equity method of accounting, less any impairment losses.

The Group's share of the post-acquisition results and other comprehensive income of associates and joint ventures is included in the consolidated statement of profit or loss and consolidated other comprehensive income, respectively. In addition, when there has been a change recognized directly in the equity of the associate or joint venture, the Group recognizes its share of any changes, when applicable, in the consolidated statement of changes in equity. Unrealized gains and losses resulting from transactions between the Group and its associates or joint ventures are eliminated to the extent of the Group's investments in the associates or joint ventures, except where unrealized losses provide evidence of an impairment of the assets transferred. Goodwill arising from the acquisition of associates or joint ventures is included as part of the Group's investments in associates or joint ventures.

If an investment in an associate becomes an investment in a joint venture or vice versa, the retained interest is not remeasured. Instead, the investment continues to be accounted for under the equity method. In all other cases, upon loss of significant influence over the associate or joint control over the joint venture, the Group measures and recognizes any retained investment at its fair value. Any difference between the carrying amount of the associate or joint venture upon loss of significant influence or joint control and the fair value of the retained investment and proceeds from disposal is recognized in profit or loss.

When an investment in an associate or a joint venture is classified as held for sale, it is accounted for in accordance with IFRS 5 Non-current Assets Held for Sale and Discontinued Operations.

Merger accounting for business combination under common control

An acquisition of a business which is a business combination under common control is accounted for in a manner similar to a uniting of interests whereby the assets and liabilities acquired are accounted for at carryover predecessor values to the other party to the business combination within all periods presented as if the operations of the Group and the business acquired had always been combined. The difference between the consideration paid by the Group and the net assets or liabilities of the business acquired is adjusted against equity.

Business combinations and goodwill

Business combinations are accounted for using the acquisition method except for business combination under common control. The consideration transferred is measured at the acquisition date fair value which is the sum of the acquisition date fair values of assets transferred by the Group, liabilities assumed by the Group to the former owners of the acquiree and the equity interests issued by the Group in exchange for control of the acquiree. For each business combination, the Group elects whether to measure the non-controlling interests in the acquiree that are present ownership interests and entitle their holders to a proportionate share of net assets in the event of liquidation at fair value or at the proportionate share of the acquiree's identifiable net assets. All other components of non-controlling interests are measured at fair value. Acquisition-related costs are expensed as incurred.

The Group determines that it has acquired a business when the acquired set of activities and assets includes an input and a substantive process that together significantly contribute to the ability to create outputs.

When the Group acquires a business, it assesses the financial assets and liabilities assumed for appropriate classification and designation in accordance with the contractual terms, economic circumstances and pertinent conditions as at the acquisition date. This includes the separation of embedded derivatives in host contracts of the acquiree.

If the business combination is achieved in stages, the previously held equity interest is remeasured at its acquisition date fair value and any resulting gain or loss is recognized in profit or loss.

Any contingent consideration to be transferred by the acquirer is recognized at fair value at the acquisition date. Contingent consideration classified as an asset or liability is measured at fair value with changes in fair value recognized in profit or loss. Contingent consideration that is classified as equity is not remeasured and subsequent settlement is accounted for within equity.

Goodwill is initially measured at cost, being the excess of the aggregate of the consideration transferred, the amount recognized for non-controlling interests and any fair value of the Group's previously held equity interests in the acquiree over the identifiable assets acquired and liabilities assumed. If the sum of this consideration and other items is lower than the fair value of the net assets acquired, the difference is, after reassessment, recognized in profit or loss as a gain on bargain purchase.

After initial recognition, goodwill is measured at cost less any accumulated impairment losses. Goodwill is tested for impairment annually or more frequently if events or changes in circumstances indicate that the carrying value may be impaired. The Group performs its annual impairment test of goodwill as at 31 December. For the purpose of impairment testing, goodwill acquired in a business combination is, from the acquisition date, allocated to each of the Group's cash-generating units, or groups of cash-generating units, that are expected to benefit from the synergies of the combination, irrespective of whether other assets or liabilities of the Group are assigned to those units or groups of units.

Impairment is determined by assessing the recoverable amount of the cash-generating unit (group of cash-generating units) to which the goodwill relates. Where the recoverable amount of the cash-generating unit (group of cash-generating units) is less than the carrying amount, an impairment loss is recognized. An impairment loss recognized for goodwill is not reversed in a subsequent period.

Where goodwill has been allocated to a cash-generating unit (or group of cash-generating units) and part of the operation within that unit is disposed of, the goodwill associated with the operation disposed of is included in the carrying amount of the operation when determining the gain or loss on the disposal. Disposed of in these circumstances is measured based on the relative value of the operation disposed of and the portion of the cash-generating unit retained.

Fair value measurement

A fair value measurement of a non-financial asset takes into account a market participant's ability to generate economic benefits by using the asset in its highest and best use or by selling it to another market participant that would use the asset in its highest and best use.

The Group uses valuation techniques that are appropriate in the circumstances and for which sufficient data are available to measure fair value, maximising the use of relevant observable inputs and minimising the use of unobservable inputs.

All assets and liabilities for which fair value is measured or disclosed in the financial statements are categorised within the fair value hierarchy, described as follows, based on the lowest level input that is significant to the fair value measurement as a whole:

- Level 1 based on quoted prices (unadjusted) in active markets for identical assets or liabilities
- Level 2 based on valuation techniques for which the lowest level input that is significant to the fair value measurement is observable, either directly or indirectly
- Level 3 based on valuation techniques for which the lowest level input that is significant to the fair value measurement is unobservable

For assets and liabilities that are recognized in the financial statements on a recurring basis, the Group determines whether transfers have occurred between levels in the hierarchy by reassessing categorisation (based on the lowest level input that is significant to the fair value measurement as a whole) at the end of each of the Relevant Periods

Impairment of non-financial assets

Where an indication of impairment exists, or when annual impairment testing for an asset is required (other than inventories, contract assets, financial assets and non-current assets), the asset's recoverable amount is estimated. An asset's recoverable amount is the higher of the asset's or cash-generating unit's value in use and its fair value less costs of disposal, and is determined for an individual asset, unless the asset does not generate cash inflows that are largely independent of those from other assets or groups of assets, in which case the recoverable amount is determined for the cash-generating unit to which the asset belongs. In testing a cash-generating unit for impairment, a portion of the carrying amount of a corporate asset (e.g., a headquarters building) is allocated to an individual cash-generating unit if it can be allocated on a reasonable and consistent basis or, otherwise, to the smallest group of cash-generating units.

An impairment loss is recognized only if the carrying amount of an asset exceeds its recoverable amount. In assessing value in use, the estimated future cash flows are discounted to their present value using a pre-tax discount rate that reflects current market assessments of the time value of money and the risks specific to the asset. An impairment loss is charged to the statement of profit or loss in the period in which it arises in those expense categories consistent with the function of the impaired asset.

An assessment is made at the end of each of the Relevant Periods as to whether there is an indication that previously recognized impairment losses may no longer exist or may have decreased. If such an indication exists, the recoverable amount is estimated. A previously recognized impairment loss of an asset other than goodwill is reversed only if there has been a change in the estimates used to determine the recoverable amount of that asset, but not to an amount higher than the carrying amount that would have been determined (net of any depreciation/amortization) had no impairment loss been recognized for the asset in prior years. A reversal of such an impairment loss is credited to the statement of profit or loss in the period in which it arises.

Related parties

A party is considered to be related to the Group if:

- (a) the party is a person or a close member of that person's family and that person:
 - (i) has control or joint control over the Group;
 - (ii) has significant influence over the Group; or
 - (iii) is a member of the key management personnel of the Group or of a parent of the Group;

or

- (b) the party is an entity where any of the following conditions applies:
 - (i) the entity and the Group are members of the same group;
 - (ii) one entity is an associate or joint venture of the other entity (or of a parent, subsidiary or fellow subsidiary of the other entity);
 - (iii) the entity and the Group are joint ventures of the same third party;
 - (iv) one entity is a joint venture of a third entity and the other entity is an associate of the third entity;
 - (v) the entity is a post-employment benefit plan for the benefit of employees of either the Group or an entity related to the Group;
 - (vi) the entity is controlled or jointly controlled by a person identified in (a);

- (vii) a person identified in (a)(i) has significant influence over the entity or is a member of the key management personnel of the entity (or of a parent of the entity); and
- (viii) the entity, or any member of a group of which it is a part, provides key management personnel services to the Group or to the parent of the Group.

Property, plant and equipment and depreciation

Property, plant and equipment, other than construction in progress, are stated at cost less accumulated depreciation and any impairment losses. The cost of an item of property, plant and equipment comprises its purchase price and any directly attributable costs of bringing the asset to its working condition and location for its intended use.

Expenditure incurred after items of property, plant and equipment have been put into operation, such as repairs and maintenance, is normally charged to profit or loss in the period in which it is incurred. In situations where the recognition criteria are satisfied, the expenditure for a major inspection is capitalized in the carrying amount of the asset as a replacement. Where significant parts of property, plant and equipment are required to be replaced at intervals, the Group recognizes such parts as individual assets with specific useful lives and depreciates them accordingly.

Depreciation is calculated on the straight-line basis to write off the cost of each item of property, plant and equipment to its residual value over its estimated useful life. The principal annual rates used for this purpose are as follows:

Buildings	4.75-9.50%
Leasehold improvements	16.29-31.67%
Plant and machinery	9.50-31.67%
Motor vehicles	23.75%
Furnitures and other	9.50-31.67%

Where parts of an item of property, plant and equipment have different useful lives, the cost of that item is allocated on a reasonable basis among the parts and each part is depreciated separately. Residual values, useful lives and the depreciation method are reviewed, and adjusted if appropriate, at least at each financial year end.

An item of property, plant and equipment including any significant part initially recognized is derecognized upon disposal or when no future economic benefits are expected from its use or disposal. Any gain or loss on disposal or retirement recognized in profit or loss in the year the asset is derecognized is the difference between the net sales proceeds and the carrying amount of the relevant asset.

Construction in progress represents a building under construction, which is stated at cost less any impairment losses, and is not depreciated. Cost comprises the direct costs of construction and capitalized borrowing costs on related borrowed funds during the period of construction. Construction in progress is reclassified to the appropriate category of property, plant and equipment when completed and ready for use.

Intangible assets (other than goodwill)

Intangible assets acquired separately are measured on initial recognition at cost. The useful lives of intangible assets are assessed to be either finite or indefinite. Intangible assets with finite lives are subsequently amortized over the useful economic life and assessed for impairment whenever there is an indication that the intangible asset may be impaired. The amortization period and the amortization method for an intangible asset with a finite useful life are reviewed at least at each financial year end.

Software

Software is stated at cost less any impairment losses and is amortized on the straight-line basis over its estimated useful life of 5 years.

Emission rights

Emission rights is stated at cost less any impairment losses and is amortized on the straight-line basis over its estimated useful life of 5 years.

Research and development costs

All research costs are charged to the profit or loss as incurred.

Expenditure incurred on projects to develop new products is capitalized and deferred only when the Group can demonstrate the technical feasibility of completing the intangible asset so that it will be available for use or sale, its intention to complete and its ability to use or sell the asset, how the asset will generate future economic benefits, the availability of resources to complete the project and the ability to measure reliably the expenditure during the development. Product development expenditure which does not meet these criteria is expensed when incurred.

Leases

The Group assesses at contract inception whether a contract is, or contains, a lease. A contract is, or contains, a lease if the contract conveys the right to control the use of an identified asset for a period of time in exchange for consideration.

Group as a lessee

The Group applies a single recognition and measurement approach for all leases, except for short-term leases and leases of low-value assets. The Group recognizes lease liabilities to make lease payments and right-of-use assets representing the right to use the underlying assets.

(a) Right-of-use assets

Right-of-use assets are recognized at the commencement date of the lease (that is the date the underlying asset is available for use). Right-of-use assets are measured at cost, less any accumulated depreciation and any impairment losses, and adjusted for any remeasurement of lease liabilities. The cost of right-of-use assets includes the amount of lease liabilities recognized, initial direct costs incurred, and lease payments made at or before the commencement date less any lease incentives received.

Right-of-use assets are depreciated on a straight-line basis over the shorter of the lease terms and the estimated useful lives of the assets as follows:

Leasehold land	1.5–50 years
Buildings	2-6 years
Plant and machinery	2 years

If ownership of the leased asset transfers to the Group by the end of the lease term or the cost reflects the exercise of a purchase option, depreciation is calculated using the estimated useful life of the asset.

(b) Lease liabilities

Lease liabilities are recognized at the commencement date of the lease at the present value of lease payments to be made over the lease term. The lease payments include fixed payments (including in-substance fixed payments) less any lease incentives receivable, variable lease payments that depend on an index or a rate, and amounts expected to be paid under residual value guarantees. The lease payments also include the exercise price of a purchase option reasonably certain to be exercised by the Group and payments of penalties for termination of a lease, if the lease term reflects the Group exercising the option to terminate the lease. The variable lease payments that do not depend on an index or a rate are recognized as an expense in the period in which the event or condition that triggers the payment occurs.

In calculating the present value of lease payments, the Group uses its incremental borrowing rate at the lease commencement date because the interest rate implicit in the lease is not readily determinable. After the commencement date, the amount of lease liabilities is increased to reflect the accretion of interest and reduced for the lease payments made. In addition, the carrying amount of lease liabilities is remeasured if there is a modification, a change in the lease term, a change in lease payments (e.g., a change to future lease payments resulting from a change in an index or rate) or a change in assessment of an option to purchase the underlying asset.

(c) Short-term leases

The Group applies the short-term lease recognition exemption to its short-term leases of buildings (that is those leases that have a lease term of 12 months or less from the commencement date and do not contain a purchase option). Lease payments on short-term leases are recognized as an expense on a straight-line basis over the lease term.

Group as a lessor

When the Group acts as a lessor, it classifies at lease inception (or when there is a lease modification) each of its leases as either an operating lease or a finance lease.

Leases in which the Group does not transfer substantially all the risks and rewards incidental to ownership of an asset are classified as operating leases. When a contract contains lease and non-lease components, the Group allocates the consideration in the contract to each component on a relative stand-alone selling price basis. Rental income is accounted for on a straight-line basis over the lease terms and is included in revenue in the statement of profit or loss due to its operating nature. Initial direct costs incurred in negotiating and arranging an operating lease are added to the carrying amount of the leased asset and recognized over the lease term on the same basis as rental income. Contingent rents are recognized as revenue in the period in which they are earned.

Leases that transfer substantially all the risks and rewards incidental to ownership of an underlying asset to the lessee are accounted for as finance leases.

Investments and other financial assets

Initial recognition and measurement

Financial assets are classified, at initial recognition, as subsequently measured at amortized cost, and fair value through profit or loss.

The classification of financial assets at initial recognition depends on the financial asset's contractual cash flow characteristics and the Group's business model for managing them. With the exception of trade receivables that do not contain a significant financing component or for which the Group has applied the practical expedient of not adjusting the effect of a significant financing component, the Group initially measures a financial asset at its fair value, plus in the case of a financial asset not at fair value through profit or loss, transaction costs. Trade receivables that do not contain a significant financing component or for which the Group has applied the practical expedient are measured at the transaction price determined under IFRS 15 in accordance with the policies set out for "Revenue recognition" below.

In order for a financial asset to be classified and measured at amortized cost or fair value through other comprehensive income, it needs to give rise to cash flows that are solely payments of principal and interest ("SPPI") on the principal amount outstanding. Financial assets with cash flows that are not SPPI are classified and measured at fair value through profit or loss, irrespective of the business model.

The Group's business model for managing financial assets refers to how it manages its financial assets in order to generate cash flows. The business model determines whether cash flows will result from collecting contractual cash flows, selling the financial assets, or both. Financial assets classified and measured at amortized cost are held within a business model with the objective to hold financial assets in order to collect contractual cash flows, while financial assets classified and measured at fair value through other comprehensive income are held within a business model with the objective of both holding to collect contractual cash flows and selling. Financial assets which are not held within the aforementioned business models are classified and measured at fair value through profit or loss.

All regular way purchases and sales of financial assets are recognized on the trade date, that is, the date that the Group commits to purchase or sell the asset. Regular way purchases or sales are purchases or sales of financial assets that require delivery of assets within the period generally established by regulation or convention in the marketplace.

Subsequent measurement

The subsequent measurement of financial assets depends on their classification as follows:

Financial assets at amortized cost (debt instruments)

Financial assets at amortized cost are subsequently measured using the effective interest method and are subject to impairment. Gains and losses are recognized in profit or loss when the asset is derecognized, modified or impaired.

Financial assets at fair value through other comprehensive income (debt instruments)

For debt investments at fair value through other comprehensive income, interest income, foreign exchange revaluation and impairment losses or reversals are recognized in the statement of profit or loss and computed in the same manner as for financial assets measured at amortized cost. The remaining fair value changes are recognized in other comprehensive income. Upon derecognition, the cumulative fair value change recognized in other comprehensive income is recycled to the statement of profit or loss.

Financial assets designated at fair value through other comprehensive income (equity investments)

Upon initial recognition, the Group can elect to classify irrevocably its equity investments as equity investments designated at fair value through other comprehensive income when they meet the definition of equity under IAS 32 Financial Instruments: Presentation and are not held for trading. The classification is determined on an instrument-by-instrument basis.

Gains and losses on these financial assets are never recycled to the statement of profit or loss. Dividends are recognised as other income in the statement of profit or loss when the right of payment has been established, it is probable that the economic benefits associated with the dividend will flow to the Group and the amount of the dividend can be measured reliably, except when the Group benefits from such proceeds as a recovery of part of the cost of the financial asset, in which case, such gains are recorded in other comprehensive income. Equity investments designated at fair value through other comprehensive income are not subject to impairment assessment.

Financial assets at fair value through profit or loss

Financial assets at fair value through profit or loss are carried in the statement of financial position at fair value with net changes in fair value recognized in profit or loss.

This category includes derivative instruments and equity investments which the Group had not irrevocably elected to classify at fair value through other comprehensive income. Dividends on equity investments classified as financial assets at fair value through profit or loss are also recognized as other income in the statement of profit or loss when the right of payment has been established, it is probable that the economic benefits associated with the dividend will flow to the Group and the amount of the dividend can be measured reliably.

Derecognition of financial assets

A financial asset (or, where applicable, a part of a financial asset or part of a group of similar financial assets) is primarily derecognized (i.e., removed from the Group's consolidated statement of financial position) when:

- the rights to receive cash flows from the asset have expired; or
- the Group has transferred its rights to receive cash flows from the asset or has assumed an obligation
 to pay the received cash flows in full without material delay to a third party under a "pass-through"
 arrangement; and either (a) the Group has transferred substantially all the risks and rewards of the asset,
 or (b) the Group has neither transferred nor retained substantially all the risks and rewards of the asset,
 but has transferred control of the asset.

When the Group has transferred its rights to receive cash flows from an asset or has entered into a pass-through arrangement, it evaluates if, and to what extent, it has retained the risk and rewards of ownership of the asset. When it has neither transferred nor retained substantially all the risks and rewards of the asset nor transferred control of the asset, the Group continues to recognize the transferred asset to the extent of the Group's continuing involvement. In that case, the Group also recognizes an associated liability. The transferred asset and the associated liability are measured on a basis that reflects the rights and obligations that the Group has retained.

Continuing involvement that takes the form of a guarantee over the transferred asset is measured at the lower of the original carrying amount of the asset and the maximum amount of consideration that the Group could be required to repay.

Impairment of financial assets

The Group recognizes an allowance for expected credit losses ("ECLs") for all debt instruments not held at fair value through profit or loss. ECLs are based on the difference between the contractual cash flows due in accordance with the contract and all the cash flows that the Group expects to receive, discounted at an approximation of the original effective interest rate. The expected cash flows will include cash flows from the sale of collateral held or other credit enhancements that are integral to the contractual terms.

General approach

ECLs are recognized in two stages. For credit exposures for which there has not been a significant increase in credit risk since initial recognition, ECLs are provided for credit losses that result from default events that are possible within the next 12 months (a 12-month ECL). For those credit exposures for which there has been a significant increase in credit risk since initial recognition, a loss allowance is required for credit losses expected over the remaining life of the exposure, irrespective of the timing of the default (a lifetime ECL).

At each reporting date, the Group assesses whether the credit risk on a financial instrument has increased significantly since initial recognition. When making the assessment, the Group compares the risk of a default occurring on the financial instrument as at the reporting date with the risk of a default occurring on the financial instrument as at the date of initial recognition and considers reasonable and supportable information that is available without undue cost or effort, including historical and forward-looking information.

The Group considers a financial asset in default when contractual payments are 90 days past due. However, in certain cases, the Group may also consider a financial asset to be in default when internal or external information indicates that the Group is unlikely to receive the outstanding contractual amounts in full before taking into account any credit enhancements held by the Group. A financial asset is written off when there is no reasonable expectation of recovering the contractual cash flows.

Debt investments at fair value through other comprehensive income and financial assets at amortized cost are subject to impairment under the general approach and they are classified within the following stages for measurement of ECLs, except for trade receivables, bills receivables, contract assets and certain of amount due from related parties which apply the simplified approach as detailed below:

- Stage 1 Financial instruments for which credit risk has not increased significantly since initial recognition and for which the loss allowance is measured at an amount equal to 12-month ECLs
- Stage 2 Financial instruments for which credit risk has increased significantly since initial recognition but that are not credit-impaired financial assets and for which the loss allowance is measured at an amount equal to lifetime ECLs
- Stage 3 Financial assets that are credit-impaired at the reporting date (but that are not purchased or originated credit-impaired) and for which the loss allowance is measured at an amount equal to lifetime ECLs

Simplified approach

For trade receivables, bills receivables, contract assets and certain of amount due from related parties that do not contain a significant financing component or when the Group applies the practical expedient of not adjusting the effect of a significant financing component, the Group applies the simplified approach in calculating ECLs. Under the simplified approach, the Group does not track changes in credit risk, but instead recognizes a loss allowance based on lifetime ECLs at the end of each of the Relevant Periods. The Group has established a provision matrix that is based on its historical credit loss experience, adjusted for forward-looking factors specific to the debtors and the economic environment.

Financial liabilities

Initial recognition and measurement

Financial liabilities are classified, at initial recognition, as loans and borrowings or payables, as appropriate.

All financial liabilities are recognized initially at fair value and, in the case of loans and borrowings and payables, net of directly attributable transaction costs.

The Group's financial liabilities include trade and bills payables, certain other payables and accruals, amounts due to related parties, and interest-bearing bank and other borrowings.

Subsequent measurement

The subsequent measurement of financial liabilities depends on their classification as follows:

Financial liabilities at amortized cost (loans and borrowings)

After initial recognition, interest-bearing loans and borrowings are subsequently measured at amortized cost, using the effective interest rate method unless the effect of discounting would be immaterial, in which case they are stated at cost. Gains and losses are recognized in the statement of profit or loss when the liabilities are derecognized as well as through the effective interest rate amortization process.

Amortized cost is calculated by taking into account any discount or premium on acquisition and fees or costs that are an integral part of the effective interest rate. The effective interest rate amortization is included in finance costs in the statement of profit or loss.

Derecognition of financial liabilities

A financial liability is derecognized when the obligation under the liability is discharged or canceled, or expires.

When an existing financial liability is replaced by another from the same lender on substantially different terms, or the terms of an existing liability are substantially modified, such an exchange or modification is treated as a derecognition of the original liability and a recognition of a new liability, and the difference between the respective carrying amounts is recognized in the statement of profit or loss.

Offsetting of financial instruments

Financial assets and financial liabilities are offset and the net amount is reported in the statement of financial position if there is a currently enforceable legal right to offset the recognized amounts and there is an intention to settle on a net basis, or to realize the assets and settle the liabilities simultaneously.

Inventories

Inventories are stated at the lower of cost and net realizable value. Cost is determined on the weighted average basis. Net realizable value is based on estimated selling prices less any estimated costs to be incurred to completion and disposal.

Cash and cash equivalents

For the purpose of the consolidated statement of cash flows, cash and cash equivalents comprise cash and bank balances and demand deposits, are subject to an insignificant risk of changes in value, and have a short maturity of generally within three months when acquired and form an integral part of the Group's cash management.

For the purpose of the consolidated statement of financial position, cash and cash equivalents comprise cash on hand and at banks, including demand deposits, and assets similar in nature to cash, which are not restricted as to use

Provisions

A provision is recognized when a present obligation (legal or constructive) has arisen as a result of a past event and it is probable that a future outflow of resources will be required to settle the obligation, provided that a reliable estimate can be made of the amount of the obligation.

When the effect of discounting is material, the amount recognized for a provision is the present value at the end of Relevant Periods of the future expenditures expected to be required to settle the obligation.

The increase in the discounted present value amount arising from the passage of time is included in finance costs in the statement of profit or loss.

The Group provides for warranties in relation to the sale of certain products for general repairs of defects occurring during the warranty period. Provisions for these assurance-type warranties granted by the Group are recognized based on sales volume and past experience of the level of repairs and returns, discounted to their present values as appropriate.

Income tax

Income tax comprises current and deferred tax. Income tax relating to items recognized outside profit or loss is recognized outside profit or loss, either in other comprehensive income or directly in equity.

Current tax assets and liabilities are measured at the amount expected to be recovered from or paid to the taxation authorities, based on tax rates (and tax laws) that have been enacted or substantively enacted by the end of the Relevant Periods, taking into consideration interpretations and practices prevailing in the countries in which the Group operates.

Deferred tax is provided, using the liability method, on all temporary differences at the end of the reporting period between the tax bases of assets and liabilities and their carrying amounts for financial reporting purposes.

Deferred tax liabilities are recognized for all taxable temporary differences, except:

- when the deferred tax liability arises from the initial recognition of goodwill or an asset or liability in a transaction that is not a business combination and, at the time of the transaction, affects neither the accounting profit nor taxable profit or loss; and
- in respect of taxable temporary differences associated with investments in subsidiaries, associates and joint ventures, when the timing of the reversal of the temporary differences can be controlled and it is probable that the temporary differences will not reverse in the foreseeable future.

Deferred tax assets are recognized for all deductible temporary differences, and the carry forward of unused tax credits and any unused tax losses. Deferred tax assets are recognized to the extent that it is probable that taxable profit will be available against which the deductible temporary differences, and the carry forward of unused tax credits and unused tax losses can be utilized, except:

- when the deferred tax asset relating to the deductible temporary differences arises from the initial
 recognition of an asset or liability in a transaction that is not a business combination and, at the time
 of the transaction, affects neither the accounting profit nor taxable profit or loss; and
- in respect of deductible temporary differences associated with investments in subsidiaries, associates and joint ventures, deferred tax assets are only recognized to the extent that it is probable that the temporary differences will reverse in the foreseeable future and taxable profit will be available against which the temporary differences can be utilized.

The carrying amount of deferred tax assets is reviewed at the end of each reporting period and reduced to the extent that it is no longer probable that sufficient taxable profit will be available to allow all or part of the deferred tax asset to be utilized. Unrecognized deferred tax assets are reassessed at the end of each reporting period and are recognized to the extent that it has become probable that sufficient taxable profit will be available to allow all or part of the deferred tax asset to be recovered.

Deferred tax assets and liabilities are measured at the tax rates that are expected to apply to the period when the asset is realized or the liability is settled, based on tax rates (and tax laws) that have been enacted or substantively enacted by the end of the reporting period.

Deferred tax assets and deferred tax liabilities are offset if and only if the Group has a legally enforceable right to set off current tax assets and current tax liabilities and the deferred tax assets and deferred tax liabilities relate to income taxes levied by the same taxation authority on either the same taxable entity or different taxable entities which intend either to settle current tax liabilities and assets on a net basis, or to realize the assets and settle the liabilities simultaneously, in each future period in which significant amounts of deferred tax liabilities or assets are expected to be settled or recovered.

Government grants

Government grants are recognized at their fair value where there is reasonable assurance that the grant will be received and all attaching conditions will be complied with. When the grant relates to an expense item, it is recognized as income on a systematic basis over the periods that the costs, for which it is intended to compensate, are expensed.

Where the grant relates to an asset, the fair value is credited to a deferred income account and is released to the statement of profit or loss over the expected useful life of the relevant asset by equal annual instalments or deducted from the carrying amount of the asset and released to the statement of profit or loss by way of a reduced depreciation charge.

Revenue recognition

Revenue from contracts with customers

Revenue from contracts with customers is recognized when control of goods or services is transferred to the customers at an amount that reflects the consideration to which the Group expects to be entitled in exchange for those goods or services.

When the consideration in a contract includes a variable amount, the amount of consideration is estimated to which the Group will be entitled in exchange for transferring the goods or services to the customer. The variable consideration is estimated at contract inception and constrained until it is highly probable that a significant revenue reversal in the amount of cumulative revenue recognized will not occur when the associated uncertainty with the variable consideration is subsequently resolved.

(a) Sales of products

Revenue from the sales of goods primarily arises from sales of battery products, wastes, battery components and others, which is recognized at the point in time when control of the products is transferred to the customer, generally on the acceptance of the products.

(b) Research and development services

Revenue from R&D services was recognized only when it satisfied a performance obligation by rendering the service or transferring the control of the result of R&D and there is no unfulfilled obligation that could affect the buyer's acceptance of the result. Before that, the counterparty had no right to receive and consume the benefits of the R&D services.

Revenue from other sources

Rental income is recognized on a time proportion basis over the lease terms. Variable lease payments that do not depend on an index or a rate are recognized as income in the accounting period in which they are incurred.

Other income

Interest income is recognized on an accrual basis using the effective interest rate method by applying the rate that exactly discounts the estimated future cash receipts over the expected life of the financial instrument or a shorter period, when appropriate, to the net carrying amount of the financial asset.

Contract assets

A contract asset is the right to consideration in exchange for goods transferred or services provided to the customer. If the Group performs by transferring goods or services to a customer before the customer pays consideration or before payment is due, a contract asset is recognized for the earned consideration that is conditional. Contract assets are subject to impairment assessment, details of which are included in the accounting policies for impairment of financial assets.

Contract liabilities

A contract liability is recognized when a payment is received or a payment is due (whichever is earlier) from a customer before the Group transfers the related goods or services. Contract liabilities are recognized as revenue when the Group performs under the contract (i.e., transfers control of the related goods or services to the customer).

Share-based payments

The Company operates employee share plans for the purpose of providing incentives and rewards to eligible participants who contribute to the success of the Group's operations. Employees (including directors) of the Group receive remuneration in the form of share-based payments, whereby employees render services in exchange for equity instruments ("equity-settled transactions").

The cost of equity-settled transactions with employees for grants is measured by reference to the fair value at the date at which they are granted. The fair value is determined by an external valuer using a discounted cash flow model, further details of which are given in note 32 to the financial statements.

The cost of equity-settled transactions is recognized in employee benefit expense, together with a corresponding increase in equity, over the period in which the performance and/or service conditions are fulfilled. The cumulative expense recognized for equity-settled transactions at the end of each of the Relevant Periods until the vesting date reflects the extent to which the lock-up restricted period has expired and the Group's best estimate of the number of equity instruments that will ultimately vest. The charge or credit to profit or loss for a period represents the movement in the cumulative expense recognized as at the beginning and end of that period.

Service and non-market performance conditions are not taken into account when determining the grant date fair value of awards, but the likelihood of the conditions being met is assessed as part of the Group's best estimate of the number of equity instruments that will ultimately vest. Market performance conditions are reflected within the grant date fair value. Any other conditions attached to an award, but without an associated service requirement, are considered to be non-vesting conditions. Non-vesting conditions are reflected in the fair value of an award and lead to an immediate expensing of an award unless there are also service and/or performance conditions.

For awards that do not ultimately vest because non-market performance and/or service conditions have not been met, no expense is recognized. Where awards include a market or non-vesting condition, the transactions are treated as vesting irrespective of whether the market or non-vesting condition is satisfied, provided that all other performance and/or service conditions are satisfied.

Where the terms of an equity-settled award are modified, as a minimum an expense is recognized as if the terms had not been modified, if the original terms of the award are met. In addition, an expense is recognized for any modification that increases the total fair value of the share-based payments, or is otherwise beneficial to the employee as measured at the date of modification.

Where an equity-settled award is canceled, it is treated as if it had vested on the date of cancelation, and any expense not yet recognized for the award is recognized immediately. This includes any award where non-vesting conditions within the control of either the Group or the employee are not met. However, if a new award is substituted for the canceled award, and is designated as a replacement award on the date that it is granted, the canceled and new awards are treated as if they were a modification of the original award, as described in the previous paragraph.

Other employee benefits

Social pension plans

The Group has social pension plans for its employees arranged by local government labor and security authorities. The Group makes contributions on a monthly basis to the social pension plans. The contributions are charged to profit or loss as they become payable in accordance with the rules of the social pension plans. The Group's liability in respect of these funds is limited to the contributions payable in each of the Relevant Periods.

Housing fund and other social insurances

The Group has participated in defined social security contribution schemes for its employees pursuant to the relevant laws and regulations of the PRC. These include housing fund, basic medical insurance, unemployment insurance, injury insurance and maternity insurance. The Group makes monthly contributions to the housing fund and other social insurances. The contributions are charged to profit or loss on an accrual basis. The Group's liability in respect of these funds is limited to the contributions payable in each of the Relevant Periods.

Borrowing costs

Borrowing costs directly attributable to the acquisition, construction or production of qualifying assets, i.e., assets that necessarily take a substantial period of time to get ready for their intended use or sale, are capitalized as part of the cost of those assets. The capitalization of such borrowing costs ceases when the assets are substantially ready for their intended use or sale. Investment income earned on the temporary investment of specific borrowings pending their expenditure on qualifying assets is deducted from the borrowing costs capitalized. All other borrowing costs are expensed in the period in which they are incurred. Borrowing costs consist of interest and other costs that an entity incurs in connection with the borrowing of funds.

Dividends

Final dividends are recognized as a liability when they are approved by the shareholders in a general meeting.

Foreign currencies

These financial statements are presented in RMB, which is the Group's functional currency. Each entity in the Group determines its own functional currency and items included in the financial statements of each entity are measured using that functional currency. Foreign currency transactions recorded by the entities in the Group are initially recorded using their respective functional currency rates prevailing at the dates of the transactions. Monetary assets and liabilities denominated in foreign currencies are translated at the functional currency rates of exchange ruling at the end of Relevant Periods. Differences arising on settlement or translation of monetary items are recognized in profit or loss.

Non-monetary items that are measured in terms of historical cost in a foreign currency are translated using the exchange rates at the dates of the initial transactions. Non-monetary items measured at fair value in a foreign currency are translated using the exchange rates at the date when the fair value was measured. The gain or loss arising on translation of a non-monetary item measured at fair value is treated in line with the recognition of the gain or loss on change in fair value of the item (i.e., translation difference on the item whose fair value gain or loss is recognized in other comprehensive income or profit or loss, respectively).

In determining the exchange rate on initial recognition of the related asset, expense or income on the derecognition of a non-monetary asset or non-monetary liability relating to an advance consideration, the date of initial transaction is the date on which the Group initially recognizes the non-monetary asset or non-monetary liability arising from the advance consideration. If there are multiple payments or receipts in advance, the Group determines the transaction date for each payment or receipt of the advance consideration.

3. SIGNIFICANT ACCOUNTING JUDGEMENTS AND ESTIMATES

The preparation of the Group's Historical Financial Information requires management to make judgements, estimates and assumptions that affect the reported amounts of revenues, expenses, assets and liabilities, and their accompanying disclosures, and the disclosure of contingent liabilities. Uncertainty about these assumptions and estimates could result in outcomes that could require a material adjustment to the carrying amounts of the assets or liabilities affected in the future.

Judgements

In the process of applying the Group's accounting policies, management has made the following judgements, apart from those involving estimations, which have the most significant effect on the amounts recognized in the financial statements.

Research and development costs

All research expenses are charged to the profit or loss as incurred during the Relevant Periods.

Estimation uncertainty

The key assumptions concerning the future and other key sources of estimation uncertainty at the end of Relevant Periods, that have a significant risk of causing a material adjustment to the carrying amounts of assets and liabilities within the next financial year, are described below:

Provision for expected credit losses on trade receivables

Provision for impairment of trade receivables is made based on an assessment of expected credit losses on trade receivables. The assessment of expected credit losses requires management's judgement and estimates. Trade receivables relating to customers with known financial difficulties or significant doubt on collection are assessed individually for impairment allowance. The remaining trading receivables are grouped based on aging of bills of various customer segments with similar loss patterns and collectively assessed for impairment allowance.

Under the collective approach, the Group uses a provision matrix to calculate ECLs for trade receivables. The provision rates are based on aging analysis of customers that have similar loss patterns. The provision matrix is initially based on the Group's historical observed default rates. The Group will calibrate the matrix to adjust the historical credit loss experience with forward-looking information. For instance, if forecast economic conditions (i.e., gross domestic product) are expected to deteriorate over the next year which can lead to an increased number of defaults in the distribution sector, the historical default rates are adjusted. At each reporting date, the historical observed default rates are updated and changes in the forward-looking estimates are analyzed.

The assessment of the correlation among historical observed default rates, forecast economic conditions and ECLs is a significant estimate. The amount of ECLs is sensitive to changes in circumstances and forecast economic conditions. The Group's historical credit loss experience and forecast of economic conditions may also not be representative of a customer's actual default in the future. The information about the ECLs on the Group's trade receivables is disclosed in note 20 to the Historical Financial Information.

Impairment of non-financial assets (other than goodwill)

The Group assesses whether there are any indicators of impairment for all non-financial assets (including the right-of-use assets) at the end of each of the Relevant Periods. Other non-financial assets are tested for impairment when there are indicators that the carrying amounts may not be recoverable. An impairment exists when the carrying value of an asset or a cash-generating unit exceeds its recoverable amount, which is the higher of its fair value less costs of disposal and its value in use. The calculation of the fair value less costs of disposal is based on available data from binding sales transactions in an arm's length transaction of similar assets or observable market prices less incremental costs for disposing of the asset. When value-in-use calculations are undertaken, management must estimate the expected future cash flows from the asset or cash-generating unit and choose a suitable discount rate in order to calculate the present value of those cash flows. No impairment was provided by the Group for non-financial assets as at 31 December 2020, 2021 and 2022 and 30 June 2023.

Write-down of inventories

The Group's inventories are stated at the lower of cost and net realizable value. The Group writes down its inventories based on estimates of the realizable value with reference to the aging and conditions of the inventories, together with the economic circumstances on the marketability of such inventories. Inventories will be reviewed annually for write-down, if appropriate. Further details of the inventories are set out in note 19 to the Historical Financial Information.

Useful lives and residual values of items of property, plant and equipment

In determining the useful lives and residual values of items of property, plant and equipment, the Group has to consider various factors, such as technical or commercial obsolescence arising from changes or improvements in the production and provision of services, or from a change in the market demand for the product or service output of the asset, expected usage of the asset, expected physical wear and tear, care and maintenance of the asset, and legal or similar limits on the use of the asset. The estimation of the useful life of the asset is based on the experience of the Group with similar assets that are used in a similar way. Additional depreciation is made if the estimated useful lives and/or residual values of items of property, plant and equipment are different from previous estimation. Useful lives and residual values are reviewed at the end of each of the years based on changes in circumstances. Further details of the property, plant and equipment are set out in note 13 to the Historical Financial Information.

Provision

The Group makes a provision for product warranty for the sale of battery products according to the best expected settlement under the sales agreement. The provision amount takes into account the Group's recent claims, past warranty data and the weight of all possible results and their related probabilities. As the Group continues to upgrade its product design and introduce new models, the recent claims may not represent the claims it will face in the future for past sales. Any increase or decrease in provision will affect the profit and loss in future years. Further details of the inventories are set out in note 29 to the Historical Financial Information.

Deferred tax assets

Deferred tax assets are recognized for unused tax losses to the extent that it is probable that taxable profit will be available against which the losses can be utilized. Significant management judgment is required to determine the amount of deferred tax assets that can be recognized, based upon the likely timing and level of future taxable profits together with future tax planning strategies. The amounts of unrecognized tax losses and deductible temporary difference at 31 December 2020, 2021 and 2022 and 30 June 2023 were RMB296,186,000, RMB1,381,523,000, RMB2,677,184,000 and RMB3,996,521,000, respectively. Further details are contained in note 10 to the Historical Financial Information

4. OPERATING SEGMENT INFORMATION

For management purposes, the Group is organized into one single business unit that is the sale of EV battery products, ESS battery products, wastes, battery components, and R&D services. Management reviews the overall results and financial position of the Group as a whole based on the same accounting policies set out in note 2.3. Accordingly, the Group has only one single operating segment and no further analysis of the single segment is presented.

Geographical information

(a) Revenue from external customers

	Year ended 31 December			Six month 30 Ju	
	2020	2020 2021	2022	2022	2023
	RMB'000	RMB'000	RMB'000	RMB'000 (unaudited)	RMB'000
Mainland China (i) Other countries/regions	904,476 2,510	2,091,700 17,444	14,480,096 167,682	3,905,432 111,143	6,218,709 376,085
	906,986	2,109,144	14,647,778	4,016,575	6,594,794

(i) The amounts include sales of battery components to Yongqing Technology Group Co., Ltd. ("永青科技集团有限公司") ("Yongqing Technology") for onward exports to an overseas EV manufacturer.

The revenue information above is based on the locations of the direct customers who signed the sales agreements with the Group.

(b) As the Group's non-current assets were located in the PRC during the Relevant Periods, no geographical information is presented.

Information about major customers

Revenue from a single customer, including group of entities which are known to be under common control, accounted for over 10% of the Group's total revenue during the Relevant Periods is as follows:

Year ended 31 December			-	
2020	2020 2021	2022 RMB'000	2022 RMB'000 (unaudited)	2023 RMB'000
RMB'000	RMB'000			
350,396	516,354	N/A	N/A	N/A
N/A	N/A	1,708,342	476,765	N/A
N/A	N/A	N/A	645,422	N/A
N/A	N/A	N/A	N/A	835,301
350,396	516,354	1,708,342	1,122,187	835,301
	2020 RMB'000 350,396 N/A N/A N/A	2020 2021 RMB'000 RMB'000 350,396 516,354 N/A N/A N/A N/A N/A N/A N/A N/A	2020 2021 2022 RMB'000 RMB'000 RMB'000 350,396 516,354 N/A N/A N/A 1,708,342 N/A N/A N/A N/A N/A N/A N/A N/A N/A	2020 2021 2022 2022 RMB'000 RMB'000 RMB'000 (unaudited) 350,396 516,354 N/A N/A N/A N/A 1,708,342 476,765 N/A N/A N/A N/A N/A N/A N/A N/A N/A N/A N/A N/A

- * Revenue from customer A, amounted to less than 10% of the total revenue of the Group for the year ended 31 December 2022 and the six months ended 30 June 2022 and 2023.
- * Revenue from customer B, amounted to less than 10% of the total revenue of the Group for the years ended 31 December 2020 and 2021 and the six months ended 30 June 2023.
- * Revenue from customer C, amounted to less than 10% of the total revenue of the Group for the years ended 31 December 2020, 2021 and 2022 and the six months ended 30 June 2023.
- * Revenue from customer D, amounted to less than 10% of the total revenue of the Group for the years ended 31 December 2020, 2021 and 2022 and the six months ended 30 June 2022.

5. REVENUE, OTHER INCOME AND GAINS

An analysis of revenue is as follows:

	Year e	ended 31 Decen	Six month		
	2020	2021	2022	2022	2023
	RMB'000	RMB'000	RMB'000	RMB'000 (unaudited)	RMB'000
Revenue from contracts with customers	906,986	2,109,144	14,646,288	4,015,830	6,592,230
Revenue from other sources	900,980	2,109,144	14,040,200	4,013,630	0,392,230
Gross rental income from operating leases:					
Other lease income, including fixed					
income			1,490	745	2,564
	906,986	2,109,144	14,647,778	4,016,575	6,594,794

Revenue from contracts with customers

(i) Disaggregated revenue information

	Year ended 31 December			Six month 30 Ju	
	2020	2020 2021	2022	2022	2023
	RMB'000	RMB'000	RMB'000	RMB'000 (unaudited)	RMB'000
Revenue from contracts with customers					
Sales of EV battery products-as specified by the industries of the					
customers	673,192	981,507	4,642,801	1,662,547	1,247,794
Sales of ESS battery					
products-as specified by the industries of the					
customers	182,105	859,459	8,400,597	1,881,473	4,320,526
Sales of wastes	43,744	251,167	796,789	456,113	165,218
Sales of battery					
components	_	_	771,756	_	832,737
R&D services	6,299	7,188	22,308	11,347	12,316
Others (a)	1,646	9,823	12,037	4,350	13,639
	906,986	2,109,144	14,646,288	4,015,830	6,592,230
Timing of revenue recognition					
Goods transferred at a					
point in time	900,687	2,101,956	14,623,980	4,004,483	6,579,914
Services satisfied at a					
point in time	6,299	7,188	22,308	11,347	12,316
	906,986	2,109,144	14,646,288	4,015,830	6,592,230

⁽a) The amounts mainly include revenue from sales of raw materials.

The following table shows the amounts of revenue recognized in each of the Relevant Periods that were included in the contract liabilities at the beginning of each of the Relevant Periods and recognized from performance obligations satisfied in previous years:

	Year e	Year ended 31 December			s ended ine
	2020	2021	2022	2022	2023
	RMB'000	RMB'000	RMB'000	RMB'000 (unaudited)	RMB'000
Sales of goods	3,361	8,855	158,538	158,538	146,358

C:--

Civ months anded

(ii) Performance obligations

Information about the Group's performance obligations is summarized below:

Sales of goods

The performance obligation is satisfied upon the acceptance of the EV battery products, ESS battery products, wastes, battery components and others by the customers and the payment is generally due within 60 to 90 days from delivery.

Research and development services

The performance obligation is satisfied at the point in time as services are completed or accepted and payment is generally due within 30 days from the date of billing. Payment is conditional on the satisfaction of the service quality by the customers at a point of time as stipulated in the contracts.

The amounts of transaction price allocated to the performance obligation (unsatisfied or partially unsatisfied) as at the end of each of the Relevant Periods is as follows:

	Year e	ended 31 Decemb	er	months ended 30 June
	2020	2021	2022	2023
	RMB'000	RMB'000	RMB'000	RMB'000
Amounts expected to be recognized as revenue:				
Within one year	8,855	158,538	184,408	303,411

All amounts of transaction prices allocated to the performance obligations of sales of goods are expected to be recognized as revenue within one year.

Other income and gains

An analysis of other income and gains is as follows:

	Year e	nded 31 Decem	Six month 30 Ju		
	2020	2020 2021		2022	2023
	RMB'000	RMB'000	RMB'000	RMB'000 (unaudited)	RMB'000
Other income and gains Government grants related to					
- Assets (i)	2,098	4,032	8,939	3,422	8,745
- Assets (t) - Income	6,936	15,533	43,196	2,322	1,967
Interest income	2,523	9,211	96,071	14,093	67,166
Foreign exchange	2,323		,	,	
gains, net Changes in fair value - Financial assets at fair value	-	4,939	11,962	3,230	2,397
through profit or loss			2,186		1,959
Others	750	1,608	5,464	909	3,756
	12,307	35,323	167,818	23,976	85,990

(i) The Group has received certain government grants related to assets for investment in equipment and plant. The grants related to assets were recognized in profit or loss over the useful lives of the relevant assets. Details of these grants related to assets are set out in note 28.

6. LOSS BEFORE TAX

The Group's loss before tax is arrived at after charging/(crediting):

	Notes	Notes Year ended 31 December		nber	Six months ended 30 June	
		2020	2021	2022	2022	2023
		RMB'000	RMB'000	RMB'000	RMB'000 (unaudited)	RMB'000
Cost of inventories sold and cost of service Depreciation of property, plant and		697,221	2,128,299	12,579,913	3,660,301	5,551,990
equipment Depreciation of right-of-	13	69,557	151,094	490,755	158,362	405,303
use assets Amortization of other	14	19,103	12,597	16,809	8,001	10,526
intangible assets	15	781	2,680	6,716	2,153	4,690
R&D costs		17,819	102,512	286,857	136,016	216,963
Auditor's remuneration Listing expenses		30	1,981	300 3,440	154 2,675	232 15,879
Employee benefit expense (excluding directors' and chief executive's remuneration (note 8)):				3,110	2,073	13,077
Wages and salaries Pension scheme		97,073	390,490	1,059,736	441,825	681,741
contributions Share incentive plan		3,315	12,640	86,417	38,983	66,148
expense			27,587	88,339	41,379	53,525
		100,388	430,717	1,234,492	522,187	801,414
Foreign exchange losses/(gains), net Provision for impairment of trade receivables and		1,499	(4,939)	(11,962)	(3,230)	(2,397)
contract assets, net Provision for products		1,951	1,585	81,050	2,182	249,102
warranty (Reversal of)/provision for impairment of		20,060	36,653	239,078	68,419	88,946
inventories		(16,440)	82,620	(24,786)	118,481	264,692
Interest income Fair value losses/(gains) on financial assets at fair value through		(2,523)	(9,211)	(96,071)	(14,093)	(67,166)
profit or loss		193	453	(2,186)	_	3,515

7. FINANCE COSTS

An analysis of finance costs is as follows:

	Year ended 31 December			Six months 30 Jun	
	2020 RMB'000	2021	2022	RMB'000 (unaudited)	2023 RMB'000
		RMB'000	RMB'000		
Interest on bank and other	11.051	20.672	227 200	111 252	120 774
borrowings	11,851	30,673	227,390	111,352	120,774
Interest on lease liabilities	10,924	1,986	1,814	935	810
Interest capitalized			(40,279)	(34,109)	(8,470)
	22,775	32,659	188,925	78,178	113,114

8. DIRECTORS' AND CHIEF EXECUTIVE'S REMUNERATION

Directors' and chief executive's remuneration for the Relevant Periods, disclosed pursuant to the Listing Rules, section 383(1)(a), (b), (c) and (f) of the Hong Kong Companies Ordinance and Part 2 of the Companies (Disclosure of Information about Benefits of Directors) Regulation, is as follows:

	Year ended 31 December			Six month 30 Ju	
	2020	2021	2022	2022	2023
	RMB'000	RMB'000	RMB'000	RMB'000 (unaudited)	RMB'000
Fees					
Other emoluments:					
Salaries, allowances and					
benefits in kind	250	752	2,255	919	978
Performance related					
bonuses	300	300	3,458	300	1,729
Pension scheme					
contributions	4	57	230	34	93
Share incentive plan					
expense		15,021	45,298	22,533	23,602
	554	16,130	51,241	23,786	26,402

During the years ended 31 December 2021 and 2022, certain directors were granted awarded shares, in respect of their services to the Group, further details of which are set out in note 32 to the Historical Financial Information. The fair value of such awarded shares, which has been recognized in profit or loss over the lock-up restricted period, was determined as at the date of grant and the amount included in the Historical Financial Information for the years ended 31 December 2021, 2022, and the six months ended 30 June 2023, is included in the above directors' and chief executives' remuneration disclosures.

(a) Independent non-executive directors

The fees paid to independent non-executive directors during the Relevant Periods were as follows:

	Year ended 31 December			Six months ended 30 June		
	2020	2021	2022	2022	RMB'000	
	RMB'000	RMB'000	RMB'000	RMB'000 (unaudited)		
Ms. Wong Sze Wing	N/A	N/A	_	N/A	_	
Dr. Wang Zhenbo	N/A	N/A	_	N/A	_	
Dr. Ren Shenggang	N/A	N/A	_	N/A	_	
Dr. Simon Chen	N/A	N/A		N/A		
	N/A	N/A		N/A		

There were no independent non-executive directors for the Company during year ended 31 December 2020, 2021. On 11 November 2022, Ms. Wong Sze Wing, Dr. Wang Zhenbo, Dr. Ren Shenggang and Dr. Simon Chen were appointed as independent non-executive directors of the Company.

There were no other emoluments payable to the independent non-executive directors during the Relevant Periods.

(b) Executive directors, non-executive directors and the chief executive

The remuneration of each director and chief executive of the Company during the Relevant Periods is set out below:

2020

	Salaries, allowances and benefits in kind	Performance related bonuses	Pension scheme contributions	Total remuneration	
	RMB'000	RMB'000	RMB'000	RMB'000	
Directors:					
Dr. Cao Hui (i)	250	300	4	554	
Ms. Sun Jianfen (ii)	_	_	_	_	
Mr. Feng Shaode (iii)	_	_	_	_	
Mr. Jiang Sen (iv)	_	_	_	_	
Mr. Xiang Bingxue (v)	_	_	_	_	
Mr. Hu Xiaodong (vii)					
Supervisor:					
Ms. Zhao Na (vi)					
	250	300	4	554	

2021

		Salaries, allowances and benefits in kind	Performance related bonuses	Pension scheme contributions	Share incentive plan expense	Total remuneration
		RMB'000	RMB'000	RMB'000	RMB'000	RMB'000
	Directors: Dr. Cao Hui (i)	752	300	57	15,021	16,130
	Ms. Sun Jianfen (ii) Mr. Jiang Sen (iv)	_	_		_	_
	Mr. Xiang Bingxue (v)	_	_	_	-	_
	Mr. Hu Xiaodong (vii)					
	Supervisor: Ms. Na Zhao (vi)					
		752	300	57	15,021	16,130
2022						
		Salaries, allowances and benefits in kind	Performance related bonuses	Pension scheme contributions	Share incentive plan expense	Total remuneration
		RMB'000	RMB'000	RMB'000	RMB'000	RMB'000
	Directors: Dr. Cao Hui (i)	972	600	101	45,107	46,780
	Ms. Sun Jianfen (ii)	_	-	-	-	-
	Mr. Jiang Sen (iv) Mr. Xiang Bingxue (v)	_	-	-	-	-
	Mr. Hu Xiaodong (vii)	_	_	_	-	_
	Dr. Wu Yanjun (viii) Ms. Huang Jiehua (ix)	193 569	1,500 1,000	50 44	159	1,743 1,772
	Mr. Wang Haijun (x)	-	-	-	-	-
	Ms. Xiang Yangyang (xi) Mr. Wei Yong (xii)	-	-	_	-	_
	Mr. Yu Xinhua (xiii)		-	_	-	_
		1,734	3,100	195	45,266	50,295
	Non-executive directors: Mr. Hu Xiaodong (vii)	_	_	_	_	_
	Mr. Wang Haijun (x)	_	_	_	-	_
	Ms. Xiang Yangyang (xi) Mr. Wei Yong (xii)	_	_	_	-	_
	Mr. Yu Xinhua (xiii)		-	-	-	-
			_			
	Supervisor:					
	Ms. Zhao Na (vi)	-	-	-	-	_
	Mr. Qu Enci (xiv) Mr. Fang Yihui (xv)		_	_	_	_
	Ms. Jin Shanyan (xvi)	521	358	35	32	946
		2,255	3,458	230	45,298	51,241

Six

Six months ended 30 June 2022 (unaudited)

	Salaries, allowances and benefits in kind	Performance related bonuses	Pension scheme contributions	Share incentive plan expense	Total remuneration
	RMB'000	RMB'000	RMB'000	RMB'000	RMB'000
Directors:					
Dr. Cao Hui (i)	595	300	21	22,533	23,449
Ms. Sun Jianfen (ii)	_	_	_	_	_
Mr. Jiang Sen (iv)	_	_	_	_	_
Mr. Xiang Bingxue (v)	_	_	_	_	_
Mr. Hu Xiaodong (vii)	_	_	_	_	_
Dr. Wu Yanjun (viii)	_	_	_	_	_
Mr. Wang Haijun (x)	_	_	_	_	_
Mr. Wei Yong (xii)	_	_	_	_	_
Ms. Xiang Yangyang (xi)					
Supervisor:					
Ms. Zhao Na (vi)	_	_	_	_	_
Mr. Qu Enci (xiv)	_	_	_	_	_
Ms. Jin Shanyan (xvi)	324		13		337
	919	300	34	22,533	23,786
months ended 30 June 2023					
	Salaries, allowances and benefits in kind	Performance related bonuses	Pension scheme contributions	Share incentive plan expense	Total remuneration
	RMB'000	RMB'000	RMB'000	RMB'000	RMB'000
Directors:					
Dr. Cao Hui (i)	255	300	30	23,220	23,805
Dr. Wu Yanjun (viii)	289	750	30	_	1,069
Ms. Huang Jiehua (ix)	273	500	19	318	1,110
	817	1,550	79	23,538	25,984
Non-executive directors:					
Mr. Hu Xiaodong (vii)	_	_	_	_	_
Mr. Wang Haijun (x)					
Ms. Xiang Yangyang (xi)	_	_	_	_	_
ivis. Alang rangyang (At)	_	-	_	-	-
	- - -	- - -	- - -	- - -	- - -
Mr. Wei Yong (xii) Mr. Yu Xinhua (xiii)		- - - -	- - -	- - -	- - -
Mr. Wei Yong (xii) Mr. Yu Xinhua (xiii)		- - - -		- - -	- - - -
Mr. Wei Yong (xii) Mr. Yu Xinhua (xiii) Supervisor:					- - - -
Mr. Wei Yong (xii) Mr. Yu Xinhua (xiii) Supervisor: Mr. Qu Enci (xiv)		-	-		- - - - -
Mr. Wei Yong (xii) Mr. Yu Xinhua (xiii) Supervisor:		- - - - - 179	- - - - - 14	- - - - - 64	

- Dr. Cao Hui has been appointed as a director and the chief executive officer of the Company with effect from 25 October 2017.
- (ii) Ms. Sun Jianfen has been appointed as a director of the Company with effect from 25 October 2017, and tendered her resignation with effect from 7 April 2022 due to the commercial arrangement.
- (iii) Mr. Feng Shaode has been appointed as a director of the Company with effect from 25 October 2017, and tendered his resignation with effect from 26 August 2020 due to the commercial arrangement.
- (iv) Mr. Jiang Sen has been appointed as a director of the Company with effect from 25 October 2017, and tendered his resignation with effect from 7 April 2022 due to the commercial arrangement.
- (v) Mr. Xiang Bingxue has been appointed as a director of the Company with effect from 25 October 2017, and tendered his resignation with effect from 7 April 2022 due to the commercial arrangement.
- (vi) Ms. Zhao Na has been appointed as a supervisor of the Company with effect from 25 October 2017, and tendered his resignation with effect from 7 April 2022 due to the commercial arrangement.
- (vii) Mr. Hu Xiaodong has been appointed as a director of the Company with effect from 12 June 2020, and re-designated as a non-executive director on 11 November 2022.
- (viii) Dr. Wu Yanjun has been appointed as a director of the Company with effect from 31 March 2022.
- (ix) Ms. Huang Jiehua has been appointed as a director of the Company with effect from 4 August 2022.
- (x) Mr. Wang Haijun has been appointed as a director of the Company with effect from 31 March 2022, and re-designated as a non-executive director on 11 November 2022.
- (xi) Ms. Xiang Yangyang has been appointed as a director of the Company with effect from 31 March 2022, and re-designated as a non-executive director on 11 November 2022.
- (xii) Mr. Wei Yong has been appointed as a director of the Company with effect from 11 April 2022, and re-designated as a non-executive director on 11 November 2022.
- (xiii) Mr. Yu Xinhua has been appointed as a director of the Company with effect from 4 August 2022, and re-designated as a non-executive director on 11 November 2022.
- (xiv) Mr. Qu Enci has been appointed as a supervisor of the Company with effect from 31 March 2022.
- (xv) Mr. Fang Yihui has been appointed as a supervisor of the Company with effect from 4 August 2022.
- (xvi) Ms. Jin Shanyan has been appointed as a supervisor of the Company with effect from 31 March 2022.

There was no arrangement under which a director waived or agreed to waive any remuneration during the Relevant Periods.

9. FIVE HIGHEST PAID EMPLOYEES

The five highest paid employees during the Relevant Periods included nil, one, one and one director, respectively, details of whose remuneration are set out in note 8.

Details of the remuneration for the remaining five, four, four and four highest paid employees who are neither directors, supervisors nor the chief executive of the Company during the Relevant Periods are as follows:

	Year ended 31 December		Six months ended 30 June		
	2020	2021	2022	2022	2023
	RMB'000	RMB'000	RMB'000	RMB'000 (unaudited)	RMB'000
Salaries, allowances and					
benefits in kind	1,998	2,012	2,578	1,415	1,132
Performance related					
bonuses	1,364	936	3,182	1,611	1,575
Pension scheme					
contributions	19	213	383	83	141
Share incentive plan					
expense		17,622	52,204	26,433	26,102
	3,381	20,783	58,347	29,542	28,950

The numbers of non-director, non-supervisor and non-chief executive highest paid employees whose remuneration fell within the following bands are as follows:

	Year ended 31 December			Six months ended 30 June		
	2020	2021	2022	2022	2023	
				(unaudited)		
Nil to HKD1,000,000	4	_	_	_	_	
HKD1,000,000 to						
HKD7,000,000	1	3	_	_	1	
HKD7,000,000 to						
HKD15,000,000	_	1	1	4	3	
HKD15,000,000 to						
HKD25,000,000			3			
	5	4	4	4	4	

During the Relevant Periods, awarded shares were granted to four non-director, non-supervisor and non-chief executive highest paid employees in respect of their services to the Group, further details are included in the disclosures in note 32 to the Historical Financial Information. The fair value of such awarded shares, which has been recognized in profit or loss over the vesting period, was determined as at the date of grant and the amount included in the Historical Financial Information is included in the above non-director and non-chief executive highest paid employees' remuneration disclosures.

Six months anded

10. INCOME TAX

The Group is subject to income tax on an entity basis on profit arising in or derived from the countries or jurisdictions in which members of the Group are domiciled and operate.

Under the Law of the PRC on Enterprise Income Tax (the "EIT Law") and the Implementation Regulation of the EIT Law, the EIT rate of the PRC subsidiaries is 25% unless they are subject to preferential tax as set out below.

The Company was qualified as High and New Technology Enterprises in 2020 and is entitled to a preferential tax rate of 15% from 2020 to 2022. This qualification is subject to review by the relevant tax authority in the PRC for every three years. As of 30 June 2023, the Company is currently in the process of renewal of the qualification. The management believes that a preferential tax rate of 15% remains applicable for the Company for the six months ended 30 June 2023.

REPT Qingchuang was qualified as High and New Technology Enterprises in 2021 and is entitled to a preferential tax rate of 15% from 2021 to 2023. This qualification is subject to review by the relevant tax authority in the PRC for every three years.

A reconciliation of the tax expense applicable to loss before tax using the statutory rate for the countries or jurisdictions in which the Company and its subsidiaries are domiciled to the tax expense at the applicable tax rate is as follows:

	Year e	nded 31 Decem	ber	30 June		
	2020	2020 2021 2022		2022	2023	
	RMB'000	RMB'000	RMB'000	RMB'000 (unaudited)	RMB'000	
Loss before tax	(53,279)	(804,209)	(450,798)	(705,472)	(918,106)	
Tax at the statutory tax						
rate	(13,320)	(201,053)	(112,700)	(176,368)	(229,527)	
Preferential tax rate						
enacted by the Company and the subsidiaries	2.742	56 220	41 420	35,942	10 014	
	2,742	56,239	41,428	33,942	18,814	
Expenses not deductible for tax	129	353	469	514	703	
Additional deductible	12)	333	407	314	703	
allowance for R&D						
costs	(9,564)	(42,498)	(126,651)	(36,694)	(72,689)	
Tax losses utilised from	(>,50.)	(12,170)	(120,001)	(20,0)1)	(,2,00))	
previous periods	_	_	_	_	(18,387)	
Temporary difference and					(-, ,	
tax losses not recognized	20,013	186,959	197,479	176,606	302,714	
Tax charge at the Group's						
effective rate		<u> </u>	25		1,628	

Deferred tax assets have not been recognized in respect of these timing differences as they have been incurred in companies that were loss-making in the past and it is not probable that they will generate sufficient taxable income in the foreseeable future to utilize such tax losses.

Deferred tax assets have not been recognized in respect of the following items:

As	at 31 December		As at 30 June
2020	2021	2022	2023
RMB'000	RMB'000	RMB'000	RMB'000
210,505	1,036,027	1,636,569	1,980,431
85,681	345,496	1,040,615	2,016,090
296,186	1,381,523	2,677,184	3,996,521
	2020 RMB'000 210,505 85,681	RMB'000 RMB'000 210,505 1,036,027 85,681 345,496	2020 2021 2022 RMB'000 RMB'000 RMB'000 210,505 1,036,027 1,636,569 85,681 345,496 1,040,615

As at 31 December 2020, 2021, 2022 and 30 June 2023, unrecognized tax losses will expire as follow:

	As	at 31 December		As at 30 June
	2020	2021	2022	2023
	RMB'000	RMB'000	RMB'000	RMB'000
2025	35,835	35,835	35,835	_
2026	_	268,059	268,059	181,313
2027	836	836	34,463	423,077
2028	43,556	43,556	43,556	468,293
2029	86,333	86,333	86,333	86,333
2030	43,945	43,945	43,945	43,945
2031	_	557,463	557,463	557,463
2032	_	_	566,915	178,301
2033				41,706
	210,505	1,036,027	1,636,569	1,980,431

11. DIVIDENDS

The Board did not recommend the payment of any dividend during the Relevant Periods.

12. LOSS PER SHARE ATTRIBUTABLE TO ORDINARY EQUITY HOLDERS OF THE PARENT

The basic loss per share is calculated based on the loss attributable to the owners of the parent and the weighted average number of ordinary shares outstanding during the Relevant Periods. The Group had no potentially dilutive ordinary shares in issue during the Relevant Periods.

The calculations of basic and diluted loss per share is based on:

	Year ended 31 December			Six months ended 30 June		
	2020	2021	2022	2022	2023	
	RMB'000	RMB'000	RMB'000	RMB'000 (unaudited)	RMB'000	
Loss Loss attributable to ordinary equity holders of the parent, used in the basic and diluted						
loss per share calculation	(40,843)	(717,227)	(354,121)	(609,030)	(710,215)	

	Year	ended 31 Decem	Six months ended 30 June		
	2020	2021	2022	2022	2023
	RMB'000	RMB'000	RMB'000	RMB'000 (unaudited)	RMB'000
Shares Weighted average number of ordinary shares in issue during the year used in the basic and diluted loss per share calculation	300,000,000	665,953,892	1,772,565,580	1,528,408,309	2,160,804,000

The weighted average number of ordinary shares in issue before the conversion into a joint stock company was determined assuming that the paid-in capital had been fully converted into share capital at the same conversion ratio of 1:1 as upon transformation into a joint stock company in April 2022.

13. PROPERTY, PLANT AND EQUIPMENT

The Group

	Buildings	Leasehold improvements	Plant and machinery	Motor vehicles	Furnitures and other	Construction in progress	Total
	RMB'000	RMB'000	RMB'000	RMB'000	RMB'000	RMB'000	RMB'000
31 December, 2020							
At 1 January, 2020: Cost	377,338	2,956	76,528	403	48,801	6,672	512,698
Accumulated depreciation	(10,583)	(983)	(2,485)	(117)	(4,958)		(19,126)
Net carrying amount	366,755	1,973	74,043	286	43,843	6,672	493,572
At 1 January, 2020, net of accumulated depreciation Additions	366,755 -	1,973	74,043 -	286	43,843	6,672 866,074	493,572 866,074
Depreciation provided during the year Transfers	(20,810)	(1,425) 12,852	(32,522) 658,013	(256) 2,845	(14,544) 36,776	(710,486)	(69,557)
At 31 December, 2020, net of accumulated							
depreciation	345,945	13,400	699,534	2,875	66,075	162,260	1,290,089
At 31 December, 2020:							
Cost	377,338	15,808	734,541	3,248	85,577	162,260	1,378,772
Accumulated depreciation	(31,393)	(2,408)	(35,007)	(373)	(19,502)		(88,683)
Net carrying amount	345,945	13,400	699,534	2,875	66,075	162,260	1,290,089

ACCOUNTANTS' REPORT

	Buildings	Leasehold improvements	Plant and machinery	Motor vehicles	Furnitures and other	Construction in progress	Total
	RMB'000	RMB'000	RMB'000	RMB'000	RMB'000	RMB'000	RMB'000
31 December, 2021							
At 1 January, 2021:							
Cost	377,338	15,808	734,541	3,248	85,577	162,260	1,378,772
Accumulated depreciation	(31,393)	(2,408)	(35,007)	(373)	(19,502)		(88,683)
Net carrying amount	345,945	13,400	699,534	2,875	66,075	162,260	1,290,089
At 1 January, 2021, net of							
accumulated depreciation	345,945	13,400	699,534	2,875	66,075	162,260	1,290,089
Additions	_	_	_	_	4,690	3,097,199	3,101,889
Acquisition of a subsidiary							
(note 34)	-	_	961	-	35	_	996
Depreciation provided							
during the year	(35,724)	(4,565)	(88,708)	(988)	(21,109)	-	(151,094)
Disposals	-	_	(1,340)	-	(248)	-	(1,588)
Transfers	239,615	10,744	1,125,323	3,442	224,237	(1,603,361)	
At 31 December, 2021,							
net of accumulated							
depreciation	549,836	19,579	1,735,770	5,329	273,680	1,656,098	4,240,292
At 31 December, 2021:							
Cost	616,953	26,552	1,859,485	6,690	314,291	1,656,098	4,480,069
Accumulated depreciation	(67,117)	(6,973)	(123,715)	(1,361)	(40,611)		(239,777)
Net carrying amount	549,836	19,579	1,735,770	5,329	273,680	1,656,098	4,240,292

ACCOUNTANTS' REPORT

	Buildings	Leasehold improvements	Plant and machinery	Motor vehicles	Furnitures and other	Construction in progress	Total
	RMB'000	RMB'000	RMB'000	RMB'000	RMB'000	RMB'000	RMB'000
31 December, 2022							
At 1 January, 2022:							
Cost	616,953	26,552	1,859,485	6,690	314,291	1,656,098	4,480,069
Accumulated depreciation	(67,117)	(6,973)	(123,715)	(1,361)	(40,611)		(239,777)
Net carrying amount	549,836	19,579	1,735,770	5,329	273,680	1,656,098	4,240,292
At 1 January, 2022, net of accumulated depreciation	549,836	19,579	1,735,770	5,329	273,680	1,656,098	4,240,292
Additions	_	_	_	_	_	4,993,837	4,993,837
Depreciation provided during the year	(55,176)	(5,228)	(343,874)	(2,321)	(84,156)	-	(490,755)
Disposals	-	_	(4)	-	-	-	(4)
Transfers	829,125	6,661	3,693,878	8,471	209,020	(4,747,155)	
At 31 December, 2022, net of accumulated							
depreciation	1,323,785	21,012	5,085,770	11,479	398,544	1,902,780	8,743,370
At 31 December, 2022:							
Cost	1,446,078	33,213	5,553,359	15,161	523,311	1,902,780	9,473,902
Accumulated depreciation	(122,293)	(12,201)	(467,589)	(3,682)	(124,767)		(730,532)
Net carrying amount	1,323,785	21,012	5,085,770	11,479	398,544	1,902,780	8,743,370

	Buildings	Leasehold improvements	Plant and machinery	Motor vehicles	Furnitures and other	Construction in progress	Total
	RMB'000	RMB'000	RMB'000	RMB'000	RMB'000	RMB'000	RMB'000
30 June, 2023							
At 1 January, 2023:							
Cost	1,446,078	33,213	5,553,359	15,161	523,311	1,902,780	9,473,902
Accumulated depreciation	(122,293)	(12,201)	(467,589)	(3,682)	(124,767)		(730,532)
Net carrying amount	1,323,785	21,012	5,085,770	11,479	398,544	1,902,780	8,743,370
At 1 January, 2023, net of accumulated depreciation	1,323,785	21,012	5,085,770	11,479	398,544	1,902,780	8,743,370
Additions	1,323,703	21,012	5,005,770	-	J70,J44 -	3,584,404	3,584,404
Depreciation provided						3,304,404	
during the period	(50,582)	(3,149)	(279,077)	(1,886)	(70,609)	_	(405,303)
Disposals	-	-	-	(92)	-	-	(92)
Transfers	946,618	249	476,469	3,434	160,548	(1,587,318)	
At 30 June, 2023, net of accumulated							
depreciation	2,219,821	18,112	5,283,162	12,935	488,483	3,899,866	11,922,379
At 30 June, 2023:							
Cost	2,392,696	33,462	6,029,828	18,503	683,859	3,899,866	13,058,214
Accumulated depreciation	(172,875)	(15,350)	(746,666)	(5,568)	(195,376)		(1,135,835)
Net carrying amount	2,219,821	18,112	5,283,162	12,935	488,483	3,899,866	11,922,379

As at 31 December 2020, 2021 and 2022, and 30 June 2023, certain of the Group's property, plant and equipment with net carrying amounts of approximately nil, nil, RMB3,482,147,000 and RMB3,953,845,000, respectively, were pledged to secure certain interest-bearing bank and other borrowings of the Group. Further details are given in note 27.

During the Relevant Periods, there was no impairment provided for the Group's property, plant and equipment.

The Company

	Buildings	Leasehold improvements	Plant and machinery	Motor vehicles	Furnitures and other	Construction in progress	Total
	RMB'000	RMB'000	RMB'000	RMB'000	RMB'000	RMB'000	RMB'000
31 December, 2020							
At 1 January, 2020:							
Cost	377,338	2,956	76,528	403	48,801	6,672	512,698
Accumulated depreciation	(10,583)	(983)	(2,485)	(117)	(4,958)		(19,126)
Net carrying amount	366,755	1,973	74,043	286	43,843	6,672	493,572
At 1 January, 2020, net of accumulated depreciation Additions	366,755	1,973	74,043 -	286	43,843	6,672 787,940	493,572 787,940
Depreciation provided during the year	(20,810)	(985)	(32,516)	(253)	(14,519)		(69,083)
Transfers			654,447	2,169	35,284	(691,900)	
At 31 December, 2020, net of accumulated depreciation	345,945	988	695,974	2,202	64,608	102,712	1,212,429
At 31 December, 2020: Cost	377,338	2,956	730,975	2,572	84,085	102,712	1,300,638
Accumulated depreciation	(31,393)	(1,968)	(35,001)	(370)	(19,477)		(88,209)
Net carrying amount	345,945	988	695,974	2,202	64,608	102,712	1,212,429

ACCOUNTANTS' REPORT

	Buildings	Leasehold improvements	Plant and machinery	Motor vehicles	Furnitures and other	Construction in progress	Total
	RMB'000	RMB'000	RMB'000	RMB'000	RMB'000	RMB'000	RMB'000
31 December, 2021							
At 1 January, 2021: Cost Accumulated depreciation	377,338 (31,393)	2,956 (1,968)	730,975 (35,001)	2,572 (370)	84,085 (19,477)	102,712	1,300,638 (88,209)
recumulated depreciation		(1,700)	(33,001)	(370)	(15,477)		(00,207)
Net carrying amount	345,945	988	695,974	2,202	64,608	102,712	1,212,429
At 1 January, 2021, net of accumulated depreciation Additions Depreciation provided	345,945	988 -	695,974	2,202	64,608 4,690	102,712 2,001,675	1,212,429 2,006,365
during the year	(35,724)	(919)	(78,185)	(745)	(19,209)	_	(134,782)
Transfers	239,615		831,717	2,592	205,113	(1,279,037)	
At 31 December, 2021, net of accumulated							
depreciation	549,836	69	1,449,506	4,049	255,202	825,350	3,084,012
At 31 December, 2021:							
Cost	616,953	2,956	1,562,692	5,164	293,888	825,350	3,307,003
Accumulated depreciation	(67,117)	(2,887)	(113,186)	(1,115)	(38,686)		(222,991)
Net carrying amount	549,836	69	1,449,506	4,049	255,202	825,350	3,084,012

ACCOUNTANTS' REPORT

	Buildings	Leasehold improvements	Plant and machinery	Motor vehicles	Furnitures and other	Construction in progress	Total
	RMB'000	RMB'000	RMB'000	RMB'000	RMB'000	RMB'000	RMB'000
31 December, 2022							
At 1 January, 2022:							
Cost	616,953	2,956	1,562,692	5,164	293,888	825,350	3,307,003
Accumulated depreciation	(67,117)	(2,887)	(113,186)	(1,115)	(38,686)		(222,991)
Net carrying amount	549,836	69	1,449,506	4,049	255,202	825,350	3,084,012
At 1 January, 2022, net of accumulated depreciation Additions	549,836	69	1,449,506	4,049	255,202	825,350 2,066,453	3,084,012 2,066,453
Depreciation provided during the year	(43,147)	(69)	(271,802)	(1,623)	(75,241)	_	(391,882)
Disposals	_	_	(4)	_	_	_	(4)
Transfers	231,941		2,308,084	4,338	164,359	(2,708,722)	
At 31 December, 2022, net of accumulated							
depreciation	738,630		3,485,784	6,764	344,320	183,081	4,758,579
At 31 December, 2022:							
Cost	848,894	2,956	3,870,772	9,502	458,247	183,081	5,373,452
Accumulated depreciation	(110,264)	(2,956)	(384,988)	(2,738)	(113,927)		(614,873)
Net carrying amount	738,630		3,485,784	6,764	344,320	183,081	4,758,579

	Buildings	Leasehold improvements	Plant and machinery	Motor vehicles	Furnitures and other	Construction in progress	Total
	RMB'000	RMB'000	RMB'000	RMB'000	RMB'000	RMB'000	RMB'000
30 June, 2023							
At 1 January, 2023:							
Cost	848,894	2,956	3,870,772	9,502	458,247	183,081	5,373,452
Accumulated depreciation	(110,264)	(2,956)	(384,988)	(2,738)	(113,927)		(614,873)
Net carrying amount	738,630	_	3,485,784	6,764	344,320	183,081	4,758,579
At 1 January, 2023, net of accumulated depreciation	738,630	_	3,485,784	6,764	344,320	183,081	4,758,579
Additions	-	_	_	-	-	396,082	396,082
Depreciation provided during the period	(24,415)	_	(190,469)	(1,188)	(62,574)	_	(278,646)
Disposals	-	_	-	(92)	-	_	(92)
Transfers			105,568	1,651	131,576	(238,795)	
At 30 June, 2023, net of accumulated							
depreciation	714,215		3,400,883	7,135	413,322	340,368	4,875,923
At 30 June, 2023:							
Cost	848,894	2,956	3,976,340	11,061	589,823	340,368	5,769,442
Accumulated depreciation	(134,679)	(2,956)	(575,457)	(3,926)	(176,501)		(893,519)
Net carrying amount	714,215		3,400,883	7,135	413,322	340,368	4,875,923

As at 31 December 2020, 2021 and 2022 and 30 June 2023, certain of the Company's property, plant and equipment with net carrying amounts of approximately nil, nil, RMB2,292,115,000 and RMB2,448,239,000, respectively, were pledged to secure certain interest-bearing bank and other borrowings of the Company. Further details are given in note 27.

During the Relevant Periods, there was no impairment provided for the Company's property, plant and equipment.

14. RIGHT-OF-USE ASSETS AND LEASE LIABILITIES

The Group as a lessee

The Group has lease contracts mainly for various items of buildings, and plant and machinery used in its operations. Leases of buildings generally have lease terms between 24 months and 72 months, while plant and machinery generally have lease terms of 24 months. Generally, the Group is restricted from assigning and subleasing the leased assets outside the Group.

(a) Right-of-use assets

The carrying amounts of the Group's right-of-use assets and the movements during each of the Relevant Periods are as follows:

The Group

	Leasehold land	Buildings	Plant and machinery	Total
	RMB'000	RMB'000	RMB'000	RMB'000
As at 1 January 2020	67,653	5,969	246,389	320,011
Additions	_	39,662	_	39,662
Depreciation provided during the year Disposal as a result of early cancelation	(1,416)	(4,526)	(13,161)	(19,103)
of lease			(233,228)	(233,228)
As at 31 December 2020 and 1 January				
2021	66,237	41,105	_	107,342
Additions	189,376	7,680	_	197,056
Depreciation provided during the year	(3,341)	(9,256)		(12,597)
As at 31 December 2021 and 1 January,				
2022	252,272	39,529	_	291,801
Additions	210,381	3,681	_	214,062
Depreciation provided during the year	(6,419)	(10,390)		(16,809)
As at 31 December, 2022 and 1 January,				
2023	456,234	32,820	_	489,054
Additions	256,124	2,678	_	258,802
Depreciation provided during the period	(5,261)	(5,265)		(10,526)
As at 30 June 2023	707,097	30,233		737,330

As at 31 December 2020, 2021, 2022 and 30 June 2023, certain of the leasehold land with aggregate net carrying amount of approximately RMB66,237,000, RMB64,821,000, RMB171,150,000 and RMB298,189,000, respectively, was pledged to secure certain interest-bearing bank borrowings of the Group. Further details are given in note 27.

The Company

	Leasehold land	Buildings	Plant and machinery	Total
	RMB'000	RMB'000	RMB'000	RMB'000
As at 1 January, 2020	67,653	5,665	246,389	319,707
Additions	_	2,145	_	2,145
Depreciation provided during the year Disposal as a result of early cancelation of	(1,416)	(745)	(13,161)	(15,322)
lease			(233,228)	(233,228)

	Leasehold land	Buildings	Plant and machinery	Total
	RMB'000	RMB'000	RMB'000	RMB'000
As at 31 December 2020 and 1 January,				
2021	66,237	7,065	_	73,302
Additions	36,737	3,839	_	40,576
Depreciation provided during the year	(1,781)	(1,383)		(3,164)
As at 31 December 2021 and 1 January,				
2022	101,193	9,521	_	110,714
Additions	130,604	2,952	_	133,556
Depreciation provided during the year	(2,584)	(1,948)		(4,532)
As at 31 December, 2022 and 1 January,				
2023	229,213	10,525	_	239,738
Additions	_	1,620	_	1,620
Depreciation provided during the period	(2,381)	(1,253)		(3,634)
As at 30 June 2023	226,832	10,892		237,724

As at 31 December 2020, 2021, 2022 and 30 June 2023, certain of the leasehold land with aggregate net carrying amount of approximately RMB66,237,000, RMB64,821,000, RMB99,044,000 and RMB226,832,000, respectively, was pledged to secure certain interest-bearing bank borrowings of the Company. Further details are given in note 27.

(b) Lease liabilities

The carrying amounts of lease liabilities and the movements during each of the Relevant Periods are as follows:

The Group

	As	As at 30 June		
	2020	2021	2022	2023
	RMB'000	RMB'000	RMB'000	RMB'000
Carrying amount at the beginning of				
the year/period	289,341	44,079	41,585	35,444
New lease	39,662	7,680	3,681	2,678
Accretion of interest recognized				
during the year/period	10,924	1,986	1,814	810
Payments	(17,732)	(12,160)	(11,636)	(5,956)
Disposal as a result of early				
cancelation of lease	(278,116)			
Carrying amount at the end of the				
year/period	44,079	41,585	35,444	32,976
Analyzed into:				
Current portion	6,464	8,760	9,616	11,239
Non-current portion	37,615	32,825	25,828	21,737

The Company

	As at 31 December			As at 30 June	
	2020	2021	2022	2023	
	RMB'000	RMB'000	RMB'000	RMB'000	
Carrying amount at the beginning of					
the year/period	289,042	7,237	9,774	10,824	
New lease	2,145	3,839	2,952	1,620	
Accretion of interest recognised					
during the year/period	9,938	429	509	258	
Payments	(15,772)	(1,731)	(2,411)	(1,447)	
Disposal as a result of early					
cancelation of lease	(278,116)				
Carrying amount at the end of the					
year/period	7,237	9,774	10,824	11,255	
Analyzed into:					
Current portion	896	1,459	1,990	3,125	
Non-current portion	6,341	8,315	8,834	8,130	
rion-current portion	0,541	0,313	0,034	0,130	

(c) The amounts recognized in profit or loss in relation to leases are as follows:

The Group

	Year ended 31 December			Six months ended 30 June	
	2020	2021	2022	2022	2023
	RMB'000	RMB'000	RMB'000	RMB'000 (unaudited)	RMB'000
Interest on lease liabilities Depreciation charge of	10,924	1,986	1,814	935	810
right-of-use assets Expense relating to short-	19,103	12,597	16,809	8,001	10,526
term leases	31	524	3,797	932	1,418
Total amount recognized in					
profit or loss	30,058	15,107	22,420	9,868	12,754

C!-- --- 41--

The Company

Year e	ended 31 Decem	iber	ended 30	
2020	2021	2022	2022	2023
RMB'000	RMB'000	RMB'000	RMB'000 (unaudited)	RMB'000
9,938	429	509	242	258
15,322	3,164	4,532	1,992	3,634
	160	3,797	699	1,113
25,260	3,753	8,838	2,933	5,005
	2020 RMB'000 9,938 15,322	2020 2021 RMB'000 RMB'000 9,938 429 15,322 3,164 - 160	RMB'000 RMB'000 RMB'000 9,938 429 509 15,322 3,164 4,532 - 160 3,797	2020 2021 2022 2022 RMB'000 RMB'000 RMB'000 RMB'000 (unaudited) 9,938 429 509 242 15,322 3,164 4,532 1,992 - 160 3,797 699

- (d) The total cash outflow for leases are disclosed in note 35 to the Historical Financial Information.
- (e) Included in the lease expense, amounts of RMB2,647,000, RMB9,360,000, RMB7,701,000 and RMB4,575,000 during each of the Relevant Periods, respectively, were due to leases from related parties. Details were disclosed in note 38(b) to the Historical Financial Information.

15. OTHER INTANGIBLE ASSETS

	Software
	RMB'000
31 December 2020	
At 1 January 2020:	
Cost	617
Accumulated amortization	(92)
Net carrying amount	525
At 1 January 2020, net of accumulated amortization	525
Additions	6,948
Amortization provided during the year	(781)
At 31 December 2020, net of accumulated amortization and impairment	6,692
At 31 December 2020:	
Cost	7,565
Accumulated amortization and impairment	(873)
Net carrying amount	6,692

			Software RMB'000
			KMB 000
December 31, 2021			
At 1 January 2021:			
Cost Accumulated amortization			7,565 (873)
			(6.0)
Net carrying amount		_	6,692
At 1 January 2021, net of accumulated amortization	n and impairment		6,692
Additions	uupuu		6,283
Amortization provided during the year			(2,680)
At 31 December 2021, net of accumulated amortiza	ation and impairment		10,295
At 31 December 2021:			
Cost			13,848
Accumulated amortization and impairment			(3,553)
Net carrying amount		_	10,295
		.	
	Software	Emission rights	Total
	RMB'000	RMB'000	RMB'000
31 December 2022			
At 1 January 2022:			
Cost	13,848	_	13,848
Accumulated amortization	(3,553)		(3,553)
Net carrying amount	10,295		10,295
At 1 January 2022, net of accumulated amortization and impairment	10,295	_	10,295
Additions	19,450	5,748	25,198
Amortization provided during the year	(5,622)	(1,094)	(6,716)
At 31 December 2022, net of accumulated			
amortization and impairment	24,123	4,654	28,777
At 31 December 2022:			
Cost	33,298	5,748	39,046
Accumulated amortization and impairment	(9,175)	(1,094)	(10,269)
Net carrying amount	24,123	4,654	28,777

	Software	Emission rights	Total
	RMB'000	RMB'000	RMB'000
30 June 2023			
At 1 January 2023:			
Cost	33,298	5,748	39,046
Accumulated amortisation	(9,175)	(1,094)	(10,269)
Net carrying amount	24,123	4,654	28,777
At 1 January 2023, net of accumulated			
amortisation and impairment	24,123	4,654	28,777
Additions	10,739	_	10,739
Amortisation provided during the period	(4,036)	(654)	(4,690)
At 30 June 2023, net of accumulated			
amortisation and impairment	30,826	4,000	34,826
At 30 June 2023:			
Cost	44,037	5,748	49,785
Accumulated amortisation and impairment	(13,211)	(1,748)	(14,959)
Net carrying amount	30,826	4,000	34,826

There was no impairment provided for the Group's other intangible assets during the Relevant Periods.

The Company

	Software
	RMB'000
31 December 2020	
At 1 January 2020:	
Cost	617
Accumulated amortisation	(92)
Net carrying amount	525
At 1 January 2020, net of accumulated amortisation	525
Additions	6,382
Amortisation provided during the year	(772)
At 31 December 2020, net of accumulated amortisation and impairment	6,135
At 31 December 2020:	
Cost	6,999
Accumulated amortisation and impairment	(864)
Net carrying amount	6,135

			Software RMB'000
			KMB 000
31 December 2021			
At 1 January 2021:			
Cost			6,999
Accumulated amortisation			(864)
Net carrying amount			6,135
At 1 January 2021, net of accumulated amortisatio	n and impairment		6,135
Additions Amortisation provided during the year			2,437 (2,220)
Amortisation provided during the year			(2,220)
At 31 December 2021, net of accumulated amortis	ation and impairment		6,352
At 31 December 2021:			0.426
Cost Accumulated amortisation and impairment			9,436 (3,084)
recommend uniornsunon una impurment			(3,001)
Net carrying amount			6,352
		Emission	
	Software	rights	Total
	RMB'000	RMB'000	RMB'000
31 December 2022			
At 1 January 2022:			
Cost	9,436	_	9,436
Accumulated amortisation	(3,084)		(3,084)
Net carrying amount	6,352	_	6,352
ret carrying amount	0,332		0,332
At 1 January 2022, net of accumulated			
amortisation and impairment	6,352	_	6,352
Additions	13,629	2,080	15,709
Amortisation provided during the year	(3,945)	(351)	(4,296)
At 31 December 2022, net of accumulated			
amortisation and impairment	16,036	1,729	17,765
At 31 December 2022:	22.045	• • • • •	A
Cost	23,065	2,080	25,145
Accumulated amortisation and impairment	(7,029)	(351)	(7,380)
Net carrying amount	16,036	1,729	17,765

	Software	Emission rights	Total
	RMB'000	RMB'000	RMB '000
30 June 2023			
At 1 January 2023:			
Cost	23,065	2,080	25,145
Accumulated amortisation	(7,029)	(351)	(7,380)
Net carrying amount	16,036	1,729	17,765
At 1 January 2023, net of accumulated			
amortisation and impairment	16,036	1,729	17,765
Additions	4,404	_	4,404
Amortisation provided during the period	(2,371)	(207)	(2,578)
At 30 June 2023, net of accumulated			
amortisation and impairment	18,069	1,522	19,591
A. 20 I. 2022			
At 30 June 2023: Cost	27,469	2,080	29,549
Accumulated amortisation and impairment	(9,400)	(558)	(9,958)
recommend amortisation and impartment	(2,400)	(330)	(2,230)
Net carrying amount	18,069	1,522	19,591

16. INVESTMENTS IN JOINT VENTURES

The Group and the Company

	As	at 31 December		As at 30 June
	2020	2021	2022	2023
	RMB'000	RMB'000	RMB'000	RMB'000
Share of net assets			132,391	168,933

As at 31 December 2022 and 30 June 2023, the Group's trade receivable balances and payable balances with the joint ventures are disclosed in note 38 to the financial statements.

Particulars of the joint ventures are as follows:

Name	Particulars of shares held	Place of registration and business	Percentage of ownership interest attributable to the Group	Principal activity
SAIC REPT EV Battery System Co., Ltd. ("賽克瑞浦動力電池系統 有限公司") (SAIC REPT)	Registered capital of RMB1 each	China	34%	Manufacture and sale of battery products
Zhejiang Qingruida Precision Technology Co., Ltd. ("浙江青瑞達 精密科技有限公司") (Qingruida)	Registered capital of RMB1 each	China	40%	Manufacture and sale of battery accessories

SAIC REPT, which is considered a material joint venture of the Group, acts as the Group's strategic partner engaged in manufacture of battery products and is accounted for using the equity method.

Qingruida, which is considered a joint venture of the Group, acts as the Group's strategic partner engaged in manufacture of battery accessories and is accounted for using the equity method.

The following table illustrates the summarised financial information in respect of SAIC REPT and Qingruida adjusted for any differences in accounting policies and reconciled to the carrying amount in the financial statements:

SAIC REPT

RMB'000 RMB'000 RMB'000 RMB'000 RMB'000 RMB'000 RMB'000 Second Sec		31 December	30 June
Current assets		2022	2023
Non-current assets		RMB'000	RMB'000
Current liabilities	Current assets	915,543	918,954
Non-current liabilities	Non-current assets	244,562	326,985
Reconciliation to the Group's interest in the joint venture: Proportion of the Group's ownership Carrying amount of the investment Loss for the year/period Total comprehensive income for the year/period Qingruida 30 June 2023 RMB'0000 Current assets Non-current assets Current liabilities Reconciliation to the Group's interest in the joint venture: Proportion of the Group's ownership Carrying amount of the investment August 1998 Reconciliation to the Group's ownership Carrying amount of the investment Loss for the period (1,702	Current liabilities	(669,872)	(660,983)
Reconciliation to the Group's interest in the joint venture: Proportion of the Group's ownership Carrying amount of the investment Loss for the year/period Total comprehensive income for the year/period Qingruida 30 June 2023 RMB'000 Current assets Non-current assets Non-current liabilities Current liabilities Reconciliation to the Group's interest in the joint venture: Proportion of the Group's ownership Carrying amount of the investment Loss for the period (1,702 134,413 131,240 (4,667) (9,335 (4,667) (9,335 (4,667) (9,335 (4,667) (9,335 (4,667) (9,335 (2,133) (4,667) (9,335 (2,133) (4,667) (9,335 (4,667) (4,667) (9,335 (4,667) (4,667) (9,335 (4,667) (4,667) (9,335 (4,667) (4,	Non-current liabilities	(94,900)	(198,957)
Proportion of the Group's ownership Carrying amount of the investment		395,333	385,999
Proportion of the Group's ownership Carrying amount of the investment	Reconciliation to the Group's interest in the joint venture:		
Loss for the year/period (4,667) (9,335 Total comprehensive income for the year/period (4,667) (9,335) Qingruida 30 June 2023 RMB'000 Current assets (93,513) Current liabilities (2,133) Reconciliation to the Group's interest in the joint venture: Proportion of the Group's ownership (2arrying amount of the investment) 39,319 Loss for the period (1,702)	Proportion of the Group's ownership	34%	34%
Total comprehensive income for the year/period (4,667) (9,335) Qingruida 30 June 2023 RMB'000 Current assets 6,918 Non-current assets 93,513 Current liabilities (2,133) Reconciliation to the Group's interest in the joint venture: Proportion of the Group's ownership Carrying amount of the investment 39,319 Loss for the period (1,702)	Carrying amount of the investment	134,413	131,240
Total comprehensive income for the year/period (4,667) (9,335) Qingruida 30 June 2023 RMB'000 Current assets 6,918 Non-current assets 93,513 Current liabilities (2,133) Reconciliation to the Group's interest in the joint venture: Proportion of the Group's ownership 40% Carrying amount of the investment 39,319 Loss for the period (1,702)	Loss for the year/neriod	(4 667)	(9.335)
Current assets Non-current assets Current liabilities Reconciliation to the Group's interest in the joint venture: Proportion of the Group's ownership Carrying amount of the investment Loss for the period 30 June 2023 RMB'000 6,918 93,513 (2,133 98,298 10 1 1 1 1 1 1 1 1 1 1 1 1 1 1 1 1 1 1		· · · · ·	(9,335)
Current assets Non-current assets Current liabilities Reconciliation to the Group's interest in the joint venture: Proportion of the Group's ownership Carrying amount of the investment Loss for the period Response 1023 RMB'000 103 104 105 105 105 105 105 105 105	Qingruida		
Current assets Non-current assets Current liabilities Reconciliation to the Group's interest in the joint venture: Proportion of the Group's ownership Carrying amount of the investment Loss for the period RemB'000 6,918 93,513 98,298 40% 1,702			
Non-current assets 93,513 Current liabilities (2,133 98,298 Reconciliation to the Group's interest in the joint venture: Proportion of the Group's ownership 40% Carrying amount of the investment 39,319 Loss for the period (1,702)			RMB'000
Non-current assets 93,513 Current liabilities (2,133 98,298 Reconciliation to the Group's interest in the joint venture: Proportion of the Group's ownership 40% Carrying amount of the investment 39,319 Loss for the period (1,702)	Current accets		6.010
Reconciliation to the Group's interest in the joint venture: Proportion of the Group's ownership Carrying amount of the investment Loss for the period (2,133 98,298 40% (3,702 (1,702)			
Reconciliation to the Group's interest in the joint venture: Proportion of the Group's ownership Carrying amount of the investment Loss for the period (1,702)			(2,133)
Proportion of the Group's ownership Carrying amount of the investment Loss for the period (1,702		_	98,298
Proportion of the Group's ownership Carrying amount of the investment Loss for the period (1,702	Reconciliation to the Group's interest in the joint venture:		
Loss for the period (1,702			40%
	Carrying amount of the investment	_	39,319
	Loss for the period		(1,702)
	Total comprehensive income for the period		(1,702)

17. PREPAYMENTS, OTHER RECEIVABLES AND OTHER ASSETS

		As	at 31 December	r	As at 30 June
		2020	2021	2022	2023
		RMB'000	RMB'000	RMB'000	RMB'000
Current					
Prepayments		10,717	552,499	310,066	121,121
Value-added-tax recoverable	<i>(i)</i>	24,254	73,017	148,377	265,008
Deposits and other receivables	(ii)	1,988	13,623	259,465	51,005
		36,959	639,139	717,908	437,134
Non-Current					
Prepayments for property, plant and equipment		93,803	551,202	547,063	1,487,842*
Value-added-tax recoverable	<i>(i)</i>	_	54,993	_	_
Deposits and other receivables	(ii)	407	493	60,162	60,000
		94,210	606,688	607,225	1,547,842
The Company					
		As	at 31 December	r	As at 30 June
		2020	2021	2022	2023
		RMB'000	RMB'000	RMB'000	RMB'000
Current					
Prepayments		8,065	311,505	146,180	54,311
Value-added-tax recoverable	<i>(i)</i>	14,922	37,356	55,745	23,391
Deposits and other receivables	(ii)	1,588	22,794	37,142	44,261
		24,575	371,655	239,067	121,963
Non-Current		_	_	_	
Prepayments for property,		38,463	185,804	20 407	23,812
plant and equipment Deposits and other receivables	(ii)	162	162	30,407	102
		38,625	185,966	30,569	23,914
		30,020	,,,,,,,,,,,,,,,,,,,,,,,,,,,,,,,,,,,,	2 3,0 07	20,711

⁽i) The Group's domestic sales of goods and rendering of services are subject to PRC value-added-tax ("VAT"). Input VAT on purchases can be deducted from output VAT payable. The VAT recoverable is mainly the net difference between output and deductible input VAT. The VAT recoverable is classified as non-current asset when it is not expected to be utilized within the following 12 months.

- (ii) The financial assets included in the above balances relate to deposits and other receivables which were categorised in stage 1 at the end of each of the Relevant Periods. In calculating the expected credit loss rate, the Group considers the historical loss rate and adjusts for forward-looking factors and information. During the Relevant Periods, the deposits and other receivables had no recent history of default and past due amounts. As at the end of each of the Relevant Periods, the loss allowance was assessed to be minimal.
- * The Group's subsidiary, REPT SAIC, made large prepayments for machinery and equipment procurement for its production facility, in preparation for commercial production in the second half of 2023, which resulted in the increase of prepayments for property, plant and equipment from RMB547.063.000 as of 31 December 2022 to RMB1.487.842.000 as of 30 June 2023.

18. EQUITY INVESTMENTS DESIGNATED AT FAIR VALUE THROUGH OTHER COMPREHENSIVE INCOME

The Group and the Company

	As	As at 31 December			
	2020	2021	2022	2023	
	RMB'000	RMB'000	RMB'000	RMB'000	
Unlisted equity investments, at fair value Liuzhou Fansaike New Energy Technology Co., Ltd. ("柳州法恩賽克新能源科技 有限公司") ("Liuzhou					
Fansaike")				10,000	

In January 2023, the Company invested and held 5% shares in Liuzhou Fansaike, newly established in January 2023, with a consideration of RMB10,000,000. As at 30 June, Liuzhou Fansaike is still in construction stage and its major business is the production and sale of electrolytes. The Company made such investment as part of its strategy of ensuring stable and cost-effective supply of raw materials by investing in upstream raw material suppliers. The above equity investment was irrevocably designated at fair value through other comprehensive income as the Group considers these investments to be strategic in nature.

19. INVENTORIES

	As	at 31 December		As at 30 June
	2020	2021	2022	2023
	RMB'000	RMB'000	RMB'000	RMB'000
Raw materials	113,229	398,149	1,263,202	652,061
Work in progress	67,578	171,054	522,294	670,334
Finished goods	63,763	151,451	1,460,153	1,706,059
	244,570	720,654	3,245,649	3,028,454

The movements in the loss allowance for impairment of inventories are as follows:

	As at 31 December			As at 30 June
	2020	2021	2022	2023
	RMB'000	RMB'000	RMB'000	RMB'000
At the beginning of the year/period	23,592	7,152	89,772	64,986
Provision for impairment losses, net	(16,440)	82,620	(24,786)	264,692
At the end of the year/period	7,152	89,772	64,986	329,678

The Company

As	at 31 December		As at 30 June
2020	2021	2022	2023
RMB'000	RMB'000	RMB'000	RMB'000
116,282	372,096	737,506	400,092
67,578	166,036	317,754	524,107
55,482	142,570	1,103,659	1,049,206
239,342	680,702	2,158,919	1,973,405
	2020 RMB'000 116,282 67,578 55,482	RMB'000 RMB'000 116,282 372,096 67,578 166,036 55,482 142,570	2020 2021 2022 RMB'000 RMB'000 RMB'000 116,282 372,096 737,506 67,578 166,036 317,754 55,482 142,570 1,103,659

The movements in the loss allowance for impairment of inventories are as follows:

	As at 31 December			As at 30 June
	2020	2020 2021	2022	2023
	RMB'000	RMB'000	RMB'000	RMB'000
At the beginning of the year/period	23,592	7,152	51,024	49,364
Provision for impairment losses, net	(16,440)	43,872	(1,660)	70,910
At the end of the year/period	7,152	51,024	49,364	120,274

20. TRADE AND BILLS RECEIVABLES

The Group

	As	at 31 December		As at 30 June
	2020	2021	2022	2023
	RMB'000	RMB'000	RMB'000	RMB'000
Trade receivables	417,100	626,834	3,614,199	2,964,824
Bills receivable	196,779	430,314	664,546	920,053
Impairment	(2,053)	(3,638)	(84,688)	(331,763)
	611,826	1,053,510	4,194,057	3,553,114
Denominated in RMB	603,220	1,052,411	4,188,022	3,515,870
Denominated in USD	8,606	1,099	_	37,143
Denominated in EUR			6,035	101
	611,826	1,053,510	4,194,057	3,553,114

The Group's trading terms with its customers are mainly on credit. The credit term is generally from one to six months. The Group seeks to maintain strict control over its outstanding receivables and has a credit control process to minimize credit risk.

The Group does not hold any collateral or other credit enhancements over its trade receivable balances. Trade receivables are non-interest-bearing.

The Group's bills receivables were all aged within six months and were neither past due nor impaired.

As at 31 December 2020, 2021 and 2022 and 30 June 2023, certain of the bills receivables with net carrying amounts of RMB793,000, RMB14,069,000, RMB50,000,000 and RMB138,135,000, respectively, were pledged to secure certain of interest-bearing bank borrowings of the Group (note 27).

An aging analysis of the Group's trade receivables, based on the invoice date and net of loss allowance, as at the end of each of the Relevant Periods is as follows:

As	at 31 December		As at 30 June
2020	2021	2022	2023
RMB'000	RMB'000	RMB'000	RMB'000
355,733	527,887	2,990,487	1,943,022
49,829	65,445	511,448	309,839
6,891	20,626	18,230	376,787
2,594	9,238	9,346	3,413
415,047	623,196	3,529,511	2,633,061
	2020 RMB'000 355,733 49,829 6,891 2,594	RMB'000 RMB'000 355,733 527,887 49,829 65,445 6,891 20,626 2,594 9,238	2020 2021 2022 RMB'000 RMB'000 RMB'000 355,733 527,887 2,990,487 49,829 65,445 511,448 6,891 20,626 18,230 2,594 9,238 9,346

The movements in the loss allowance for impairment of trade receivables are as follows:

	As at 31 December			As at 30 June
	2020 RMB'000	2021	2022 RMB'000	2023
		RMB'000 RMB'000		RMB'000
At the beginning of the year/period Impairment losses, net	102 1,951	2,053 1,585	3,638 81,050	84,688 247,075
At the end of the year/period	2,053	3,638	84,688	331,763

The Group applies the simplified approach in calculating ECLs for trade receivables. Trade receivables relating to customers with known financial difficulties or significant doubt on collection are assessed individually for impairment allowance. The remaining trade receivables are grouped and collectively assessed for impairment allowance. Under the collective approach, an impairment analysis is performed at each reporting date using a provision matrix to measure expected credit losses. The provision rates are based on aging analysis for grouping of customers that have similar loss patterns. The calculation reflects the probability-weighted outcome, the time value of money and reasonable and supportable information that is available at the reporting date about past events, current conditions and forecasts of future economic conditions. Generally, trade receivables are written off according to management approval.

Set out below is the information about the credit risk exposure on the Group's trade receivables using a provision matrix:

The Group

As at 31 December 2020

	Expected credit loss rate	Gross carrying amount	Expected credit losses	Net carrying amount
	(%)	RMB'000	RMB '000	RMB'000
Provision on an individual basis Provision on a collective basis	_	_	-	-
Aged less than 3 months	0.31	356,830	1,097	355,733
Aged 3 to 6 months	1.00	50,330	501	49,829
Aged 6 to 12 months	3.39	7,133	242	6,891
Aged 1 to 2 years	7.59	2,807	213	2,594
		417,100	2,053	415,047
As at 31 December 2021				
	Expected credit loss rate	Gross carrying amount	Expected credit losses	Net carrying amount
	(%)	RMB'000	RMB'000	RMB'000
Provision on an individual basis Provision on a collective basis	100.00	50	50	-
Aged less than 3 months	0.28	529,373	1,486	527,887
Aged 3 to 6 months	1.60	66,511	1,066	65,445
Aged 6 to 12 months	2.42	21,137	511	20,626
Aged 1 to 2 years	5.38	9,763	525	9,238
	<u>.</u>	626,834	3,638	623,196

As at 31 December 2022

	Expected credit loss rate	Gross carrying amount	Expected credit losses	Net carrying amount
	(%)	RMB'000	RMB'000	RMB'000
Provision on an individual basis Provision on a collective basis	75.00	99,336	74,502	24,834
Aged less than 3 months	0.15	2,984,162	4,508	2,979,654
Aged 3 to 6 months	0.67	500,963	3,352	497,611
Aged 6 to 12 months	2.37	18,672	442	18,230
Aged 1 to 2 years	16.05	10,937	1,755	9,182
Aged over 2 years	100.00	129	129	
	<u>.</u>	3,614,199	84,688	3,529,511
As at 30 June 2023				
	Expected credit loss rate	Gross carrying amount	Expected credit losses	Net carrying amount
	(%)	RMB'000	RMB'000	RMB'000
Provision on an individual basis Provision on a collective basis	59.08	420,496	248,417	172,079
Aged less than 3 months	0.86	1,950,057	16,774	1,933,283
Aged 3 to 6 months	4.97	326,053	16,214	309,839
Ageu 5 to 6 months		,		
2	18.51	263,159	48,712	214,447
Aged 6 to 12 months Aged 1 to 2 years	18.51 30.77	263,159 4,930	48,712 1,517	214,447 3,413

In consideration of the overall economy and market condition in first half of 2023, the collection period of the Group's trade receivables is longer than previous reporting period. The ageing of trade receivables, which is the basis for calculating provision rates, increased under both collective and individual approach. Due to the above reason, the provision rate on trade receivables aged 1 to 2 years increased from 16.05% as of 31 December 2022 to 30.77% as of 30 June 2023.

2,964,824

331,763

2,633,061

The Company

	As	at 31 December		As at 30 June
	2020	2021	2022	2023
	RMB'000	RMB'000	RMB'000	RMB'000
Trade receivables	415,137	625,780	3,205,957	2,267,658
Bills receivable	196,779	428,596	597,413	715,046
Impairment	(2,053)	(3,638)	(83,628)	(288,536)
	609,863	1,050,738	3,719,742	2,694,168

The Company's trading terms with its customers are mainly on credit. The credit period is generally from one to six months. The Company seeks to maintain strict control over its outstanding receivables and has a credit control process to minimize credit risk. The Company does not hold any collateral or other credit enhancements over its trade receivable balances. Trade receivables are non-interest-bearing.

The Company's bills receivables were all aged within six months and were neither past due nor impaired.

As at 31 December 2020, 2021 and 2022 and 30 June 2023, certain of the Company's bills receivables with amounts of RMB793,000, RMB14,069,000, RMB50,000,000 and RMB138,135,000, respectively, were pledged to secure certain of interest-bearing bank borrowings of the Company (note 27).

An aging analysis of the Company's trade receivables, based on the invoice date and net of loss allowance, as at the end of each of the Relevant Periods is as follows:

	As	at 31 December		As at 30 June	
	2020	2020	2021	2022	2023
	RMB'000	RMB'000	RMB'000	RMB'000	
Within 3 months	353,770	526,833	2,642,082	1,541,673	
3 to 6 months	49,829	65,445	453,405	70,624	
6 to 12 months	6,891	20,626	18,230	364,039	
1 to 2 years	2,594	9,238	8,612	2,786	
	413,084	622,142	3,122,329	1,979,122	

The movements in the loss allowance for impairment of trade receivables are as follows:

December		30 June
2021 RMB'000	2022 RMB'000	2023 RMB'000
1,585	79,990	204,908
3,638	83,628	288,536
	2021 RMB'000 2,053 1,585	RMB'000 RMB'000 2,053 3,638 1,585 79,990

The Company apply the simplified approach in calculating ECLs for trade receivables. Trade receivables relating to customers with known financial difficulties or significant doubt on collection are assessed individually for impairment allowance. The remaining trade receivables are grouped and collectively assessed for impairment allowance. Under the collective approach, an impairment analysis is performed at each reporting date using a provision matrix to measure expected credit losses. The provision rates are based on aging analysis for grouping of customers that have similar loss patterns. The calculation reflects the probability-weighted outcome, the time value of money and reasonable and supportable information that is available at the reporting date about past events, current conditions and forecasts of future economic conditions. Generally, trade receivables are written off according to management approval.

As at 31 December 2020

	Expected credit loss rate	Gross carrying amount	Expected credit losses	Net carrying amount
	(%)	RMB'000	RMB'000	RMB'000
Provision on an individual basis Provision on a collective basis	-	_	-	-
Aged less than 3 months	0.31	354,867	1,097	353,770
Aged 3 to 6 months	1.00	50,330	501	49,829
Aged 6 to 12 months	3.39	7,133	242	6,891
Aged 1 to 2 years	7.59	2,807	213	2,594
		415,137	2,053	413,084
As at 31 December 2021				
	Expected	Gross		
	credit loss	carrying	Expected	Net carrying
	rate	amount	credit losses	amount
	(%)	RMB'000	RMB'000	RMB '000
Provision on an individual basis Provision on a collective basis	100.00	50	50	-
Aged less than 3 months	0.28	528,319	1,486	526,833
Aged 3 to 6 months	1.60	66,511	1,066	65,445
Aged 6 to 12 months	2.42	21,137	511	20,626
Aged 1 to 2 years	5.38	9,763	525	9,238
		625,780	3,638	622,142
As at 31 December 2022				
	Expected credit loss rate	Gross carrying amount	Expected credit losses	Net carrying amount
	(%)	RMB'000	RMB'000	RMB'000
Provision on an individual basis Provision on a collective basis	75.00	99,336	74,502	24,834
Aged less than 3 months	0.15	2,635,230	3,981	2,631,249
Aged 3 to 6 months	0.67	442,527	2,959	439,568
Aged 6 to 12 months	2.37	18,672	442	18,230
Aged 1 to 2 years	16.05	10,063	1,615	8,448
Aged over 2 years	100.00	129	129	
		3,205,957	83,628	3,122,329

As at 30 June 2023

	Expected credit loss rate	Gross carrying amount	Expected credit losses	Net carrying amount
	(%)	RMB'000	RMB'000	RMB'000
Provision on an individual basis Provision on a collective basis	57.60	386,218	222,447	163,771
Aged less than 3 months	0.86	1,545,226	13,292	1,531,934
Aged 3 to 6 months	4.97	74,320	3,696	70,624
Aged 6 to 12 months	18.51	257,710	47,703	210,007
Aged 1 to 2 years	30.77	4,055	1,269	2,786
Aged over 2 years	100.00	129	129	
		2,267,658	288,536	1,979,122

21. CONTRACT ASSETS

The Group

	As	at 31 December		As at 30 June
	2020	2021	2022	2023
	RMB'000	RMB'000	RMB'000	RMB'000
Contract assets arising from: Sale of products	6,686	20,935	113,426	169,022
Impairment				(2,027)
	6,686	20,935	113,426	166,995

Contract assets are initially recognized for revenue earned from the sale of products as the receipt of consideration is conditional.

The Group and the Company seeks to maintain strict control over its outstanding contract assets and has a credit control process to minimize credit risk. The Group and the Company does not hold any collateral or other credit enhancements over its contract assets balances. Contract assets are non-interest-bearing.

During the year ended 31 December 2020, 2021 and 2022 and the six months ended 30 June 2023, nil, nil, nil and RMB2,027,000, respectively, was recognised as an allowance for expected credit losses on contract assets.

The expected timing of recovery or settlement for contract assets at the end of each of the Relevant Periods is as follows:

	As	at 31 December		As at 30 June
	2020	2021	2022	2023
	RMB'000	RMB'000	RMB'000	RMB'000
Within one year	35	1,490	97,425	78,058
After one year	6,651	19,445	16,001	88,937
	6,686	20,935	113,426	166,995

The movements in the loss allowance for impairment of contract assets are as follows:

	As	at 31 December		As at 30 June
	2020	2021	2022	2023
	RMB'000	RMB'000	RMB'000	RMB'000
At the beginning of the year/period	_	_	_	_
Impairment losses, net				2,027
At the end of the year/period				2,027
The Company				
	As	at 31 December		As at 30 June
	2020	2021	2022	2023
	RMB'000	RMB'000	RMB'000	RMB'000
Contract assets arising from: Sale of products	6,686	20,920	75,622	132,628
Impairment				(2,027)

The expected timing of recovery or settlement for contract assets at the end of each of the Relevant Periods is as follows:

	As	at 31 December		As at 30 June
	2020	2021	2022	2023
	RMB'000	RMB'000	RMB'000	RMB'000
Within one year	35	1,475	59,621	41,664
After one year	6,651	19,445	16,001	88,937
	6,686	20,920	75,622	130,601

The movements in the loss allowance for impairment of contract assets are as follows:

	As	at 31 December		As at 30 June
	2020	2021	2022	2023
	RMB'000	RMB'000	RMB'000	RMB'000
At the beginning of the year/period	_	_	_	_
Impairment losses, net				2,027
At the end of the year/period				2,027

An impairment analysis is performed at each reporting date using a provision matrix to measure expected credit losses. The provision rates are based on those of the trade receivables as the contract assets and the trade receivables are from the same customer bases. The provision rates of contract assets are based on the ageing from invoice of trade receivables for groupings of various customer segments with similar loss patterns. The calculation reflects the probability-weighted outcome, the time value of money and reasonable and supportable information that is available at the reporting date about past events, current conditions and forecasts of future economic conditions. Generally, contract assets are written off according to management approval, which the amounts were immaterial during the Related Periods.

The expected credit losses of the Group's contract assets for the years ended 31 December 2020, 2021 and 2022 were assessed to be minimal. Set out below is the information about the credit risk exposure on the Group's contract assets using a provision matrix for the six months ended 30 June 2023:

	Six months ended 30 June
	2023
Expected credit loss rate	1.20%
Gross carrying amount (RMB'000)	169,022
Expected credit losses (RMB'000)	2,027

22. FINANCIAL ASSETS AT FAIR VALUE THROUGH PROFIT OR LOSS

The Group and the Company

		As	at 31 December	r	As at 30 June
		2020	2021	2022	2023
		RMB'000	RMB'000	RMB'000	RMB'000
Current Other unlisted investments, at					
fair value	<i>(i)</i>	50,454	_	15,000	115,497
Forward foreign exchange contracts				2,186	1,462
		50,454	_	17,186	116,959

(i) The unlisted investments were wealth management products issued by banks in Mainland China. They were mandatorily classified as financial assets at fair value through profit or loss as their contractual cash flows are not solely payments of principal and interest. As at 31 December 2020, 2021, 2022 and 30 June 2023, the unlisted investments amounting RMB50,454,000, nil, and RMB15,000,000 and RMB115,497,000, respectively, were pledged for issuance of bills payables.

23. CASH AND CASH EQUIVALENTS AND RESTRICTED CASH

		As	s at 31 Decembe	r	As at 30 June
		2020	2021	2022	2023
		RMB'000	RMB'000	RMB'000	RMB'000
Cash and bank balances		146,432	580,510	4,961,073	4,221,485
Time deposits		40,848	817,324	1,783,517	1,657,855
		187,280	1,397,834	6,744,590	5,879,340
Less:					
Restricted time deposits:					
Pledged for issuance of bills Pledged for issuance of		40,746	810,300	1,749,158	1,409,165
letter of guarantee	<i>(i)</i>	102	7,024	34,359	48,691
Restricted bank deposits: Pledged for issuance of					
bills	(ii)	_	_	_	300,000
Pledged for bank facilities	(iii)	2	3	60,011	100,032
Cash and cash equivalents		146,430	580,507	4,901,062	4,021,452
Denominated in USD		117,598	1,036	34,874	1,015
Denominated in RMB		69,682	1,396,798	6,709,713	5,876,705
Denominated in EUR				3	1,620
		187,280	1,397,834	6,744,590	5,879,340

⁽i) As at 31 December 2020, 2021, 2022 and 30 June 2023, the deposits of RMB102,000, RMB7,024,000, RMB34,359,000 and RMB48,691,000, respectively, were pledged to issue the letter of guarantee in banks to provide guarantees in respect of purchase contracts signed with suppliers.

⁽ii) As at 30 June 2023, the restricted bank deposits of RMB300,000,000 were pledged for issuance of bills payables.

⁽iii) As at 31 December 2022 and 30 June 2023, the restricted bank deposits of RMB60,011,000 and RMB100,032,000 were pledged for bank facilities.

The Company

		As	at 31 December	r	As at 30 June
		2020	2021	2022	2023
		RMB'000	RMB'000	RMB'000	RMB'000
Cash and bank balances		3,496	523,576	4,614,879	3,715,306
Time deposits		13,089	442,787	1,086,011	877,691
		16,585	966,363	5,700,890	4,592,997
Less:					
Restricted time deposits:					
Pledged for issuance of bills		12,987	435,763	1,055,952	643,645
Pledged for issuance of letter of guarantee	(i)	102	7,024	30,059	34,047
Restricted bank deposits: Pledged for issuance of	(*)	102	7,02	20,027	2 .,0 . /
bills	(ii)	-	_	_	300,000
Other restricted bank deposits	(iii)	2	3	60,011	100,032
deposits	(111)				
Cash and cash equivalents		3,495	523,573	4,554,868	3,515,273
Denominated in USD		150	1,036	31,135	761
Denominated in RMB Denominated in EUR		16,435	965,327	5,669,752 3	4,590,616 1,620
Denominated in EUK				3	1,020
		16,585	966,363	5,700,890	4,592,997

- (i) As at 31 December 2020, 2021 and 2022, and 30 June 2023, the deposits of RMB102,000, RMB7,024,000, RMB30,059,000 and RMB34,047,000, respectively, were pledged to issue the letter of guarantee in banks to provide guarantees in respect of purchase contracts signed with suppliers.
- (ii) As at 30 June 2023, the restricted bank deposits of RMB300,000,000 were pledged for issuance of bills payables.
- (iii) As at 31 December 2022 and 30 June 2023, the restricted bank deposits of RMB60,011,000 and RMB100,032,000 were pledged for bank facilities.

The RMB is not freely convertible into other currencies, however, under Mainland China's Foreign Exchange Control Regulations and Administration of Settlement, Sale and Payment of Foreign Exchange Regulations, the Group is permitted to exchange RMB for other currencies through banks authorized to conduct foreign exchange business.

Cash at banks earns interest at floating rates based on daily bank deposit rates. Short term time deposits are made for varying periods of between one day and three months, depending on the immediate cash requirements of the Group, and earn interest at the respective short term time deposit rates. The bank balances and time deposits are deposited with creditworthy banks with no recent history of default.

24. TRADE AND BILLS PAYABLES

An aging analysis of the trade and bills payables as at the end of each of the Relevant Periods, based on the invoice date, is as follows:

The Group

	As	at 31 December		As at 30 June
	2020	2021	2022	2023
	RMB'000	RMB'000	RMB'000	RMB'000
Within 1 year	586,119	1,660,128	6,772,880	5,814,714
1 to 2 years	490	184	444	88,214
Over 2 years				19
	586,609	1,660,312	6,773,324	5,902,947
The Company				
	As	at 31 December		As at 30 June
	As	at 31 December	2022	
			2022 RMB'000	30 June
Within 1 year	2020	2021		30 June 2023
	2020 RMB'000	2021 RMB'000	RMB'000	30 June 2023 RMB'000
Within 1 year	2020 RMB'000 558,870	2021 RMB'000	<i>RMB'000</i> 4,866,809	30 June 2023 RMB'000 3,951,337

The trade payables are non-interest-bearing and are normally settled on 90 to 180 day terms.

25. OTHER PAYABLES AND ACCRUALS

	As	As at 30 June		
	2020	2021	2022	2023
	RMB'000	RMB'000	RMB'000	RMB'000
Payable for purchase of property,				
plant and equipment	139,601	913,246	2,199,559	3,105,719
Salary payables	30,307	113,900	307,610	311,290
Deposit received	_	134,624	184,371	125,366
Other tax payables	3,145	3,908	35,722	64,844
Other payables and accruals	35,468	30,848	60,366	56,613
	208,521	1,196,526	2,787,628	3,663,832
				_

The Company

	As	at 31 December		As at 30 June	
	2020	2021	2022	2023	
	RMB'000	RMB'000	RMB'000	RMB'000	
Payable for purchase of property,					
plant and equipment	138,705	532,790	1,017,042	1,140,243	
Salary payables	27,008	83,956	205,743	186,203	
Deposit received	_	131,227	151,762	89,433	
Other tax payables	3,045	1,030	23,535	25,486	
Others payables and accruals	8,133	20,960	18,281	15,262	
	176,891	769,963	1,416,363	1,456,627	

Other payables are unsecured and non-interest-bearing, repayable within 1 year. The fair values of other payables at the end of each of the Relevant Periods approximated to their corresponding carrying amounts.

26. CONTRACT LIABILITIES

Details of contract liabilities are as follows:

	As	As at 30 June		
	2020	2021	2022	2023
	RMB'000	RMB'000	RMB'000	RMB'000
Short-term advances received from customers				
Sales of goods	8,855	158,538	184,408	303,411
The Company	As	at 31 December		As at 30 June
	2020	2021	2022	2023
	RMB'000	RMB'000	RMB'000	RMB'000
Short-term advances received from customers				
Sales of goods	8,855	155,156	137,504	113,299

27. INTEREST-BEARING BANK AND OTHER BORROWINGS

		As at	31 Decembe	er 2020	As at	31 Decembe	er 2021	As at	31 Decembe	er 2022	As a	at 30 June	2023
	Notes	Effective interest rate	Maturity		Effective interest rate	Maturity		Effective interest rate	Maturity		Effective interest rate	Maturity	
		(%)		RMB'000	(%)		RMB'000	(%)		RMB'000	(%)		RMB'000
Current Bank loans – pledged and guaranteed	(a)	4.00	2021	100,134	4.35	2022	160,193	-	_	_	-	- 2023-	-
Bank loans - pledged	(b)	2.80	2021	793	2.80	2022	14,069	3.85	2023	100,033	3.00-3.85	2024	327,111
Bank loans – guaranteed Bank loans – unsecured Current portion of long	(c) (d)	-	-	-	4.00	2022	100,111	3.85 4.15-4.20	2023 2023	5,005 200,231	3.05-3.85	2023- 2024 -	355,346
term bank loans – pledged and guaranteed Current portion of long	(a)	4.65	2021	72,278	4.65	2022	72,140	4.30	2023	1,772	4.20-4.30		2,040
term bank loans – pledged Current portion of long	(b)	-	-	-	-	-	-	3.20-4.60	2023	2,662	3.20-4.30		2,719
term bank loans – guaranteed Current portion of long	(c)	-	-	-	4.10	2022	20,623	3.90	2023	343	3.05-3.90	2023- 2024	620
term bank loans – unsecured Current portion of long	(d)	-	-	-	-	-	-	3.60	2023	1,148	3.05-3.60	2023- 2024	2,320
term other loans – pledged	(e)	-	-		-	-		4.80	2023	154,015	4.70	2023- 2024	153,240
				173,205			367,136			465,209			843,396
Non-current Bank loans – pledged and guaranteed	(a)	4.65	2022- 2023	108,000	4.65	2023	36,000	4.30	2025- 2030 2024-	1,484,276	4.20-4.30	2025- 2031 2024-	1,708,000
Bank loans - pledged	(b)	-	-	-	-	- 2023-	-	3.20-4.60		2,100,369	3.20-4.30		2,325,583
Bank loans - guaranteed	(c)	-	-	-	4.10	2026	175,440	3.90	2025	311,940	3.05-3.90		659,113
Bank loans - unsecured	(d)	-	-	-	-	-	-	3.60	2024	26,880	3.05-3.60	2026	1,411,320
Other loans - pledged	(e)	-	-		-	-		4.80	2024- 2025	262,500	4.70	2024- 2025	187,500
				108,000			211,440			4,185,965			6,291,516
				281,205			578,576			4,651,174			7,134,912

	As	at 31 December		As at 30 June
	2020	2021	2022	2023
	RMB'000	RMB'000	RMB'000	RMB'000
Analyzed into:				
Bank loans repayable:				
Within one year or on demand	173,205	367,136	311,194	690,156
In the second year	72,000	38,040	275,924	1,373,678
In the third to fifth years, inclusive	36,000	173,400	2,019,990	3,012,148
Beyond five years			1,627,551	1,718,190
	281,205	578,576	4,234,659	6,794,172
Other borrowings repayable:				
Within one year or on demand	_	_	154,015	153,240
In the second year	_	_	150,000	150,000
In the third to fifth years, inclusive			112,500	37,500
			416,515	340,740
	281,205	578,576	4,651,174	7,134,912

- (a) As at 31 December 2020 and 2021, certain of the Group's bank borrowings with the amounts of RMB280,412,000, RMB268,333,000, respectively, were secured by:
 - the pledge of certain of the Group's leasehold land with a carrying amount of RMB66,237,000, RMB64,821,000; and
 - the guarantee from Fujian Dingxin Industrial Co., Ltd.* ("福建鼎信實業有限公司") ("Dingxin"),
 a company ultimately controlled by Mr. Xiang Guangda. During the year of 2022, the guarantee from Dingxin has been released as the Group fully repaid the bank borrowings.

As at 31 December 2022 and 30 June 2023, certain of the Group subsidiary's bank borrowings with the amounts of RMB1,486,048,000 and RMB1,710,040,000, respectively, were secured by;

- the pledge of certain of the Group's leasehold land with a carrying amount of RMB72,106,000 and RMB71,357,000;
- the pledge of certain of the Group's property, plant and equipment with a carrying amount of RMB1,190,032,000 and RMB1,505,606,000 and
- the guarantee from the Company.
- (b) As at 31 December 2020, 2021, 2022 and 30 June 2023, certain of the Group's bank borrowings with the amount of RMB793,000, RMB14,069,000, RMB50,000,000 and RMB138,135,000, respectively, were secured by the pledge of certain of the Group's bills receivables with carrying amount of RMB793,000, RMB14,069,000, RMB50,000,000 and RMB138,135,000.

As at 31 December 2022 and 30 June 2023, certain of the Group's bank borrowings with the amounts of RMB2,153,064,000 and RMB2,517,278,000, respectively, were secured by:

- the pledge of certain of the Group's leasehold land with a carrying amount of RMB99,044,000 and RMB226,832,000;
- the pledge of certain of the Group's property, plant and equipment with a carrying amount of RMB1,735,705,000 and RMB1,942,872,000.

(c) As at 31 December 2021, certain of the Group's bank borrowings with the amount of RMB196,063,000 and RMB100,111,000, respectively, were guaranteed by Dingxin and Fujian Qingtuo Nickel Industry Co., Ltd.* ("福建青拓鎳業有限公司") ("Qingtuo Nickel"), a company ultimately controlled by Mr. Xiang Guangda. During the year of 2022, the guarantees from Dingxin and Qingtuo Nickel have been released as the Group fully repaid the bank borrowings during the year of 2022.

As at 31 December 2022 and 30 June 2023, certain of the Company's bank borrowings with the amount of RMB317,288,000 and RMB367,328,000 were guaranteed by BatteroTech Jiashan, a subsidiary of the Company.

As at 30 June 2023, certain of the Group's bank borrowings with the amounts of RMB647,751,000, were guaranteed by the Company.

- (d) As at 31 December 2022 and 30 June 2023, certain of the Group's bank borrowings with the amounts of RMB228,259,000 and RMB1,413,640,000 were unsecured.
- (e) As at 31 December 2022 and 30 June 2023, the Group's borrowing with the amounts of RMB416,515,000 and RMB340,740,000, respectively, was secured by the pledge of certain of the Group's property, plant and equipment with carrying amount of RMB556,410,000 and RMB505,366,000.

The Company

							r 2021						2023
Λ	Votes	Effective interest rate	Maturity		Effective interest rate	Maturity		Effective interest rate	Maturity		Effective interest rate	Maturity	
		(%)		RMB'000	(%)		RMB'000	(%)		RMB'000	(%)		RMB'000
Current Bank loans – pledged		4.00		100.101	405		460.400						
and guaranteed	(a)	4.00	2021	100,134	4.35	2022	160,193	-	-	-	-	2023-	-
Bank loans - guaranteed	(b) (c) (d)	2.80	2021 - -	793 - -		2022 2022 -	14,069 100,111 -		2023 2023 2023	100,033 5,005 200,231	3.00-3.85 3.85		327,111 5,005 -
term bank loans – pledged and guaranteed Current portion of long	(a)	4.65	2021	72,278	4.65	2022	72,140	-	-	-	-	-	-
Current portion of long	(b)	-	-	-	-	-	-	3.20-4.60	2023	2,662	3.20-4.30		2,718
term bank loans – guaranteed Current portion of long	(c)	-	-	-	4.10	2022	20,623	3.90	2023	343	3.80-3.90	2023- 2024	338
term bank loans – unsecured Current portion of long	(d)	-	-	-	-	-	-	3.60	2023	1,148	3.60	2023- 2024	1,147
term other loans -	(e)	-	-		-	-		4.80	2023	154,015	4.70	2023- 2024	153,240
Non-current				173,205			367,136			463,437			489,559
Bank loans - pledged	(a)	4.65	2022- 2023	108,000	4.65	2023	36,000	-	- 2024-	-	-	- 2024-	-
Bank loans - pledged	(b)	-	-	-	-	-	-	3.20-4.60	2028	2,100,369	3.20-4.30	2033	2,325,583
· ·	(c) (d)	-	-	-	4.10	2023- 2026 -	175,440 -		2025 2024 2024-	311,940 26,880	3.80-3.90 3.60	2025- 2033 2024 2024-	311,940 26,320
Other loans - pledged	(e)	-	-		-	-		4.80	2025	262,500	4.70	2025	187,500
				108,000			211,440			2,701,689			2,851,343
				281,205			578,576			3,165,126			3,340,902

	As	at 31 December		As at 30 June
	2020	2021	2022	2023
	RMB'000	RMB'000	RMB'000	RMB'000
Analysed into:				
Bank loans repayable:				
Within one year or on demand	173,205	367,136	309,421	336,319
In the second year	72,000	38,040	275,924	723,678
In the third to fifth years, inclusive	36,000	173,400	1,719,992	702,166
Beyond five years			443,274	237,999
	281,205	578,576	2,748,611	3,000,162
Other borrowings repayable:				
Within one year or on demand	_	_	154,015	153,240
In the second year	_	_	150,000	150,000
In the third to fifth years, inclusive			112,500	37,500
			416,515	340,740
	281,205	578,576	3,165,126	3,340,902

- (a) As at 31 December 2020 and 2021, certain of the Company's bank borrowings with the amounts of RMB280,412,000, RMB268,333,000, respectively, were secured by:
 - the pledge of certain of the Group's leasehold land with a carrying amount of RMB66,237,000, RMB64,821,000; and
 - the guarantee from Dingxin, a company ultimately controlled by Mr. Xiang Guangda. During the year of 2022, the guarantee from Dingxin has been released as the Group fully repaid the bank borrowings.
- (b) As at 31 December 2020, 2021, 2022 and 30 June 2023, certain of the Company's bank borrowings with the amount of RMB793,000, RMB14,069,000, RMB50,000,000 and RMB138,135,000, respectively, were secured by the pledge of certain of the Company's bills receivables with carrying amount of RMB793,000, RMB14,069,000, RMB50,000,000 and RMB138,135,000.

As at 31 December 2022 and 30 June 2023, certain of the Group's bank borrowings with the amounts of RMB2,153,064,000 and RMB2,517,277,000, respectively, were secured by:

- the pledge of certain of the Group's leasehold land with a carrying amount of RMB99,044,000 and RMB226,832,000
- the pledge of certain of the Group's property, plant and equipment with a carrying amount of RMB1,735,705,000 and RMB1,942,872,000.
- (c) As at 31 December 2021, certain of the Company's bank borrowings with the amount of RMB196,063,000 and RMB100,111,000, respectively, were guaranteed by Dingxin and Qingtuo Nickel, a company ultimately controlled by Mr. Xiang Guangda. During the year of 2022, the guarantees from Dingxin and Qingtuo Nickel have been released as the Group fully repaid the bank borrowings during the year of 2022.

As at 31 December 2022 and 30 June 2023, certain of the Company's bank borrowings with the amount of RMB317,288,000 and RMB317,283,000 were guaranteed by BatteroTech Jiashan, a subsidiary of the Company.

- (d) As at 31 December 2022 and 30 June 2023, certain of the Group's bank borrowings with the amounts of RMB228,259,000 and RMB27,467,000 were unsecured.
- (e) As at 31 December 2022 and 30 June 2023, the Group's borrowing with the amounts of RMB416,515,000 and RMB340,740,000, respectively, was secured by the pledge of certain of the Group's property, plant and equipment with carrying amount of RMB556,410,000 and RMB505,366,000.

28. DEFERRED GOVERNMENT GRANTS

The Group

	As a	As at 30 June		
	2020	2021	2022	2023
	RMB'000	RMB'000	RMB'000	RMB'000
At the beginning of the year/period	30,806	43,637	66,685	168,367
Addition	14,929	27,080	110,621	131,308
Amortization during the year/period	(2,098)	(4,032)	(8,939)	(8,745)
At the end of the year/period	43,637	66,685	168,367	290,930
Current portion	3,904	6,389	13,355	22,707
Non-current portion	39,733	60,296	155,012	268,223
•				_

The Company

	As :	30 June		
	2020	2021	2022	2023
	RMB'000	RMB'000	RMB'000	RMB'000
At the beginning of the year/period	30,806	43,637	66,685	110,245
Addition	14,929	27,080	51,000	42,032
Amortization during the year/period	(2,098)	(4,032)	(7,440)	(5,256)
At the end of the year/period	43,637	66,685	110,245	147,021
Current portion	3,904	6,389	10,365	10,720
Non-current portion	39,733	60,296	99,880	136,301

29. PROVISIONS

The Group

	As a	As at 30 June		
	2020	2021	2022	2023
	RMB'000	RMB'000	RMB'000	RMB'000
At the beginning of the year/period	3,820	20,729	49,958	272,077
Addition	20,060	36,653	239,078	88,946
Amount utilized during the year/period	(3,151)	(7,424)	(16,959)	(20,740)
At the end of the year/period Portion classified as current	20,729	49,958	272,077	340,283
liabilities	2,139	2,804	48,534	86,302
Non-current portion	18,590	47,154	223,543	253,981

The Company

	As a	at 31 December		As at 30 June
	2020	2021	2022	2023
	RMB'000	RMB'000	RMB'000	RMB'000
At the beginning of the year/period	3,820	20,729	49,505	247,816
Addition	20,060	36,177	215,270	75,379
Amount utilized during the year/period	(3,151)	(7,401)	(16,959)	(19,835)
At the end of the year/period Portion classified as current	20,729	49,505	247,816	303,360
liabilities	2,139	2,744	42,719	78,898
Non-current portion	18,590	46,761	205,097	224,462

The Group provides warranties of 3 to 8 years to its customers on the battery products. The amount of the provision for the warranties is estimated based on the Group's recent claims, past warranty data and the weight of all possible results and their related probabilities. As the Group continues to upgrade its product design and introduce new models, the recent claims may not represent the claims it will face in the future for past sales. Any increase or decrease in provision will affect the profit and loss in future years. The estimation basis is reviewed on an ongoing basis and revised where appropriate.

30. PAID-IN CAPITAL/SHARE CAPITAL

The paid-in capital/share capital of the Company as at the end of each Relevant Periods was RMB300,000,000, and RMB1,463,415,000, RMB2,160,803,850 and RMB2,160,803,850, respectively. The movements are as follows:

		Numbers of ordinary shares	Paid-in capital/ Share capital
			RMB'000
As at 1 January 2020 Capital contribution from shareholders		N/A N/A	300,000
As at 31 December 2020		N/A	300,000
Capital contribution from shareholders	(a)	N/A	1,163,415
As at 31 December 2021 Issue of ordinary shares upon conversion into a joint		N/A	1,463,415
stock company	<i>(b)</i>	1,463,414,634	_
Issue of shares	(c)	697,389,216	697,389
As at 31 December 2022 Issue of shares		2,160,803,850	2,160,804
As at 30 June 2023		2,160,803,850	2,160,804

(a) In August 2021, the Company received capital contributions of RMB612,000,000, RMB198,000,000, RMB72,000,000 and RMB18,000,000 in cash from Yongqing Technology, Wenzhou Jingli Business Service Partnership (Limited Partnership) ("溫州景鋰商務服務合夥企業(有限合夥)"), Wenzhou Ruili Enterprise Development Partnership (Limited Partnership) ("溫州瑞鋰企業發展合夥企業(有限合夥)") and Wenzhou Qingshan Metal Material Partnership (Limited Partnership) ("溫州青衫金屬材料合夥企業 (有限合夥)"), respectively, which was fully recognized in paid-in capital.

In November 2021, the Company received capital contributions of RMB1,524,444,000 and RMB190,556,000 in cash from Yongqing Technology and Wenzhou Zhuorui Energy Saving Technology Partnership (Limited Partnership) ("溫州卓瑞節能技術合夥企業(有限合夥)"), respectively. Out of which RMB263,415,000 was credited to the Company's paid-in capital and RMB1,451,585,000 was credited to the Company's capital reserves, respectively.

- (b) In April 2022, the Company converted into a joint stock company with limited liability under the Company Law of the PRC. The net assets of the Company as of the conversion base date amounting to RMB2,093,173,000 were converted into 1,463,414,634 ordinary shares at RMB1.00 each. The excess of net assets converted over nominal value of the ordinary shares was credited to the Company's capital reserves.
- (c) In April 2022, the Company issued 261,188,524 shares in total with par value of RMB1.00 each to Wenzhou Transportation Group Co., Ltd. ("溫州市交通運輸集團有限公司") ("Wenzhou Transportation"), Qingdao SAIC Innovation and Upgrade Industry Equity Investment Fund Partnership (Limited Partnership) ("青島上汽創新升級產業股權投資基金合夥企業(有限合夥)"), and Jiaxing SAIC Qirui Equity Investment Partnership (Limited Partnership) ("嘉興上汽頒瑞股權投資合夥企業(有限合夥)"). The total proceeds of RMB2,900,000,000 were received in April and May 2022, with approximately RMB261,188,000 and RMB2,638,812,000 credited to the Company's share capital and capital reserves, respectively.

In June 2022, the Company issued 39,273,141 shares in total with par value of RMB1.00 each to Yongqing Technology. The total proceeds of RMB460,000,000 were received in July 2022 with approximately RMB39,273,000 and RMB420,727,000 credited to the Company's share capital and capital reserves, respectively.

In August 2022 and September 2022, the Company issued 396,927,551 shares with par value of RMB1.00 each to 33 investors (collectively, the "Series B Investors") with a cash consideration of an aggregate amount of RMB5,580,779,000. The total proceeds were received in 2022, with approximately RMB396,928,000 and RMB5,183,851,000 credited to the Company's share capital and capital reserves, respectively.

31. RESERVE

The amounts of the Group's reserves and the movements therein are presented in the consolidated statement of changes in equity of the Historical Financial Information.

(i) Capital reserve

The capital reserve mainly comprises the capital/share premium of the Company and the difference between the aggregate of the then net assets of the non-controlling interests acquired and the consideration paid by the Group.

- (a) In August 2021, the Company and the remaining three shareholders, Wenzhou Chenshan Enterprise Management Partnership (Limited Partnership) ("溫州辰杉企業管理合夥企業(有限合夥)") ("Wenzhou Chenshan"), Wenzhou Futang Enterprise Management Partnership (Limited Partnership) ("溫州富堂企業管理合夥企業(有限合夥)") ("Wenzhou Futang") and Shanghai Wanlu Investment Co., Ltd. ("上海萬祿投資有限公司") ("Shanghai Wanlu") of BatteroTech Shanghai made a capital contribution amounting to RMB659,000,000, RMB114,400,000, RMB45,600,000 and RMB81,000,000 to BatteroTech Shanghai in cash, respectively. Consequently, the Group's proportion of ownership in BatteroTech Shanghai had been increased from 51% to 71%, while that of Wenzhou Chenshan, Wenzhou Futang and Shanghai Wanlu had been decreased from 49% to 29% in total. The difference between the aggregate of the then net assets of the non-controlling interests acquired and the consideration paid by the Company amounting to RMB21,151,000 debited to capital reserve and credited to non-controlling interest.
- (b) In June 2022, the Company acquired 29% interest of Guangdong REPT BATTERO from Ruitu Energy Co., Ltd. ("瑞途能源有限公司") ("Ruitu Energy"). Consequently, the Group's proportion of ownership in Guangdong REPT BATTERO had been increased from 71% to 100%. The difference between the net assets of the non-controlling interests acquired and the consideration paid amounting RMB339,000 was recognized in capital reserve.

(ii) Merger reserve

BatteroTech Shanghai acquired a 100% interest in BatteroTech Jiashan on 29 June 2021 and the Company acquired a 51% interest in BatteroTech Shanghai on 16 August 2021. After this business combination, the Company effectively owned 51% interest in BatteroTech Shanghai and BatteroTech Jiashan. As BatteroTech Shanghai and BatteroTech Jiashan were companies ultimately controlled by Yongqing Technology, the controlling shareholder of the Group, the above transactions were recognized as business combination under common control.

The effects of the above-mentioned business combination under common control for the year ended 31 December 2020 represented the paid-in capital contributed by the then shareholder of BatteroTech Shanghai and BatteroTech Jiashan as at 31 December 2020, 51% of which amounting to RMB117,817,000 was recognized in merger reserve and the remaining 49% amounting to RMB113,197,000 was recognized in non-controlling interest.

The effects of the above-mentioned business combination under common control for the year ended 31 December 2021 represented the combination of the following items:

- On 26 June 2021, an additional paid-in capital of RMB259,724,000 was contributed by BatteroTech
 Jiashan's then shareholder, 51% of which amounting RMB132,460,000 was recognized in merger
 reserve, and the remaining 49% amounting to RMB127,264,000 was recognized in non-controlling
 interests;
- On 29 June 2021, BatteroTech Shanghai acquired BatteroTech Jiashan's 100% interest with a consideration of USD60,000,000, equivalent to RMB392,256,000, which was recorded as the deduction of the capital reserve, merger reserve and non-controlling interests by RMB774,000, RMB199,277,000 and RMB192,205,000, respectively, according to the shareholding percentage of the Company and non-controlling interest in BatteroTech Jiashan.
- On 16 August 2021, the Company acquired BatteroTech Shanghai's 51% interest with a consideration of RMB51,000,000, which was recorded as a deduction of the merger reserve.

32. SHARE INCENTIVE SCHEME

2021 Incentive Scheme

On 31 August 2021, a share incentive scheme (the "2021 Incentive Scheme") was approved by the shareholders.

Pursuant to the 2021 Incentive Scheme, incentives will be awarded to the eligible participants in the form of (i) type A awarded shares; and (ii) type B awarded shares.

The scope of eligible participants for the Incentive Scheme shall include directors, senior management and other key employees of the Group who, in the opinion of the Board, contribute directly to the overall business performance and sustainable development of the Group. The list of eligible participants and the number of shares to be granted shall be determined by the Board. All eligible participants must be the employees of the Group, who have entered into labor contracts with the Company or its subsidiaries, during the appraisal period of the Incentive Scheme.

(i) 2021 Type A Awarded Shares

On 31 August 2021, a total of 112,999,000 shares of the Company were awarded to the directors of the Company and employees of the Group at a consideration of RMB9,951 (the "Type A Awarded Shares"). 25%, 25%, 25% and 25% of the Type A Awarded Shares would be vested since the fifth, sixth, seventh and eighth anniversary of the date of grant if they remain in office as employees of the Group at that date. The total fair value of the Type A Awarded Shares determined at the date of grant was equivalent to RMB454,278,000, and the fair value is determined by an external valuer using the discounted cash flow model taking into the terms and conditions upon which the awarded share were granted. The amount of RMB24,235,000, RMB72,904,000 and RMB36,268,000, respectively, in respect of the Type A Awarded Shares under the Incentive Scheme was recognized as an expense and included in the staff cost for the year ended 31 December 2021, 2022 and the six months ended 30 June 2023.

Any dividends declared in respect of the Type A Awarded Shares during the lock-up restricted period belongs to the participants. However, the participants do not have any voting right in respect of the Type A Awarded Shares during the lock-up restricted period.

(ii) 2021 Type B Awarded Shares

On 31 August 2021, a total of 225,997,000 shares of the Company were awarded to the directors of the Company and employees of the Group at a consideration of RMB9,748 (the "Type B Awarded Shares"). The Type B Awarded Shares would be vested since the twentieth anniversary of the date of grant if they remain in office as employees of the Group at that date. The total fair value of the Type B Awarded Shares determined at the date of grant was equivalent to RMB908,565,000, and the fair value is determined by an external valuer using the discounted cash flow model taking into the terms and conditions upon which the awarded shares were granted. The amount of RMB18,373,000, RMB55,234,000 and RMB27,493,000, respectively, in respect of the Type B Awarded Shares under the Incentive Scheme was recognized as an expense and included in the staff cost for the year ended 31 December 2021, 2022 and the six months ended 30 June 2023.

Any dividends declared in respect of the Type B Awarded Shares during the lock-up restricted period belongs to the participants. However, the participants do not have any voting right in respect of the Type B Awarded Shares during the lock-up restricted period.

2022 Incentive Scheme

In June 2022, a share incentive scheme (the "2022 Incentive Scheme") was approved by the shareholders.

Pursuant to the 2022 Incentive Scheme, incentives will be awarded to the eligible participants in the form of (i) type A awarded shares; and (ii) type B awarded shares.

The scope of eligible participants for the Incentive Scheme shall include directors and senior management, key technicians and other key employees of the Group who, in the opinion of the Board, contribute directly to the overall business performance and sustainable development of the Group. The list of eligible participants and the number of shares to be granted shall be determined by the Board. All eligible participants must be the employees of the Group, who have entered into labor contracts with the Company or its subsidiaries, during the appraisal period of the 2022 Incentive Scheme.

(i) 2022 Type A Awarded Shares

On 30 September 2022, a total of 6,741,000 shares of the Company were awarded to the employees of the Group at a consideration of RMB21,000 (the "2022 Type A Awarded Shares"). 25%, 25%, 25% and 25% of the 2022 Type A Awarded Shares would be vested since the fourth, fifth, sixth and seventh anniversary of the date of grant if they remain in office as employees of the Group at that date. The total fair value of the 2022 Type A Awarded Shares determined at the date of grant was equivalent to RMB94,764,000, and the fair value is determined by an external valuer using the back-solve method and adopting the equity allocation model taking into the financing price from series B investors in August and September 2022. An amount of RMB3,555,000 and RMB8,634,000, respectively, in respect of the Type A Awarded Shares under the Incentive Scheme was recognized as an expense and included in the staff cost for the year ended 31 December 2022 and the six months ended 30 June 2023.

Any dividends declared in respect of the 2022 Type A Awarded Shares during the lock-up restricted period belongs to the participants. However, the participants do not have any voting right in respect of the 2022 Type A Awarded Shares during the lock-up restricted period.

(ii) 2022 Type B Awarded Shares

On 30 September 2022, a total of 12,283,000 shares of the Company were awarded to the employees of the Group at a consideration of RMB39,000 (the "2022 Type B Awarded Shares"). All of the 2022 Type B Awarded Shares would be vested since the twentieth anniversary of the date of employment if they remain in office as employees of the Group at that date. The total fair value of the 2022 Type B Awarded Shares determined at the date of grant was equivalent to RMB172,659,000, and the fair value is determined by an external valuer using the back-solve method and adopting the equity allocation model taking into the financing price from series B investors in August and September 2022. An amount of RMB1,944,000 and RMB4,732,000, respectively, in respect of the 2022 Type B Awarded Shares was recognized for the year ended 31 December 2022 and the six months ended 30 June 2023.

Any dividends declared in respect of the 2022 Type B Awarded Shares during the lock-up restricted period belongs to the participants. However, the participants do not have any voting right in respect of the 2022 Type B Awarded Shares during the lock-up restricted period.

The following Type A and Type B Awarded Shares were outstanding under the share incentive scheme during the year ended 31 December 2021 and 2022 and the six months ended 30 June 2023:

	2021 Awarded Shares	2022 Awarded Shares	Total
	'000	'000	'000
As at 1 January, 2021	_	_	_
Granted during the year	338,996	_	338,996
Forfeited during the year			
As at 31 December, 2021 and 1 January, 2022	338,996		338,996
Granted during the year	_	19,024	19,024
Forfeited during the year		(252)	(252)
As at 31 December, 2022 and 1 January, 2023	338,996	18,772	357,768
Granted during the period	_	_	_
Forfeited during the period			
As at 30 June, 2023	338,996	18,772	357,768

33. PARTLY-OWNED SUBSIDIARIES WITH MATERIAL NON-CONTROLLING INTERESTS

Details of the Group's subsidiaries that have material non-controlling interest are set out below:

	As at 31 December			As at 30 June
	2020	2021	2022	2023
	RMB'000	RMB'000	RMB'000	RMB'000
Percentage of equity interest held by non-controlling interests:				
- BatteroTech Shanghai	49%	29%	29%	29%
 Guangdong REPT BATTERO 	N/A	29%	0%	0%
– REPT SAIC	N/A	N/A	49%	49%
Loss for the year allocated to non- controlling interests:				
- BatteroTech Shanghai	12,436	86,888	96,343	208,562
 Guangdong REPT BATTERO 	N/A	94	245	_
- REPT SAIC	N/A	N/A	114	957
	12,436	86,982	96,702	209,519
Accumulated balances of non- controlling at the end of each of the Relevant Periods:				
 BatteroTech Shanghai 	100,761	211,083	114,739	(93,823)
- Guangdong REPT BATTERO	N/A	2,806	_	_
- REPT SAIC	N/A	N/A	587,887	586,930
<u>.</u>	100,761	213,889	702,626	493,107

The following tables illustrate the summarized financial information of the above subsidiaries. The amounts disclosed are before any inter-company eliminations:

BatteroTech Shanghai:

	As at 31 December			As at 30 June
	2020	2021	2022	2023
	RMB'000	RMB'000	RMB'000	RMB'000
Current assets	183,329	842,403	3,405,572	3,439,007
Non-current assets	166,600	1,607,958	3,808,288	4,913,632
Current liabilities	(113,056)	(1,697,752)	(5,243,437)	(6,799,394)
Non-current liabilities	(31,239)	(24,737)	(1,574,771)	(1,876,773)

	Year ended 31 December			Six months ended 30 June
	2020	2021	2022	2023
•	RMB'000	RMB'000	RMB'000	RMB'000
Revenue Total costs and expenses	889 (26,269)	39,353 (283,536)	2,523,364 (2,855,583)	1,977,682 (2,696,863)
Loss for the year/period Total comprehensive income for the	(25,380)	(244,183)	(332,219)	(719,181)
year/period	(25,380)	(244,183)	(332,219)	(719,181)
Net cash flows used in operating activities	(40,851)	(14,530)	(354,797)	(56,570)
Net cash flows used in investing activities Net cash flows generated from	(66,885)	(299,239)	(1,260,811)	(997,599)
financing activities	250,014	323,852	2,331,368	1,316,841
Net increase in cash and cash equivalents	142,278	10,083	715,760	262,672
Guangdong REPT BATTERO:				
			As at 31 Decen	ıber
			2021	2022
			RMB'000	RMB'000
Current assets Non-current assets			8,593 77,186	79,320 376,405
Current liabilities Non-current liabilities			(76,105)	(114,534)
			ar ended December	Six months ended 30 June
			2022	2023
			RMB'000	RMB'000
Revenue Total expense			- (326)	- (8,483)
Total expense Loss for the year/period			(326)	(8,483)
Total comprehensive income for the year	r/period		(326)	(8,483)
Net cash flows (used in)/generated from	operating activities		(10)	9,202
Net cash flows generated from/(used in) Net cash flows generated from financing			100 	(212,309) 263,989
Net increase in cash and cash equivalent	ts		90	60,882

In June 2022, the Company acquired 29% interest of Guangdong REPT BATTERO. Consequently, the Group's proportion of ownership in Guangdong REPT BATTERO had been increased from 51% to 99.99%. The non-controlling interests in Guangdong REPT BATTERO are not material for the six months ended 30 June 2023.

REPT SAIC:

	As at 31 December	As at 30 June
	2022	2023
	RMB'000	RMB'000
Current assets	702,720	356,910
Non-current assets	585,679	2,602,134
Current liabilities	(88,629)	(370,227)
Non-current liabilities		(1,391,000)
	Year ended 31 December	Six months ended 30 June
	2022	2023
	RMB'000	RMB'000
Revenue	_	_
Total expense	(230)	(1,953)
Loss for the year/period	(230)	(1,953)
Total comprehensive income for the year/period	(230)	(1,953)
Net cash flows used in operating activities	(236)	(1,991)
Net cash flows used in investing activities	(456,522)	(1,850,716)
Net cash flows generated from financing activities	660,000	1,865,000
Net increase in cash and cash equivalents	203,242	12,293

In April 2022, the Company, Liuzhou SAIC Technology Development Co., Ltd. ("柳州賽克科技發展有限公司") ("Liuzhou SAIC") and Liuzhou Ruiyu Technology Partnership (Limited partnership) ("柳州瑞譽科技合夥企業(有限合夥)") ("Liuzhou Ruiyu") jointly invested to establish REPT SAIC. Among them, the Company subscribed RMB612,000,000 to hold 51% shares, Liuzhou SAIC subscribed RMB528,000,000 to hold 44% shares, and Liuzhou Ruiyu subscribed RMB60,000,000 to hold 5% shares.

As at 31 December, 2022, the Company, Liuzhou SAIC, and Liuzhou Ruiyu has paid the capital contribution of RMB350,000,000, RMB310,000,000 and nil, respectively, in cash. As at 30 June 2023, the Company, Liuzhou SAIC, and Liuzhou Ruiyu has paid the capital contribution of RMB612,000,000, RMB528,000,000 and nil, respectively, in cash.

34. BUSINESS COMBINATION

Acquisition of BatteroTech Wuhan

On 23 January 2021, the BatteroTech Shanghai acquired a 100% interest in BatteroTech Wuhan from Carrida (Beijing) Technology Incubator Co., Ltd. ("卡睿達(北京)科技孵化器有限公司"), Tai'an Kaben Energy Technology Co., Ltd. ("泰安市卡奔能源科技有限公司"), Shenzhen Jiawei Investment Development Co., Ltd. ("深圳市加偉投資 發展有限公司"), which are third parties of the Group. The acquisition was made as part of the Group's strategy to expand its development and market share of traction battery products. The purchase consideration for the acquisition was in the form of cash amounting RMB45,000,000 paid in July 2021.

The fair values of the identifiable assets and liabilities of BatteroTech Wuhan as at the date of acquisition were as follows:

	Fair value recognized on acquisition
	RMB'000
Property, plant and equipment	996
Cash and cash equivalents	12,278
Prepayments, other receivables and other assets, net	32,006
Trade and bills payables	(280)
Total identifiable net assets at fair value	45,000
Consideration satisfied by cash	45,000
An analysis of the cash flows in respect of the acquisition of a subsidiary is as follows:	
	RMB'000
Cash consideration paid	45,000
Less: cash and bank balances acquired	(12,278)
Net outflow of cash and cash equivalents included	
in cash flows from investing activities	32,722

No material acquisition related costs were incurred.

Since the acquisition, BatteroTech Wuhan contributed a loss of RMB271,000 to the consolidated loss for the year ended 31 December 2021.

Had the combination taken place at the beginning of the year, the revenue of the Group and the loss of the Group for the year would have been RMB2,118,038,000 and RMB804,209,000, respectively.

35. NOTES TO THE CONSOLIDATED STATEMENTS OF CASH FLOWS

(a) Major non-cash transactions

During the year ended 31 December 2020, 2021 and 2022 and the six months ended 30 June 2022 and 2023, the Group had non-cash additions to right-of-use assets and lease liabilities of RMB39,662,000, RMB7,680,000, RMB3,681,000, RMB3,686,000 and RMB2,678,000, respectively, in respect of lease arrangements for buildings.

In June 2020, the Group signed a supplementary agreement with Huarong to terminate the lease contract in advance and purchase certain of the leased equipment from Huarong, which resulted a non-cash addition to property, plant and equipment of RMB217,872,000 reclassified from right-of-use assets.

(b) Changes in liabilities arising from financing activities

Year ended 31 December 2020

	Due to related parties – borrowings	Bank loans	Lease liabilities
	RMB'000	RMB'000	RMB'000
At 1 January 2020 Changes from financing cash flows Additions of lease liabilities Disposal as a result of early cancelation of a	310,000 328,930 -	180,369 88,985 -	289,341 (17,732) 39,662
lease Interest expense (note 7)		11,851	(278,116) 10,924
At 31 December 2020	638,930	281,205	44,079
Year ended 31 December 2021			
	Due to related parties – borrowings	Bank loans	Lease liabilities
	RMB'000	RMB'000	RMB'000
At 1 January 2021 Changes from financing cash flows Additions of lease liabilities Interest expense (note 7)	638,930 1,927,067 - 10,487	281,205 277,185 - 20,186	44,079 (12,160) 7,680 1,986
At 31 December 2021	2,576,484	578,576	41,585
Year ended 31 December 2022			
	Due to related parties – borrowings	Bank loans	Lease liabilities
	RMB'000	RMB'000	RMB'000
At 1 January 2022 Changes from financing cash flows Interest capitalized (note 7)	2,576,484 (2,653,697)	578,576 3,965,299 (40,279)	41,585 (11,636)
Additions of lease liabilities Interest expense (note 7)	79,812	147,578	3,681 1,814
At 31 December 2022	2,599	4,651,174	35,444

Six months ended 30 June 2022 (unaudited)

	Due to related parties – borrowings	Bank loans	Lease liabilities
	RMB'000	RMB'000	RMB'000
At 1 January 2022 Changes from financing cash flows Interest capitalised (note 7) Additions of lease liabilities Interest expense (note 7)	2,576,484 (827,374) - -	578,576 2,664,482 (34,109)	41,585 (5,777) - 3,681 935
At 30 June 2022	1,749,110	3,208,949	40,424
Six months ended 30 June 2023			
	Due to related parties – borrowings	Bank loans	Lease liabilities
	RMB'000	RMB'000	RMB'000
At 1 January 2023 Changes from financing cash flows Interest capitalised (note 7)	2,599 (2,599)	4,651,174 2,371,434 (8,470)	35,444 (5,956)
Additions of lease liabilities Interest expense (note 7)		120,774	2,678 810
At 30 June 2023	<u></u>	7,134,912	32,976

(c) Total cash outflow for leases

	Year ended 31 December			Six months ended 30 June		
	2020	2021	2022	2022	2023	
	RMB'000	RMB'000	RMB'000	RMB'000 (unaudited	RMB'000	
Within operating activities	(31)	(524)	(3,797)	(932)	(1,418)	
Within financing activities	(17,732)	(12,160)	(11,636)	(5,777)	(5,956)	
	(17,763)	(12,684)	(15,433)	(6,709)	(7,374)	

36. COMMITMENTS

The Group had the following capital commitments at the end of each of the Relevant Periods.

	As	30 June		
	2020	2021	2022	2023
	RMB'000	RMB'000	RMB'000	RMB'000
Contracted, but not provided for: Purchase of items of property, plant				
and equipment	643,398	3,679,610	5,461,749	5,104,152

37. PLEDGE OF ASSETS

Details of the Group's financial assets at fair value through profit or loss and restricted time deposits pledged for issuance of the Group's bills payables to suppliers and letter of guarantee are included in notes 22 and 23 to the Historical Financial Information.

Details of the Group's property, plant and equipment pledged for the Group's bank borrowings are included in note 13 and note 27 to the Historical Financial Information.

Details of the Group's leasehold land pledged for the Group's bank borrowings are included in note 14 and note 27 to the Historical Financial Information.

Details of the Group's bills receivable pledged for the Group's bank borrowings are included in note 20 and note 27 to the Historical Financial Information.

38. RELATED PARTY TRANSACTIONS

(a) Name and relationship

Name of related party	Relationship with the Company
-----------------------	-------------------------------

Mr. Xiang Guangda Ultimate shareholder of Tsingshan Yongqing Technology Controlling shareholder Tsingshan Holding Group Co., Ltd.* Controlling shareholder of Yongqing 青山控股集團有限公司 ("Tsingshan") Technology SAIC Motor Corporation Limited Shareholder 上海汽車集團股份有限公司 ("SAIC Motor") Company controlled by Mr. Xiang Guangda PT.Jiu Long Metal Industry Company controlled by Mr. Xiang Guangda PT.Infei Metal Industry Company controlled by Mr. Xiang Guangda PT.Maluku Utara Metal Industry Company controlled by Mr. Xiang Guangda PT.Sunny Metal Industry Company controlled by Mr. Xiang Guangda Company controlled by Mr. Xiang Guangda Shanghai Ruipu Special Steel Co., Ltd.* 上海瑞浦特鋼有限公司 ("Ruipu Special Steel") Shanghai Tsingshan Trading Co., Ltd. * Company controlled by Mr. Xiang Guangda 上海青山貿易有限公司 ("Tsingshan Trading") Zhejiang Tsingshan Education Technology Co., Ltd.* Company controlled by Mr. Xiang Guangda 浙江青山教育科技有限公司 ("Tsingshan Education") Zhejiang Tsingshan Enterprise Management Co., Ltd. * Company controlled by Mr. Xiang Guangda 浙江青山企業管理有限公司 ("Zhejiang Tsingshan Enterprise Management") Dingxin Company controlled by Mr. Xiang Guangda Company controlled by Mr. Xiang Guangda Qingtuo Nickel Company controlled by Yongqing Technology PT.Weda Bay Nickel Company controlled by Tsingshan PT.Indonesia Ruipu Nickel and Chrome Alloy Tsingshan Stainless Steel Co., Ltd. * Company controlled by Tsingshan 青山不銹鋼有限公司 ("Tsingshan Stainless Steel") Zhejiang REPT Technology Co., Ltd. Company controlled by Tsingshan 浙江瑞浦科技有限公司 ("Zhejiang REPT") Fujian Qingtuo Heavy Industry Co., Ltd.* Company controlled by Tsingshan 福建青拓重工有限公司 ("Qingtuo Heavy Industry") Fujian Tsingtuo Equipment Manufacturing Co., Ltd.* Company controlled by Tsingshan 福建青拓設備製造有限公司 ("Tsingtuo Equipment") SAIC MAXUS Automobile Co., Ltd. Company controlled by SAIC Motor 上汽大通汽車有限公司 ("SAIC MAXUS Automobile") SAIC MAXUS Automotive RV Technology Co., Ltd. Company controlled by SAIC Motor 上汽大通房車科技有限公司 ("SAIC MAXUS Automotive RV") FOXESS Co., Ltd.* 麥田能源有限公司 ("FOXESS") Associate of Yongqing Technology Company controlled by SAIC Motor Nanjing Automobile (Group) Corporation 南京汽車集團有限公司 ("NAC")

Name of related party	Relationship with the Company			
Liuzhou Saike Technology Development Co., Ltd. 柳州賽克科技發展有限公司 ("Liuzhou SAIC")	Company controlled by SAIC Motor			
Shanghai New Power Automotive Technology Company Limited 上海新動力汽車科技股份有限公司	Company controlled by SAIC Motor			
("Shanghai New Power Automotive")				
Shanghai Advanced Traction Battery Systems Co., Ltd. 上海捷新動力電池系統有限公司	Company controlled by SAIC Motor			
("Shanghai Advanced Traction")				
SAIC GM Wuling AUTOMOBILE Company Limited 上汽通用五菱汽車股份有限公司	Company controlled by SAIC Motor			
("SAIC GM Wuling")				
Zhejiang Qingmowan Energy Technology Co., Ltd.* 浙江青墨灣能源科技有限公司 ("Qingmowan")	Associate of Yongqing Technology			
PT.Bukit Smelter Indonesia	Associate of Mr. Xiang Guangda			
PT.Yashi Indonesia Investment	Associate of Mr. Xiang Guangda			
PT.Zhao Hui Nickel	Associate of Mr. Xiang Guangda			
Wenzhou Longwan Jincheng Hotel (Limited Partnership)* 溫州市龍灣金城大酒店(有限合夥)	Associate of Mr. Xiang Guangda			
("Wenzhou Longwan")				
Zhejiang Dinson Holding Co., Ltd. 浙江鼎森控股有限公司 ("Zhejiang Dinson")	Associate of Mr. Xiang Guangda			
FuanQingmei Energy Materials Co., Ltd. 福安青美能源材料有限公司 ("FuanQingmei")	Associate of Yongqing Technology			
Qingruida	Associate of REPT BATTERO			
SAIC REPT	Joint venture of REPT BATTERO			

^{*} The English names of these companies registered in the PRC represent the translated names of these companies as no English names have been registered.

(b) The Group had the following material related party transactions and outstanding balances during the Relevant Periods:

The Group

		Year ended 31 December			Six months ended 30 June	
		2020	2021	2022	2022	2023
	Notes	RMB'000	RMB'000	RMB'000	RMB'000 (unaudited)	RMB'000
Sales of goods to						
FOXESS	<i>(i)</i>	11,363	136,413	656,482	174,332	182,630
Yongqing Technology	<i>(i)</i>	889	2,666	762,310	_	832,737
PT. Yashi Indonesia						
Investment	<i>(i)</i>	246	_	_	_	_
PT.Bukit Smelter Indonesia	<i>(i)</i>	153	_	_	_	_
PT.Jiu Long Metal Industry	<i>(i)</i>	_	3,160	_	_	_
PT.Weda Bay Nickel	<i>(i)</i>	_	3,160	_	_	_
PT.Infei Metal Industry	<i>(i)</i>	_	3,160	_	_	_
PT.Maluku Utara Metal						
Industry	<i>(i)</i>	_	3,160	_	_	_
SAIC REPT	<i>(i)</i>	_	_	484,086	_	_
PT.Zhao Hui Nickel	<i>(i)</i>	_	_	77,309	77,309	_
PT.Sunny Metal Industry	<i>(i)</i>	_	_	20,369	20,369	_
Qingmowan	<i>(i)</i>	_	_	484	6	_
SAIC GM Wuling	<i>(i)</i>	_	_	_	_	148,420
SAIC Motor	<i>(i)</i>	_	_	_	_	20,626
SAIC MAXUS Automotive						
RV	(i)	_	_	_	_	4,423
SAIC Motor SAIC MAXUS Automotive	<i>(i)</i>	- -	- -	- -	- -	20,62

		Year ended 31 December			Six months ended 30 June	
		2020	2021	2022	2022	2023
	Notes	RMB'000	RMB'000	RMB'000	RMB'000 (unaudited)	RMB'000
Shanghai New Power						
Automotive	(i)	_	_	_	_	1,788
Shanghai Advanced Traction SAIC MAXUS Automobile	(i) (i)	_	_	_	_	314 302
NAC	(i)	_	_	_	_	152
Liuzhou SAIC	<i>(i)</i>					78
		12,651	151,719	2,001,040	272,016	1,191,470
Purchases of products/						
services from Tsingshan	<i>(i)</i>	566,754	250,313	61,048	44,258	1,115
Yongqing Technology	(i)	7,794	230,313	-	-	- 1,113
Ruipu Special Steel	(i)	1,644	1,789	1,205	1,168	1,214
Wenzhou Longwan	(i)	13	6	_	8	12
Tsingshan Education Irestal	(i) (i)	_	266	1,367	_	212
FOXESS	(i)	_	_	30	30	_
Tsingshan Trading	<i>(i)</i>	_	_	14	14	32
FuanQingmei	<i>(i)</i>					487
		576,205	252,374	63,664	45,478	3,072
Rental expenses to related						
parties						
Irestal Ruipu Special Steel	(ii) (iii)	1,777 870	8,463 897	6,770 931	3,385 605	4,109 466
Kuipu Speciai Steel	(111)			931		
		2,647	9,360	7,701	3,990	4,575
Rental revenue from related parties						
Tsingshan Stainless Steel		_		1,490	745	2,564
Loans received from related						
parties						
Yongqing Technology		340,000	1,691,000	-	-	_
Tsingshan Qingtuo Nickel		86,859 36,977	3,578,504	2,184,232	2,126,496	_
Qiligido Mickel						
		463,836	5,269,504	2,184,232	2,126,496	
Repayment of loans from						
related parties Yongqing Technology		67,000	1,208,000	1,066,000	1,066,000	_
Qingtuo Nickel		36,977	-,200,000	-,555,555	-	_
Tsingshan		30,929	2,134,437	3,684,232	1,999,232	
		134,906	3,342,437	4,750,232	3,065,232	

	Year ended 31 December			Six months ended 30 June	
	2020	2021	2022	2022	2023
Notes	RMB'000	RMB'000	RMB'000	RMB'000 (unaudited)	RMB'000
	_	7,057	76,747	57,736	_
		3,430	3,065	390	
		10,487	79,812	58,126	
	Notes	2020	Notes 2020 2021 RMB'000 RMB'000 - 7,057 - 3,430	2020 2021 2022 RMB'000 RMB'000 RMB'000 - 7,057 76,747 - 3,430 3,065	Year ended 31 December 30 June 2020 2021 2022 2022 RMB'000 RMB'000 RMB'000 RMB'000 (unaudited) - 7,057 76,747 57,736 - 3,430 3,065 390

^{*} The amount represents the Group's sales of goods to SAIC REPT, not taking into account the influence of elimination of downstream transactions.

The Company

	Year ended 31 December			Six months ended 30 June		
		2020	2021	2022	2022	2023
	Notes	RMB'000	RMB'000	RMB'000	RMB'000 (unaudited)	RMB'000
Sales of goods to						
REPT Qingchuang	(i)	16,338	_	_	_	_
FOXESS	<i>(i)</i>	11,363	133,119	472,587	141,905	75,084
PT.Indonesia Ruipu Nickel						
and Chrome Alloy	(i)	246	_	_	_	_
PT. Yashi Indonesia	,					
Investment	(i)	153	_	_	_	_
PT.Jiu Long Metal Industry	(i)	_	3,160	_	_	_
PT.Weda Bay Nickel	(i)	_	3,160	_	_	_
PT.Infei Metal Industry	(i)	_	3,160	_	_	_
PT.Maluku Utara Metal	,					
Industry	(i)	_	3,160	_	_	_
SAIC REPT	(i)	_	, –	484,086	_	_
PT.Zhao Hui Nickel	(i)	_	_	77,309	77,309	_
PT.Sunny Metal Industry	(i)	_	_	20,369	20,369	_
Qingmowan	(i)	_	_	484	6	_
Guangdong REPT	(- /					
BATTERO	(i)	_	_	32	_	57
SAIC GM Wuling	(i)	_	_	_	_	148,420
REPT SAIC	(i)	_	_	_	_	16,898
SAIC Motor	(i)	_	_	_	_	7,096
SAIC MAXUS Automotive	(*)					7,020
RV	<i>(i)</i>	_	_	_	_	4,423
Shanghai New Power	(-)					.,
Automotive	(i)	_	_	_	_	1,788
Wenzhou Xinke	(i)	_	_	_	_	675
Shanghai Advanced Traction	(i)	_	_	_	_	314
SAIC MAXUS Automobile	(i)	_	_	_	_	302
NAC	(i)	_	_	_	_	152
Liuzhou SAIC	(i)	_	_	_	_	78
Liuziiou Dilic	(1)					
		28,100	145,759	1,054,867	239,589	255,287

		Year ended 31 December			Six months ended 30 June	
		2020	2021	2022	2022	2023
	Notes	RMB'000	RMB'000	RMB'000	RMB'000 (unaudited)	RMB'000
Purchases of products/services from						
Tsingshan	(i)	566,754	250,313	61,048	44,258	1,115
REPT Qingchuang	(i)	13,113	14,151	52,642		6,604
Yongqing Technology	<i>(i)</i>	7,794	_	_	_	_
Ruipu Special Steel	<i>(i)</i>	1,644	1,789	1,205	1,168	1,466
Wenzhou Longwan	<i>(i)</i>	13	6	_	_	12
Wenzhou Xinke	(i)	_	_	41,252	_	12,934
FOXESS	<i>(i)</i>	_	_	30	30	_
Tsingshan Trading	(i)	_	_	14	14	18
BatteroTech Jiashan	(i)	_	_	_	_	32,910
Tsingshan Education	<i>(i)</i>					212
		589,318	266,259	156,191	45,470	55,271
Rental expenses to related parties						
Ruipu Special Steel		870	897	931	605	465
Ruipu Speciai Steel		====	<u> </u>	931		+03
Rental revenue from related parties						
Tsingshan Stainless Steel		_	_	1,490	745	2,564
Wenzhou Xinke				370		155
		_		1,860	745	2,719
Loans received from related parties						
Yongqing		320,000	187,057	_	_	_
Tsingshan Technology		57,929	3,548,634	889,232	831,496	_
Qingtuo Nickel		36,977				
		414,906	3,735,691	889,232	831,496	
Repayment of loans from related parties						
Yongqing Technology		67,000	563,000	180,000	180,000	_
Qingtuo Nickel		36,977	_	_	_	_
Tsingshan		30,929	2,072,203	2,389,232	2,389,232	
		134,906	2,635,203	2,569,232	2,569,232	

		Year e	nded 31 Dec	ember	Six months ended 30 June	
		2020	2021	2022	2022	2023
	Notes	RMB'000	RMB'000	RMB'000	RMB'000 (unaudited)	RMB'000
Loans provided to subsidiaries BatteroTech Jiashan BatteroTech Shanghai Wenzhou Xinke Guangdong REPT		- - -	- - -	1,639,000 420,000 11,700	450,000 300,000 7,729	620,000 - -
BATTERO Zhejiang Ruiyuan				2,000		145,000
				2,072,700	757,729	765,050
Repayment of loans to subsidiaries						
Wenzhou Xinke		_	-	4,000	4,000	_
Guangdong REPT BATTERO				2,000	2,000	
				6,000	6,000	
Interest expenses to related parties						
Tsingshan Yongqing Technology			3,431 927	21,769 466	20,815	
		_	4,358	22,235	21,205	
Interest income from subsidiaries						
BatteroTech Jiashan		_	_	40,291	3,745	68,764
BatteroTech Shanghai		_	_	15,720	2,086	12,540
Wenzhou Xinke Guangdong REPT		-	_	619	254	242
BATTERO Zhejiang Ruiyuan				10	7 	4,376
				56,640	6,092	85,922

(c) Outstanding balances with related parties

The Group

		As	As at 30 June		
		2020	2021	2022	2023
	Notes	RMB'000	RMB'000	RMB'000	RMB'000
Trade related:					
Due from related parties					
FOXESS	(iv)	8,492	36,741	282,936	2,282
Irestal	(iv)	1,777	2,754 2,666	1,777 651,271	2,223 312,043
Yongqing Technology PT.Jiu Long Metal Industry	(iv) (iv)	_	305	031,271	312,043
PT.Weda Bay Nickel	(iv)	_	305	_	_
PT.Infei Metal Industry PT.Maluku Utara Metal	(iv)	-	305	_	-
Industry	(iv)	_	305	_	_
PT.Bukit Smelter Indonesia	(iv)	5,708	_	_	_
PT.Yashi Indonesia	(·)	2.010			
Investment Ruipu Special Steel	(iv)	3,019 103	110	209	110
SAIC REPT	(iv) (iv)	103	110	460,976	85,010
PT.Zhao Hui Nickel	(iv)	_	_	8,308	8,620
PT.Sunny Metal Industry	(iv)	_	_	2,293	-
Zhejiang Dinson	(iv)	_	_	_	180,000
SAIC GM Wuling	(iv)	_	_	_	164,214
SAIC Motor	(iv)	_	_	_	5,731
SAIC MAXUS Automotive	<i>(</i> •)				2.700
RV Shanghai Naw Payyar	(iv)	_	_	_	2,798
Shanghai New Power Automotive Shanghai Advanced	(iv)	_	_	_	2,110
Traction	(iv)	_	_	_	355
SAIC MAXUS Automobile	(iv)	_	_	_	341
NAC	(iv)	_	_	_	171
Liuzhou SAIC	(iv)	_	_	_	87
Zhejiang Tsingshan Enterprise Management	(iv)				40
		19,099	43,491	1,407,770	766,135
Trade related:					
Due to related parties		404 641	120 750	40.054	50.060
Tsingshan		484,641	438,758	49,854	50,969
Yongqing Technology Ruipu Special Steel		8,808 80	8,808 330	_	_
FOXESS		_	5,000	20,000	9
Tsingshan Education		_	199		_
Tsingtuo Equipment		_	_	_	1,122
Tsingshan Stainless Steel		_	_	_	2,565
Zhejiang Tsingshan					2.40
Enterprise Management Qingtuo Heavy Industry					349 170
		493,529	453,095	69,854	55,184
Non-trade related:					
Due to related parties Yongqing Technology	(vi)	583,000	1,073,057	2,599	-
Tsingshan SAIC REPT	(vii) (viii)	55,930	1,503,427	44,930	_
Qingruida	(viii) (ix)	_	_	44,930	36,000
Zingiuiuu	(11)				
		629 020	2 576 101	47 500	26,000
		638,930	2,576,484	47,529	36,000

The Company

		As	at 31 December	r	As at 30 June
		2020	2021	2022	2023
	Notes	RMB'000	RMB'000	RMB'000	RMB'000
Trade related:					
Due from related parties					
FOXESS	(iv)	8,492	34,829	125,360	_
PT.Jiu Long Metal Industry	(iv)	_	305	_	_
PT.Weda Bay Nickel	(iv)	_	305	_	_
PT.Infei Metal Industry	(iv)	_	305	_	_
PT.Maluku Utara Metal					
Industry	(iv)	_	305	_	_
REPT Qingchuang	(iv)	7,227	1,297	_	_
PT.Bukit Smelter Indonesia	(iv)	5,708	_	_	_
PT.Yashi Indonesia					
Investment	(iv)	3,019	_	_	_
Ruipu Special Steel	(iv)	103	110	209	110
SAIC REPT	(iv)	_	_	460,976	85,010
PT.Zhao Hui Nickel	(iv)	_	_	8,308	8,620
PT.Sunny Metal Industry	(iv)	_	_	2,293	_
Wenzhou Xinke	(iv)	_	_	712	185
Zhejiang Dinson	(iv)	_	_	_	180,000
SAIC GM Wuling	(iv)	_	_	_	164,214
SAIC Motor	(iv)	_	_	_	5,731
REPT SAIC	(iv)	_	_	_	3,850
SAIC MAXUS Automotive					
RV	(iv)	_	_	_	2,798
Shanghai New Power					
Automotive	(iv)	_	_	_	2,110
Shanghai Advanced					
Traction	(iv)	_	_	_	355
SAIC MAXUS Automobile	(iv)	_	_	_	341
NAC	(iv)	_	_	_	171
Liuzhou SAIC	(iv)				87
		24,549	37,456	597,858	453,582
Trade related:					
Due to related parties					
Tsingshan		484,641	438,758	49,854	50,969
Yongqing Technology		8,808	8,808	_	_
Ruipu Special Steel		80	330	_	_
FOXESS		_	5,000	20,000	9
REPT Qingchuang		_	_	13,500	_
Wenzhou Xinke		_	_	8,147	3,842
BatteroTech Jiashan		_	_	_	37,187
Tsingshan Stainless Steel		_	_	_	2,565
Tsingtuo Equipment		_	_	_	1,122
Qingtuo Heavy Industry					170
		493,529	452,896	91,501	95,864

	As	As at 30 June		
	2020	2021	2022	2023
Notes	RMB'000	RMB'000	RMB'000	RMB'000
	_	_	1,679,291	2,530,045
	_	_	435,720	449,150
	_	_	8,319	_
	_	_	_	259,376
	_	_	2.123.330	3,238,571
	563,000	180,927	_	_
	27,000	1,503,427	_	_
	_	_	262,000	_
	_	_	44,930	_
	_	_	_	800,000
				36,000
	590,000	1,684,354	306,930	836,000
	Notes	2020 RMB'000	2020 2021 RMB'000 RMB'000 - - -	Notes RMB'000 RMB'000 RMB'000 - - 1,679,291 - - 435,720 - - 8,319 - - - - - 2,123,330 563,000 180,927 - 27,000 1,503,427 - - - 262,000 - - 44,930 - - - - - - - - - - - -

- (i) The prices are mutually agreed after taking the prevailing market prices into consideration.
- (ii) The Group has entered into lease agreements in respect of buildings from Irestal. The rental fees under the lease were RMB1,777,000, RMB8,463,000, RMB6,770,000, RMB3,385,000 and RMB4,109,000 for the years ended 31 December 2020, 2021 and 2022 and the six months ended 30 June 2022 and 2023, respectively. The Group recognized right-of-use assets of RMB33,608,000, RMB27,403,000, RMB21,199,000 and RMB18,339,000, and lease liabilities of RMB34,817,000, RMB29,527,000, RMB23,986,000 and RMB20,708,000 as at 31 December 2020, 2021, 2022 and 30 June 2023, respectively. The transactions were made according to the prices and terms agreed with the related parties.
- (iii) The Group has entered into lease agreements in respect of buildings from Ruipu Special Steel. The rental fees under the lease were RMB870,000, RMB897,000, RMB931,000, RMB605,000 and RMB466,000 for the years ended 31 December 2020, 2021 and 2022 and the six months ended 30 June 2022 and 2023, respectively. The Group recognized right-of-use assets of RMB4,956,000, RMB6,089,000, RMB5,159,000 and RMB4,651,000, and lease liabilities of RMB4,971,000, RMB6,071,000, RMB5,409,000 and RMB4,923,000, as at 31 December 2020, 2021, 2022 and 30 June 2023, respectively. The transactions were made according to the prices and terms agreed with the related parties.
- (iv) The amounts due from related parties are unsecured, interest-free and repayable on demand. The management of the Company considers there is no significant credit risk for amounts due from related parties.

- (v) During the years ended 31 December 2020, 2021 and 2022, Dingxing and Qingtuo Nickel provided guarantee for the Group's interest-bearing bank borrowings. As at 31 December 2022, Dingxing and Qingtuo Nickel's guarantee for the Group has been terminated, further details of which are given in note 27 to the financial statements.
 - As at 31 December 2020 and 2021, Zhejiang REPT provided guarantee for the Group's bills payables amounting RMB16,613,000, and RMB16,660,000, respectively.
 - During the years ended 31 December 2020, Qingtuo Nickel provided guarantee for the Group's equipment leased from Huarong.
- (vi) The amounts due to the Yongqing Technology includes:
 - As at 31 December 2020, loans of RMB583,000,000 were interest-free;
 - As at 31 December 2021, loans of RMB76,000,000 were interest free, loans of RMB990,000,000 bore an interest rate of 6.36%, and interest payable of RMB7,057,000 was accrued on the loans;
 - As at 31 December 2022, interest payable of RMB2,599,000 was accrued.

All the loans from Yongqing Technology were unsecured and repayable on demand.

The non-trade balance due to the Yongqing Technology has been fully repaid before 30 June 2023.

- (vii) The amounts due to Tsingshan includes:
 - As at 31 December 2020, loans of RMB55,930,000 were interest-free;
 - As at 31 December 2021, loans of RMB1,500,000,000 bore an interest rate of 6.36% and interest payable of RMB3,427,000 was accrued on the loans.

All the loans from Tsingshan were unsecured and repayable on demand. The Group fully repaid the loans from Tsingshan during the year of 2022.

- (viii) As at 31 December 2022, the Group's equity investment payable to SAIC REPT was RMB44,930,000. The non-trade balance represented the SAIC REPT has been fully repaid before 30 June 2023.
- (ix) As at 30 June 2023, the balance of RMB36,000,000 represents the Group's equity investment payable to Qingruida. Pursuant to the articles of association, the payment will be made according to the actual production capacity progress of Qingruida and no later than the end of 2030.
- (d) Compensation of key management personnel of the Group:

	Year ended 31 December			Six months end	ded 30 June
	2020	2021	2022	2022	2023
	RMB'000	RMB'000	RMB'000	RMB'000 (unaudited)	RMB'000
Salaries, allowances and					
benefits in kind	1,519	2,641	3,942	2,107	1,807
Performance related					
bonuses	884	1,500	6,660	2,580	3,330
Pension scheme					
contributions	16	219	484	92	169
Share incentive plan					
expense		26,052	76,715	39,078	39,262
	2,419	30,412	87,801	43,857	44,568

Having due regard to the substance of the relationships, the directors are of the opinion that meaningful information relating to related party disclosures has been adequately disclosed, and the Group has complied with the disclosure requirements in Chapter 14A of the Listing Rules.

39. TRANSFERS OF FINANCIAL ASSETS

Transferred financial assets that are not derecognized in their entirety

At 31 December 2020, 2021 and 2022 and 30 June 2023, the Group endorsed certain bills receivables accepted by banks in Mainland China (the "Endorsed Bills") with a carrying amount of RMB93,886,000, RMB215,762,000, RMB602,889,000 and RMB418,573,000 respectively, to certain of its suppliers in order to settle the trade payables due to such suppliers (the "Endorsement"). In the opinion of the directors, the Group has retained the substantial risks and rewards, which include default risks relating to such Endorsed Bills, and accordingly, it continued to recognize the full carrying amounts of the Endorsed Bills and the associated trade payables settled. Subsequent to the Endorsement, the Group did not retain any rights on the use of the Endorsed Bills, including the sale, transfer or pledge of the Endorsed Bills to any other third parties. The aggregate carrying amount of the trade payables settled by the Endorsed Bills during the year to which the suppliers have recourse was as RMB152,633,000, RMB744,633,000, RMB980,673,000 and RMB424,145,000 at 31 December 2020, 2021, 2022 and 30 June 2023, respectively.

At 31 December 2020, 2021 and 2022 and 30 June 2023, the Group discounted certain bills receivables accepted by banks in Mainland China (the "Discounted Bills") with a carrying amount of RMB793,000, RMB14,069,000, RMB50,000,000 and RMB138,135,000 respectively (the "Discounting"). In the opinion of the directors, the Group has retained the substantial risks and rewards, which include default risks relating to such Discounted Bills, and accordingly, it continued to recognize the full carrying amounts of the Discounted Bills and the associated banking borrowings. Subsequent to the Discounting, the Group did not retain any rights on the use of the Discounted Bills, including the sale, transfer or pledge of the Discounted Bills to any other third parties. The aggregate carrying amount of the Discounted Bills during the year to which the banks have recourse was RMB15,714,000, RMB19,119,000, RMB81,889,000, and RMB141,135,000 as at 31 December 2020, 2021, 2022 and 30 June 2023, respectively.

Transferred financial assets that are derecognized in their entirety

At 31 December 2020, 2021 and 2022 and 30 June 2023, the Group endorsed certain bills receivables accepted by banks in Mainland China to certain of its suppliers in order to settle the trade payables due to such suppliers with a carrying amount in aggregate of RMB114,733,000, RMB301,729,000, RMB4,246,010,000 and RMB3,052,279,000, respectively, and discounted certain bills receivable accepted by banks in Mainland China (the "Derecognized Bills") with a carrying amount of RMB133,698,000, RMB203,689,000, nil and RMB593,172,000, respectively. The Derecognized Bills had a maturity of one to six months at the end of each of the Relevant Periods. In accordance with the Law of Negotiable Instruments in the PRC, the holders of the Derecognized Bills may exercise the right of recourse against any, several or all of the persons liable for the Derecognized Bills, including the Group, in disregard of the order of precedence (the "Continuing Involvement"). In the opinion of the directors, the risk of the Group being claimed by the holders of the Derecognized Bills is remote in the absence of a default of the accepted banks. The Group has transferred substantially all risks and rewards relating to the Derecognized Bills. Accordingly, it has derecognized the full carrying amounts of the Derecognized Bills and the associated trade payables. The maximum exposure to loss from the Group's Continuing Involvement in the Derecognized Bills and the undiscounted cash flows to repurchase these Derecognized Bills is equal to their carrying amounts. In the opinion of the directors, the fair values of the Group's Continuing Involvement in the Derecognized Bills are not significant.

During the year ended 31 December 2020, 2021 and 2022 and the six months ended 30 June 2023, the Group has not recognized any gain or loss on the date of transfer of the Derecognized Bills. No gains or losses were recognized from the Continuing Involvement, both during the year or cumulatively. The endorsement and discounting have been made evenly throughout the year/period.

40. FINANCIAL INSTRUMENTS BY CATEGORY

The carrying amounts of each of the categories of financial instruments of the Group as at the end of each of the Relevant Periods are as follows:

Financial assets

APPENDIX I

As at 31 December 2020

	Financial assets at fair value through profit or loss	Financial assets at fair value through other comprehensive income	Financial assets at amortized cost	Total
	RMB'000	RMB'000	RMB'000	RMB'000
Trade and bills receivables	_	71,170	540,656	611,826
Contract assets	_	,	6,686	6,686
Financial assets included in prepayments, other receivables and other assets	_	_	2,395	2,395
Financial assets at fair value			2,373	2,373
through profit and loss	50,454	_	_	50,454
Due from related parties	_	_	19,099	19,099
Restricted cash	_	_	40,850	40,850
Cash and cash equivalents			146,430	146,430
	50,454	71,170	756,116	877,740
As at 31 December 2021				
	Financial assets at fair value through profit or loss	Financial assets at fair value through other comprehensive income	Financial assets at amortized cost	Total
	RMB'000			
	KMB 000	RMB'000	RMB'000	RMB'000
Trade and bills receivables	<i>RMB 000</i>	RMB'000	<i>RMB</i> '000 889,765	RMB'000 1,053,510
Trade and bills receivables Contract assets				
Contract assets Financial assets included in prepayments, other receivables	KMB 000		889,765 20,935	1,053,510 20,935
Contract assets Financial assets included in prepayments, other receivables and other assets	KMB 000		889,765 20,935	1,053,510 20,935 14,116
Contract assets Financial assets included in prepayments, other receivables and other assets Due from related parties	KMB 000		889,765 20,935 14,116 43,491	1,053,510 20,935 14,116 43,491
Contract assets Financial assets included in prepayments, other receivables and other assets			889,765 20,935	1,053,510 20,935 14,116

As at 31 December 2022

	Financial assets at fair value through profit or loss	Financial assets at fair value through other comprehensive income	Financial assets at amortized cost	Total
	RMB'000	RMB'000	RMB'000	RMB'000
Trade and bills receivables Contract assets Financial assets included in prepayments, other receivables	-	11,843	4,182,214 113,426	4,194,057 113,426
and other assets	_	_	319,627	319,627
Financial assets at fair value through profit and loss Due from related parties Restricted cash Cash and cash equivalents	17,186 - - -		1,407,770 1,844,468 4,900,122	17,186 1,407,770 1,844,468 4,900,122
	17,186	11,843	12,767,627	12,796,656
As at 30 June 2023	Financial assets at fair value through profit or loss	Financial assets at fair value through other comprehensive income	Financial assets at amortised cost	Total RMB'000
Trade and bills receivables Contract assets		275,848	3,277,266 166,995	3,553,114 166,995
Financial assets included in prepayments, other receivables and other assets Financial assets at fair value through profit and loss Equity investments designated at	116,959	-	111,004	111,004 116,959
fair value through other comprehensive income Due from related parties Restricted cash Cash and cash equivalents	- - -	10,000	766,135 1,857,888 4,021,452	10,000 766,135 1,857,888 4,021,452

Financial liabilities

As at 31 December 2020

	Financial liabilities at amortized cost
	RMB'000
Financial liabilities included in other payables and accruals Due to related parties Trade and bills payables	27,443 1,132,459 586,609
Interest-bearing bank borrowings Lease liabilities	281,205 44,079
	2,071,795
As at 31 December 2021	
	Financial liabilities at amortized cost
	RMB'000
Financial liabilities included in other payables and accruals Due to related parties Trade and bills payables Interest-bearing bank borrowings Lease liabilities	147,631 3,029,579 1,660,312 578,576 41,585
	5,457,683
As at 31 December 2022	
	Financial liabilities at amortized cost
	RMB'000
Financial liabilities included in other payables and accruals Due to related parties Trade and bills payables Interest-bearing bank and other borrowings Lease liabilities	197,895 117,383 6,773,324 4,651,174 35,444
	11,775,220

As at 30 June 2023

	Financial liabilities at amortised cost
	RMB'000
Financial liabilities included in other payables and accruals	145,537
Due to related parties	91,184
Trade and bills payables	5,902,947
Interest-bearing bank and other borrowings	7,134,912
Lease liabilities	32,976
	13,307,556

41. FAIR VALUE AND FAIR VALUE HIERARCHY OF FINANCIAL INSTRUMENTS

Management has assessed that the fair values of cash and cash equivalents, time deposits, financial assets included in prepayments and other receivables, trade and bills receivables, due from related parties, trade and bills payables, financial liabilities included in other payables and accruals, due to related parties and current portion of interest-bearing bank borrowings approximate to their carrying amounts largely due to the short-term maturities of these instruments.

The Group's finance department headed by the finance manager is responsible for determining the policies and procedures for the fair value measurement of financial instruments. At the end of each of the Relevant Periods, the finance department analyses the movements in the values of financial instruments and determines the major inputs applied in the valuation. The valuation is reviewed and approved by the chief financial officer.

The fair values of the financial assets and liabilities are included at the amount at which the instrument could be exchanged in a current transaction between willing parties, other than in a forced or liquidation sale. The following methods and assumptions were used to estimate the fair values:

The fair values of the non-current portion of interest-bearing bank borrowings have been calculated by discounting the expected future cash flows using rates currently available for instruments with similar terms, credit risk and remaining maturities. The changes in fair value as a result of the Group's own non-performance risk for interest-bearing bank borrowings as at the end of each of the Relevant Periods were assessed to be insignificant.

The fair values of unlisted equity investments designated at fair value through other comprehensive income have been estimated using a market-based valuation technique based on assumptions that are not supported by observable market prices or rates. The directors believe that the estimated fair values resulting from the valuation technique, which are recorded in the consolidated statement of financial position, and the related changes in fair values, which are recorded in other comprehensive income, are reasonable, and that they were the most appropriate values at the end of each of the Relevant Periods.

The Group invests in unlisted investments, which represent wealth management products issued by banks in Mainland China. The Group has estimated the fair value of these unlisted investments by using a discounted cash flow valuation model based on the market interest rates of instruments with similar terms and risks. The fair values have been assessed to be approximate to their carrying amounts.

The discount for lack of marketability represents the amounts of premiums and discounts determined by the Group that market participants would take into account when pricing the investments.

Fair value hierarchy

The following tables illustrate the fair value measurement hierarchy of the Group's financial instruments.

Assets measured at fair value:

As at 31 December 2020

	Fair val	using		
	Quoted prices in active markets (Level 1)	Significant observable inputs (Level 2)	Significant unobservable inputs (Level 3)	Total
	RMB'000	RMB'000	RMB'000	RMB'000
Bills receivables Financial assets at fair value	-	71,170	-	71,170
through profit or loss		50,454		50,454
		121,624		121,624

As at 31 December 2021

	using	Fair value measurement using				
Total	Significant unobservable inputs (Level 3)	Significant observable inputs (Level 2)	Quoted prices in active markets (Level 1)			
RMB'000	RMB'000	RMB'000	RMB'000			
163,745		163,745				

As at 31 December 2022

Bills receivables

	Fair val	using		
	Quoted prices in active markets (Level 1)	Significant observable inputs (Level 2)	Significant unobservable inputs (Level 3)	Total
	RMB'000	RMB'000	RMB'000	RMB'000
Bills receivables Financial assets at fair value	-	11,843	-	11,843
through profit or loss		17,186		17,186
		29,029		29,029

10,000

402,807

As at 30 June 2023

	Fair val			
	Quoted prices in active markets (Level 1)	Significant observable inputs (Level 2)	Significant unobservable inputs (Level 3)	Total
	RMB'000	RMB'000	RMB'000	RMB'000
Bills receivables Financial assets at fair value	-	275,848	-	275,848
through profit or loss Equity investments designated at	_	116,959	-	116,959
fair value through other comprehensive income (i)			10,000	10,000

392,807

The balance of equity investments designated at fair value through other comprehensive income represents the Company's equity investments of RMB10,000,000 in Liuzhou Fansaike. Liuzhou Fansaike was newly established in January 2023 and still in construction stage as at 30 June 2023. The management estimates that the fair value of such equity investments approximates its investment cost given consideration to the recent transaction and investee in the pre-operating stage.

The Group did not have any financial liabilities measured at fair value at the end of each of the Relevant Periods.

During the Relevant Periods, there were no transfers of fair value measurements between Level 1 and Level 2 and no transfers into or out of Level 3 for both financial assets and financial liabilities.

FINANCIAL RISK MANAGEMENT OBJECTIVES AND POLICIES 42.

The Group's principal financial instruments comprise cash and cash equivalents and bank borrowings. The main purpose of these financial instruments is to support the Group's operations. The Group has various other financial assets and liabilities such as trade receivables, which arise directly from its operations.

The main risks arising from the Group's financial instruments are interest rate risk, foreign currency risk, credit risk and liquidity risk. The senior management of the Company meets regularly to analyze and formulate measures to manage the Group's exposure to these risks. In addition, the Board holds meetings regularly to analyze and approve the proposals made by the senior management of the Company. Generally, the Group introduces conservative strategies on its risk management. As the Group's exposure to these risks is kept to a minimum, the Group has not used any derivatives and other instruments for hedging purposes. The Group does not hold or issue derivative financial instruments for trading purposes. The Board reviews and agrees policies for managing each of these risks and they are summarized below.

Interest rate risk

The Group's exposure to the risk of changes in fair value relates primarily to the Group's bank borrowings with a floating interest rate.

The following table demonstrates the sensitivity to a reasonably possible change in interest rates, with all other variables held constant, of the Group's profit after tax through the impact on floating rate borrowings and the Group's equity.

		(Decrease)/		
	Increase/ (decrease) in	increase in profit/(loss)	(Decrease)/ increase in	
	basis points	after tax	equity	
	RMB'000	RMB'000	RMB'000	
2020				
RMB	100	(1,338)	(1,338)	
RMB	(100)	1,338	1,338	
2021				
RMB	100	(1,790)	(1,790)	
RMB	(100)	1,790	1,790	
2022				
RMB	100	(24,920)	(24,920)	
RMB	(100)	24,920	24,920	
Six months ended 30 June 2023				
RMB	100	(25,192)	(25,192)	
RMB	(100)	25,192	25,192	

Foreign currency risk

Foreign currency risk is the risk of loss resulting from changes in foreign currency exchange rates. Fluctuations in exchange rates between RMB and other currencies in which the Group conducts business may affect the Group's financial condition and results of operations. The Group seeks to limit its exposure to foreign currency risk by minimising its net foreign currency position.

The following table demonstrates the sensitivity at the end of each of the Relevant Periods to a reasonably possible change in foreign currency exchange rates, with all other variables held constant, of the Group's loss before tax (due to changes in the fair value of monetary assets and liabilities) and the Group's equity.

(Decrease)/ increase in foreign exchange rate	(Decrease)/ increase in profit/(loss) after tax	(Decrease)/ increase in equity
%	RMB'000	RMB'000
(5)	(6,310)	(6,310)
5	6,310	6,310
(5)	(107)	(107)
5	107	107
(5)	(1,557)	(1,557)
5	1,557	1,557
(5)	(1,857)	(1,857)
5	1,857	1,857
	increase in foreign exchange rate (5) 5 (5) 5 (5) 5 (5)	increase in foreign exchange rate Mathematical Exchange Mathematical Exch

Credit risk

The Group trades only with recognized and creditworthy third parties and there is no requirement for collateral. It is the Group's policy that all customers who wish to trade on credit terms are subject to credit verification procedures. In addition, receivable balances are monitored on an ongoing basis and the Group's exposure to bad debts is not significant. Concentrations of credit risk are managed by customer/counterparty and by industry sector.

Maximum exposure and year-end staging

The table below shows the credit quality and the maximum exposure to credit risk based on the Group's credit policy, which is mainly based on reasonable and supportable information that is available at the reporting date about past events, current conditions and forecasts of future economic conditions, and year-end staging classification as at the end of each of the Relevant Periods. The amounts presented are gross amounts for financial assets.

31 December 2020

	12 months ECLs	I	Lifetime ECLs		
	Stage 1	Stage 2	Stage 3	Simplified approach	Total
	RMB'000	RMB'000	RMB'000	RMB'000	RMB'000
Trade and bills					
receivables*	_	_	_	613,879	613,879
Contract assets*	_	_	_	6,686	6,686
Financial assets included in prepayments and other receivables and other assets					
– Normal**	2,395	_	_	_	2,395
Due from related parties	1,880	_	_	17,219	19,099
Restricted cash	40,850	_	_	_	40,850
Cash and cash equivalents	146,430				146,430
	191,555			637,784	829,339
31 December 2021	12 months ECLs	ī	Lifetime ECLs		
			memme Bels	C: 1:6: 1	
	Stage 1	Stage 2	Stage 3	Simplified approach	Total
	RMB'000	RMB'000	RMB'000	RMB'000	RMB'000
Trade and bills					
receivables*	_	_	_	1,057,148	1,057,148
Contract assets* Financial assets included in prepayments and other receivables and other assets	-	-	-	20,935	20,935
– Normal**	14,116	_	_	_	14,116
Due from related parties	1,887	_	_	41,604	43,491
Restricted cash	817,327	_	_	_	817,327
Cash and cash equivalents	580,507				580,507
	1,413,837	_	_	1,119,687	2,533,524

31 December 2022

	12 months ECLs	I	Lifetime ECLs		
	Stage 1	Stage 2	Stage 3	Simplified approach	Total
	RMB'000	RMB'000	RMB'000	RMB'000	RMB'000
Trade and bills					
receivables*	_	_	_	4,278,745	4,278,745
Contract assets*	_	_	_	113,426	113,426
Financial assets included in prepayments and other receivables and other assets					
– Normal**	319,627	_	_	_	319,627
Due from related parties	1,887	_	_	1,405,883	1,407,770
Restricted cash	1,844,468	_	_	_	1,844,468
Cash and cash equivalents	4,900,122				4,900,122
	7,066,104		_	5,798,054	12,864,158
30 June 2023					
	12 months ECLs	I	Lifetime ECLs		
				Simplified	
	Stage 1	Stage 2	Stage 3	approach	Total
	RMB'000	RMB'000	RMB'000	RMB'000	RMB'000
Trade and bills					
receivables*	_	_	_	3,884,877	3,884,877
Contract assets*	_	_	_	166,995	166,995
Financial assets included in prepayments and other receivables and other assets					
– Normal**	111,004	_	_	_	111,004
Due from related parties	2,333	_	_	763,802	766,135
Restricted cash	1,857,888	_	_	_	1,857,888
Cash and cash equivalents	4,021,452				4,021,452

^{*} For trade and bills receivables and contract assets to which the Group applies the simplified approach for impairment, information based on the provision matrix is disclosed in note 20 and note 21 to the Historical Financial Information.

Further quantitative data in respect of the Group's exposure to credit risk arising from trade receivables and other receivables are respectively disclosed in notes 20 and 17 to the Historical Financial Information.

^{**} The credit quality of the financial assets included in prepayments and other receivables is considered to be "normal" when they are not past due and there is no information indicating that the financial assets had a significant increase in credit risk since initial recognition. Otherwise, the credit quality of the financial assets is considered to be "doubtful".

Liquidity risk

The Group monitors its exposure to liquidity risk by monitoring the current ratio, which is calculated by comparing the current assets with the current liabilities.

The liquidity of the Group is primarily dependent on its ability to maintain adequate cash inflows from operations to meet its debt obligations as they fall due, and its ability to obtain external financing to meet its committed future capital expenditure.

The maturity profile of the Group's financial liabilities as at the end of each of the Relevant Periods, based on the contractual undiscounted payments, is as follows:

		As at 31 Dec	ember 2020	
	On demand	Within 1 year	1 to 5 years	Total
	RMB'000	RMB'000	RMB'000	RMB'000
Lease liabilities Interest-bearing bank and other	-	8,281	39,880	48,161
borrowings	_	185,048	117,602	302,650
Trade and bills payables Financial liabilities included in other	_	586,609	_	586,609
payables and accruals	_	35,468	_	35,468
Due to related parties	1,132,459	_		1,132,459
	1,132,459	815,406	157,482	2,105,347
	1,132,439	015,400	157,402	
	1,132,439	As at 31 Dec		
	1,132,439	<u> </u>		2,200,011
	On demand	As at 31 Dec		Total
		As at 31 Dec	ember 2021	
Lease liabilities Interest-bearing bank and other	On demand	As at 31 Dec	ember 2021 1 to 5 years	Total
Lease liabilities Interest-bearing bank and other borrowings	On demand	As at 31 Dec	1 to 5 years RMB'000	Total
Interest-bearing bank and other	On demand	As at 31 Dec Within 1 year RMB'000	1 to 5 years RMB'000 35,896	Total RMB'000 46,307
Interest-bearing bank and other borrowings Trade and bills payables	On demand	As at 31 Dec Within 1 year RMB'000 10,411 387,742	1 to 5 years RMB'000 35,896	Total RMB'000 46,307 613,046
Interest-bearing bank and other borrowings Trade and bills payables Financial liabilities included in other	On demand	As at 31 Dec Within 1 year RMB'000 10,411 387,742 1,660,312	1 to 5 years RMB'000 35,896	Total RMB'000 46,307 613,046 1,660,312

As at 31 Decen	ıber	2022
----------------	------	------

	On demand	Within 1 year	1 to 5 years	Over 5 years	Total
	RMB'000	RMB'000	RMB'000	RMB'000	RMB'000
Lease liabilities Interest-bearing bank and	-	11,070	27,838	-	38,908
other borrowings	_	659,434	3,058,489	1,714,306	5,432,229
Trade and bills payables Financial liabilities	-	6,773,324	_	_	6,773,324
included in other payables and accruals	_	197,895	_	_	197,895
Due to related parties	117,383				117,383
	117,383	7,641,723	3,086,327	1,714,306	12,559,739

As at 30 June 2023

	On demand	Within 1 year	1 to 5 years	over 5 years	Total
	RMB'000	RMB'000	RMB'000	RMB'000	RMB'000
Lease liabilities	-	12,246	22,599	_	34,845
Interest-bearing bank and other borrowings	_	742,712	5,135,739	1,819,916	7,698,367
Trade and bills payables Financial liabilities included in other	-	5,902,947	, , , <u>-</u>	_	5,902,947
payables and accruals	_	145,537	_	_	145,537
Due to related parties	55,184			36,000	91,184
	55,184	6,803,442	5,158,338	1,855,916	13,872,880

Capital management

The primary objectives of the Group's capital management are to safeguard the Group's ability to continue as a going concern, so that it can continue to provide returns to shareholders and benefits to other stakeholders, by pricing services commensurately with the level of risk.

The Group manages its capital structure and makes adjustments to it in light of changes in economic conditions and the risk characteristics of the underlying assets. To maintain or adjust the capital structure, the Group may adjust the dividend payment to shareholders, return capital to shareholders or issue new shares. The Group is not subject to any externally imposed capital requirements. No changes were made in the objectives, policies or processes for managing capital during the Relevant Periods.

43. SUBSEQUENT EVENTS

There is no material subsequent event undertaken by the Group after 30 June 2023.

44. SUBSEQUENT FINANCIAL STATEMENTS

No audited financial statements have been prepared by the Company, the Group or any of the companies now comprising the Group in respect of any period subsequent to 30 June 2023.

The following information does not form part of the Accountants' Report from Ernst & Young, Certified Public Accountants, Hong Kong, the Company's reporting accountants, as set out in Appendix I to this prospectus, and is included herein for information purpose only. The unaudited pro forma financial information should be read in conjunction with the section headed "Financial Information" in this prospectus, the Accountants' Report set out in Appendix I to this prospectus.

A. UNAUDITED PRO FORMA STATEMENT OF ADJUSTED CONSOLIDATED NET TANGIBLE ASSETS

The following unaudited pro forma statement of adjusted consolidated net tangible assets prepared in accordance with paragraph 4.29 of the Rules Governing the Listing of Securities on the Stock Exchange of Hong Kong Limited and with reference to Accounting Guideline 7 *Preparation of Pro Forma Financial Information for inclusion in Investment Circulars* issued by the Hong Kong Institute of Certified Public Accountants for illustration purposes only, and is set out here to illustrate the effects of the Global Offering on the consolidated net tangible assets attributable to ordinary shareholders of the Company as of 30 June 2023 as if the Global Offering had taken place on 30 June 2023.

The unaudited pro forma statement of adjusted consolidated net tangible assets has been prepared for illustrative purpose only and, because of its hypothetical nature, it may not give a true picture of the consolidated net tangible assets attributable to ordinary shareholders of the Company had the Global Offering been completed as of 30 June 2023 or as at any future dates.

The unaudited pro forma statement of adjusted consolidated net tangible assets is prepared based on the consolidated net tangible assets attributable to ordinary shareholders of the Company as of 30 June 2023, as extracted from the Company's Accountants' Report included in Appendix I to the prospectus and is adjusted for the effects described below.

	Consolidated net tangible assets of the Group attributable to owners of the Company as at 30 June 2023	Estimated net Proceeds from the Global Offering	Unaudited pro forma adjusted consolidated net tangible assets attributable to owners of the Company as at 30 June 2023	Unaudited pro forma adjusted consolidated net tangible assets per Share as at 30 June 2023	
	RMB'000 (Note 1)	RMB'000 (Note 2)	RMB'000	RMB (Note 3)	HK\$ (Note 4)
Based on an Offer Price of HK\$18.20 per Share Based on an Offer Price of	10,081,033	1,823,407	11,904,440	5.23	5.75
HK\$19.40 per Share Based on an Offer Price of	10,081,033	1,946,947	12,027,980	5.28	5.81
HK\$20.60 per Share	10,081,033	2,070,488	12,151,521	5.34	5.87

UNAUDITED PRO FORMA FINANCIAL INFORMATION

Notes:

- 1. The consolidated net tangible assets of the Group attributable to owners of the Company as at 30 June 2023 is arrived at after deducting other intangible assets of RMB34,826,000 as at 30 June 2023 from the consolidated equity attributable to owners of the Company of RMB10,115,859,000 as at 30 June 2023 set out in the Accountants' Report in Appendix I to this prospectus.
- 2. The estimated net proceeds from the Global Offering are based on estimated low end, mid-point and high end offer prices of HK\$18.20, HK\$19.40 and HK\$20.60 per Share after deduction of underwriting fees and commissions and other related expenses payable by the Company.
- 3. The unaudited pro forma adjusted consolidated net tangible assets attributable to Shareholders of the Company per Share is arrived at by dividing the unaudited pro forma adjusted net tangible assets by 2,276,874,050 shares, being the number of shares in issue assuming that the Global Offering had been completed on 30 June 2023.
- 4. For the purpose of this unaudited pro forma statement of adjusted net tangible assets, the balances stated in RMB are converted into HK\$ at the rate of RMB1.0000 to HK\$1.0992.
- No other adjustment has been made to the unaudited pro forma adjusted consolidated net tangible asset of the Group to reflect any trading result or other transactions entered into subsequent to 30 June 2023.



Ernst & Young 27/F, One Taikoo Place 979 King's Road Quarry Bay, Hong Kong 安永會計師事務所 香港鰂魚涌英皇道 979號 太古坊一座 27樓

Tel 電話: +852 2846 9888 Fax 傳真: +852 2868 4432 ey.com

INDEPENDENT REPORTING ACCOUNTANTS' ASSURANCE REPORT ON THE COMPILATION OF PRO FORMA FINANCIAL INFORMATION

To the Directors of REPT BATTERO Energy Co., Ltd.

We have completed our assurance engagement to report on the compilation of unaudited pro forma financial information of REPT BATTERO Energy Co., Ltd. (the "Company") and its subsidiaries (hereinafter collectively referred to as the "Group") by the directors of the Company (the "Directors") for illustrative purposes only. The pro forma financial information consists of the pro forma consolidated net tangible assets as at 30 June 2023 and related notes as set out on pages II-1 of the prospectus dated 8 December 2023 issued by the Company (the "Unaudited Pro Forma Financial Information"). The applicable criteria on the basis of which the Directors have compiled the Unaudited Pro Forma Financial Information are described in note 1-5.

The Unaudited Pro Forma Financial Information has been compiled by the Directors to illustrate the impact of the global offering of shares of the Company on the Group's consolidated financial position as at 30 June 2023 as if the transaction had taken place at 30 June 2023. As part of this process, information about the Group's consolidated financial position has been extracted by the Directors from the Group's consolidated financial statements for the period ended 30 June 2023, on which an accountants' report has been published.

Directors' responsibility for the Unaudited Pro Forma Financial Information

The Directors are responsible for compiling the Unaudited Pro Forma Financial Information in accordance with paragraph 4.29 of the Rules Governing the Listing of Securities on The Stock Exchange of Hong Kong Limited (the "Listing Rules") and with reference to Accounting Guideline ("AG") 7 Preparation of Pro Forma Financial Information for Inclusion in Investment Circulars issued by the Hong Kong Institute of Certified Public Accountants (the "HKICPA").

Our independence and quality control

We have complied with the independence and other ethical requirements of the *Code of Ethics for Professional Accountants* issued by the HKICPA, which is founded on fundamental principles of integrity, objectivity, professional competence and due care, confidentiality and professional behavior.

Our firm applies Hong Kong Standard on Quality Management 1 Quality Management for Firms that Perform Audits or Reviews of Financial Statements, or Other Assurance or Related Services Engagements which requires the firm to design, implement and operate a system of quality management including policies or procedures regarding compliance with ethical requirements, professional standards and applicable legal and regulatory requirements.

Reporting accountants' responsibilities

Our responsibility is to express an opinion, as required by paragraph 4.29(7) of the Listing Rules, on the Unaudited Pro Forma Financial Information and to report our opinion to you. We do not accept any responsibility for any reports previously given by us on any financial information used in the compilation of the Unaudited Pro Forma Financial Information beyond that owed to those to whom those reports were addressed by us at the dates of their issue.

We conducted our engagement in accordance with Hong Kong Standard on Assurance Engagements 3420 Assurance Engagements to Report on the Compilation of Pro Forma Financial Information Included in a prospectus issued by the HKICPA. This standard requires that the reporting accountants plan and perform procedures to obtain reasonable assurance about whether the Directors have compiled the Unaudited Pro Forma Financial Information in accordance with paragraph 4.29 of the Listing Rules and with reference to AG 7 issued by the HKICPA.

For purposes of this engagement, we are not responsible for updating or reissuing any reports or opinions on any historical financial information used in compiling the Unaudited Pro Forma Financial Information, nor have we, in the course of this engagement, performed an audit or review of the financial information used in compiling the Unaudited Pro Forma Financial Information.

The purpose of the Unaudited Pro Forma Financial Information included in the prospectus is solely to illustrate the impact of the global offering of shares of the Company on unadjusted financial information of the Group as if the transaction had been undertaken at an earlier date selected for purposes of the illustration. Accordingly, we do not provide any assurance that the actual outcome of the transaction would have been as presented.

A reasonable assurance engagement to report on whether the Unaudited Pro Forma Financial Information has been properly compiled on the basis of the applicable criteria involves performing procedures to assess whether the applicable criteria used by the Directors in the compilation of the Unaudited Pro Forma Financial Information provide a reasonable basis for presenting the significant effects directly attributable to the transaction, and to obtain sufficient appropriate evidence about whether:

- the related pro forma adjustments give appropriate effect to those criteria; and
- the Unaudited Pro Forma Financial Information reflects the proper application of those adjustments to the unadjusted financial information.

The procedures selected depend on the reporting accountants' judgment, having regard to the reporting accountants' understanding of the nature of the Group, the transaction in respect of which the Unaudited Pro Forma Financial Information has been compiled, and other relevant engagement circumstances.

The engagement also involves evaluating the overall presentation of the Unaudited Pro Forma Financial Information.

We believe that the evidence we have obtained is sufficient and appropriate to provide a basis for our opinion.

Opinion

In our opinion:

- (a) the Unaudited Pro Forma Financial Information has been properly compiled on the basis stated;
- (b) such basis is consistent with the accounting policies of the Group; and
- (c) the adjustments are appropriate for the purpose of the Unaudited Pro Forma Financial Information as disclosed pursuant to paragraph 4.29(1) of the Listing Rules.

Certified Public Accountants
Hong Kong

8 December 2023

TAXATION OF SECURITY HOLDERS

The following summary of certain Hong Kong and PRC tax consequences of the purchase, ownership and disposition of the H Shares is based upon the laws, regulations, rules and decisions now in effect, all of which are subject to change (possibly with retroactive effect). The summary does not purport to be a comprehensive description of all the tax considerations that may be relevant to a decision to purchase, own or dispose of the H Shares and does not purport to apply to all categories of prospective investors, some of whom may be subject to special rules, which does not and shall not be deemed as consisting a legal or taxation suggestion. Prospective investors should consult their own tax advisers concerning the application of the Hong Kong and PRC tax laws to their particular situation as well as any consequences of the purchase, ownership and disposition of the H Shares arising under the laws of any other taxing jurisdiction.

The taxation of the Company and that of the Shareholders is described below. Where the Hong Kong and PRC tax laws are discussed. These are merely an outline implications of such laws. It should not be assumed that the relevant tax authorities or the PRC or Hong Kong courts will accept or agree with the explanations or conclusions that are set out below.

Investors should note that the following statements are based on advice received by the Company regarding taxation laws, regulations and practice in force as at the date of this prospectus, which may be subject to change.

OVERVIEW OF TAX IMPLICATIONS OF THE PRC

Taxation on Dividends

Individual Investors

Pursuant to the Individual Income Tax Law of the PRC (《中華人民共和國個人所得税法》) (the "IIT Law"), which was last amended on August 31, 2018 and the Regulations on Implementation of the Individual Income Tax Law of the PRC (《中華人民共和國個人所得税法實施條例》), which was last amended on December 18, 2018, dividends paid by PRC enterprises are subject to individual income tax levied at a flat rate of 20%. For a foreign individual who is not a resident of the PRC, the receipt of dividends from an enterprise in the PRC is normally subject to individual income tax of 20% unless specifically exempted by the tax authority of the State Council or reduced by an applicable tax treaty.

Pursuant to the Notice of the SAT on Issues Concerning Taxation and Administration of Individual Income Tax After the Repeal of the Document Guo Shui Fa [1993] No. 45 (《國家 税務總局關於國税發[1993]045號文件廢止後有關個人所得稅徵管問題的通知》) issued by the SAT on June 28, 2011, domestic non-foreign-invested enterprises issuing shares in Hong Kong may, when distributing dividends to overseas resident individuals in the jurisdiction of the tax treaty, normally withhold individual income tax at the rate of 10%. For the individual holders of H Shares receiving dividends who are citizens of countries that have entered into a tax treaty

with the PRC with tax rates lower than 10%, the non-foreign-invested enterprise whose shares are listed in Hong Kong may apply on behalf of such holders for enjoying the lower preferential tax treatments, and, upon approval by the tax authorities, the excessive withholding amount will be refunded. For the individual holders of H Shares receiving dividends who are citizens of countries that have entered into a tax treaty with the PRC with tax rates higher than 10% but lower than 20%, the non-foreign-invested enterprise is required to withhold the tax at the agreed rate under the treaties, and no application procedures will be necessary. For the individual holders of H Shares receiving dividends who are citizens of countries without taxation treaties with the PRC or are under other situations, the non-foreign invested enterprise is required to withhold the tax at a rate of 20%.

According to the Notice on Issues concerning the Implementation of Differential Individual Income Tax Policies on Dividends and Bonuses of Listed Companies (《關於上市公司股息紅利差別化個人所得稅政策有關問題的通知》) (Cai Shui [2015] No. 101) issued by the MOF on September 7, 2015, where an individual acquires the stocks of a listed company from public offering of the company or from the stock market, if the stock holding period is more than one year, the dividend incomes shall be exempted from personal income tax. Where an individual acquires the stocks of a listed company from public offering of the company or from the stock market, if the stock holding period is one month or less, the income from dividends shall be included into the taxable incomes in full amount; if the stock holding period is more than one month and up to one year, 50% of the dividend income shall be included into the taxable incomes. The individual income tax rate on the aforesaid income is imposed at the uniform rate of 20%. In practice, the withholding rate on non-resident individuals' dividends may be lower than 20% in certain circumstances.

Pursuant to the Arrangement between the Mainland and the Hong Kong Special Administrative Region on the Avoidance of Double Taxation and the Prevention of Fiscal Evasion (《內地和香港特別行政區關於對所得避免雙重徵税和防止偷漏税的安排》), which was signed on August 21, 2006, the Chinese Government may levy taxes on the dividends paid by a Chinese company to Hong Kong residents (including natural persons and legal entities) in an amount not exceeding 10% of the total dividends payable by the Chinese company. If a Hong Kong resident directly holds 25% or more of the equity interest in a Chinese company, then such tax shall not exceed 5% of the total dividends payable by the Chinese company if the Hong Kong resident is the beneficial owner of the equity and certain other conditions are met. The Fifth Protocol of the Arrangement between the Mainland of China and the Hong Kong Special Administrative Region on the Avoidance of Double Taxation and the Prevention of Fiscal Evasion issued by the State Administration of Taxation (《第五議定書》), which came into effect on December 6, 2019, adds a criteria for the qualification of entitlement to enjoy treaty benefits. Although there may be other provisions under the Arrangement, the treaty benefits under the criteria shall not be granted in the circumstance where relevant treaty benefits, after taking into account all relevant facts and conditions, are reasonably deemed to be one of the main purposes for the arrangement or transactions which will bring any direct or indirect benefits under this Arrangement, except when the grant of benefits under such circumstance is consistent with relevant objective and goal under the Arrangement. The application of the dividend clause of tax agreements is subject to the requirements of PRC tax law and regulation, such as the Notice of the State Administration of Taxation on the Issues Concerning the Application of the Dividend Clauses of Tax Agreements (《國家稅務總局關於執行稅收協定股息條款有關問題的通知》》) (Guo Shui Han [2009] No. 81).

Enterprise Investors

In accordance with the Enterprise Income Tax Law of the PRC (《中華人民共和國企業所得稅法》) (the"EIT Law"), which came into effect as of January 1, 2008 and was last amended on December 29, 2018, and the Implementation provisions for the Enterprise Income Tax Law of the PRC (《中華人民共和國企業所得稅法實施條例》), which came into effect as of January 1, 2008 and was last amended on April 23, 2019, the rate of enterprise income tax shall be 25%. A non-resident enterprise is generally subject to a 10% enterprise income tax on PRC-sourced income (including dividends received from a PRC resident enterprise that issues shares in Hong Kong), if such non-resident enterprise does not have an establishment or place in the PRC or has an establishment or place in the PRC but the PRC-sourced income is not connected to such establishment or place in the PRC. The aforesaid income tax may be reduced pursuant to applicable treaties to avoid double taxation. Such withholding tax for non-resident enterprises are deducted at source, where the payer of the income are required to withhold the income tax from the amount to be paid to the non-resident enterprise when such payment is made or due.

The Circular of the SAT on Issues Relating to the Withholding of Enterprise Income Tax on Dividends Paid by Chinese Resident Enterprises to Overseas Non-PRC Resident Enterprise Shareholders of H Shares (《國家稅務總局關於中國居民企業向境外H股非居民企業股東派發股息代扣代繳企業所得稅有關問題的通知》, Guo Shui Han [2008] No. 897) which was issued by the SAT on November 6, 2008, further clarified that a PRC-resident enterprise must withhold enterprise income tax at a rate of 10% on dividends paid to overseas non-resident enterprise shareholders of H Shares for 2008 and subsequent years. In addition, the Response to Issues on Levying Enterprise Income Tax on Dividends Derived by Non-resident Enterprise from Holding Stock such as B-shares (《國家稅務總局關於非居民企業取得B股等股票股息徵收企業所得稅問題的批復》, Guo Shui Han [2009] No. 394) which was issued by the SAT and came into effect on July 24, 2009, further provides that any PRC-resident enterprise that is listed on overseas stock exchanges must withhold enterprise income tax at a rate of 10% on dividends of 2008 and onwards that it distributes to non-resident enterprises. Such tax rates may be further modified pursuant to the tax treaty or agreement that China has concluded with a relevant jurisdiction, where applicable.

Pursuant to the Arrangement between the Mainland and the Hong Kong Special Administrative Region for the Avoidance of Double Taxation and the Prevention of Fiscal Evasion (《內地和香港特別行政區關於對所得避免雙重徵税和防止偷漏税的安排》) signed on August 21, 2006, PRC Government may levy taxes on the dividends paid by a Chinese company to Hong Kong residents (including natural persons and legal entities) in an amount not exceeding 10% of total dividends payable by the Chinese company. If a Hong Kong resident directly holds 25% or more of the equity interest in a Chinese company, then such tax shall not exceed 5% of the total dividends payable by the Chinese company. The Fifth Protocol

of the Arrangement between the Mainland of China and the Hong Kong Special Administrative Region on the Avoidance of Double Taxation and the Prevention of Fiscal Evasion issued by the SAT (《國家稅務總局關於第五議定書》) effective on December 6, 2019 states that such provisions shall not apply to those arrangements or transactions, of which the main purpose includes gaining such tax benefit. The application of the dividend clause of tax agreements shall be subject to the PRC tax laws and regulations, such as the Notice of the SAT on the Issues Concerning the Implementation of the Dividend Clauses of Tax Agreements (《國家稅務總局關於執行稅收協定股息條款有關問題的通知》, Guo Shui Han [2009] No. 81).

Non-PRC resident investors residing in countries which have entered into treaties for the avoidance of double taxation with the PRC are entitled to a reduction of the withholding taxes imposed on the dividends received from PRC companies. The PRC currently has entered into Avoidance of Double Taxation Treaties/Arrangements with a number of countries and regions including Hong Kong, Macau, Australia, Canada, France, Germany, Japan, Malaysia, the Netherlands, Singapore, the United Kingdom and the United States. Non-PRC resident enterprises entitled to preferential tax rates in accordance with the relevant income tax treaties or arrangements are required to apply to the Chinese tax authorities for a refund of the withholding tax in excess of the agreed tax rate, and the refund payment is subject to approval by the Chinese tax authorities.

Taxation on Share Transfer

Value-Added Tax and Local Surcharges

Pursuant to the Notice on the Full Implementation of Pilot Program for Transition from Business Tax to VAT(《關於全面推開營業稅改徵增值稅試點的通知》, Cai Shui [2016] No. 36, "Circular 36"), effective from May 1, 2016, entities and individuals engaged in sales of services within the PRC shall be subject to VAT and sales of services within the PRC refers to the situation where either the seller or the buyer of a taxable service is located within the PRC. Circular 36 also provides that transfer of financial products, including transfer of the ownership of marketable securities, shall be subject to VAT at 6% on the taxable income (which is the balance of sales price upon deduction of purchase price), for a general or a foreign VAT taxpayer. However, individuals are exempt from VAT upon transfer of financial products. Meanwhile, VAT taxpayers are also subject to urban maintenance and construction tax, education surcharge and local education surcharge (collectively, "local surcharges"), which is usually at 12% of the VAT payable, if any.

Income Tax

Individual Investors

According to the IIT Law and its implementation provisions, gains realized on the sale of equity interests in the PRC resident enterprises are subject to the individual income tax at a rate of 20%. Pursuant to the Circular of the MOF and the SAT on Declaring that Individual Income Tax Continues to be Exempted over Individual Income from Transfer of Shares (《財政部及

國家稅務總局關於個人轉讓股票所得繼續暫免徵收個人所得稅的通知》) issued by the MOF and the SAT on March 20, 1998, from January 1, 1997, income of individuals from the transfer of shares of listed enterprises shall continue to be exempted from individual income tax. On December 31, 2009, the MOF, the SAT and the CSRC jointly issued the Circular on Relevant Issues Concerning the Collection of Individual Income Tax over the Income Received by Individuals from Transfer of Listed Shares Subject to Sales Limitation (《關於個人轉讓上市公司限售股所得徵收個人所得稅有關問題的補充通知》) which states that individuals' income from the transfer of listed shares on Shanghai Stock Exchange or Shenzhen Stock Exchange shall continue to be exempted from individual income tax, except for the relevant shares which are subject to sales restriction as defined in the Supplementary Circular on Relevant Issues Concerning the Collection of Individual Income Tax over the Income Received by Individuals from Transfer of Listed Shares Subject to Sales Limitation (《關於個人轉讓上市公司限售股所得徵收個人所得稅有關問題的補充通知》) jointly issued by the three aforementioned authorities on November 10, 2010.

As of the Latest Practicable Date, the aforesaid provision has not expressly provided that individual income tax shall be collected from non-PRC resident individuals on the sale of shares of PRC resident enterprises listed on overseas stock exchanges. To our knowledge, in practice, the PRC tax authorities have not sought to collect income tax from non-PRC resident individuals on gains from the sale of listed shares of PRC resident enterprises on overseas stock exchanges. However, there is no assurance that the PRC tax authorities will not change these practices, which could result in levying income tax on non-PRC resident individuals on gains from the sale of our H Share.

Enterprise Investors

In accordance with the EIT Law and its implementation provisions, a non-resident enterprise is generally subject to a 10% enterprise income tax on PRC-sourced income, including gains derived from the disposal of equity interests in a PRC resident enterprise, if it does not have an establishment or place in the PRC or has an establishment or premises in the PRC but the PRC-sourced income does not have actual connection with such establishment or premise. Such income tax for non-resident enterprises are deducted at source, where the payer of the income are required to withhold the income tax from the amount to be paid to the non-resident enterprise when such payment is made or due. The withholding tax may be reduced or exempted pursuant to relevant treaties or agreements on avoidance of double taxation.

Stamp Duty

Pursuant to the Provisional Regulations of the PRC Concerning Stamp Duty (《中華人民 共和國印花税暫行條例》) effective as of October 1, 1988, amended on January 8, 2011 and replaced by Stamp Duty Law (《中華人民共和國印花税法》) promulgated June 10, 2021 and effective as of July 1, 2022, and the Detailed Rules for Implementation of Provisional Regulations of the PRC Concerning Stamp Duty (《中華人民共和國印花税暫行條例施行細則》) effective as of October 1, 1988, PRC stamp duty only applies on specific proof executed

or received within the PRC and legally binding force in the PRC and protected under the PRC laws, thus the requirements of the stamp duty imposed on the transfer of shares of PRC listed companies shall not apply to the acquisition and disposal of H Shares by non-PRC investors outside of the PRC.

PRINCIPAL TAXATION OF THE COMPANY IN THE PRC

Enterprise Income Tax

Pursuant to EIT Law and its implementation provisions, enterprises and other organizations which generate income within the PRC are enterprise income tax payers and shall pay enterprise income tax at a tax rate of 25%. A foreign-invested enterprise in the PRC that is classified as a resident enterprise shall pay enterprise income tax on its income derived from sources within and without China at a rate of 25%.

Value-added Tax

Pursuant to Provisional Regulations of the People's Republic of China on Value-added Tax (《增值税暫行條例》) ("VAT Regulations") and Implementation Rules for the Provisional Regulations the People's Republic of China on Value-added Tax (《增值税暫行條例實施細 則》) ("VAT Implementation Rules"), entities and individuals that sell goods or labor services of processing, repair or replacement, sales, intangible assets, real estates, or import goods within the territory of the PRC are taxpayers of value-added tax ("VAT"), and shall pay VAT in accordance with these Regulations. Unless otherwise provided for by law, the VAT rate is: 17%, for taxpayers selling goods, labor services, or tangible movable property leasing services importing goods; 11%, for taxpayers selling transportation, postal, basic telecommunications, construction, or real estates leasing services, selling real estates, transferring the rights to use land, or selling or importing specific goods; 6%, for taxpayers selling services or intangible assets; zero, for domestic entities and individuals selling services or intangible assets within the scope prescribed by the State Council across national borders; and zero, for export, (except as otherwise specified by the State Council).

Pursuant to the Circular on Comprehensively Promoting the Pilot Program of the Collection of Value-added Tax in Lieu of Business Tax (《關於全面推開營業稅改徵增值稅試點的通知》) (promulgated by the MOF and the SAT on March 23, 2016, came into effect on May 1, 2016 and as amended on July 11, 2017, December 25, 2017 and March 20, 2019 respectively), the pilot program of the collection of value-added tax in lieu of business tax shall be promoted nationwide in a comprehensive manner, and all taxpayers of business tax engaged in the building industry, the real estate industry, the financial industry and the life service industry shall be included in the scope of the pilot program with regard to payment of value-added tax instead of business tax.

Pursuant to the Circular of the Ministry of Finance and the State Administration of Taxation on Adjusting Value-added Tax Rates (《關於調整增值稅稅率的通知》) ("cai shui [2018] No. 32," promulgated on April 4, 2018 and came into effect on May 1, 2018, by the MOF and the SAT), where a taxpayer engages in a taxable sales activity for the value-added tax purpose or imports goods, the previous applicable 17% and 11% tax rates are lowered to 16% and 10% respectively.

Pursuant to the Announcement on Relevant Policies for Deepening the Value-Added Tax Reform (《關於深化增值税改革有關政策的公告》) (promulgated by the MOF, the SAT and the General Administration of Customs of the PRC on March 20, 2019 and came into effect on April 1, 2019) ("Circular 39"), tax rates of the VAT on sales and imported goods that were previously subject to 16% and 10% were adjusted to 13% and 9% respectively.

OVERVIEW OF TAX IMPLICATIONS OF HONG KONG

Hong Kong Taxation of the Company

Profits Tax

The Company will be subject to Hong Kong profits tax in respect of profits arising in or derived from Hong Kong at the current rate of 16.5%, unless such profits are chargeable under the half-rate of 8.25% that may apply for the first HK\$2 million of assessable profits for years of assessment beginning on or after April 1, 2018. Dividend income derived by the Company from its subsidiary will be excluded from Hong Kong profits tax.

Hong Kong Taxation of Shareholders

Tax on Dividends

No tax is payable in Hong Kong in respect of dividends paid by the Company.

Profits Tax

Hong Kong profits tax will not be payable by any Shareholders (other than Shareholders carrying on a trade, profession or business in Hong Kong and holding the H Shares for trading purposes) on any capital gains made on the sale or other disposal of the Shares. Trading gains from the sale of H Shares by persons carrying on a trade, profession or business in Hong Kong where such gains are derived from or arise in Hong Kong from such trade, profession or business will be chargeable to Hong Kong income tax rates of 16.5% on corporations and 15.0% on individuals, unless such gains are chargeable under the respective half-rates of 8.25% and 7.5% that may apply for the first HK\$2 million of assessable profits for years of assessment beginning on or after April 1, 2018. Gains from sales of H Shares effected on the Hong Kong Stock Exchange will be considered by the Hong Kong Inland Revenue Department to be derived from or arise in Hong Kong. Shareholders should take advice from their own professional advisers as to their particular tax position.

Stamp Duty

Hong Kong stamp duty will be charged on the sale and purchase of Shares at the current rate of 0.2% of the consideration for, or (if greater) the value of, the Shares being sold or purchased, whether or not the sale or purchase is on or off the Hong Kong Stock Exchange. The Shareholder selling the Shares and the purchaser will each be liable for one-half of the amount of Hong Kong stamp duty payable upon such transfer. In addition, a fixed duty of HK\$5 is currently payable on any instrument of transfer of Shares.

Estate Duty

Hong Kong estate duty was abolished effective from February 11, 2006. No Hong Kong estate duty is payable by Shareholders in relation to the Shares owned by them upon death.

FOREIGN EXCHANGE CONTROL OF THE PRC

The lawful currency of the PRC is Renminbi, which is currently subject to foreign exchange controls and cannot be freely converted into foreign currency. The SAFE, under the authority of the PBOC, is empowered with the functions of administering all matters relating to foreign exchange, including the enforcement of foreign exchange control regulations.

According to Regulations on Foreign Exchange Administration of the PRC (《中華人民 共和國外匯管理條例》) (the "Foreign Exchange Administration Regulations"), which was promulgated by the State Council on January 29, 1996 and came into effect since 1 April 1996, the Foreign Exchange Administration Regulations classify all international payments and transfers into current items and capital items. Most of the current items are not subject to the approval of foreign exchange administration agencies, while capital items are subject to such approval. The Foreign Exchange Administration Regulations were subsequently amended on January 14, 1997 and August 1, 2008, and came into effect on August 5, 2008. The latest amendment to the Foreign Exchange Administration Regulations clearly states that PRC will not impose any restriction on international current payments and transfers.

On June 20, 1996, PBOC promulgated the Regulations for the Administration of Settlement, Sale and Payment of Foreign Exchange (《結匯、售匯及付匯管理規定》) (the "Settlement Regulations"), which became effective on July 1, 1996. The Settlement Regulations do not impose any restrictions on convertibility of foreign exchange under current items, while imposes restrictions on foreign exchange transactions under capital items.

According to the relevant laws and regulations in the PRC, PRC enterprises (including foreign investment enterprises) which need foreign exchange for current item transactions may, without the approval of the foreign exchange administrative authorities, effect payment through foreign exchange accounts opened at financial institutions that carries foreign exchange business or operating institutions that carries settlement and sale business, on the strength of valid receipts and proof. Foreign investment enterprises which need foreign exchange for the distribution of profits to their shareholders and PRC enterprises which, in

accordance with regulations, are required to pay dividends to their shareholders in foreign exchange may, on the strength of resolutions of the board of directors or the shareholders' meeting on the distribution of profits, effect payment from foreign exchange accounts opened at financial institutions that carries foreign exchange business or institutions that carry settlement and sale business or institutions that carry settlement and sale business.

The Decisions of the State Council on Matters including Canceling and Adjusting a Batch of Administrative Approval Items (《國務院關於取消和調整一批行政審批項目等事項的決定》) promulgated by the State Council on October 23, 2014 has canceled the approval requirement of the SAFE and its branches for the remittance and settlement of the proceeds raised from the overseas listing of the foreign shares into RMB domestic accounts.

On December 26, 2014, the SAFE issued the Notice of the SAFE on Issues Concerning the Foreign Exchange Administration of Overseas Listing (《國家外匯管理局關於境外上市外匯管理有關問題的通知》), pursuant to which a domestic company shall, within 15 business days of the date of the end of its overseas listing issuance, register the overseas listing with the SAFE's local branch at the place of its incorporation; and the proceeds from an overseas listing of a domestic company may be remitted to the domestic account or deposited in an overseas account, but the use of the proceeds shall be consistent with the content of the prospectus and other disclosure documents.

On February 13, 2015, the SAFE issued the Notice of the SAFE on Further Simplifying and Improving Policies for the Foreign Exchange Administration of Direct Investment (《國家外匯管理局關於進一步簡化和改進直接投資外匯管理政策的通知》) (Hui Fa [2015] No. 13), which came into effect on June 1, 2015. The notice has canceled the confirmation of foreign exchange registration under domestic direct investment and the confirmation of foreign exchange registration under overseas direct investment, instead, banks shall directly examine and handle foreign exchange registration under domestic direct investment and foreign exchange registration under overseas direct investment, and the SAFE and its local offices shall indirectly regulate the foreign exchange registration of direct investment through banks.

According to the Notice of the SAFE of the PRC on Revolutionize and Regulate Capital Account Settlement Management Policies (《國家外匯管理局關於改革和規範資本項目結匯管理政策的通知》) (Hui Fa [2016] No. 16) issued by the SAFE on June 9, 2016, foreign currency earnings in capital account that relevant policies of willingness exchange settlement have been clearly implemented on (including the recalling of raised capital by overseas listing) may undertake foreign exchange settlement in the banks according to actual business needs of the domestic institutions. The tentative percentage of foreign exchange settlement for foreign currency earnings in capital account of domestic institutions is 100%, subject to adjust of the SAFE in due time in accordance with international revenue and expenditure situations.

This Appendix summarizes certain aspects of PRC laws and regulations which are relevant to the Company's operations and business. Laws and regulations relating to taxation in the PRC are discussed separately in "Appendix III – Taxation and Foreign Exchange" to this document. This Appendix also contains a summary of certain material differences between laws and regulatory provisions of Hong Kong and the PRC Company Law. The principal objective of this summary is to provide potential investors with an overview of the principal laws and regulatory provisions applicable to the Company. This summary is not intended to include all the information which is important to the potential investors. For a discussion of laws and regulations which are relevant to the Company's business, see "Regulatory Overview" in this document.

THE PRC LEGAL SYSTEM

The PRC legal system is based on the PRC Constitution (《中華人民共和國憲法》) (hereinafter referred to as the "Constitution (《憲法》)") and is made up of written laws, administrative regulations, local regulations, separate regulations, rules and regulations of departments of the State Council, rules and regulations of local governments, autonomous regulations, separate regulations of autonomous regions, special administrative region law and international treaties and other regulatory documents signed by the PRC government. Court decisions do not constitute binding precedents, although they are used for the purposes of judicial reference and guidance.

According to the Constitution and the Legislation Law of the People's Republic of China (《中華人民共和國立法法》) (the "Legislation Law (《立法法》)"), which was amended by the National People's Congress (the "NPC") and became effective on March 15, 2023, the NPC and the Standing Committee of the National People's Congress (The "SCNPC") are empowered to exercise the legislative power of the State. The NPC has the power to formulate and amend basic laws governing criminal and civil matters, state organs and other matters. The SCNPC is empowered to formulate and amend laws other than those required to be enacted by the NPC and to supplement and amend any parts of laws enacted by the NPC during the adjournment of the NPC, provided such supplements and amendments are not in conflict with the basic principles of such laws.

The State Council is the highest organ of state administration and has the power to formulate administrative regulations based on the Constitution and laws. The people's congresses of provinces, autonomous regions and municipalities and their respective standing committees may formulate local regulations based on the specific circumstances and actual needs of their respective administrative areas, provided that such local regulations do not contravene any provision of the Constitution, laws or administrative regulations. The people's congresses of cities divided into districts and their standing committees may formulate local regulations on matters such as urban and rural construction and management, environmental protection and historical and cultural protection based on the specific circumstances and actual needs of such cities, provided that such local regulations do not contravene any provision of the Constitution, laws, administrative regulations and local regulations of such provinces or

autonomous regions. Where laws have other stipulations on matters of local regulations formulated by cities divided into districts, such stipulations shall prevail. The local regulations of cities divided into districts shall be submitted to the standing committees of the people's congresses of provinces and autonomous regions for approval before implementation. The standing committees of the people's congresses of provinces or autonomous regions shall examine the legality of local regulations submitted for approval, and such approval should be granted within four months if they are not in conflict with the Constitution, laws, administrative regulations and local regulations of their respective provinces or autonomous regions. People's congresses of national autonomous areas have the power to enact autonomous regulations and separate regulations in the light of the political, economic and cultural characteristics of the nationality (nationalities) in the areas concerned. The ministries, commissions, PBOC, NAO of the State Council and institutions with administrative functions directly under the State Council may formulate rules and regulations within the jurisdiction of their respective departments based on the laws and the administrative regulations, decisions and rulings of the State Council.

The Constitution has supreme legal authority and no laws, administrative regulations, local regulations, autonomous regulations or separate regulations or rules may contravene the Constitution. The authority of laws is greater than that of administrative regulations, local regulations and rules. The authority of administrative regulations is greater than that of local regulations and rules. The authority of the rules enacted by the people's governments of the provinces and autonomous regions is greater than that of the rules enacted by the people's governments of the cities divided into districts within their respective administrative regions.

The NPC has the power to alter or annul any inappropriate laws enacted by the SCNPC, and to annul any autonomous regulations and separate regulations which have been approved by the SCNPC but which contravene the Constitution and the Legislation Law; the SCNPC has the power to annul administrative regulations that contravene the Constitution and laws, to annul local regulations that contravene the Constitution, laws and administrative regulations, and to annul autonomous regulations and separate regulations which have been approved by the standing committees of the people's congresses of the relevant provinces, autonomous regions or municipalities directly under the Central Government, but which contravene the Constitution and the Legislation Law; The State Council has the power to alter or annul any inappropriate ministerial rules and rules of local governments; The people's congresses of provinces, autonomous regions and municipalities directly under the Central Government have the power to alter or annul any inappropriate local regulations enacted or approved by their respective standing committees; The standing committees of the local people's congresses have the power to annul inappropriate rules enacted by the people's governments at the corresponding level; The people's governments of provinces and autonomous regions have the power to alter or annul any inappropriate rules enacted by the people's governments at a lower level.

According to the Constitution and the Legislation Law, the power to interpret laws is vested in the SCNPC. According to the Decision of the SCNPC Regarding the Strengthening of Interpretation of Laws (《全國人民代表大會常務委員會關於加強法律解釋工作的決議》) passed by the SCNPC and effective on June 10, 1981, the Supreme People's Court shall give interpretation on questions involving the specific application of laws and decrees in court trials. The Supreme People's Procuratorate shall interpret all issues involving the specific application of laws and decrees in the procuratorial work. Interpretation of questions involving the specific application of laws and decrees in areas unrelated to judicial and procuratorial work shall be provided by the State Council and competent authorities. Where the scope of local regulations needs to be further defined or additional stipulations need to be made, the standing committees of the people's congresses of provinces, autonomous regions and municipalities directly under the Central Government which have enacted these regulations shall provide the interpretations or make the stipulations. Interpretation of questions involving the specific application of local regulations shall be provided by the competent departments of the people's governments of provinces, autonomous regions and municipalities.

PRC JUDICIAL SYSTEM

According to the Constitution and the Law of the PRC of Organization of the People's Courts (《中華人民共和國人民法院組織法》) amended by the SCNPC on October 26, 2018 and becoming effective on January 1, 2019, the PRC People's Court is made up of the Supreme People's Court, the local people's courts, and other special people's courts. The local people's courts are divided into three levels, namely the basic people's courts, the intermediate people's courts and the higher people's courts. The basic people's courts may set up certain people's tribunals based on the status of the region, population and cases. The Supreme People's Court shall supervise the administration of justice by the local people's courts at all levels and by the special people's courts. The people's courts at a higher level shall supervise the judicial work of the people's courts at lower levels.

According to The Constitution and d the Law of Organization of the People's Procuratorate of the PRC "《中華人民共和國人民檢察院組織法》" revised by SCNPC on October 26, 2018 and taking effect on January 1, 2019, the People's Procuratorate is the law supervision organ of the state. The Supreme People's Procuratorate shall be the highest procuratorial organ. The Supreme People's Procuratorate shall direct the work of the local people's procuratorates at all levels and of the special people's procuratorates; the people's procuratorates at higher levels shall direct the work of those at lower levels.

The people's courts employ a two-tier appellate system, i.e., judgments or rulings of the second instance at the people's courts are final. A party may appeal against the judgment or ruling of the first instance of a local people's courts. The people's procuratorate may present a protest to the people's courts at the next higher level in accordance with the procedures stipulated by the laws. In the absence of any appeal by the parties and any protest by the people's procuratorate within the stipulated period, the judgments or rulings of the people's

courts are final. Judgments or rulings of the second instance of the intermediate people's courts, the higher people's courts and the Supreme People's Court and those of the first instance of the Supreme People's Court are final. However, if the Supreme People's Court or the people's courts at the next higher level finds any definite errors in a legally effective final judgment or ruling of the people's court at a lower level, or if the chief judge of a people's court at any level finds any definite errors in a legally effective final judgment or ruling of such court, the case can be retried according to judicial supervision procedures.

The PRC Civil Procedure Law (《中華人民共和國民事訴訟法》) (the "PRC Civil Procedure Law (《中國民事訴訟法》)") adopted by the SCNPC on December 24, 2021 and became effective on January 1, 2022 sets forth the requirements for instituting a civil action, the jurisdiction of the people's courts, the procedures to be followed for conducting a civil action and the procedures for enforcement of a civil judgment or order. All parties to a civil action conducted within the PRC must comply with the PRC Civil Procedure Law. Civil cases are generally heard by the courts where the defendants are located. The court of jurisdiction in a civil action may be chosen by express agreement between the parties, provided that the court is located at a place that has direct connection with the dispute, such as the plaintiff's or the defendant's place of domicile, the place where the contract is performed or signed or the object of the action is located. However, the choice of the court cannot be in conflict with the regulations of different jurisdictions and exclusive jurisdictions in any case.

A foreign individual, a person without nationality, a foreign-invested enterprise or a foreign organization must have the same litigation rights and obligations as a PRC citizen, legal person or other organizations when initiating or defending any proceedings at a people's court. If a foreign court limits the litigation rights of PRC citizens and enterprises, the PRC court may apply the same limitations to the citizens and enterprises of such foreign country. A foreign individual, a person without nationality, a foreign-invested enterprise or a foreign organization must engage a PRC lawyer if such person needs to engage a lawyer in initiating or defending any proceedings at a people's court. Under an international treaty or the principle of reciprocity signed or acceded to by the PRC, the people's court and foreign courts may require each other to act on their behalf to serve documents, conduct investigations, collect evidence and take other actions on behalf of each other. If the request by a foreign court would result in the violation of the PRC's sovereignty, security or public interest, the people's court shall decline the request.

All parties must comply with legally effective civil judgments and rulings. If any party to a civil action refuses to comply with a judgment or order made by a people's court or an award made by an arbitration tribunal in the PRC, the other party may apply to the people's court for enforcement within two years. Suspension or disruption of the time limit for applying for such enforcement shall comply with the provisions of the applicable law concerning the suspension or disruption of the time-barring of actions.

When a party applies to a people's court for enforcing an effective judgment or ruling by a people's court against a party who is not located within the territory of the PRC or whose property is not within the PRC, the party may apply to a foreign court with proper jurisdiction for recognition and enforcement of the judgment or ruling. A foreign judgment or ruling may also be recognized and enforced by the people's court according to the PRC enforcement procedures if the PRC has entered into, or acceded to, an international treaty with the relevant foreign country, which provides for such recognition and enforcement, or if the judgment or ruling satisfies the court's examination according to the principle of reciprocity, unless the people's court finds that the recognition or enforcement of such judgment or ruling will result in a violation of the basic legal principles of the PRC, its sovereignty or security, or for reasons of social and public interests.

THE PRC COMPANY LAW AND THE GUIDELINES FOR THE ARTICLES OF ASSOCIATION OF LISTED COMPANIES

A joint stock limited company incorporated in the PRC seeking a list on The Stock Exchange of Hong Kong Limited (the "Stock Exchange") is mainly subject to the following laws and regulations of the PRC:

The PRC Company Law (《中華人民共和國公司法》) (hereinafter referred to as the "Company Law (《公司法》)") was adopted by the Fifth Standing Committee Meeting of the Eighth NPC on December 29, 1993 and came into effect on July 1, 1994, and was amended on December 25, 1999, August 28, 2004, October 27, 2005, December 28, 2013 and October 26, 2018. The latest revised Company Law came into effect on October 26, 2018.

According to the Guidelines on the Application of Regulatory Rules – No. 1 for Overseas Offering and Listing (《監管規則適用指引-境外發行上市類第1號》) which was promulgated by the CSRC on February 17, 2023, and came into effect on March 31, 2023, the domestic companies that directly offer and list securities in overseas markets, shall formulate their articles of association in line with the Guidelines for the Articles of Association of Listed Companies (《上市公司章程指引》) (hereinafter referred to as the "PRC Guidelines on AoA") promulgated by the CSRC on March 16, 2006 and latest amended on January 5, 2022.

Set out below is a summary of the major provisions of the Company Law and the PRC Guidelines on AoA which are applicable to the Company.

General Provisions

"A joint stock limited company" means is a corporate legal person incorporated under the Company Law, whose registered capital is divided into shares of equal par value. The liability of its shareholders is limited to the extent of the shares held by them and the liability of a company is limited to the full value of all the property owned by it.

A company must conduct its business in accordance with laws as well as public and commercial ethics. A company may invest in other limited liability companies. The liabilities of the company to such invested companies are limited to the amount invested. Unless otherwise provided by laws, a company cannot be the capital contributor who has the joint liabilities associated with the debts of the invested enterprises.

Incorporation

A joint stock limited company may be incorporated by promotion or subscription. A joint stock limited company may be incorporated by a minimum of two but not more than 200 promoters, and at least half of the promoters must have residence within the PRC.

The promoters shall convene an inaugural meeting of the company within 30 days after the share capital has been paid-up, and shall notified all subscribers the date of the meeting or make an announcement in this regard 15 days before the meeting. The inaugural meeting may be held only the presence of promoters and subscribers holding more than 50% of the total number of shares. Powers to be exercised at the inaugural meeting include but not limited to the adoption of articles of association and the election of members of the board of directors and the supervisory committee of a company. The aforesaid matters shall be resolved by more than 50% of the votes to be casted by subscribers presented at the meeting.

Within 30 days after the conclusion of the inaugural meeting, the board of directors shall apply to the registration authority for registration of the incorporation of the joint stock limited company. A company is formally established and has the status of a legal person after the business license has been issued by the relevant registration authority. A joint stock limited company established by the subscription method shall obtain the approval for listing from the securities regulatory authority of the State Council and submit the approval to the company registration authority.

A joint stock limited company's promoters shall be liable for: (1) the payment of debts and expenses incurred in the incorporation process jointly and severally if a company cannot be incorporated; (2) the refund of subscription monies paid by the subscribers, together with interest, at bank rates of deposit for the same period jointly and severally if a company cannot be incorporated; and (3) the compensation of any damages suffered by a company as a result of the default of the promoters in the course of its establishment.

Registered Shares

Under the Company Law, shareholders may make capital contributions in cash, or with non-monetary property that may be valued in money and legally transferred, such as contribution in kind or with an intellectual property rights or land use rights.

Under the Company Law, when a company issues shares in registered form, it shall maintain a register of shareholders, stating the following matters: (1) the name and domicile of a shareholder; (2) the number of shares held by each shareholder; (3) the serial number of the shares held by each shareholder; and (4) the date on which each shareholder acquired the shares.

Increase in Share Capital

Under the Company Law, in the case of a joint stock limited company issuing new shares, resolutions shall be passed at the shareholders' general meeting in respect of the class and number of new shares, the issue price of the new shares, the commencement and end dates for the issuance of new shares and the class and number of the new shares proposed to be issued to existing shareholders. When a company launches a list of new shares under the permission of the securities regulatory authority of the State Council, it must publish a document for the new shares and financial and accounting reports, and prepare the share subscription form. After payment in full for the new shares issued, a company must change its registration with a company registration authority and make an announcement accordingly.

Reduction of Share Capital

A company may reduce its registered capital in accordance with the following procedures prescribed by the Company Law:

- (1) To prepare a balance sheet and a property list.
- (2) A company makes a resolution at shareholders' general meeting to reduce its registered capital.
- (3) A company shall inform its creditors within 10 days and publish an announcement in newspapers within 30 days after the approval of resolution of reducing registered capital.
- (4) The creditors shall have the right to require a company to repay its debts or provide corresponding guarantees within 30 days after receiving the notice or within 45 days after the announcement if the creditors have not received the notice.
- (5) When a company reduces its registered capital, it shall register the change with a company registration authority in accordance with the law.

Share Buy-Back

Under the Company Law, a company shall not purchase its own shares. Except for any following circumstances:

- (1) reducing the registered capital;
- (2) merging with other company that holds the shares of the Company;
- (3) using the shares for employee stocks plan or equity incentives;
- (4) with respect to shareholders voting against any resolution adopted at the shareholders' general meeting on the merger or division of our Company, the right to demand our Company to acquire the shares held by them;
- (5) using the shares for the conversion of convertible corporate bonds issued by the listed company;
- (6) as required for maintenance of the corporate value and shareholders' rights and interests of a listed company.

The purchase of shares of a company for reasons specified in the case of (1) to (2) above shall be subject to the resolution of the general meeting; the purchase of shares of a company for reasons specified in the case of (3), (5) and (6) above shall be subject to the resolution of the Board meeting attended by more than two-thirds of the directors in accordance with the provisions of the Articles of Association or the authorization from the general meeting.

Following the purchase of a company's shares by a company in accordance with the above provisions, such shares shall be canceled within 10 days from the date of buy-back in the case of item (1) above; such shares shall be transferred or canceled within six months in the case of items (2) and (4) above; the total numbers of share of our Company held by a company shall not exceed 10% of the total issued shares of a company, and shall be transferred or canceled within three years in the case of items (3), (5) and (6) above.

Transfer of Shares

Shares held by a shareholder may be transferred according to the law. Under the Company Law, a shareholder should effect a transfer of his shares on securities established exchange according to the law or by any other means as required by the State Council. Registered shares may be transferred by endorsement of shareholders or by other means stipulated by laws or administrative regulations. After the transfer, a company shall record the name and address of the transferee in the register of shareholders. No changes of registration in the share register provided in the foregoing requirement shall be effected during a period of 20 days prior to the convening of shareholder's general meeting or 5 days prior to the record date for a company's

distribution of dividends. However, if any law provides otherwise for the registration of changes in the register of members of a listed company, such provisions shall prevail. The transfer of bearer share certificates shall become effective upon delivery of such share certificates to the transferee by the shareholder.

Under the Company Law, shares in the Company held by promoters shall not be transferred within one year after the date of establishment of a company. Shares issued by a company prior to the listed of shares shall not be transferred within one year from the date on which the shares of a company are listing on a securities exchange. Directors, supervisors and senior management of a company shall declare to a company their shareholdings in a company and any changes of such shareholdings, and the shares transferred each year during their term of office shall not exceed 25% of the total shares they hold in a company. Shares of a company held by its directors, supervisors and senior management shall not be transferred within one year from the date of a company's listed on a securities exchange, nor within six months after their resignation from their positions with a company.

Shareholders

Under the Company Law, the rights of a shareholder of ordinary shares of a company include:

- (1) to receive dividends and other forms of distributions in proportion to their shareholdings;
- (2) to attend or appoint a proxy to attend shareholders' general meetings and to exercise voting rights;
- (3) to supervise and manage a company's business operations, and to present proposals or to raise inquiries;
- (4) to transfer, donate or pledge shares in accordance with laws, administrative regulations and the provisions of the Articles of Association;
- (5) to inspect the company's Articles of Association, register of shareholders, counterfoil of creditor's rights, minutes of shareholders' meeting, resolutions of the board of directors, resolutions of the supervisory board and financial and accounting reports;
- (6) in the event of the winding-up or liquidation of a company, to participate in the distribution of remaining property of a company in proportion to the number of shares held;

- (7) any shareholder who has a different view on a resolution on the merger or division of the company made by a shareholders' general meeting has the right to require the company to acquire its shares; and
- (8) other rights conferred by laws, administrative regulations and the Articles of Association.

The obligations of a shareholder of ordinary shares of a company include:

- (1) to comply with the Articles of Association;
- (2) to pay subscription money according to the number of shares subscribed and the method of subscription;
- (3) not to abuse their shareholders' rights to damage the interests of a company or other shareholders; not to abuse the independent legal person status of a company and the limited liability of shareholders to damage the interests of the creditors of a company;
- (4) other obligations conferred by laws, administrative regulations and the Articles of Association.

Shareholder's General Meetings

Under the Company Law, the shareholders' general meeting of a joint stock limited company is made up of all shareholders. The shareholders' general meeting is the organ of authority of a company, which exercises the following functions and powers:

- (1) to decide on a company's business policies and investment plans;
- (2) to elect and replace directors and supervisors who are not representatives of the employees and to decide on matters relating to the remuneration of directors and supervisors;
- (3) to examine and approve reports of the board of directors;
- (4) to examine and approve reports of the supervisory committee or supervisors;
- (5) to examine and approve a company's annual financial budget and final accounts;
- (6) to examine and approve a company's profit distribution plans and loss recovery plans;
- (7) to resolve on the increase or reduction of a company's registered capital;

- (8) to resolve on the issuance of corporate bonds;
- (9) to resolve on the merger, division, dissolution, liquidation or change of corporate form of a company;
- (10) to amend the a company's Articles of Association;
- (11) other functions and powers specified in provision of the Articles of Association.

Under the Company Law, annual shareholders' general meetings are required to be held once every year. An extraordinary shareholders 'general meeting is required to be held within two months after the occurrence of any of the following circumstances:

- (1) the number of directors is less than the number stipulated in the Company Law or less than two-thirds of the number specified in the Articles of Association;
- (2) when the unrecovered losses of a company amount to one-third of the total paid-up share capital;
- (3) shareholders individually or jointly holding 10% or more of the company's shares request;
- (4) when deemed necessary by the Board;
- (5) the Supervisory Committee proposes to convene the meeting;
- (6) other circumstances as stipulated in the Articles of Association.

Shareholders' general meetings shall be convened by the board of directors, and presided over by the chairman of the board of directors. In the event that the chairman is incapable of performing or not performing his duties, the meeting shall be presided over by the vice chairman. In the event that the vice chairman is incapable of performing or not performing his duties, a director nominated by more than half of directors shall preside over the meeting.

Where the board of directors is incapable of performing or is not performing its duties to convene the general meeting, the supervisory board shall convene and preside over shareholders' general meeting in a timely manner. If the supervisory board fails to convene and preside over shareholders' general meeting, shareholders individually or in aggregate holding 10% or more of the company's shares for 90 days or more consecutively may unilaterally convene and preside over shareholders' general meeting.

Notice of general meeting shall state the time and venue of and matters to be considered at the meeting and shall be given to all shareholders 20 days before the meeting. A notice of extraordinary general meeting shall be given to all shareholders 15 days prior to the meeting. For the issuance of bearer share certificates, the time and venue of and matters to be considered at the meeting shall be announced 30 days before the meeting.

Under the Company Law, a shareholder may entrust a proxy to attend a shareholders' general meeting. The proxy shall present a written power of attorney issued by the shareholder to a company and shall exercise his voting rights within the scope of authorization. There is no specific provision in the Company Law regarding the number of shareholders constituting a quorum in a shareholders 'general meeting.

Under the Company Law, shareholders present at a shareholders' general meeting have one vote for each share they hold, save that shares held by a company are not entitled to any voting rights.

The cumulative voting system may be adopted for the election of directors and supervisors at the shareholders' general meeting in accordance with the provisions of the Articles of Association or the resolutions of the shareholders' general meeting. Under the accumulative voting system, each share shall have the same number of voting rights as the number of directors or supervisors to be elected at the shareholders' general meeting, and shareholders may consolidate their voting rights when casting a vote.

Under the Company Law, the passing of any resolution requires affirmative votes of shareholders representing more than half of the voting rights represented by the shareholders who attend the shareholders' general meeting. Matters relating to merger, division or dissolution of a company, increase or reduction of registered capital, change of corporate form or amendments to the articles of association must be approved by more than two-thirds of the voting rights held by the shareholders present at the meeting.

Directors

Under the Company Law, a joint stock limited company shall have a board of directors, which shall consist of five to nineteen members. The term of office of a director shall be stipulated in the Articles of Association, but each term of office shall not exceed three years. Directors may serve consecutive terms if re-elected.

Meetings of the board of directors shall be convened at least twice a year. All directors and supervisors shall be noticed 10 days before the meeting for every meeting. The Board exercises the following functions and powers:

(1) to convene shareholder's general meetings and report its work to the shareholder's general meetings;

- (2) to implement the resolutions of the shareholder's general meeting;
- (3) to decide on a company's business plans and investment plans;
- (4) to formulate a company's annual financial budget and final accounts;
- (5) to formulate a company's profit distribution plan and loss recovery plan;
- (6) to formulate proposals for the increase or reduction of a company's registered capital and the issue of corporate bonds;
- (7) to formulate plans for cake, division, dissolution or change of corporate form of a company;
- (8) to decide on the internal management structure of a company;
- (9) to decide on the appointment or dismissal of the manager of a company and their remuneration;
- (10) To decide on the appointment or dismissal of the deputy manager and financial officer of a company based on the nomination of the manager and as well as remuneration;
- (11) to formulate a company's basic management system;
- (12) other functions and powers specified in the Articles of Association.

In addition, the PRC Guidelines on AoA stipulate that the board of directors shall also be responsible for the formulation of the company's amendment plan to the Articles of Association. The meeting of the board of directors can be held only when half of the directors are present. Half of the directors shall approve the resolution of the board of directors. If a director fails to attend a meeting of the board of directors, he may entrust another director to attend the meeting on behalf of him by a power of attorney which specifies the scope of his authority.

If a resolution of the board of directors violates the laws, administrative regulations or the Articles of Association or resolutions of the general meeting, and as a result of which the company sustains serious losses, the directors participating in the resolution are liable to compensate the company. However, if it can be proved that a director expressly objected to the resolution when the resolution was voted on, and that such objection was recorded in the minutes of the meeting, such director shall be relieved from that liability.

Under the Company Law, a person may not serve as a director of a company if he is:

- (1) a person without capacity or with restricted capacity;
- (2) a person who has been sentenced to criminal punishment due to corruption, bribery, infringement of property, misappropriation of property or destruction of the socialist market economic order, where less than five years have elapsed since the date of completion of the sentence; or a person who has been deprived of his political rights due to a crime, where less than five years have elapsed since the date of completion of the sentence:
- (3) a person who was a director, factory manager or manager of a company or enterprise which has entered into insolvent liquidation and who was personally liable for the insolvency of such company or enterprise, where less than three years have elapsed since the date of the completion of the insolvency and liquidation of such company or enterprise;
- (4) persons who were legal representatives of a company or enterprise which had its business license revoked due to violation of the law and had been closed down by order, and who were personally liable, where less than three years have elapsed since the date of the revocation of the business license of the company or enterprise; and
- (5) persons who have a relatively large amount of debts due and outstanding.

The board of directors shall have one chairman, who shall be elected by more than half of all the directors. The chairman shall exercise the following functions and powers (including but not limited to):

- (1) to preside over shareholders' general meetings and convene and preside over board meetings;
- (2) to examine the implementation of resolutions of the Board;
- (3) to sign the securities issued by a company;
- (4) to exercise other powers conferred by the Board.

According to the PRC Guidelines on AoA, the directors shall bear the responsibility of loyalty and diligence.

Supervisors

Under the Company Law, a joint stock limited company shall have a supervisory committee composed of not less than three members. The supervisory committee shall comprise shareholder representatives and an appropriate proportion of the company's staff representatives, of which the proportion of staff representatives shall not be less than one-third and the specific proportion shall be stipulated in the Articles of Association. Employee representatives of the supervisory committee shall be democratically elected by the company's employees at the employee representative assembly, employee general meeting or otherwise. Directors or senior management may not act concurrently as supervisors.

The Supervisory Committee exercises the following powers:

- (1) to examine the company's financial affairs;
- (2) to supervise the directors and senior management in their performance of their duties and to propose the removal of directors and senior management who have violated laws, administrative regulations, the Articles of Association or resolutions of shareholders' general meetings;
- (3) to demand rectification by a director or senior management when the acts of such persons are harmful to the company's interest;
- (4) to propose the convening of extraordinary general meetings, and to convene and preside over shareholders' general meetings when the Board fails to perform the duty of convening and presiding over shareholders' general meetings under the Company Law;
- (5) to submit proposals to the shareholders' general meeting;
- (6) to initiate legal proceedings against directors and senior management in accordance with the Company Law;
- (7) other functions and powers specified in the Articles of Association.

According to the PRC Guidelines on AoA, the supervisors of the company shall comply with laws, administrative regulations and the Articles of Association and bear the responsibility of loyalty and diligence. They shall not take any bribe or other illegal gains by taking advantage of their authority and shall not take illegal possession of the company property.

Managers and Senior Management

Under the Company Law, a company shall have a manager who shall be appointed or removed by the board of directors. The manager is accountable to the board of directors and may exercise the following powers:

- (1) to be in charge of the production, operation and management of the company and to organize the implementation of the resolutions of the board of directors;
- (2) to organize the implementation of the company's annual business plans and investment plans;
- (3) to formulate plans for the establishment of the company's internal management structure;
- (4) to draft the company's basic management system;
- (5) to formulate the basic rules and regulations of the company;
- (6) to propose the appointment or dismissal of the company's deputy manager and financial controller;
- (7) to appoint or dismiss management personnel other than those required to be appointed or dismissed by the board of directors; and
- (8) to exercise other powers conferred by the Articles of Association and the Board.

According to the Company Law, senior management shall refer to the manager, deputy manager(s), financial controller, secretary of the board of directors and other personnel as stipulated in the Articles of Association of the company.

According to the PRC Guidelines on AoA, the company's Articles of Association are binding on the company's managers and other management personnel. According to the PRC Guidelines on AoA, the senior management shall have responsibility of loyalty and shall faithfully perform their respective duties and safeguard the best interests of the company and all the shareholders. The senior management fails to perform his/her duties faithfully or breaches his/her obligation of good faith and causes losses to the company or public shareholders, the senior management shall be liable for compensation.

Finance and Accounting

Under the Company Law, a company shall establish its financial and accounting systems according to laws, administrative regulations and the regulations of the financial department of the State Council. At the end of each fiscal year, the Company shall prepare a financial and accounting reports which shall be audited by an accounting firm in accordance with the law. The financial and accounting reports shall be prepared in accordance with the laws, administrative regulations and the regulations of the financial department of the State Council.

A joint stock limited company shall make its financial and accounting reports available at the company for inspection by the shareholders 20 days before the convening of an annual general meeting of shareholders. A joint stock limited company issuing its shares in public must publish its financial and accounting reports.

When distributing each year's after-tax profits, the company shall set aside 10% of its profits into its statutory reserve fund. The company can no longer withdraw statutory reserve fund if it has accumulated to more than 50% of the registered capital. If the statutory reserve fund of the company is insufficient to make up for the losses of the previous years, the current year profits shall be used to make up for the losses before making allocations to the statutory reserve in accordance with the preceding paragraph. After the company has made an allocation to the statutory reserve fund from its after-tax profit, it may also make an allocation to the discretionary reserve fund from its after-tax profit upon a resolution of the general meeting or the shareholders' general meeting.

A joint stock limited company may distribute profits in proportion to the number of shares held by its shareholders, except for profit distributions that are not in proportion to the number of shares held in accordance with the provisions of the Articles of Association of the joint stock limited company.

The premium over the nominal value of the shares of a joint stock limited company from the issue of shares and other incomes required by the financial department of the State Council to be treated as the capital reserve fund shall be accounted for as the capital reserve fund of the company.

The reserve fund of the company shall be used to make up losses of the company, expand the production and operation of the company or increase the capital of the company. However, the capital reserve shall not be used to make up the company's losses. When the statutory reserve fund is converted into capital, the balance of the statutory reserve shall not be less than 25% of the registered capital before such conversion.

The company shall not keep accounts other than those provided by law.

Appointment and Dismissal of Accounting Firms

Pursuant to the Company Law, the engagement or dismissal of an accounting firm responsible for the company's auditing shall be determined by a shareholders' general meeting or the board of directors in accordance with the articles of association. The accounting firm should be allowed to make representations when the general meeting or the board of directors conduct a vote on the dismissal of the accounting firm. The company should provide true and complete accounting evidence, accounting books, financial and accounting reports and other accounting information to the engaged accounting firm without any refusal or withholding or falsification of information.

According to the PRC Guidelines on AoA, a company shall engage an accounting firm which is qualified with The Securities Law to provide services including the audit of financial statements, the verification of net assets and other relevant consultancy services. The term of engagement is one year and may be extended.

Profit Distribution

Under the Company Law, a company shall not distribute profits before losses are covered and the statutory reserve fund is drawn.

Dissolution and Liquidation

According to the Company Law, a company shall be dissolved for the following reasons:

- (1) the term of business stipulated in the Articles of Association has expired or other events of dissolution specified in the Articles of Association have occurred;
- (2) the general meeting or the shareholders' general meeting resolves to dissolve the company;
- (3) dissolution is necessary due to a merger or division of the company;
- (4) the business license is revoked, or the business license is ordered to be closed or revoked in accordance with laws;
- (5) where the company encounters serious difficulties in its operation and management and its continuance shall cause a significant loss in the interest of shareholders, and where this cannot be resolved through other means, shareholders who hold more than 10% of the total shareholders' voting rights of the company may present a petition to a people's court for the dissolution of the company with the support of the judgment.

Where the company is dissolved in accordance with sub-paragraph (1) above, it may carry on its existence by amending its articles of association, which must be approved by more than two-thirds of the voting rights held by the shareholders present at the shareholders' general meeting. Where the Company is dissolved pursuant to sub-paragraphs (1), (2), (4) or (5) above, a liquidation committee shall be established and the liquidation shall commence within 15 days after the occurrence of an event of dissolution. The liquidation committee of a joint stock limited company shall be composed of directors or the personnel determined by a shareholders' general meeting. If a liquidation committee is not established within the stipulated period to conduct liquidation, the creditors may apply to the people's court to appoint relevant personnel to form a liquidation committee to conduct liquidation. The people's court should accept such application and form a liquidation committee to conduct liquidation in a timely manner.

The liquidation committee shall exercise the following functions and powers during the liquidation period:

- (1) to liquidate the company's property and respectively prepare balance sheet and list of property;
- (2) to notify creditors by notice or public announcement;
- (3) to deal with the outstanding business of the company involved in the liquidation;
- (4) to pay all outstanding taxes and taxes arising in the course of liquidation;
- (5) to liquidate claims and debts;
- (6) to deal with the remaining property of the company after paying off debts;
- (7) to participate in civil litigations on behalf of the company.

The remaining property of the company after the payment of liquidation expenses, employees' wages, social insurance expenses and statutory compensation, outstanding taxes and the company's debts, shall be distributed to shareholders in proportion to their shareholdings.

During the liquidation period, the company shall continue to exist but shall not carry out any business activities unrelated to the liquidation. The company's assets shall not be distributed to the shareholders before the liquidation in accordance with the preceding paragraph.

If the liquidation committee, having thoroughly examined the company's assets and having prepared a balance sheet and an inventory of assets, discovers that the company's assets are insufficient to pay its debts in full, it shall apply to the people's court for a declaration of insolvency. After the people's court has declared the company bankrupt, the liquidation committee shall hand over the affairs of the liquidation to the people's court.

Upon completion of the liquidation, the liquidation committee shall prepare a liquidation report to be submitted to the shareholders' general meeting or the people's court for confirmation, and submit to the company registration authority to apply for cancelation of the company's registration and to announce the termination of the company.

Members of the liquidation committee are required to discharge their duties honestly and in compliance with laws. Members of the liquidation committee shall be prohibited from abusing their authority in accepting bribes or other unlawful income and from misappropriating the company's properties. A member of the liquidation committee is liable to indemnify the company and its creditors in respect of any loss arising from his willful or material default.

Loss of Share Certificates

A shareholder may, in accordance with the public notice procedures set out in the PRC Civil Procedure Law, apply to a people's court if his share certificate(s) in registered form is either stolen, lost or destroyed, for a declaration that such certificate(s) will no longer be valid. After the people's court declared that such certificate(s) will no longer be valid, the shareholder may apply to the company for the issue of a replacement certificate(s).

Securities Laws and Regulations

In October 1992, the State Council established the Securities Committee and the CSRC. The Securities Committee is responsible for coordinating the drafting of securities regulations, formulating securities-related policies, planning the development of securities markets, directing, coordinating and supervising all securities-related institutions in the PRC and administering the CSRC. The CSRC is the regulatory arm of the Securities Committee and is responsible for the drafting of regulatory provisions of securities markets, supervising securities companies, regulating listing of securities by PRC companies in the PRC or overseas, regulating the trading of securities, compiling securities-related statistics and undertaking research and analysis. On March 29, 1998, the State Council consolidated the above two departments and reformed the CSRC.

The Provisional Regulations Concerning the Issue and Trading of Shares (《股票發行與交易管理暫行條例》) promulgated by the State Council and effective on April 22, 1993 provide the application and approval procedures for listing of shares, trading in shares, the acquisition of listed companies, the deposit, settlement and transfer of listed shares, the disclosure of information with respect to a listed company, investigation and penalties and dispute arbitration.

The Regulations of the State Council Concerning the Domestic Listed Foreign Shares of Joint Stock Limited Companies (《國務院關於股份有限公司境內上市外資股的規定》), which were promulgated by the State Council and came into effect on December 25, 1995, mainly provide for the issue, subscription, trading and payment of dividends of domestic listed foreign shares and disclosure of information of joint stock limited companies with domestic listed foreign shares.

The Securities Law of the People's Republic of China (《中華人民共和國證券法》) (hereinafter referred to as the "PRC Securities Law"), which was amended by the Standing Committee of the NPC on December 28, 2019 and came into effect on March 1, 2020, provides a series of provisions regulating, among other things, the issue and trading of securities, takeovers by listed companies, securities exchanges, securities companies and the duties and responsibilities of the State Council's securities regulatory authorities in the PRC, and comprehensively regulates activities in the PRC securities market. The PRC Securities Law provides that a domestic enterprise must comply with the relevant provisions of the State Council in issuing securities directly or indirectly outside the PRC or listing and trading its securities outside the PRC. Currently, the issue and trading of foreign issued shares are mainly governed by the rules and regulations promulgated by the State Council and the CSRC.

The Guidelines for the Application for "Full Circulation" of Domestic Unlisted Shares of H Share Companies(《H股公司境內未上市股份申請"全流通"業務指引》)issued by the CSRC and came into effect on August 10, 2023 regulates the list and circulation (hereinafter referred to as "Full Circulation") of Domestic Unlisted Shares of domestic stock companies (hereinafter referred to as "H share companies") listed on the Hong Kong Stock Exchange (including domestic unlisted shares held by domestic shareholders prior to overseas listing, domestic unlisted shares issued in China upon overseas listing and unlisted shares held by overseas shareholders). The application for "full circulation" by H share companies shall be filed to the CSRC. A domestic joint stock limited company whose shares are unlisted may simultaneously make an application for "full circulation" at the time of applying for an overseas list.

Overseas Listing

According to the Trial Administrative Measures of Overseas Securities Offering and Listing by Domestic Companies (《境內企業境外發行證券和上市管理試行辦法》) (hereinafter referred to as the "Overseas Listing Trial Measures") and five relevant guidelines, which promulgated by the CSRC on February 17, 2023, and came into effect on March 31, 2023, PRC domestic companies shall register their direct and indirect overseas listings and securities offerings with the CSRC by filing materials on key compliance issues.

Summary of Material Differences between Hong Kong and the PRC Company Law

The Hong Kong law applicable to a company incorporated in Hong Kong is based on the Hong Kong Companies Ordinance and is supplemented by common law and the rules of equity that apply to Hong Kong. As a joint stock limited company established in the PRC that is seeking an list of shares on the Stock Exchange, we are subject to the Company Law and all other rules and regulations promulgated pursuant to the Company Law.

Set out below is a summary of certain material differences between Hong Kong Company Law applicable to a company incorporated in Hong Kong and the Company Law applicable to a joint stock limited company incorporated and existing under the Company Law. This summary is, however, not intended to be an exhaustive comparison.

Corporate Existence

Under the Hong Kong Companies Ordinance, a company with share capital must be incorporated by the Registrar of Companies in Hong Kong, which will grant a registration certificate to the company upon its incorporation, and the company will acquire an independent corporate existence. A company may be incorporated as a public company or a private company.

Under the Company Law, a joint stock limited company may be incorporated by promotion or public subscription. The minimum registered capital of a joint stock limited company is not required, unless otherwise provided by laws, administrative regulations and the decisions of the State Council, for the paid-up registered capital and the minimum registered capital of a joint stock limited company.

The Hong Kong Company Law does not prescribe any minimum registered capital requirements for a Hong Kong company.

Share Capital

Under Hong Kong law, the concept of the nominal value of a share capital in a Hong Kong company has been abolished, and the companies have greater flexibility to alter its share capital by:

(1) increasing its share capital; (2) capitalizing its profits; (3) allotting and issuing bonus shares with or without increasing its share capital; (4) increasing or decreasing the number of shares; and (5) canceling its shares. Hence, the directors of a Hong Kong company may, with the prior approval of the shareholders, if required, cause the company to issue new shares. The Company Law does not provide for authorized share capital.

Under the PRC Securities Law, an application for listing shall comply with the listing rules of the stock exchange. Hong Kong law does not prescribe any minimum capital requirements for companies incorporated in Hong Kong.

Under the Company Law, shareholders may provide capital contribution in the form of money or non-monetary assets (other than assets not entitled to be used as capital contributions under relevant laws and administrative regulations). For non-monetary assets to be used as capital contributions, appraisals and assets verification must be carried out to ensure no overvaluation or under-valuation of the assets. There is no such restriction on a Hong Kong company under Hong Kong law.

Restrictions on Shareholding and Transfer of Shares

Under PRC law, the Domestic Unlisted Shares, which are denominated and subscribed for in Renminbi, can only be subscribed for and traded by PRC investors, designated qualified overseas institutional investors or qualified overseas strategic investors. Overseas listed shares, which are denominated in Renminbi and subscribed for in a foreign currency, may only be subscribed for, and traded by, investors from countries and regions outside the PRC or other qualified PRC institutional investors. If the H Shares are eligible securities under the Southbound Trading Link, they are also available for subscription and trading by domestic investors in the PRC pursuant to the rules and restrictions of Shanghai-Hong Kong Stock Connect and Shenzhen-Hong Kong Stock Connect.

Under the Company Law, a promoter of a joint stock limited company is not allowed to transfer the shares it holds for a period of one year after the date of establishment of the company. Shares in a joint stock limited company held by its directors, supervisors and senior management transferred each year during their term of office shall not exceed 25% of the total shares they held in the company, and the shares they held in the company cannot be transferred within one year from the listing of the shares, and also cannot be transferred within half a year after the said personnel has left office. There are no such restrictions on shareholdings and transfers of shares under Hong Kong law.

Financial Assistance for Acquisition of Shares

Although the Company Law does not prohibit or restrict a joint stock limited company or its subsidiaries from providing financial assistance for the purpose of an acquisition of its own or its holding company's shares, the PRC Guidelines on AoA contain certain restrictions on a company and its subsidiaries on providing such financial assistance similar to those under Hong Kong company law.

Notice of Shareholders' General Meeting

Under the Company Law, notice of a shareholders' general meeting must be given not less than 20 days before the meeting, while notice of an extraordinary general meeting must be given not less than 15 days before the meeting. If a company has bearer shares, a public announcement of a shareholders' general meeting must be made at least 30 days prior to the meeting.

For a limited company incorporated in Hong Kong, the minimum period of notice of a shareholders' general meeting is 14 days. In addition, where a meeting involves consideration of a resolution requiring special notice, the company must also give its shareholders notice of the resolution 14 days before the meeting. The notice period for an annual general meeting is 21 days.

Quorum for Shareholders' General Meetings

The Company Law does not specify any quorum requirement for a shareholders' general meeting. Under Hong Kong law, the quorum for a shareholders' general meeting is two members unless the articles of association of the company otherwise provide. For a single member company, one member is a quorum.

Voting at Shareholders' General Meetings

Under the Company Law, the passing of any resolution requires more than half of the votes held by the shareholders present in person or by proxy. Amendments to the articles of association, change of corporate form, increase or decrease of registered capital and merger, division or dissolution must be approved by shareholders or proxies representing more than two-thirds of the voting rights being present in shareholders' general meeting.

Under Hong Kong law, (1) an ordinary resolution is passed by a simple majority of votes cast by members present in person or by proxy at a shareholders' general meeting and (2) a special resolution is passed by a majority of not less than three-fourths of votes cast by members present in person or by proxy at a shareholders' general meeting.

Variation of Class Rights

The Company Law has no special provision relating to variation of class rights.

Under the Hong Kong Companies Ordinance, no rights attached to any class of shares can be varied except (1) with the approval of a special resolution of the holders of the relevant class at a separate meeting; (2) with the consent in writing of the holders of at least three-fourths of the total voting rights of holders of shares in the class in question; (3) by agreement of all the members of a Hong Kong company or (4) if there are provisions in the articles of association relating to the variation of those rights, then in accordance with those provisions.

Directors, Senior Management and Supervisors

The Company Law, unlike Hong Kong Companies Ordinance, does not contain any requirements relating to the declaration of directors' interests in material contracts, restrictions on directors' authority in making major dispositions, restrictions on companies providing certain benefits to directors and guarantees in respect of directors' liability and prohibitions against compensation for loss of office without shareholders' approval.

Supervisory Committee

Under the Company Law, a joint stock limited company's directors and senior management are subject to the supervision of a supervisory committee. There is no mandatory requirement for the establishment of a supervisory committee for a company incorporated in Hong Kong.

Derivative Action by Minority Shareholders

Under Hong Kong law, a shareholder may, with the leave of the court, bring a derivative action on behalf of a company against our directors for any misconduct.

Under the Company Law, if the directors and senior management of a joint stock limited company violate laws, administrative regulations or its articles of association, resulting in losses to the company, shareholders individually or jointly holding over 1% of the shares in the company for more than 180 consecutive days may request in writing the supervisory committee to initiate proceedings in the people's court. If the supervisors violate the relevant provisions of the Company Law, the above shareholders may request in writing the board of directors to initiate litigation at the people's court. Upon receipt of such written request from the shareholders, if the supervisory committee or the board of directors refuses to initiate such proceedings, or has not initiated proceedings within 30 days upon receipt of the request, or if under urgent situations, failure of initiating immediate proceeding may cause irremediable damages to the company, the above said shareholders shall, for the benefit of the company's interests, have the right to initiate proceedings directly to the people's court in their own name.

Protection of Minorities

Under Hong Kong law, a shareholder who complains that the affairs of a company incorporated in Hong Kong are conducted in a manner unfairly prejudicial to his interests may petition to court to either wind up the company or make an appropriate order regulating the affairs of the company. In addition, on the application of a specified number of members, the Financial Secretary of Hong Kong may appoint inspectors who are given extensive statutory powers to investigate the affairs of a company incorporated in Hong Kong.

The Company Law provides that any shareholders holding 10% or more of the voting rights of all issued shares of a company may request a People's Court to dissolve the company to the extent that the operation or management of the company experiences any serious difficulties and the company continues to suffer serious losses and no other alternatives can resolve.

Financial Disclosure

Under the Company Law, a joint stock limited company is required to make available at the company for inspection by shareholders its financial report 20 days before its shareholders' general meeting. In addition, a joint stock limited company of which the listed Shares are offered must publish its financial report. The Hong Kong Companies Ordinance requires a company incorporated in Hong Kong to send to every shareholder a copy of its financial report, auditors' report and directors' report, which are to be presented before the company in its annual general meeting, not less than 21 days before such meeting.

Information on Directors and Shareholders

The Company Law gives shareholders the right to inspect the articles of association, minutes of the shareholders' general meetings and financial and accounting reports. Under the articles of association, shareholders have the right to inspect and copy (at reasonable fee) certain information on shareholders and on directors similar to that available to shareholders of Hong Kong companies under the Hong Kong Companies Ordinance.

Receiving Agents

Under the Company Law and Hong Kong law, dividends once declared are debts payable to shareholders. Under Hong Kong law, the limitation period for an action to demand repayment of a debt is six years, whereas the PRC Civil Code (《中華人民共和國民法典》) provides that the limitation period for an action to be taken is three years.

Corporate Reorganization

Corporate reorganization involving a company incorporated in Hong Kong may be effected in a number of ways, such as a transfer of the whole or part of the business or property of the company in the course of voluntary winding up to another company pursuant to the Hong Kong Companies Ordinance or a compromise or arrangement between the company and its creditors or between the company and its members, which requires the sanction of the court. In addition, subject to shareholders' approval, a wholly owned subsidiary within the Group may also be horizontally or vertically consolidated under the Hong Kong Companies Ordinance.

Under the Company Law, the merger, demerger, dissolution or change to the forms of a joint stock limited company has to be approved by shareholders in shareholders' general meeting.

Statutory Deductions

Under the Company Law, a company shall draw 10% of the profits as its statutory reserve fund before it distributes any profits after taxation. When the aggregate amount of the company's statutory reserve fund reaches 50% of the company's registered capital, the company may no longer make allocations from the statutory reserve fund. After a company has made an allocation to its statutory reserve fund from its after-tax profit, it may make an allocation to its discretionary reserve fund from its after-tax profit upon a resolution approved at the shareholders' general meeting. There are no such requirements under Hong Kong law.

Dispute Arbitration

Under Hong Kong law, disputes between shareholders and a company or its directors, managers or other senior management may be resolved through the courts.

Remedies of Company

Under the Company Law, if a director, supervisor or senior management in carrying out his duties infringes any law, administrative regulation or the articles of association of a company, which results in damage to the company, that director, supervisor or senior management should be responsible to the company for such damages.

The Hong Kong Listing Rules require listing companies' articles of association to provide for remedies of the company (including rescission of the relevant contract and recovery of profits from a director, supervisor or senior management).

Dividend

The company has the power in certain circumstances to withhold, and pay to the relevant tax authorities, any tax payable under PRC law on any dividends or other distributions payable to a shareholder.

Under Hong Kong law, the limitation period for an action to recover a debt (including the recovery of dividends) is six years, whereas under PRC laws, the relevant limitation period is three years. The company shall not exercise its powers to forfeit any unclaimed dividend after the expiry of the applicable limitation period.

Fiduciary Duties

In Hong Kong, directors owe a fiduciary duty to the company, including a duty not to conflict with the company's interests. In addition, the Hong Kong Companies Ordinance has taken into account the statutory duty of care of directors.

Closure of Register of Members

The Hong Kong Companies Ordinance requires that the register of shareholders of a company must not generally be closed for the registration of transfers of shares for more than 30 days (extendable to 60 days in certain circumstances) in a year.

This appendix contains a summary of the Articles of Association. As the information set out below is in summary form, it does not contain all of the information that may be important to potential investors.

This appendix sets out the summary of the principal provisions of the Articles of Association and its subsequent amendments which will be effective on the date of the Listing of H Shares on the Hong Kong Stock Exchange. The principal objective of this appendix is to provide potential investors with an overview of the Articles of Association, hence it does not contain all information that may be important to potential investors. As stated in "Appendix VII – Documents Delivered to the Registrar of Companies in Hong Kong and Available on Display," the full Chinese text of the Articles of Association is available on display.

SHARES

Issuance of shares

The shares of the Company shall take the form of share certificates. The Company shall have ordinary shares at all times. Ordinary shares issued by the Company include both domestic and foreign shares shares.

The Company shall issue shares in an open, fair and just manner, and each share of the same class shall rank pari passu with each other.

Shares of the same class in the same issue shall be listed under the same conditions and at the same price; any entity or individual shall pay the same price for each share subscribed.

Subject to the record of the securities regulatory authority of the State Council, the Company may issue shares to domestic and foreign investors.

After the Company's overseas issuing shares and listing, subject to the record of the securities regulatory authorities of the State Council, shareholders holding unlisted shares of the Company may transfer all or part of their shares to overseas investors for listing and trading on overseas stock exchanges.

The Company's plan to issue overseas listing foreign shares and domestic shares, the Board of the Company may make implementation arrangements for separate issuance. If the Company separately issues overseas listing foreign shares and domestic shares within the total number of shares specified in the issuance plan, the shares shall be fully subscribed for at one time; if the shares cannot be fully subscribed for at one time under special circumstances, the shares may be issued in several tranches subject to the approval of the securities regulatory authority of the State Council.

Increase/Decrease of Shares

The Company may, based on its operation and development needs and in accordance with laws and administrative regulations, increase its registered capital in the following ways in accordance with the provisions of the Articles of Association:

- (1) Public offering of shares;
- (2) Non-public offering of shares;
- (3) distributing bonus shares to its existing shareholders;
- (4) conversion of capital reserve into share capital;
- (5) other means approved by the PRC laws and regulations, the securities regulatory authorities of the place where the shares of the Company are listed and the Hong Kong Stock Exchange.

After the Company's increase of share capital by means of the issuance of new shares has been approved in accordance with the provisions of the Articles of Association, it shall be made in accordance with the procedures set out in the relevant laws and administrative regulations of the PRC and the regulatory rules in the place where the Company's shares are listed.

According to the Articles of Association, the Company may reduce its registered capital. The Company shall reduce its registered capital in accordance with the Company Law, other relevant regulations and the procedures stipulated in the Articles of Association.

Share Repurchase

The Company may, in accordance with the procedures set out in the Articles of Association and with the approval of the relevant governing authority of the State, repurchase its outstanding shares under the following circumstances:

- (1) The Company decreases its registered capital;
- (2) merging with another company that holds shares in the Company;
- (3) using the shares for employee stock ownership plan or equity incentives;
- (4) acquiring shares held by shareholders (upon their request) who vote against any resolution proposed in any Shareholders' General Meeting on the merger or division of the Company;
- (5) using the shares for conversion of corporate bonds issued by the listed company that are convertible into shares;

- (6) it is necessary for the listed company to safeguard its corporate value and shareholders' interests;
- (7) other circumstances stipulated by the laws and regulations of the PRC, the securities regulatory authorities of the place where the shares of the Company are listing and the Hong Kong Stock Exchange.

Where the Company acquires its own shares under the circumstances set out in items (1) and (2) above, it shall be subject to the resolution of the Shareholders' General Meeting; where the Company acquires its own shares under the circumstances set out in items (3), (5) and (6) above, it shall be subject to the resolution of the Board meeting attended by more than two-thirds of the Directors.

After the Company has bought back its own shares, such shares shall be canceled within ten days from the date of buy-back in the case of item (1); such shares shall be transferred or canceled within six months in the case of items (2) and (4); such shares shall not exceed 10% of the total issued shares of the Company in the case of items (3), (5) and (6), and shall be transferred or canceled within three years.

A company may purchase its shares in the manner of centralized public trading, or other methods approved by the PRC laws and regulations, the securities regulatory authorities of the place where the Company's shares are listing and the Hong Kong Stock Exchange.

Where the Company purchases its shares under the circumstance set forth in subparagraph (3), (5) or (6), paragraph 1 of Article 24 of these Bylaws, it shall conduct trading in the manner of centralized public trading.

Transfer of Shares

Unless otherwise provided by the PRC laws and regulations, the securities regulatory authorities of the place where the Company's shares are listing and the Hong Kong Stock Exchange, fully-paid shares of the Company are free from any restriction on the right of transfer and are freely transferable without any lien attached. Transfer of overseas listing foreign shares listed in Hong Kong shall be made to the local share registrar in Hong Kong appointed by the Company.

The Company shall not accept its own shares as the subject matter of a pledge.

Shares of the Company held by the promoters shall not be transferred within one year from the date of establishment of the Company. Directors, Supervisors and Senior Management of the Company shall report to the Company their shareholdings in the Company and changes thereof and shall not transfer more than 25% of the total number of shares of the Company held by them each year during their term of office. The aforementioned personnel shall not transfer the shares of the Company held by them within half a year after they leave the Company.

Any gains from the sale of shares of the Company by any Director, Supervisor, Senior Management or shareholders holding more than 5% of the shares of the Company, sell shares or other securities with an equity nature within six months after buying the same or buy shares or securities within six months after selling the same, the earnings arising therefrom shall belong to the Company and the Company's Board shall recover such earnings. However, the restriction shall not be applicable to any sale of shares by a securities company holding 5% or above of the Company's shares as a result of its purchase and underwriting of the untaken shares after offering and other circumstances stipulated by the CSRC.

SHAREHOLDERS AND SHAREHOLDERS' GENERAL MEETINGS

Share Register

The Company shall create a register of shareholders based on the documents provided by the securities depository institution, and the register of shareholders is sufficient evidence of shareholders' holding of shares of the Company. The register of shareholders shall be kept at the company and shareholders shall have the right to inspect it. The Company shall manage the register of shareholders in accordance with the Company Law and other laws and administrative regulations and the requirements of the relevant regulatory bodies.

When the Company convenes the general meeting, pays dividends, goes into liquidation or is involved in other actions that require the confirmation of shareholders' identity, the Board or the convenor of the general meeting shall fix a date as the equity registration date, upon expiration of which the shareholders whose names appear on the register of members shall be the shareholders entitled to relevant rights and interests.

Rights and Obligations of Shareholders

A shareholder of the Company is a person who lawfully holds shares of the Company and whose name is entered in the register of shareholders. A shareholder shall enjoy rights and assume obligations according to the class and number of shares held by him. Shareholders holding the same class of shares shall enjoy the same rights and assume the same obligations.

The ordinary shareholders of the Company shall enjoy the following rights:

- (1) to receive dividends and other distributions in proportion to the number of shares held;
- (2) to request, convene, preside over, attend or appoint a proxy to attend Shareholders' General Meetings and to exercise the corresponding voting rights in accordance with the laws;
- (3) to supervise the Company's operations, and to put forward proposals or raise inquiries;

- (4) the right to transfer, give or pledge shares held by them in accordance with laws, administrative regulations and the Articles of Association;
- (5) to obtain relevant information in accordance with the Articles of Association, including:
 - 1. the right to obtain the Articles of Association upon payment of the cost thereof;
 - 2. The right to inspect for free and copy upon payment of a reasonable fee:
 - (1) all parts of the register of shareholders;
 - (2) personal particulars of each of the Company's Directors, Supervisors, General managers and other Senior Management officers, including:
 - (a) present and former names and aliases;
 - (b) principal address (residence);
 - (c) nationality;
 - (d) primary and all other part-time occupations and duties;
 - (e) identification document and its number;
 - (3) status of the Company's share capital;
 - (4) the latest audited financial statements of the Company and the reports of the Board, auditors and the Supervisory Committee;
 - (5) reports showing the aggregate par value, quantity, highest and lowest price paid in respect of each class of shares repurchased by the Company since the end of the last accounting year and the aggregate amount paid by the Company for this purpose;
 - (6) a copy of the latest annual inspection report filed with the competent administration for industry and commerce or other competent authorities;
 - (7) minutes of Shareholders' General Meetings (for shareholders' review only) and special resolutions of the Company.

The Company shall make the documents mentioned in the preceding paragraph (2) and other applicable documents available at the Company's Hong Kong address in accordance with the requirements of the Hong Kong Listing Rules for inspection by the public and holders of overseas listing shares free of charge (except for the minutes of Shareholders' General Meetings which are available for inspection by shareholders only).

The Company may refuse to provide any of the information it has inspected and photocopied that involves commercial secrets and inside information of the Company as well as personal privacy of relevant personnel.

- (6) in the event of the termination or liquidation of the Company, to participate in the distribution of remaining assets of the Company in accordance with the number of shares held;
- (7) to request the Company to purchase the shares held by shareholders who vote against any resolution proposed in any Shareholders' General Meeting on the merger or division of the Company;
- (8) Shareholders individually or jointly holding more than 3% of the Company's shares shall have the right to propose extraordinary resolutions in writing to the Board ten days prior to the convening of the Shareholders' General Meeting;
- (9) other rights conferred by laws, administrative regulations, departmental rules or the Articles of Association.

The shareholders the ordinary shares of the Company shall assume the following obligations:

- (1) to abide by laws, administrative regulations and the Articles of Association;
- (2) to pay subscription monies according to the number of shares subscribed and the method of subscription;
- (3) not to withdraw their shares unless required by laws and administrative regulations;
- (4) not to abuse their shareholders' rights to damage the interests of the Company or other shareholders; not to abuse the independent legal person status of the Company and the limited liability of shareholders to damage the interests of the creditors of the Company; where a shareholder of the Company abuses his/her shareholder's rights and causes losses to the Company or other shareholders, he/she shall be liable for compensation in accordance with the law; where a shareholder of the Company

abuses the independent legal person status of the Company and the limited liability of shareholders to evade repayment of debts and seriously damage the interests of the creditors of the Company, he/she shall be jointly and severally liable for the debts of the Company;

(5) other obligations imposed by laws, administrative regulations and the Articles of Association.

Shareholders are not liable to make any further contribution to the share capital other than as agreed by subscribers of relevant shares on subscription unless otherwise provided.

Shareholders' General Meetings

The Shareholders' General Meeting is the organ of authority of the Company and shall exercise the following functions and powers in accordance with laws:

- (1) to decide on the Company's business policies and investment plans;
- (2) to elect and replace Directors, and Supervisors who are not representatives of the employees and to decide on matters relating to the remuneration of Directors and Supervisors;
- (3) to examine and approve reports of the Board of Directors;
- (4) to examine and approve reports of the Supervisory Committee;
- (5) to examine and approve the Company's annual financial budget and final accounts;
- (6) to examine and approve the Company's profit distribution plans and loss recovery plans;
- (7) to resolve on the increase or reduction of the Company's registered capital;
- (8) to resolve on the issue of bonds, issue of shares of any class, warrants and other similar securities and listing of the Company;
- (9) to resolve on the merger, division, dissolution, liquidation or change of corporate form of the Company;
- (10) to amend the Articles of Association;
- (11) to resolve on the appointment, dismissal or non-reappointment of the accounting firm of the Company;

- (12) to examine and approve guarantees which shall be approved by the Shareholders' General Meeting;
- (13) to consider and approve matters relating to the Company's purchase or disposal of material asset guarantees with an amount exceeding 30% of the total assets of the Company within one year;
- (14) Deliberating and approving matters concerning the changes of uses of the funds raised.
- (15) to consider share incentive plans and employee stock option plans;
- (16) to consider other matters required by the laws, administrative regulations, the securities regulatory authorities of the place where the Company's shares are listing or the Articles of Association to be decided by the Shareholders' General Meeting;

The above matters within the terms of reference of the general meeting shall be considered and decided by the general meeting. The above-mentioned powers of general meeting shall not be exercised by the Board or other institutions or individuals by way of authorization. In addition to the above matters, the general meeting may authorize or entrust the Board and/or its authorized persons to handle the matters authorized or entrusted by it without violating the laws and regulations and the mandatory provisions of the relevant laws, regulations and regulatory rules of the place where the Company's shares are listing, and the delegation of authority shall be clear and specific and shall be made in writing, but shall not delegate to the Board of Directors powers and functions that are legally exercised by the general meeting of shareholders.

Any external guarantee of the Company shall be considered and approved by the Board. Any guarantee provided by the Company to its shareholders or de facto controllers shall be subject to the resolution of the Shareholders' General Meeting.

Under the following circumstances, the external guarantees of the Company must be deliberated and adopted at the shareholders' meeting:

- (1) Guarantees provided after the total amount of external guarantees provided by the Company and its controlled subsidiary companies exceeds 50% of the Company's audited net assets of the last period;
- (2) Guarantees provided after the total amount of external guarantees provided by the Company exceeds 30% of the Company's audited net assets of the last period;
- (3) Guarantees provided by the Company within one year exceed 30% of the Company's audited total assets of the last period;

- (4) Guarantees provided for a party whose liability-asset ratio exceeds 70%;
- (5) A single guarantee which exceeds 10% of the Company's audited net assets of the last period;
- (6) Guarantees provided for shareholders, the actual controller, and the affiliates thereof.

Except in exceptional circumstances such as a crisis, the Company will not enter into a contract with a person other than a director, general manager or other senior manager to whom the management of the whole or significant part of the business of the Company is entrusted, except with the approval of a special resolution of the general meeting.

The Shareholders' General Meetings are divided into annual Shareholders' General Meetings and extraordinary Shareholders' General Meetings. The annual Shareholders' General Meeting shall be held once every year within six months after the end of the previous accounting year.

Extraordinary Shareholders' General Meetings shall be convened when necessary. The Board shall convene an extraordinary Shareholders' General Meeting within two months from the date of occurrence of any of the following circumstances:

- (1) the number of Directors is less than the number stipulated in the Company Law or less than two-thirds of the number specified in the Articles of Association;
- (2) when the unrecovered losses of the Company amount to one-third of the total amount of its paid-up share capital;
- (3) shareholders individually or jointly holding more than 10% of the Company's shares request in writing;
- (4) when deemed necessary by the Board or as proposed by the Supervisory Committee;
- (5) when proposed by more than two independent non-executive Directors;
- (6) other circumstances stipulated by the laws and regulations of the PRC, the securities regulatory authorities of the place where the shares of the Company are listed and the Hong Kong Stock Exchange.

Convening of Shareholders' General Meetings

Shareholders' General Meetings shall be convened by the Board in accordance with laws.

Shareholders who request to convene an extraordinary Shareholders' General Meeting or class Shareholders' General Meeting shall follow the following procedures:

- (1) Shareholders individually or jointly holding more than 10% of the shares carrying the right to vote at the meeting sought to be held may sign one or more written requests of identical form and substance requesting the Board to convene an extraordinary Shareholders' General Meeting or a class meeting and stating the subject of the meeting. The Board shall convene an extraordinary Shareholders' General Meeting or a class Shareholders' General Meeting as soon as possible upon receipt of the aforesaid written request. The aforesaid number of shares held shall be calculated as at the date of the written request.
- (2) If the board of directors agrees to hold the meeting, the board of directors shall issue a notice of holding a shareholder's meeting within five days after a resolution is made at a meeting of the board of directors, but any modification to the original request in the notice shall be subject to the consent of the relevant shareholder or shareholders.
- (3) If the board of directors disagrees to hold the meeting or no feedback is provided within 10 days after the request is received, the shareholder holding or shareholders aggregately holding 10% or more of the shares of the Company shall have the right to propose the holding of a special shareholders' meeting to the board of supervisors, but shall request it in writing.
- (4) If the board of supervisors agrees to hold the meeting, it shall issue a notice of holding a shareholder's meeting within five days after receiving the request, but any modification to the original request in the notice shall be subject to the consent of the relevant shareholder or shareholders.
- (5) If the board of supervisors fails to issue a notice of holding a shareholders' meeting within the prescribed time limit, it shall be deemed that the board of supervisors fails to convene and preside over the shareholders' meeting, and a shareholding holding or shareholders aggregately holding 10% or more of the shares of the Company for 90 consecutive days may convene and preside over the meeting on its or their own initiative.

Proposals at Shareholders' General Meetings

When a company convenes a Shareholders' General Meeting, shareholders individually or jointly holding more than 3% of a company's shares may submit ad hoc proposals in writing to the convener 10 days before the Shareholders' General Meeting is convened. The convener shall issue a supplementary notice of the Shareholders' General Meeting to other shareholders within two days after receipt of the proposal, and include the matters in the proposal which are within the scope of duties of the Shareholders' General Meeting into the agenda of the meeting and submit it to the Shareholders' General Meeting for consideration.

Except for the circumstances specified above, the convener shall not amend the proposals set out in the notice of the Shareholders' General Meeting or add new proposals after the issuance of the notice of the Shareholders' General Meeting.

Proposals not set out in the notice of the Shareholders' General Meeting or not complying with the Articles of Association shall not be voted on or resolved at the Shareholders' General Meeting.

Proposals of the Shareholders' General Meeting shall meet the following conditions:

- (1) the content does not conflict with the laws, regulations and the Articles of Association, and is within the scope of business of the Company and the terms of reference of the Shareholders' General Meeting;
- (2) it shall have definite topics to discuss and specific matters to resolve;
- (3) it shall be submitted to the Board in writing.

Notice of Shareholders' General Meeting

When the Company is to hold an annual Shareholders' General Meeting, it shall issue a written notice 20 days (excluding the date of the notice and the meeting) prior to the meeting informing all the registered shareholders of the matters to be considered at the meeting as well as the date and place of the meeting by way of an announcement. Notice of an extraordinary Shareholders' General Meeting shall be given by way of an announcement to all shareholders whose names appear on the register of shareholders 15 days before the meeting (excluding the date of the notice and the meeting).

An extraordinary Shareholders' General Meeting shall not decide on matters not stated in the notice.

SUMMARY OF THE ARTICLES OF ASSOCIATION

The notice of a Shareholders' General Meeting shall be made in writing and include the following:

- (1) be made in writing;
- (2) the time, place and date of the meeting;
- (3) The matters and proposals submitted to the meeting for deliberation;
- (4) provide such information and explanation as are necessary for the shareholders to exercise an informed judgment on the proposals before them. This principle includes (but not limited to), where a proposal is made to amalgamate the Company with another, to repurchase shares, to reorganize the share capital, or to restructure the Company in any other way, the terms of the proposed transaction must be provided in detail together with copies of the proposed agreement, if any, and the cause and effect of such proposal must be properly explained;
- (5) contain a disclosure of the nature and extent, if any, of the material interests of any Director, Supervisor, general manager or other Senior Management in the proposed transaction;
- (6) contain the full text of any special resolution proposed to be passed at the meeting;
- (7) contain conspicuously a statement that a shareholder entitled to attend and vote is entitled to appoint one or more proxies to attend and vote on his behalf and that a proxy need not be a shareholder of the Company;
- (8) specify the time and place for lodging proxy forms for voting at the meeting;
- (9) contain the registration date of shareholders entitled to attend the General Meeting;
- (10) contain the name and telephone number of the permanent contact person of the meeting;
- (11) Voting time and voting procedures by online or other means;
- (12) other matters stipulated by laws, administrative regulations and regulatory documents.

Convening of Shareholders' General Meetings

Any shareholder entitled to attend and vote at a Shareholders' General Meeting shall be entitled to appoint one or more persons (whether a shareholder or not) as his proxy to attend and vote on his behalf. A proxy so appointed shall be entitled to exercise the following rights in accordance with the authorization from that shareholder:

- (1) have the same right as the shareholder to speak at the Shareholders' General Meeting;
- (2) have authority to demand or join in demanding a poll;
- (3) Unless otherwise required by the laws and regulations of the PRC, the requirements of the securities regulatory authorities of the place where the shares of the Company are listing and the requirements of the Hong Kong Stock Exchange, exercise the right to vote by hand or on a poll, but when more than one proxy is appointed, the proxies may only vote on a poll.

The instrument appointing a proxy shall be in writing under the hand of the principal or his attorney duly authorized in writing, or if the principal is a legal person either under seal or under the hand of a Director or attorney duly authorized.

The instrument appointing a voting proxy shall be placed at the domicile of the Company or at such other place as specified in the notice of meeting at least 24 hours prior to the meeting at which the proxy is authorized to vote or 24 hours prior to the specified time of the voting. If the proxy form is signed by a person authorized by the principal, the power of attorney or other authorization documents shall be notarized. The notarized power of attorney or other authorization documents shall, together with the instrument appointing the voting proxy, be deposited at the Company's domicile or at such other place as specified in the notice of the meeting.

If the principal is a legal person, its legal representative or such person as is authorized by resolution of its Board of Directors or other governing body to act as its representative may attend at the Shareholders' General Meeting of the Company, and if such corporate member has appointed a proxy to attend any meeting, such corporate member shall be deemed to be present in person. A corporate shareholder may sign a voting proxy by a person duly authorized by him.

Such a form shall contain a statement that in the absence of instructions from the shareholder, the proxy may vote as he thinks fit.

A vote given in accordance with the terms of an instrument of proxy shall be valid notwithstanding the previous death or loss of capacity of the principal or revocation of the proxy or of the authority under which the proxy was executed, or the transfer of the share in respect of which the proxy is given, provided that no notice in writing of such death, loss of capacity, revocation or transfer as aforesaid shall have been received by the Company before the commencement of the meeting at which the proxy is used.

Resolutions of Shareholders' General Meetings

Resolutions of the Shareholders' General Meeting shall be divided into ordinary resolutions and special resolutions. To adopt an ordinary resolution, votes representing more than one-half of the voting rights represented by the shareholders (including proxies) present at the meeting must be exercised in favor of the resolution in order for it to be passed. To adopt a special resolution, votes representing more than two-thirds of the voting rights represented by the shareholders (including proxies) present at the meeting must be exercised in favor of the resolution in order for it to be passed.

The following shall be resolved by an ordinary resolution at a Shareholders' General Meeting:

- (1) work reports of the Board and the Supervisory Committee;
- (2) profit distribution plans and loss recovery plans formulated by the Board;
- (3) appointment and removal of the members of the Board and the Supervisory Committee (except for the employee representative Supervisors) and their remuneration and method of payment;
- (4) annual financial budgets, final accounts, balance sheets, income statements and other financial statements of the Company;
- (5) The annual report of the company;
- (6) Resolution on the employment, dismissal or non-renewal of the company's accounting firm and its remuneration;
- (7) other matters other than those required by the laws, administrative regulations, the requirements of the securities regulatory authorities of the place where the shares of the Company are listing, or the Articles of Association to be adopted by special resolutions.

The following shall be resolved by a special resolution at a Shareholders' General Meeting:

- (1) the increase in or decrease of the Company's registered capital;
- (2) division, merger, splitting, dissolution, liquidation and change of corporate form of the Company;
- (3) amendments to the Articles of Association;

- (4) the Company's purchase or sale of material assets with a guaranteed amount exceeding 30% of the Company's total assets within one year;
- (5) Equity incentive plans;
- (6) any other matters required by the laws, administrative regulations or the Articles of Association, and matters considered by the Shareholders' General Meeting, by way of an ordinary resolution, to be of a nature which may have a material impact on the Company and should be adopted by a special resolution;
- (7) other matters required by the requirements of the securities regulatory authorities of the place where the shares of the Company are listing to be approved by special resolutions.

The nomination methods and procedures for the election of Directors and Supervisors (excluding employee representative Supervisors) at the Shareholders' General Meeting are as follows:

- (1) Shareholders who hold or jointly hold more than 3% of the Company's total outstanding shares with voting rights may propose candidates for Directors and non-employee representative Supervisors to the Shareholders' General Meeting by way of written proposal, provided that the number of candidates nominated shall comply with the provisions of the Articles of Association and shall not exceed the number of candidates to be elected. The aforesaid proposal made by shareholders to the Company shall be delivered to the Company at least seven days prior to the date of the Shareholders' General Meeting.
- (2) The Directors and Supervisors may, within the number specified in the Articles of Association and based on the number of candidates to be elected, propose a list of candidates for Directors and Supervisors, and submit the list to the Board of Directors and the Supervisory Committee for review. After the Board of Directors and the Supervisory Committee have reviewed and resolved to determine the candidates for Directors and Supervisors, they shall submit a written proposal to the Shareholders' General Meeting.
- (3) A written notice of the intention to nominate a candidate for election as a Director or a Supervisor who is not an employee representative, the acceptance of nomination by such candidate and the relevant written materials of the nominated candidate shall be given to the Company not less than ten days prior to the date of the Shareholders' General Meeting (such ten-day period shall commence no earlier than the second day after the issue of the notice of the meeting at which the election shall be conducted and end no later than ten days prior to the date of the Shareholders' General Meeting). The Board of Directors and the Supervisory Committee shall provide shareholders with the resumes and basic information of the candidates for Directors and Supervisors.

- (4) The period given to the Company for nominating candidates for Directors and Supervisors and the period for the nominees to submit the aforesaid notice and documents (such period shall commence from the day following the date of the notice of the Shareholders' General Meeting) shall be no less than ten days.
- (5) The Shareholders' General Meeting shall vote on each candidate for Director or Supervisor one by one.

DIRECTORS AND BOARD OF DIRECTORS

Directors

Directors shall be elected or replaced at Shareholders' General Meetings and shall each serve a term of three years, subject to re-election upon expiry of the said term.

If the number of Directors falls below the minimum quorum as a result of a Director's resignation, such Director shall continue to perform his/her duties as a Director in accordance with the laws, administrative regulations, departmental rules and the Articles of Association until a new Director is elected.

The directors shall comply with the laws, administrative regulations and the articles of association of the company, and shall owe a duty of loyalty and diligence to the company.

The Board

The Company has a Board of Directors, which is accountable to the Shareholders' General Meeting. The Board of Directors shall comprise twelve (12) directors. The Board shall have a chairman. The chairman shall be elected and removed by more than half of all the Directors for a term of three years and may be re-elected.

The Board is held accountable to Shareholders' General Meeting and exercises the following powers:

- (1) to convene Shareholders' General Meetings and report its work to the Shareholders' General Meetings;
- (2) to implement the resolutions of the Shareholders' General Meeting;
- (3) to decide on the Company's business plans and investment plans;
- (4) to formulate the Company's annual financial budget and final accounts;
- (5) to formulate the Company's profit distribution plan and loss recovery plan;

- (6) to formulate the proposals for increase or reduction of the Company's registered capital and the issue and listing of shares, bonds or other securities of the Company;
- (7) to formulate plans for material acquisitions, purchase of the Company's shares, merger, division, dissolution and change of corporate form of the Company;
- (8) to decide on the Company's external investment, acquisition and disposal of assets, pledge of assets, external guarantees, entrusted financial management, connected transactions, external donations and other matters within the scope authorized by the general meeting;
- (9) to determine the establishment of the Company's internal management structure;
- (10) to decide on the appointment or dismissal of the Company's general manager, secretary to the Board; to appoint or dismiss the Company's deputy general manager (refer to the president, vice president or other senior management personnel appointed by the board of directors), chief financial officer, board secretary and other Senior Management as nominated by the general manager, and to decide on their remuneration, rewards and punishments;
- (11) to formulate the Company's basic management system;
- (12) to formulate proposals for any amendment to the Articles of Association;
- (13) investment, acquisition or disposal of assets, financing, connected transactions and other matters required to be decided by the Board in accordance with the Listing Rules of the Hong Kong Stock Exchange;
- (14) to manage the information disclosure of the Company;
- (15) to propose to the general meeting the appointment or replacement of the accounting firm that provides audit service of annual financial statements to the Company;
- (16) to listen to the work report of the general manager of the Company and inspect the work of the general manager;
- (17) to authorize the chairman of the board to exercise certain powers;
- (18) to exercise other functions and powers conferred by laws, administrative regulations, departmental rules or the Articles of Association.

The Board of Directors shall approve the above resolutions by more than half of all Directors.

The chairman of the Board of Directors exercises the following powers:

- (1) to preside over Shareholders' General Meetings and convene and preside over meetings of the Board;
- (2) to inspect the implementation of resolutions of the Board;
- (3) other powers stipulated by laws and regulations or the Articles of Association and authorized by the Board.

Where the chairman is unable to perform his/her duties, a Director nominated by more than half of the Directors shall perform his/her duties.

Board meetings comprise regular meetings and ad hoc meetings. Board meetings shall be held at least four times a year and shall be convened by the chairman of the Board.

Under any of the following circumstances, the chairman of the Board shall convene an extraordinary meeting of the Board within ten days after receipt of the proposal:

- (1) proposed by shareholders representing more than one tenth of the voting rights;
- (2) jointly proposed by more than one-third of the Directors;
- (3) proposed by the Supervisory Committee.

Board Secretary

The Company shall have a secretary to the Board. The secretary to the Board is a member of the Senior Management of the Company.

The secretary to the Board shall be a natural person who has the requisite professional knowledge and experience, and shall be appointed or dismissed by the Board. His/her primary responsibilities are:

- (1) to responsible for the preparations for the meetings of the shareholders' meeting and the board of directors;
- (2) to ensure that the Company has complete organizational documents and records;
- (3) to ensure that the Company prepares and submits the reports and documents required by the competent authorities in accordance with the laws;
- (4) to ensure that the register of shareholders of the Company is properly maintained and that persons entitled to the relevant records and documents of the Company are furnished with such records and documents without delay;

- (5) handling of information disclosure;
- (6) to perform other functions and powers conferred by the Board and required by laws, regulations and the stock exchange where the Company's shares are listed.

Directors or other Senior Management personnel of the Company may concurrently serve as the secretary to the Board. The accountant of the accounting firm engaged by the Company shall not act as the secretary to the Board.

When a Director serves concurrently as the secretary to the Board, such Director may not, in his/her or her dual capacity, take any action which is required to be taken separately by a Director and the secretary to the Board.

General Manager and Other Senior Management

The Company shall have one general manager, several deputy general managers and other Senior Management officers, one secretary to the Board, who shall be appointed or dismissed by the Board. The general manager, deputy general manager, chief financial officer, secretary to the Board and other personnel determined by the Board are the Senior Management of the Company.

A person who holds an administrative position other than director and supervisor in an entity where the Company holds controlling shares may not serve as an officer of the company. An officer of the Company only receive salaries from the Company and the controlling shareholder shall not pay salaries thereto on behalf of the Company.

The general manager shall be accountable to the Board and exercise the following functions and powers:

- to be in charge of the production, operation and management of the Company, to organize the implementation of the resolutions of the Board and to report to the Board;
- (2) to organize the implementation of the Company's annual business plans and investment plans;
- (3) to formulate plans for the establishment of the Company's internal management structure;
- (4) to draft the Company's basic management system;
- (5) to formulate the specific rules and regulations of the Company;
- (6) to propose the appointment or dismissal of the deputy general manager, chief financial officer and other Senior Management of the Company;

- (7) to appoint or dismiss management personnel other than those required to be appointed or dismissed by the Board;
- (8) to propose to convene an extraordinary meeting of the Board;
- (9) to decide on other matters of the Company within the scope of authorization of the Board;
- (10) to decide on investment, acquisition or disposal, financing and other projects other than those that must be decided by the Board and the Shareholders' General Meeting;
- (11) other powers conferred by the Articles of Association or the Board.

SUPERVISORS AND THE SUPERVISORY COMMITTEE

Supervisors

The Supervisory Committee consists of three Supervisors, one of whom shall be the chairman of the Supervisory Committee. The term of office of Supervisors shall be three years, renewable upon re-election.

The Supervisory Committee consists of shareholder representative Supervisors and employee representative Supervisors, and the number of employee representative Supervisors shall not be less than one-third of the members of the Supervisory Committee. Among them, shareholder representative Supervisors shall be elected and removed by the Shareholders' General Meeting, and employee representative Supervisors shall be elected democratically through the employee representatives' meeting, employee meeting or otherwise.

Directors and Senior Management shall not act concurrently as Supervisors.

The Supervisory Committee

The Supervisory Committee shall be accountable to the Shareholders' General Meeting and exercise the following powers:

- (1) to examine the Company's financial affairs;
- (2) to supervise the Directors and Senior Management in their performance of their duties and to propose the removal of Directors and Senior Management who have violated laws, administrative regulations, the Articles of Association or resolutions of Shareholders' General Meetings;
- (3) to demand rectification by a Director or Senior Management when the acts of such persons are harmful to the Company's interest;

- (4) to propose the convening of extraordinary general meetings and to convene and preside over Shareholders' General Meetings when the Board fails to perform the duty of convening and presiding over Shareholders' General Meetings under the Company Law;
- (5) to submit proposals to the Shareholders' General Meeting;
- (6) to propose to convene an extraordinary meeting of the Board;
- (7) to initiate proceedings against Directors and senior management in accordance with the relevant laws:
- (8) to investigate any irregularities identified in the operation of the Company; if necessary, to engage professional institutions such as accounting firms and law firms to assist its work at the expense of the Company;
- (9) other functions and powers stipulated by laws and regulations, the securities regulatory authorities of the place where the Company's shares are listing.

Supervisors shall be present at meetings of the Board.

Meetings of the Supervisory Committee shall be held at least once every six months and convened by the chairman of the Supervisory Committee. If the chairman of the Supervisory Committee is unable or fails to perform his/her duties, a Supervisor nominated by more than half of the Supervisors shall convene and preside over the meetings of the Supervisory Committee.

Notice of at least 10 days in advance shall be given for a regular meeting of the Supervisory Committee and at least 5 days in advance shall be given for an extraordinary meeting of the Supervisory Committee to all Supervisors. The staff of the Supervisory Committee shall deliver the written notice of the meeting to all Supervisors by direct delivery, fax, express mail or other electronic means. If service is made indirectly, confirmation shall additionally be made by telephone and the appropriate record thereof shall be made. Where an extraordinary meeting of the Supervisory Committee needs to be convened in emergency, the notice of meeting may be sent by telephone or other verbal means at any time, but the convener shall make explanations at the meeting.

Financial and Accounting System

The Company shall establish its financial and accounting system in accordance with the laws, administrative regulations as well as the regulations formulated by the relevant departments of the State.

The Company shall prepare a financial report at the end of each fiscal year, which shall be reviewed and verified in accordance with the laws.

The financial statements of the Company shall, in addition to being prepared in accordance with PRC accounting standards and regulations, be prepared in accordance with either international accounting standards or that of the overseas place where the Company's shares are listed. If there is any material difference between the financial statements prepared respectively in accordance with the two accounting standards, such difference shall be stated in the notes to the financial statements. When the Company is to distribute its after-tax profits, the lower of the after-tax profits as shown in the two financial statements shall be adopted.

The Board of Directors of the Company shall place before the shareholders at every annual general meeting such financial reports as are required by any laws, administrative regulations or directives promulgated by competent regional and central governmental authorities to be prepared by the Company.

The Company shall not keep accounts other than those provided by law. The assets of the Company shall not be deposited in any account opened in the name of any individual.

The interim results or financial information published or disclosed by the Company shall be prepared in accordance with the PRC accounting standards and regulations as well as the international accounting standards or the accounting standards of the overseas listing place.

The Company shall publish its financial reports twice every fiscal year in accordance with the international accounting standards or the accounting standards of the overseas listing place, that is, the interim financial report shall be published within 60 days after the end of the first six months of each fiscal year and the annual financial report shall be published within 120 days after the end of each fiscal year.

The Company's financial reports shall be made available for shareholders' inspection at the Company 20 days before the date of every annual general meeting. Each shareholder of the Company shall be entitled to obtaining the financial reports mentioned above.

The Company shall deliver or send to each shareholder of overseas listed shares by prepaid mail at the address registered in the register of shareholders the aforesaid financial reports not less than 21 days before the date of every annual general meeting. Subject to the laws, administrative regulations, departmental rules and the relevant requirements of the securities regulatory authorities of the place where the Company's shares are listed, the Company may make announcements (including publication on the Company's website).

Profit Distribution

When distributing each year's after-tax profits, it shall set aside 10% of its profits into its statutory reserve fund. It may not be set aside where the fund has over 50% of its registered capital.

If its statutory reserve fund is not sufficient to make up losses of the previous year, profits of the current year shall be applied to make up losses before allocation is made to the statutory reserve fund pursuant to the above provisions.

After allocation of the statutory reserve fund from after-tax profits, it may, upon a resolution passed at the Shareholders' General Meeting, allocate discretionary reserve fund from after-tax profits.

After the Company has made good its losses and made allocations to its statutory reserve fund, the remaining profits are distributed in proportion to the number of shares held by the shareholders.

If the Shareholders' General Meeting distributes profits to shareholders before the Company has made up for losses and made allocations to the statutory statutory reserve fund in violation of the above provisions, the profits distributed in violation of the provisions must be returned to the Company. Shares held by the Company shall not be entitled to any profit distribution. The capital reserve fund comprises the following:

- (1) any premium above the proceeds from share issuance at nominal value;
- (2) other income required by the financial authority of the State Council to be included in the capital reserve fund.

The premium received through issuance of shares at prices above par value and other income required by the financial department of the State Council to be included as the capital reserve fund shall be accounted for as the capital reserve fund of the Company.

The Company's reserve fund shall be applied to make up losses of the Company, expand its business operations or be converted to increase the registered capital of the Company. However, the capital reserve fund may not be applied to make up the Company's losses. Upon the conversion of statutory reserve fund into capital, the balance of the statutory reserve fund shall not be less than 25% of the registered capital of the Company before such conversion.

The Company may distribute dividends in either or both of the following ways:

- (1) cash;
- (2) shares.

After a resolution of the shareholders' meeting of the Company is made regarding its profit distribution plan, the board of directors must complete the distribution of dividends (or shares) within two months after the shareholders' meeting is held.

The Company shall appoint receiving agents for shareholders of overseas listing shares. The receiving agents shall receive on behalf of such shareholders dividends declared and all other monies owing by the Company in respect of the overseas listing shares, and hold such monies on behalf of such shareholders pending payment to such shareholders.

The receiving agents appointed by the Company shall meet the requirements of the laws or relevant regulations of the security exchange in the place of listing.

The receiving agents appointed on behalf of shareholders of overseas listing shares listed on the Hong Kong Stock Exchange shall be the Company registered as a trust company under the Trustee Ordinance of Hong Kong.

Accounting Firm

The Company shall engage an accounting firm in compliance with the provisions of the Securities Law to audit its accounting statements to audit the Company's annual financial reports and review the Company's other financial reports.

The period of engagement of the Company's accounting firm shall commence at the conclusion of this Annual General Meeting of the Company and end at the conclusion of the next Annual General Meeting of the Company.

The auditing fees payable to the accounting firm shall be subject to the decision of the shareholders' meeting.

The engagement of an accounting firm must be subject to the decision of the shareholders' meeting, and the board of directors may not appoint any accounting firm before the shareholders' meeting makes the decision.

Where the Company dismisses or does not renew the engagement of an accounting firm, the Company shall notify the accounting firm in advance, but when the dismissal of the accounting firm is voted at a shareholders' meeting, the accounting firm shall be allowed to present its opinion.

Merger and Division of the Company

The Company may undergo combination in the form of merger or consolidation.

Where the Company undergoes combination, all parties to the combination shall enter into a combination agreement, and prepare balance sheets and property checklists. The Company shall, within 10 days after making the decision of combination, notify the creditors, and shall make a public announcement on newspapers within 30 days.

Where the Company undergoes division, the property of the Company shall be divided accordingly.

If undergoing division, the Company shall prepare a balance sheet and a property checklist. After making a resolution on division, the Company shall notify creditors within ten days, and publish an announcement on newspapers within 30 days.

When the Company reduces its registered capital, it must prepare a balance sheet and an inventory of assets.

The Company shall notify its creditors within ten days and publish an announcement in newspapers within 30 days after the resolution approving the reduction has been made. The creditors shall have the right to require the Company to repay its debts within 30 days after receiving the notice, or provide corresponding repayment guarantees within 45 days after the announcement if the creditors have not received the notice.

Dissolution and Liquidation of the Company

The Company shall be dissolved and liquidated according to law in any of the following circumstances:

- (1) the term of business stipulated in the Articles of Association has expired or other events of dissolution specified in the Articles of Association have occurred;
- (2) the Shareholders' General Meeting resolves to dissolve the Company;
- (3) dissolution is necessary due to a merger or division of the Company;
- (4) the business license is revoked, or the business is ordered to close down or is revoked;
- (5) where the Company encounters serious difficulties in its operation and management and its continuance shall cause a significant loss to the interest of shareholders, and where this cannot be resolved through other means, shareholders who hold more than 10% of the total shareholders' voting rights of the Company may present a petition to the People's Court for the dissolution of the Company, the People's Court dissolves in accordance with the law.

In the event of (1) above, the Company may carry on its existence by amending its Articles of Association.

Where the Company is dissolved under the provisions of (1), (2), (4), (5) above, a liquidation committee shall be established and the liquidation shall commence within 15 days after the occurrence of an event of dissolution. The liquidation committee shall be composed of the persons determined by the Directors or the Shareholders' General Meeting. If a liquidation committee is not established within the stipulated period to conduct liquidation, the creditors may apply to the People's Court to appoint relevant personnel to form a liquidation committee to conduct liquidation.

The liquidation committee shall exercise the following functions and powers during the liquidation period:

- (1) to sort out the Company's assets and prepare a balance sheet and an inventory of assets respectively;
- (2) to notify the creditors and make announcements;
- (3) to deal with and settle the outstanding business of the Company;
- (4) to pay all outstanding taxes and taxes arising in the course of liquidation;
- (5) to settle claims and debts;
- (6) to deal with the surplus assets of the Company after its debts have been paid off;
- (7) to participation in civil lawsuits on behalf of the Company.

The liquidation committee shall notify creditors within ten days after its establishment and shall make announcements in newspapers within 60 days. A creditor shall lodge his/her claim with the liquidation committee within 30 days after receiving the notice or within 45 days after the date of announcement if he/she did not receive the notice.

When declaring their claims, the creditors shall explain the matters related to their claims and provide supporting materials. The liquidation committee shall register the creditor's rights.

During the period of declaration of claims, the liquidation committee shall not settle any debts to creditors.

Upon liquidation of the Company's properties and the preparation of the balance sheet and inventory of assets, the liquidation committee shall draw up a liquidation plan and submit it to the Shareholders' General Meeting or the competent authority for confirmation.

The remaining assets of the Company after payment of liquidation expenses, wages, social insurance expenses and statutory compensation of employees, outstanding taxes and the Company's debts shall be distributed to shareholders in proportion to their shareholdings.

During the liquidation period, the Company shall continue to exist but shall not carry out any business activities unrelated to the liquidation. The assets of the Company shall not be distributed to the shareholders before the settlements are made in accordance with the above provisions.

The liquidation committee, having thoroughly examined the Company's assets and having prepared a balance sheet and an inventory of assets, discovers that the Company's assets are insufficient to pay its debts in full, it shall apply to the People's Court for a declaration of insolvency in accordance with law.

After the People's Court has declared the Company bankrupt, the liquidation committee shall hand over the affairs of the liquidation to the People's Court.

Upon completion of the liquidation, the liquidation committee shall prepare a liquidation report, shall be submitted to the Shareholders' General Meeting or the competent authority for confirmation. Within 30 days upon confirmation by the Shareholders' General Meeting or the competent authority, the liquidation committee shall submit the aforesaid documents to the Company registration authority, applying for cancellation of the Company's registration and announce the termination of the Company.

Amendments to the Articles of Association

The Company may amend the Articles of Association in accordance with the laws, administrative regulations, the securities regulatory authority at the place where the Company's shares are listing, and the Articles of Association.

The Company shall amend the Articles of Association in any of the following circumstances:

- (1) After the amendment of the Company Law or any other relevant law or administrative regulation, any provisions of these Bylaws are in conflict with the amended law or administrative regulation;
- (2) Any changes of the Company result in inconsistency with the relevant provisions of these Bylaws;
- (3) The shareholders' meeting decides to amend these Bylaws.

The amendments to the Articles of Association, if there is any change relating to the registered particulars of the Company, application shall be made for registration of the changes in accordance with law. The Board of Directors shall amend these Articles of Association in accordance with the resolution of the General Meeting of Shareholders to amend the Articles of Association and the approval of the relevant competent authorities. Amendments to the Articles are information required to be disclosed by laws and regulations and shall be announced in accordance with the provisions.

FURTHER INFORMATION ABOUT THE COMPANY

Incorporation

The Company was established as a limited liability company under the laws of the PRC on October 25, 2017 and was converted into a joint stock company with limited liability on April 7, 2022.

The Company has established a place of business in Hong Kong at Unit 2 LG 1 Mirror Tower 61, Mody Road, Tsim Sha Tsui, Kowloon, Hong Kong. The Company was registered as a non-Hong Kong company in Hong Kong under Part 16 of the Companies Ordinance and the Companies (Non-Hong Kong Companies) Regulation (Chapter 622J of the Laws of Hong Kong) on June 8, 2022, with Ms. Zhang Xiao of 40th Floor, Dah Sing Financial Centre, No. 248 Queen's Road East, Wanchai, Hong Kong appointed as the Hong Kong authorized representative of the Company for acceptance of the service of process and any notices required to be served on the Company in Hong Kong.

As the Company was incorporated in the PRC, its operations are subject to the relevant laws and regulations of the PRC. A summary of the relevant aspects of laws and regulations of the PRC and the Articles of Association is set out in Appendix IV and Appendix V, respectively.

Changes in the Share Capital of the Company

On October 25, 2017, the predecessor of the Company was established as a limited liability company under the laws of the PRC with a registered capital of RMB100,000,000. Major changes to the share capital of the Company are summarized as follows:

On July 28, 2018, the registered capital of the Company was increased from RMB100,000,000 to RMB300,000,000, the increased registered capital of which was contributed by Yongqing Technology and Shanghai Fuqin.

On August 16, 2021, the registered capital of the Company was increased from RMB300,000,000 to RMB1,200,000,000, the increased registered capital of which was contributed by Yongqing Technology, Wenzhou Jingli, Wenzhou Ruili and Wenzhou Qingshan.

On November 22, 2021, the registered capital of the Company was increased from RMB1,200,000,000 to RMB1,463,414,634, the increased registered capital of which was contributed by Yongqing Technology and Wenzhou Zhuorui.

On April 7, 2022, the Company was converted into a joint stock company with limited liability with its total registered capital of RMB1,463,414,634 converted into share capital with an amount of RMB1,463,414,634.

On April 11, 2022, the registered capital of the Company was increased from RMB1,463,414,634 to RMB1,724,603,158, the increased registered capital of which was contributed by Qingdao SAIC, Jiaxing SAIC and Wenzhou Transportation Group.

On June 14, 2022, the registered capital of the Company was increased from RMB1,724,603,158 to RMB1,763,876,299, the increased registered capital of which was contributed by Yongqing Technology.

On August 4, 2022, the registered capital of the Company was increased from RMB1,763,876,299 to RMB2,009,240,027, the increased registered capital of which was contributed by Tianjin Hexie Haihe, Wuhu Wenming, Pingan Investment, CNGR, Wenzhou Chengyuan, Jiaxing Yuzhi, Guangdong Guangxin Private Equity, Wenzhou Zhenxu, CITICS Investment, Guangdong Jiarui, XCMG No. 1 Fund, Jiaxing Rongpu, Wuhan Yunshang, Jiaxing Aohao, Junying Changhong, Mr. Zhang Xiangkang, Huzhou Lianjie, Silver Saddle Fund and Zhejiang University Education Foundation.

On October 25, 2022 the registered capital of the Company was increased from RMB2,009,240,027 to RMB2,160,803,850, the increased registered capital of which was contributed by Foshan Manufacturing Transformation & Development Fund, SCGC, HOPU Orient, Longwan Financial Holdings, Wenzhou Gongchuang, Chuangyi Chengtun, Zhongyuan Hejia, Suzhou NewMargin, Hangzhou Longqi, Guangdong Guangxin Equity Investment, Xiamen Fuxinrui, Qingdao Heaven-Sent, Lishui Xiangxi and 3W Global I.

Save as disclosed above, there has been no alteration in the share capital of the Company within two years immediately preceding the date of this prospectus.

Resolutions Passed by Our Shareholders' General Meetings in Relation to the Global Offering

At the extraordinary general meeting of the Shareholders held on November 11, 2022, the following resolutions, among other things, were duly passed:

- (i) the issue by the Company of H Shares with a nominal value of RMB1.00 each and such H Shares be listed on the Hong Kong Stock Exchange;
- (ii) the number of H shares to be issued shall be up to 25% of the enlarged issued share capital of the Company upon the completion of the Global Offering;
- (iii) subjects to the filing procedure with the CSRC, upon completion of the Global Offering, 9,778,041 Domestic Unlisted Shares in aggregate held by 3W Global I will be converted into H Shares on a one-for-one basis;
- (iv) authorization of the Board or its authorized individual to handle all matters relating to, among other things, the Global Offering, the issue and listing of H Shares on the Hong Kong Stock Exchange; and

(v) subject to the completion of the Global Offering, the conditional adoption of the revised Articles of Association, which shall become effective on the Listing Date.

At the extraordinary general meeting of the Shareholders held on June 9, 2023, the following resolutions, among other things, were duly passed:

- (i) subjects to the filing procedure with the CSRC, upon completion of the Global Offering, 181,529,897 Domestic Unlisted Shares in aggregate held by 23 Shareholders will be converted into H Shares on a one-for-one basis; and
- (ii) the further revision of the Articles of Association, which shall become effective on the Listing Date.

Our Subsidiaries

A summary of the corporate information and the particulars of our subsidiaries are set out in Note 1 to the Accountants' Report as set out in Appendix I.

The following subsidiaries of the Company were incorporated within two years immediately preceding the date of this prospectus:

No.	Name	Place of Incorporation	Date of Incorporation
1	Guangdong REPT	PRC	July 27, 2021
	BATTERO		
2	REPT SAIC	PRC	April 15, 2022
3	Zhejiang Ruiyuan	PRC	June 6, 2022
4	Wenzhou Qianshi	PRC	November 15, 2021
5	Chongqing REPT	PRC	March 1, 2023
	BATTERO		
6	BatteroTech Jiaxing	PRC	April 11, 2023
7	Foshan REPT BATTERO	PRC	October 13, 2023
8	REPT Battero Germany	Germany	November 3, 2023
9	Infinitude Holding	Cayman Islands	November 15, 2023

The following sets out the changes in the registered capital of subsidiaries of our Group within the two years immediately preceding the date of this prospectus:

			Registered Capital	
No.	Name	Change	After Change	Date of Change
1	BatteroTech Shanghai	increased	RMB1,000 million	August 23, 2021
2	BatteroTech Jiashan	increased	RMB600 million	September 2, 2021
		increased	RMB820 million	June 16, 2022
3	Guangdong REPT BATTERO	increased	RMB500 million	June 17, 2022

Save as disclosed above, there has been no alteration in the registered capital of subsidiaries of the Company within two years immediately preceding the date of this prospectus.

So far as is known to any Director or chief executive of the Company, as at the Latest Practicable Date, the following persons are directly or indirectly interested in 10% or more of the issued voting shares of the following subsidiaries of the Company:

				Approximate
				Percentage of
			Amount of	Interest as of the
	Name of		Registered	Latest
No.	Subsidiary	Name of Shareholder	Capital Held	Practicable Date
1	Guangdong REPT BATTERO	Wenzhou Qianshi	RMB100.0 million	20.0%
2	BatteroTech Shanghai	Wenzhou Chenshan	RMB143.0 million	14.3%
3	REPT SAIC	Liuzhou SAIC Technology	RMB528.0 million	44.0%
		Development Co., Ltd.		

FURTHER INFORMATION ABOUT THE BUSINESS

Summary of Material Contract

The Group has entered into the following contract (not being contract entered into in the ordinary course of business) within the two years immediately preceding the date of this prospectus that is or may be material:

(a) the Hong Kong Underwriting Agreement.

Intellectual Property

As at the Latest Practicable Date, the following intellectual property rights are material to the Group's business:

Trademarks

As at the Latest Practicable Date, the Group had registered the following trademarks which are material to its business:

No. Ti	rademark	Class	Registered Owner	Place of Registration	Registration Number	Expiry Date
1.	が は は は は は は は は は は は は は は は は は は は	37	the Company	PRC	31348178	June 6, 2029
2.		9	the Company	PRC	31353778	March 27, 2030
3.	EASY FOR TERA	7	BatteroTech Shanghai	PRC	52711059	August 27, 2031
4.	EASY FOR TERA	9	BatteroTech Shanghai	PRC	52694890	August 20, 2031
5.	EASY FOR TERA	12	BatteroTech Shanghai	PRC	52699601	August 20, 2031
6.	EASY FOR TERA	42	BatteroTech Shanghai	PRC	52699610	August 27, 2031
7.	BATTERO	9	BatteroTech Shanghai	PRC	49206722	July 20, 2032
8.	40	7	BatteroTech Shanghai	PRC	49216683	March 27, 2031

<u>No. 1</u>	[rademark	Class	Registered Owner	Place of Registration	Registration Number	Expiry Date
9.		9	BatteroTech Shanghai	PRC	49204230	March 27, 2031
10.		12	BatteroTech Shanghai	PRC	49223139	March 27, 2031
11.		42	BatteroTech Shanghai	PRC	49198094	March 27, 2031
12.	BATTEROTECH	7	BatteroTech Shanghai	PRC	49222324	June 13, 2031
13.	BATTEROTECH	9	BatteroTech Shanghai	PRC	49205803	June 13, 2031
14.	BATTEROTECH	12	BatteroTech Shanghai	PRC	49214536	June 13, 2031
15.	BATTEROTECH	7	BatteroTech Shanghai	PRC	40909128	July 20, 2030
16.	REPT BATTERO 東海里的 REPT BATTERO 東海里的 REPT 東海里希 BATTERO REPT 東海里希 BATTERO	9, 35, 40, 42	the Company	Hong Kong	305975722	June 3, 2032
17.	瑞浦兰钧	7	the Company	PRC	67743768	April 6, 2033
18.	REPT BATTERO	4	the Company	PRC	66800627	February 27, 2033
19.	REPT BATTERO	6	the Company	PRC	66806688	February 27, 2033
20.	REPT BATTERO	7	the Company	PRC	66797154	February 27, 2033
21.	REPT BATTERO	9	the Company	PRC	66813500	February 27, 2033
22.	REPT BATTERO	12	the Company	PRC	66801767	February 27, 2033
23.	REPT BATTERO	35	the Company	PRC	66795307	February 27, 2033
24.	REPT BATTERO	36	the Company	PRC	66793614	February 27, 2033

<u>No.</u> <u>T</u>	Trademark	Class	Registered Owner	Place of Registration	Registration Number	Expiry Date
25.	REPT BATTERO	37	the Company	PRC	66800922	February 27, 2033
26.	REPT BATTERO	39	the Company	PRC	66795001	February 27, 2033
27.	REPT BATTERO	40	the Company	PRC	66809606	February 27, 2033
28.	REPT BATTERO	42	the Company	PRC	66805079	February 27, 2033
29.	REPT BATTERO	9	the Company	the UK	WO000000 1715845	October 7, 2032
30.	REPT BATTERO	35	the Company	the UK	WO000000 1715845	October 7, 2032
31.	REPT BATTERO	40	the Company	the UK	WO000000 1715845	October 7, 2032
32.	REPT BATTERO	42	the Company	the UK	WO000000 1715845	October 7, 2032
33.	REPT BATTERO	9	the Company	Australia	2338468	October 7, 2032
34.	REPT BATTERO	35	the Company	Australia	2338468	October 7, 2032
35.	REPT BATTERO	40	the Company	Australia	2338468	October 7, 2032
36.	REPT BATTERO	42	the Company	Australia	2338468	October 7, 2032
37.	问顶	9	the Company	PRC	66790646	May 13, 2033
38.	REPT	4	the Company	PRC	67734642	April 6, 2033
39.	REPT	6	the Company	PRC	67725429	April 6, 2033
40.	REPT	12	the Company	PRC	67727978	April 6, 2033
41.	REPT	35	the Company	PRC	67734628	April 6, 2033
42.	REPT	36	the Company	PRC	67725423	April 6, 2033
43.	REPT	39	the Company	PRC	67750653	April 6, 2033
44.	瑞浦兰钧	4	the Company	PRC	64751595	November 13, 2032

No. Tra	demark	Class	Registered Owner	Place of Registration	Registration Number	Expiry Date
4.7		6	d	DD C	(4725000	N 1 12
45.	瑞浦兰钧	6	the Company	PRC	64735008	November 13, 2032
46.	瑞浦兰钧	9	the Company	PRC	64734970	November 13, 2032
47.	瑞浦兰钧	12	the Company	PRC	64751617	November 13, 2032
48.	瑞浦兰钧	35	the Company	PRC	64733450	November 13, 2032
49.	瑞浦兰钧	36	the Company	PRC	64729911	November 13, 2032
50.	瑞浦兰钧	37	the Company	PRC	64724312	November 13, 2032
51.	瑞浦兰钧	39	the Company	PRC	64734982	November 13, 2032
52.	瑞浦兰钧	40	the Company	PRC	64740631	November 13, 2032
53.	瑞浦兰钧	42	the Company	PRC	64747795	November 13, 2032
54.	CEPT BATTERC	4	the Company	PRC	66800627	February 27, 2033
55.	REPT BATTERO	6	the Company	PRC	64800601	November 6, 2032
56.	REPT BATTERO	9	the Company	PRC	66813500	February 27, 2033
57.	CISSTTAB TSSS	12	the Company	PRC	66801767	February 27, 2033
58.	COPORTAGE TRANS	35	the Company	PRC	66795307	February 27, 2033
59.	REPT BATTERO	36	the Company	PRC	64817215	November 6, 2032
60.	REPT BATTERO	37	the Company	PRC	64818010	November 13, 2032
61.	REPT BATTERO	39	the Company	PRC	64807397	November 6, 2032
62.		40	the Company	PRC	66809606	February 27, 2033
63.		42	the Company	PRC	66805079	February 27, 2033
64.	REPT	4	the Company	PRC	64877292	November 20, 2032

No. Tra	demark	Class	Registered Owner	Place of Registration	Registration Number	Expiry Date
65.	REPT	6	the Company	PRC	64855631	November 13, 2032
66.	REPT	9	the Company	PRC	64870945	January 26, 2033
67.	R=PT	12	the Company	PRC	64878572	November 20, 2032
68.	R=PT	36	the Company	PRC	64855622	November 13, 2032
69.	R=PT	37	the Company	PRC	64866658	January 26, 2033
70.	R=PT	39	the Company	PRC	64877236	November 20, 2032
71.	R=PT	40	the Company	PRC	64878549	January 19, 2033
72.	REPT	42	the Company	PRC	64855036	January 26, 2033
73.	兰钧	9	BatteroTech Shanghai	PRC	65016128	November 13, 2032
74.	兰钧	12	BatteroTech Shanghai	PRC	65039837	November 13, 2032
75.	兰钧	7	BatteroTech Shanghai	PRC	65039828	November 13, 2032
76.	兰钧	42	BatteroTech Shanghai	PRC	65025100	November 13, 2032
77.	REPT BATTERO	9	the Company	European Union	1715845	July 23, 2033
78.	REPT BATTERO	35	the Company	European Union	1715845	July 23, 2033
79.	REPT BATTERO	40	the Company	European Union	1715845	July 23, 2033
80.	REPT BATTERO	42	the Company	European Union	1715845	July 23, 2033
81.	REPT BATTERO	9	the Company	Taiwan	2319365	August 31, 2033
82.	REPT BATTERO	35	the Company	Taiwan	2319365	August 31, 2033
83.	REPT BATTERO	40	the Company	Taiwan	2319365	August 31, 2033
84.	REPT BATTERO	42	the Company	Taiwan	2319365	August 31, 2033

No. Tr	ademark	Class	Registered Owner	Place of Registration	Registration Number	Expiry Date
85.	REPT BATTERO	9	the Company	Philippines	1715845	September 27, 2033
86.	REPT BATTERO	35	the Company	Philippines	1715845	September 27, 2033
87.	REPT BATTERO	40	the Company	Philippines	1715845	September 27, 2033
88.	REPT BATTERO	42	the Company	Philippines	1715845	September 27, 2033
89.	问顶	40	the Company	PRC	68216624	July 20, 2033
90.	问顶芯	40	the Company	PRC	68219292	July 20, 2033
91.	⋜≣РТ	9	the Company	PRC	67637524	July 27, 2033
92.	⋜≣РТ	40	the Company	PRC	67645966	June 27, 2033
93.	瑞浦能源	9	the Company	PRC	67712489	August 20, 2033
94.	瑞浦能源	35	the Company	PRC	67705661	July 6, 2033
95.	REPT	40	the Company	PRC	67750693	July 20, 2033
96.	REPT	9	the Company	Australia	2359361	August 13, 2033
97.	REPT	35	the Company	Australia	2359361	August 13, 2033
98.	REPT	40	the Company	Australia	2359361	August 13, 2033
99.	REPT	42	the Company	Australia	2359361	August 13, 2033
100.	REPT	9	the Company	the UK	1731664	August 14, 2033
101.	REPT	35	the Company	the UK	1731664	August 14, 2033
102.	REPT	40	the Company	the UK	1731664	August 14, 2033
103.	REPT	42	the Company	the UK	1731664	August 14, 2033

No. Tr	ademark	Class	Registered Owner	Place of Registration	Registration Number	Expiry Date
104.	Wending	9	the Company	the UK	UK000038 91951	September 5, 2033
105.	Wending	9	the Company	European Union	18851919	July 4, 2033
106.	REPT	9	the Company	European Union	18841431	July 28, 2033
107.	REPT	35	the Company	European Union	18841431	July 28, 2033
108.	REPT	40	the Company	European Union	18841431	July 28, 2033
109.	REPT	42	the Company	European Union	18841431	July 28, 2033
110.	Wending	9	the Company	Australia	2344983	March 27, 2033
111.	REPT BATTERO	9	the Company	Taiwan	111073945	August 31, 2033
112.	REPT BATTERO	35	the Company	Taiwan	111073945	August 31, 2033
113.	REPT BATTERO	40	the Company	Taiwan	111073945	August 31, 2033
114.	REPT BATTERO	42	the Company	Taiwan	111073945	August 31, 2033
115.	瑞浦兰钧	9	the Company	PRC	71023487	October 27, 2033
116.	瑞浦兰钧	40	the Company	PRC	71019792	October 27, 2033
117.	瑞浦兰钧	42	the Company	PRC	71016421	October 27, 2033

Domain Names

As at the Latest Practicable Date, the Group had registered the following domain name which are material to its business:

No.	Domain Name	Registered Owner	Expiry Date	
1.	www.chinarept.com	the Company	October 18, 2028	

Patents

As at the Latest Practicable Date, the Group had registered the following patents which are material to its business:

No	Patent Name	Type	Patent Holder	Jurisdiction of Registration	Patent Number	Date of Application	Expiry Date
1.	Cell of Coiled Lithium-ion Battery (一種捲繞式鋰離子 電池的電芯)	Invention	the Company and REPT Qingchuang	PRC	ZL2018108062131	July 20, 2018	July 19, 2038
2.	Electrode and Cell for Coiled Lithium-ion Battery (一種用於 捲繞式鋰離子電池 的極片及電芯)	Invention	the Company and REPT Qingchuang	PRC	ZL2018108061853	July 20, 2018	July 19, 2038
3.	Current Control Method Based on Battery Load State (一種基於電池負載 狀態的電流控制方 法)	Invention	the Company and REPT Qingchuang	PRC	ZL201811417204X	November 26, 2018	November 25, 2038
4.	Method for Adjusting the Alignment of the Pole Lugs, Coiled Cell of Power Battery and Preparation Method (一種調整極耳對齊度的方法、動力電池卷芯及製備方法)	Invention	the Company	PRC	ZL2019108649060	September 9, 2019	September 8, 2039

No	Patent Name	Type	Patent Holder	Jurisdiction of Registration	Patent Number	Date of Application	Expiry Date
5.	Method and System for Detecting the Decay Degree of Secondary Storage Battery and Series Module (一種檢測 二次蓄電池及串聯模塊衰減程度的方法及系統)	Invention	the Company and REPT Qingchuang	PRC	ZL2020101046949	February 20, 2020	February 19, 2040
6.	Storage Battery Regulation Method, Electronic Device and Storage Medium (一種蓄電 池的調控方法、電 子設備和存儲介質)	Invention	the Company and REPT Qingchuang	PRC	ZL202010402466X	May 13, 2020	May 12, 2030
7.	Lithium-ion Battery Capacity Prediction Method and System (鋰離子電池容量預 測方法及系統)	Invention	the Company and REPT Qingchuang	PRC	ZL2020112266726	November 6, 2020	November 5, 2030
8.	Preparation of Silicon Composite Material and Anode Electrode Containing it (一種硅複合材料的 製備及含其的負極 片)	Invention	the Company and REPT Qingchuang	PRC	ZL2020115471864	December 24, 2020	December 23, 2040
9.	Method for Improving Reliability of Power Battery Pole Lug Welding (提高動力 電池極耳焊接可靠 性的方法)	Invention	the Company and REPT Qingchuang	PRC	ZL2021100449434	January 13, 2021	January 12, 2041
10.	Safety-type Lithium- ion Battery and its Preparation Method (一種安全型鋰離子 電池及其製備方法)	Invention	the Company and REPT Qingchuang	PRC	ZL2021101145830	January 28, 2021	January 27, 2041

No	Patent Name	<u>Type</u>	Patent Holder	Jurisdiction of Registration	Patent Number	Date of Application	Expiry Date
11.	Method of Dry Preparation of Lithium Replenishment Anode Electrode for Lithium Battery (一種乾法製備鋰電 池補鋰負極片的方 法)	Invention	the Company and REPT Qingchuang	PRC	ZL2021106635766	June 16, 2021	June 15, 2041
12.	Method of Radiation Lithium Replenishment and Electrode, Coiled Cell and Battery Included therein (一種輻射補鋰的方 法及其包括的電 極、卷芯和電池)	Invention	the Company and REPT Qingchuang	PRC	ZL2021106827713	June 21, 2021	June 20, 2041
13.	Pomegranate-type Silicon-based Anode Material and its Preparation Method (一種類石 榴型硅基負極材料 及其製備方法)	Invention	the Company and REPT Qingchuang	PRC	ZL2021110001655	August 30, 2021	August 29, 2041
14.	Battery Box and its Heat Dissipation Method (一種電池 箱及其散熱方法)	Invention	the Company and REPT Qingchuang	PRC	ZL2021115589610	December 20, 2021	December 19, 2041

No	Patent Name	Type	Patent Holder	Jurisdiction of Registration	Patent Number	Date of Application	Expiry Date
15.	Low Cobalt Ternary Cathode Material for Lithium-ion Battery and its Preparation Method, Cathode Electrode of Lithium-ion Battery and Lithium-ion Battery (一種鋰離子電池用 低鈷三元正極材料 及其製備方法、鋰 離子電池正極極片 和鋰離子電池)	Invention	the Company and REPT Qingchuang	PRC	ZL2022100890347	January 26, 2022	January 25, 2042
16.	Lithium Replenishment Isolation Film and its Preparation Method, Cell Containing Lithium Replenishment Isolation Film and its Preparation Method (補鋰隔離 膜及其製備方法、 含補鋰隔離膜的電 芯及其製備方法)	Invention	REPT Qingchuang	PRC	ZL2022101351669	February 15, 2022	February 14, 2042
17.	Method of Secondary Liquid Injection for High Power Lithium-ion Power Battery (高功率型 鋰離子動力電池的 二次注液的方法)	Invention	the Company and REPT Qingchuang	PRC	ZL2022102497761	March 15, 2022	March 14, 2042

No	Patent Name	Type	Patent Holder	Jurisdiction of Registration	Patent Number	Date of Application	Expiry Date
18.	Current Collector, Electrode and Lithium-ion Battery with Pore-Making Function Coating (一種具有造孔功能 塗層的集流體、極 片以及鋰離子電池)	Invention	the Company and REPT Qingchuang	PRC	ZL2022103771439	April 12, 2022	April 11, 2042
19.	Welding Method of Secondary Battery Pole Lugs and its Battery (一種二次 電池極耳的焊接方 法及其電池)	Invention	the Company	PRC	ZL2022104663022	April 29, 2022	April 28, 2042
20.	High-safety Ternary Cathode Material (一種高安全性的三 元正極材料)	Invention	the Company and REPT Qingchuang	PRC	ZL2022105414421	May 19, 2022	May 18, 2042
21.	Electrode and Cell for Coiled Lithium-ion Battery and its Preparation Method (巻回型リチウムイオン電池の電極シート及び電池セル並びにその製造方法)	Invention	the Company	Japan	JP7132672B2	February 28, 2019	February 27, 2039
22.	Electrode Plate and Battery Cell of Wound Lithium-Ion Battery and Method for Manufacturing Same	Invention	the Company	U.S.	US11322807B2	February 28, 2019	February 27, 2039
23.	Secondary Battery (二次電池)	Utility Model	REPT Qingchuang	PRC	ZL2021227726332	November 12, 2021	November 11, 2031
24.	Battery Module and its Battery Pack (電 池模組及其電池包)	Utility Model	the Company and REPT Qingchuang	PRC	ZL202121612263X	July 15, 2021	July 14, 2031

<u>No</u>	Patent Name	Type	Patent Holder	Jurisdiction of Registration	Patent Number	Date of Application	Expiry Date
25.	Battery Pack Based on Square-case Coiled Cell (基於方 殼捲繞電芯的電池 包)	Utility Model	the Company and REPT Qingchuang	PRC	ZL2021216906539	July 23, 2021	July 22, 2031
26.	Electrode, Cell and Lithium-ion Battery for Coiled Lithium- ion Battery (一種用 於捲繞式鋰離子電 池的極片、電芯及 鋰離子電池)	Utility Model	the Company and REPT Qingchuang	PRC	ZL2018211555820	July 20, 2018	July 19, 2028
27.	Lithium-ion Battery Top Cover and Lithium-ion Battery (一種鋰離子電池頂 蓋及鋰離子電池)	Utility Model	the Company and REPT Qingchuang	PRC	ZL2019223445559	December 24, 2019	December 23, 2029
28.	Power Battery Top Cover and Power Battery (動力電池 頂蓋及動力電池)	Utility Model	the Company	PRC	ZL2020214380929	July 21, 2020	July 20, 2030
29.	Electrode and Cell of Coiled Lithium-ion Battery (一種捲繞 式鋰離子電池的極 片及電芯)	Utility Model	the Company and REPT Qingchuang	PRC	ZL2018211613614	July 23, 2018	July 22, 2028
30.	High-integrity Box- type Energy Storage Battery System (一種高集成度箱式 儲能電池系統)	Utility Model	the Company and REPT Qingchuang	PRC	ZL2018215425794	September 20, 2018	September 19, 2028
31.	High-safety Energy Storage Battery System (一種高安全 性儲能電池系統)	Utility Model	the Company and REPT Qingchuang	PRC	ZL2018216424958	October 10, 2018	October 9, 2028

No	Patent Name	Type	Patent Holder	Jurisdiction of Registration	Patent Number	Date of Application	Expiry Date
32.	Power Battery Top Cover and Power Battery with Liquid Injection through- hole Seal Protection Structure (具有注液 通孔密封件保護結 構的動力電池頂蓋 及動力電池)	Utility Model	the Company and REPT Qingchuang	PRC	ZL2019205131958	April 16, 2019	April 15, 2029
33.	Power Battery Top Cover and Power Battery with Pole Liquid Injection through-hole Structure (具有極柱 注液通孔結構的動 力電池頂蓋及動力 電池)	Utility Model	the Company and REPT Qingchuang	PRC	ZL2019205132024	April 16, 2019	April 15, 2029
34.	New Type of Battery Cell (一種新型電池 電芯)	Utility Model	the Company and REPT Qingchuang	PRC	ZL2019214231103	August 29, 2019	August 28, 2029
35.	Power Battery Top Cover, Adapter Sheet and Power Battery (動力電池 頂蓋、轉接片及動 力電池)	Utility Model	the Company and REPT Qingchuang	PRC	ZL201922346021X	December 24, 2019	December 23, 2029
36.	Anti-collision Block Structure of High- voltage Cathode and Anode Terminals of Battery Pack (一種 電池包高壓正負極 端子的防撞塊結構)	Utility Model	the Company and REPT Qingchuang	PRC	ZL2020233029660	December 30, 2020	December 29, 2030
37.	Integrated Liquid Cooling Battery Case Tray (集成式 液冷電池箱體託盤)	Utility Model	the Company and REPT Qingchuang	PRC	ZL2021206150192	March 25, 2021	March 24, 2031

No	Patent Name	Type	Patent Holder	Jurisdiction of Registration	Patent Number	Date of Application	Expiry Date
38.	Battery Module Outer Frame and Battery Module (電池模組 外框和電池模組)	Utility Model	the Company and REPT Qingchuang	PRC	ZL2021206709820	April 1, 2021	March 31, 2031
39.	Air-cooling Mechanism for Battery Pack Heat Dissipation (一種用 於電池包散熱的風 冷機構)	Utility Model	REPT Qingchuang	PRC	ZL2021228153535	November 17, 2021	November 16, 2031
40.	Battery Case and Battery Pack of Integrated Cooling System (一種集成冷 卻系統的電池箱體 及電池包)	Utility Model	REPT Qingchuang	PRC	ZL2021233749914	December 29, 2021	December 28, 2031
41.	Easy-to-stack Multi- row Battery Module (一種易於堆疊的多 排電池模組)	Utility Model	the Company and REPT Qingchuang	PRC	ZL2021225286342	October 20, 2021	October 19, 2031
42.	Battery Module and Electrical Equipment (電池模 組和電氣設備)	Utility Model	the Company	PRC	ZL2022211980520	May 17, 2022	May 16, 2032
43.	Sealing Component for Battery Liquid Injection Hole and Secondary Battery (一種電池注液孔密 封組件及二次電池)	Utility Model	REPT Qingchuang	PRC	ZL2021229095147	November 25, 2021	November 24, 2031
44.	Power Battery Top Cover and Power Battery (動力電池 頂蓋以及動力電池)	Utility Model	REPT Qingchuang	PRC	ZL2021232133892	December 20, 2021	December 19, 2031
45.	Secondary Battery and its Current Collector (二次電池 及其集流片)	Utility Model	the Company and REPT Qingchuang	PRC	ZL2022204561556	February 28, 2022	February 27, 2032

No	Patent Name	Туре	Patent Holder	Jurisdiction of Registration	Patent Number	Date of Application	Expiry Date
46.	Holder for Electrode Pole Pieces (一種電 池極片支架)	Invention	BatteroTech Shanghai	PRC	ZL2019101044955	February 1, 2019	January 31, 2039
47.	Secondary Batter, Top Cover Assembly and the Assembly Method (二次電 池、頂蓋組件及其 裝配方法)	Invention	BatteroTech Shanghai	PRC	ZL2020110898986	October 13, 2020	October 12, 2040
48.	Lithium-ion Square Modules and Electric Vehicles (鋰離子方形模組和 電動車輛)	Invention	BatteroTech Shanghai	PRC	ZL202011107382X	October 16, 2020	October 15, 2040
49.	Composite Substrates and Their Preparation Methods, Batteries and Electric Vehicles (複合基材 及其製備方法、電 池和電動車輛)	Invention	BatteroTech Shanghai	PRC	ZL2020111330829	October 21, 2020	October 20, 2040
50.	Composite Substrates, Composite Substrate Preparation Methods, Batteries and Electric Vehicles (複合基 材、複合基材製備 方法、電池和電動 車輛)	Invention	BatteroTech Shanghai	PRC	ZL2020112635788	November 12, 2020	November 11, 2040
51.	Embossing Device (一種壓花裝置)	Invention	BatteroTech Shanghai	PRC	ZL2021214491574	June 28, 2021	June 27, 2041
52.	Lithium-ion Batteries and Electric Vehicles (鋰離子電 池和電動汽車)	Utility Model	BatteroTech Shanghai	PRC	ZL2020211446197	June 18, 2020	June 17, 2040
53.	Cells and Batteries (電芯和電池)	Utility Model	BatteroTech Shanghai	PRC	ZL2020211773803	June 22, 2020	June 21, 2040

No	Patent Name	Type	Patent Holder	Jurisdiction of Registration	Patent Number	Date of Application	Expiry Date
54.	Cell Structure and Electric Vehicles (電芯結構和電動車 輛)	Utility Model	BatteroTech Shanghai	PRC	ZL2020218202598	August 26, 2020	August 25, 2040
55.	Cell Structure, Traction Battery and Electric Vehicles (電芯結 構、動力電池和電 動車輛)	Utility Model	BatteroTech Shanghai	PRC	ZL2020218842950	September 1, 2020	August 31, 2040
56.	Energy Storage Modules and Electric Vehicles (儲能模組和電動車 輛)	Utility Model	BatteroTech Shanghai	PRC	ZL2020223792082	October 22, 2020	October 21, 2040
57.	Secondary Batteries and Electric Vehicles (二次電池 及電動車輛)	Utility Model	BatteroTech Shanghai	PRC	ZL2020225259641	November 4, 2020	November 3, 2040
58.	New Explosion-proof Valve Structure for Secondary Battery (一種二次電池新型 防爆閥結構)	Utility Model	BatteroTech Shanghai	PRC	ZL2020226694768	November 17, 2020	November 16, 2040
59.	Top Cover Structure and Battery (頂蓋結 構及電池)	Utility Model	BatteroTech Shanghai	PRC	ZL2020230436025	December 16, 2020	December 15, 2040
60.	Bare Cell Structure, Battery Module and Automotive (裸電芯 結構、電池模組和 汽車)	Utility Model	BatteroTech Shanghai	PRC	ZL2020229890515	December 11, 2020	December 10, 2040
61.	Cell Structure, Secondary Battery and Automotive (電 芯結構、二次電池 和汽車)	Utility Model	BatteroTech Shanghai	PRC	ZL202022989824X	December 11, 2020	December 10, 2040
62.	Hot-swap Structure and Battery (熱換結 構與電池)	Utility Model	BatteroTech Shanghai	PRC	ZL2020231461058	December 23, 2020	December 22, 2040

<u>No</u>	Patent Name	Туре	Patent Holder	Jurisdiction of Registration	Patent Number	Date of Application	Expiry Date
63.	Self-heating Battery and Battery Pack (自加熱電池及電池 包)	Utility Model	BatteroTech Shanghai	PRC	ZL2021204570781	March 2, 2021	March 1, 2041
64.	Secondary Battery with Positioning Side Plate Structure (一種二次電池帶定 位側板結構)	Utility Model	BatteroTech Shanghai	PRC	ZL2021204884789	March 8, 2021	March 7, 2041
65.	Top Cover Structure and Secondary Battery (頂蓋結構 和二次電池)	Utility Model	BatteroTech Shanghai	PRC	ZL2021234394539	December 31, 2021	December 30, 2041
66.	Secondary Battery and Battery Module (一 種二次電池及電池 模組)	Utility Model	BatteroTech Shanghai	PRC	ZL2021234398667	December 31, 2021	December 30, 2041
67.	Tab-top-cover Connection Structure and Secondary Battery (一種極耳與頂蓋連接結構及二次電池)	Utility Model	BatteroTech Shanghai	PRC	ZL2021234390275	December 31, 2021	December 30, 2041
68.	Secondary Battery Explosion-proof Valve Cover Insulated Plastic (一種二次電池防爆 閥罩蓋絕緣塑膠)	Utility Model	BatteroTech Shanghai	PRC	ZL2021234383801	December 31, 2021	December 30, 2041
69.	Double Cooling Battery Pack Structure, Battery Cooling System and Vehicles (雙層冷卻 電池包結構、電池 冷卻系統及車輛)	Utility Model	BatteroTech Shanghai	PRC	ZL2022203580117	February 22, 2022	February 21, 2042
70.	On-board Equipment and Vehicles (車載 設備和車輛)	Utility Model	BatteroTech Shanghai	PRC	ZL2022202504883	January 28, 2022	January 27, 2042

No_	Patent Name	Type	Patent Holder	Jurisdiction of Registration	Patent Number	Date of Application	Expiry Date
71.	Hybrid Power Battery Module and Battery Pack (混裝動力電池 模組及電池包)	Utility Model	BatteroTech Shanghai	PRC	ZL2022202349905	January 27, 2022	January 26, 2042
72.	Battery Modules (電 池模組)	Utility Model	BatteroTech Shanghai	PRC	ZL2022212238665	May 19, 2022	May 18, 2042
73.	Liquid-cooling Battery Pack Temperature Sampling Method (一種液冷電池包溫 度採樣方式)	Utility Model	BatteroTech Shanghai	PRC	ZL2022217905684	July 11, 2022	July 10, 2042
74.	Lithium-ion Batteries and Protection Methods to Improve the Safety Performance of Lithium-ion Batteries (鋰離子電池及提高鋰離子電池安全性能的防護方法)	Invention	REPT Qingchuang and REPT Energy	PRC	ZL2021100422060	January 13, 2021	January 12, 2041
75.	Square Lithium-ion Battery (一種方形 鋰離子電池)	Invention	REPT Qingchuang	PRC	ZL2021115647955	December 20, 2021	December 19, 2041
76.	,	Invention	the Company	PRC	ZL202210462529X	April 29, 2022	April 28, 2042
77.	Ternary Cathode Material and Applications (一種 三元正極材料和應 用)	Invention	REPT Qingchuang	PRC	ZL202210590035X	May 26, 2022	May 25, 2042
78.	Secondary Batter (二次電池)	Invention	the Company	PRC	ZL2022114036516	November 10, 2022	November 9, 2042

No	Patent Name	Туре	Patent Holder	Jurisdiction of Registration	Patent Number	Date of Application	Expiry Date
		<u>-7 F - </u>					
79.	Adapter Sheet of Secondary Batter (二次電池的轉接片)	Invention	the Company	PRC	ZL2022114028115	November 10, 2022	November 9, 2042
80.	Fault Self-diagnosis System, Method and Energy Storage system for High Voltage Interlock Circuits (高壓互鎖 回路的故障自診斷 系統、方法和儲能	Invention	the Company	PRC	ZL202211506811X	November 29, 2022	November 28, 2042
81.	Welding Method of Secondary Battery and the Battery (一種二次電池的焊接方法及其電池)	Invention	the Company	PRC	ZL202211507692X	November 29, 2022	November 28, 2042
82.	Preparation Method of in situ Polymerized Semi-solid State Battery (一種原位 聚合半固態電池的 製備方法)	Invention	the Company	PRC	ZL2022115059248	November 29, 2022	November 28, 2042
83.	Battery Cell, Battery and Power-using Devices (電池電 芯、電池及用電裝 置)	Invention	the Company	PRC	ZL2022115079152	November 29, 2022	November 28, 2042
84.	Welding Method of Battery and the Battery (一種電池 的焊接方法及其電 池)	Invention	the Company	PRC	ZL2022115076756	November 29, 2022	November 28, 2042
85.	A Silicon Negative Electrode Material and its Preparation Method and Application (一種硅 負極材料及其製備 方法和應用)	Invention	the Company	PRC	ZL2022115065997	November 29, 2022	November 28, 2042

			Patent	Jurisdiction of		Date of	
No	Patent Name	Type	<u>Holder</u>	Registration	Patent Number	Application	Expiry Date
86.	Battery Cell, Secondary Battery and Welding Method of Secondary Battery (一種電池電芯、二 次電池及二次電池 的焊接方法)	Invention	the Company	PRC	ZL2022115076915	November 29, 2022	November 28, 2042
87.	Secondary Batter (一種二次電池)	Utility Model	the Company	PRC	ZL2022216839295	June 30, 2022	June 29, 2032
88.	Secondary Battery Assembly Components and Secondary Battery (用於二次電池的裝配組件和二次電池)	Utility Model	the Company and REPT Qingchuang	PRC	ZL2022230001304	November 10, 2022	November 9, 2032
89.	Insulation Gaskets for Secondary Batter (二次電池的絕緣墊 片)	Utility Model	the Company and REPT Qingchuang	PRC	ZL2022229950553	November 10, 2022	November 9, 2032
90.	Secondary Batter (二次電池)	Utility Model	the Company and REPT Qingchuang	PRC	ZL202222987617X	November 10, 2022	November 9, 2032
91.	Top Cover of Secondary Batter and Secondary Batter (二次電池的頂蓋組 件和二次電池)	Utility Model	the Company and REPT Qingchuang	PRC	ZL2022232718928	December 6, 2022	December 5, 2032
92.	Online Calibration Method, System, Equipment and Medium for Electronic Control Units (適用於電子 控制單元的在線標 定方法、系統、設 備及介質)	Invention	the Company	PRC	ZL2021105674975	May 24, 2021	May 23, 2041

No	Patent Name	Type	Patent Holder	Jurisdiction of Registration	Patent Number	Date of Application	Expiry Date
93.	Secondary Battery Component and Secondary Battery (一種二次電池組件 及二次電池)	Utility Model	REPT Qingchuang	PRC	ZL2022212793216	May 25, 2022	May 24, 2032
94.	Top Cover Structure for Secondary Battery and Secondary Battery (用於二次電池的頂蓋結構及二次電池)	Utility Model	REPT Qingchuang	PRC	ZL2022204366888	March 1, 2022	May 24, 2032
95.	Energy Storage System with Backup Fire Fighting Device (一種具有備用消防 裝置的儲能系統)	Utility Model	the Company	PRC	ZL2022215974425	June 23, 2022	June 22, 2032
96.	Integrated Liquid Cooling Plate and Battery Pack (一種集成液冷板及 一種電池包)	Utility Model	REPT Qingchuang	PRC	ZL2022214510762	June 10, 2022	June 9, 2032
97.	Three-side Liquid Cooling Structure for Battery Module and Battery Module (用於電池模組的三 面液冷結構及電池 模組)	Utility Model	the Company and REPT Qingchuang	PRC	ZL2022211821365	May 17, 2022	May 16, 2032
98.	Secondary Battery Assembly Structure and Secondary Battery (一種二次 電池裝配結構和二 次電池)	Utility Model	REPT Qingchuang	PRC	ZL2022212951633	May 25, 2022	May 24, 2032
99.	Winding Coiled Cell and Battery (一種捲 繞型卷芯及電池)	Utility Model	BatteroTech Shanghai	PRC	2022202340332	January 28, 2022	January 27, 2032

<u>No</u>	Patent Name	Type	Patent Holder	Jurisdiction of Registration	Patent Number	Date of Application	Expiry Date
100.	Coiled Cell and Battery (一種捲芯 及電池)	Utility Model	BatteroTech Shanghai	PRC	2022200701158	January 12, 2022	January 11, 2032
101.	Battery Case (一種電池箱體)	Utility Model	BatteroTech Shanghai	PRC	2022216493850	June 28, 2022	June 27, 2032
102.	Battery Pack (一種電池包)	Utility Model	BatteroTech Shanghai	PRC	2022217940372	July 12, 2022	July 11, 2032
103.	Battery Module and Battery Pack (電池模組和電池包)	Utility Model	BatteroTech Shanghai	PRC	2022225000763	September 21, 2022	September 20, 2032
104.	New Type of Power Battery Insulation Mat (一種新型動力 電池隔熱墊)	Utility Model	BatteroTech Shanghai	PRC	202222354169X	September 5, 2022	September 4, 2032
105.	Module Method for New Type of Power Battery Cell (一種新型動力電池 電芯成組方式)	Utility Model	BatteroTech Shanghai	PRC	2022223359358	September 2, 2022	September 1, 2032
106.	A Stepped Charging Method and Charging Device and its Use (一種階 梯式充電方法與充 電裝置及其用途)	Invention	REPT Qingchuang	PRC	ZL2021114496638	November 30, 2021	November 29, 2041
107.	Method and System for Online Detection of Battery Abnormality Based on Big Data (基於大數據的在線檢測電池異常的方法及系統)	Invention	REPT Qingchuang	PRC	ZL202111444679X	November 30, 2021	November 29, 2041
108.	A Lithium Iron Phosphate Secondary Battery (一種磷酸鐵鋰二次 電池)	Invention	REPT Qingchuang	PRC	ZL202111519175X	December 13, 2021	December 12, 2041

No	Patent Name	Type	Patent Holder	Jurisdiction of Registration	Patent Number	Date of Application	Expiry Date
109.	A Ternary Lithium- Ion Secondary Battery (一種三元 鋰離子二次電池)	Invention	REPT Qingchuang	PRC	ZL2021115216386	December 13, 2021	December 12, 2041
110.	A Voltage Measurement Circuit (一種電壓測量電路)	Invention	REPT Qingchuang	PRC	ZL2021115647476	December 20, 2021	December 19, 2041
111.	A Positive Electrode Material and its Stability Determination Method and Use (一種正極材料及其 穩定性的判定方法 和用途)	Invention	REPT Qingchuang	PRC	ZL2021115882442	December 23, 2021	December 22, 2041
112.	A Ternary Cathode Material Having a Double Oxide Surface Coating and a Preparation Method thereof, Cathode Wafers and Lithium Ion Batteries (一種具有 雙氧化物表面塗層 的三元正極材料及 其製備方法、正極 片及鋰離子電池)	Invention	REPT Qingchuang	PRC	ZL2022101699906	February 23, 2022	February 22, 2042
113.	A Multi-Stage Roller Edge Leveling Mechanism (一種 多級滾輪輥邊展平 機構)	Invention	REPT Qingchuang	PRC	ZL2022104310707	April 22, 2022	April 21, 2042
114.	A Gel Electrolyte and a Battery Comprising it (一種 凝膠電解質及包含 其的電池)	Invention	the Company and REPT Qingchuang	PRC	ZL2023104099532	April 18, 2023	April 17, 2043

			Patent	Jurisdiction of		Date of	
No	Patent Name	Type	Holder	Registration	Patent Number	Application	Expiry Date
115.	Management Methods and Management Systems for Secondary Batteries (二次電池的管理方 法和管理系統)	Invention	the Company and REPT Qingchuang	PRC	ZL2023106520668	June 2, 2023	June 1, 2043
116.	A Secondary Battery Cathode Material, Secondary Battery Cathode Pole Piece and Secondary Battery (一種二次 電池正極材料、二 次電池正極極片及 二次電池)	Invention	the Company and REPT Qingchuang	PRC	ZL202310647480X	June 2, 2023	June 1, 2043
117.	A Composite Fluid Collector and its Preparation Method, Electrode Sheet and Battery (一種複合 集流體及其製備方 法、電極片及電池)	Invention	the Company and REPT Qingchuang	PRC	ZL202310659854X	June 6, 2023	June 5, 2043
118.	Energy Storage Devices (儲能裝置)	Invention	REPT Qingchuang	PRC	ZL2023107973059	July 3, 2023	July 2, 2043
119.	A Rapid Determination Method of Lithium Iron Phosphate Battery Cycle Life (一種磷酸鐵鋰電池 循環壽命的快速判 定方法)	Invention	the Company	Hong Kong	HK40075371	November 29, 2022	April 28, 2042
120.	Adapter Tabs for Secondary Batteries (二次電池的轉接片)	Invention	the Company	Hong Kong	HK40077991	January 18, 2023	November 9, 2042
121.	A Welding Method of Secondary Battery and its Battery (一種二次電池的焊 接方法及其電池)	Invention	the Company	Hong Kong	HK40077990	January 18, 2023	November 28, 2042

No_	Patent Name	Type	Patent Holder	Jurisdiction of Registration	Patent Number	Date of Application	Expiry Date
122.	Battery Cells, Batteries and Electrical Devices (電池電芯、電池及 用電裝置)	Invention	the Company	Hong Kong	HK40077987	January 18, 2023	November 28, 2042
123.	A Silicon Negative Electrode Material and its Preparation Method and Application (一種硅 負極材料及其製備 方法和應用)	Invention	the Company	Hong Kong	HK40077989	January 18, 2023	November 28, 2042
124.	Secondary Battery (二次電池)	Invention	the Company	Hong Kong	HK40077993	January 18, 2023	November 9, 2042
125.	A Preparation Method of in Situ Polymerized Semi-Solid State Battery (一種原位聚合半固態電池的製備方法)	Invention	the Company	Hong Kong	HK40077992	January 18, 2023	November 28, 2042
126.	A Method of Soldering a Battery and its Battery (一種電池的焊接方 法及其電池)	Invention	the Company	Hong Kong	HK40079337	February 21, 2023	November 28, 2042
127.	<i>'</i>	Invention	the Company	Hong Kong	HK40081264	March 10, 2023	November 28, 2042
128.	A Semi-solid State Battery and its Preparation Method (一種半固態電池及 其制備方法)	Invention	the Company and REPT Qingchuang	PRC	ZL2023110362154	August 17, 2023	August 16, 2043

<u>No</u>	Patent Name	Type	Patent Holder	Jurisdiction of Registration	Patent Number	Date of Application	Expiry Date
129.	A Battery Device (一種電池裝置)	Utility Model	BatteroTech Shanghai	PRC	ZL2023205950522	March 23, 2023	March 23, 2033
130.	Battery Cells, Batteries and Electrical Devices (電池單體、電池及 用電裝置)	Utility Model	BatteroTech Jiashan	PRC	ZL2023205981215	March 23, 2023	March 23, 2033
131.	Battery Cells, Batteries and Electrical Devices (電池單體、電池及 用電裝置)	Utility Model	BatteroTech Shanghai	PRC	ZL2023202582124	February 18, 2023	February 18, 2033
132.	Battery Cells, Batteries and Electrical Devices (電池單體、電池及 用電裝置)	Utility Model	BatteroTech Shanghai	PRC	ZL2023201881133	June 26, 2023	June 26, 2033
133.	Battery Pack Case and Power Battery Pack (電池包箱體及動力 電池包)	Utility Model	BatteroTech Shanghai	PRC	ZL2023216401618	June 26, 2023	June 26, 2033
134.	Battery Insertion Boxes and Clusters (電池插箱及電池簇)	Utility Model	BatteroTech Jiashan	PRC	ZL2023215893066	June 20, 2023	June 20, 2033
135.	Battery pack (電池包)	Utility Model	BatteroTech Jiashan	PRC	ZL2023215592904	June 19, 2023	June 19, 2033
136.	A Battery System and Energy Storage Container (一種電 池系統及儲能集裝 箱)	Utility Model	BatteroTech Jiashan	PRC	ZL2023215192704	June 14, 2023	June 14, 2033
137.	A Battery Module and Battery Pack (一種 電池模組及電池包)	Utility Model	BatteroTech Jiashan	PRC	ZL2023211989924	May 15, 2023	May 15, 2033
138.	A Sealing Nails, Battery Cover and Sealing Method (一種密封膠釘、電 池蓋板及密封方法)	Invention	BatteroTech Shanghai	PRC	ZL2021115902272	December 23, 2021	December 23, 2041

As at the Latest Practicable Date, the Group had applied for registration the following patents which are material to its business:

No_	Patent Name	Type	Applicant	Jurisdiction of Registration	Application Number	Date of Application
1.	Multi-pole Lugs Coiled Cell and Battery (一種多極耳卷芯 和電池)	Utility Model	BatteroTech Shanghai	PRC	202123243390X	December 22, 2021
2.	Double-layer Cooling Battery Pack Structure, Battery Cooling System and Vehicle (雙層冷卻電池包結構、電池 冷卻系統及車輛)	Invention	BatteroTech Shanghai	PRC	2022101623199	February 22, 2022
3.	Vehicle Voltage Control System and its Control Method (車載 電壓控制系統及其控制方法)	Invention	Battero Tech Shanghai	PRC	2022102784836	March 21, 2022
4.	Cell and Battery (電芯和電池)	Invention	BatteroTech Shanghai	PRC	2022104294969	April 22, 2022
5.	Battery Pack (一種電池包)	Invention	BatteroTech Shanghai	PRC	2022104666798	April 29, 2022
6.	Active Substance, Cathode Material, Cathode, Battery, Battery Device and Method (considering PCT) (活性物 質、正極材料、正極、電池、 電池裝置和方法(考慮PCT))	Invention	BatteroTech Shanghai	PRC	2022110198846	August 24, 2022
7.	Active Substance, Cathode Material, Cathode, Battery, Battery Device and Method (活性物質、正極材料、正極、電池、電池装置和方法)	Invention	BatteroTech Shanghai	PRC	2022110211658	August 24, 2022
8.	Beam Component and Module Battery Pack (一種梁元件及 成組電池包)	Invention	BatteroTech Shanghai	PRC	2022111519045	September 21, 2022
9.	Module Battery Pack of New Type of Battery (一種新型電 池成組電池包)	Utility Model	BatteroTech Shanghai	PRC	2022225056059	September 21, 2022

Software copyrights

As of the Latest Practicable Date, the Group had registered the following software copyrights which are material to its business:

No	Software Name	Registrant	Registration Number	Date of Registration
1.	MES System for Energy Storage Lithium Battery Based on Digital Workshop Transformation V1.0 (基於數字化車間改造 的儲能鋰電池MES系統V1.0)	the Company	2020SR1532672	October 30, 2020
2.	PACK Electrical Box EOL Automatic Test System V1.0 (PACK電箱EOL自動測試系統 V1.0)	the Company	2020SR1656039	November 26, 2020
3.	Battery Module Fully Automatic Assembly and Welding Control Platform V1.0 (電池 模組全自動裝配焊接控制平台V1.0)	the Company	2020SR1655952	November 26, 2020
4.	Battery Module Intelligent Test System V1.0 (電池模組智能測試系統V1.0)	the Company	2020SR1655953	November 26, 2020
5.	Traction Battery Industrial Internet Big Data Analysis System V1.0 (動力電池工業互聯 網大數據分析系統V1.0)	the Company	2020SR1655016	November 26, 2020
6.	High-speed Winding Intelligent Control System V1.0 (高速卷繞智能控制系統V1.0)	the Company	2020SR1656038	November 26, 2020
7.	High Vacuum Cell Oven Drying Intelligent Management System V1.0 (高真空電芯烘 烤智能管理系統V1.0)	the Company	2020SR1655017	November 26, 2020
8.	Continuous Multi-tab Die Cutting Intelligent Control System V1.0 (連續多極耳模切智能 控制系統V1.0)	the Company	2020SR1655001	November 26, 2020
9.	Fully Automatic Battery Forming System V1.0 (全自動電池化成系統V1.0)	the Company	2020SR1656342	November 26, 2020
10.	Fully Automatic Battery Filling and Sealing Control System V1.0 (全自動電池注液封口 控制系統V1.0)	the Company	2020SR1656427	November 26, 2020
11.	Fully Automatic High-speed Extrusion Coating System V1.0 (全自動高速擠壓塗布 系統V1.0)	the Company	2020SR1656345	November 26, 2020
12.	Artificial Intelligence Traction Battery Big Data Platform V1.0 (人工智能動力電池大 數據平台V1.0)	the Company	2020SR1656344	November 26, 2020

No	Software Name	Registrant	Registration Number	Date of Registration
13.	IoT Intelligent BMS Battery Management System V1.0 (物聯網智能BMS電池管理系 統V1.0)	the Company	2020SR1656343	November 26, 2020
14.	Fully Automatic Battery Capacity Grading System V1.0 (全自動電池分容系統V1.0)	the Company	2020SR1667124	November 27, 2020
15.	REPT Factory Power Meter Riding Management System (瑞浦廠務電量採集管理系統)	the Company	2021SR1066510	July 20, 2021
16.	REPT Lithium Battery Secondary Frequency Modulation Software (瑞浦能源鋰電池二次調頻軟件)	the Company and REPT Qingchuang	2021SR1018603	July 12, 2021
17.	REPT Battery Monitoring Software (瑞浦能源電池監控軟件)	the Company and REPT Qingchuang	2021SR1014059	July 9, 2021
18.	REPT Global Data Monitoring Software V1.1 (瑞浦能源全球數據監控軟件V1.1)	the Company and REPT Qingchuang	2021SR1022659	July 12, 2021
19.	REPT Format Converter Software V1.0 (瑞浦 格式轉換器軟件V1.0)	the Company and REPT Qingchuang	2021SR1018602	July 12, 2021
20.	Test Management Platform Software (瑞浦能源測試管理平臺軟件)	the Company and REPT Qingchuang	2021SR1131565	July 30, 2021
21.	BTL Data Platform V1.0 (BTL數據平台V1.0)	BatteroTech Shanghai	2023SR0910036	August 9, 2023
22.	BTL Electrical Selection System V1.0 (BTL電氣選型系統V1.0)	BatteroTech Shanghai	2023SR1053697	September 13, 2023

DISCLOSURE OF INTERESTS

Disclosure of Interests of Directors, Supervisors and Chief Executive of the Company

Immediately following the completion of the Global Offering, the interests and/or short positions (as applicable) of the Directors, Supervisors and the chief executive of the Company in the Shares, underlying Shares and debentures of the Company and any interests and/or short positions (as applicable) in shares, underlying Shares or debentures of any of the Company's associated corporations (within the meaning of Part XV of the SFO) which (1) will have to be notified to the Company and the Hong Kong Stock Exchange pursuant to Divisions 7 and 8 of Part XV of the SFO (including interests and/or short positions (as applicable) which they are taken or deemed to have under such provisions of the SFO), (2) will be required, pursuant to Section 352 of the SFO, to be entered in the register referred to therein or (3) will be required, pursuant to the Model Code for Securities Transactions by Directors of Listed Issuers as set out in Appendix 10 to the Listing Rules, to be notified to the Company and the Hong Kong Stock Exchange, in each case once the Shares are listed on the Hong Kong Stock Exchange, will be as follows:

Interests/Short Positions in the Shares

					Approximate
				Approximate	Percentage of
				Percentage of	Shareholding
			Number of	Shareholding in	in the Total
Name of	Nature of	Description	Shares Held	the Domestic	Issued Share
Shareholder	Interest	of Shares	or Interested	Unlisted Shares	Capital
				(%)	(%)
Dr. Cao Hui	Interest in controlled corporations ⁽¹⁾	Domestic Unlisted Shares	360,000,000	18.28%	15.81%

Note:

⁽¹⁾ As of the Latest Practicable Date, Dr. Cao Hui is the general partner of Wenzhou Ruili, and held approximately 41.1% limited partnership interests in Shanghai Fuqin, which held approximately 72.7% limited partnership interests in Wenzhou Jingli. By virtue of the SFO, Dr. Cao Hui is deemed to be interested in the Shares held by Wenzhou Ruili and Wenzhou Jingli.

Interests/Short Positions in associated corporations

Name of	Name of Associated	Nature of	Amount of Registered	Approximate Percentage of Interest as of the Latest Practicable
Shareholder	Corporation	Interest	Capital Held	Date
Dr. Cao Hui	Yongqing Technology	Beneficial owner	RMB5,800,000	1%
Dr. Wu Yanjun	Qingtuo Group Co., Ltd. (青拓集團有 限公司) ⁽¹⁾	Beneficial owner	RMB4,400,000	0.5%
Mr. Hu Xiaodong	Yongqing Technology	Beneficial owner	RMB8,700,000	1.5%
Mr. Wang Haijun	Zhejiang Yongtuo New Material Technology Co., Ltd. (浙江永拓新 材料科技有限公司) ⁽²⁾	Beneficial owner	RMB1,600,000	2%

Notes:

- (1) As of the Latest Practicable Date, Tsingshan Group is the largest shareholder of Qingtuo Group Co., Ltd. with shareholding of 48.85% in Qingtuo Group Co., Ltd.
- (2) As of the Latest Practicable Date, Zhejiang Yongtuo New Material Technology Co., Ltd. is a non-wholly owned subsidiary of Yongqing Technology.

Save as disclosed above, none of the Directors, Supervisors or the chief executive of the Company will, immediately following the completion of the Global Offering, have an interest and/or short position (as applicable) in the Shares, underlying Shares or debentures of the Company or any interests and/or short positions (as applicable) in the shares, underlying Shares or debentures of the Company's associated corporations (within the meaning of Part XV of the SFO) which (i) will have to be notified to the Company and the Hong Kong Stock Exchange pursuant to Divisions 7 and 8 of Part XV of the SFO (including interests and short positions which they are taken or deemed to have under such provisions of the SFO), (ii) will be required, pursuant to Section 352 of the SFO, to be entered in the register referred to therein or (iii) will be required, pursuant to the Model Code for Securities Transactions by Directors of Listed Issuers as set out in Appendix 10 to the Listing Rules, to be notified to the Company and the Hong Kong Stock Exchange, in each case once the Shares are listed on the Hong Kong Stock Exchange.

Disclosure of Interests of Substantial Shareholders

For information on the persons who will, immediately following the completion of the Global Offering, have interests or short positions in our Shares or underlying Shares which would be required to be disclosed to us and the Hong Kong Stock Exchange under the provisions of Divisions 2 and 3 of Part XV of the SFO, or who will directly or indirectly, be interested in 10% or more of the nominal value of any class of share capital carrying the rights to vote in all circumstances at general meetings of the Company or of any member of the Group, see "Substantial Shareholders" and "– Our Subsidiaries."

FURTHER INFORMATION ABOUT DIRECTORS AND SUPERVISORS

Particulars of the Service Contracts

Pursuant to Rules 19A.54 and 19A.55 of the Hong Kong Listing Rules, we have entered into or will enter into a contract with each of our Directors and Supervisors in respect of, among other things (i) compliance of relevant laws and regulations, (ii) observance of the Articles of Association, and (iii) provisions on arbitration.

Save as disclosed above, none of the Directors or Supervisors has entered into any service contracts as a director or supervisor with any member of the Group (excluding contracts expiring or determinable by the employer within one year without payment of compensation (other than statutory compensation)).

Remuneration of Directors and Supervisors

For details of the remuneration of Directors and Supervisors, see "Directors, Supervisors and Senior Management – Directors' and Supervisors' Remuneration and Remuneration of Five Highest Paid Individuals" and Note 8 in "Appendix I – Accountants' Report."

Agency Fees or Commissions Received

The Underwriters will receive an underwriting commission in connection with the Underwriting Agreements, as detailed in "Underwriting – Commission and Expenses." Save in connection with the Underwriting Agreements, no commissions, discounts, brokerages or other special terms have been granted by the Group to any person (including the Directors, promoters and experts referred to in "Other Information – Qualifications and Consents of Experts" below) in connection with the issue or sale of any capital or security of the Company or any member of the Group within the two years immediately preceding the date of this prospectus.

Within the two years immediately preceding the date of this prospectus, no commission has been paid or is payable for subscription, agreeing to subscribe, procuring subscription or agreeing to procure subscription for any share in or debentures of the Company.

Personal Guarantees

The Directors have not provided personal guarantees in favor of lenders in connection with banking facilities granted to the Group.

Disclaimers

- (a) Save as disclosed in the section headed "History and Development," none of the Directors, Supervisors nor any of the experts referred to in "Other Information Qualifications and Consents of Experts" below has any direct or indirect interest in the promotion of, or in any assets which have been, within the two years immediately preceding the date of this prospectus, acquired or disposed of by, or leased to, any member of the Group, or are proposed to be acquired or disposed of by, or leased to, any member of the Group.
- (b) Save in connection with the Underwriting Agreements, none of the Directors, Supervisors nor any of the experts referred to in "Other Information Qualifications and Consents of Experts" below, is materially interested in any contract or arrangement subsisting at the date of this prospectus which is significant in relation to the business of the Group.
- (c) Neither the Controlling Shareholders nor the Directors are interested in any business apart from the Group's business which competes or is likely to compete, directly or indirectly, with the business of the Group.
- (d) No cash, securities or other benefit has been paid, allotted or given within the two years preceding the date of this prospectus to any promoter of the Company nor is any such cash, securities or benefit intended to be paid, allotted or given on the basis of the Global Offering or related transactions as mentioned.
- (e) So far as is known to the Directors, save as disclosed in the section headed "Business," none of the Directors or their associates or any Shareholders who are expected to be interested in 5% or more of the issued share capital of the Company has any interest in the five largest customers or the five largest suppliers of the Group.

THE SHARE INCENTIVE SCHEMES

The Share Incentive Schemes of the Company

The Company has adopted two share incentive schemes, namely the 2021 Share Incentive Scheme of the Company, which was approved and adopted in August 2021, and the 2022 Share Incentive Scheme of the Company, which was approved and adopted in March 2022 (together, the "Share Incentive Schemes of the Company"). The below is a summary of the principal terms of the Share Incentive Schemes of the Company.

Purposes

The purposes of the Share Incentive Schemes of the Company are, among other things, (i) to establish an effective incentive mechanism to fully mobilize the enthusiasm of the Company's senior management and core employees, (ii) to further enhance cohesion and sense of belonging of the Company, and (iii) to attract and retain outstanding employees needed to achieve the long-term objectives of the Company, and ensure the long-term development of the Company.

Participants

The participants under the Share Incentive Schemes of the Company (the "Share Incentive Scheme Participants of the Company") include the following personnel of the Company and its subsidiaries: (i) senior management, (ii) middle-level management, (iii) core technical personnel, (iv) business backbone employees, and (v) other employees and consultants deemed entitled to interests under the Share Incentive Scheme of the Company by the Board.

The list of the Share Incentive Scheme Participants of the Company shall be proposed by the management of the Company and its eligible subsidiaries, respectively, and approved by the Board. Key criteria for determining the Share Incentive Scheme Participants of the Company are, among other things, their performance, capabilities, title, work attitude, teamwork spirit, length of service and level of acceptance of the culture of the Company.

Scheme Limit

Interests that correspond to a total of 360,600,000 Shares may be granted under the Share Incentive Schemes of the Company. As of the Latest Practicable date, interests that correspond to 340,975,500 Shares have been granted to 15 participants of the 2021 Share Incentive Scheme of the Company (the "2021 Share Incentive Scheme Participants of the Company"), interests that correspond to 18,130,761 Shares have been granted to 254 participants of the 2022 Share Incentive Scheme of the Company (the "2022 Share Incentive Scheme Participants of the Company," together with the 2021 Share Incentive Scheme Participants of the Company, the "Share Incentive Scheme Participants of the Company"), and the remaining interests that correspond to 1,493,739 Shares have been transferred to Ruitu Energy and Ruizhou Energy in accordance with the terms of the Share Incentive Schemes of the Company due to cessation of employment of relevant participants. For details of the Share Incentive Scheme Participants of the Company, see "– Details of the Interests Granted under the Share Incentive Schemes of the Company."

Grants of Interests

In accordance with the procedures and principles stipulated in the management measures for the Share Incentive Schemes of the Company, the Share Incentive Scheme Participants of the Company will be granted with the partnership interests in the employee shareholding platforms, namely Wenzhou Ruili, Wenzhou Qingshan, Wenzhou Fuchen or Shanghai Fuqin, so that the Share Incentive Scheme Participants of the Company could hold the indirect interests of the Company to achieve the purpose of incentives.

Subject to the terms and conditions of the Share Incentive Schemes of the Company, the amount of the interests to be granted to each Share Incentive Scheme Participant of the Company shall be proposed by the management of the Company and its eligible subsidiaries, respectively, and approved by the Board.

Each Share Incentive Scheme Participant of the Company shall enter into partnership agreement with the applicable platforms and execute other necessary documents (the "Share Incentive Scheme Relevant Agreements of the Company") with respect to grants of interests under the Share Incentive Schemes of the Company. The Share Incentive Scheme Participant shall make contribution to the relevant platform based on the total amount of contribution of the platform and his/her proportion of partnership interests granted under the Share Incentive Schemes of the Company.

Lock-up Period and Entitlement to Dividends

In order to achieve long-term incentive effect, the Board may stipulate appropriate lock-up period with respect to the limited partnership interests in the platforms. The Share Incentive Scheme Participants of the Company may be entitled to dispose of the partnership interests after the expiration of lock-up period and in accordance with the terms of the partnership agreement or the Share Incentive Schemes of the Company.

Dividends declared in respect of the partnership interests in the platforms shall belong to the Share Incentive Scheme Participants of the Company in accordance with their proportion of partnership interests granted under the Share Incentive Schemes of the Company.

Administration of the Share Incentive Schemes of the Company

The Board shall approve the list of the Share Incentive Scheme Participants of the Company and the amount of interests to be granted. The Board is responsible for the execution of the grants of interests. After the Share Incentive Scheme Participant of the Company becomes a holder of interests, he/she shall also be subject to the terms and conditions as specified in the Share Incentive Scheme Relevant Agreements of the Company.

Limited Transferability

Unless otherwise permitted by the partnership agreement or the Share Incentive Schemes of the Company, the Share Incentive Scheme Participants of the Company may not withdraw or dispose of interests granted, including but not limited to transfer, sale, pledge, or mortgage such interests within the period specified in the Share Incentive Schemes of the Company.

Cessation of Employment, Breach of Obligations to the Company or Death

If a Share Incentive Scheme Participant of the Company ceases to be employed by the Group or his/her consultancy relationship with the Group is terminated, subject to conditions set out in the Share Incentive Schemes of the Company, the Company has the right to request the Share Incentive Scheme Participants of the Company to transfer all the interests, or all the interests granted but unlocked then held by him/her to Yongqing Technology or other designated entities (including but not limited to Ruitu Energy and Ruizhou Energy).

If a Share Incentive Scheme Participant of the Company breached his/her fiduciary duties, non-competition agreement, non-disclosure agreement, or other obligations to the Company as listed in the Share Incentive Schemes of the Company, the Company has the right to request the Share Incentive Scheme Participant of the Company to transfer all the interests then held by him/her to Yongqing Technology or other designated entities (including but not limited to Ruitu Energy and Ruizhou Energy).

If a Share Incentive Scheme Participant of the Company dies or is declared to be dead according to applicable laws, Yongqing Technology or other designated entities (including but not limited to Ruitu Energy and Ruizhou Energy) shall repurchase all partnership interests then held by such Share Incentive Scheme Participant of the Company.

Divorce

In the case of divorce, the interests granted or granted but unlocked shall not be transferred to third parties by property division. The consequent financial issues shall be handled by the parties involved according to law, and no claim may be made to the Company.

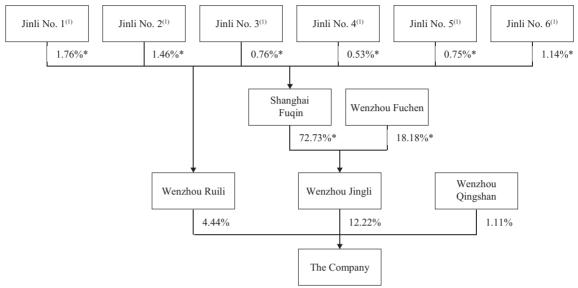
Details of the Interests Granted under the Share Incentive Schemes of the Company

The below sets out the details of the interests granted under the Share Incentive Schemes of the Company:

		Percentage of			
	Percentage of	capital contribution	Percentage of	Percentage of	Percentage of
No. of the Death of	capital contribution	in Wenzhou	capital contribution	•	capital contribution
Name of the Participant	in Wenzhou Ruili	Qingshan	in Shanghai Fuqin	in Wenzhou Fuchen	in Jinli No.1
Directors					
Dr. Cao Hui	40.4776%		41.09%		
Ms. Huang Jiehua					
Supervisor					
Ms. Jin Shanyan					2.1939%
Senior Management of the Com	pany				
Dr. Hou Min	12.5000%		12.49%		
Mr. Yu Zhaoyu	12.5000%		12.49%		
Mr. Cao Kai	6.6677%		6.67%		
Other Participants					
Employees and a consultant of					
the Group	21.4583%	99.9999%	20.82%	99.9999%	97.8050%
Total	93.6036%	99.9999%	93.56%	99.9999%	99.9989%
N. fd D.d.	-	•	Percentage of capital contribution	•	Percentage of capital contribution
Name of the Participant	in Jinli No.2	in Jinli No.3	in Jinli No.4	in Jinli No.5	in Jinli No.6
Directors					
Dr. Cao Hui					45.8254%
Ms. Huang Jiehua				26.9518%	
Supervisor					
Ms. Jin Shanyan					
Senior Management of the Com	pany				
Dr. Hou Min					
Mr. Yu Zhaoyu					
Mr. Cao Kai					
Other Participants					
Employees of the Group	94.5094%	94.4791%	93.2528%	70.6682%	53.4617%
Total	94.5094%	94.4791%	93.2528%	97.6200%	99.2871%

Structure of the Employee Shareholding Platforms

The structure of the employee shareholding platforms of the Share Incentive Schemes of the Company as at the Latest Practicable Date is set out below:



^{*} representing limited partnership interests

Note:

(1) Jinli No. 1, Jinli No. 2, Jinli No. 3, Jinli No. 4, Jinli No. 5 and Jinli No. 6 are limited partners of Shanghai Fuqin and Wenzhou Ruili. The number of employees, including former employees, who participates in each of these employee shareholding platforms are 48, 44, 43, 42, 44 and 33, respectively.

The below sets out the details of the partnership structures of each of the employee shareholding platforms of the Share Incentive Schemes of the Company:

		Percentage of
		capital contribution in
Partner of Wenzhou Ruili	General/Limited partnership	Wenzhou Ruili
Dr. Cao Hui (as a Share Incentive Scheme Participant of the	General partner	40.48%
Company) Other Share Incentive Scheme	Limited partner	53.13%
Participants of the Company	•	
Ruitu Energy	Limited partner	0.0001%

		Percentage of
		capital
		contribution in
Partner of Wenzhou Ruili	General/Limited partnership	Wenzhou Ruili
Jinli No. 1	Limited partner	1.76%
Jinli No. 2	Limited partner	1.46%
Jinli No. 3	Limited partner	0.76%
Jinli No. 4	Limited partner	0.53%
Jinli No. 5	Limited partner	0.75%
Jinli No. 6	Limited partner	1.14%
		Percentage
		of capital
		contribution
		in Wenzhou
Partner of Wenzhou Qingshan	General/Limited partnership	
Tarther of Wenzhou Qingshan	General/Elimited partnership	Qingshan
Mr. Zhang Wutang (as a Share Incentive Scheme Participant of the Company)	General partner	70.42%
Ruitu Energy	Limited partner	0.0001%
Other Share Incentive Scheme	Limited partner	29.58%
Participants of the Company	Elimited partilei	29.36 //
ranterpants of the Company		
		Percentage of
		capital
		contribution in
Partner of Shanghai Fuqin	General/Limited partnership	Shanghai Fuqin
Ruitu Energy	General partner	0.0001%
Share Incentive Scheme	Limited partner	93.60%
Participants of the Company		
Jinli No. 1	Limited partner	1.76%
Jinli No. 2	Limited partner	1.46%
Jinli No. 3	Limited partner	0.76%
Jinli No. 4	Limited partner	0.53%
Jinli No. 5	Limited partner	0.75%
Jinli No. 6	Limited partner	1.14%

		Percentage of capital contribution in Wenzhou
Partner of Wenzhou Fuchen	General/Limited partnership	Fuchen
Ruitu Energy	General partner	0.0001%
Share Incentive Scheme Participants of the Company	Limited partner	99.9999%
		Percentage of
		capital contribution in
Partner of Jinli No. 1	General/Limited partnership	Jinli No. 1
Ruizhou Energy	General partner	0.0011%
Share Incentive Scheme Participants of the Company	Limited partner	99.9989%
		Percentage of capital
D. A C.P. P.N. A	C 1/1 ' '	contribution in
Partner of Jinli No. 2	General/Limited partnership	Jinli No. 2
Ruizhou Energy	General partner	5.4906%
Share Incentive Scheme Participants of the Company	Limited partner	94.5094%
		Percentage of capital
		contribution in
Partner of Jinli No. 3	General/Limited partnership	Jinli No. 3
Ruizhou Energy	General partner	5.5209%
Share Incentive Scheme Participants of the Company	Limited partner	94.4791%

		Percentage of
		capital
		contribution in
Partner of Jinli No. 4	General/Limited partnership	Jinli No. 4
Ruizhou Energy	General partner	6.7472%
Share Incentive Scheme Participants of the Company	Limited partner	93.2528%
		Percentage of
		capital
		contribution in
Partner of Jinli No. 5	General/Limited partnership	Jinli No. 5
Ruizhou Energy	General partner	2.3800%
Share Incentive Scheme Participants of the Company	Limited partner	97.6200%
		Percentage of
		capital
		contribution in
Partner of Jinli No. 6	General/Limited partnership	Jinli No. 6
Ruizhou Energy	General partner	0.71%
Share Incentive Scheme Participants of the Company	Limited partner	99.29%

The Share Incentive Scheme of BatteroTech Shanghai

BatteroTech Shanghai has adopted a share incentive scheme, namely the 2022 Share Incentive Scheme, which was approved and adopted in November 2022 (the "Share Incentive Scheme of BatteroTech Shanghai"). The below is a summary of the principal terms of the Share Incentive Scheme of BatteroTech Shanghai.

Purposes

The purposes of the Share Incentive Scheme of BatteroTech Shanghai are, among other things, (i) to establish an effective incentive mechanism to fully mobilize the enthusiasm of BatteroTech Shanghai's senior management and core employees, (ii) to further enhance cohesion and sense of belonging of BatteroTech Shanghai, and (iii) to attract and retain outstanding employees needed to achieve the long-term objectives of BatteroTech Shanghai, and ensure the long-term development of BatteroTech Shanghai.

Participants

The participants under the Share Incentive Scheme of BatteroTech Shanghai (the "Share Incentive Scheme Participants of BatteroTech Shanghai") include the following personnel of BatteroTech Shanghai and its subsidiaries: (i) senior management, (ii) middle-level management, (iii) core technical personnel, (iv) business backbone employees, and (v) other employees and consultants deemed entitled to interests under the Share Incentive Scheme of BatteroTech Shanghai by the board of directors of BatteroTech Shanghai ("Board of BatteroTech Shanghai").

The list of the Share Incentive Scheme Participants of BatteroTech Shanghai shall be proposed by the management of BatteroTech Shanghai and approved by the Board of BatteroTech Shanghai. Key criteria for determining the Share Incentive Scheme Participants of BatteroTech Shanghai are, among other things, their performance, capabilities, title, work attitude, teamwork spirit, length of service and level of acceptance of the culture of BatteroTech Shanghai.

Scheme Limit

Interests that correspond to the capital contribution of RMB24,342,434 in Wenzhou Chenshan may be granted under the Share Incentive Scheme of BatteroTech Shanghai. As of the Latest Practicable Date, all such interests have been granted to 86 participants of the Share Incentive Scheme of BatteroTech Shanghai. For details of the Share Incentive Scheme Participants of BatteroTech Shanghai, see "– Details of the Interests Granted under the Share Incentive Scheme of BatteroTech Shanghai."

Grants of Interests

In accordance with the procedures and principles stipulated in the management measures for the Share Incentive Scheme of BatteroTech Shanghai, the Share Incentive Scheme Participants of BatteroTech Shanghai will be granted with the limited partnership interests in the platforms so that the Share Incentive Scheme Participants of BatteroTech Shanghai could hold the indirect interests of BatteroTech Shanghai to achieve the purpose of incentives.

Subject to the terms and conditions of the Share Incentive Scheme of BatteroTech Shanghai, the amount of the interests to be granted to each Share Incentive Scheme Participant of BatteroTech Shanghai shall be proposed by the management of BatteroTech Shanghai and approved by the Board of BatteroTech Shanghai.

Each Share Incentive Scheme Participant of BatteroTech Shanghai shall enter into partnership agreement with the platforms and execute other necessary documents (the "Share Incentive Scheme Relevant Agreements of BatteroTech Shanghai") with respect to grants of interests under the Share Incentive Scheme of BatteroTech Shanghai. The Share Incentive

Scheme Participants of BatteroTech Shanghai shall make contribution to the relevant platform based on the total amount of contribution of the platform and his/her proportion of limited partnership interests granted under the Share Incentive Scheme of BatteroTech Shanghai.

Entitlement to Dividends

Dividends declared in respect of the partnership interests in Wenzhou Chenshan shall belong to the Share Incentive Scheme Participants of BatteroTech Shanghai in accordance with agreed proportion determined by relevant partnership agreement.

Administration of the Share Incentive Schemes of BatteroTech Shanghai

The Board of BatteroTech Shanghai shall approve the list of the Share Incentive Scheme Participants of BatteroTech Shanghai and the amount of interests to be granted. The Board of BatteroTech Shanghai is responsible for the execution of the grants of interests. After the Share Incentive Scheme Participant of BatteroTech Shanghai becomes a holder of interests, he/she shall also be subject to the terms and conditions as specified in the Share Incentive Scheme Relevant Agreements of BatteroTech Shanghai.

Limited Transferability

Unless otherwise permitted by the partnership agreement or the Share Incentive Scheme of BatteroTech Shanghai, the Share Incentive Scheme Participants of BatteroTech Shanghai may not withdraw or dispose of interests granted, including but not limited to transfer, sale, pledge, or mortgage such interests.

Cessation of Employment, Breach of Obligations to BatteroTech Shanghai or Death

If a Share Incentive Scheme Participant of BatteroTech Shanghai ceases to be employed by BatteroTech Shanghai or his/her consultancy relationship with BatteroTech Shanghai is terminated, subject to conditions set out in the Share Incentive Schemes, BatteroTech Shanghai has the right to request the Share Incentive Scheme Participants of BatteroTech Shanghai to transfer all the interests then held by him/her to Mr. Zhang Wutang ("Mr. Zhang") and/or other Share Incentive Scheme Participants of BatteroTech Shanghai designated by Mr. Zhang. Mr. Zhang is a director of BatteroTech Shanghai.

If a Share Incentive Scheme Participant of BatteroTech Shanghai breached his/her fiduciary duties, non-competition agreement, non-disclosure agreement, or other obligations to BatteroTech Shanghai as listed in the Share Incentive Scheme of BatteroTech Shanghai, BatteroTech Shanghai has the right to request the Share Incentive Scheme Participant of BatteroTech Shanghai to transfer all the interests then held by him/her to Mr. Zhang and/or other Share Incentive Scheme Participants of BatteroTech Shanghai designated by Mr. Zhang.

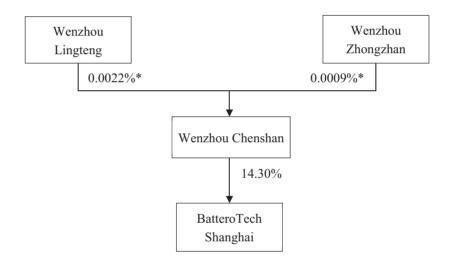
If a Share Incentive Scheme Participant of BatteroTech Shanghai dies or is declared to be dead according to applicable laws, Mr. Zhang and/or other Share Incentive Scheme Participants of BatteroTech Shanghai designated by Mr. Zhang shall repurchase all partnership interests then held by such Share Incentive Scheme Participant of BatteroTech Shanghai.

Divorce

In the case of divorce, the partnership interests then held by the Share Incentive Scheme Participant of BatteroTech Shanghai shall not be transferred to third parties by property division. The consequent financial issues shall be handled by the parties involved according to law, and no claim may be made to BatteroTech Shanghai or the platforms.

Details of the Interests Granted under the Share Incentive Scheme of BatteroTech Shanghai

The structure of the employee shareholding platforms of the Share Incentive Scheme of BatteroTech Shanghai is set out below:



^{*} representing limited partnership interests

The Share Incentive Scheme Participants of BatteroTech Shanghai include current and former employees of BatteroTech Shanghai.

The below sets out the details of the partnership structures of each of the employee shareholding platforms of the Share Incentive Scheme of BatteroTech Shanghai:

Partner of Wenzhou Lingteng	General/Limited partnership	Percentage of capital contribution in Wenzhou	Percentage of entitlement to dividends in Wenzhou Lingteng
Mr. Zhang (as a Share Incentive Scheme Participant of BatteroTech Shanghai)	General partner	0.01%	0.01%
Other Share Incentive Scheme Participants of BatteroTech Shanghai	Limited partner	99.99%	99.99%
Partner of Wenzhou Zhongzhan	General/Limited partnership	Percentage of capital contribution in Wenzhou Zhongzhan	Percentage of entitlement to dividends in Wenzhou Zhongzhan
		capital contribution in Wenzhou	entitlement to dividends in Wenzhou

OTHER INFORMATION

Estate Duty

The Directors have been advised that no material liability for estate duty is likely to fall on the Group.

Litigation

As of the Latest Practicable Date, the Company was not engaged in any outstanding litigation or arbitration which may have material adverse effect on the Global Offering and, so far as the Directors are aware, no material litigation or claim was pending or threatened by or against the Company.

The Joint Sponsors

The Joint Sponsors satisfies the independence criteria applicable to sponsors set out in Rule 3A.07 of the Listing Rules.

Each of the Joint Sponsors will receive a fee of US\$300,000 for acting as a sponsor for the Listing.

Compliance Advisor

The Company has appointed Red Solar Capital Limited as the compliance advisor upon Listing in compliance with Rules 3A.19 and 19A.05 of the Listing Rules.

Preliminary Expenses

The Company has not incurred any material preliminary expenses.

Promoters

The information of our promoters when we were established as a joint stock limited company is as follows:

	Number of Shares held	Shareholding percentage
Name of Shareholder	upon our establishment	upon our establishment
Yongqing Technology	1,050,146,341	71.76%
Wenzhou Jingli	264,000,000	18.04%
Wenzhou Ruili	96,000,000	6.56%
Wenzhou Zhuorui	29,268,293	2.00%
Wenzhou Qingshan	24,000,000	1.64%
Total	1,463,414,634	100.00%

Within the two years immediately preceding the date of this prospectus, no cash, securities, amount or benefit has been paid, allotted or given, or has been proposed to be paid, allotted or given, to any of the promoters named above in connection with the Global Offering or the related transactions described in this prospectus.

Qualifications and Consents of Experts

The qualifications of the experts which have given opinions or advice which are contained in, or referred to in, this prospectus are as follows:

Name of Expert	Qualifications
Morgan Stanley Asia Limited	A corporation licenced to conduct type 1 (dealing in securities), type 4 (advising on securities), type 5 (advising on futures contracts), type 6 (advising on corporate finance) and type 9 (asset management) regulated activities under the SFO
CITIC Securities (Hong Kong) Limited	A corporation licenced to conduct type 4 (advising on securities) and type 6 (advising on corporate finance) regulated activities under the SFO
Ernst & Young	Certified Public Accountants and Registered Public Interest Entity Auditor
Fangda Partners	Company's PRC legal advisor
Frost & Sullivan (Beijing) Inc.	Industry consultant

Each of the experts listed above has given and has not withdrawn its written consent to the issue of this prospectus with the inclusion of its report and/or letter and/or opinion and/or references to its name included herein in the form and context in which they respectively appear.

Binding Effect

This prospectus shall have the effect, if an application is made in pursuance hereof, of rendering all persons concerned bound by all of the provisions (other than the penal provisions) of Sections 44A and 44B of the Companies (Winding Up and Miscellaneous Provisions) Ordinance so far as applicable.

Bilingual Prospectus

The English language and Chinese language versions of this prospectus are being published separately, in reliance upon the exemption provided in Section 4 of the Companies (Exemption of Companies and Prospectuses from Compliance with Provisions) Notice (Chapter 32L of the Laws of Hong Kong).

Miscellaneous

- (a) Save as disclosed in the section headed "History and Development" and in this section, within the two years preceding the date of this prospectus, no share or loan capital of the Company or any of its subsidiary has been issued or has been agreed to be issued fully or partly paid either for cash or for a consideration other than cash.
- (b) No share or loan capital of the Company or any of its subsidiary is under option or is agreed conditionally or unconditionally to be put under option.
- (c) No founder, management or deferred shares of the Company or any of its subsidiary have been issued or have been agreed to be issued.
- (d) None of the equity and debt securities of the Company or its subsidiary is presently listed or dealt in on any other stock exchange nor is any listing or permission to deal being or proposed to be sought.
- (e) The Company has no outstanding convertible debt securities or debentures.
- (f) None of the experts listed under "- Qualifications and Consents of Experts":
 - (i) is interested beneficially or non-beneficially in any shares in any member of the Group; or
 - (ii) has any right or option (whether legally enforceable or not) to subscribe for or to nominate persons to subscribe for securities in any member of the Group save in connection with the Underwriting Agreements.
- (g) The English text of this prospectus shall prevail over their respective Chinese text.
- (h) There has not been any interruption in the business of the Group which may have or has had a significant effect on the financial position of the Group in the 12 months preceding the date of this prospectus.
- (i) The Company currently is a sino-foreign investment joint stock limited liability company.

DOCUMENTS DELIVERED TO THE REGISTRAR OF COMPANIES IN HONG KONG AND AVAILABLE ON DISPLAY

DOCUMENTS DELIVERED TO THE REGISTRAR OF COMPANIES

The documents attached to the copy of this prospectus delivered to the Registrar of Companies in Hong Kong for registration were:

- (a) a copy of the material contract referred to in "Appendix VI Statutory and General Information"; and
- (b) the written consents referred to in "Appendix VI Statutory and General Information."

DOCUMENTS AVAILABLE ON DISPLAY

Copies of the following documents will be available on display on the website of the Stock Exchange at <u>www.hkexnews.hk</u> and our website at <u>www.chinarept.com</u> during a period of 14 days from the date of this prospectus:

- (a) the Articles of Association;
- (b) the Accountants' Report and the report on the unaudited pro forma financial information prepared by Ernst & Young, the texts of which are set out in "Appendix I Accountants' Report" and "Appendix II Unaudited Pro Forma Financial Information," respectively;
- (c) the audited consolidated financial statements of the Group for the years ended December 31, 2020, 2021 and 2022 and the six months ended June 30, 2023;
- (d) the legal opinion from Fangda Partners, the Company's PRC legal advisor, in respect of certain aspects of the Company;
- (e) the industry report prepared by Frost & Sullivan (Beijing) Inc.;
- (f) the PRC Company Law, the Guidelines for the Articles of Association of Listed Companies together with their unofficial English translations;
- (g) the service contracts between each of the Directors and Supervisors and the Company referred to in "Appendix VI Statutory and General Information";
- (h) the material contract referred to in "Appendix VI Statutory and General Information"; and
- (i) the written consents referred to in "Appendix VI Statutory and General Information."

REPT瑞浦兰钧 BATTER()