Hong Kong Exchanges and Clearing Limited and The Stock Exchange of Hong Kong Limited take no responsibility for the contents of this announcement, make no representation as to its accuracy or completeness and expressly disclaim any liability whatsoever for any loss howsoever arising from or in reliance upon the whole or any part of the contents of this announcement.

中國中車股份有限公司 CRRC CORPORATION LIMITED

(a joint stock limited company incorporated in the People's Republic of China with limited liability)

(Stock Code: 1766)

2023 ANNUAL RESULTS ANNOUNCEMENT

The board of directors of CRRC Corporation Limited (the "Company") is pleased to announce the audited annual results of the Company and its subsidiaries for the year ended 31 December 2023. This announcement, containing the main text of the 2023 annual report of the Company, complies with the relevant requirements of the Rules Governing the Listing of Securities on The Stock Exchange of Hong Kong Limited (the "Stock Exchange") in relation to information to accompany preliminary announcements of annual results. The full text of the 2023 annual report of the Company will be published on the websites of the Stock Exchange at http://www.hkex.com.hk and of the Company at http://www.crrcgc.cc on or before 30 April 2024.

By order of the Board
CRRC Corporation Limited
Sun Yongcai
Chairman

Beijing, the PRC 28 March 2024

As at the date of this announcement, the executive directors of the Company are Mr. Sun Yongcai, Mr. Ma Yunshuang and Mr. Wang An; the non-executive director is Mr. Jiang Renfeng; and the independent non-executive directors are Mr. Shi Jianzhong, Mr. Weng Yiran and Mr. Ngai Ming Tak.

Important

- 1. The Board of Directors and the Board of Supervisors of the Company and its Directors, Supervisors and Senior Management warrant that there are no false representations, misleading statements contained in or material omissions from this annual report and they will assume joint and several legal liabilities for the truthfulness, accuracy and completeness of the contents disclosed herein.
- 2. This report has been considered and approved at the 23rd meeting of the third session of the Board of Directors of the Company. All Directors attended the Board meeting.
- 3. KPMG Huazhen LLP has issued standard unqualified audit report for the Company's financial statements prepared under the China Accounting Standards for Business Enterprises in accordance with PRC Auditing Standards.
- 4. Sun Yongcai, the Chairman of the Company, Li Zheng, the Chief Financial Officer and Shi Jianfeng, the head of the Accounting Department (person in charge of accounting affairs) warrant the truthfulness, accuracy and completeness of the financial report in this annual report.
- 5. Proposal on profit distribution or transfer of capital reserve fund during the reporting period considered and approved by the Board

The Company proposes to distribute cash dividends to all shareholders based on the total share capital registered on the registration date for dividend distribution (the specific date will be clarified in the announcement on the implementation of dividend distribution). As of 31 December 2023, the total share capital of the Company was 28,698,864,088 shares, base on which and calculating at cash dividend of RMB0.2 (tax inclusive) per share, the Company proposes to distribute cash dividend of RMB5.740 billion (tax inclusive) in aggregate. In the case where from the date of disclosure of announcement on profit distribution plan to the registration date for dividend distribution, there are changes in the total share capital of the Company due to the conversion of convertible bonds, repurchase of shares, cancellation of repurchased shares granted under equity incentive schemes, cancellation of repurchased shares due to material asset restructuring, etc., the Company proposes to remain the total distribution amount unchanged, and to adjust the distribution proportion per share accordingly. If the total share capital of the Company changes subsequently, specific adjustments will be announced separately. The profit distribution plan is subject to the consideration and approval at the 2023 annual general meeting of the Company.

- 6. Statement for the risks involved in the forward-looking statements: this report contains forward-looking statements that involve future plans and development strategies which do not constitute a substantive commitment by the Company to investors. Investors should be aware of the investment risks.
- 7. Unless specified otherwise, the recording currency used in this report is Renminbi.
- 8. Major risk reminder: the major risk factors faced by the Company include strategic risks, market risks, product quality risks, exchange rate risks, overseas operating risks and industrial structure adjustment risks, which have been described in detail in this report. Please refer to the potential risks in "Discussion and analysis on the Company's future development" of "Report of Directors B. Management Discussion and Analysis".

Contents

002	Results Highlights
003	Financial Summary
004	Chairman's Statement
006	Report of Directors
077	Directors, Supervisors, Senior Management
	and Staff
091	Corporate Governance Report
119	Relevant Information of Bonds
129	Investor Relations
131	Changes in Shares and Particulars of
	Shareholders
141	Significant Events
149	Financial Report
155	Audited Consolidated Financial Statements
169	Notes to the Consolidated Financial Statement
353	Definitions
355	Company Profile
	003 004 006 077 091 119 129 131 141 149 155 169 353



Results Highlights

				Increase/
Items	Unit	2023	2022	decrease
	D14B/222			= 000 <i>i</i>
Revenue	RMB'000	234,261,514	222,938,637	5.08%
Net profit	RMB'000	14,569,647	14,352,175	1.52%
Net profit attributable to shareholders				
of the Company	RMB'000	11,711,576	11,653,448	0.50%
Basic earnings per share	RMB/share	0.41	0.41	_
Total assets	RMB'000	471,791,735	442,140,146	6.71%
Total liabilities	RMB'000	275,268,420	251,154,230	9.60%
Total equity	RMB'000	196,523,315	190,985,916	2.90%
Including: equity attributable to				
shareholders of the Company	RMB'000	160,973,373	155,041,322	3.83%
Shareholders' equity per share	RMB/share	5.61	5.40	3.89%

Financial Summary



Item	2023 RMB'000	2022 RMB'000	2021 RMB'000	2020 RMB'000	2019 RMB'000
Revenue	234,261,514	222,938,637	225,731,755	227,656,041	229,010,833
Operating cost	182,101,404	175,625,777	179,303,892	176,954,601	176,149,897
Tax and levies	1,708,504	1,634,686	1,685,931	1,756,246	1,938,170
Selling expenses	9,184,750	7,724,210	7,264,149	8,683,345	8,516,415
Administrative expenses	13,958,538	13,401,635	13,481,469	13,773,241	14,444,854
Research and development	15,255,555	, ,	,,	,	,,
expenses	14,363,696	13,129,748	13,085,219	13,349,896	12,017,162
Financial expenses	-212,298	-343,488	380,159	829,091	373,201
Add: Other income	2,651,162	1,792,846	1,658,697	2,253,502	1,274,943
Investment income	1,285,876	306,929	242,491	739,658	2,153,377
Gains from changes in fair	,,.	,	, .	,	,,-
value	392,037	489,773	309,908	77,121	233,737
Credit impairment losses	-1,261,625	-312,158	-41,615	-390,040	-3,613,736
Assets impairment losses	-607,066	-614,278	-885,548	-864,794	-1,549,953
Gains on disposal assets	408,456	2,550,521	1,016,195	1,193,045	1,753,202
Operating profit	16,025,760	15,979,702	12,831,064	15,318,113	15,822,704
Non-operating income	542,671	779,950	1,468,980	1,304,009	978,881
Non-operating expense	195,430	639,984	545,221	631,032	193,260
Profit before tax	16,373,001	16,119,668	13,754,823	15,991,090	16,608,325
Less: Income tax expenses	1,803,354	1,767,493	1,337,277	2,168,030	2,784,624
Net profit	14,569,647	14,352,175	12,417,546	13,823,060	13,823,701
Earning per share					
Basic (RMB/Share)	0.41	0.41	0.36	0.39	0.41
Diluted (RMB/Share)	0.41	0.41	0.36	0.38	0.40
Assets and liabilities					
Total assets	471,791,735	442,140,146	426,826,499	392,380,368	383,572,485
Total liabilities	275,268,420	251,154,230	244,534,993	223,238,804	224,744,003
Total equity attributable to					
shareholders of the Company	160,973,373	155,041,322	148,574,346	143,021,347	135,893,631
Total non-controlling interests	35,549,942	35,944,594	33,717,160	26,120,217	22,934,851
Total equity at the end of the					
period (shares)	28,698,864,088	28,698,864,088	28,698,864,088	28,698,864,088	28,698,864,088
Net cash flows from operating					
activities	14,721,616	23,953,216	20,592,700	-2,032,393	22,530,536



Chairman's Statement

Dear investors,

On behalf of the Board of Directors of the Company, I hereby present the Annual Report 2023 of CRRC and express heartfelt gratitude to friends from all walks of life who have long supported and been concerned about the Company's reform and development.

The year 2023 was an extraordinary year in the history of the reform and development of CRRC. For the past year, we have been adhering to the guidance of Xi Jinping Thought on Socialism with Chinese Characteristics for a New Era, opened a new chapter by fully implementing the spirit of the 20th National Congress of the CPC, and started a new journey by striving to accelerate the construction of a world-class CRRC. Focusing on high-quality development, the Company has been working hard and moving forward with determination and has achieved new results in various endeavours.

For the past year, we forged ahead while remaining true to our original aspiration and continued to polish our brand of the nation. Firmly adhering to the mission of "boosting the country's strength with equipment" and "serving the country through industrial development", we have been actively engaged in the grand plan of modernization with Chinese characteristics and served the major national strategies. Fuxing EMUs have run all over China; heavy-haul electric locomotives have empowered the transportation of tens of thousands of tons of goods; wind turbines were established on the beautiful mountains and sea; while the Jakarta-Bandung High-Speed Railway was successfully put into operation, which has become the "golden brand" of the Sino-Indonesian cooperation in the Belt and Road Initiative. Our brand value reached RMB135.9 billion, consecutively ranking the first in the machinery manufacturing industry in China. Our "See the World by Train" campaign was featured in mainstream media more than a hundred times, received more than 100 million clicks worldwide and was honored as one of the top ten outstanding cases of international corporate image building in China in 2023 and a special case of innovation in international communication.

For the past year, we have been optimizing our layout for the future. We insisted on the strategic positioning of "One Core, Two Providers, First Class", optimizing and adjusting the strategic planning of the "14th Five-Year Plan", focusing on the construction of a modernized industrial system, promoting the continuous upgrade of the rail transit industry, growing new strategic industries, accelerating the layout of future industries, and comprehensively creating a new pattern of industrial development of "Two Tracks and Two Clusters" for the rail transit equipment and clean energy equipment. The new blueprint for the modernized industrial system that is digitalized, high-end, green, internationalized, coordinated and branded is being Unveiled. The layout of existing, new and future industries has been comprehensively accelerated.

For the past year, we have moved forward under pressure with steady improvements in our operating results. We actively responded to the critical and complicated external environment and unprecedented operating pressure, insisted on seeking progress while maintaining stability and improving quality while advancing, and spared no effort to push forward the "seven new breakthroughs", to promote high-quality development and accelerate the construction of a world-class CRRC. The Company has launched intensive activities to enhance quality and efficiency and deepened the implementation of a series of pragmatic measures on market expansion, cost reduction, expense control, loss mitigation and risk prevention. The main operating indicators of the Company, including the revenue, net profit and net profit after deducting non-recurring items, realized growth. The cash flows from operating activities were good and the financial structure remained sound and steady.

[&]quot;seven new breakthroughs": realizing new breakthroughs in business layout, market expansion, scientific and technological innovation, reform and innovation, management improvement, integration of industry and finance, and the construction of the Party building "golden card".

Chairman's Statement



For the past year, we have continued to take the lead through self-reliance and self-improvement. The Company adhered to the strategic core position of technological innovation, coordinated and promoted major projects, served as a good source of original technologies, strengthened key and core technologies, and focused on building the scientific and technological innovation policy zone. There have been frequent reports of scientific and technological innovation achievements, and the results of the construction of a modernized industrial chain were remarkable. The CR450 MUs set a world record of relative speed; the high-temperature, superconducting, electric suspension test system operated its suspension ride; the serialized Chinese standard subway trains were put into operation; the serialized standard intelligent urban trains were approved, and technology breakthroughs were fruitful featuring the first set in China, the highest power, and the world's longest in the related fields. Major achievements are exciting, while small innovations are gratifying, and innovation has become a distinctive feature of the brand of CRRC.

For the past year, we have deepened the reform to stimulate vitality and momentum. Focusing on the "Three Stimulations, Three Efficiencies and Three Capabilities", we have been promoting in-depth extension and broad expansion of reform with our unrelenting commitment. The three-year action for reform has been successfully completed, and the key tasks have been assessed as A-grade. The subsidiaries listed in the "double-hundred enterprises" (i.e., one hundred subsidiaries of the centrally-administered state-owned enterprises and one hundred local state-owned backbone enterprises) and "scientific reform enterprises" (i.e., scientific enterprises engaged in market-oriented reform) have been expanded, with five subsidiaries being added to the list; 14 subsidiaries were awarded, whereby five were awarded with the benchmark prize and nine with the outstanding prize. A total of 19 subsidiaries were awarded in the special reforms, the number of which ranked the first among centrally-administered enterprises. The reform of market-oriented operation mechanism has been deepened and implemented, and the achievements of "Two Positions and Two Distinctions" have been consolidated and expanded. The deepening and enhancement action of reform was planned and promoted from a high starting point. The corporate governance system has been improved; the operation mechanism has become more flexible; and the management efficiency has been enhanced.

The year 2024 is a critical year for realizing the objectives and performing the tasks of the "14th Five-Year Plan". CRRC will adhere to high-quality development as a main task, focus on the three major themes of value creation, innovation leadership and reform empowerment, accelerate the building of a modernized industrial system, spare no effort to push forward the "seven new breakthroughs", comprehensively promote the realization of the strategic objectives, strive to achieve the objectives and tasks for the whole year, and contribute to the society, reward our shareholders and benefit our employees with better development and better performance so as to celebrate the 75th anniversary of the founding of the People's Republic of China with excellent results.

Sun Yongcai

March 2024



A. BUSINESS OVERVIEW

I. Industry situation of the Company during the reporting period

Internationally, the overall positive trend of the global economy, the promotion of the "dual carbon" strategy worldwide as well as the acceleration of the global green energy transformation have brought about new changes in the development of the industry, new adjustments in the industrial landscape, stable growth in market demand and new features in market competition. Domestically, the rail transit equipment market and foreign investment thresholds have been further reduced. Various investment entities and operating entities of rail transit have become increasingly diversified, and business awareness has continued to increase. Some regions and some enterprises have continued to accelerate the deployment of the entire rail transit industry chain and formed the ability to provide system solutions. The new business situation of the rail transit industry has gradually become more competitive. The railway operation quickly resumed during the reporting period, and the railway passenger and freight transportation have both achieved the best performance in history. With the gradual implementation of the domestic demand expansion strategy and the promotion of State Railway Group's "high-quality development of railways taking the lead in the realization of railway modernization", the demand for the safety, comfort, environmental-friendliness and intelligence of the main line railways equipment has become more intense. Demand for urban rail transit vehicles has been diversified, and users have higher requirements for the applicability, safety, reliability and comfort of rail transit equipment products. At the same time, the proposal of the "Dual Carbon" goals has also opened up a broad space for the development of green transportation such as rail transit and new energy vehicles, as well as green energy industries such as wind power, photovoltaic power, and hydrogen energy. As the world's leading and diverse rolling stock supplier with advanced technologies, CRRC should be market-oriented and customer-centric to optimize business structure, establish and improve the service system with full life cycle, accelerate the transformation of "manufacturing + service" and system solution provider, provide customers with more valuable products and services, and make contributions to build China into a country with strong production and transportation network leveraging on "CRRC Wisdom" and "CRRC Power".

II. Business of the Company during the reporting period

The main scope of business of CRRC includes: research and development, design, manufacturing, refurbishment, sales, leasing and technical services of railway locomotives, MUs, urban rail transit vehicles, engineering machinery, various electromechanical equipment, electronic equipment and components, as well as electronic devices and environmental protection equipment; information consultation; industry investment and management; asset management; import and export business.



(I) Main business

1. Railway equipment business

The railway equipment business mainly includes: (1) locomotive business; (2) MUs (including inter-city MUs) and passenger carriage business; (3) freight wagon business; (4) track engineering machinery business.

Facing the global market, the Company stayed abreast of changes in the domestic and international railway transport market and trends in the development of technology with an aim to become a world-leading provider of system solutions for rail transportation equipment. The Company accelerated innovations in its technology, products, services and business models, and created a systematic, modular and standardized product platform and technology platform, with a view to continuously meeting the requirements for developing an advanced and widely applicable railway system and for intelligent, environment-friendly and safe development. The position of the Company in the industry has been further consolidated, and the railway equipment business has developed steadily. The Company will continue to further its strategic cooperation with State Railway Group and other key customers, and actively participate in the reform in the mileage, life cycle and other rules for rail transportation equipment overhaul advocated by State Railway Group. Besides, it will give full play to the advantage in the integration of manufacturing, maintenance and service, deepen the aftermarket overhaul services, and accelerate and improve the service capacity of railway equipment products with full life cycle.



2. Urban rail transit vehicles and urban infrastructure business

The urban rail transit vehicles and urban infrastructure business mainly includes: (1) urban rail transit vehicles; (2) planning and design of urban transportation; (3) general contracting of urban transportation.

Facing the global market, the Company seized new opportunities for the development of metropolitan areas and urban agglomerations, expedited innovations in urban rail transportation equipment technology and products to increase its core competitiveness. The Company created a systematic, modular, standardized and green product platform and technology platform, constantly consolidated and expanded domestic and international markets with high-quality products and services. The Company gave full play to its professional advantage, overall advantages, technological advantage, human resources advantage, capital advantage, supply chain control and management advantage and cost advantage, developed the forward and backward market expansion of our urban transportation business and continued to expand into the service area, general contracting of electromechanical area, and operation and maintenance area. The Company carried out PPP business according to the industry norm, strengthened project management and control, and drove the development of urban rail transit vehicles and related business. The Company accelerated the integration of resources, promoted the development of "Product+" and "System+" businesses supported by digitization and intelligence, and enhanced the capability of full-cycle system solutions.

3. New industry business

The new industry business mainly includes: (1) mechanical and electrical business; (2) emerging industry business.

In the mechanical and electrical business, the Company strived to improve technology platform and the construction of industrial chain and promote upgrade in core business technologies of rail transportation equipment with the focus on mastering core technologies, breaking through key technologies and increasing core competitiveness, and expedited the specialized and scale development of key systems and important spare parts in the industrial, transportation and energy fields. As to the emerging industry, the Company adhered to the principles of "relevance and multi-dimensions, high-end positioning and industry-leading position", and strengthened resource allocation, gave full play to core technological advantages, and established an industrial cluster of clean energy equipment. The Company has developed emerging businesses, with businesses such as wind power equipment and new materials as its important growth poles, and businesses including photovoltaic power, energy storage, hydrogen energy, environmental protection, industrial digital, electric drive systems of vehicles and parts, ship electric drives and marine engineering equipment as its important growth drivers. The new industries, which are experiencing steady development, have become an important part of the Company's business.



4. Modern service business

The modern service business mainly includes: (1) financial business; (2) logistics and trading business; (3) other business.

By adhering to "integration of industry and financing, promoting industry with financing", the Company focused on its principal responsibilities and major businesses, proceeded the optimization and integration of its financial business, strengthened risk control, standardized the construction of financial service platform and investment and financing platform, and accelerated the integrated development of the manufacturing industry and the service industry. The Company made continuous efforts in the industry and financing platform, utilizing industrial funds and domestic and overseas capital management platforms in a comprehensive manner to provide systematic financial solutions for industrial expansion and structural optimization, and to keep enhancing the role of its major businesses in the development as the physical business. The Company developed its modern logistics service by expanding the scope of centralized procurement and promoting the extensive application of intelligent logistics in CRRC's industrial chain. The Company continuously promoted the optimization and development of the "CRRC Procurement (中車購)" e-commerce platform and the CRRC supply chain management e-procurement platform. The "Enterprises-friendly Purchase (宜企拍)" has been optimized and upgraded following the principle of "professional, open, innovative and marketized", and realized the "business + management" function.

5. International business

The Company has implemented the international operation and development plan under CRRC's 14th Five-Year Plan, accelerated the capacity building of platform companies, and gave full play to the roles and initiatives of platform companies, subsidiaries and overseas companies. The Company has insisted on being marketoriented and business-oriented, growth stabilization, efficiency enhancement, reform promotion, structure optimization, power activation and momentum gain, and proactively expanded rail transit and new international industry markets. We have also carried out greenfield investments and joint-venture operation in accordance with the concept of "light assets, emphasis on efficiency and sustainable development", and accomplished the "five transformations". Firstly, transformation from the concept of marketing to the concept of creating values for users; secondly, transformation from marketing of products by single subsidiaries to marketing of system solutions by subsidiaries organized by the headquarters; thirdly, transformation from marketing products in and after processes to marketing solutions before processes; fourthly, transformation from marketing components to marketing subsystems and modules; and fifthly, transformation from sole marketing of products to marketing of "Product+". We will practice the "five-locals model" of "local manufacturing, local procurement, local workforce, local maintenance and local marketing", strengthened brand building and promotion, unleashed the power of the overseas R&D centers, and continuously improved its industry influence and discourse power.



(II) Major products

Product structure	Main product functions
MUs	Mainly include various electric multiple units and diesel multiple units at the speed of 200 km/hour and below, 200-250 km/hour, 300-350 km/hour and above, which are mainly used to provide main line railway and inter-city railway passenger transport services. On the basis of "import, digestion, absorption and re-innovation", the MU products represented by "Fuxing" EMUs have independent intellectual property rights.
Locomotives	Mainly include various DC driving and AC driving electric locomotives and diesel locomotives with the largest traction power of 28,800 KW and the highest speed of 200 km/hour, which are mainly used to provide passenger and goods transport services in main line railway. The Company's locomotive products have independent intellectual property rights.
Passenger carriages	Mainly include seater car, sleeping car, dining car, luggage van, generator car, special vehicles, plateau cars and double-deck railway passenger carriages at the speed of 120-160 km/hour, which are mainly used to provide passenger transport services in main line railway. The Company's passenger carriages have independent intellectual property rights.
Freight wagons	Mainly include various railway gondola trucks, box wagon, flatcar, tank truck, hopper car and other special goods transport trucks, which are mainly used to transport goods for main line railway and industrial and mining enterprises. The Company's freight wagons have independent intellectual property rights.
Urban rail transit vehicles	Mainly include subway vehicles, light-rail vehicles, urban (commuting) vehicles, monorail vehicles, maglev train, tramcar, electronically guided rubber-tyred vehicles, automated guideway rubber-tyred vehicles, etc., which are mainly used to provide commuter and passenger transport services between cities and suburbs. The Company's urban rail transit vehicles have independent intellectual property rights.
Electrical and mechanical equipment	Mainly include traction electric driving and network control system, diesel engine, braking system, cooling and heat transfer system, train operation and control system, passenger information system, power supply system, gear assembly, etc., which are mainly used to complement with MUs, locomotives, urban rail transit vehicles, tracking engineering machinery products in main line railway and inter-city railway, and part of them are provided to third party customers as spare parts. All of the aforesaid products of the Company have independent intellectual property rights.



Product structure

Main product functions

Emerging industries

Mainly include wind power equipment and parts (wind turbines, blades, gearboxes, towers, converters, wind power elastic supports, wind power super capacitors, etc.), new materials (vibration and noise reduction materials, light quantitative materials, membrane materials, aramid, etc.), and multi-industry complete machines, components, and parts products such as electric drive systems of new energy vehicles, photovoltaic power, energy storage, hydrogen energy, environmental protection, industrial digital, heavy machinery, and marine engineering. All of the aforesaid products of the Company have independent intellectual property rights.

(III) Operation model

Main operation model: the Company independently completes the manufacturing, repair, research and development, and production and delivery of rolling stock equipment relying on its own technology, craftsmanship, clean energy equipment production capability and production qualification.

- Production model: As the value of the product of rolling stock and clean energy equipment manufacturing industry per unit is comparatively high, its production model is to "limit production to sales", meaning that the arrangement of production is based on purchase order contracts obtained from customers. Not only does this model avoid excess inventory of finished products, but it also satisfies the needs of customers by arranging for production according to the particular order.
- 2. Purchasing model: A combination of centralized procurement and decentralized procurement is commonly used. For centralized procurement, it mainly adopts the "unified management, two-level concentration" management model in which purchase applications for bulk materials and key components are collected from all subsidiaries of the Company to form a centralized procurement plan for conduction of centralized supplier management assessment, purchase price management, procurement bidding management as well as centralized ordering and centralized settlement by the Company. For other materials, etc., the subsidiaries shall formulate procurement plans according to production requirements and select appropriate suppliers and sign supply contracts through centralized organization of bidding and other methods to achieve centralized procurement. Whether it will be done by the Company or its subsidiaries, a centralized procurement shall be completed on the "CRRC Procurement" e-commerce procurement platform to realize open, transparent and traceable management of CRRC's procurement business to ensure timely supply of raw materials for production and reduce procurement costs.



- 3. Sales model: The Company takes advantage of industry technologies to build and improve technology platforms and product platforms for a variety of rail transit equipment and clean energy equipment in response to user needs, and, for the purpose of providing safe, reliable and affordable products and services, actively participates in open tender or negotiated tender of users inside and outside China, signs supply contracts through bidding and rigorous business negotiations to form orders to guarantee quality and quantity and production on schedule and finally achieve sales.
- 4. Distribution of the industrial chain: The Company has a number of rolling stock equipment and clean energy equipment manufacturing bases and research bases at an internationally advanced level. The Company has formed a complete nationwide industrial chain and production system with the main machinery companies of high-speed MUs, locomotives, urban rail transit vehicles, passenger carriages and freight wagons, and complete machine companies of clean energy equipment as its core and supporting companies as its backbone.
- 5. Distribution of the value chain: The product value of the Company mainly lies in the value chain distribution system of the comprehensive rolling stock equipment with the production of high-speed MUs, high-power locomotives, urban rail transit vehicles, passenger carriages and freight wagons as well as the manufacturing and repairing of related supporting products and manufacturing of clean energy equipment and related supporting products as core value and supplemented with financial products, financial-related products and financial leasing products.
- 6. Scientific and technological innovation model: The Company adheres to the innovation roadmap of "exploring for a generation, pre-researching for a generation, researching and manufacturing for a generation and equipping for a generation", transformed from application-centered single-product development to spectrum product development based on technology platform, and has a two-level research and development management model of "centralizing research and development of technology, jointly developing products and building and sharing capability" in place, gradually building a technological innovation system with "development, synergy, integration, global distribution and autonomy and control", and forming an innovation pattern of "two verticals, two horizontals and one connect".



(IV) Industry status

As the world's leading and diverse rolling stock supplier with advanced technology, CRRC has consecutively ranked first in the world in terms of sales volume of rolling stock equipment for years. CRRC has actively implemented the strategy of building a transportation power, and fully, accurately and comprehensively implemented the new development concept based on the new development stages. We served and integrated into the construction of a new development layout, actively adapted to the new environment and changes, seized market opportunities to accelerate the structural reform, transformation and upgrading. We made great efforts to achieve new breakthroughs in business layout, market expansion, scientific and technological innovation, reform and innovation, management improvement, integration of industry and finance and the Party building "golden card". The position in the rail transit equipment industry has been further consolidated.

III. Significant changes of the Company's major assets during the reporting period

For details, please refer to the relevant content under the "Report of Directors - B. Management Discussion and Analysis - II. Major operation results during the reporting period - (III) Analysis of assets and liabilities".

IV. Analysis of the core competitiveness during the reporting period

Continued leading market position

Since its establishment, CRRC has focused on its principal responsibilities and major businesses, strengthened strategic leadership, deeply grasped opportunities, and actively responded to challenges. It has developed into the world's leading, diverse rolling stock supplier with advanced technology, and received great attention from leaders of the Party and the state. The series of rolling stock equipment represented by Chinese standard high-speed MUs of "Fuxing" EMUs became the "golden card" of China's highend equipment going global. In 2023, the Company accelerated the construction of a world-class enterprise, with the focus on the "one core, three poles, multi points" to continuously optimize its business layout and structural adjustment. The Company has been enjoying a stable position in the rail transit equipment industry; the business of clean energy power generation equipment and low-carbon and zero-carbon transportation equipment has experienced rapid growth; the ability of providing system solutions and the level of integration of industry and financing, informatization and industrialization, etc., has been further enhanced. The Company continued to take a lead in the global rail transit equipment manufacturing industry in terms of economies of scale index. The revenue of rail transit equipment business ranked first in the world, and wind power equipment and polymer composite materials entered the forefront in China.



2. Innovation-driven technological capabilities

CRRC insisted on self-reliance in science and technology, vigorously implemented the innovation-driven development strategy, deepened the reform of the science and innovation system, accelerated the construction of sources of original technologies, continued to advance proprietary innovation capabilities to achieve a major leap from falling behind and catching up to taking the lead. In 2023, the digital transformation has been accelerated, and the level of industrial digitalization covering the entire value chain and the whole process has reached a new level as the Company was awarded with 6 demonstration projects for smart manufacturing factories and 1 demonstration project for outstanding smart manufacturing settings. The Company continued to strengthen the construction of innovation platforms, completed the evaluation and listing of CRRC Research Institute of Digitalization and CRRC Research and Development Center of Metal Materials Technology, completed the acceptance of the national highspeed train industrial measurement and testing center, and was granted the approval of building the national industrial measurement and testing center for key mechanical systems and components of railway transportation equipment. Strengthening research capacity building, the Company has cultivated and formed a graded team of scientific and technological talents led by academicians of the Academy of Engineering and scientists of CRRC and owned 11 national-level R&D institutions, 22 nationally recognized enterprise technology centers, 16 industry R&D institutions and 18 overseas R&D centers. The Company promoted the research and development of major products as follows: The CR450 MUs set a new world record of relative speed of 891 km/hour; the Hangzhou Asian Games customized suburban A-type train with the speed of 120 km/hour was successfully launched and put into operation; the world's first hydrogen-powered trackless autonomous rail rapid transit (ART) system started trial runs in Malaysia; CINOVA 2.0, an independently developed new intercity suburban smart train, was formally launched; the world's first hydrogen-powered suburban train with a 600 km ultra-long endurance was successfully launched; "Wuhan Guangzihao", the first independently developed domestic commercial suspension monorail train, was put into operations; the first set of domestic high-temperature, superconducting, electric suspension all-element test system kicked off its first suspension ride; and the world's highest 20MW offshore semi-direct driven wind turbine was successfully developed.



3. The development direction of transnational operations

CRRC adhered to the path of internationalization, focused on infrastructure interconnection brought about by the Belt and Road Initiative and international production capacity cooperation as an opportunity, leveraged the new trend of multi- and bilateral regional investment and trade cooperation, strived to broaden the reach of the international market, and actively responded to challenges such as the new trend of globalization and accelerating industry competition. It also promoted the "one core, three poles, multi points" in order to realize "going out" of the whole business chain, built a respected international company and achieved the transformation and upgrading as well as steady and healthy development of international operations. In 2023, the Company continued to consolidate its transportation export business. The Company exported the passenger diesel MUs to the UAE for the first time, signed the first full life cycle project with Singapore Land Transport Authority; and the construction of the Belt and Road Initiative has continued to achieve fruitful results: the official opening of the Jakarta-Bandung High-Speed Railway attracted worldwide attention, marking the first Chinese high-speed railway to land overseas with its entire systems, elements and industry chain, and the cumulative number of passengers has exceeded 1 million since its official opening in October; the Laos-China Railway continued to operate safely, and the fast and comfortable "Lancanghao" has become the first choice of transportation for the local people in Laos; the Company signed a commercial contract for sales of high-speed MUs in Serbia during the Belt and Road Initiative Summit in October, marking a major breakthrough in the "going out" of China's high-end rail transit equipment. The Company continued to focus on emerging industries such as wind power equipment and new materials, with a focus on promoting the "going out" of wind power equipment products, and the first batch of high-power wind turbines exported to South America were successfully loaded and shipped. The Company continued to innovate the business model its our international business, and its system solutions tailor-made for rail transportation were gradually recognized and implemented globally, further strengthening the foundation for the development of our international business according to the 14th Five-Year Plan. The "going out" model has been successfully practiced repeatedly to achieve sustainable international market expansion.



B. MANAGEMENT DISCUSSION AND ANALYSIS

I. Discussion and analysis of operation

2023 is the beginning year to fully implement the spirit of the 20th National Congress of the CPC. Under the strong leadership of the Board, the Company insisted on the full implementation of the important instructions proposed by General Secretary Xi Jinping and the major decisions and approaches of the CPC Central Committee and the State Council under the guidance of Xi Jinping Thought on Socialism with Chinese Characteristics for a New Era; firmly grasped the high-quality development as the main task; closely centered around the business working concept of "17348"²; and fully pushed forward the "seven new breakthroughs". The Company has achieved new results in the various endeavours.

- (I) Coordinated efforts to facilitate quality improvement and efficiency enhancement and achieved solid and progressive growth in operating results. The Company adhered to the general principle of seeking progress while maintaining stability and launched in-depth activities to improve quality and enhance efficiency, so as to realize effective improvement in quality and reasonable growth in quantity of operating efficiency. In 2023, the Company achieved revenue of RMB234.262 billion and net profit attributable to shareholders of the listed company of RMB11.712 billion, representing year-on-year growth of 5.08% and 0.50%, respectively. The gearing ratio remained stable, and the investment in research and development remained at the scale and intensity of last year.
- (II) Coordinated efforts to facilitate business layout and achieved remarkable results in market expansion. The rail transit equipment market achieved solid and progressive growth. Focusing on the development direction of environmental protection, heavy load, high speed and cold chain, the Company promoted an incremental breakthrough in the growing market of domestic railway business. The urban rail market continued to grow. The low-traffic EPC of Qingdao Jiaozhou L2 Line, being the first "System+" project, won the bid successfully, and the businesses of design, construction management, system integration, and operation maintenance were realized as a whole. Another breakthrough was made in the new strategic industry market where Songyuan and Baise bases were formally put into production, and the construction of the first offshore wind turbine assembly base of CRRC has started. The international business continued the uptrend. The successful operation of the Jakarta-Bandung High-Speed Railway was honored as a "golden brand" of the Sino-
- 2 "17348" business directions: "1" refers to focusing on the one theme of high-quality development; "7" refers to achieving the seven breakthroughs of business layout, market expansion, scientific and technological innovation, reform and innovation, management improvement, industry-finance integration and the Party building "golden card" establishment; "3" refers to the three dynamics of reform, innovation and digitalization; "4" refers to the four mechanisms of strategy inquiry and review promotion mechanism, world-class enterprise benchmarking mechanism, technological innovation synergy mechanism, and assessment and evaluation incentive mechanism; "8" refers to the eight key tasks of stable growth, market expansion, superior innovation, in-depth reform, management promotion, digitalization and intelligence, risk control, and strengthening the Party building.



Indonesian cooperation in the Belt and Road Initiative by General Secretary Xi Jinping. The contract of the project of high-speed MUs for the Hungary-Serbia Railway was officially signed, marking a major breakthrough in the export of China's high-speed railway to Europe for the first time. The first overseas "System+" project, the overall modernization of Mexico City Metro Line No. 1, was officially opened for operation. The DLS project for the Guadalajara Light Rail Line 4 in Mexico was included in the ESG Action Report of the Belt and Road Initiative.

(III) Coordinated efforts to facilitate management enhancement to fully realize efficiency and effectiveness. The Company has continued to deepen its efforts in its enhancement programs to benchmark against world-class standards. Centered around ten professional management improvement areas, the Company sorted out quantitative indicators, formulated work lists and produced improvement results. Lean management was fully promoted. The Company systematically promoted lean manufacturing across the entire production line, standardization of the entire project system and value synergy in the entire process. Full-scale digital transformation was launched. The Company precisely anchored the overall goal of digital efficiency creation, insisted on systematic planning and integration of point and surface, and accelerated digital transformation and industrial digitization. The Company has made remarkable achievements in green and low-carbon emissions. The carbon peak and carbon neutrality action plan was released in the pursuit of building areen and low-carbon competitiveness. The quality and safety status were generally stable. The "four zeros" goal was achieved by further promoting the annual action of safety management enhancement and the special investigation and rectification action for major accident hazards. The construction of CRRC under the rule of law was further promoted. The overall benchmarking with advanced enterprises was strengthened and the world-class rule of law construction, demonstration and creation action were launched, thereby continuously enhancing the legal compliance management level.

II. Major operation results during the reporting period

In 2023, the Company achieved revenue of RMB234.262 billion, representing a year-on-year increase of 5.08%; net profit attributable to shareholders of the Company was RMB11.712 billion, representing a year-on-year increase of 0.50%. As at the end of December 2023, the total consolidated assets of the Company was RMB471.792 billion, representing a year-on-year increase of 6.71%; net assets attributable to shareholders of the Company was RMB160.973 billion, representing a year-on-year increase of 3.83%; the gearing ratio, which is calculated by dividing the Group's total liabilities by its total assets as at 31 December 2023, was 58.35%, an increase by 1.55 percentage points as compared with that at the beginning of the year. In 2023, the Company entered into new contracts in the value of approximately RMB298.6 billion; as at the end of the period, orders in hand were in the value of approximately RMB270.3 billion, of which international business orders in hand were in the value of approximately RMB112.7 billion.



(I) Analysis of main business

1. Analysis of changes in relevant items in income statement and cash flow statement

Unit:'000 Currency: RMB

		Amount	
	Amount for	for the same	
	the current	period of	
Item	period	previous year	Change (%)
Revenue	234,261,514	222,938,637	5.08
Operating costs	182,101,404	175,625,777	3.69
Selling expenses	9,184,750	7,724,210	18.91
Administrative expenses	13,958,538	13,401,635	4.16
Financial expenses	-212,298	-343,488	-
Research and development			
expenses	14,363,696	13,129,748	9.40
Net cash flow from operating			
activities	14,721,616	23,953,216	-38.54
Net cash flow from investment			
activities	-11,177,322	-8,780,943	-
Net cash flow from financing			
activities	-5,366,691	-11,211,851	-

2. Analysis of revenue and cost

Revenue increased by 5.08% as compared to the same period of the previous year, mainly due to the increase in revenue from railway equipment.

Operating costs increased by 3.69% as compared to the same period of the previous year, mainly because of the increase in revenue from railway equipment. Operating costs increased followed by the increase in revenue. Operating costs increased at a slightly lower rate than revenue due to the different product mix.



(1) Information on main business by industry, product, region and sales model

Unit: '000 Currency: RMB

				Orini.	000 Cui	TELICY. RIVID
		Main busin	ess by industry	1		
						Increase/
				Increase/	Increase/	decrease
				decrease	decrease in	in gross
				in revenue	operating	profit margin
				from the	costs from	from the
				same	the same	same period
				period of	period of	of the
		Operating	Gross profit	the previous	the previous	previous
By industry	Revenue	costs	margin (%)	year (%)	year (%)	year (%)
Railway transportation equipment and their extent industries	234,261,514	182,101,404	22.27	5.08	3.69	Increased by 1.05 ppt
		Main busin	ess by produc			
				Increase/	Increase/	Increase/
				decrease	decrease in	decrease in
				in revenue	operating	gross profit
				from the	costs from	margin from
				same	the same	the same
		0	O C1	period of	period of	period of
Pu product	Dovonuo	Operating	Gross profit	the previous	the previous	the previous
By product	Revenue	costs	margin (%)	year (%)	year (%)	year (%)
Railway equipment	98,190,905	73,382,271	25.27	18.05	16.85	Increased
						by 0.77 ppt
Urban rail transit vehicles	50,333,927	39,619,804	21.29	-9.68	-10.31	Increased
and urban infrastructure						by 0.56 ppt
New industry	80,624,368	65,190,097	19.14	4.56	2.64	Increased
						by 1.51 ppt
Modern service	5,112,314	3,909,232	23.53	-26.12	-23.94	Decreased
						by 2.20 ppt
Total	234,261,514	182,101,404	22.27	5.08	3.69	Increased
						by 1.05 ppt



Main	hilliginace	by region
IVIGILI	Dusiliess	DV ICUIOII

By region	Revenue	Increase/decrease in revenue from the same period of the previous year (%)
Mainland China Other countries or regions	206,528,536 27,732,978	4.01 13.75

Main business by sales model						
					Increase/	Increase/
				Increase/	decrease in	decrease in
				decrease in	operating	gross profit
				revenue from	costs from	margin from
				the same	the same	the same
				period of	period of	period of
		Operating	Gross profit	the previous	the previous	the previous
By sales model	Revenue	costs	margin (%)	year (%)	year (%)	year (%)
Sales by order	234,261,514	182,101,404	22.27	5.08	3.69	Increased by
						1.05 ppt

Explanation of main business by industry, by product, by region and by sales model

Revenue from the railway equipment business increased by 18.05% as compared to the same period of the previous year, mainly due to the significant increase in revenue from the MUs business and the passenger carriage business. Operating costs increased by 16.85% as compared to the same period of the previous year, mainly because the operating costs increased following the increase in revenue. The increase in operating costs was slightly lower than the increase of revenue due to the different product mix.

Revenue from urban rail transit vehicles and urban infrastructure business decreased by 9.68% as compared to the same period of the previous year, mainly due to the decrease in revenue from urban rail transit vehicles. Operating costs decreased by 10.31% as compared to the same period of the previous year, mainly because the operating costs decreased following the decrease in revenue. The decrease in operating costs was slightly higher than the decrease in revenue due to the different product mix.



Revenue from the new industry business increased by 4.56% as compared to the same period of the previous year, mainly due to the increase in revenue of energy storage equipment and general parts and components during the reporting period. Operating costs increased by 2.64% as compared to the same period of the previous year, mainly because the operating costs increased following the increase in revenue. The increase in operating costs was slightly lower than the increase of revenue due to the different product mix.

Revenue from the modern service business decreased by 26.12% as compared to the same period of the previous year, mainly due to the decrease in the scale of the logistics businesses during the period. Operating costs decreased by 23.94% as compared to the same period of the previous year, mainly because the operating costs decreased following the decrease in revenue.

Revenue of the Company increased by 5.08% as compared to the same period of the previous year, and revenue from railway equipment business, urban rail transit vehicles and urban infrastructure business, new industry business and modern service business accounted for 41.92%, 21.49%, 34.42%, 2.17%, respectively, of the total revenue. In particular, revenue generated by the locomotive business of the railway equipment business was RMB27.985 billion; revenue generated by the passenger carriage business was RMB9.699 billion; revenue generated by the MUs business was RMB41.829 billion; revenue generated by the freight wagon business was RMB18.678 billion; revenue generated by the urban rail vehicles of the urban rail transit vehicles and urban infrastructure business was RMB40.237 billion; revenue generated by wind power business of the new industry business was RMB30.998 billion; revenue generated by the railway equipment repair and modification business of the railway equipment business was RMB33.371 billion. The Company sold 883 locomotives, 1,240 passenger carriages, 1,324 MUs, 33,690 freight wagons and 5,684 urban rail subways.

During the reporting period, the Company's revenue from Mainland China increased by 4.01%. Revenue from other countries or regions increased by 13.75%, mainly due to the increase in the deliveries from overseas urban rail transit projects and vehicles during the period.



(2) Analysis of cost

Total

			Ur	nit: '000 Cu	urrency: RMB
	Cost of	f main business b	ov industrv		
			,		Proportion of change of amount for the current period
				Proportion	as compared
				in total cost	to amount
	,	Proportion	Amount	for the same	for the same
	Amount for	in total cost	for the same	period of	period of
Py industry	the current period	for the current	period of the previous year	the previous	the previous
By industry	peliod	period (%)	previous yeur	year (%)	year (%)
Railway transportation equipment and their					
extent industries	182,101,404	100.00	175,625,777	100.00	3.69
	Cost of	main business b	v product		
	0031 01	THAIT DUSINESS D	y product		Proportion
					of change
					of amount
					for the
					current period
				Proportion	as compared
				in total cost	to amount
	,	Proportion	Amount	for the same	for the same
	Amount for	in total cost	for the same	period of	period of
By product	the current period	for the current period (%)	period of the previous year	the previous	the previous year (%)
by product	penou	μειίου (//)	previous yeur	year (%)	yeui (%)
Direct materials	153,273,889	84.17	148,174,022	84.37	3.44
Direct labor costs	10,082,273	5.54	9,604,009	5.47	4.98
Manufacturing costs	10,892,990	5.98	10,327,645	5.88	5.47
Others	7,852,252	4.31	7,520,101	4.28	4.42

100.00

175,625,777

100.00

3.69

182,101,404



(3) Information on major customers and suppliers

In 2023, the procurement by the Company from its top 5 suppliers amounted to RMB9.666 billion, accounting for 7.05% of the total amount of procurement for the year, of which procurement from related parties was RMB0, representing 0% of total procurement for the year.

In 2023, the sales of the Company to its top 5 customers amounted to RMB105.646 billion, accounting for 45.10% of the total sales for the year, of which sales to related parties were RMB0, representing 0% of total sales for the year.

Other descriptions

State Railway Group (including its affiliated railway bureau group company and its subsidiaries) is the largest customer of the Company, sales to which accounted for 38.40% of the total sales of the Company for the year.

None of the Directors of the Company or their close associates or any shareholders holding more than 5% of the Company's share capital has any interest in the above suppliers or customers.

Relationship with customers:

Since the product unit value was relatively high, our sales model mainly consisted of participating in tenders or tender negotiations, through bidding in tenders, communication and negotiation based on historical prices in determining the final price and secure orders. Our sales customers were mainly railway and urban rail transportation operators. Railway customers were divided into railway customers and non-railway customers. Non-railway customers were mainly large-scale plants, mining groups and ports, etc., the demand of which shows a trend of a year-on-year increase. Such customers were fragmented and thus the Company was not over reliant on them. Urban rail transit customers are rail transit operators in different cities and the number of operators has increased year by year. The customers are fragmented, and thus the Company was also not over-reliant on them. For the year ended 31 December 2023, approximately 45.10% of our products were sold to our five largest customers.



Relationship with suppliers:

Our principal raw materials and components were purchased through external procurement while some were supplied by internal production. We have established direct and stable supply channels with our major suppliers and external contracted production units. Since our suppliers were not highly concentrated, there was little risk of overreliance on any single supplier. For the year ended 31 December 2023, approximately 7.05% of our products were manufactured by our five largest suppliers.

3. Expenses

Selling expenses increased by approximately 18.91% as compared to the same period of the previous year, mainly due to the increase in provision for the product quality warranty.

Administrative expenses increased by approximately 4.16% as compared to the same period of the previous year, mainly due to the increase in employee benefits.

Financial expenses were RMB-0.212 billion, compared to RMB-0.343 billion in the same period of the previous year, mainly due to the decrease in foreign exchange income.

4. R&D Investment

(1) Table of R&D investment

Unit: '000 Currency: RMB

Expensed R&D investment for the current period	14,363,696
Capitalized R&D investment in the current period	449,696
Total R&D investment	14,813,392
Proportion of R&D investment in revenue (%)	6.32
Proportion of R&D inputs capitalized (%)	3.04



(2) Table of R&D personnel

Number of R&D personnel in the Company	19,001
Number of R&D personnel as a percentage of the	12.31
total number of personnel in the Company (%)	

Academic structure of R&D personnel

Education level Number of people in education level PhD 385 Postgraduate 8.188 10,428 Undergraduate and below

Age structure of R&D personnel

Age group Number of people in the

> age group 10,380 7.652 969

Below 35

36 to 50

51 or above

(3) Description

In 2023, the Company continued to promote the national "Advanced Rail Transit Key Projects", the "Key Technology Projects under CRRC's 14th Five-Year Plan", "Wind Power Projects" and other science and technology projects. We launched CRRC's 2023 project for cultivation of original technology for a term of 10 years, with 29 projects established. The Company has promoted the implementation and acceptance of 8 collaborative innovation teams in the frontier areas of magnetic levitation, new materials, new energy, light weighting and health management. In 2023, the Company also launched new products for rail transportation, such as locomotives, freight wagons and urban rail vehicles, new products for new industry, such as complete machines run on clean energy, as well as 480 research and development projects for key systems and components, of which, 61 projects were the newly established wind power projects, all being part of the Company's relentless efforts to achieve breakthroughs in crucial key technologies and launch the work of transformation and application of the achievements. Various projects were progressing smoothly, which strongly supports the sustainable and healthy development of the Company.

5. Cash flow

The cash flow from operating activities was a net inflow of RMB14.722 billion, representing a decrease of RMB9.232 billion in net inflow from the same period of the previous year, mainly due to the increase in the cash payments for goods purchased and services received by the Company during the reporting period as compared to the same period of the previous year.



The net cash flow from investing activities was a net outflow of RMB11.177 billion, compared to a net outflow of RMB8.781 billion in the same period of last year, mainly due to the decrease in the cash received by the Company from disposal of investments during the reporting period as compared to the same period of the previous year.

The net cash flow from financing activities was a net outflow of RMB5.367 billion, compared to a net outflow of RMB11.212 billion in the same period of last year, mainly due to the decrease in the cash paid for repayment of debts by the Company during the reporting period as compared to the same period of the previous year.

(II) Explanation on significant changes in profit resulting from non-principal business

During the reporting period, the Company had no significant changes in profit resulting from any non-principal business.

(III) Analysis of assets and liabilities

1. Assets and liabilities

Unit:'000 Currency: RMB

Proportion

					of change
					of amount
					at the end
				Amount	of the period
		Amount at		at the end of	compared
		the end of the		the previous	to amount
	Amount	period as a	Amount at	period as a	at the end of
	at the end	percentage of	the end of the	percentage of	the previous
Name of item	of the period	total assets (%)	previous period	total assets (%)	period (%)
Bills receivables	11,843,906	2.51	19,579,587	4.43	-39.51
Receivables at FVTOCI	11,498,099	2.44	6,735,575	1.52	70.71
Contract assets	33,590,135	7.12	25,148,513	5.69	33.57
Debt investments	1,582,490	0.34	236,361	0.05	569.52
Long-term receivables	6,724,181	1.43	11,343,189	2.57	-40.72
Right-of-use assets	1,880,270	0.40	1,442,775	0.33	30.32
Short-term borrowings	8,129,856	1.72	13,627,730	3.08	-40.34
Deposits from banks and					
other financial institutions	5,816,950	1.23	3,153,979	0.71	84.43
Other receivables	20,243,191	4.29	13,864,172	3.14	46.01
Non-current liabilities due					
within one year	4,252,671	0.90	6,473,081	1.46	-34.30
Lease liabilities	1,545,186	0.33	1,150,855	0.26	34.26
Long-term payables	210,816	0.04	41,412	0.01	409.07
Deferred tax liabilities	571,902	0.12	299,859	0.07	90.72



Other descriptions

Bills receivables decreased by approximately 39.51%, mainly due to the decrease in commercial acceptance bills receivables;

Receivables at FVTOCI increased by approximately 70.71%, mainly due to the increase in bills receivables measured at fair value;

Contract assets increased by approximately 33.57%, mainly due to the increase in contract assets for engineering business;

Debt investments increased by approximately 569.52%, mainly due to the increase in the interbank negotiable certificates of deposit reserved by Finance Company under the Company during the reporting period;

Long-term receivables decreased by approximately 40.72%, mainly due to the decrease in financing lease receivables resulting from the disposal of a subsidiary, Financial Leasing Company;

Right-of-use assets increased by approximately 30.32% as compared to last year, mainly due to the increase in fixed assets leased in the current year;

Short-term borrowings decreased by approximately 40.34% as compared to last year, mainly due to the disposal of a subsidiary, Financial Leasing Company;

Deposits from banks and other financial institutions increased by approximately 84.43%, mainly due to the increase in deposits from banks and other financial institutions of Finance Company under the Company;

Other receivables increased by approximately 46.01%, mainly due to the increase in the Company's borrowings from the CRRCG;

Non-current liabilities due within one year decreased by approximately 34.30%, mainly due to the decrease in the Company's bonds payable due within one year;

Lease liabilities increased by approximately 34.26% as compared to last year, mainly due to the increase in right-of-use assets resulting in the subsequent increase in lease liabilities;

Long-term payables increased by approximately 409.07%, mainly due to the increase in long term payables to a joint venture;

Deferred tax liabilities increased by approximately 90.72%, mainly due to the increase in deductible temporary differences in the current period.



2. Material assets subject to restriction as at the end of the reporting period

For details, please refer to "27. Assets with restrictive ownership title or right of use" in "VII. Notes of Consolidated Financial Statements" in Financial Report.

3. Information on financial assets and financial liabilities held in foreign currency

	31 December	31 December
Item	2023	2022
	(RMB'000)	(RMB'000)
Foreign currency financial assets:		
Cash and bank balances	8,589,326	5,592,106
Held-for-trading financial assets	1,531	13,905
Accounts receivable	4,528,269	4,244,102
Other receivables	247,068	226,670
Long-term receivables (including those due		
within one year)	25,702	316,952
Other non-current financial assets	219,564	215,903
Total	13,611,460	10,609,638
Foreign currency financial liabilities:		
Short-term borrowings	3,237,753	1,401,637
Accounts payable	4,349,136	3,247,423
Other payables	1,908,031	1,381,379
Long-term borrowings (including those due		
within one year)	3,174,931	1,981,271
Lease liabilities (including those due within one year)	509,983	525,568
Total	13,179,834	8,537,278



4. Significant capital expenditure and capital commitment during the reporting period

(1) Significant capital expenditure

	From	From
	January to	January to
	December	December
Item	2023	2022
	(RMB'000)	(RMB'000)
		1 010 505
Fixed assets	1,405,380	1,912,525
Construction in progress	5,468,347	5,284,069
Intangible assets	315,611	593,672
Development expenditures	14,809,227	13,509,763
Total	21,998,565	21,300,029

(2) Capital commitment

As at 31 December 2023, the capital commitments that the Group had contracted but not yet undertaken was RMB4,737 million, which will be used mainly for property, plant, machinery and equipment and other intangible assets.

5. Detailed information on contingent liabilities of the Company

The Company has no significant contingent liabilities other than the guarantees provided by the Company as set out in the section headed "Significant Events – IV. Significant Contracts and Their Implementation" and those items as disclosed in Note XV to the consolidated financial statements of this annual report.

6. Detailed information on mortgaged assets of the Company

	31 December 2023
	Amount
Item	(RMB'000)
Cash and bank balances	2,694,609
Bills receivable	3,079,191
Accounts receivable	71,595
Receivables at FVTOCI	147,068
Contract assets	553,276
Fixed assets	222,488
Intangible assets	760,152
Total	7,528,379



7. Borrowings, corporate bonds and notes

As at 31 December 2023, the Group had total borrowings, bonds and notes of approximately RMB26,001 million, as compared to the total amount of approximately RMB26,230 million as at 31 December 2022.

As at 31 December 2023, out of the total borrowings, bonds and notes of the Group, RMB19,593 million was denominated in Renminbi, RMB1,067 million was denominated in USD, and RMB1,588 million was denominated in Euro.

The Group's long-term interest-bearing borrowings, bonds and notes and short-term interest-bearing borrowings, bonds and notes as at 31 December 2023 were RMB6,985 million and RMB19,016 million, respectively.

As at 31 December 2023, the total bank and other borrowings of the Group with floating interest rates amounted to RMB8,112 million, as compared to RMB5,266 million as at 31 December 2022.

	31 December	31 December
	2023	2022
	Amount	Amount
	(RMB'000)	(RMB'000)
Within one year (starting date and		
ending date inclusive)	19,016,368	20,133,392
One to two years	1,617,289	1,796,648
Two to five years	2,132,942	1,449,807
Over five years	3,234,629	2,849,667
Total	26,001,228	26,229,514

8. Cash and cash equivalents

As at 31 December 2023, the cash and cash equivalents owned by the Group amounted to approximately RMB46,067 million, of which RMB37,933 million was denominated in RMB; RMB2,516 million was denominated in USD; and RMB2,171 million was denominated in Euro.

(IV) Analysis of industrial and operational information

Please refer to "Report of Directors - A. Business Overview" and "Report of Directors - B. Management Discussion and Analysis - I. Discussion and analysis of operation" for relevant information.



(V) Analysis of investment

1. Overall analysis of external equity investment

As of the end of the reporting period, the long-term equity investment of the Company was RMB21.379 billion, representing an increase of RMB3.118 billion or 17.08% from the beginning of the year, which was mainly due to the new investment in China National Foreign Trade Financial & Leasing Co., Ltd., an associate of the Company, during the period. For details, please refer to Note VII.15 Long-term equity investments to the financial statements.

(1) Significant equity investment

Unit: '000 Currency: RMB

Name of investee company	Principal business	Whether the subject involves in Company' main business		Amount of Shinvestment		Whether consolidate into the financial statements g of the Company	d Statement item (if applicable)	Source of funding	Cooperative partner (if applicable)	Investment pereiod (if any)	Progress as at the balance sheet date	gain (if		Whether involved in dilitigation	Date of disclosure (if any)	Reference to disclosure (if any)
CRRC Hongkong	Import trade, export trade, franchising, investment, etc	Yes	Capital increase	2,180,000	100%	Yes	Long-term equity investment	Self-finance) -	-	Completed	-	-	No	31 March 2023	Announcement of resolutions on the eleventh meeting of the third session of the Board of CRRC Corporation Limited
Electric Drive	R&D and manufacturing of auto parts and accessories; and R&D and manufacturing of electric motors and its control systems, etc.	Yes	New establishment	832,974.9	83.30%	Yes	Long-term equify investment	Existing assets and currency	Hofer Powertrain International GmbH (浩夫 爾動力總成 國動力總成 國際有限公司) and Guangxi Minsheng Electric Drive New Energy Investment Partnership (山市社會 Partnership) (海大全事等) (海大全事等) (東全事》企業(市民全事》企業(市民全事》企業(市民全事》)。) etc.	Law 1895	Still in execution	-	-	No	2 August 2023	(Lin 2023-006) Announcement of resolutions on the fourteenth meeting of the third session of the Board of CRRC Corporation Limited (Lin 2023- 023)
Energy Technology Co., Ltd.	Engineering and technology research and experimental development; technical services and technology development; and soles of wind turbines and parts, photovoltaic equipment and components, etc.	Yes	New establishment	1,000,000	100%	Yes	Long-term equity investment	Own funds		-	Still in execution	-	-	No	26 August 2023	Announcement of resolutions on the fifteenth meeting of the third session of the Board of CRRC Corporation Limited (Lin 2023-025)
CRRC (Chongqing) Intelligent Roilway Transportation Technology Co., Ltd. (中車(重慶)智 碧敏證立遊技術有 限公司)	Inspection and testing	Yes	New establishment	200,000	100%	Yes	Long-term equity investment	Own funds	-	-	Still in execution	-	-	No	28 October 2023	Announcement of resolutions on the seventeenth meeting of the third session of the Board of CRRC Corporation Limited (Lin 2023-036)
CRRC Sifang	services, etc. R&D and manufacturing of railway MUs, passenger corriages and urban rail transit vehicles; and repair services for railway MUs and high-end passenger corriages etc.	Yes	Capital increase	2,559,030.973	97.81%	Yes	Long-term equity investment	Existing equity	-	-	Completed	-	-	No	16 Decembe 2023	er Announcement of resolutions on the eighteenth meeting of the third session of the Board of CRRC Corporation Limited (Lin 2023- 048)
Total	/	/	/	6,772,005.873	/	/	/	/	/	-	/	-	-	/	/	/



On 30 March 2023, the 11th meeting of the third session of the Board of the Company considered and approved the "Resolution on the Capital Increase by CRRC Corporation Limited to CRRC International Co., Ltd. and the Capital Increase by CRRC International Co., Ltd. to CRRC Hongkong Co., Ltd.". For details, please refer to the "Announcement of Resolutions of the 11th Meeting of the Third Session of the Board of Director of CRRC Corporation Limited" (Lin 2023-006) dated 30 March 2023 published by the Company. As at the end of the reporting period, the payment of the capital increase amount has been completed.

On 1 August 2023, the 14th meeting of the third session of the Board of the Company considered and approved the "Resolution on the Establishment of Hunan CRRC Electric Drive Technology Co., Ltd. (湖南中車電驅技術有限公司) by Times Electric, a subsidiary of CRRC ZELRI". It was agreed that Times Electric, a subsidiary of CRRC ZELRI, a wholly-owned subsidiary of the Company, would establish Hunan CRRC Times Electric Drive Technology Co., Ltd. (subject to the industrial and commercial registration). For details, please refer to the "Announcement of Resolutions of the 14th Meeting of the Third Session of the Board of Director of CRRC Corporation Limited" (Lin 2023-023) dated 1 August 2023 published by the Company. As at the end of the reporting period, the investee company has been granted a business license under the name of "Hunan CRRC Times Electric Drive Technology Co., Ltd. (湖南中車時代電驅科技有限公司)".

On 25 August 2023, the 15th meeting of the third session of the Board of the Company considered and approved the "Resolution on the Establishment of CRRC New Energy Technology Co. Ltd. (中車新能源技術有限公司)". It was agreed that the Company would jointly contribute to establish CRRC New Energy Technology Co. Ltd. (subject to the industrial and commercial registration) with CRRC ZELRI, a wholly-owned subsidiary of the Company, and Shandong Wind Power, a wholly-owned subsidiary of the Company. For details, please refer to the "Announcement of Resolutions of the 15th Meeting of the Third Session of the Board of Director of CRRC Corporation Limited" (Lin 2023-025) dated 25 August 2023 published by the Company. As at the end of the reporting period, the investee company has been granted a business license under the name of "CRRC Qihang New Energy Technology Co., Ltd. (中車啟航新能源技術有限公司)".



On 27 October 2023, the 17th meeting of the third session of the Board of the Company considered and approved the "Resolution on the Establishment of CRRC Digital Intelligent Rail Transport Technology Co., Ltd. (中車數智軌道交通技術有限公司)". It was agreed that CRRC Changchun, CRRC ITET, CRRC Sifang, CRRC Zhuzhou, CRRC Dalian and CRRC Tangshan. would jointly contribute to the establishment of CRRC Digital Intelligent Rail Transport Technology Co., Ltd. (subject to the industrial and commercial registration). For details, please refer to the "Announcement of Resolutions of the 17th Meeting of the Third Session of the Board of Director of CRRC Corporation Limited" (Lin 2023-036) dated 27 October 2023 published by the Company. As at the end of the reporting period, the investee company has been granted a business license under the name of "CRRC (Chongqing) Intelligent Railway Transportation Technology Co., Ltd. (中車(重慶)智慧軌道交通技術有限公司)".

On 15 December 2023, the 18th meeting of the third session of the Board of the Company considered and approved the "Resolution on the Capital Increase to CRRC Qingdao Sifang Co., Ltd.". It was agreed that CRRC Sifang Co., Ltd. (中車四方車輛有限公司), a wholly-owned subsidiary of the Company, would increase the capital of CRRC Sifang, its controlling subsidiary, with its entire equity interests in Qingdao CRRC Sifang Rolling Stock Co., Ltd. (青島中車四方軌道車輛有限公司). For details, please refer to the "Announcement of Resolutions of the 18th Meeting of the Third Session of the Board of Director of CRRC Corporation Limited" (Lin 2023-048) dated 15 December 2023 published by the Company. As at the end of the reporting period, the capital increase has been completed.

(2) Significant non-equity investment

On 30 March 2023, the "Resolution on the Manufacturing Base Project of Electric Drive Systems and Key Components of New Energy Passenger Car of Times Electric under CRRC ZELRI" was considered and approved at the eleventh meeting of the third session of the Board of the Company. For details, please refer to the "Announcement of Resolutions of the 11th Meeting of the Third Session of the Board of Directors of CRRC Corporation Limited" (Lin 2023-006) dated 30 March 2023 published by the Company. As of now, the project is still under implementation.

On 15 September 2023, the "Resolution on the Project to Build the Industrial Upgrading Capacity of the Transmission Systems for High-power Wind Turbines of CRRC QSYRI" was considered and approved at the sixteenth meeting of the third session of the Board of the Company. For details, please refer to the "Announcement of Resolutions of the 16th Meeting of the Third Session of the Board of Directors of CRRC Corporation Limited" (Lin 2023-030) dated 15 September 2023 published by the Company. As of now, the project is still under implementation.



(3) Financial assets measured at fair value

Unit: '000 Currency: RMB

Asset class	Opening balance	Gains/losses from changes in fair value during the current period	Aggregate changes in fair value included in equity	Provision for impairment loss during the current period	Amount purchased during the current period	Amount disposed/ redeemed during the current period	Other changes	Closing balance
Held-for-trading financial assets	10,431,092	414,420	-	-	23,957,623	-25,873,736	3,329	8,932,728
2. Other equity instrument investment	2,692,227	-	-46,846	-	230,000	-68,859	1,668	2,808,190
3. Receivables at FVTOCI	6,735,575	-	-60,304	80	-	-	4,822,828	11,498,099
4. Other non-current financial assets	215,903	-	-	-	-	-	3,661	219,564
Total	20,074,797	414,420	-107,150	80	24,187,623	-25,942,595	4,831,486	23,458,581

Private equity fund investments

On 15 December 2023, the "Resolution on the Establishment of Huayu High-Tech Transportation Control Industry Chain Investment Fund Partnership (Limited Partnership) (華輿高新交控產業鏈投資基金合夥企業(有限合夥)) by CRRC Capital Management Co., Ltd. (中車資本管理有限公司)" was considered and approved at the 18th meeting of the third session of the Board of the Company. For details, please refer to the "Announcement of CRRC Corporation Limited Regarding the Establishment of Huayu High-Tech Transportation Control Industry Chain Investment Fund Partnership (Limited Partnership) Initiated by a Subsidiary" (Lin 2023-049) dated 15 December 2023 and the "Progress Announcement of CRRC Corporation Limited Regarding the Establishment of Huayu High-Tech Transportation Control (Wuhu) Industry Chain Investment Fund Partnership (Limited Partnership) Initiated by a Subsidiary" (Lin 2023-052) dated 28 December 2023 published by the Company. As of now, the above fund has completed the filing with the Asset Management Association of China.



(VI) Significant sale of assets and equity

On 15 December 2023, the 18th meeting of the third session of the Board of the Company considered and approved the "Resolution on Capital Increase of Zhuzhou CRRC Times Semiconductor Co., Ltd. (株洲中車時代半導體有限公司)". It was agreed that Zhuzhou CRRC Times Semiconductor Co., Ltd., a controlled subsidiary of Times Electric, a listed company controlled by the Company, would implement capital increase to introduce investors. For details, please refer to the "Announcement of Resolutions of the 18th Meeting of the Third Session of the Board of Director of CRRC Corporation Limited" (Lin 2023-048) dated 15 December 2023 published by the Company. As at the end of the reporting period, the project is still under implementation.

(VII) Analysis of major companies controlled or invested in by the Company

Unit: '000 Currency: RMB

Company name	Products and scope of main business	Registered capital	Total assets at the end of the period	Net assets at the end of the period attributable to the shareholders of the parent company	Net profit from January to December 2023 attributable to the shareholders of the parent company	Revenue from January to December 2023	Operating profit from January to December 2023
CRRC Sifang	R&D and manufacturing of railway Mus, passenger carriages and urban rail transit vehicles; and repair services for railway Mus and high-end passenger carriages etc.	7,068,826	76,037,240	20,788,050	2,454,030	32,902,542	2,883,280
CRRC Changchun	Design, manufacturing, repair, sale and lease of railway passenger carriages, Mus, urban rail transit vehicles and the accessories thereof, as well as related technical services and technical consultancy etc.	6,277,764	65,860,103	23,683,836	2,144,912	29,310,616	2,282,622
CRRC Zhuzhou	R&D and manufacturing of railway electric locomotives, MUs and urban rail transit vehicles etc.	5,528,330	38,652,128	11,882,553	1,541,889	24,463,515	1,891,422
CRRC ZELRI	Research and manufacturing on electric drive and control technologies related to rail transit and relevant electrical equipment; and research and development and manufacturing of railway locomotives and accessories thereof etc.	9,126,840	91,445,790	23,075,145	1,153,579	52,308,997	3,454,347



(VIII) Structured entities controlled by the Company

There were no structured entities under the control of the Company during the reporting period.

III. Discussion and analysis on the Company's future development

(I) Landscape and trend of the industry

1. Macro policy

In 2023, the economic operation in China rebounded and improved, high-quality development was solidly promoted, and the comprehensive construction of a modernized socialist country took a solid step forward. However, there is insufficient effective demand, overcapacity in certain industries, weak social expectations, more risks and potential hazards, blockages in the domestic cycle, and rising complexity, severity and uncertainty in the external environment. All in all, the favorable conditions for China's development are stronger than the unfavorable factors, and the basic trend of economic recovery and long-term improvement has not changed. In 2024, China will continue to consolidate and strengthen the upward trend of economic recovery. The country will fully implement the new development concept, accelerate the construction of a new development pattern, focus on promoting high-quality development, comprehensively deepen the reform and opening up, promote a high level of self-reliance and self-improvement, increase the intensity of macroeconomic regulation, coordinate the expansion of domestic demand and deepen the supplyside structural reform, and continue to promote the economy to realize an effective enhancement of quality and a reasonable growth in quantity. According to the comprehensive judgment, the development of CRRC is still in a period of important strategic opportunities.



In the "14th Five-Year Plan for National Economic and Social Development of the People's Republic of China and the Outline of Long-term Objectives for 2035" published in March 2021, it was proposed to accelerate the construction of a powerful manufacturing country with strength in product quality, promote the deep integration of advanced manufacturing industry and modern service industry, strengthen the supporting and leading role of infrastructure, and build a modern industrial system with coordinated development of real economy, scientific and technological innovation, modern finance and human resources; consolidate and improve the competitiveness of the whole industrial chain in areas like high-speed rail based on the advantages of industrial scale, supporting advantages and first mover advantages in some fields, and build a strategic global industrial chain from complete machine products in line with the direction of industrial reform in the future; build leading enterprises that possess core competitiveness and can dominate in their respective ecosystems; cultivate advanced manufacturing clusters and promote the innovative development of advanced rail transit equipment and other industries. It was also proposed to promote the R&D and application of CR450, Chinese standard MUs of high speed level, and genealogical Chinese standard subway trains. It was proposed to speed up the construction of a powerful transportation country, build a modern comprehensive transportation system, promote the integrated development of various modes of transportation, and improve the network effect and operation efficiency; improve the comprehensive transportation channels, strenathen the construction of strategic main channels towards Xinjiang and Tibet, the central and western regions, and areas along rivers, coasts and borders, orderly promote the upgrading and expansion of channels with limited capacity, and strengthen the connectivity with neighboring countries; build a fast network and basically connect the "eight vertical and eight horizontal" highspeed railways; improve the mail line network, speed up the construction of ordinary speed railways and the electrification transformation of existing railways, and optimize the railway passenger and freight layout; promote the integration of transportation in city agglomerations and metropolitans, accelerate the construction of intercity railways and municipal (suburban) railways, and orderly promote the development of urban rail transit; improve the traffic accessibility and promote regional railway construction; build a multi-layer integrated comprehensive transportation hub system, optimize the layout of hub stations, promote intensive and comprehensive development, improve the collecting and distribution system, and develop intermodal transportation of passengers and goods.



In the Outline of Strategic Planning for Expanding Domestic Demand (2022-2035) published in December 2022, the theme of promoting high-quality development and the fundamental aim of meeting the growing needs of the people for a better life were proposed through firmly grasping the strategic base point of expanding domestic demand, accelerating the cultivation of a complete domestic demand system, strengthening demand-side management, promoting the formation of a strong domestic market, making efforts to open up the domestic economic cycle and promoting positive interaction between domestic and international cycles. It was proposed to strengthen the construction of transportation infrastructure, improve the national comprehensive three-dimensional transportation network with railways as the artery, promote the construction of the framework of "6 axes, 7 corridors and 8 channels", speed up the construction of the national railway network, open up the connective of the "eight vertical and eight horizontal" highspeed railways, promote the construction of regional links in an orderly manner, speed up the construction of ordinary-speed railways as well as the renovation and upgrading of existing railways, support the completion of inter-city railway networks in key city clusters, promote the development of urban (suburban) railways and urban railway transportation in key metropolitan areas, and integrate with the main railway line. It was proposed to strengthen the construction of energy infrastructure, significantly increase the level of clean energy utilization, build multi-energy complementary clean energy bases, accelerate the construction of large wind power and photovoltaic bases with a focus on deserts, the Gobi and wildernesses, promote the construction of new power systems, and enhance the capacity of clean energy consumption and storage. It was also proposed to promote the high-quality development of the manufacturing industry, to build China into a country with strong production and guide all kinds of high-quality resources and elements to converge to the manufacturing industry. The green way of life that is economical and intensive was advocated, with planning and building of urban and rural infrastructure in accordance with the concept of green, low-carbon cycles, recommendation of green and low-carbon travel and development of urban public transport.



In the mid-term evaluation report on the implementation of the "14th Five-Year Plan for the National Economic and Social Development of the People's Republic of China and the Outline of Long-term Objectives for 2035" released in December 2023, it was proposed that efforts should be made to push forward the new type of industrialization and accelerate the construction of a modernized industrial system. We should insist on focusing the physical economic development, promoting the high-end, intelligent and green development of the manufacturing industry, and accelerating the construction of a manufacturing powerhouse. We should enhance the resilience and safety level of the supply chain of the industrial chain and implement in-depth industrial foundation reconstruction projects and major technology and equipment tackling projects. We should promote the transformation and upgrades of traditional industries such as iron and steel, nonferrous metals, petrochemicals and chemicals, building materials, light industry, textiles and Chinese medicine, so as to enhance their status and competitiveness in the global industrial division of labor. We should consolidate the leading position of advantageous industries such as rail transportation equipment, shipping and marine engineering equipment, power equipment, new energy vehicles, solar and photovoltaic energy, communication equipment and power batteries. We should promote the development of strategic emerging industries into integrated clusters, build a number of new growth engines such as new generation information technology, intelligent (connectivity) automobiles, new energy, new materials, high-end equipment, aviation and aerospace, biomedicine and high-end medical equipment, and security and emergency equipment, and accelerate the scale application of Beidou. We should carry out forward-looking planning and layout on a number of future industries to accelerate the formation of new quality productivity. We should vigorously develop productive service industries and promote the deep integration of modern service industries with advanced manufacturing industries and modern agriculture. We should accelerate the development of the digital economy, promote the deep integration of the digital economy and the real economy, formulate and implement the "1+N" action plan for the digital transformation of the manufacturing industry, deeply implement smart manufacturing projects, accelerate "intellectual change and digital transformation" of industries, and cultivate the development of digital industry clusters. We should also implement green manufacturing projects in an indepth manner.



2. Industry policy

The Outline for Building China's Strength in Transportation (《交通強國建設綱要》) published by the CPC Central Committee and the State Council in September 2019 stated that by 2035, a modern and comprehensive transportation system will have been basically formed, a "national 123 transportation circle" (one-hour commute in urban areas, two-hour travel between the cities of a conurbation, and threehour reachability of major cities nationwide) and a "global 123 fast movement of goods circle" (one-day domestic delivery, two-day delivery to neighboring countries, and three-day delivery to global major cities) will have been basically established, the transportation technology innovation system will have been basically built with the installation of advanced and safe transportation key equipment, and the international competitiveness and influence of transportation will have been significantly improved. The transportation equipment should be advanced and applicable, sound and controllable. The research and development of new types of vehicles should be strengthened, and major breakthroughs in 30,000-ton heavyduty trains and high-speed wheel-rail freight trains at a speed of 250 km/hour should be achieved. The Outline also promoted new energy, clean energy, intelligent, lightweight, environmentally friendly transportation equipment and full sets of technical equipment, and widely application of emerging equipment and facilities such as intelligent high-speed railways, etc.



The Planning Outline of the National Comprehensive Three-Dimensional Transportation Network (《國家綜合立體交通網規劃綱要》) published by the CPC Central Committee and the State Council in February 2021 stated that by 2035, a modern and high-quality national comprehensive three dimensional transportation network with the feature of being convenient, smooth, economic, efficient, green, intensive, intelligent, advanced, safe and reliable will have been basically formed, the goal of international and domestic connectivity, three-dimensional accessibility in national major cities, effective coverage of county-level points will have been achieved, and the "national 123 transportation circle" and "global 123 fast movement of goods circle" will have been strongly supported. Through the construction of comprehensive three-dimensional transportation network with the railway as the artery, the highway as the base, and the comparative advantage of waterway and civil aviation being fully played, by 2035, the total physical line length of the national comprehensive three-dimensional transportation network will reach about 700,000 kilometers. Total length of the national railway network will reach about 200,000 kilometers, of which about 70,000 kilometers will be covered by high-speed railways (including part of inter-city railways) and about 130,000 kilometers will be covered by ordinary-speed railway (including part of urban railways); the high-speed railway network with the "eight vertical and eight horizontal lines" high-speed artery railways as the framework, and the regional high-speed railways being connective, and the ordinary-speed railway network with certain vertical and horizontal ordinary-speed artery railways as the framework, and the regional ordinary-speed railways being connective will be built; the intercity railway network in key urban agglomerations including Beijing-Tianjin-Hebei Region, Yangtze River Delta, Guangdong-Hong Kong-Macao Greater Bay Area and two-city economic circle in the Chengdu and Chongqing regions will be completed first, followed by the gradually building of inter-city railway network in other urban agglomerations; the high-speed maglev railway layout and test line construction among megacities will be researched and advanced. The Company will strengthen the traffic connection of the 4 poles of the Beijing-Tianjin-Hebei, the Yangtze River Delta, the Guangdong-Hong Kong-Macao Greater Bay Area, and the Chengdu-Chongqing region twin-city economic circle, the 8 areas in the middle reaches of the Yangtze River, the Shandong Peninsula, the west coast of the Straits, the Central China, Harbin and Changchun, South Central Liaoning, the Beibu Gulf and the Central Shaanxi Plain, and the 9 clusters including Hohhot, Baotou, Ordos and Yulin, Central Guizhou, Central Yunnan, Central Shanxi, Northern Tianshan Mountain, Western Lanzhou, Ningxia along the Yellow River, Lhasa and Kashgar, to build the main skeleton of the national comprehensive three-dimensional transportation network consisting of 6 main axes, 7 corridors and 8 passages.



In the "14th Five-Year Plan for the Development of Modern Comprehensive Transportation System" issued on 9 December 2021, it was proposed to promote the application of advanced transportation equipment, promote advanced and applicable transportation equipment, carry out the R&D and application of CR450, Chinese standard MUs of high speed level, and genealogical Chinese standard subway trains, and promote the technical equipment of railway heavy haul transportation; promote the R&D of new equipment such as underwater robots and deep diving equipment; promote the development of intelligent storage and distribution facilities and equipment; consolidate and enhance the competitiveness of the whole industrial chain in high-speed rail and other fields, and create Chinese standards and Chinese brands in the areas of rail transit and other technical equipment. It was proposed to consolidate the foundation for innovation and development, promote the self-reliance and independence of transportation science and technology, strengthen the R&D of key core technologies in the area of transportation, accelerate the R&D of key components such as bearings, basic technology platforms and software and hardware systems, and promote the realization of independent control and industrialization; strengthen forward-looking and strategic technical research reserves in the area of transportation, and carry out research and demonstration of highspeed maglev technology. It was proposed to comprehensively promote the green and low-carbon transformation, adhere to the concept that clean environment is valuable, give priority to ecology, comprehensively promote the green and low-carbon transformation in the whole life cycle of transportation planning, design, construction, operation and maintenance, jointly promote pollution and carbon reduction, form a long-term mechanism for green and low-carbon development, and make transportation more environmental friendly and travel in a more low-carbon manner.

In the New Urbanization Implementation Plan under the 14th Five-Year Plan promulgated in July 2022, it was proposed to cultivate modernized urban areas in an orderly manner, improve transportation connectivity and convenience in urban areas, develop inter-city railways and urban (suburban) railways in an orderly manner by coordinating the utilization of existing lines and new lines, develop urban railways in an orderly manner to promote the effective interconnection of inter-city and intracity transportation and the "integration of the four railway networks". It was proposed to strengthen the support of comprehensive traffic and transportation networks, basically connect comprehensive transportation corridors, increase the coverage of railways and expressways in cities, build integrated transportation networks for city clusters, accelerate the construction of inter-city railways and urban (suburban) railways in Beijing-Tianjin-Hebei, the Yangtze River Delta and the Guangdong-Hong Kong-Macao Greater Bay Area, orderly promote the construction of multi-level railway transportation in the Chengdu-Chongging region twin-city economic circle and other key city clusters, with the goal of adding 3,000 km of new inter-city railways and urban (suburban) railways and basically realizing a two-hour access between major cities by 2025.



In the "Implementation Plan for Promoting High-Quality Development of New Energy in the New Era" promulgated in May 2022, it was proposed to innovate the mode of development and utilization of new energy, accelerate the construction of large wind and photovoltaic bases with a focus on deserts, the Gobi and wildernesses, and increase efforts to plan and build new energy supply and consumption systems supported by large wind and photovoltaic bases as well as clean, efficient and advanced energy-saving coal power in their vicinity, and carried by stable, safe and reliable ultra-high voltage transmission and transformer lines. It was also proposed to support and guide the healthy and orderly development of the new energy industry, promote systematic research by enterprises, research institutes and universities on issues such as the safety, stability and reliability of power systems which are gradually increasing the new energy proportion, propose solutions to promote breakthroughs in key technologies such as high-efficiency solar cells and advanced wind power equipment, and accelerate the technological upgrade of key basic materials, equipment and parts.

3. Industrial investment planning

According to the 2023 Statistical Bulletin of National Economic and Social Development and the 2023 Statistical Bulletin of China State Railway Group Co., Ltd., the fixed asset investment of RMB764.5 billion was completed for the national railway, representing year-on-year growth of 7.5%, and 3,637 kilometers of new lines were put into operation, of which 2,776 kilometers were high speed railways, demonstrating the effectiveness of the services in ensuring the country's major strategies. The Jakarta-Bandung High-Speed Railway was officially launched, the role of the Laos-China Railway as the international golden corridor has become more significant while the number of China-European shuttle trains grew strongly. The volume of freight transportation remained stable, while passenger transportation grew significantly. The total volume of freight transportation by railways across the country reached 50.1 billion tons, representing an increase of 1.5% over the previous year, and the total number of passengers transported by railways across the country was 3.85 billion, representing an increase of 130.4% over the previous year. According to the 2023 urban railway newsflash issued by China Association of Metros, in 2023, three cities, namely Honghezhou, Chuzhou and Xuchang, introduced urban railways, and in 2023, 884.55 kilometers of new urban railway lines, 26 new lines and 27 newly opened rear sections or extension sections of existing lines were added. From the perspective of transportation capacity, in 2023, the new large capacity system (subway) of 539.50 kilometers were added, accounting for 60.99%; medium capacity system (including light rail and urban express railway) of 237.62 kilometers were added, accounting for 26.86%; and low-capacity system (including trams, electronically guided rubbertyred systems, rail-guided rubber-tyred systems and suspension monorail) of 107.43 kilometers were added, accounting for 12.15%.



According to the working meeting of China State Railway Group Co., Ltd., in 2024, the national railway aims to send 3.855 billion passengers and 3.931 billion tons of goods, and fully complete the national railway investment task. More than 1,000 kilometers of new lines will be put into production, bringing about the total transportation revenue of RMB1 trillion, representing a year-on-year increase of RMB35.9 billion or 3.7%.

CRRC continuously keeps abreast of the international and domestic political and economic situation and dynamics, and industry development trends, to study and make judgement on the market demand. The Company will meet the existing market demand based on the model of "limit production to sales" to ensure the timely delivery and safe operation of major products. By sticking to supply-side structural reform and capturing the strategic opportunities of the Belt and Road Initiative, construction of national railway network, construction of inter-city and city (suburban) railway, construction of urban rail transit, and adjustment of transportation structure, etc., the Company will continuously strengthen innovation-driven, rationalize allocation of resources, optimize product structure, and make innovations in business model to provide more intelligent, efficient, environmentally friendly and reliable rail transit equipment and system solutions with full life cycle, and achieve the win-win results with stakeholders.

(II) Development strategies of the Company

The "14th Five-Year" strategic plan: based on the new development stage, it will implement the new development concept, and build a new development pattern. By taking the promotion of high-quality development as the theme, and with reform and innovation as the fundamental driving force, it will practice the strategy of the construction of China into a powerhouse of science and technology, manufacturing, transportation and quality. It will work to create an innovation-driven business development system with six characteristics (digitalization, high-end, green, internationalization, coordination, and branding), and an efficient and compliant management system of "five forces" (namely, strategic leadership, emerging strategic leadership, organizational reform strength, value creativity, risk prevention and control), and strong Party building and leading system of "five guarantees" (namely, political guarantee, ideological guarantee, organizational guarantee, talent guarantee, discipline guarantee). It will build new CRRC with good development prospects, excellent operating performance, beautiful social image, high happiness index, and strong Party building leadership, and become a world-class highend equipment manufacturer and system solution provider with rail transit equipment as its core and global competitiveness.



1. Railway equipment business

While highlighting global competitiveness, innovation, influence and control, the Company works to establish a full-factor market management philosophy, maintain domestic market share, and stabilize the No.1 place in the global industry scale. It will deepen the follow-up cooperation strategy with major customers such as the State Railway Group, actively adapt to the development trends of high-speed, heavyload, service-based, intelligent-oriented, and green development, and continue to enhance the market response, product development and quality assurance capabilities of the main railway line and provide strong support for the high-quality development of China's railway. It will build a collaborative and integrated aftersales service system, deepen the construction of parts centers, forming an integrated after-sales service solution. It will also carry out in-depth product maintenance and overhaul technology research, vigorously expand the maintenance business, and strengthen and improve the overhaul business. It will enhance product life cycle service capabilities, build a product life cycle technology and cost framework system, build a life cycle management big data platform, and accelerate the transition from manufacturing to "Product+".

2. Urban rail transit vehicle and urban infrastructure business

The Company will conduct in-depth research and overall planning of the top-level design of eight smart urban rail systems, promote serialized demonstration applications of Chinese standard subway trains, and actively develop new-standard small and medium-sized urban rail equipment such as trams, maglev, monorail, APM, etc., to help the development of new urbanization. It will vigorously develop mainline railways, inter-city railways, urban (suburban) railways, and urban rail transportation equipment that adapt to the integrated development of multi-level, multi-mode, and multi-standard rail transit systems to meet the diverse needs of the development of urban agglomerations and metropolitan areas in China. It will give full play to the Company's overall advantages, strengthen planning and design consulting, mechanical and electrical integration and general contracting, construction project general contracting and consulting, operation services and consulting, investment and financing support, gradually forming the entire industry chain systematic solution capability of the rail transit industry.



3. New industry business

The Company will accelerate the serialization, genealogy, standardization, and modularization of core systems and key components, enhance core competitiveness, and expand the global market, creating individual champions and invisible champions. By emphasizing specialization, scale, growth and high-quality development, it will focus on transportation, energy, and industry, and expand and cultivate strategic emerging businesses in accordance with the principles of "resource coordination, high-end positioning, classified management, superior advancement and inferior retreat". It will strengthen innovation drive, stimulate the vitality of the main body, integrate key resources, promote coordinated development, and form competitive products, and strive to build wind power equipment, new materials, photovoltaic inverters, energy storage systems businesses into pillar businesses with prominent industry positions, good economic benefits, and obvious supporting roles, which are important business growth driver of the Company. It will strengthen industrial research, integrate innovative elements, build core capabilities, enhance vitality, and cultivate and develop new energy vehicle drive systems, hydrogen energy, mining vehicles, digitalization, multimodal transportation, cold chain and other businesses, which will become the new business growth point of the Company.

4. Modern service business

The Company will highlight the supporting role, driving role, synergy effect, and risk prevention and control. Based on the principle of overall benefit maximization of CRRC, it will focus on serving the main business industry, innovate business models, optimize the allocation of elements, standardize internal operations, and steadily develop modern service businesses. In accordance with the principles of marketization, standardization and co-construction, sharing and win-win outcome, it will standardize the development of centralized procurement and supply chain services, capital centralized services, information-based construction and asset management, operation and maintenance services, technical research services which are forward-looking, common and basic, and internal support businesses including general engineering contracting. With high-quality development as the goal, the Company will focus on its main responsibilities and core businesses, continue to promote the optimization and adjustment of the financial business, and further optimize the landscape of the financial business. The Company mobilized social capital and supported the long-term construction of the industrial chain by the integration of internal and external resources, the improvement of professional capabilities and the steady development of platform businesses such as financial services, industry funds and PPP franchising, so as to provide financial service system solutions for industrial development and drive the development of the Company's "Two Tracks and Two Clusters" industries.



5. International business

The Company shall build an organizational structure and control system suitable for the international operation, strengthen the internationalization infrastructure and promote the synergistic sharing of information, marketing and manufacturing resources. In accordance with the principle of "complete machines drive components, manufacturing drives services, rail transportation drives strategic emerging, and turnkey drives the industry chain", the Company will continue to expand the scale and market share of its overseas operations by leveraging on its advantage as a dominant enterprise as a traction driver. By establishing a sound marketing network and mastering international business logics flexibly, the Group will enrich market development methods, make full use of the resource capacity of overseas organizations, and build up the ability to provide system solutions that meet the needs of the target market, using the host enterprises of rail transportation equipment to drive the supporting enterprises and the whole industry chain to "go global". The Group will also actively compete in the international market for strategic emerging industries and continues to expand the international market for wind power equipment, new materials and other business areas. Furthermore, the Group will strive to make international business an important part of CRRC's development and business growth; continue to optimize the business structure, increase the proportion of overseas DLS business and new industries, complete the global regional layout, and form a globalized control mode of resource pooling and rapid response; strengthen the ability of business synergies, realize brand unification and effective synergies and complementarities of resources; and build up the complete capability of comprehensive system solutions and full life cycle solutions.

(III) Operation plans

2023 is the beginning year to fully implement the spirit of the 20th National Congress of the Party. Over the past year, the Company adhered to the general principles of "seeking progress while maintaining stability, completely, accurately and comprehensively implemented new development concepts, serving to accelerate the construction of a new development landscape, grasping firmly the theme of quality development, focusing on strengthening its core functions and core competitiveness, focusing on the "seven new breakthroughs", stimulating "three driving forces", optimizing "four mechanisms" and paying close attention to the "key tasks in eight aspects". The operation performance was in line with expectations as the Company forged ahead perseveringly and dauntlessly, overcame the challenges in development on the solid foundation of management, and improved the development quality while consolidating the existing advantages.



The year 2024 is a crucial year for the Company to achieve the goals and tasks of the 14th Five-Year Plan. The Company will steadfastly serve major national strategies, promote high-quality development, promote self-reliance in science and technology, accelerate the construction of a modernized industrial system, and resolutely act as a strategic force to serve the comprehensive construction of a strong modernized socialist country, a leading force to drive the comprehensive upgrading of the industrial system of China, and a supporting force to boost the economic and social development of China. The main business working concepts are: to adhere to the general principles of seeking progress amidst stability, to promote stability with progress, and to establish before breaking; insist on the main task of high-quality development, focus on the three themes of value creation, innovation leadership and reform empowerment, accelerate the building of a modernized industrial system that is digitalized, high-end, green, internationalized, coordinated and branded, fully push forward the "seven new breakthroughs", and pay close attention to the "nine key tasks", to comprehensively start the new journey of accelerating the construction of a world-class CRRC in the new era, and to make new contributions to the comprehensive advancement of the construction of a strong country and the national renaissance with Chinese-style modernization.

(IV) Potential risks

Strategic risks

With the continuous deepening reform of the national railway, users have put forward higher level requirements for products and technologies based on efficiencies, and the comprehensive requirements for the full life cycle, the entire industry chain and the whole cost elements, as well as the requirements for standardized, platformized, and digitalized products have been enhanced. The reform in the mileage, life cycle and other rules for rail overhaul as well as the extension of the cycle of the advanced repair of MUs and the passenger carriages repair in works have posed a challenge to the "overhaul+service" of the MUs. The Intercity Railway Company has been inclined to replace the urban railway construction mode with the urban railway mode. China has issued a series of policy documents on infrastructure construction, mainly aiming at regulating the investment behavior in the field of infrastructure, resolving the debt risk of local governments, and promoting the realization of high-quality development, which has a greater impact on the development of urban railway transportation in China.



Response measures: Collect information, in a timely manner, of industrial policy or industrial planning which is in relation to the Company's operation; conduct proper studies on policy and trend and positively deal with possible changes in policies and industrial planning; Strengthen the development of new products, develop new business models, and actively create value for customers; strengthen internal management; improve operation and management standards of the Company; reduce operating costs; endeavor to improve operational efficiency and enhance ability to mitigate policy risks. In order to hedge against the downside risks of the industry, the urban transportation business has adopted the basic policy of transformation and structural adjustment to seek business transformation and has made every effort to create the "Product+" and "System+" business models to provide users with digital, intelligent and green full life cycle system solutions and services and to create new incremental capacity.

Market risks

The rail transit equipment market, main line railway construction and railway operation rights have been fully liberalized. The willingness for social capital to invest in the rail transit equipment sector has increased significantly. State-owned, private, and foreign enterprises have entered the rail transportation field one after another; cross-border competition has become the norm, and competition within the industry has become more intense. With the rapid development of new technologies and new business forms, domestic railway passenger and freight transportation is constantly optimized in terms of the market, service and innovation, and market demand may undergo structural adjustment. In addition, certain domestic enterprises have pathed the layout and secured orders in the business of rail transit vehicles and parts, which will have certain impacts on the development of the core businesses of CRRC. In addition, the Company is facing fierce competition in wind turbines.

Response measures: Adhere to systematic thinking, conduct in-depth study and analysis of the development pathways of domestic and overseas competitors. Optimize the Company's industrial structure and expand new business models by adhering to an innovation-driven approach, extending the industrial chain and providing system solutions. Make efforts to reduce cost in wind turbines to improve the gross profit margin.



3. Product quality risks

As a core enterprise in the railway transportation equipment industry, the Company provides various types of MUs, locomotives, passenger carriages, freight wagons and urban rail transit vehicles which are directly related to the life and property safety of the general public and have become a hot spot and focus of public opinion both at home and abroad. It is not only a matter of great concern to the public, but also to the national authorities at all levels, the State Railway Group and other users. Any major safety and quality issues may have an adverse impact on the Company, and even impact on the development of the industry within a certain period of time. In order to ensure the safety of railway transportation, competent authorities in the industry (including the National Railway Administration) and major clients (including the State Railway Group) have made every effort to establish a safety mechanism for railway transportation, thus posing higher standards for the safety and reliability of the rail transportation equipment.

Response measures: Promote the construction of CRRC's Q quality standard system, strengthen the quality and safety precautions in the design process, refine the quality and safety control of the production process, regulate the quality management of suppliers and purchased products, stabilize the quality assurance ability during the product realization process, and ensure the stability of the product quality. Continuously carry out the rectification of product source quality issues and improve the quality and safety level of complete equipment products. Improve the emergency guarantee mechanism for quality and safety issues, improve the response speed and coordination level of responding to emergencies and emergency rescue, and reduce the harm and impact caused by incidents.

4. Foreign exchange risks

With the accelerated pace of internationalization of the Company, product exports, overseas investments, mergers and acquisitions and other activities will further increase, which may trigger various risks due to exchange rate fluctuations. For example, due to the fluctuating financial environment, the long periods of payment collection in DLS (offshore "System +") projects and the unpredictable trend of exchange rate, the Company may suffer exchange losses; since some overseas product items are settled in non-major currencies, it is difficult to hedge against exchange risks; uncertain foreign exchange collection time makes it more difficult in the adoption of hedging.

Response measures: Improve the management of corporate risk appetite and implement budgetary control of exchange rate exposures. Implement quantitative control of exchange rate exposure limits based on our risk tolerance. For businesses that are suitable for hedging, make good use of financial derivatives, and strictly adhere to the hedging principle and reasonably hedge against foreign exchange risks.



5. Overseas operating risks

Certain overseas countries are increasing security checks on foreign investment, and have included national security, and infrastructure and high and new technologies in their screening scope of foreign investment. Certain overseas countries pursue trade protectionism, which affects the acquisition of export orders and increases the difficulty of implementing the orders at hand. In addition, the factors continue which bring negative impacts such as overseas labor shortage, overseas parts supply interruption and increased project costs, which will have an adverse impact on the Company's overseas operations.

Response measures: Actively study the impact of investment screening in overseas countries on the Company and strengthen the review of overseas investment projects to ensure investment safety. Strengthen communication and liaison with owners of projects to optimize the resource allocation and ensure that orders in hand are executed properly. Establish a long-term tracking mechanism for market project information, thereby effectively maintaining customer relationships, and policy insurance mechanism such as Sinosure will be used to control the risk of payment collection after projects are implemented.

6. Industrial structure adjustment risks

Due to the impact of historical reasons, Structural overcapacity exists in certain sectors of the rail transportation business of the Company. Although a number of business reorganization and industrial structure adjustment have been carried out, problems such as the insufficient depth of integration and fusion, insufficient synergy effect, and excessive operational and management levels remained, which have brought various difficulties and risks to the adjustment of industrial structure of the Company.

Response measures: The Company has established a special institution to research the reform plan in the rail transportation sectors, analyze and sort out the business structure by strengthening the core functions and enhancing the core competitiveness, and push forward the concentration of resources to the main businesses and advantageous enterprises according to the principles of differentiated positioning, market-oriented operations, intensive operations, professional management and synergic development. Strengthen special supervision and promote deeper integration from "physical changes" to "chemical changes" for the restructured enterprises to fully release the effectiveness of reform and restructuring. Continuously optimize the deployment of rail transportation resources to achieve the maximization of resource efficiency and interests of the Company.



IV. Proposal for profit distribution or transfer of capital reserve to share capital

(I) Formulation, execution or adjustment of cash dividend policy

After the establishment of CRRC, the Company has formulated and perfected relevant contents of profit distribution in the Articles of Association. According to the spirit of "positively returning to shareholders", the Company has regulated rules, policies, basic requirements, decisions and adjustment procedures for profit distribution, clarified specific ratio of cash dividend, which fully protects the legitimate rights of medium to small investors.

On 30 March 2023, the Company held the 11th meeting of the third session of the Board, pursuant to which the 2022 Proposal for Profit Distribution Plan of CRRC Corporation Limited was considered and approved to distribute cash dividends to all shareholders based on the total share capital registered on the registration date for dividend distribution. As of 31 December 2022, the total share capital of the Company was 28,698,864,088 shares, base on which and calculating at cash dividend of RMB0.20 (tax inclusive) per share, the Company is proposed to distribute cash dividend of RMB5.74 billion (tax inclusive) in aggregate, and the remaining undistributed profit will be carried forward for next year's distribution. The Company's cash dividends for 2022 accounted for 49.25% of the Company's net profit attributable to shareholders of listed company in 2022. On 15 June 2023, the resolution was approved at the 2022 annual general meeting of the Company. On 11 August 2023, the implementation of profit distribution plan for 2022 was completed.

On 28 March 2024, the Company held the 23rd meeting of the third session of the Board, pursuant to which the 2023 Proposal for Profit Distribution Plan of CRRC Corporation Limited was considered and approved to distribute cash dividends to all shareholders based on the total share capital registered on the registration date for dividend distribution (the specific date will be clarified in the announcement on the implementation of dividend distribution). As of 31 December 2023, the total share capital of the Company was 28,698,864,088 shares, based on which and calculating at cash dividend of RMB0.2 (tax inclusive) per share, the Company is proposed to distribute cash dividend of RMB5.74 billion (tax inclusive) in aggregate, and the remaining undistributed profit will be carried forward for next year's distribution. The Company's cash dividends for the year accounted for 49.01% of the Company's net profit attributable to shareholders of listed company in 2023. In case from the date of disclosure of announcement on profit distribution plan to the registration date for dividend distribution, there are changes in the total share capital of the Company due to the conversion of convertible bonds, repurchase of shares, cancellation of repurchased shares granted under equity incentive schemes, cancellation of repurchased shares due to material asset restructuring, etc., the Company proposes to keep the total distribution amount unchanged, and to adjust the distribution proportion per share accordingly. If the total share capital of the Company changes subsequently, specific adjustments will be announced separately. The profit distribution plan is subject to the consideration and approval at the 2023 annual general meeting of the Company.



If the proposal for profit distribution mentioned above is considered and approved by the general meeting of the Company, it is expected that the Company will pay dividends in cash on or before 14 August 2024. When the specific time is determined for convening the general meeting, the Company will make a separate announcement on further details regarding the closure of the registration of members of the H shares and the expected cash dividend payment date, if any update, in respect of the relevant dividend distribution.

(II)	Special notes on cash dividend policy		
	Whether it complies with the provisions of the Articles of Association or the resolution of general meetings	✓ Yes	□ No
	Whether the criteria and ratio of dividend distribution are clear and explicit	✓ Yes	□ No
	Whether the relevant decision-making procedures and mechanisms are sufficient	✓ Yes	□ No
	Whether the independent Directors have performed their duties and responsibilities and played their due roles	✓ Yes	□ No
	Whether small and medium shareholders have adequate opportunities to express their opinions and requests, and whether their legitimate rights and interests are adequately protected	✓ Yes	□ No
(III)	If a profit was made in the reporting period and the profit averaged shareholders of the parent company was positive but there is proposal, the Company should disclose the reasons in details plan of the undistributed profit	no cash profit d	istribution
	☐ Applicable ✓ Not applicable		



(IV) Proposed distribution of profits and transfer of capital reserves to share capital during the reporting period

Unit: '000 Currency: RMB

Number of shares to be distributed for every ten shares (shares)	_
Amount to be distributed for every ten shares (RMB) (tax inclusive)	2
Number of shares to be converted into share capital for every ten	
shares (shares)	_
Amount of cash dividend (tax inclusive)	5,739,773
Net profit attributable to ordinary shareholders of listed company in the	
consolidated financial statements during the year of distribution	11,711,576
Percentage of the net profit attributable to ordinary shareholders of the	
listed companies in the consolidated financial statements (%)	49.01
Amount of shares repurchased in cash included in distribution of cash	
dividend	_
Total amount of dividends (tax inclusive)	5,739,773
Percentage of the total amount of dividends account to the net profit	
attributable to ordinary shareholders of the listed companies in the	
consolidated financial statements (%)	49.01

V. Tax and Tax Relief

In accordance with the revised Enterprise Income Tax Law of the People's Republic of China and its implementation rules which became effective on 29 December 2018, and the circular on Issues Relating to the Withholding of Enterprise Income Tax for Dividends Distributed by Resident Enterprises in China to Overseas Non-resident Enterprise Shareholders Holding H Shares issued by the State Administration of Taxation (Guo Shui Han [2008] No. 897), enterprise income tax shall be withheld at a rate of 10% when the Company pays final dividends to non-resident enterprise shareholders whose names appear on the register of H shareholders of the Company. The enterprise income tax shall be withheld for the dividends of any H Shares under the names of non-individual shareholders (any H Shares of the Company registered in the name of HKSCC Nominees Limited, other nominees and trustees, or other organizations and institutions, shall be deemed as shares held by non-resident enterprise shareholders).



According to "Notice on Issues Concerning the Collection and Administration of Individual Income Tax After the Repeal of Guo Shui Fa [1993] No. 045" Guo Shui Han [2011] No. 348 issued by the State Administration of Taxation, the Company shall withhold and pay individual income tax for dividend payable to individual H shareholders. Individual H shareholders are entitled to the relevant preferential tax treatment pursuant to the provisions in the tax agreements between the countries where they are residents and China or the tax arrangements between mainland China and Hong Kong (Macao). If the individual H shareholders are Hong Kong or Macao residents or residents of the countries having an agreed dividend tax rate of 10% with China, the Company shall withhold and pay the individual income tax at a rate of 10%. Should the individual H shareholders be residents of the countries having an agreed dividend tax rate of less than 10% with China, the Company would apply for entitlement of the relevant agreed preferential tax treatment on their behalf in accordance with the administrative measures on preferential treatment entitled by non-residents under tax treaties (Announcement of the State Administration of Taxation [2019] No. 35) 《非居民納税人享受協定待遇管理辦法》(國家税務總局公告 2019年 第35號)) of the State Administration of Taxation. Should the individual H shareholders be residents of the countries having an agreed dividend tax rate exceeding 10% but lower than 20% with China, the Company shall withhold and pay the individual income tax at the actual agreed rate. In the cases of individual H shareholders who are residents of countries having not entered into any tax agreement with China or otherwise, the Company shall withhold and pay the individual income tax at a rate of 20%.

According to the requirements of the Notice of MOF, SAT and CSRC on the Tax Policies Related to the Pilot Program of the Shanghai-Hong Kong Stock Connect (Cai Shui [2014] No. 81) (《財政部、國家税務總局、證監會關於滬港股票市場交易互聯互通機制試點有關税收政策的 通知》(財税[2014]81 號)), for the dividends received by investors (including enterprises and individuals) in the Hong Kong market from investing in A shares listed on the SSE, the listed companies shall withhold tax at the rate of 10%, and the listed companies shall report to their competent tax authorities for withholding tax. For investors in the Hong Kong market who are tax residents of other countries and whose countries of domicile have signed tax treaties with China stipulating that the tax rate for dividends is less than 10%, enterprises or individuals may apply to the competent tax authorities of the listed companies to enjoy the tax treaty treatment, either by themselves or by appointing withholding and payment agents. After the review by the competent tax authorities, the difference between the tax levied and the tax payable calculated according to the agreed tax rate shall be refunded. For dividends received by domestic individual investors and domestic securities investment funds investing in H shares listed on the Stock Exchange through the Shanghai-Hong Kong Stock Connect, the H-share companies shall withhold personal income tax at the rate of 20% but no tax will be withheld on dividends of domestic corporate investors who shall report to the tax authorities and pay the tax payable themselves. According to the requirements of the Notice of MOF, SAT and CSRC on the Tax Policies Related to the Pilot Program of the Shenzhen-Hong Kong Stock Connect (Cai Shui [2016] No. 127) (《財政部、國家税務總局、 證監會關於深港股票市場交易互聯互通機制試點有關税收政策的通知》(財税[2016]127號)), for the dividends received by domestic individual investors and domestic securities investment funds from investing in H shares listed on the Hong Kong Stock Exchange via the Shenzhen-Hong Kong Stock Connect, the H-share companies shall withhold personal income tax at the rate of 20% but no tax will be withheld on dividends of domestic corporate investors who shall report to the tax authorities and pay the tax payable themselves.



Under current practice of the Hong Kong Inland Revenue Department, no tax is payable in Hong Kong in respect of dividends paid by the Company.

Shareholders of the Company are subject to tax and/or enjoy tax relief in accordance with the aforementioned regulations.

VI. Connected Transactions

(I) Non-exempt One-off Connected Transactions

1. The Merger of Financial Leasing Company, a Subsidiary of the Company, and China National Foreign Trade Financial & Leasing Co., Ltd.

On 27 October 2023, the Company, CRRC GROUP, Tianjin Trust Co., Ltd. (天津信託 有限責任公司) ("Tianjin Trust"), Financial Leasing Company, a non-wholly-owned subsidiary of the Company, Minmetals Capital Holdings Limited (五礦資本控股有限 公司) ("Minmetals Capital Holdings"), China National Foreign Trade Financial & Leasing Co., Ltd. (中國外貿金融租賃有限公司) ("Foreign Trade Financial & Leasing") and China Orient Asset Management Co., Ltd. (中國東方資產管理股份有限公司) ("Orient Asset") entered into the merger agreement (the "Merger Agreement"). Pursuant to the terms and conditions of the Merger Agreement, the equity interest in Financial Leasing Company held by its existing shareholders will be transferred by way of an additional issuance of equity interest to them by Foreign Trade Financial & Leasing. The consideration corresponding to such equity interests was determined by the parties in arm's length negotiation based on the appraised values of Financial Leasing Company and Foreign Trade Financial & Leasing as set out in the valuation report issued by the Beijing China Enterprise Appraisals Co., Ltd. (北京中企華資產 評估有限責任公司), being an independent valuer, which was based on the market approach, and amounted to approximately RMB3,301.3482 million. Upon completion of the merger (the "Merger"), the legal entity qualification of Foreign Trade Financial & Leasing will survive, Financial Leasing Company will be dissolved, and its legal entity qualification will be canceled, and it will no longer be a subsidiary of the Company, and the post-merger new company (the "Post-Merger New Company") will succeed and undertake all assets, liabilities, businesses, personnel, contracts and all other rights and obligations of Financial Leasing Company. Upon completion of the Merger, Minmetals Capital Holdings, CRRC GROUP, the Company, Orient Asset and Tianjin Trust will hold 66.40180764%, 2.58851498%, 23.29663478%, 4.83691485% and 2.87612775% equity interest of the Post-Merger New Company, respectively, and the Post-Merger New Company will not become a subsidiary of the Company.



Through promoting the strategic restructuring and professional integration of state-owned financial enterprises, the Merger further integrates internal resources of the Company, deeply promotes the integration of production and financing, optimizes the management structure, focuses on main responsibilities and businesses, and further enhances the core competitiveness. The Transaction is in line with the development strategy of the Company and will have a positive impact on the development of the Company. The Merger will not have a material impact on the Company's normal operations and financial position and will not damage the interests of the Company and its shareholders.

On 27 October 2023, CRRC GROUP, the controlling shareholder of the Company, directly held 51.35% of the shares of the Company, and therefore was a connected person of the Company under the Hong Kong Listing Rules. Therefore, the entering into of the Merger Agreement constitutes a connected transaction of the Company under Chapter 14A of the Hong Kong Listing Rules.

The Transaction under the Merger Agreement involves both acquisition and disposal by the Company. Pursuant to relevant requirements under the Hong Kong Listing Rules, the Company shall classify the Transaction under the Merger Agreement by reference to the higher of the size test percentage ratios in respect of the acquisition and the disposal and, based on the classification, comply with applicable requirements under the Hong Kong Listing Rules. As the highest applicable percentage ratio (as defined in the Hong Kong Listing Rules) of the Transaction contemplated under the Merger Agreement exceeds 0.1% but is less than 5%, the Transaction under the Merger Agreement shall be subject to the relevant reporting and announcement requirements but is exempt from the independent shareholders' approval requirement under Chapter 14A of the Hong Kong Listing Rules.

For details of the above transaction, please refer to the connected transaction announcement dated 27 October 2023 published by the Company on the website of the Stock Exchange.



2. Establishment of CRRC Digital Intelligent Rail Transport Technology Co., Ltd. (中車數智軌道運輸技術有限公司) (the "Joint Venture")

On 27 October 2023, the Company, CRRC Changchun (a non-wholly-owned subsidiary of the Company), CRRC Sifang (a non-wholly-owned subsidiary of the Company), CRRC Zhuzhou (a wholly-owned subsidiary of the Company), CRRC Dalian (a wholly-owned subsidiary of the Company), CRRC Tangshan (a wholly-owned subsidiary of the Company) and CRRC ITET (a non-wholly-owned subsidiary of the Company) entered into the joint venture agreement (the "Joint Venture Agreement") to jointly contribute to the establishment of the Joint Venture pursuant to the terms and conditions of the Joint Venture Agreement. According to the Joint Venture Agreement, the registered capital of the Joint Venture is RMB200 million, of which the Company contributed RMB80 million by way of monetary contribution, CRRC Changchun contributed RMB40 million by way of monetary contribution, CRRC ITET contributed RMB40 million by way of monetary contribution, CRRC Sifang contributed RMB10 million by way of monetary contribution, CRRC Zhuzhou contributed RMB10 million by way of monetary contribution, CRRC Dalian contributed RMB10 million by way of monetary contribution, and CRRC Tangshan contributed RMB10 million by way of monetary contribution. Upon completion of the transaction, the Company, CRRC Changchun, CRRC Sifang, CRRC Zhuzhou, CRRC Dalian, CRRC Tangshan and CRRC ITET will respectively hold 40%, 20%, 5%, 5%, 5% and 20% of the equity interest of the Joint Venture and the Joint Venture will become a subsidiary of the Company.

The establishment of the Joint Venture effectively coordinates the research and development resources of low and medium capacity rail transportation equipment of the Company, brings into play to the high-level design advantages of system integration, and fully promotes the formation of the full life cycle system solution of low and medium capacity rail transportation equipment based on "integration of vehicles and the electromechanical system on the ground".

On 27 October 2023, CRRC GROUP, the controlling shareholder of the Company, directly held 51.35% of the shares of the Company. CRRC ITET, held as to 50% by CRRC GROUP, was therefore an associate of CRRC GROUP and thus a connected person of the Company under the Hong Kong Listing Rules. Therefore, the entering into of the Joint Venture Agreement constitutes a connected transaction of the Company under Chapter 14A of the Hong Kong Listing Rules.



As the highest applicable percentage ratio (as defined in the Hong Kong Listing Rules) of the transaction contemplated under the Joint Venture Agreement exceeds 0.1% but is less than 5%, the transaction under the Joint Venture Agreement shall be subject to reporting and announcement requirements but is exempt from the independent shareholders' approval requirement under Chapter 14A of the Hong Kong Listing Rules.

For details of the above transaction, please refer to the connected transaction announcement dated 27 October 2023 published by the Company on the website of the Stock Exchange.

3. The Issue of A Shares by Zhuzhou Times New Material Technology Co., Ltd. (株洲 時代新材料科技股份有限公司), a Subsidiary of the Company, to Target Subscribers including CRRC Capital Holdings Co., Ltd. (中車資本控股有限公司)

On 26 December 2023, Times New Material (a non-wholly-owned subsidiary of the Company) and CRRC Capital Holdings Co., Ltd. (中車資本控股有限公司) ("CRRC Capital Holdings") entered into the share subscription agreement (the "Share Subscription Agreement"), pursuant to which CRRC Capital Holdings agreed to subscribe for A shares to be non-publicly issued by Times New Material for a total subscription price of not more than RMB661.31 million. Upon completion of the Issue, Times New Material will remain a subsidiary of the Company.

The issue and subscription are conducive to assisting the Company and Times New Material in seizing the opportunities for industrial development, gaining its future industrial advantages, promoting industries with finance, and enabling integration of industries and finance, thereby further implementing the strategic plan of "One Core, Three Pillars and Multiple Points", and the strategic conception of "Two Tracks and Two Clusters", and advancing the high-quality development of the Company and Times New Material.

On 26 December 2023, CRRC Capital Holdings was a wholly-owned subsidiary of CRRC GROUP, and CRRC GROUP was the controlling shareholder directly holding 51.40% of the shares of the Company, therefore CRRC Capital Holdings was a connected person of the Company under the Hong Kong Listing Rules. Therefore, the entering into of the Share Subscription Agreement constitutes a connected transaction of the Company under Chapter 14A of the Hong Kong Listing Rules.

As the highest applicable percentage ratio (as defined in the Hong Kong Listing Rules) of the transaction contemplated under the Share Subscription Agreement exceeds 0.1% but is less than 5%, the transaction shall be subject to the relevant reporting and announcement requirements but is exempt from the independent shareholders' approval requirement under Chapter 14A of the Hong Kong Listing Rules.

For details of the above transaction, please refer to the connected transaction announcement dated 26 December 2023 published by the Company on the website of the Stock Exchange.



(II) Non-exempt continuing connected transactions

1. Provision of the performance guarantee

On 18 July 2021, as considered and passed at the 30th meeting of the second session of Board of the Company, CRRC Zhuzhou (a wholly-owned subsidiary of the Company) and CRRC Zhuzhou Electric Locomotive Industrial Management Co., Ltd. (a wholly-owned subsidiary of CRRC GROUP) ("Zhuzhou Locomotive Industrial") entered into the "Agreement between CRRC Zhuzhou Electric Locomotive Industrial Management Co., Ltd. and CRRC Zhuzhou Locomotive Co., Ltd. in relation to the entrustment of 100% equity interest in CRRC ZELC SA PTY LTD. (南非中車株機有限公 司)" (the "Equity Entrustment Agreement") and a series of related agreements to entrust Zhuzhou Locomotive Industrial in respect of the management of the 100% equity interest in CRRC ZELC SA PTY LTD. (a holding subsidiary of CRRC Zhuzhou) (the "Target Company", together with its subsidiaries, the "Target Group") and entrust Zhuzhou Locomotive Industrial to exercise all shareholders' rights from the date of the entering into of the Equity Entrustment Agreement. Based on the Equity Entrustment Agreement, during the entrustment period, all the operating income or operating losses of the Target Company shall be enjoyed or borne by Zhuzhou Locomotive Industrial, and the rewards and risks of changes in the overall value of the subject equity interest shall also be enjoyed or borne by Zhuzhou Locomotive Industrial. CRRC Zhuzhou shall relinquish all shareholders' rights from the date of the Equity Entrustment Agreement and the Target Company shall no longer be consolidated into the financial statements of the Group as a subsidiary of CRRC Zhuzhou. Prior to the entrustment, CRRC Zhuzhou provided performance guarantee in respect of the performance obligations under the locomotive supply contract for the Target Group. After completion of the entrustment, CRRC Zhuzhou will continue to provide performance guarantee for the Target Group, and at the same time, CRRC GROUP will provide counter guarantee for any form of guarantee or potential guarantee obligations of CRRC Zhuzhou to the Target Group, including but not limited to guarantee agreements and project performance guarantees, etc. CRRC GROUP will provide full guarantee for CRRC Zhuzhou by way of counter guarantee. CRRC GROUP and CRRC Zhuzhou have signed the counter guarantee agreement. On 18 July 2021, the total outstanding amount of the performance guarantees provided by CRRC Zhuzhou for the Target Group shall be no more than ZAR4.378 billion. As at 31 December 2023, the outstanding balance of the performance guarantees provided by CRRC Zhuzhou for the Target Group amounted to ZAR2.886 billion (equivalent to approximately RMB1.102 billion calculated by the exchange rate as at 31 December 2023).



Upon the effective date of the Equity Entrustment Agreement, the Target Company will become a subsidiary of CRRC GROUP. Therefore, the Target Company will become a connected person of the Company under Chapter 14A of the Hong Kong Listing Rules. The provision of the performance guarantee by CRRC Zhuzhou to the Target Group constitutes the financial assistance provided by the Company to its connected person, therefore, the guarantees and the transactions thereunder will become continuing connected transactions of the Company. Pursuant to Rule 14A.60 of the Hong Kong Listing Rules, the continuing connected transactions of the Company under the guarantees are subject to the annual review and disclosure requirements including publishing an announcement and annual reporting under Chapter 14A of the Hong Kong Listing Rules. When renewing or revising the terms of the guarantees, the Company shall comply with all the requirements for connected transactions under Chapter 14A of the Hong Kong Listing Rules.

The provision of the counter guarantee by CRRC GROUP to CRRC Zhuzhou under the counter guarantee agreement constitutes the financial assistance provided by a connected person of the Company. As the counter guarantee will be provided on normal commercial terms and will not be secured by the Group's assets, pursuant to Rule 14A.90 of the Hong Kong Listing Rules, the counter guarantee is fully exempt from the reporting, annual review, announcement and independent shareholder's approval requirements under Chapter 14A of the Hong Kong Listing Rules.

For details of the above transaction, please refer to the connected transaction announcement dated 18 July 2021 published by the Company on the website of the Stock Exchange.

2. The Product and Service Mutual Provision Framework Agreement entered into between the Company and CRRCG

The Company and CRRCG entered into the Product and Service Mutual Provision Framework Agreement on 30 March 2021, pursuant to which CRRCG and/or its associates will sell raw materials, accessories, components, equipment, packing materials and other products, and provide repairing, installing, training, processing, greening, security, sanitation, project contracting, project operation and business consulting services to the Group. The Group will sell raw materials, accessories, components, equipment, packing materials, vehicles, energy resource and other products, and provide repairing, installing, training, processing, greening, security, sanitation, project contracting, project operation and business consulting services to CRRCG and/or its associates. The agreement has an effective term from 1 January 2022 to 31 December 2024.



Under the Product and Service Mutual Provision Framework Agreement: (i) the annual caps for the amounts paid by CRRCG and/or its associates for provision of products and services by the Group for each of the three years ended 31 December 2024 amounted to RMB8,000 million, RMB8,000 million and RMB8,000 million, respectively; and (ii) the annual caps for the amounts paid by the Group for provision of products and services by CRRCG and/or its associates for each of the three years ended 31 December 2024 amounted to RMB4,000 million, RMB4,000 million and RMB4,000 million, respectively.

The Company considers that it is in the interest of the Group to enter into the aforesaid transactions with CRRCG to ensure the stable provision and supply of the products and services of the Company. CRRCG is familiar with the business needs of the Company and the transactions between the parties and will therefore facilitate the internal development of the Group and minimize the associated administrative and transportation costs.

CRRCG is the controlling shareholder of the Company and is thus a connected person of the Company under the Hong Kong Listing Rules. Accordingly, the Product and Service Mutual Provision Framework Agreement and the transactions contemplated thereunder will constitute continuing connected transactions of the Company under Chapter 14A of the Hong Kong Listing Rules. Since the highest applicable size test percentage ratio exceeds 0.1% but is less than 5% in respect of the relevant continuing connected transactions under the Product and Service Mutual Provision Framework Agreement, such transactions are therefore subject to annual reporting and announcement requirements but are exempt from the independent shareholders' approval requirement of the Hong Kong Listing Rules.

For details of the above non-exempt continuing connected transaction, please refer to the continuing connected transaction announcement dated 30 March 2021 published by the Company on the website of the Stock Exchange.



The Property Leasing Framework Agreement entered into between the Company and CRRCG

The Company and CRRCG entered into the Property Leasing Framework Agreement on 30 March 2021, pursuant to which CRRCG and/or its associates lease their lawfully owned properties to the Group and the Group leases its lawfully owned properties to CRRCG and/or its associates. The agreement has an effective term from 1 January 2022 to 31 December 2024.

Under the Property Leasing Framework Agreement, (i) the annual caps for the expense transactions by the Group for leasing of properties from CRRCG and/or its associates for each of the three years ended 31 December 2024 amounted to RMB800 million, RMB1,000 million and RMB1,500 million, respectively; and (ii) the annual caps for the income transactions of CRRCG and/or its associates for leasing of properties from the Group for each of the three years ended 31 December 2024 amounted to RMB200 million, RMB200 million, and RMB200 million, respectively.

As the properties leased between the Group and CRRCG are complementary in terms of geographical location, the Company considers that it is in the interest of the Group to enter into the aforesaid transactions with CRRCG to ensure the stable provision and usage of the property leasing business of the Company. In addition, CRRCG is familiar with the business needs of the Company and the transactions between the parties and will therefore minimize the administrative costs of the Group.

CRRCG is the controlling shareholder of the Company and is thus a connected person of the Company under the Hong Kong Listing Rules. Accordingly, the Property Leasing Framework Agreement and the transactions contemplated thereunder will constitute continuing connected transactions of the Company under Chapter 14A of the Hong Kong Listing Rules. Since the highest applicable size test percentage ratio exceeds 0.1% but is less than 5% in respect of the relevant continuing connected transactions under the Property Leasing Framework Agreement, such transactions are therefore subject to annual reporting and announcement requirements but are exempt from the independent shareholders' approval requirement of the Hong Kong Listing Rules.

For details of the above non-exempt continuing connected transaction, please refer to the continuing connected transaction announcement dated 30 March 2021 published by the Company on the website of the Stock Exchange.



4. The Financial Services Framework Agreement entered into between Finance Company and CRRCG

Finance Company and CRRCG entered into the Financial Services Framework Agreement on 30 March 2021, pursuant to which Finance Company will provide deposit services, credit services and miscellaneous financial services to CRRCG. The agreement has an effective term from 1 January 2022 to 31 December 2024.

Under the Financial Services Framework Agreement: (i) the maximum daily balance of credit (including accrued interests) in respect of the provision of credit services by Finance Company to CRRCG and/or its associates for each of the three years ended 31 December 2024 amounted to RMB15 billion, RMB16 billion and RMB17 billion, respectively; and (ii) the annual caps for the amounts received by Finance Company for provision of miscellaneous financial services to CRRCG and/or its associates for each of the three years ended 31 December 2024 amounted to RMB22 million, RMB23 million and RMB24 million, respectively.

Finance Company is a non-bank financial institution of the Group under the supervision of the relevant regulatory authorities and has a well-functioning internal control and risk management system. Finance Company is also familiar with the operations of CRRCG, which is advantageous for Finance Company in providing CRRCG with custom-made and efficient financial services. The entering into of the Financial Services Framework Agreement is also beneficial for Finance Company to expand its financing channels, enhance its efficiency of fund usage and reduce its financing cost. Furthermore, the interest rates for credit services under the Financial Services Framework Agreement are set pursuant to the normal commercial terms and in the interests of the Company and the shareholders. CRRCG is a large state-owned enterprise under the direct management of the SASAC and holds a sound reputation in the financial market. Taking into account the creditworthiness of CRRCG, and on the condition of strict risk control of Finance Company, the Company considers that providing credit services to CRRCG through Finance Company is a low-risk fund investment option and will generate a considerable return for the Group.

CRRCG is the controlling shareholder of the Company and is thus a connected person of the Company under the Hong Kong Listing Rules. Finance Company is a subsidiary of the Company. Accordingly, the Financial Services Framework Agreement and the transactions contemplated thereunder will constitute continuing connected transactions of the Company under Chapter 14A of the Hong Kong Listing Rules.



The placing of deposits by CRRCG with Finance Company constitutes a financial assistance provided by the connected person to the Company. As the placing of deposits by CRRCG with Finance Company and the deposit services provided by Finance Company to CRRCG are on normal commercial terms which are no less favorable than those offered by major commercial banks for the provision of comparable services in the PRC and are for the benefit of the Group, and no security over the assets of the Group is or will be granted in respect of placing of deposits and the provision of such deposit services, the placing of deposits by CRRCG with Finance Company and the deposit services to be provided by Finance Company to CRRCG under the Financial Services Framework Agreement are exempt from the independent shareholders' approval, annual reporting and announcement requirements pursuant to Rule 14A.90 of the Hong Kong Listing Rules.

The provision of loans and other credit services by Finance Company to CRRCG constitutes a financial assistance provided by the Company to its connected person, and therefore constitutes a connected transaction. As the highest applicable percentage ratio in respect of the provision of credit services under the Financial Services Framework Agreement exceeds 5% on an annual basis, the credit services to be provided by Finance Company to CRRCG are therefore subject to the reporting, announcement and independent shareholders' approval requirements under Chapter 14A of the Hong Kong Listing Rules. As the highest applicable percentage ratio in respect of the provision of credit services under the Financial Services Framework Agreement exceeds 5% but is less than 25%, the credit services to be provided by Finance Company to CRRCG also constitutes a disclosable transaction of the Company under Chapter 14 of the Hong Kong Listing Rules.

As the highest applicable percentage ratio exceeds 0.1% but is less than 5% in respect of the provision of miscellaneous financial services under the Financial Services Framework Agreement, the miscellaneous financial services to be provided by Finance Company to CRRCG are therefore subject to the annual reporting and announcement requirements but are exempt from the independent shareholders' approval requirement under Chapter 14A of the Hong Kong Listing Rules.

For details of the above non-exempt continuing connected transaction, please refer to the continuing connected transaction announcement dated 30 March 2021 and the circular dated 18 May 2021 published by the Company on the website of the Stock Exchange.



5. Actual transaction amounts of non-exempt continuing connected transactions during the year

The Company confirms that the actual transaction amounts of the following non-exempt continuing connected transactions did not exceed the relevant caps in 2023. Please refer to the table below for details.

Unit: million Currency: RMB

Actual

			transaction
		Annual cap	
No.	Category of connected transactions	for 2023	2023
1.	Purchase of products and services by the Group under the Product and Service Mutual Provision Framework Agreement with CRRCG and/or its associates	4,000.00	1,120.76
2.	Sale of products and provision of services by the Group under the Product and Service Mutual Provision Framework Agreement with CRRCG and/or its associates	8,000.00	6,776.39
3.	Expense transactions by the Group under the Property Leasing Framework Agreement with CRRCG and/or its associates	1,000.00	119.31
4.	Revenue transactions by the Group under the Property Leasing Framework Agreement with CRRCG and/or its associates	200.00	6.09
5.	Maximum daily balance of credit (accrued interest included) in respect of the credit services provided by Finance Company under the Financial Services Framework Agreement between Finance Company and CRRCG and/or its associates	16,000.00	4,032.45
6.	Charges for miscellaneous financial services provided by Finance Company under the Financial Services Framework Agreement between Finance Company and CRRCG and/or its associates	23.00	-



(III) Annual review of non-exempt continuing connected transactions

The finance and internal auditing units and relevant teams of the Company have reviewed the above non-exempt continuing connected transactions and related internal control procedures and submitted the results to the independent non-executive Directors. The Company also provided key information to the independent non-executive Directors for their review.

The independent non-executive Directors of the Company have confirmed to the Board that they have reviewed the above non-exempt continuing connected transactions and are of the opinion that such transactions are:

- (1) in the ordinary course of business of the Group;
- (2) conducted on normal commercial terms or more favorable terms; and
- (3) conducted on the terms of the relevant transaction agreements (including but not limited to the pricing policy and mechanism), which are fair and reasonable and in the interests of the shareholders of the Company as a whole.

The independent non-executive Directors ensure that:

- the methods and procedures established by the Company are sufficient to ensure that transactions are conducted on normal commercial terms and not prejudicial to the interests of the Company and its minority shareholders; and
- (2) the Company has appropriate internal control procedures in place and its internal auditing unit will review the above continuing connected transactions.

Pursuant to Rule 14A.56 of the Hong Kong Listing Rules, the listed issuer must engage its auditors to report on the continuing connected transaction every year. The auditors must provide a letter to the listed issuer's board of directors confirming whether anything has come to their attention that causes them to believe that the continuing connected transactions:

- (1) have not been approved by the listed issuer's board of directors;
- (2) were not, in all material respects, in accordance with the pricing policies of the listed issuer's group if the transactions involve the provision of goods or services by the listed issuer's group;
- (3) were not entered into, in all material respects, in accordance with the relevant agreement governing the transactions; and
- (4) have exceeded the cap.



Pursuant to the above requirement under Rule 14A.56 of the Hong Kong Listing Rules, the Board engaged the auditors of the Company to report on the Group's continuing connected transactions in accordance with Hong Kong Standard on Assurance Engagements 3000 "Assurance Engagements Other Than Audits or Reviews of Historical Financial Information" and with reference to Practice Note 740 "Auditor's Letter on Continuing Connected Transactions under the Hong Kong Listing Rules" issued by the Hong Kong Institute of Certified Public Accountants. The auditors have issued their unqualified letter containing their findings and conclusions in respect of the continuing connected transactions in accordance with Rule 14A.56 of the Hong Kong Listing Rules.

(IV) Related party transactions

In addition, details of the related party transactions of the Company for the year ended 31 December 2023 are set out in Note XIV to the consolidated financial statements. Except for the related party transactions between the Company and joint ventures and associates set out in Note XIV, all related party transactions are connected transactions of the Company under Chapter 14A of the Hong Kong Listing Rules. The Company confirms that such related party transactions have complied with the applicable disclosure requirements under Chapter 14A of the Hong Kong Listing Rules.

(V) Non-competition agreements and undertakings

For details of the provision of non-competition agreements and undertakings to the Company by the controlling shareholder of the Company, please refer to relevant content in the section named "Significant Events – I. Performance of Undertakings" of this annual report.

VII. Other Discloseable Matters

(I) Principal businesses

The Company is mainly engaged in research and development, design, manufacturing, refurbishment, sales, leasing and technical services of railway locomotives, MUs, urban rail transit vehicles, engineering machinery, various electromechanical equipment, electronic equipment and parts, electric products and environmental protection equipment; information consultancy; industrial investment and management; asset management; export/import business.

(II) Major customers and suppliers

For details of the major customers and suppliers of the Company, please refer to the section headed "Report of Directors - B. Management Discussion and Analysis - II. Major operation results during the reporting period" of this annual report.



(III) Reserves

Details of changes in the reserves of the Company are set out in the Consolidated Statement of Changes in Equity of this annual report prepared under the China Accounting Standards for Business Enterprises.

(IV) Reserves available for distribution to shareholders

As at 31 December 2023, the reserves of the Company available for distribution to shareholders amounted to RMB8,235,563 thousand.

(V) Share capital

For details of the share capital of the Company, please refer to the relevant section headed "Changes in Shares and Particulars of Shareholders" of this annual report.

(VI) Bank loans and other loans

Details of the bank loans and other loans of the Company as at 31 December 2023 are set out in Notes 28 and Note 39 to the financial statements of this annual report prepared under the China Accounting Standards for Business Enterprises.

(VII) Property, plant and equipment

Details of changes in the property, plant and equipment of the Company in 2023 are set out in Note 19 to the financial statements of this annual report prepared under the China Accounting Standards for Business Enterprises.

(VIII) Donations

The total charitable and other donations of the Company amounted to approximately RMB19,757 thousand during the reporting period.

(IX) Service contracts of Directors and Supervisors

None of the Directors or Supervisors entered into a service contract with the Company which is not terminable within one year without payment of compensation other than normal statutory compensation.

(X) Interests in transactions, arrangements or contracts of the Directors, Supervisors or entities related to the Directors and Supervisors

The Company did not enter into any transaction, arrangement or contract of significance in which Director(s) or Supervisor(s) of the Company or entities related to the Directors and Supervisors held, either directly or indirectly, any material interests for the year ended 31 December 2023.



(XI) Loans provided to Directors, Supervisors and Senior Management of the Company

The Company did not provide Director(s), Supervisor(s) or other Senior Management with any loans or quasi-loans.

(XII) Directors' interest in businesses competing with the Company

None of the Directors have interests in any business which directly or indirectly competes or may compete with the Company.

(XIII) Financial, business or family relationship among members of the Board

None of the members of the Board of the Company had any financial, business, family or other material relationship with each other.

(XIV) Management contracts

No contracts concerning the management and administration of the whole or any substantial part of the business of the Company were entered into or existed during the year.

(XV) Pre-emptive rights

There are no provisions regarding pre-emptive rights under the Articles of Association and the PRC law which oblige the Company to offer new shares to its existing shareholders on a pro-rata basis.

(XVI) Employee retirement plan

Details of the employee retirement plan of the Company are set out in Note VII.34 to the financial statements of this annual report prepared under the China Accounting Standards for Business Enterprises.

(XVII) The Company's environmental policies and compliance

The main wastewater pollutant of CRRC are COD and ammonia, the main waste gas pollutant is sulphur dioxide, and the hazardous wastes are mainly HW08, HW09, HW12 and HW49. Wastewater was discharged directly and indirectly upon treatment and reaching standards. The Company recorded COD emissions of 371.15 tons and ammonia emissions of 34.92 tons in 2023. Waste gas pollutant was discharged in an organized way after the treatment reaching the standard. The Company recorded sulphur dioxide emissions of 86.50 tons, nitrogen oxide emissions of 217.63 tons and VOCs emissions of 3101.41 tons in 2023. The Company recorded hazardous waste generation of 24,013.80 tons in 2023, which were disposed by qualified institutions. Main pollutant emission reached the national or local emission standards. The total discharge of pollutants met the requirements of the total discharge indicators.



The pollution discharge information of the Company's important subsidiaries is as follows:

Name of company	Name of pollutants	Main typical pollutants	Emission concentration	Pollutant emission standards in effect e				Excessive emission	Emission method	Number of emission outlets	Distribution of emission outlets
CRRC Sifang	Wastewater	COD	19mg/L	Integrated Wastewater Discharge Standard (GB 8978-1996) Water quality standards for sewage discharged into urban sewers (GB/T31962-2015)	500mg/L	7.500	488.69	No	Discontinuous and indirect emissions	1	In the factory
		Ammonia nitrogen	0.719mg/L		45mg/L	0.465	43.98	No			
		Total nitrogen	10.168mg/L		70mg/L	6.462	68.42	No			
	Gas exhaust	SO ₂	Not detected	Comprehensive Emission Standard of Regional Air Pollutants (DB37/2376-2019)	50mg/m ³	0.164	/	No	Organized emission	62	In the factory
		NO _v	34.652mg/m ³		100mg/m ³	1.795	1	No			
	Process waste gas	VOĈs	2.599mg/m³	Volatile Organic Compound Emission Standard Part 5 Surface Coating Industry (DB37/2801.5-2018)	70mg/m ³	14.849	1	No	Organized emission	293	In the factory
		Particulates	2.118mg/m³	Comprehensive Emission Standard of Regional Air Pollutants (DB37/2376-2019)	10mg/m ³	23.631	/	No			
	Hazardous waste	Hazardous waste	1	1	/	1187	1	No	Entrusted disposal	1	1



Name of company	Name of pollutants	Main typical pollutants	Emission concentration	Pollutant emission standards in effect emiss		Total emission (t/a)	Approved total emission (†/a)	Excessive emission	Emission method	Number of emission outlets	Distribution of emission outlets
CRRC Changchun	Wastewater	COD	24.23mg/L	Integrated Wastewater Discharge Standard (GB 8978-1996)	500mg/L	29.7279	777.8	No	Continuous and indirect emissions	2	In the factory
		Ammonia nitrogen	5.53mg/L	Water quality standards for sewage discharged into urban sewers (GB/ T31962-2015)	45mg/L	6.0992	70	No			
	Boiler exhaust	Particulates	Coal-fired boiler 23.84mg/m³ Gas boiler 5.087mg/m³	Boiler Air Pollutant Emission Standard (GB13271-2014)	Coal-fired boiler 80mg/m³ Gas boiler 20mg/m³	11.1244	116.53	No	Organized emission	13	In the factory
		SO2	Coal-fired boiler 200.415mg/m³ Gas boiler Not detected		Coal-fired boiler 400mg/m³ Gas boiler 50mg/m³	19.8721	465.93	No			
		NOX	Coal-fired boiler 132.15mg/m³ Gas boiler 62.20mg/m³		Coal-fired boiler 400mg/m³ Gas boiler 150mg/m³	46.8214	686.94	No			
	Process waste gas	VOCs	2.44mg/m³	Comprehensive emission standard of air pollutants (GB16297- 1996)	120mg/m ³	25.2191	1	No	Organized emission	210	In the factory
		Particulates	14.24mg/m³		120mg/m ³	76.5656	/	No			
	Hazardous waste	Hazardous waste	/	1	1	2021.8865	1	No	Entrusted disposal	1	1



Name of Name of company pollutants		Main typical Emission pollutants concentre		Pollutant emission on standards in effect e		Approved Total total emission emission (t/a) (t/a)		Excessive emission	Emission method	Number of emission outlets	Distribution of emission outlets
CRRC Zhuzhou	Industrial wastewater	COD	25.322mg/L	Integrated Wastewater Discharge Standard (GB 8978-1996)	500mg/L	0.861	16.3	No	Discontinuous and indirect emissions	1	In the factory
		Ammonia nitrogen	0.186mg/L	, ,	1	0.00612	4.57	No			
	Gas Boiler Exhaust	Particulates	5.7mg/m³	Boiler Air Pollutant Emission Standard (GB13271-2014)	20mg/m³	0.071	1	No	Organized emission	3	In the factory
		SO ₂	6mg/m³	,	50mg/m ³	0.075	1.62	No			
		NO _x	85.56mg/m ³		150mg/m ³	1.044	1	No			
	Process waste gas	VOCs	9.988mg/m³	Emission standard of volatile organic compounds and nickel for surface coating (DB43/1356-2017)	80mg/m ³	46.426	I	No	Organized emission	167	In the factory
		Particulates	20.255mg/m³	Comprehensive emission standard of air pollutants (GB16297- 1996)	120mg/m³	48.597	1	No			
	Hazardous waste	Hazardous waste	1	1	1	1146.42	1	No	Entrusted disposal	1	1

CRRC attached great importance to the promotion and application of advanced environmental protection processes and technologies and continued to increase its investment in environmental protection. Through the substitution of environmentally friendly raw materials, upgrades of processes and technologies, modernization of equipment and facilities and waste reduction, CRRC has effectively reduced the production and emission of pollutants. The pollution control facilities for wastewater, exhaust gas, etc. of its subsidiaries, operated steadily and effectively, and the pollutant emissions meet the national or local emission standards. Hazardous waste was managed and disposed of in accordance with the laws and regulations. The Group organized and launched the self-inspection and self-correction of ecological and environmental risks at all levels, as well as the environmental protection inspection of the subsidiaries in the Yangtze River Basin and Yellow River Basin, which facilitated the subsidiaries' investigation and rectification of environmental risks, and comprehensively assisted the subsidiaries in key areas to rectify and improve their environmental protection performance.



CRRC determined to implement the environmental impact assessment system for construction projects, fully carry out feasibility studies and technical demonstrations before the implementation of the projects, and propose measures to prevent or mitigate environmental impacts, so as to prevent and control environmental pollution and ecological damage at source. Before the commencement of the construction of a project, approval of the environmental assessment shall be obtained in accordance with the law, and ecological and environmental protection and pollution prevention and control measures shall be strictly adopted during the implementation process and independent inspection and acceptance of the completion of the project shall be carried out in accordance with the requirements. CRRC strictly implemented the pollutant discharge permit system, and its subsidiaries strictly fulfilled the main responsibility of pollutant discharge in accordance with the law, so as to achieve pollutant discharge with permit, pollutant discharge in accordance with the permit and pollutant discharge in compliance with the standards.

CRRC continued to adhere to the red line mindset of ecological and environmental protection, pay attention to the pain points, difficulties and risk points of environmental protection management of its subsidiaries, and launch the training guidelines of support services on ecological and environmental protection, so as to enhance the level of professional knowledge and management capability of its subsidiaries in the field of ecological and environmental protection. The subsidiaries of CRRC have formulated and filed their own environmental contingency plans in accordance with the requirements, and at the same time formulated special contingency plans for important environmental risks and regularly conducted contingency drills to enhance the awareness of environmental risks, improve the ability of contingency response to environmental incidents and strictly control the occurrence of sudden environmental incidents.

All subsidiaries of CRRC have carried out environmental self-monitoring in compliance with the law and eliminated any falsification of information. They have formulated and implemented environmental self-monitoring programs in accordance with the requirements and made public the results of environmental self-monitoring in accordance with the law. Certain subsidiaries have installed online monitoring systems for wastewater and waste gas in accordance with the requirements of local governments and have linked up with environmental protection departments to realize real-time monitoring of pollutant emissions.

Companies other than those that are key emission units under CRRC disclosed information on the environmental impact assessment and acceptance of construction projects in accordance with the requirements of laws and regulations governing environmental impact assessment of construction projects, environmental acceptance of completed projects, etc.. They disclosed truthfully the pollutant discharge information in accordance with the requirements of the pollutant discharge license system. They have also disclosed other relevant environmental information according to the requirements of local environmental protection departments.



CRRC is steadfastly committed to the path of green and low-carbon development, practicing the "dual carbon" strategy, dedicating itself to the research, development and application of green and low-carbon technologies and products, and promoting the effective integration of pollutant reduction and carbon reduction to achieve synergies. The Company encouraged its subsidiaries to promote the construction of green factories, green supply chains and green products in an orderly manner and spared no effort to build green brands. In 2023, 12 more enterprises, including CRRC Yangtze Tongling Co., Ltd. and Wuhan CRRC Changke Railway Vehicles Co., Ltd., were included in the list of national green factories comprising a total of 31 enterprises; three more enterprises, including Shandong Wind Power, CRRC Nanjing Puzhen and Times Electric, were included in the list of national enterprises with green supply chain management comprising a total of six enterprises; CRRC Qigihar was awarded the Demonstration Enterprise with Green Design of the National Industrial Product; the permanent magnet synchronous motor by Zhejiang CRRC Shangchi Electric Co., Ltd. was awarded the national "green design product"; and the industrial green microgrid by CRRC Qishuyan was selected as a typical application scene and case of the national industrial green microgrid.

During the reporting period, the measures taken by CRRC to reduce its carbon emissions and their effects were as follows: Firstly, it promoted the implementation of the dual-carbon action plan and published the "CRRC Carbon Peak and Carbon Neutrality Action Plan". Secondly, it used data empowerment to tap the potential of energy saving and carbon reduction, and 78 single-family enterprises have realized online energy and carbon data collection and real-time monitoring. Thirdly, it promoted the application of zero-carbon energy by implementing the construction of photovoltaic power generators and increasing the use of photovoltaic green power, with the CRRC Harbin using industrial residual heat to replace coal-fired boilers for heating, which has become the first zero carbon heat demonstration for CRRC. Fourthly, it played a leading role in green and low carbon development and shared its dual carbon solutions and achievements. 12 cases, including the "Construction of New Energy Industry Cluster Demonstration Base in Songyuan, Jilin", have been awarded as "Excellent Practice Cases of Green and Low-Carbon Development" by the China Enterprise Confederation in 2023. Fifthly, three subsidiaries, namely CRRC Dalian, CRRC Zhuzhou and CRRC Sifang, were selected as "Top Runner" enterprises in China's industrial carbon peaks in 2023.

(XVIII) Relationship with employees, customers and suppliers

For details, please refer to the sections headed "Report of Directors - B. Management Discussion and Analysis" and "Directors, Supervisors, Senior Management and Staff - Staff of the Parent Company and Principal Subsidiaries" of this annual report.



(XIX)Compliance with laws, regulations and rules

The Company is aware of the importance of complying with legal and regulatory requirements. The Company has established a relatively sophisticated system to ensure persistent compliance with applicable laws, regulations and rules. More specifically, the legal department of the Company and other relevant departments are primarily responsible for reviewing whether the Group's operations have complied with the relevant laws and regulations. The Company has also deployed corresponding departments and sufficient manpower and resources to monitor the compliance situation at the subsidiary level. For the year ended 31 December 2023, to the best of our knowledge, the Company has complied with the laws and regulations of the relevant areas in all material respects, including but not limited to laws and regulations such as the Railway Law of the People's Republic of China (《中華人民共和國鐵路法》), the Law of the People's Republic of China on Work Safety (《中國人民共和國安全生產法》), the Environmental Protection Law of the People's Republic of China (《中華人民共和國環境保護法》) and Regulation on the Administration of Railway Safety (《鐵路安全管理條例》), which have great significance or impact on the operation of the Company in aspects such as rail transit equipment production, safety and environmental protection. The Company is listed on the SSE and the Stock Exchange. For the year ended 31 December 2023, the Company complied with the listing rules and all applicable laws and regulations of its places of listing.



As at the latest practicable date prior to the printing of this report, members of the Board include:

Sun Yongcai Chairman, Executive Director

Ma Yunshuang
Executive Director, President

Wang An **Executive Director**

Jiang Renfeng
Non-executive Director

Shi Jianzhong Independent non-executive Director

Weng Yiran Independent non-executive Director

Ngai Ming Tak
Independent non-executive Director



I. Shareholding Changes and Remuneration

(I) Shareholding changes and remuneration of current and resigned Directors, Supervisors and Senior Management during the reporting period

Name	Position	Gender	Age	Commencement of term of office	Expiration of term of office	Number of shares held at the beginning of the year	Number of shares held at the end of the year	Changes in number of shares for the year	Reason of the change	Current remuneration received from the Company during the reporting period (AMB'0.000)	Welfare expenses including basic pension insurance (RMB'0.000)	Total remuneration before tax received from the Company during the reporting period (RMB 0.000) Note.	Whether receiving remuneration from related parties of the Company
Sun Yongcai	Executive Director, Chairman	Male	59	22 December 2021	21 December 2024	111,650	111,650	0	_	89.30	15.23	104.53	No
Ma Yunshuang	Executive Director	Male	52	19 March 2024	21 December 2024	0	0	0	-	79.48	15.23	94.71	No
Ü	President			22 February 2024	21 December 2024								
	Vice President			23 December 2021	22 February 2024								
Wang An ^{Note 2}	Executive Director	Male	53	22 December 2021	21 December 2024	0	0	0	-	-	-	_	Yes
Jiang Renfeng	Non-executive Director	Male	60	22 December 2021	21 December 2024	0	0	0	-	-	-	-	No
Shi Jianzhong	Independent non-executive	Male	66	22 December 2021	21 December 2024	0	0	0	-	8.00	-	8.00	No
v	Director												
Weng Yiran	Independent non-executive	Male	69	22 December 2021	21 December 2024	0	0	0	-	8.00	-	8.00	No
•	Director												
Ngai Ming Tak	Independent non-executive	Male	56	22 December 2021	21 December 2024	0	0	0	-	14.40	-	14.40	No
0 0	Director												
Zhao Hu	Employee Representative	Male	56	17 November 2021	21 December 2024	0	0	0	_	90.19	15.23	105.42	No
	Supervisor												
	Chairman of the Board of			22 December 2021									
	Supervisors												
Chen Zhenhan	Supervisor	Male	49	22 December 2021	21 December 2024	0	0	0	-	73.69	15.23	88.92	No
Zhang Shidong	Supervisor	Male	51	23 November 2023	21 December 2024	0	0	0	-	73.61	15.23	88.84	No
Yu Weiping	Vice President	Male	57	23 December 2021	21 December 2024	0	0	0	-	79.92	15.23	95.15	No
Li Zheng	Chief Financial Officer	Female	51	23 December 2021	21 December 2024	0	0	0	-	79.48	15.23	94.71	No
Lin Cunzeng Note 3	Vice President	Male	51	22 February 2024	21 December 2024	0	0	0	-	-	-	-	No
Wang Feng Note 3	Vice President	Male	50	22 February 2024	21 December 2024	0	0	0	-	-	-	-	No
Liu Ke'an ^{Note 3}	Vice President	Male	52	22 February 2024	21 December 2024	0	0	0	-	-	-	-	No
Wang Jian	Secretary to the Board	Male	51	23 December 2021	21 December 2024	0	0	0	-	89.59	15.23	104.82	No
Lou Qiliang	Executive Director	Male	60	22 December 2021	12 September 2023	0	0	0	-	75.48	11.30	86.78	No
Ť	(resigned),												
	President (resigned)												
Chen Xiaoyi	Supervisor (resigned)	Male	60	22 December 2021	23 November 2023	0	0	0	-	64.45	11.31	75.76	No
Wang Jun	Vice President (resigned)	Male	60	23 December 2021	17 July 2023	0	0	0	-	62.28	8.69	70.97	No
Wei Yan	Vice President (resigned)	Male	60	23 December 2021	28 September 2023	0	0	0	-	67.93	11.30	79.23	No
Wang Gongcheng		Male	51	23 December 2021	4 July 2023	0	0	0	-	58.97	8.69	67.66	No
Total	1	1	1	1	1	111,650	111,650	0		1,014.77	173.13	1,187.90	



Notes:

- 1. The above remuneration received by Sun Yongcai, Ma Yunshuang, Wang An, Yu Weiping, Li Zheng, Lou Qiliang, Wang Jun, Wei Yan and Wang Gongcheng, all being Senior Management members, from the Company during the reporting period were approved by the SASAC;
- 2. The remuneration of Wang An was expensed by CRRCG;
- Lin Cunzeng, Wang Feng and Liu Ke'an, all being Senior Management members, received their remuneration from the subsidiaries of the Company during the reporting period.
- (II) Major work experiences of the current Directors, Supervisors and Senior Management for the recent five years

Directors

Mr. Sun Yongcai, born in 1964, a Chinese national with no right of abode overseas, is a holder of doctoral degree and is a professorate senior engineer. He serves as a delegate to the 20th National Congress of the CPC, a member of the 14th CPPCC National Committee, the Party secretary of the Party Committee, the chairman and an executive Director of the Company, and also serves as the secretary of the Party committee and the chairman of CRRCG. Mr. Sun once served as a director and deputy general manager, the Party secretary, vice chairman and deputy general manager of Dalian Railway Transportation Equipment Company Limited and the chief engineer of CNR, as well as a standing member of the Party committee of CNRG. From December 2010 to May 2015, he served as a vice president and standing member of the Party committee of CNR. He has served as a standing member of the Party committee of the Company since May 2015, a vice president of the Company from June 2015 to June 2017, an executive Director of the Company since June 2017, the president of the Company from September 2017 to August 2021, the deputy secretary of the Party committee of the Company from September 2017 to March 2021. He has served as the secretary of the Party committee of the Company since March 2021. Mr. Sun is entitled to special government allowance granted by the State Council, was awarded the First Prize for State Scientific Technology Advancement (國家科學技術進步一等獎), the National Innovation Award (全國創新爭先獎) and the special prize and the first prize from China Railway Society. He has been awarded the title of "Reform Pioneer" of the 40th Anniversary of Reform and Opening Up by the Central Committee of the Communist Party of China and the State Council and awarded as the host of the research and development of "Fuxing" high-speed train in 2018, and has been awarded the title of "most beautiful struggler" of the 70th Anniversary of the Founding of the People's Republic of China by nine departments such as the Publicity Department and the Organization Department of the Communist Party of China in 2019.



Mr. Ma Yunshuang, born in 1971, a Chinese national with no right of abode overseas, is a holder of doctoral degree, professorate senior engineer, a deputy secretary of the Party committee, an executive Director and the president of the Company. He also serves as a deputy secretary of the Party committee, director and general manager of CRRCG. Mr. Ma previously served as the deputy general manager, deputy secretary of the Party committee, vice chairman and general manager of CSR Qingdao Sifang Co., Ltd.; a deputy secretary of the Party committee, director and general manager of CRRC Qingdao Sifang Co., Ltd.; and a standing member of the Party committee of CRRCG. Since October 2019, he served as a standing member of the Party committee of the Company. From October 2019 to February 2024, he served as the vice president of the Company. Since February 2024, he has served as the deputy secretary of the Party committee and president of the Company. Since March 2024, he has been serving as an executive Director of the Company.

Mr. Wang An, born in 1970, a Chinese national with no right of abode overseas, is a holder of doctoral degree and a senior engineer. He currently serves as a deputy secretary of the Party committee and an executive Director of the Company, as well as a deputy secretary of the Party committee and an employee representative director of CRRC GROUP. Mr. Wang used to be a deputy department director of the Office of the State Economic and Trade Commission (家經貿委辦公廳), a deputy director of the secretary office and a researcher of the Office of the SASAC (國資委辦公廳) (the Party committee office), a Party committee secretary at the division chief level and a secretary at the deputy director general level of the SASAC. He has served as the deputy head of the First Bureau of Management of Enterprise Leaders of the SASAC (國資 委企業領導人員管理一局) (during which he was appointed as the deputy secretary of the Party committee of Daging Oilfield Limited Company (大慶油田有限公司) for one year), and a secretary of the disciplinary committee of CRRC GROUP. He is a standing member of the Party committee of the Company since December 2018, and a secretary of the disciplinary committee of the Company from December 2018 to September 2021. He has been serving as a deputy secretary of the Party committee of the Company since September 2021, and an executive Director of the Company since December 2021.

Mr. Jiang Renfeng, born in 1963, a Chinese national with no right of abode overseas, is a holder of master's degree, a research fellow, and a senior accountant. He serves as a non-executive Director of the Company as well as an external director of China Datang Corporation (中國大 唐集團有限公司) and an external director of China Logistics Group Limited (中國物流集團有限公 司). Mr. Jiang successively served as a deputy director, director, assistant to the dean and the deputy dean of the scientific research department of Beijing Ship Industry Management College (北京船舶工業幹部管理學院). He was a deputy general manager of Jiangnan Heavy Industry Co., Ltd. (江南重工股份有限公司), a general manager of China Shipbuilding IT Corporation Ltd. (中船信息科技公司) and an executive deputy general manager of Beijing Join-cheer Software Co., Ltd. (北京久其軟件股份有限公司). He served as a deputy director (director level) of the planning and development department, deputy director (director level) and a director of the asset department, member of the Party group and the deputy general manager of China Shipbuilding Industry Corporation (中國船舶重工集團公司). He also served as a member of the Party group and the deputy general manager of China State Shipbuilding Corporation Limited (中國船舶集團有限公司). He has been a non-executive Director of the Company since December 2021.



Mr. Shi Jianzhong, born in 1957, a Chinese national with no right of abode overseas, is a holder of doctorate degree and a senior engineer (researcher level). He serves as an independent non-executive Director of the Company, an external director of China Electronics Technology Group Corporation Limited (中國電子科技集團有限公司), and a director of Aero Engine Corporation of China (中國航空發動機集團有限公司). Mr. Shi was a deputy general manager of Nanchang Hongdu Aviation Industry Group Company (南昌洪都航空工業集團公司), a deputy chief engineer of China Aviation Industry Corporation II (中國航空工業第二集團公司), a deputy general manager and a member of the Party group of China Aviation Industry Corporation II, the assistant to the governor of Guizhou Province (temporary position for one year), a deputy general manager and a member of the Party committee of Commercial Aircraft Corporation of China, Ltd. (中國商用飛機有限責任公司), and a vice chairman of China-Russia Commercial Aircraft International Co., Ltd. (中俄國際商用飛機有限責任公司). Since June 2020, he has served as an independent non-executive Director of the Company.

Mr. Weng Yiran, born in 1954, a Chinese national with no right of abode overseas, is a holder of bachelor's degree, a senior accountant (researcher level), senior auditor and certified accountant. He currently serves as an independent non-executive Director of the Company. Mr. Weng was a deputy head of the Audit Division in the Commercial Grain Trade Commission of the Audit Commission (審計署商糧外貿局經貿審計處), the head of the second division of the Audit Bureau in the Commercial Grain Trade Commission (商糧外貿審計局二處), an assistant to the commissioner of the Shanghai Resident Office (上海特派辦), an assistant to the commissioner and the office manager, a deputy head of the Department of Trade and Economic Audit (商貿 審計司), a deputy head of the Industrial Transport Auditing Bureau (工業交通審計司), a deputy head of the Building Materials Auditing Bureau (建設建材審計局), the head of the Transportation Audit Office (交通運輸審計局), the head of the first division of the Economic Audit Bureau (經濟 審計一局), the Party secretary and a commissioner of the Nanjing Office (南京特派辦), the chief auditor of Aviation Industry Corporation of China, Ltd. (中國航空工業集團公司), an independent nonexecutive director of China First Heavy Industries Co., Ltd. (中國第一重型機械股份公司) and an external director of China First Heavy Industries Group Co., Ltd. (中國一重集團有限公司). He has been an independent non-executive Director of the Company since December 2021.

Mr. Ngai Ming Tak, born in 1967, a Hong Kong Chinese national, is a holder of master's degree. He currently serves as an independent non-executive Director of the Company as well as the chairman of The Red Group (安德資本集團), the chairman of Asia GreenTech Fund (亞洲綠色 科技基金), the president of Green Economy Development Limited (綠色經濟發展有限公司), a member of the 12th, the 13th and the 14th CPPCC National Committee, an external director of China COSCO Shipping Corporation Limited, an independent non-executive director of China Longyuan Power Group Corporation Limited (龍源電力集團股份有限公司), an independent nonexecutive director of True Partner Capital Holding Limited and an independent non-executive director of Sanergy Group Limited. He was the managing director of UBS Investment Bank (瑞 士銀行) and an independent non-executive director of Starlight Culture Entertainment Group Limited (星光文化娛樂集團有限公司). Mr. Ngai is also the chairman of Hong Kong Finance Association (香港金融發展協會), a Fellow Commoner of Clare Hall, University of Cambridge (英 國劍橋大學克萊爾學堂院士同桌人), a council member of Hong Kong University of Science and Technology, a court member of the Hong Kong Metropolitan University, a Honorary Fellow of the Lingnan University, and a honorary citizen of Harbin, Heilongjiang Province. He has been an independent non-executive Director of the Company since December 2021.



Supervisors

Mr. Zhao Hu, born in 1967, a Chinese national with no right of abode overseas, is a holder of bachelor's degree, MBA degree and a senior political officer. He is currently the employee representative Supervisor, the chairman of the Board of Supervisors and the chairman of the labor union of the Company. He also serves as the chairman of the labor union of CRRCG. Mr. Zhao once served as the deputy director of general office (office of the Party committee) of CNRG and the director of the board office and the deputy director of office of the Party committee of CNR. He was originally the deputy secretary of the Party committee as well as secretary to the disciplinary committee, and then served as the director, deputy secretary of the Party committee, secretary to the disciplinary committee as well as the chairman of the labor union of Tangshan Railway Vehicle Co., Ltd., the director of general office (office of the Party committee) of CNRG and CNR, the chief economist assistant of CNR. From June 2015 to May 2020, he successively served as the deputy chief economist and the director of president's office of the Company, the director of office of the Party committee and the head of the organization department of the Party committee of the Company and CRRCG. He has served as the employee representative Supervisor and the chairman of the labor union since October 2019. He has served as the chairman of the Board of Supervisors since December 2019.

Mr. Chen Zhenhan, born in 1974, a Chinese national with no right of abode overseas, is a holder of bachelor's degree and a master's degree. He is a professorate senior accountant and is currently the Supervisor, the head of the Audit Risk Department of the Company. Mr. Chen was the deputy director of the audit second division of the audit department, the deputy director and director of the audit division of the audit and risk department of CSR, the deputy director of the audit and risk department and director of the internal control division of CRRC, and the vice general manager and chief financial officer of CRRC Environmental & Technology Co., Ltd. From October 2018 to May 2020, he has served as the head of the audit and risk department of the Company. He has been serving as the Supervisor since June 2019, the director of the Audit Risk and Legal Center of the Company from May 2020 to November 2022, the department head of the Audit Risk and Legal Compliance Department of the Company from November 2022 to July 2023, and the head of the Audit Risk Department of the Company since July 2023.

Mr. Zhang Shidong, born in 1972, a Chinese national with no right of abode overseas, is a holder of bachelor's degree, and an economist. He serves as a Supervisor and the head of the Legal Compliance Department of the Company. Mr. Zhang used to serve as the senior manager of the legal and audit department of China Science and Technology Securities Co., Ltd. (中國科技證券有限責任公司), the deputy general counsel and the deputy general manager of the business development department of China Aerospace Science and Industry Finance Co., Ltd. (航天科工財務有限責任公司), and the chief risk officer and the head of risk management department of CSR Finance Co., Ltd. (南車財務有限公司). From October 2015 to December 2021, he served as the deputy general manager of CRRC Finance Co., Ltd. (中車財務有限公司). From December 2021 to November 2022, he served as the deputy head of the Audit Risk and Legal Center of the Company. From November 2022 to July 2023, he served as the deputy head of the Audit and Legal Compliance Department of the Company. He has been serving as the head of Legal Compliance Department of the Company since July 2023 and a Supervisor of the Company since November 2023.



Senior Management

Mr. Ma Yunshuang, whose major work experience is the same as what is stated above.

Mr. Yu Weiping, born in 1966, a Chinese national with no right of abode overseas, is a holder of doctoral degree and a professorate senior engineer. He serves as a vice president of the Company. Mr. Yu once served as a deputy general manager of Changchun Railway Vehicle Co., Ltd., and the chairman and the Party secretary, the chairman and general manager and deputy Party secretary, the chairman and deputy Party secretary of Tangshan Railway Vehicle Co., Ltd., as well as a standing member of the Party committee of CNRG. From November 2013 to May 2015, he served as a vice president and a standing member of the Party committee of CNR. From May 2015 to September 2020, he served as a standing member of the Party committee of the Company. He has served as a vice president of the Company since June 2015.

Ms. Li Zheng, born in 1972, a Chinese national with no right of abode overseas, is a holder of bachelor's degree, master of accounting, professorate senior accountant, a member of the standing committee of the Company's Party committee and chief financial officer (chief accountant) of the Company. She also acts as the member of the standing committee of the Party committee of CRRCG. Ms. Li previously served as the deputy general manager of China Engineering and Agriculture Machinery Import and Export Co., Ltd. (中國工程與農業機械進出口有限公司), deputy chief accountant and assistant general manager of Sinohydro International Engineering Co., Ltd. (中國水電建設集團國際工程有限公司), chief accountant, chairman of the labor union of Sinohydro Overseas Investment Co., Ltd. (中國水電海外投資有限公司), deputy general manager, chief accountant of Powerchina Resources Limited (中國電建集團海外投資有限公司). Since October 2019, she has served as a member of the standing committee of the Party committee and chief financial officer (chief accountant) of the Company.

Mr. Lin Cunzeng, born in 1973, a Chinese national with no right of abode overseas, is a holder of master's degree, professorate senior engineer, a member of the standing committee of the Party committee and vice president of the Company. He also serves as a standing member of the Party committee of CRRCG. Mr. Lin previously served as the deputy general manager of China CNR Dalian Locomotive & Rolling Stock Co., Ltd. (中國北車大連機車車輛有限公司); the director, a deputy general manager, the Party secretary of the Party committee and the chairman of CRRC Dalian Locomotive & Rolling Stock Co., Ltd. (中車大連機車車輛有限公司). Since February 2024, he has served as a member of the standing committee of the Party committee and vice president of the Company.



Mr. Wang Feng, born in 1973, a Chinese national with no right of abode overseas, is a holder of bachelor's degree, master's degree in business administration for senior management and master's degree in engineering. He is a professorate senior engineer, a member of the standing committee of the Party committee and vice president of the Company. He also serves as a standing member of the Party committee of CRRCG. Mr. Wang previously served as the deputy general manager of CNR Changchun Railway Vehicle Co., Ltd. (中國北車長春軌道客車股份有限公司); the deputy general manager, deputy secretary of the Party committee, the director, general manager, the Party secretary of the Party committee and the chairman of CRRC Changchun Railway Vehicles Co., Ltd. (中車長春軌道客車股份有限公司). Since February 2024, he has served as a member of the standing committee of the Party committee and vice president of the Company.

Mr. Liu Ke'an, born in 1971, a Chinese national with no right of abode overseas, is a holder of doctoral degree. He is a professorate senior engineer, a member of the standing committee of the Party committee and vice president of the Company. He also serves as a standing member of the Party committee of CRRCG. Mr. Liu previously served as the deputy secretary of the Party committee and general manager of Zhuzhou CRRC Times Electric Co., Ltd. (株洲中車時代電氣股份有限公司); the deputy secretary of the Party committee, the director and general manager of CRRC Zhuzhou Electric Locomotive Research Institute Co., Ltd. (中車株洲電力機車研究所有限公司). Since February 2024, he has served as a member of the standing committee of the Party committee and vice president of the Company.

Mr. Wang Jian, born in 1972, a Chinese national with no right of abode overseas, is a holder of master's degree and a master's degree in business administration, and is a senior accountant. He currently serves as the secretary to the Board and the joint company secretary. Previously, Mr. Wang Jian served as the deputy director of the accounting office of the finance department and the deputy head of the finance department of CNRG, the deputy head and the director of funding division in the finance department, the head of the finance department, the assistant to chief accountant and the head of the finance department of CNR. From June 2015 to May 2020, he has served as the deputy chief accountant and the head of the finance department, and the head of the finance department of the Company. He has served as the director of the finance and capital operation center of the Company since May 2020, the joint company secretary of the Company since August 2021, and the secretary to the Board of the Company since October 2021. He has also been the head of the Finance and Capital Operation Department of the Company from November 2022 to July 2023.



(III) Share incentive scheme granted to Directors, Supervisors and Senior Management during the reporting period

During the reporting period, the Company did not grant any share incentives to any of its Directors, Supervisors and Senior Management.

II. Positions Held by Current and Resigned Directors, Supervisors and Senior Management during the Reporting Period

(I) Positions held in shareholder's entity

Employee's name	Name of the shareholder's entity	Position held in the shareholder's entity	Commencement of term of office	Expiration of term of office
Sun Yongcai	CRRCG	Chairman	March 2021	_
Ma Yunshuang	CRRCG	Director	January 2024	-
		General manager	February 2024	-
Wang An	CRRCG	Employee director	November 2021	-
Chen Xiaoyi	CRRCG	Employee representative supervisor	December 2017	_
Lou Qiliang	CRRCG	Director and general manager	August 2021	September 2023

Note: CRRCG is in the process of applying to CSRC for a waiver to exempt Mr. Ma Yunshuang from concurrent post limit as Senior Management.



(II) Positions held in other entities

Employee's name	Name of other entities	Position held in other entities	Commencement of term of office	Expiration of term of office
Jiang Renfeng	China Datang Corporation Ltd.	External director	November 2021	_
eranig mernerig	China Logistics Group Limited	External director	December 2021	_
Shi Jianzhong	China Electronics Technology Group Corporation Limited	External director	March 2020	-
	Aero Engine Corporation of China	Director	July 2016	-
Ngai Ming Tak	The Red Group	Chairman	December 2013	-
	Asia GreenTech Fund	Chairman	February 2020	-
	Green Economy Development Limited	President	August 2021	-
	China COSCO Shipping Corporation Limited	External director	May 2022	-
	China Longyuan Power Group Corporation Limited	Independent non-executive director	November 2021	-
	Starlight Culture Entertainment Group Limited	Independent non-executive director	May 2017	September 2023
	True Partner Capital Holding Limited	Independent non-executive director	October 2020	-
	Sanergy Group Limited	Independent non-executive director	December 2022	-
Liu Ke'an	Zhuzhou CRRC Times Electric Co., Ltd.	Vice chairman	September 2020	-
		Executive director	January 2016	-

Notes:

- (1) China Longyuan Power Group Corporation Limited is a company listed on the Main Board of the Stock Exchange (stock code: 916) and the Main Board of the Shenzhen Stock Exchange (stock code: 1289).
- (2) Starlight Culture Entertainment Group Limited is a company listed on the Main Board of the Stock Exchange (stock code: 1159).
- (3) True Partner Capital Holding Limited is a company listed on the GEM board of the Stock Exchange (stock code: 8657).
- (4) Sanergy Group Limited is a company listed on the Main Board of the Stock Exchange (stock code: 2459).
- (5) Zhuzhou CRRC Times Electric Co., Ltd. is a company listed on the Main Board of the Stock Exchange (stock code: 3898) and the Science and Technology Innovation Board of SSE (stock code: 688187).



III. Remuneration of Directors, Supervisors and Senior Management

Decision-making procedures of the remuneration of Directors, Supervisors and Senior Management The Remuneration and Evaluation Committee of the Board submits proposals to the Board in respect of the remuneration for Directors and members of the Senior Management. The Board decides the remuneration, incentives and punishment matters for members of the management. The general meeting of the Company decides matters relating to the remuneration for the relevant Directors and Supervisors.

Whether the Director recuses himself from the Board's discussion of his own remuneration

Yes

Details of the recommendations expressed on the matters in relation to the remuneration of Directors, Supervisors and Senior Management in the Remuneration and Evaluation Committee or special meetings of independent Directors The Remuneration and Evaluation Committee of the Board of the Company considered and approved the relevant resolution on the remuneration of the Directors and Senior Management of the Company for the year 2023 on 27 March 2024 and submitted it to the 23rd meeting of the third session of the Board of the Company for consideration.

Determination basis of the remuneration of Directors, Supervisors and Senior Management The Company determined the remuneration of Directors, Supervisors and Senior Management with reference to the Articles of Association and relevant requirements.

Actual payment of the remuneration of Directors, Supervisors and Senior Management

The Company, pursuant to relevant provisions, paid remunerations to the Directors, Supervisors and Senior Management, except for Jiang Renfeng, a non-executive Director, who is concurrently a professional external director of SASAC and does not receive remuneration from the Company pursuant to the requirement of SASAC; Shi Jianzhong and Weng Yiran, independent Directors, who received remuneration pursuant to the standard approved at the general meeting in accordance with the requirement of SASAC.

Total actual remuneration of all the Directors, Supervisors and Senior Management at the end of the reporting period The total remuneration for the year was RMB11,879,000.

During the reporting period, none of the Directors or the Supervisors waived or agreed to waive their respective emoluments.



IV. Changes in Directors, Supervisors and Senior Management of the Company

On 4 July 2023, Mr. Wang Gongcheng resigned as a vice president of the Company due to work needs.

On 17 July 2023, Mr. Wang Jun resigned as a vice president of the Company due to work needs.

On 12 September 2023, Mr. Lou Qiliang resigned as an executive Director, the president, a member of the Strategy Committee of the Board, and a member of the Nomination Committee of the Board due to work adjustment.

On 28 September 2023, Mr. Chen Xiaoyi resigned as a Supervisor of the Company due to age reasons. Since the resignation of Mr. Chen led to a lower number of Supervisors than the statutory minimum number, Mr. Chen's resignation took effect after the election of a new Supervisor. During this period, Mr. Chen continued to perform his corresponding duties.

On 28 September 2023, Mr. Wei Yan resigned as a vice president of the Company due to age reasons.

On 23 November 2023, the Company held the 2023 first extraordinary general meeting to elect Mr. Zhang Shidong as a shareholder representative Supervisor of the third session of the Board of Supervisors of the Company, and his term of office shall commence from the date on which the resolution was considered at the general meeting of the Company and end on the date of expiry of the third session of the Board of Supervisors.

On 22 February 2024, the Company held the 20th meeting of the third session of the Board to appoint Mr. Ma Yunshuang as the president of the Company, and his term of office shall commence from the date on which the resolution was considered by the Board of the Company and end on the date of expiry of the third session of the Board.

On 22 February 2024, the Company held the 21st meeting of the third session of the Board to appoint Mr. Lin Cunzeng, Mr. Wang Feng and Mr. Liu Ke'an as the vice presidents of the Company. The term of office of the above appointed vice presidents shall commence from the date on which the resolution was considered by the Board of the Company and end on the date of expiry of the third session of the Board.

On 19 March 2024, the Company held the 2024 first extraordinary general meeting to add Mr. Ma Yunshuang as an executive Director of the third session of the Board of the Company, and his term of office shall commence from the date on which the resolution was considered at the general meeting of the Company and end on the date of expiry of the third session of the Board.

On 19 March 2024, the Company held the 22nd meeting of the third session of the Board to add Mr. Ma Yunshuang as a member of the Strategy Committee and a member of the Nomination Committee of the Board of the Company, and his term of office shall commence from the date on which the resolution was considered at the Board of the Company and end on the date of expiry of the third session of the Board.



V. Staff of the Parent Company and Principal Subsidiaries

(I) Staff information

Total number of staff with the parent company	179
Total number of staff with principal subsidiaries	154,113
Total number of staff	154,292
Number of employees whose retirement expenses are borne by the parent	
company and principal subsidiaries	126,410

By profession

	Number of each
Category of profession	profession
Production personnel	80,481
Technical personnel	37,657
Management personnel	31,443
Other personnel	4,711
Total	154,292

By education

Education level	Number
	(person)
Doctors	595
Masters	16,342
University graduates	56,753
Tertiary college graduates	33,753
Secondary school and below	46,849
Total	154,292



(II) Remuneration policies

In 2023, the Company has continued to strengthen the construction of its remuneration management system. Firstly, the Company made efforts to strengthen the precise incentives for scientific and technological talents, formulated remuneration incentives for scientific and technological talents, systematically regulated the relationship between the remuneration level of scientific and technological talents at different levels and the multiples of the average wages of employees, reasonably opened up the wage scale of the internal incomes of scientific and technological talents, intensified precise incentives, and endeavored to enhance the market competitiveness of remuneration level of the backbone scientific and technological talents. Secondly, the Company has optimized the implementation of two-way incentives for the persons-in-charge of our subsidiaries, adhered to the work efficiency linkage, objective orientation and categorized management, set differentiated incentive standards for different enterprises, and increased the extent of two-way incentives. Thirdly, the Company has further promoted the medium and long-term incentives for core talents, published and implemented a three-year work plan, adhered to the policy for one enterprise and one policy, reviewed and confirmed the medium and long-term incentives for all subsidiaries at all levels, and did its best whenever it shall and it could.

(III) Training Scheme

In 2023, the Company continued to increase its efforts in training and cultivation of talents. According to the "14th Five-Year Plan" human resources strategic plan, it formulated the "2023 Main Points of Human Resources of CRRC" (《中國中車2023年人力資源工作要點》) and the annual training plan, and organized, planned and implemented the project of talent training and development of the Company in 2023. According to the New Pattern of Industrial Development of "Two Tracks and Two Clusters" and the demand of talent of the "One Core, Three Poles, Multi Points" business structure, it further strengthened the establishment of training management system, training course system, trainer system and e-learning platform, systematically designed training projects, carefully planned training programs and strengthened project implementation and evaluation. Through innovative organization of trainings, made efforts to empower talent, to help the Company's high-quality development.

In 2023, the Company's talent empowerment and development work was systematically enhanced with the symbol of cadre training and talent cultivation. Focused on organization of a series of training programs for management practice, digital, international and highly skilled personnel, as well as training programs for headquarter departments, and planned and held 68 key training programs at the company level, providing training to more than 12,100 employees. A total of 337,000 people has participated in subsidiary level and workshop level training held by affiliated enterprises, with approximately 48,000 management personnel, approximately 75,000 professional and technical personnel, and 214,000 skilled personnel participated, providing a solid human resource guarantee for the Company's high-quality development and accelerating the construction of a respected world-class CRRC.



I. Explanation of Related Circumstance of Corporate Governance

During the reporting period, the Company carried out corporate governance work in strict compliance with requirements of laws and regulations such as the Company Law, the Securities Law and the Code of Corporate Governance for Listed Companies as well as relevant requirements of the SSE and the Stock Exchange, and established the modern corporate governance structure featuring "General Meeting, the Board, the Board of Supervisors and the Management". Through the establishment of an effective corporate governance mechanism, corporate governance and operation management has been continuously improved such that the corporate governance of the Company is further perfected.

The Company established its corporate governance rules according to the Corporate Governance Code (the "Code") as set out in Appendix C1 to the Hong Kong Listing Rules. In certain aspects, the corporate governance practices adopted by the Company are more stringent than the code provisions set out in the Code. After reviewing the corporate governance documents adopted by the Company, the Board is of the opinion that the Company's corporate governance is in compliance with all the principles, code provisions and part of the recommended best practices in the Code.

II. Shareholders and General Meetings

(I) Shareholders and general meetings

Safeguarding shareholders' interests and promoting their values always serves as the Company's goal of development. The general meeting is the highest authority of the Company, through which shareholders may exercise their powers. The Company convened and held general meetings to resolve related matters in strict compliance with relevant laws and regulations as well as the requirements under the Rules of Procedure for General Meetings of the Company. The Company ensured that all shareholders, especially minority shareholders, are entitled to their legal interest based on their shareholdings in the Company and to fully exercise their rights.



(II) Relationship between the controlling shareholder and the Company

The Company is strictly independent from its controlling shareholder in terms of assets, business, organization, finance and personnel. The Board, Board of Supervisors and internal departments are able to operate independently. The controlling shareholder of the Company places stringent constraint on individual behaviors and exercises rights and undertakes obligations as a shareholder pursuant to laws. The Company is not aware of any appropriation of the Company's capital and assets by the controlling shareholder.

III. Directors and the Board

(I) Directors and the Board

Currently, the Board of the Company consists of seven Directors, including three independent non-executive Directors. The Board acts in the best interests of the Company and shareholders and is responsible for the consideration and approval of business strategies and material investment and other significant matters of the Company. The main duties of the Board shall also include consideration and approval of the Company's regular announcements on results and operating conditions. The convening, holding, voting and other relevant procedures of the Company's Board meetings were executed in strict compliance with relevant laws and regulations as well as requirements of the Rules of Regular Meetings of the Board and the Rules of Procedure for the Board of Directors. All Directors are familiar with their rights, obligations and responsibilities as Directors and are capable of performing their functions with due diligence in a faithful and diligent manner. All Directors were punctual at Board meetings. They duly considered every resolution proposed at the Board meetings and the general meetings and gave constructive advice thereof, bringing into full play their decision-making roles in corporate governance as Directors. The independent Directors of the Company actively participated in corporate governance and raised suggestions and advice for reform and development of the Company with their knowledge and rich work experience, facilitating the Company with optimization of strategy, enhancement of management and improvement of operation.

The Board of the Company has established four special committees hereunder, namely the Strategy Committee, the Nomination Committee, the Remuneration and Evaluation Committee, and the Audit and Risk Management Committee. During the reporting period, all the committees carried out work in a regular manner, presented work proposals from their respective professional perspectives independently for discussion and consideration, whereby providing strong support to the Board.



The Company has established a sound mechanism to clarify the nomination policy of the Directors, the terms of reference of the Nomination Committee, the procedures for the election and appointment of the Directors (including independent non-executive Directors) and the criteria for their appointment, the mechanism for abstention of the Directors from voting on relevant proposals to be considered by the Board, the authority of the independent board committee to engage independent financial advisors or other professional advisors, etc. through the formulation and improvement of internal policies such as the Articles of Association, the Rules of Procedure for the Board of Directors and the Rules of Work for the Independent Directors of CRRC Corporation Limited to ensure that the Board can obtain independent views and opinions. The Company has reviewed the implementation and effectiveness of the above mechanism and considers that the above mechanism can ensure that the Board can obtain independent views and opinions.

The Board is mainly responsible for formulating and reviewing the corporate governance policies and practices of the Company and authorizing the special committees to perform specific functions of corporate governance. Details of the Board committees performing corporate governance functions are set out in the section headed "Board committees" in this chapter. The composition of the Board, biographical details of Directors and relationship between them are detailed in the chapter headed "Directors, Supervisors, Senior Management and Staff" and the section headed "Financial, business or family relationship among members of the Board" under "Report of Directors". Each Director was appointed for a term of three years. Upon expiry, such terms are renewable upon re-election.

In 2023, the Company purchased liability insurance for Directors, Supervisors and Senior Management of the Company to provide security for the compensation liabilities that may rise during the performance of their duties in accordance with laws.

(II) Convening of the Board meetings during the reporting period

Meeting session	Convention date	Meeting resolution
10th meeting of the third session of the Board	10 January 2023	"Resolution on the Amendment of the Working Rules for Independent Directors and six other systems of CRRC Corporation Limited" was considered and approved at the meeting
11th meeting of the third session of the Board	30 March 2023	"Resolution on the Annual Report 2022 of CRRC Corporation Limited" and 22 other resolutions were considered and approved at the meeting
12th meeting of the third session of the Board	28 April 2023	"Resolution on the 2023 First Quarterly Report of CRRC Corporation Limited" was considered and approved at the meeting



Meeting session	Convention date	Meeting resolution
13th meeting of the third session of the Board	15 June 2023	"Resolution on the Transfer of the Equity Interest of CRRC Chengdu Held by CRRC Corporation Limited to CRRC Sifang at Nil Consideration" and 1 other resolution were considered and approved at the meeting
14th meeting of the third session of the Board	1 August 2023	"Resolution on the abolishment of the Audit Risk and Legal Compliance Department to establish the Audit Risk Department and the Legal Compliance Department" and 1 other resolution were considered and approved at the meeting
15th meeting of the third session of the Board	25 August 2023	"Resolution on the 2023 Interim Report of CRRC Corporation Limited" and 1 other resolution were considered and approved at the meeting
16th meeting of the third session of the Board	15 September 2023	"Resolution on the Provision of Guarantee from the Parent Company and Loan from the Shareholder by CRRC Hongkong to the Guadalajara Line No.4 Project in Mexico" and 2 other resolutions were considered and approved at the meeting
17th meeting of the third session of the Board	27 October 2023	"Resolution on the 2023 Third Quarterly Report of CRRC Corporation Limited" and 14 other resolutions were considered and approved at the meeting
18th meeting of the third session of the Board	15 December 2023	"Resolution on the Amendment of the Working Rules for Independent Directors of CRRC Corporation Limited" and 3 other resolutions were considered and approved at the meeting
19th meeting of the third session of the Board	26 December 2023	"Resolution on the Related-party Transaction of the Issue of A Shares by Times New Material to Target Subscribers Including CRRC Capital Holdings" was considered and approved at the meeting

During the reporting period, the Company convened ten Board meetings, of which seven were held physically and three were held both physically and virtually.

(III) Attendance of Directors at the Board meetings and the general meetings

Attendance at the Board meetings								Attendance at the general meetings	
Name of Directors	Independent Director or not	Required attendance at the Board meetings during the year	Attendance in person	Attendance by communication	Attendance by proxy	Absent	Absent from two consecutive meetings or not	Required attendance at the general meetings during the year	Number of attendance at the general meetings
Sun Yongcai	No	10	10	0	0	0	No	2	2
Lou Qiliang	No	6	4	1	2	0	No	1	1
Wang An	No	10	9	2	1	0	No	2	1
Jiang Renfeng	No	10	10	1	0	0	No	2	1
Shi Jianzhong	Yes	10	9	2	1	0	No	2	1
Weng Yiran	Yes	10	10	0	0	0	No	2	2
Ngai Ming Tak	Yes	10	10	2	0	0	No	2	2

Note: On 12 September 2023, Mr. Lou Qiliang resigned as an executive Director, the president, a member of the Strategy Committee of the Board, and a member of the Nomination Committee of the Board due to work adjustment.

(IV) Development and refreshment of knowledge and skills by Directors

The Board Office provides comprehensive services and sufficient information for the Directors, so that the Directors can understand the conditions of the Company in a timely manner. The Board Office delivers to Directors the latest information and bulletins related to the business changes and development of the Company and the latest laws, rules and regulations in relation to their positions and responsibilities. The Board Office also arranges themed trainings and seminars for Directors. In 2023, pursuant to the requirements under code provision C.1.4 of the Code, Directors of the Company all participated in continuous professional development activities in relation to their positions and responsibilities, to develop and refresh their knowledge and skills, so as to ensure that their contribution to the Board remains informed and relevant. Based on the trainings arranged for the Directors by the Company and the records of learning and trainings submitted by the Directors personally, the trainings received by each Director in 2023 are as follows:



Name of Director	Trainings Note 1
Executive Directors	
Sun Yongcai	ABC
Lou Qiliang	ABC
Wang An	ABC
Non-executive Director Jiang Renfeng	ABC
Independent Non-executive Directors Shi Jianzhong Weng Yiran Ngai Ming Tak	ABC ABC ABC

- Note:
- 1. A, B and C in the above table represent trainings of the following types respectively:
 - A. Attending trainings on corporate governance organized by regulatory institutions
 - B. Attending seminar trainings in aspects such as legal regulation, corporate governance and financial control organized by professional institutions
 - C. Studying and reading relevant laws and regulations (revised and amended) such as the Hong Kong Listing Rules

(V) Independent non-executive Directors and their independence

The Board currently comprises three independent non-executive Directors. Independent non-executive Directors represent the majority of the members of the Nomination Committee, the Remuneration and Evaluation Committee and the Audit and Risk Management Committee under the Board, and the chairmen of the Nomination Committee, the Remuneration and Evaluation Committee and the Audit and Risk Management Committee are all independent non-executive Directors.

The independent non-executive Directors of the Company have extensive expertise and experience, among whom Weng Yiran is an accounting professional. Each of the independent non-executive Directors confirmed that he has met the independence guidelines set out in Rule 3.13 of the Hong Kong Listing Rules. The Company considers that the independence of each of the independent non-executive Directors has been established. During the reporting period, the independent non-executive Directors did not raise objections to the relevant matters of the Company.



(VI) Responsibilities of the Board

The Board is the decision-making institution of the Company, who reports to the general meeting and exercises several powers in accordance with the Articles of Association, mainly including, but not limited to the following: (1) to convene general meetings and implement resolutions of the general meetings; (2) to decide on the Company's business plans and investment plans; (3) to formulate the Company's annual financial budget plan, final accounts, profit distribution plan and plan for recovery of losses; (4) to formulate proposals for material acquisition, share repurchase by the Company, or merger, division, dissolution and transformation of the Company form; (5) to appoint or remove Senior Management members and, to decide on their remuneration and award and punishment matters; (6) to formulate the Company's basic management system; (7) to decide on the establishment of special committees of the Board and to consider and approve the proposals proposed by each special committee of the Board; and (8) to manage information disclosure matters of the Company, etc.

(VII) Board committees

1. Strategy Committee

During the reporting period, the Strategy Committee, in strict compliance with the requirements of the Working Rules for Strategy Committee of the Board of the Company, performed its duties in an independent and objective manner. The Strategy Committee currently comprises Mr. Sun Yongcai and Mr. Wang An, the executive Directors, Mr. Jiang Renfeng, the non-executive Director and Mr. Shi Jianzhong, the independent non-executive Director. Mr. Sun Yongcai serves as the chairman of the committee. Mr. Lou Qiliang resigned as a member of the Strategy Committee during the year due to work adjustment. The Strategy Committee shall be held accountable to the Board and its primary responsibilities are to study and make recommendations on the long-term development strategies and major investment decisions of the Company, and to supervise and examine the implementation of the annual business plan and investment plan under the authorization of the Board.

During the reporting period, the Strategy Committee of the Board of the Company held two meetings in total.

W



Convention date	Content of the meeting	Important comments and suggestions	Other performance of duties
30 March 2023	"Resolution on the 2023 Annual Investment Plan of CRRC Corporation Limited" and 2 other resolutions were considered	The Strategy Committee carried out its work in strict accordance with the relevant laws, administrative regulations and departmental rules and regulations, exercised due diligence and made relevant comments based on the actual situation of the Company. After thorough discussions, it considered and passed all the resolutions and agreed to submit them to the Board of the Company for consideration.	None
27 October 2023	Background and Purpose, Commercial Reasonableness, Necessity and Feasibility	The Strategy Committee carried out its work in strict accordance with the relevant laws, administrative regulations and departmental rules and regulations, exercised due diligence and made relevant comments based on the actual situation of the Company. After thorough discussions, it considered and passed all the resolutions and agreed to submit them to the Board of the Company for consideration.	None s

The attendance of each member is as follows:

	Number of	
	attendance/	
	Number of	Attendance
Name of Directors	meetings	rate
Sun Yongcai	2/2	100%
Jiang Renfeng	2/2	100%
Lou Qiliang	0/1	0
Wang An	1/2	50%
Shi Jianzhong	2/2	100%

2. Nomination Committee

During the reporting period, the Nomination Committee of the Board, in strict compliance with the requirements of the Working Rules for Nomination Committee of the Board of the Company, performed its duties in an independent and objective manner. The Nomination Committee of the Board of the Company currently comprises Mr. Ngai Ming Tak, Mr. Shi Jianzhong and Mr. Weng Yiran, the independent non-executive Directors, and Mr. Sun Yongcai, the executive Director. Mr. Ngai Ming Tak serves as the chairman of the committee. Mr. Lou Qiliang resigned as a member of the Nomination Committee during the year due to work adjustment. The Nomination Committee shall be held accountable to the Board and its primary responsibilities are to formulate the nomination procedures and selection standards of the Directors and Senior Management and to preliminarily review the eligibility and other qualifications of the candidates for the Directors and Senior Management. The standards for recommendation on the nomination of the Directors include suitable professional knowledge and industry experience, personal conduct, integrity and skills and commitment to devote sufficient time; and to monitor the implementation of the Board Diversity Policy and to review and amend the policy, as appropriate, to ensure its effectiveness. During the reporting period, the Nomination Committee successfully accomplished the following work: reviewing the independence of the independent non-executive Directors and considering each independent nonexecutive Director being independent.



Diversity Policy

All appointments to the Board are made on the basis of merit, and objective criteria is used for consideration of candidates with due regard to the benefits of diversity on the Board and, from time to time, the Company's own business model and specific needs. The Company has adopted a diversity policy for the Board. In accordance with the Board Diversity Policy, the Nomination Committee shall take into account relevant factors to achieve diversity of members of the Board based on the business model and specific needs of the Company. The committee may consider the diversity of members of the Board in various aspects, including but not limited to gender, age, cultural and educational background, race, professional experience, skills, knowledge and length of service. After considering the relevant factors, the committee makes final recommendations to the Board for appointment based on the strengths of the Director candidates and the contribution they can make to the Board. The Company aims to take into account various factors (including but not limited to gender, age, cultural and educational background, professional or other experience, independence, skills and knowledge) to ensure an appropriate balance of skills, experience and diversity among members of the Board in order to enhance their performance. For the purpose of implementing the Board Diversity Policy, the Company has adopted the following measurable objectives:

- 1: There is at least one female member on the Board;
- 2: There is at least one independent non-executive Director on the Board who ordinarily resides in Hong Kong;
- 3: There is at least one financial expert on the Board with professional qualifications and experience in finance and auditing as recognized by the regulatory authorities;
- 4: The number of non-executive Directors (including independent non-executive Directors) on the Board reaches at least one-half of the number of the Directors on the Board, and the number of independent non-executive Directors reaches one-third of the number of the Directors on the Board;
- 5: The age composition of the Directors is reasonable, with the existing seven Directors with the age range from 52 to 69, of whom five are 60 years old and below and two are over 60 years old;
- 6: Diversity in the professions practiced by the Directors, with the existing 7 Directors having a balanced mix of experience in the fields of operation and management, rail transportation, law, administration and accounting.



For the year ended 31 December 2023, the Company achieved the measurable targets in the Board Diversity Policy, except for gender diversity. Considering the importance of gender diversity, on 27 March 2024, the Company held the 10th meeting of the Nomination Committee of the third session of the Board, where the Nomination Committee made a discussion from the perspective of gender diversity on the Board and recommended the election of a female Director for the fourth session of the Board of the Company (i.e., no later than 31 December 2024), given that the third session of the Board was composed of all male members. In selecting and recommending suitable candidates for the members of the Board, the Company will seize the opportunity to increase the proportion of female members of the Board and enhance the level of gender diversity in accordance with shareholder expectations and recommended best practices.

The Senior Management of the Company is composed of seven members, including one female member. In selecting and recommending suitable candidates for the Senior Management, the Company will seize the opportunity to increase the proportion of female members. The Company has always adhered to the principle of equal employment between men and women and eliminated gender discrimination. Since the Company is mainly engaged in the rail transportation industry, many production positions in the Company are labor-intensive and not suitable for female employees due to objective factors such as physical ability and operating environment. In order to protect the employment rights of women, the Company arranges jobs within the capacity of female employees as far as possible and ensures that the proportion of female employees is not less than the current level. As at the end of the reporting period, the ratio of female employees to all employees of the Company was 17%.



During the reporting period, the Nomination Committee of the Board of the Company held two meetings in total.

Convention date	Content of the meeting	Important comments and suggestions	Other performance of duties
29 March 2023	"Resolution on Accessing the Independence of Independent Non- executive Directors" and 1 other resolution were considered	The Nomination Committee carried out its work in strict accordance with the relevant laws, administrative regulations and departmental rules and regulations, exercised due diligence and made relevant comments based on the actual situation of the Company. After thorough discussions, it considered and passed both the resolutions.	None
15 December 2023	"Report on the Construction Status of the Outstanding Young Cadet Team of the Enterprises under CRRC" was listened	The Nomination Committee carried out its work in strict accordance with the relevant laws, administrative regulations and departmental rules and regulations, exercised due diligence and made relevant comments based on the actual situation of the Company.	None

The attendance of each member is as follows:

	Number of attendance/	
	Number of	Attendance
Name of Directors	meeting	rate
Ngai Ming Tak	2/2	100%
Sun Yongcai	2/2	100%
Lou Qiliang	0/1	0
Shi Jianzhong	2/2	100%
Weng Yiran	2/2	100%



3. Remuneration and Evaluation Committee

During the reporting period, the Remuneration and Evaluation Committee of the Board, in strict compliance with requirements of the Working Rules for Remuneration and Evaluation Committee of the Board of the Company, performed its duties in an independent and objective manner. The Remuneration and Evaluation Committee of the Board of the Company currently comprises Mr. Shi Jianzhong and Mr. Weng Yiran, the independent non-executive Directors, and Mr. Jiang Renfeng, the non-executive Director. Mr. Shi Jianzhong serves as the chairman of the committee. The Remuneration and Evaluation Committee shall be held accountable to the Board and its primary responsibilities are to submit proposals to the Board on the Company's remuneration policy and structure for all Directors and Senior Management and on the establishment of a formal and transparent procedure for developing remuneration policy; to review the remuneration policies and schemes for the Directors and Senior Management; to formulate the evaluation criteria for them and to evaluate their performance of duties; to submit proposals to the Board on the formulation of the remuneration packages for certain executive Directors and Senior Management; to review and monitor the continuing professional development of the Directors and Senior Management; and to monitor the implementation of the Company's remuneration system. During the reporting period, the Remuneration and Evaluation Committee successfully accomplished the following work: determining the remuneration for the Directors and Senior Management for 2022 based on the remuneration policies for the Directors and Senior Management and submitting the proposal to the Board for consideration and approval.

During the reporting period, the Remuneration and Evaluation Committee of the Board of the Company held two meetings in total.



Convention date	Content of the meeting	Important comments and suggestions	Other performance of duties
29 March 2023	"Resolution on Remuneration of Directors of CRRC Corporation Limited for 2022" and 1 other resolution were considered	The Remuneration and Evaluation Committee carried out its work in strict accordance with the relevant laws, administrative regulations and departmental rules and regulations, exercised due diligence and made relevant comments based on the actual situation of the Company. After thorough discussions, it considered and passed both the resolutions and agreed to submit them to the Board of the Company for consideration.	None
15 December 2023	"Report on the Implementation of the Medium-to-Long-Term Incentives of CRRC for 2023" was listened	The Remuneration and Evaluation Committee carried out its work in strict accordance with the relevant laws, administrative regulations and departmental rules and regulations, exercised due diligence and made relevant comments based on the actual situation of the Company.	None

The attendance of each member is as follows:

	Number of attendance/	Attornation
Name of Directors	Number of meeting	Attendance rate
Shi Jianzhong	2/2	100%
Weng Yiran	2/2	100%
Jiang Renfeng	2/2	100%



4. Audit and Risk Management Committee

During the reporting period, the Audit and Risk Management Committee of the Board, in strict compliance with requirements of the Working Rules for Audit and Risk Management Committee of the Board and the Annual Report Working Procedures for the Audit and Risk Management Committee of the Board of the Company, performed its duties in an independent and objective manner. The Audit and Risk Management Committee of the Board of the Company currently comprises Mr. Weng Yiran and Mr. Ngai Ming Tak, who are independent non-executive Directors and Mr. Jiang Renfeng, who is the non-executive Director. Mr. Weng Yiran has extensive professional knowledge and experience in accounting and is certified public accountants serving as the chairman of the Audit and Risk Management Committee. The Audit and Risk Management Committee shall be held accountable to the Board and its primary responsibilities are to propose the appointment or replacement of external auditors, to supervise and evaluate the work of external auditors, to review the Company's financial information and its disclosure, to monitor the Company's internal audit system and its implementation, to review the Company's internal control and risk management system as well as communication between internal auditors and external auditors. During the reporting period, the Audit and Risk Management Committee successfully accomplished the following work: (1) supervising external audit procedures and quality. The Audit and Risk Management Committee communicated with auditors for annual audit plan in respect of the 2022 annual audit arrangement and timetable. Having been debriefed special reports from the accounting firms, respectively, the committee determined the audit work arrangement of the Company for 2023. (2) reviewing the financial information of the Company and the disclosure thereof. The Audit and Risk Management Committee examined and studied the financial information as disclosed in the Company's report and financial statements, and carefully reviewed the resolutions in relation to the financial report of the Company. (3) providing guidance to the Company's internal audit. The Audit and Risk Management Committee considered the proposals submitted by the audit department and reviewed and approved the internal audit work plan put forward by the Company and gave guidance and lay down requirements for carrying out internal audit. (4) reviewing the Company's implementation of internal control and risk management. The Audit and Risk Management Committee considered the proposals regarding internal control and risk management submitted by the Company and expressed review opinions on the internal control audit report of the Company for 2022.



During the reporting period, the Audit and Risk Management Committee of the Board of the Company held six meetings in total.

Convention date	Content of the meeting	Important comments and suggestions	Other performance of duties
10 January 2023	"Report on the 2022 Audit and Risk Control Work Summary and 2023 Work Ideas" was listened	The Audit and Risk Management Committee carried out its work in strict accordance with the relevant laws, administrative regulations and departmental rules and regulations, exercised due diligence and made relevant comments based on the actual situation of the Company.	None
29 March 2023	"Resolution on the 2022 Annual Report of CRRC Corporation Limited" and 12 other resolutions were considered	The Audit and Risk Management Committee carried out its work in strict accordance with the relevant laws, administrative regulations and departmental rules and regulations, exercised due diligence and made relevant comments based on the actual situation of the Company. After thorough discussions, it considered and passed all the resolutions and agreed to submit the relevant resolutions to the Board of the Company for consideration.	None

Convention date	Content of the meeting	Important comments and suggestions	Other performance of duties
28 April 2023	"Report on the 2023 First Quarterly Report of CRRC Corporation Limited" was listened	The Audit and Risk Management Committee carried out its work in strict accordance with the relevant laws, administrative regulations and departmental rules and regulations, exercised due diligence and made relevant comments based on the actual situation of the Company.	None
24 August 2023	"Resolution on the 2023 Interim Report of CRRC Corporation Limited" was considered	The Audit and Risk Management Committee carried out its work in strict accordance with the relevant laws, administrative regulations and departmental rules and regulations, exercised due diligence and made relevant comments based on the actual situation of the Company. After thorough discussions, it considered and passed the resolution and agreed to submit the resolution to the Board of the Company for consideration.	None



Convention date	Content of the meeting	Important comments and suggestions	Other performance of duties
26 October 2023	"Resolution on the Connected Transaction of the Merger of CRRC Financial Leasing Co., Ltd. and China National Foreign Trade Financial & Leasing Co., Ltd." and 1 other resolution were considered	The Audit and Risk Management Committee carried out its work in strict accordance with the relevant laws, administrative regulations and departmental rules and regulations, exercised due diligence and made relevant comments based on the actual situation of the Company. After thorough discussions, it considered and passed both the resolutions and agreed to submit the relevant resolutions to the Board of the Company for consideration.	None
26 December 2023	"Resolution on the Related-party Transaction of the Issue of A Shares by Times New Material to Target Subscribers Including CRRC Capital Holdings" was considered	The Audit and Risk Management Committee carried out its work in strict accordance with the relevant laws, administrative regulations and departmental rules and regulations, exercised due diligence and made relevant comments based on the actual situation of the Company. After thorough discussions, it considered and passed the resolution and agreed to submit the resolution to the Board of the Company for consideration.	None



The attendance of each member is as follows:

Name of Directors	Number of attendance/ Number of meeting	Attendance rate
Weng Yiran Jiang Renfeng	6/6 6/6	100% 100%
Ngai Ming Tak	6/6	100%

IV. Chairman and President

To ensure the balanced distribution of power and authorization and to avoid excessive concentration of power, the positions of the chairman and the president are assumed by different persons, so as to improve independence, accountability and responsibility. The chairman and the president are two distinctly different positions, with clean division of responsibilities as set out in the Articles of Association.

As the legal representative of the Company, the chairman presides over the operations of the Board, with the aim to ensure that the Board acts in the best interests of the Company and operates effectively, performs its responsibilities accordingly and has discussion over various important and appropriate matters so that the Directors have access to accurate, timely and clear data. The president, on the other hand, leads the management and is responsible for the management of the day-to-day operations of the Company, including the implementation of the policies adopted by the Board, and reporting to the Board on the Company's overall operation. The Articles of Association set out in detail the respective responsibilities of the chairman and the president.

During the reporting period, Mr. Sun Yongcai served as the chairman of the Board of the Company and Mr. Lou Qiliang served as the president of the Company (up to 12 September 2023). On 22 February 2024, the Company convened the 20th meeting of the third session of the Board, and appointed Mr. Ma Yushuang as the president of the Company, with a term of office commencing from the date of consideration and approval by the Board of the Company up to the date of the expiry of the term of the third session of the Board.

V. Supervisors and the Board of Supervisors

The Board of Supervisors is the supervisory body of the Company, who reports to the general meeting of the Company and is responsible for supervising the Company's financial condition and compliance of the performance of duties by Directors and Senior Management, so as to protect the interests of the Company and shareholders under the laws. The Company has convened and held meetings of the Board of Supervisors in accordance with the Rules of Procedures for the Board of Supervisors and taken effective measures to ensure the Supervisors' rights to be informed. All Supervisors were able to duly discharge their respective duties and acted in the interests of the shareholders. Besides, they supervised all significant events, financial affairs of the Company as well as the legal compliance of the performance of duties by the Directors and Senior Management of the Company.



VI. Responsibilities of the Management

The Board is responsible for reviewing and approving the overall strategies and significant events of the Company. The Board delegates to the management of the Company to be in charge of the management of the daily operation and strategy implementation of the Company. The main responsibilities of the management include taking charge of the operation and management of the Company, organizing the implementation of the resolutions of the Board, and reporting its work to the Board. The management also organizes the implementation of the annual business and investment plans of the Company. In addition, the management proposes the annual targets and a development plan of the Company based on the national industry policies and the demand of markets and organizes the implementation of the same upon consideration and approval at the Board meetings and general meetings. The Board gives clear guidelines on the delegation to the management and regularly reviews the responsibilities delegated to the management and their performance so as to ensure the overall interest of the Group. The management of the Company submits briefing reports to the Board on a monthly basis, which set out the financial position and significant operating performance of the Company. Issues such as the significant activities and decisions in the operation and management will also be reported to the Board of Directors or Board of Supervisors by the management.

VII. Company Secretary and Training

The company secretary is responsible for organizing and completing the proceedings of the Board and general meetings, coordinating the organization of information disclosure, handling investor relations and assisting in maintaining smooth communication between the management of the Company and the Directors and shareholders. The joint company secretaries of the Company are Mr. Wang Jian and Mr. Xiao Shaoping. Mr. Wang Jian is a full-time employee of the Company and has obtained the qualification of secretary to the Board of the Shanghai Stock Exchange. Mr. Xiao Shaoping is a full-time employee of CRRC Hong Kong Capital Management Co., Ltd. (中車香港資本管理有限公司), a wholly-owned subsidiary of the Company, and holds qualifications of ACA (Chartered Accountants in England and Wales), HKICPA (Certified Public Accountant in Hong Kong) and CPA (Certified Public Accountant in China). During the reporting period, both Mr. Wang Jian and Mr. Xiao Shaoping have completed not less than 15 hours of relevant professional training.



VIII. Shareholders' Rights

(I) Convening of an extraordinary general meeting by shareholders

Pursuant to the Articles of Association, shareholders individually or collectively holding more than ten percent (10%) of the issued shares of the Company with voting rights are entitled to propose to the Board for convening the extraordinary general meeting or separate meetings of class shareholders by written request. Feedback on whether agreeing to convene the extraordinary general meeting or separate meetings of class shareholders shall be given by the Board within ten (10) days upon receipt of the request.

Shareholders proposing to convene the extraordinary general meeting or separate meetings of class shareholders by written request are entitled to propose to the Board of Supervisors for convening the extraordinary general meeting or separate meetings of class shareholders by written request upon disagreement or no feedback on convening the extraordinary general meeting or separate meetings of class shareholders from the Board of Directors within ten (10) days upon receipt of the request. Notice on convening the meeting shall be issued by the Board of Supervisors within five (5) days upon receipt of request when the Board of Supervisors agrees to convene the meeting. The Board of Supervisors is deemed not to convene and host the general meeting if notice on convening the meeting is not issued by the Board of Supervisors within the stipulated period. Shareholders individually or collectively holding more than ten percent (10%) of the shares of the Company for a consecutive period of ninety (90) days can convene and host the meeting by themselves.

(II) Putting enquiry to the Board by shareholders

Shareholders can make enquiries to the Board at any time by contacting the Board Office. Shareholders who raise enquiries shall provide evidence on their interests in the Company's shares, such as documents of shareholding. Written means such as email, facsimile and post with sufficient contact details are recommended by the Company for timely and appropriate handling and recording of the enquiries.

Contact details of the Board Office of the Company are as follows:

Tel: (8610) 5186 2188 Fax: (8610) 6398 4785 Email: crrc@crrcgc.cc

Postal address: No.16-5, Central West Fourth Ring Road, Haidian District, Beijing, the PRC



(III) Submission of proposals to the general meetings by shareholders

Shareholders individually or collectively holding more than three percent (3%) of the shares of the Company can submit additional proposal(s) in writing to the convenor on or before ten (10) days prior to the date of the general meeting. The additional proposal(s) should be within the terms of reference of the general meeting and with explicit subject and specific matters to be resolved on. Shareholders can contact the Board Office of the Company for submitting proposal(s) to the general meeting, the contact details of which are set out in the section headed "Putting enquiry to the Board by shareholders".

The Board of the Company has reviewed the implementation of the Company's shareholder communication policy for 2023. Taking into account the above-mentioned communication channels, the steps taken and the events held by the Company, the Company considers that the shareholder communication policy for 2023 has been effectively implemented. Details of the steps taken and events held by the Company are set out in the chapter headed "Investor Relations" of this annual report.

IX. Significant Change in the Articles of Association during the Reporting Period

There were no material changes to the Articles of Association during the reporting period.

X. Establishment and Implementation on the Evaluation and Incentive System for the Senior Management during the Reporting Period

The Company conducts annual evaluation on the performance of the Senior Management by focusing on the evaluation and appraisal made on work performance, personal objective and behavior as well as teamwork. The remuneration of the Senior Management, including basic salary and performance bonus is determined based on results for the year and personal evaluations made by the Company in the year.

XI. Directors' Responsibilities in Respect of Financial Statements

The Directors confirm that they are responsible for the preparation of the financial statements of the Company for the year ended 31 December 2023, in order to truly and impartially report the financial conditions and business results of the Company and undertake relevant responsibilities for preparation of the financial statements of the Company. The Audit and Risk Management Committee of the Company has reviewed the financial statements of the Company for the financial year ended 31 December 2023.

With the assistance of the accounting department, the Directors ensure that the financial statements of the Company were prepared in accordance with relevant laws, regulations and applicable accounting standards. The Directors also ensure that the financial statements will be published in due course.

The responsibility statement made by the Company's auditors in respect of the financial statements is set out in the section headed "Financial Report" of this annual report.



XII. Code of Conduct Regarding Securities Transactions by Directors and Supervisors

The Company has adopted the Management Method Regarding the Shareholding of Directors, Supervisors and Senior Management on terms no less exacting than the required standards of securities transaction set out in the Model Code. Relevant employees who are likely to learn inside information in relation to the securities of the Company are also subject to the rules required under such documents.

As of 31 December 2023, after making specific inquiries with all Directors and Supervisors, the Company confirmed that all Directors and Supervisors had complied with the relevant codes on securities transactions by Directors and Supervisors as set out in the Model Code and the Management Method Regarding the Shareholding of Directors, Supervisors and Senior Management of the Company.

XIII. Auditors

On 15 June 2023, the 2022 annual general meeting of the Company considered and approved the resolution in relation to the appointment of auditors of CRRC Corporation Limited for 2023 and decided to appoint KPMG Huazhen LLP as the financial report auditors and internal control auditors of the Company for the year 2023. During the past three years, the Company has not changed its auditors.

In 2023, the Company had paid the auditors an aggregate fee (tax inclusive) of RMB29.60 million, which included advance payments such as travel expenses and communication costs etc. In particular, the audit fees (tax inclusive) paid in respect of financial statements amounted to RMB27.60 million, audit fees (tax inclusive) paid in respect of internal control amounted to RMB2 million.

KPMG Huazhen LLP, the auditors of the Company for the year 2023, is a Public Interest Entity Auditor recognised in accordance with the Accounting and Financial Reporting Council Ordinance.

XIV. Risk Management and Internal Control

Basing on the Company's core values, the Company has defined a unified risk concept, and through the combination of training and system promotion, the Company has continuously created a risk management culture that strictly implements risk management and internal control processes and has formed a good working environment and atmosphere for risk internal control. The Company has established a Three Defense Lines for risk management and has established a "classification, layering and centralized management and control" model for major risks. In order to guarantee standardized development and systematic implementation of risk management and internal control, the Company has continuously established and improved its risk management system. So far, two basic risk management systems have been formulated and 68 internal control guidelines and guidebooks for risk management and internal control have been released.



The Company has established appropriate policies and monitoring procedures to ensure that no assets will be used or disposed of without authorization. The Company maintains reliable financial and accounting records in accordance with relevant accounting standards and regulatory reporting procedures, and properly identifies major risks which may affect the Company's performance and reasonably ensures that the level of risk is within the acceptable scope of the Company. The Company embeds risk management and internal control into daily business management activities and major project decision-making processes, and establishes an all-round risk management and control mechanism, i.e., pre-assessment and control of major risks, dynamic in-process control, post-control response evaluation, and rectification. The Company establishes a relatively complete internal control organization, working system and processes, and uses a closed-loop mechanism of "process streamlining-internal control assessment-defect identification-defect rectification", and internal control self-evaluation and internal control audit work are carried out.

The Board is responsible for ongoing supervision of the Company's risk management and internal control and shall ensure that the risk management and internal control of functional departments and affiliated entities of the Company shall be assessed at least annually. The Board shall ensure that the risk management and internal control is assessed on sufficiency of resources, staff qualification and experience, relevant training and relevant budget on an annual basis. The Company has disclosed the risk management and internal control assessment in compliance with the relevant requirements under the Guidelines on Comprehensive Risk Management of Central Enterprises, the Basic Practices of Internal Control of Enterprises and the Hong Kong Listing Rules, etc.

The Company has established its internal auditing function, and the Board is responsible for supervising the Company's risk management and internal control systems and reviewing their effectiveness through the Audit and Risk Management Committee. The Audit and Risk Management Committee shall assist the Board in the performance of its supervision of the Company's resources in finance, operation, compliance, risk management and internal control and financial and internal auditing functions as well as its role in corporate governance.

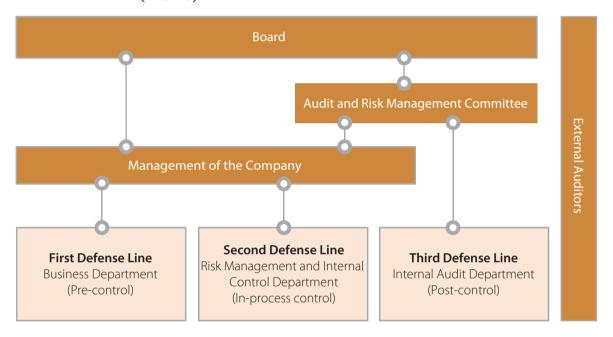
The Company has established a clearly defined organization structure with proper authorization and has strict rules of procedure and reporting procedures in place. The Audit Risk Department of the Company assists the Board and the Audit and Risk Management Committee in the ongoing supervision and improvement of the effectiveness of the risk management and internal control systems. The Board is regularly informed of material risks which may affect the Company's performance through the Audit and Risk Management Committee.

The Board is responsible for the risk management and internal control systems mentioned above and is responsible for reviewing the effectiveness of such systems. The Board further clarifies that the abovementioned systems were established to manage rather than eliminate the risk of failure to achieve business objectives and can only provide a reasonable but not absolute assurance against misstatement or loss.



The Company regulates the handling and dissemination of inside information in accordance with the obligation policy and various supplementary procedures of the Company so that inside information remains confidential until their disclosure is duly approved, and such information can be published effectively and consistently.

The risk management and internal control structure of the Company is guided under the following "Three Defense Lines (三道防線)" model.



The risk management and internal control department of the Company organizes the functional departments and affiliated entities of the Company to conduct annual internal control and risk assessment and report to the Audit and Risk Management Committee annually on a regularly basis. The functional departments and affiliated entities of the Company implement responding measures in respect of material risks in accordance with their respective responsibilities and report to the risk management and internal control department of the Company annually. Matters to be assessed include, among other things, risk management and internal control work scope of operation management, reporting of risk management and internal control work by operation management to the Board or the Audit and Risk Management Committee, changes in nature and severity of material risks subsequent to review in the previous year, the Company's abilities to respond to business transformation and changes in external environment and assessment on material risk management and internal control defects identified during the period.

The Audit Risk Department of the Company reports to the Audit and Risk Management Committee on a regularly basis, including annual work plan, important audit report, material risks and responding measures implemented.



The Audit Risk Department of the Company carries out the work based on risks and problems. The annual work plan of the Audit Risk Department of the Company covers the Company's operation, business and finance and major procedures of its affiliated entities and reports the audit findings to the Board and management of the Company. The Audit Risk Department of the Company urges relevant entities to rectify the problems identified in the audit process and reports the progress of rectification to the Audit and Risk Management Committee and the management on a regularly basis.

The Audit Risk Department of the Company reports the sufficiency and effectiveness of its monitoring to the Board, the Audit and Risk Management Committee, the president and chief finance officer of the Company.

The management of the Company, with assistance of the risk management and internal control department and the internal audit department, is responsible for the design, implementation and monitoring of the risk management and internal control systems and submitting the report on the effectiveness of risk management and internal control to the Board and the Audit and Risk Management Committee.

The Company has adopted various policies and procedures to evaluate and enhance the effectiveness of the risk management and internal control systems, including requiring the management of the Company to conduct assessment on a regular basis and control the risks at a level which is acceptable to the Company to ensure that the risk management and internal control systems operate effectively, which the Company believes will enhance the future corporate governance and improve the risk management and internal control capacities of the Company.

The Company has integrated risk management and internal control into its daily operations. The functional departments and affiliated entities of the Company continuously conduct risk assessment, formulate risk management strategies and risk responding measures, assess residual risk and report risk events and responding measures implemented to the risk management and internal control department of the Company on a seasonal basis. The Audit Risk Department of the Company summarizes the possibility and effect of risk events, analyses the effectiveness of risk management strategies and responding measures and reports to the management and the Board of the Company on a regular basis.

In 2023, the risk management and internal control department of the Company organized various departments and affiliated entities to continuously conduct risk management and internal control activities to improve the effectiveness of risk management and internal control, including but not limited to the following: organized and conducted annual risk assessment and responding management; organized and conducted annual internal control evaluation; carried out risk management and internal control consultation in respect of its affiliated entities in order to improve their risk management and internal control capacities; focused on risk evaluation of significant investment, overseas merger & acquisition, export-related project, new industry expansion, finance and finance-like, and PPP projects. The Audit Risk Department submitted the latest report on risk management and internal control to the Board and the Audit and Risk Management Committee during the year and assisted the Directors in reviewing the effectiveness of the risk management and internal control systems of the Company.



In 2023, the internal audit department of the Company carried out special inspection and monitoring on the effectiveness of the risk management and internal control systems of the Company in terms of finance, operation and compliance monitoring and reported the relevant findings to the management and the Board of the Company.

The Audit and Risk Management Committee and the Board have not identified any risk event which materially affects the Company's financial condition or operating results and consider that the risk management and internal control systems are reasonably designed and operated effectively, and there are sufficient resources, staff qualification and experience for accounting, internal audit and financial reporting functions as well as sufficient staff training programs and budget.

In addition to monitoring and inspection of the risk management and internal control implemented by the Company, external auditors also evaluate the sufficiency and effectiveness of the risk management and internal control of the Company as part of its statutory audit. The Company will adopt the relevant recommendations of external auditors to enhance its risk management and internal control.

In 2023, KPMG Huazhen LLP audited the financial statements and the effectiveness of relevant internal control of the Company and issued an audit report with unqualified opinion. The relevant report has been reviewed and approved by the Audit and Risk Management Committee.

XV. Dividend Policy

Pursuant to the Articles of Association, the specific policy for dividend distribution of the Company is as follows:

- 1. When formulating a dividend distribution plan, the Company takes into account the interests of shareholders and development needs of the Company;
- The Company maintains a stable dividend level every year, and the cumulative profit distributed during the last three years is not less than 45% of the profits available for distribution in the last three years;
- 3. The Company prefers to distribute dividends in cash, and only considers non-cash dividends when special and significant investment needs arise.



XVI. Corporate Culture

CRRC is an established enterprise with rich culture and a history dating back to 1881. The Company attaches great importance to the construction and inheritance of corporate culture, with "connecting the world and benefiting mankind" as its mission, "becoming a first-class enterprise group with rail transit equipment as the core and a global leader with multinational operations" as its vision, and "conduct, righteousness, skillfulness and pursuit of excellence" as its core values. The Company is committed to sustainable development, and is dedicated to providing green, intelligent and user-friendly products and services through rational deployment and efficient utilization of resources, thereby promoting affective communication, facility connectivity, unimpeded trade and financing access, in order to realize the ideals of promoting social development and a better life.

The Company believes that a healthy corporate culture is an endogenous force for corporate development, and all Directors must act with integrity and set an example to promote the corporate culture and guide all employees to strengthen the philosophy of "acting in accordance with the law, morality and responsibility". The Company has set up a sound corporate culture system, prepared an established corporate culture training program, focused on creating the cultural heritage project of "embodying six elements in one", and vigorously implemented a cultural "BI Upgrading Project" to make leanness, compliance, quality, safety and responsibility a consensus. The Company is committed to letting all the management and employees perceive, recognize and practice the corporate culture, so that the corporate culture is internalized in the heart and externalized in the mindset and behavior of each employee, so that our customers, partners, investors and suppliers can benefit from the values we create together.

XVII. Anti-Corruption Policy and Whistleblowing Policy

The Company has continuously strengthened Party ethics and cleanness construction and anti-corruption work and has always maintained a strict stance in anti-corruption by upholding integrity and discipline, so as to create a clean and upright political ecology and a high-spirited working environment. The Company organized and convened annual meetings on Party ethics and cleanness construction and anti-corruption work, deployed and consolidated responsibilities at all levels, and implemented the requirements of strictly enforcing Party discipline in a comprehensive manner throughout the entire production and operation process of the Company. In 2023, the Company organized and convened two awareness education sessions for cadres of CRRC with nearly 12,000 participants. The Company also issued a code of conduct for the integrity for the marketing- and purchasing-related personnel to prevent integrity risks at both the purchasing and marketing ends and to promote law-abiding operations.



I. Corporate Bonds and Debt Financing Instruments of Non-Financial Enterprises

(I) Corporate Bonds

The Company had the following corporate bonds in existence during the reporting period, and the funds raised from these bonds were mainly used to repay interest-bearing liabilities and supplement working capital.

1. Basic information of corporate bonds

Unit: '000 Currency: RMB

Name of bonds	Short name	Code	Issuing date	Interest accrual date	Maturity date	Bond balance	Interest	Methods of principal and interest repayment	Trading venue	Arrangement to ensure the suitability of investors (if any)		Any risk of termination of listing and trading
2013 Ten-year Corporate Bond of CSR Corporation Limited (First Tranche)	13 CSR 02	122252.SH	2013-04-22	2013-04-22	2023-04-22	0	5.00	The interest shall be paid annually, and the principal amount shall be repaid in a lump-sum payment	SSE	A public issuance to eligible investors	Auction, quotation, enquiry and agreed transactions	No
2020 Publicly Issued Corporate Bond of CRRC Corporation Limited (First Tranche)	20 CRRC 01	163335.SH	2020-03-27	2020-04-01	2023-04-01	0	2.95	The interest shall be paid annually, and the principal amount shall be repaid in a lumpsum payment	SSE	A public issuance to eligible investors	Auction, quotation, enquiry and agreed transactions	No

2. Repayment of principal and interest during the reporting period

Name of bonds	Status of repayment of principal and interest					
13 CSR 02	On 24 April 2023 (postponed to the next trading day as 22 April 2023 was a non-trading day), CRRC Corporation Limited has repaid the interest in full. The interest accrual period during the year commenced on 22 April 2022 and ended on 21 April 2023.					
20 CRRC 01	On 3 April 2023 (postponed to the next trading day as 1 April 2023 was a non-trading day), CRRC Corporation Limited has repaid the interest in full. The interest accrual period during the year commenced on 1 April 2022 and ended on 31 March 2023.					



3. Use of proceeds as at the end of the reporting period

Unit: '000 Currency: RMB

Name of bonds	Aggregate amount of proceeds	Proceeds used	Balance of proceeds	Operation of specific accounts of proceeds (if any)	Correction of non-compliant use of proceeds (if any)	In line with the use, use plans and other covenants as undertaken in the prospectus
2013 Ten-year Corporate Bond of CSR Corporation Limited (First Tranche)	1,500,000.00	1,500,000.00	-	Nil	Nil	Yes
2020 Publicly Issued Corporate Bond of CRRC Corporation Limited (First Tranche)	1,000,000.00	1,000,000.00	-	Nil	Nil	Yes



4. Execution, changes and its impacts of guarantees, repayment plans and other guarantee measures for repayment during the reporting period

Current status	Execution	Any changes	Status after changes	Reasons for changes	Changes have been approved by relevant authorities	Impacts of changes on equity of bond investors
The repayment of 13 CSR 02 will be financed mainly by cash flow generated from the Company's daily operations. The Company's good profitability and stable cash flow from operating activities will provide protection for the repayment of the principal and interest of the bonds, which are currently being paid normally. As of now, the bonds have matured, and the normal repayment of capital and interest has completed	Completed	No	-	-	-	-
The repayment of 20 CRRC 01 will be financed mainly by cash flow generated from the Company's daily operations. The Company's good profitability and stable cash flow from operating activities will provide protection for the repayment of the principal and interest of the bonds, which are currently being paid normally. As of now, the bonds have matured, and the normal repayment of capital and interest has completed	Completed	No	-	-	-	-



(II) Debt Financing Instruments of Non-financial Enterprises in the Inter-bank Bond Market

1. Basic information of debt financing instruments of non-financial enterprises

The Company had the following debt financing instruments of non-financial enterprises in existence during the reporting period, and the funds raised from these financing instruments were mainly used to repay interest-bearing liabilities.

Unit: '000 Currency: RMB

Name of bonds	Short name	Bond Code	Date of Issuance	Interest Accrual Date	Maturity Date	Bond Balance	Interest Rate (%)	Methods of Principal and Interest Repayment	Trading venues	Arrangement to Ensure the Suitability of Investors (if any)	Trading Mechanism	Risk of Termination of Listing and Trading
CRRC Corporation Limited's Phase VIII Super Short-term Financing Bills in 2023	23 CRRC SCP008	012383939.IB	2023-10-26	2023-10-27	2023-12-22	-	2.19	One-off repayment of principal and interest on maturity	Interbank bond market	Institutional investors in the national interbank bond market	Enquiry and one-click- order	No
CRRC Corporation Limited's Phase VII Super Short-term Financing Bills in 2023	23 CRRC SCP007	012383674.IB	2023-10-09	2023-10-10	2023-12-28	-	2.05	One-off repayment of principal and interest on maturity	Interbank bond market	Institutional investors in the national interbank bond market	Enquiry and one-click- order	No
CRRC Corporation Limited's Phase VI Super Short-term Financing Bills in 2023	23 CRRC SCP006	012383361.IB	2023-09-01	2023-09-04	2023-11-03	-	2.05	One-off repayment of principal and interest on maturity	Interbank bond market	Institutional investors in the national interbank bond market	Enquiry and one-click- order	No
CRRC Corporation Limited's Phase V Super Short-term Financing Bills in 2023	23 CRRC SCP005	012383360.IB	2023-09-01	2023-09-04	2023-11-03	-	2.05	One-off repayment of principal and interest on maturity	Interbank bond market	Institutional investors in the national interbank bond market	Enquiry and one-click- order	No
CRRC Corporation Limited's Phase IV Super Short-term Financing Bills in 2023	23 CRRC SCP004	012382289.IB	2023-06-16	2023-06-19	2023-09-19	-	1.93	One-off repayment of principal and interest on maturity	Interbank bond market	Institutional investors in the national interbank bond market	Enquiry and one-click- order	No



Name of bonds	Short name	Bond Code	Date of	Interest Accrual Date	Maturity Date	Bond Balance	Interest Rate (%)	·	rading enues	Arrangement to Ensure the Suitability of Investors (if any)	Trading Mechanism	Risk of Termination of Listing and Trading
CRRC Corporation Limited's Phase III Super Short-term Financing Bills in 2023	23 CRRC SCP003	012382290.IB	2023-06-16	2023-06-19	2023-07-19	-	1.93	of principal and	nterbank bond market	Institutional investors in the national interbank bond market	Enquiry and one-click- order	No
CRRC Corporation Limited's Phase II Super Short-term Financing Bills in 2023	23 CRRC SCP002	012381307.IB	2023-03-30	2023-03-31	2023-12-26	-	2.23	of principal and	nterbank bond market	Institutional investors in the national interbank bond market	Enquiry and one-click- order	No
CRRC Corporation Limited's Phase I Super Short-term Financing Bills in 2023	23 CRRC SCP001	012380521.IB	2023-02-14	2023-02-15	2023-05-16	-	2.04	of principal and	nterbank bond market	Institutional investors in the national interbank bond market	Enquiry and one-click- order	No
CRRC Corporation Limited's Peer No. 1 Phase IV Asset- backed Senior Commercial Note in 2022	22 Peer No. 1 ABN004 Senior	082280916.IB	2022-11-03	2022-11-08	2023-04-28	-	1.80	of principal and	terbank bond market	Institutional investors in the national interbank bond market	Enquiry and one-click- order	No
CRRC Corporation Limited's Peer No. 1 Phase VI Asset-backed Subordinated Commercial Note in 2021	21 Peer No. 1 ABN006 Subordinated	082101392.IB	2021-12-08	2021-12-13	2023-04-28	-	-	- In	nterbank bond market	Institutional investors in the national interbank bond market	Enquiry and one-click- order	No



Name of bonds	Short name	Bond Code	Date of	Interest Accrual Date	Maturity Date	Bond Balance	Interest Rate (%)	Methods of Principal and Interest Repayment	Trading venues	Arrangement to Ensure the Suitability of Investors (if any)	Trading Mechanism	Risk of Termination of Listing and Trading
CRRC Corporation Limited's Peer No. 1 Phase II Asset-backed Subordinated Commercial Note in 2021	21 Peer No. 1 ABN002 Subordinated	082100129.IB	2021-03-02	2021-03-05	2023-04-28	-	-	-	Interbank bond market	Institutional investors in the national interbank bond market	Enquiry and one-click- order	No
CRRC Corporation Limited's Peer No. 1 Phase I Asset-backed Subordinated Commercial Note in 2021	21 Peer No. 1 ABN001 Subordinated	082100036.IB	2021-01-14	2021-01-20	2023-04-28	-	-	-	Interbank bond market	Institutional investors in the national interbank bond market	Enquiry and one-click- order	No
CRRC Corporation Limited's Peer No. 1 Phase I Asset-backed Subordinated Commercial Note in 2020	20 Peer No. 1 ABN001 Subordinated	082001051.IB	2020-12-18	2020-12-21	2023-04-28	-	-	-	Interbank bond market	Institutional investors in the national interbank bond market	Enquiry and one-click- order	No



2. Repayment of principal and interest during the reporting period

Name of bonds	Repayment situation					
23 CRRC SCP008	Principal and interest repaid in full as scheduled					
23 CRRC SCP007	Principal and interest repaid in full as scheduled					
23 CRRC SCP006	Principal and interest repaid in full as scheduled					
23 CRRC SCP005	Principal and interest repaid in full as scheduled					
23 CRRC SCP004	Principal and interest repaid in full as scheduled					
23 CRRC SCP003	Principal and interest repaid in full as scheduled					
23 CRRC SCP002	Principal and interest repaid in full as scheduled					
23 CRRC SCP001	Principal and interest repaid in full as scheduled					
22 Peer No. 1 ABN004 Senior	Principal and interest repaid in full as scheduled					
21 Peer No. 1 ABN006 Subordinated	Principal and interest repaid in full as scheduled					
21 Peer No. 1 ABN002 Subordinated	Principal and interest repaid in full as scheduled					
21 Peer No. 1 ABN001 Subordinated	Principal and interest repaid in full as scheduled					
20 Peer No. 1 ABN001 Subordinated	Principal and interest repaid in full as scheduled					

3. Use of proceeds as at the end of the reporting period

Unit: '000 Currency: RMB

Name of bonds	Aggregate amount of proceeds	Proceeds used	Balance of proceeds	Operation of specific accounts of proceeds (if any)	Correction of non- compliant use of proceeds (if any)	In line with the use, use plans and other covenants as undertaken in the prospectus
CRRC Corporation Limited's Phase VIII super short-term financing bills in 2023	3,000,000.00	3,000,000.00	-	Nil	Nil	Yes
CRRC Corporation Limited's Phase VII super short-term financing bills in 2023	3,000,000.00	3,000,000.00	-	Nil	Nil	Yes
CRRC Corporation Limited's Phase VI super short-term financing bills in 2023	3,000,000.00	3,000,000.00	-	Nil	Nil	Yes



Name of bonds	Aggregate amount of proceeds	Proceeds used	Balance of proceeds	Operation of specific accounts of proceeds (if any)	Correction of non- compliant use of proceeds (if any)	In line with the use, use plans and other covenants as undertaken in the prospectus
CRRC Corporation Limited's Phase V super short-term financing bills in 2023	3,000,000.00	3,000,000.00	-	Nil	Nil	Yes
CRRC Corporation Limited's Phase IV super short-term financing bills in 2023	2,000,000.00	2,000,000.00	-	Nil	Nil	Yes
CRRC Corporation Limited's Phase III super short-term financing bills in 2023	2,000,000.00	2,000,000.00	-	Nil	Nil	Yes
CRRC Corporation Limited's Phase II super short-term financing bills in 2023	3,000,000.00	3,000,000.00	-	Nil	Nil	Yes
CRRC Corporation Limited's Phase I super short-term financing bills in 2023	4,000,000.00	4,000,000.00	-	Nil	Nil	Yes
CRRC Corporation Limited's Peer No. 1 Phase IV asset- back senior commercial note in 2022	1,017,354.30	1,017,354.30	-	Nil	Nil	Yes
CRRC Corporation Limited's Peer No. 1 Phase VI asset- back subordinated commercial note in 2021	107,090.00	107,090.00	-	Nil	Nil	Yes



Name of bonds	Aggregate amount of proceeds	Proceeds used	Balance of proceeds	Operation of specific accounts of proceeds (if any)	Correction of non- compliant use of proceeds (if any)	In line with the use, use plans and other covenants as undertaken in the prospectus
CRRC Corporation Limited's Peer No. 1 Phase II asset- back subordinated commercial note in 2021	510.00	510.00	-	Nil	Nil	Yes
CRRC Corporation Limited's Peer No. 1 Phase I asset- back subordinated commercial note in 2021	4,500.00	4,500.00	-	Nil	Nil	Yes
CRRC Corporation Limited's Peer No. 1 Phase I asset- back subordinated commercial note in 2020	153,000.00	153,000.00	-	Nil	Nil	Yes

(III) Accounting Data and Financial Indicators of the Company for Last Two Years as at the End of the Reporting Period

Unit: '000 Currency: RMB

Change between the current period and the same period of Major indicator 2023 2022 last year (%) **EBITDA** 25,349,303 25,130,222 0.87 Current ratio 1.26 1.28 -1.56 Quick ratio 0.99 1.00 -1.00 Gearing ratio (%) 58.35 56.80 Increased by 1.55 ppt EBITDA of total debt ratio 9.21 10.01 Decreased by 0.80 ppt Interest coverage multiple 15.85 16.08 -1.43-19.49 Cash interest coverage multiple 25.90 32.17 EBITDA interest coverage multiple 25.16 23.50 7.06 Loan repayment rate (%) 100 100 Interest paid coverage (%) 101.32 103.20 Decreased by 1.88 ppt



The EBITDA reconciliation is calculated as follows:

	The reporting
	period
	(January to
	December)
Profit for the year	16,373,001
Interest expenses	1,102,207
Depreciation of fixed assets	5,995,572
Amortization of intangible assets	1,044,420
Depreciation of right-of-use assets	610,632
Depreciation of investment properties	27,087
Long-term amortization of amortization charges	196,384
EBITDA	25,349,303

Investor Relations



In 2023, the Company continued to strengthen information disclosure and investor relations management, establish a sound and long-term communication mechanism, and carry out various types of communication activities for investors and potential investors in a standardized and efficient manner, so as to timely and accurately deliver information on the Company's operations and development status and the progress of its major projects, and to enhance the understanding and recognition of the Company by the investors.

The Company launched proactive investor relations management to strengthen the foundation of its work. Firstly, the Company has continued to improve the market value management mechanism by convening quarterly market value management meetings on a regular basis to closely combine the market value management work such as capital market feedback, information disclosure, investor communication, etc., with the Company's day-to-day operation and strengthen their linkage, so as to enhance the Company's market value management capacity. Secondly, the Company has continued to carry out daily investor relations management routines, and compile and publish daily media monitoring information, capital market weekly reports and public relations event analyses to provide timely and accurate information support to our directors, supervisors and senior management. Thirdly, the Company has continued to update investor files, improve the capital market analyst database, and convey the Company's operation and management philosophy and strategic plans through visiting long-term shareholders and participating in brokers' strategy conferences, so as to enhance investors' trust and understanding on the Company. Fourthly, the Company has continued to develop a dedicated investor communication mechanism, with dedicated personnel responsible for answering investors' phone calls, receiving investors' emails, paying attention to investors' questions on the E-interaction platform, and responding patiently and promptly to issues of investors' concern.

The Company adopted a variety of performance promotion activities to enhance communication. Taking into account the characteristics of the types of investors and their concerns, the Company continued to enrich the forms of communication and exchange while launching performance promotion activities on a regular basis. Firstly, the Company completed a series of offline activities for annual and interim results release. In April, the Chairman of the Board of the Company led a team to Hong Kong to hold the 2022 annual results presentation and visited 37 investment institutions to conduct in-depth exchanges on the Company's new achievements in 2022, the new opportunities faced during development and the Company's operation philosophy. In September, the senior management of the Company went to Beijing, Shanghai and Shenzhen to promote the interim operating results of the Company and met with 25 domestic and foreign investment organizations and nearly 90 investors. Secondly, the Company has held four regular conference calls on results reporting to communicate with public investors on the Company's business development status and order acquisition situation. Thirdly, the Company held 3 results briefing sessions, which were attended by the Chairman, President, independent Directors, Chief Financial Officer and Secretary of the Board, and interacted with public investors via the Internet, responding to issues of concern to capital market investors. Fourthly, the Company actively received online and offline visits from various types of institutional investors.



The Company organized innovative reverse roadshows to enhance market understanding. In order to further promote the development of the Company's new businesses to investors, the Company, together with Times New Material and Times Electric, its listed subsidiaries, organized a reverse roadshow on the theme of "Focus on New Energy, Insight into Core Opportunities" in Zhuzhou, Hunan Province, which was attended by nearly one hundred investors and brokerage analysts. During the event, the senior management of the Company presented a thematic report on the development of CRRC's new industrial businesses, answered questions on business development and future plans in details, and invited participants to visit the production bases and exhibition centers of wind power and new materials, which enhanced investors' understanding of the Company's industrial development pattern of "Two Tracks and Two Clusters".

The Company has continued to enhance its brand building efforts to convey the Company's value. In recent years, the Company has continued to strengthen its media relations management and, in conjunction with the time of disclosure of periodic reports, has demonstrated the Company's operating results and conveyed its value via multiple channels in a comprehensive manner by means of press releases in mainstream financial media and the official WeChat account, visualization of long-form charts in periodic reports, and results promotion posters. At the same time, the Company has continued to optimize its daily external publicity work and publicized the breakthrough achievements of the Company to the market through various channels such as new media platforms, so as to enhance the brand recognition of the Company among investors.

Over the past year, the Company's investor relations management work has been widely recognized by the capital market, regulatory authorities and professional organizations: the Company has been awarded Grade A in the evaluation of information disclosure of listed companies on the Shanghai Stock Exchange for eight consecutive years, and its information disclosure case study has been selected as one of the best practice cases of corporate governance in 2023 by the China Association for Public Companies. The Company won "Top 100 Listed Companies on Main Board" Award at the 17th China Listed Company Value Evaluation, the "Tianma Award" at the 14th Investor Relations of Listed Companies in China, "Excellent Practice Case" Award of Annual Results Brief Session from the China Association for Public Companies, and the Gold Award in 2022 Vision Awards Annual Report Competition held by League of American Communications Professionals LLC, etc.



I. Changes in Share Capital

(I) Changes in ordinary shares

During the reporting period, all the issued shares of the Company were ordinary shares, and there were no changes in the total number of ordinary shares and share capital structure.

(II) Changes in shares subject to trading moratorium

During the reporting period, there were no changes in the restricted shares of the Company.

II. Issue and Listing of Securities

(I) Issue of securities during the reporting period

Unit: '000 Currency: RMB

Types of shares and		Issue price	Number of		Number of shares permitted	Trade termination
its derivative securities	Date of issue	(or interest rate)	shares issued	Date of listing	to be traded	date
Bonds (including enterprise bonds,						
corporate bonds and non-financial						
enterprise debt financing instruments)						
CRRC Corporation Limited's Phase VIII super						
short-term financing bills in 2023	2023-10-26	2.19%	3,000,000	2023-10-30	3,000,000	2023-12-22
CRRC Corporation Limited's Phase VII super						
short-term financing bills in 2023	2023-10-09	2.05%	3,000,000	2023-10-11	3,000,000	2023-12-28
CRRC Corporation Limited's Phase VI super						
short-term financing bills in 2023	2023-09-01	2.05%	3,000,000	2023-09-05	3,000,000	2023-11-03
CRRC Corporation Limited's Phase V super						
short-term financing bills in 2023	2023-09-01	2.05%	3,000,000	2023-09-05	3,000,000	2023-11-03
CRRC Corporation Limited's Phase IV super						
short-term financing bills in 2023	2023-06-16	1.93%	2,000,000	2023-06-20	2,000,000	2023-09-19
CRRC Corporation Limited's Phase III super						
short-term financing bills in 2023	2023-06-16	1.93%	2,000,000	2023-06-20	2,000,000	2023-07-19
CRRC Corporation Limited's Phase II super						
short-term financing bills in 2023	2023-03-30	2.23%	3,000,000	2023-04-03	3,000,000	2023-12-26
CRRC Corporation Limited's Phase I super						
short-term financing bills in 2023	2023-02-14	2.04%	4,000,000	2023-02-16	4,000,000	2023-05-16



(II) Existing internal employee shares

The Company has no internal employee shares.

III. Particulars of Shareholders and Ultimate Controller

(I) Total number of shareholders

Total number of shareholders of ordinary shares as of the end of the reporting period (shareholder) Note 597,887

Total number of shareholders of ordinary shares as at the end of the last month before the disclosure date of the annual report (shareholder) 576,770

Note 1: As of the end of the reporting period, the Company had 595,727 holders of A Shares and 2,160 holders of H Shares.

Note 2: As of the end of the month prior to the date of the annual report, the Company has 574,618 holders of A Shares and 2,152 holders of H Shares.





(II) Shareholdings of the top ten shareholders and the top ten holders of tradeable shares (or holders of shares not subject to trading moratorium) as at the end of the reporting period

Unit: share

Shareholdings of the top ten shareholders (excluding shares lent through the refinancing business)

Sharoholange of the	TOP TOTT UTIGITO	nolacio (cxolacii)	g dialog loil illic	ough mo roman	Shares pledged, r	marked or frozen	
	Change during the	Number of shares held at the end of		Number of shares subject to trading	Pledged,		
	reporting	the reporting	Percentage	moratorium	marked or		Nature of
Name of shareholder	period	period	(%)	held	frozen	Number	shareholder
CRRCG Note 1	14,188,800	14,572,578,250	50.78	0	Nil	0	State-owned legal person
HKSCC NOMINEES LIMITED Note 2	1,327,527	4,358,687,280	15.19	0	Unknown	-	Overseas legal person
China Securities Finance Corporation Limited (中國證券金融股份有限公司)	0	605,663,637	2.11	0	Unknown	-	State-owned legal person
Hong Kong Securities Clearing Company Limited	28,381,968	505,616,083	1.76	0	Unknown	-	Overseas legal person
Central Huijin Asset Management Ltd. (中央匯金資產管理有限責任公司)	0	298,064,400	1.04	0	Unknown	-	State-owned legal person
Bosera Funds - Agricultural Bank of China - Bosera China Securities and Financial Assets Management Plan (博時 基金-農業銀行-博時中證金融資產管理計劃)	0	234,982,900	0.82	0	Unknown	-	Unknown
E Fund – Agricultural Bank of China – E Fund China Securities and Financial Assets Management Plan (易方 達基金-農業銀行-易方達中證金融資產管理計劃)	0	234,982,900	0.82	0	Unknown	-	Unknown
Dacheng Fund - Agricultural Bank of China - Dacheng China Securities and Financial Assets Management Plan(大成基金 - 農業銀行 - 大成中證金融資產管理計劃)	0	234,982,900	0.82	0	Unknown	-	Unknown
Harvest Fund - Agricultural Bank of China - Harvest China Securities and Financial Assets Management Plan (嘉實 基金 - 農業銀行 - 嘉實中證金融資產管理計劃)	0	234,982,900	0.82	0	Unknown	-	Unknown
GF Fund - Agricultural Bank of China - GF China Securities and Financial Assets Management Plan (廣發基金—農業銀行—廣發中證金融資產管理計劃)	0	234,982,900	0.82	0	Unknown	-	Unknown
Zhong'ou Asset - Agricultural Bank of China - Zhong'ou China Securities and Financial Assets Management Plan(中歐基金 - 農業銀行 - 中歐中證金融資產管理計劃)	0	234,982,900	0.82	0	Unknown	-	Unknown
China AMC - Agricultural Bank of China - China AMC China Securities and Financial Assets Management Plan(華夏基金-農業銀行-華夏中證金融資產管理計劃)	0	234,982,900	0.82	0	Unknown	-	Unknown



Shareholdings of the top ten shareholders (excluding shares lent through the refinancing business)

Shares pledged, marked or frozen

					a oo p.oo.goo.,		
		Number of		Number of			
	Change	shares held	shares subject				
	during the	at the end of		to trading	Pledged,		
	reporting	the reporting	Percentage	moratorium	marked or		Nature of
Name of shareholder	period	period	(%)	held	frozen	Number	shareholder
Yinhua Fund - Agricultural Bank of China - Yinhua China Securities and Financial Assets Management Plan (銀華 基金 - 農業銀行 - 銀華中證金融資產管理計劃)	0	234,982,900	0.82	0	Unknown	-	Unknown
China Southern Asset Management - Agricultural Bank of China - China Southern Asset Management China Securities and Financial Assets Management Plan (南方基金一農業銀行—南方中證金融資產管理計劃)	0	234,982,900	0.82	0	Unknown	-	Unknown
ICBCCS Fund - Agricultural Bank of China - ICBCCS China Securities and Financial Assets Management Plan (工銀 瑞信基金 - 農業銀行 — 工銀瑞信中證金融資產管理計劃)	0	234,982,900	0.82	0	Unknown	-	Unknown

Shareholdings of the top ten shareholders not subject to trading moratorium

Number of tradable shares held not subject

to trading

Name of shareholders	moratorium	Class and numb	mber of shares		
		Class	Number		
CRRCG Note 1	14,572,578,250	Ordinary shares denominated in RMB	14,572,578,250		
HKSCC NOMINEES LIMITED Note 2	4,358,687,280	Overseas listed foreign shares	4,358,687,280		
China Securities Finance Corporation Limited (中國證券金融股份有限公司)	605,663,637	Ordinary shares denominated in RMB	605,663,637		
Hong Kong Securities Clearing Company Limited	505,616,083	Ordinary shares denominated in RMB	505,616,083		
Central Huijin Asset Management Ltd. (中央匯金資產管理有限責任公司)	298,064,400	Ordinary shares denominated in RMB	298,064,400		
Bosera Funds - Agricultural Bank of China - Bosera China Securities and Financial Assets Management Plan (博時基金-農業銀行-博時中 證金融資產管理計劃)	234,982,900	Ordinary shares denominated in RMB	234,982,900		
E Fund – Agricultural Bank of China – E Fund China Securities and Financial Assets Management Plan (易方達基金—農業銀行—易方達中證金融資產管 理計劃)	234,982,900	Ordinary shares denominated in RMB	234,982,900		



Number of tradable shares



Shareholdings of the top ten shareholders not subject to trading moratorium

held not subject to trading Name of shareholders moratorium Class and number of shares Class Number Dacheng Fund - Agricultural Bank of China -234,982,900 Ordinary shares 234,982,900 Dacheng China Securities and Financial Assets denominated in RMB Management Plan(大成基金-農業銀行-大成中證 金融資產管理計劃) Harvest Fund - Agricultural Bank of China -234.982.900 Ordinary shares 234,982,900 denominated in RMB Harvest China Securities and Financial Assets Management Plan (嘉實基金-農業銀行-嘉實中 證金融資產管理計劃) GF Fund - Agricultural Bank of China - GF China 234,982,900 Ordinary shares 234,982,900 Securities and Financial Assets Management denominated in RMB Plan(廣發基金-農業銀行-廣發中證金融資產管理計 劃) Zhong'ou Asset - Agricultural Bank of China -234,982,900 Ordinary shares 234,982,900 Zhong'ou China Securities and Financial Assets denominated in RMB Management Plan(中歐基金-農業銀行-中歐中證 金融資產管理計劃) China AMC - Agricultural Bank of China - China 234,982,900 Ordinary shares 234,982,900 AMC China Securities and Financial Assets denominated in RMB Management Plan(華夏基金-農業銀行-華夏中證 金融資產管理計劃) 234,982,900 234,982,900 Yinhua Fund - Agricultural Bank of China -Ordinary shares

Yinhua China Securities and Financial Assets

證金融資產管理計劃)

南方中證金融資產管理計劃)

銀瑞信中證金融資產管理計劃)

Management Plan (銀華基金-農業銀行-銀華中

China Southern Asset Management - Agricultural

Bank of China - China Southern Asset Management China Securities and Financial Assets Management Plan (南方基金-農業銀行- 234,982,900

denominated in RMB

denominated in RMB

Ordinary shares

234,982,900



Explanations of the repurchase of special N/A

accounts among the top 10 shareholders

Explanation of the above-mentioned shareholders' N/A

entrusted voting rights, been entrusted voting

rights, and waiver of voting rights

Details relating to the related relationship of the N/A

above shareholders or the parties acting in

concert

Explanations on the shares and voting rights N/A

restored of preferred shareholders

Note 1: As of the end of the reporting period, CRRCG in aggregate held 14,750,441,250 shares (including 14,572,578,250 A shares and 177,863,000 H shares) in total, representing approximately 51.40% of the total number of issued shares of the Company. All of the 177,863,000 H shares held by CRRCG were registered under the name of HKSCC NOMINEES LIMITED.

Based on its recognition of the corporate value and confidence in the sustainable and stable development of the Company in the future, CRRCG has decided to increase its shareholdings in the A shares of the Company by the means as permitted by the trading system of the Shanghai Stock Exchange within 6 months from 30 October 2023, with the amount not less than RMB150 million and not more than RMB300 million. As at the disclosure date of this report, CRRCG has increased its shareholding in the A shares of the Company by a cumulative total of 29,188,800 shares, representing approximately 0.1% of the total issued share capital of the Company. As at the disclosure date of this report, CRRCG held 14,587,578,250 A shares and 177,863,000 H shares (registered in the name of HKSCC NOMINEES LIMITED) of the Company, amounting to 14,765,441,250 shares of the Company, representing approximately 51.45% of the total issued share capital of the Company. Details of the relevant plans and progress of the share increase are set out in the announcements of the Company dated 30 October 2023, 31 October 2023, 16 November 2023 and 23 January 2024.

Note 2: H shares held by HKSCC NOMINEES LIMITED are held on behalf of its various clients.

Strategic investors or ordinary legal persons who became top ten shareholders due to placing of shares

During the reporting period, there were no strategic investors or ordinary legal persons who became top ten shareholders due to placing of shares.



(III) Shareholding interests of Directors, Supervisors and Chief Executive

As at 31 December 2023, the following Director had interests in the A shares of the Company and relevant details are set out as follows:

			Class of	Number of
Name	Position	Nature of interest	shares	shares
	Chairman and Executive			
Sun Yongcai	Director	Beneficial owner	A shares	111,650

Save as disclosed above, as at 31 December 2023, none of the Directors, Supervisors or chief executive of the Company had interests or short positions in the shares or underlying shares of the Company or any of its associated corporations (within the meaning of Part XV of the SFO), which were required to be entered in the register maintained by the Company under section 352 of the SFO, or which were required to be notified to the Company and the Stock Exchange pursuant to the Model Code by the Directors or Supervisors.

(IV) Substantial shareholders' interests and short positions in the Company

As at 31 December 2023, the person set out in the table below had interests in the Company's shares as recorded in the register required to be kept under section 336 of the SFO:

					Percentage of H shares or A			
Name of Shareholder	Capacity	H shares or A shares	Nature of interest	Number of H shares or A shares held	shares held in the total issued H shares or total issued A shares	Percentage of total share capital of the Company		
					(%)	(%)		
CRRC GROUP Co., Ltd.	Beneficial owner Beneficial owner	A Shares H Shares	Long position Long position	14,572,578,250 177,863,000	59.90 4.07	50.78 0.62		

Save as disclosed above, as far as the Directors are aware, as at 31 December 2023, no other person had interests and/or short positions in the shares or underlying shares (as the case may be) of the Company which were required to be recorded in the register pursuant to section 336 of Part XV of the SFO, or was otherwise a substantial shareholder (as defined in the Hong Kong Listing Rules) of the Company.



IV. Particulars of Controlling Shareholder and the Ultimate Controller

(I) Controlling shareholder

1. Legal person

Name
Responsible personnel or legal representative
Establishment date
Principal business

Equity interest in other controlling and investee companies listed in the PRC or overseas during the reporting period CRRC GROUP Co., Ltd. (中國中車集團有限公司) Sun Yongcai

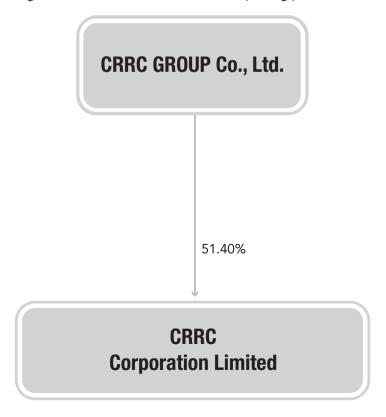
1 July 2002 Research and development, manufacturing, sales, refurbishment and leasing of locomotives, passenger carriages, freight wagons, MUs, rapid transit vehicles

carriages, freight wagons, MUs, rapid transit vehicles and key components as well as other businesses that utilize proprietary rolling stock technologies.

As of 31 December 2023, CRRCG directly holds 14,783,251 shares of Guiyang Bank Co., Ltd. (601997).

As of 31 December 2023, a subsidiary under CRRCG directly holds 217,174,755 shares of Vontron Technology Co., Ltd. (000920).

Framework of ownership and controlling relationship between the Company and the controlling shareholder as at the end of the reporting period



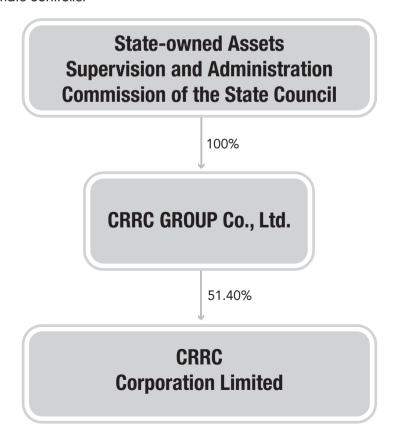


Note: As of the end of the reporting period, CRRCG in aggregate held 14,750,441,250 shares of the Company, including 14,572,578,250 A shares and 177,863,000 H shares of the Company (registered in the name of HKSCC NOMINEES LIMITED), representing approximately 51.40% of the total issued shares of the Company.

Based on its recognition of the corporate value and confidence in the sustainable and stable development of the Company in the future, CRRCG has decided to increase its shareholdings in the A shares of the Company by the means as permitted by the trading system of the Shanghai Stock Exchange within 6 months from 30 October 2023, with the amount not less than RMB150 million and not more than RMB300 million. As at the disclosure date of this report, CRRCG has increased its shareholding in the A shares of the Company by a cumulative total of 29,188,800 shares, representing approximately 0.1% of the total issued share capital of the Company. As at the disclosure date of this report, CRRCG held 14,587,578,250 A shares and 177,863,000 H shares (registered in the name of HKSCC NOMINEES LIMITED) of the Company, amounting to 14,765,441,250 shares of the Company, representing approximately 51.45% of the total issued share capital of the Company. Details of the relevant plans and progress of the share increase are set out in the announcements of the Company dated 30 October 2023, 31 October 2023, 16 November 2023 and 23 January 2024.

(II) Ultimate controller

- 1. The ultimate controller of the Company is the SASAC.
- Framework of ownership and controlling relationship between the Company and the ultimate controller





Note: As of the end of the reporting period, CRRCG in aggregate held 14,750,441,250 shares of the Company, including 14,572,578,250 A shares and 177,863,000 H shares of the Company (registered in the name of HKSCC NOMINEES LIMITED), representing approximately 51.40% of the total issued shares of the Company

Based on its recognition of the corporate value and confidence in the sustainable and stable development of the Company in the future, CRRCG has decided to increase its shareholdings in the A shares of the Company by the means as permitted by the trading system of the Shanghai Stock Exchange within 6 months from 30 October 2023, with the amount not less than RMB150 million and not more than RMB300 million. As at the disclosure date of this report, CRRCG has increased its shareholding in the A shares of the Company by a cumulative total of 29,188,800 shares, representing approximately 0.1% of the total issued share capital of the Company. As at the disclosure date of this report, CRRCG held 14,587,578,250 A shares and 177,863,000 H shares (registered in the name of HKSCC NOMINEES LIMITED) of the Company, amounting to 14,765,441,250 shares of the Company, representing approximately 51.45% of the total issued share capital of the Company. Details of the relevant plans and progress of the share increase are set out in the announcements of the Company dated 30 October 2023, 31 October 2023, 16 November 2023 and 23 January 2024.

V. Other Corporate Shareholders with Over 10% Shareholdings

There were no other corporate shareholders holding over 10% shares of the Company as of the end of the reporting period.

VI. Sufficient Public Float

As at the latest practicable date prior to the printing of this annual report, based on public information and as far as the Directors are aware, the Directors believe that the Company has sufficient public float which satisfies the minimum public float requirement under Rule 8.08 of the Hong Kong Listing Rules.

VII. Purchase, Sale or Redemption of Securities of the Company

During the year ended 31 December 2023, the Company or any of its subsidiaries did not purchase, sell or redeem any of the listed securities of the Company.

Significant Events



If not

I. Performance of Undertakings

Undertakings by relevant parties of undertakings, such as actual controller, shareholders, related parties, acquirer and the Company, during or up to the reporting period:

Background	Туре	Covenantors	Undertakings	Validity date	Whether duration specified		Whether timely and strictly performed	performed timely, describe the specific reasons	performed timely, describe plans in next steps
Material assets reorganization related commitment	Resolution of same industry competition	CRRC	Non-competition undertaking with Times Electric: on 5 August 2015, CRRC issued the Letter of Undertaking of Non-competition with Zhuzhou CSR Times Electric Co., Ltd. (《關於避免與株洲南車時代電氣股份有限公司同業競爭的承諾函》) in order to resolve the issue of competition between CRRC and Times Electric after the merger between CSR and CNR. The specific undertakings are as follows: the current operations of CRRC in fields such as transmission control systems, network control systems, traction power supply system, braking system, track construction machinery, electronic components and vacuum sanitation system compete with the operations of Times Electric, which is indirectly controlled by the Company. To safeguard the interests of Times Electric in its future development, in accordance with relevant laws and regulation, CRRC undertook that with respect to the operations of CRRC that compete with the operations of Times Electric: (1) CRRC will grant Times Electric a call option, pursuant to which Times Electric will be entitled to elect, at its own discretion, when to request CRRC to sell the competing businesses of CRRC to Times Electric: (2) CRRC will further grant Times Electric a pre-emptive right, pursuant to which if CRRC proposes to sell the competing business to an independent third party, CRRC shall offer to Times Electric the competing business first on the same terms and conditions, and the sale to an independent third party may only be effective after Times Electric refuses to purchase the competing business; (3) the decision of Times Electric to exercise the aforesaid call option and the pre-emptive right as well as other effective methods to resolve this competition matter will be subject to the applicable regulatory and disclosure requirements and shareholders' approval at the general meeting in the places of listing of CRRC and Times Electric respectively; and (5) the non-competition undertaking to the time when Times Electric is delisted or CRRC ceases to be an indirect controlling shareholder of Times Electric.	5 August 2015	No	from the date of issuance of this letter of undertaking to the time when Times Electric is delisted or CRRC ceases to be an indirect controlling shareholder of Times Electric	Yes		



Significant Events

Background	Туре	Covenantors	Undertakings	Validity date	Whether duration specified	Validity period	Whether timely and strictly performed	If not performed timely, describe the specific reasons	If not performed timely, describe plans in next steps
	Resolution of same industry competitio	CRRCG	Non-competition undertaking with CRRC: CNRG issued the Letter of Undertaking of Non-competition with CRRC Corporation Limited (《關於避免與中國中車股份有限公司同業競爭的承諾函)) on 5 August 2015 in order to avoid competition between CNRG (has completed restructuring and renamed as CRRCG) and CRRC after completion of merger of CNRG with CSRG. Pursuant to the Letter of Undertaking: (1) CRRCG undertook that CRRCG itself will not engage, and will, through legal procedures, procure its wholly-owned and non-wholly-owned subsidiaries to not engage in any businesses which might directly compete with the current operating businesses of CRRC; (2) subject to the aforesaid undertaking (1), if CRRCG (including its wholly-owned subsidiaries and non-wholly-owned subsidiaries or other related entities) provide any products or services that might be in competition with the principal products or services that might be in competition with the principal products or services of CRRC in the future, CRRCG will agree to grant CRRC pre-emptive right to acquire the assets or its entire equity interests in such subsidiaries related to such products or services from CRRCG, (3) subject to the aforesaid undertaking (1), CRRCG may develop advanced and lucrative projects in the future which fall within the business scope of CRRC, but it should preferentially transfer any achievement on such projects to CRRC for its own operation on equal terms of transfer, and (4) CRRCG should compensate CRRC for its actual losses arising from any failure to comply with the aforesaid undertakings.	5 August 2015	No	during the course of performance	Yes		
	Others	CRRCG	Undertaking to maintain the independence of CRRC: CNRG issued the Letter of Undertaking to Maintain the Independence of CRRC Corporation Limited (《關於保持中國中華股份有限公司獨立性的承諾函》) on 5 August 2015 in order to ensure that CNRG (has completed restructuring and renamed as CRRCG) will not interfere with the independence of CRRC after completion of the merger of CNRG with CSRG. Pursuant to the Letter of Undertaking: CRRCG undertook to be separate from CRRC in respect of areas such as assets, personnel, finance, organization and business and will, in strict compliance with the relevant requirements on the independence of a listed company imposed by the CSRC, not to use its position as the controlling shareholder to violate the standardized operation procedures of a listed company to intervene in the operating decisions of CRRC and to damage the legitimate interests of CRRC and other shareholders. CRRCG and other companies under its control undertook not to, by any means, use the funds of CRRC and companies under its control.	5 August 2015	No	during the course of performance	Yes		

If not

If not



Background	Туре	Covenantors	Underlakings	Validity date	Whether duration specified	Validity period	Whether timely and strictly performed	performed timely, describe the specific reasons	performed timely, describe plans in next steps
	Resolution of related-part transactions	У	Undertaking for regulating related-party transactions with CRRC: in order to regulate related-party transactions entered into between CNRG (which have completed the restructuring and renamed as CRRCG) and CRRC after the merger between CNRG and CSRG, CNRG issued the Letter of Undertaking to Regulate the Related-party Transactions with CRRC Corporation Limited ((關於規範與中國中事股份有限公司關聯交易的革鼓》) on 5 August 2015, pursuant to which CRRCG and other companies controlled by CRRCG will endeavor not to enter into or reduce the related-party transactions with CRRC and other companies in which it holds a controlling interest. For related-party transactions that are inevitable or reasonable, CRRCG will continue to perform the obligations under the related-party transaction framework agreements entered into between CRRCG and CRRC and will comply with the approval procedures and information disclosure obligations in accordance with the relevant laws and regulations as well as the provisions under the Articles of Association of CRRC. Prices of the related-party transactions will be determined based on prices of the same or comparable transactions conducted with other independent third parties.	5 August 2015	No	during the course of performance	Yes	-	-
Undertakings in relation to the initial public issuance	Others	CRRCG	Undertakings on property ownership issues: CSR (has completed merger and renamed as CRRC) disclosed in its prospectus that CSR has not yet obtained proper property ownership certificates for 326 properties with a total gross floor area of 282,019,03 square meters, representing 7.85% of the total gross floor area of the property in use of CSR. As at 31 December 2023, there are still 3 properties with a total gross floor area of 1,788.67 square meters failed to apply for property ownership certificates due to historical reasons. As for the property for which CSR has not yet obtained property ownership certificates, CSRG has made a written undertaking which was inherited by CRRCG after the merger. Pursuant to the undertaking: for properties that could not obtain complete property ownership certificates due to reasons such as incomplete procedures in planning and constructions and, which were included in the asset injection to CRRC by CRRCG, CRRCG undertook that such properties satisfy the usage requirements necessary for the production and operations of CRRC. Moreover, if there is any loss incurred to CRRC due to such properties, CRRCG shall undertake all compensation liabilities and all economic losses that CRRC incurred.	18 August 2008	No	during the course of performance	Yes		



Background	Туре	Covenantors	Undertakings	Validity date	Whether duration specified	Validity period	Whether timely and strictly performed	If not performed timely, describe the specific reasons	If not performed timely, describe plans in next steps
	Others	CRRCG	Undertakings on the state-owned land use certificate without specifying the land use terms or termination date: CNR (the relevant matters were inherited by CRRC affer the merger) disclosed in the prospectus that the land use terms or termination date were not specified in the state-owned land use certificate for part of the authorized lands acquired by CNR. As such, CNRG (has completed restructuring and renamed as CRRCG) has made a written undertaking. Pursuant to the undertaking: CRRCG will compensate the relevant wholly-owned subsidiaries of CRRC for the loss caused as a result of the state-owned land use certificate not specifying the land use terms or termination date for the authorized land.	Undertakings dated 10 December 2009	No	during the course of performance	Yes	-	-
Undertakings in relation to the refinancing	Others		Undertaking to adopt measures of mitigating the potential dilution of return for the current period: the Directors and Senior Management of the Company have made the following undertakings on 27 May 2016: (1) not to transfer interests to other entities or individuals without consideration or with unfair consideration nor otherwise damage the Company's interests in any other ways; (2) to constrain expenses relating to the performance of their duties; (3) not to use the Company's assets for investments and consumption activities unrelated to the performance of their duties; (4) that the remuneration system formulated by the Board or the Remuneration and Evaluation Committee is in line with implementation of the remedial measures for the returns by the Company; (5) that the vesting conditions of share incentives to be formulated by the Company will be in line with the implementation of the remedial measures for returns by the Company if the Company were to make such share incentive plans in the future; (6) to perform the remedial measures for returns formulated by them for such remedial measures. The Directors and Senior Management will be liable for indemnifying the Company or the investors for their losses in the event of failure to perform the commitment.	27 May 2016	No	during the course of performance	Yes		
	Others	CRRCG	Undertaking to adopt measures of mitigating the potential dilution of return for the current period: on 27 May 2016, CRRCG committed not to intervene in the operation and management activities of the Company or unlawfully infringe upon the Company's interests.	27 May 2016	No	during the course of performance	Yes	-	-

Unit: '000 Currency: RMB



II. Explanation of Integrity of the Company and Its Controlling Shareholder and Actual Controller During the Reporting Period

During the reporting period, the Company, its controlling shareholder and actual controller enjoyed a reputation of sound integrity. There was no failure to comply with the effective judgments of the court, outstanding liabilities due to a significant amount or other circumstances.

III. Share Option Scheme, Employee Stock Ownership Scheme and Other Staff Incentives of the Company and Their Impacts

During the reporting period, the Company has no related share option scheme and employee stock ownership scheme.

IV. Significant Contracts and Their Implementation

1. Entrusting, contracting or leasing

SUPPLY (PTY) LTD

subsidiary

During the reporting period, the Company had no related trusteeship, contracting or leasing.

2. Guarantees

Locomotive Co., Ltd.

Guarantor	Relationship between the guarantor and the listed company		Guaranteed amount	Date of guarantee (date of signing agreement)	Commencemen date	••	Guarantee type	Whether the guarantee has	Whether the guarantee is overdue or no	Outstanding amount of guarantee overdue	Counter guarantee	Whether the guarantee is provided to a related-party or not	Related relationship
CRRC Corporation Limited, Suchou CRR Construction Engine Co., Ltd.(蘇州中車建工程有限公司), a who owned subsidiory of the Company, and CRRC China Merchants (Tianjin) Equity Investment Fu Management Co., L (中車阻銀天津)聚藏基金管理有限公司), a wholly-owned subsidior the Company	ering owned subsidiary	Wuhu Yunda Rail Transport Construction and Operation Limited (無湖市運達軌道交通 建設運營有限公司)		2017-04-27	2017-06-20	2047-06-20	Joint and several liability guarantee	No	No		No	No	Alle
CRRC Zhuzhou	Wholly-owned	CRRC E-LOCO	1,102,060	2014-03-21	2014-03-17	Date of	Performance	No	No	-	Yes	Yes	Subsidiary of

completion of guarantee project execution

Guarantees provided by the Company to external parties (excluding augrantees provided by the Company in favour of its subsidiaries)

the controlling

shareholder of the listed company



Unit: '000 Currency: RMB

Whether the

Guarantees provided by the Company to external parties (excluding guarantees provided by the Company in favour of its subsidiaries)

Guarantor	Relationship between the guarantor and the listed company	Guaranteed	Guaranteed amount	Date of guarantee (date of signing agreement)	Commencement date	nt Maturity date	Guarantee type	Whether the guarantee has been fulfilled	Whether the guarantee is overdue or no	Outstanding amount of guarantee overdue	Counter guarantee	guarantee is provided to a related-party or not	Related relationship
CRRC Hongkong Co., Ltd.	Wholly-owned subsidiary	CONSORCIO TREN LIGERO LINEA 4 GUADALAJARA,	686,000	2023-09-15	2023-09-28	2023-09-28	Financing guarantee	No	No	-	No	No	-
CRRC Hongkong Co., Ltd.	Wholly-owned subsidiary	S.A.P.I. de C.V CONSORCIO TREN LIGERO LINEA 4 GUADALAJARA, S.A.P.I. de C.V	231,223	2023-09-15	2023-10-27	2059-10-25	Performance guarantee	No	No	-	No	No	-
Total guarantee													917,223
guarantees pro Total guarantee guarantees pro	balance at th	ne end of the Company in	reporting prepared favor of its	period (A) (subsidiarie:	éxcluding s)	on and the		o in forces of	ita aulasialia	wi o o			3,578,763
Total guarantee	amount prov					iriy ana iis	subsidiaries	s in iavoi oi	IIS SUDSICIO	lles			14,268,096
the reporting per Total guarantee		ided to the (omnany's	o uboldiario	s at the								60,100,897
end of the repor	ting period (B	3)											00,100,077
Aç Total guarantee	ggregate guo		ınt provide	d by the Co	mpany (in	cluding gu	arantees p	rovided by	the Comp	any in favo	r of its subs		63,679,660
Percentage of to			net assets o	of the Comp	oany (%)								39.56
In which:	Ü				, , ,								1 100 0/0
Provision of guar respective relate			mate contr	oller and tr	neir								1,102,060
Amount of guard			provided i	n favor of p	arties with								30,062,217
gearing ratio over		و مراجع والمام	مميده طماطي	a da E00/ af	the met								
The total amoun asset (E)	ii oi guaranie	es provided v	wnich exce	eas 50% of	ine nei								-
Total amount of													31,164,277
Explanation on g several liability	guarantees ur	ndue that miç	ght be invo	lved in any	joint and								/

Percentage of total guarantee amount to net assets of the Company = amount of guarantees/owner's equity attributable to the parent company. The balance of guarantee as of 31 December 2023 was RMB63.680 billion, accounting for 39.56% of net assets, of which:

The balance of guarantee for wholly-owned subsidiaries is RMB21.386 billion; the balance of guarantee for non-wholly-owned subsidiaries is RMB38.716 billion, the balance of guarantee for Wuhu Yunda Rail Transit Construction and Operation Limited is RMB1.559 billion, the balance of guarantee for CRRC E-LOCO SUPPLY (PTY) LTD is RMB1.102 billion, and the balance of guarantee for CONSORCIO TREN LIGERO LINEA 4 GUADALAJARA, S.A.P.I. de C.V is RMB0.917 billion.

By type of guarantee: RMB3.366 billion was provided for bank acceptance bills, RMB3.976 billion was provided for loans and medium-term notes, and RMB56.338 billion was provided for guarantees such as letters of guarantee, letters of credit and credit facilities.

There were guarantees provided by the Company for the controlling shareholder, the actual controller and their related parties, as detailed in the Announcement of CRRC Corporation Limited on Entrustment of Assets and Related Transaction disclosed by the Company on 19 July 2021. As at the end of the current period, the guarantees provided by the Company for its wholly-owned and non-wholly-owned subsidiaries with debt ratios exceeding 70% have all been approved by the Board and the shareholders' meeting in accordance with the Articles of Association.

Explanation on

guarantees

3. Other material contracts

During the reporting period, the Company signed a number of sales contracts. For details, please refer to announcements dated 18 January 2023, 9 May 2023, 10 May 2023, 10 July 2023, 16 October 2023 and 6 December 2023 published by the Company on the websites of the SSE and the Stock Exchange.

V. Description of Other Significant Events that have a Significant Impact on the Value Judgments and Investment Decisions Made by Investors

On 27 October 2023, the Company held the 17th meeting of the third session of the Board, at which the "Resolution on the Proposed Spin-off of CRRC Qishuyan Institute Co., Ltd., a Subsidiary, for Listing on the ChiNext Market of the Shenzhen Stock Exchange" and other resolutions related to the spin-off were considered and approved. It is proposed to spin off CRRC QSYRI, a subsidiary, to be listed on the ChiNext Market of the Shenzhen Stock Exchange. For details, please refer to the relevant announcement of the Company dated 27 October 2023.

VI. Fulfilment of Social Responsibility

For details, please refer to CRRC Environmental, Social and Governance (ESG) Report 2023 disclosed by the Company on the SSE and the Stock Exchange at the same date.

VII. Analysis of the Reasons for and Effects of Changes in Accounting Policies and Accounting Estimates of the Company

See "V. 30. Changes in Significant Accounting Policies and Accounting Estimates" in the "Financial Report".

VIII. Other Subsequent Significant Events

Profit Distribution of Ordinary Shares

On 28 March 2024, the Company held the 23rd meeting of the third session of the Board, at which the "2023 Proposal for Profit Distribution Plan of CRRC Corporation Limited" was considered and approved, pursuant to which the Company would distribute cash dividends to all shareholders based on the total share capital registered on the registration date for dividend distribution (the specific date will be clarified in the announcement on the implementation of dividend distribution). As of 31 December 2023, the total share capital of the Company was 28,698,864,088 shares, base on which and calculating at cash dividend of RMB0.2 (tax inclusive) per share, the Company is proposed to distribute cash dividend of RMB5.740 billion (tax inclusive) in aggregate, and the remaining undistributed profit will be carried forward for next year's distribution. The Company's cash dividends for the year accounted for 49.01% of the Company's net profit attributable to shareholders of listed company in 2023. In case from the date of disclosure of announcement on profit distribution plan to the date of registration date for dividend distribution, there are changes in the total share capital of the Company due to the conversion of convertible bonds, repurchase of shares, cancellation of



repurchased shares granted under equity incentive schemes, cancellation of repurchased shares due to material asset restructuring, etc., the Company proposes to remain the total distribution amount unchanged, and to adjust the distribution proportion per share accordingly. If the total share capital of the Company changes subsequently, specific adjustments will be announced separately. The profit distribution plan is subject to the consideration and approval at the 2023 annual general meeting of the Company.

Appointment of the Director and Members of Board Committees

On 19 March 2024, the Company held the 2024 first extraordinary general meeting to add Mr. Ma Yunshuang as an executive Director of the third session of the Board of the Company, and his term of office shall commence from the date on which the resolution was considered at the general meeting of the Company and end on the date of expiry of the third session of the Board.

On 19 March 2024, the Company held the 22nd meeting of the third session of the Board to add Mr. Ma Yunshuang as a member of the Strategy Committee and a member of the Nomination Committee of the Board of the Company, and his term of office shall commence from the date on which the resolution was considered at the Board of the Company and end on the date of expiry of the third session of the Board.

Financial Report

I. AUDITOR'S REPORT

KPMG HuaZhen ShenZi No. 2404657

The Shareholders of CRRC Corporation Limited:

I. OPINION

We have audited the accompanying financial statements of CRRC Corporation Limited ("CRRC"), which comprise the consolidated and company balance sheets as at 31 December 2023, the consolidated and company income statements, the consolidated and company cash flow statements, the consolidated and company statements of changes in shareholders' equity for the year then ended, and notes to the financial statements.

In our opinion, the accompanying financial statements present fairly, in all material respects, the consolidated and company financial position of CRRC as at 31 December 2023, and the consolidated and company financial performance and cash flows of CRRC for the year then ended in accordance with Accounting Standards for Business Enterprises issued by the Ministry of Finance of the People's Republic of China.

II. BASIS FOR OPINION

We conducted our audit in accordance with China Standards on Auditing for Certified Public Accountants ("CSAs"). Our responsibilities under those standards are further described in the Auditor's Responsibilities for the Audit of the Financial Statements section of our report. We are independent of CRRC in accordance with the China Code of Ethics for Certified Public Accountants ("the Code"), and we have fulfilled our other ethical responsibilities in accordance with the Code. We believe that the audit evidence we have obtained is sufficient and appropriate to provide a basis for our opinion.

III. KEY AUDIT MATTERS

Key audit matters are those matters that, in our professional judgement, were of most significance in our audit of the financial statements of the current period. These matters were addressed in the context of our audit of the financial statements as a whole, and in forming our opinion thereon, and we do not provide a separate opinion on these matters.



KPMG HuaZhen ShenZi No. 2404657

Revenue recognition

Please refer to the accounting policy described in Note 25 under "V. Significant Accounting Policies and Accounting Estimates", as well as Note "53. Revenue and operating costs" under "VII. Notes of Consolidated Financial Statements" and Note "4. Revenue and operating costs" under "XVIII. Notes to the Key Items in the Company's Financial Statements" to the financial statements.

The Key Audit Matter

For the year ended 31 December 2023, CRRC Corporation Limited and its subsidiaries (hereinafter referred to as "CRRC" or the "Group") generated revenue totalling RMB234,261,514 thousand, mainly arising from the railway equipment business, urban rail transit vehicles and urban infrastructure business, new industry business and modern service business. The Group's customers mainly include China State Railway Group Co., Ltd. (hereinafter referred to as "State Railway Group") and its subsidiaries and investees, as well as urban rail transit groups within China and abroad.

For rail transit equipment and its extended products, the Group recognises revenue when the customer obtains control of the goods, i.e. at the time of acceptance and delivery of the goods. For rail transit equipment and its extended services, the Group recognises revenue within a certain period of time according to the progress of the performance as the customer simultaneously receives and consumes the benefits provided by the Group's performance as the Group performs.

How the matter was addressed in our audit

Our audit procedures to evaluate revenue recognition included the following:

- Understanding and evaluating the design and operating effectiveness of key internal controls over financial reporting related to revenue recognition;
- Selecting sales contracts to identify clauses related to the transfer of control of goods, and evaluating whether CRRC's revenue recognition policy meets the relevant requirements of the Accounting Standards for Business Enterprises;
- (3) Selecting revenue from sales of rail transport equipment and its extended products recorded during the year and agreeing it to the supporting documents such as sales contracts, acceptance certificates, acceptance and delivery notes and invoices, in order to evaluate whether the relevant revenue was recognised in accordance with CRRC's revenue recognition policy;
- (4) Selecting revenue from rail transport equipment and its extended services recorded during the year, obtaining an understanding of the performance of service contracts during the year, and inspecting and agreeing to the relevant contracts, thirdparty supervision reports, bills to customer, records of receipt of goods, or records of labour hours, in order to evaluate the reasonableness of the progress of performance determined by the management;

KPMG HuaZhen ShenZi No. 2404657

Revenue recognition

Please refer to the accounting policy described in Note 25 under "V. Significant Accounting Policies and Accounting Estimates", as well as Note "53. Revenue and operating costs" under "VII. Notes of Consolidated Financial Statements" and Note "4. Revenue and operating costs" under "XVIII. Notes to the Key Items in the Company's Financial Statements" to the financial statements.

The Key Audit Matter (Continued)	How the matter was addressed in our audit
We identified the cut-off risk arising from revenue recognition as a key audit matter, because revenue is one of the Group's key performance indicators and there may be cases of early or delayed revenue recognition by the management to meet targets or expectations.	and after the balance sheet date, inspecting supporting documents related to revenue
	(6) Reviewing revenue accounting entries recorded after the balance sheet date to identify whether there was any significant sales return; if any, checking against the relevant supporting documents to evaluate whether the relevant revenue was recorded in the appropriate accounting period;
	(7) Selecting revenue accounting entries that meet specific risk criteria during the year and reviewing the relevant supporting documents.



KPMG HuaZhen ShenZi No. 2404657

IV. OTHER INFORMATION

CRRC's management is responsible for the other information. The other information comprises all the information included in 2023 annual report of CRRC, other than the financial statements and our auditor's report thereon.

Our opinion on the financial statements does not cover the other information and we do not express any form of assurance conclusion thereon.

In connection with our audit of the financial statements, our responsibility is to read the other information and, in doing so, consider whether the other information is materially inconsistent with the financial statements or our knowledge obtained in the audit or otherwise appears to be materially misstated.

If, based on the work we have performed, we conclude that there is a material misstatement of this other information, we are required to report that fact. We have nothing to report in this regard.

V. RESPONSIBILITIES OF MANAGEMENT AND THOSE CHARGED WITH GOVERNANCE FOR THE FINANCIAL STATEMENTS

Management is responsible for the preparation and fair presentation of the financial statements in accordance with the Accounting Standards for Business Enterprises, and for the design, implementation and maintenance of such internal control necessary to enable that the financial statements are free from material misstatement, whether due to fraud or error.

In preparing the financial statements, management is responsible for assessing CRRC's ability to continue as a going concern, disclosing, as applicable, matters related to going concern and using the going concern basis of accounting unless management either intends to liquidate CRRC or to cease operations, or has no realistic alternative but to do so.

Those charged with governance are responsible for overseeing CRRC's financial reporting process.

VI. AUDITOR'S RESPONSIBILITIES FOR THE AUDIT OF THE FINANCIAL STATEMENTS

Our objectives are to obtain reasonable assurance about whether the financial statements as a whole are free from material misstatement, whether due to fraud or error, and to issue an auditor's report that includes our opinion. Reasonable assurance is a high level of assurance, but is not a guarantee that an audit conducted in accordance with CSAs will always detect a material misstatement when it exists. Misstatements can arise from fraud or error and are considered material if, individually or in the aggregate, they could reasonably be expected to influence the economic decisions of users taken on the basis of these financial statements.

KPMG HuaZhen ShenZi No. 2404657

As part of an audit in accordance with CSAs, we exercise professional judgement and maintain professional scepticism throughout the audit. We also:

- (1) Identify and assess the risks of material misstatement of the financial statements, whether due to fraud or error, design and perform audit procedures responsive to those risks, and obtain audit evidence that is sufficient and appropriate to provide a basis for our opinion. The risk of not detecting a material misstatement resulting from fraud is higher than for one resulting from error, as fraud may involve collusion, forgery, intentional omissions, misrepresentations, or the override of internal control.
- (2) Obtain an understanding of internal control relevant to the audit in order to design audit procedures that are appropriate in the circumstances.
- (3) Evaluate the appropriateness of accounting policies used and the reasonableness of accounting estimates and related disclosures made by management.
- (4) Conclude on the appropriateness of management's use of the going concern basis of accounting and, based on the audit evidence obtained, whether a material uncertainty exists related to events or conditions that may cast significant doubt on CRRC's ability to continue as a going concern. If we conclude that a material uncertainty exists, we are required to draw attention in our auditor's report to the related disclosures in the financial statements or, if such disclosures are inadequate, to modify our opinion. Our conclusions are based on the audit evidence obtained up to the date of our auditor's report. However, future events or conditions may cause CRRC to cease to continue as a going concern.
- (5) Evaluate the overall presentation, structure and content of the financial statements, including the disclosures, and whether the financial statements represent the underlying transactions and events in a manner that achieves fair presentation.
- (6) Obtain sufficient appropriate audit evidence regarding the financial information of the entities or business activities within CRRC to express an opinion on the financial statements. We are responsible for the direction, supervision and performance of the group audit. We remain solely responsible for our audit opinion.



KPMG HuaZhen ShenZi No. 2404657

We communicate with those charged with governance regarding, among other matters, the planned scope and timing of the audit and significant audit findings, including any significant deficiencies in internal control that we identify during our audit.

We also provide those charged with governance with a statement that we have complied with relevant ethical requirements regarding independence, and communicate with them all relationships and other matters that may reasonably be thought to bear on our independence and, where applicable, related safeguards.

From the matters communicated with those charged with governance, we determine those matters that were of most significance in the audit of the financial statements of the current period and are therefore the key audit matters. We describe these matters in our auditor's report unless law or regulation precludes public disclosure about the matter or when, in extremely rare circumstances, we determine that a matter should not be communicated in our report because the adverse consequences of doing so would reasonably be expected to outweigh the public interest benefits of such communication.

KPMG Huazhen LLP Certified Public Accountants

Registered in the People's

Republic of China

Beijing, China Lei Jiang (Engagement Partner)

Lin Ying

28 March 2024

Consolidated Balance Sheet



31 December 2023

II. FINANCIAL STATEMENTS

The accompanying financial statements are English translations of the financial statements prepared under accounting principles and practices generally accepted in the People's Republic of China. These financial statements are not intended to present the balance sheet and results of operations and cash flows in accordance with accounting principles and practices generally accepted in other countries and jurisdictions. In case the English version does not conform to the Chinese version, the Chinese version prevails.

Prepared by: CRRC Corporation Limited

RMB'000

ITEM	Note	31 December 2023	31 December 2022
Current assets			
Cash and bank balances	VII. 1	55,929,833	54,861,839
Held-for-trading financial assets	VII. 2	8,932,728	10,431,092
Bills receivable	VII. 3	11,843,906	19,579,587
Accounts receivable	VII. 4	105,705,827	88,987,037
Receivables at fair value through other comprehensive income	VII. 6	11,498,099	6,735,575
Prepayments	VII. 7	8,097,483	7,585,929
Other receivables	VII. 8	2,232,535	2,874,509
Inventories	VII. 9	66,848,740	63,136,015
Contract assets	VII. 5	33,590,135	25,148,513
Assets classified as held for sale		76,709	74,600
Non-current assets due within one year	VII. 10	4,560,516	6,019,677
Other current assets	VII. 11	5,270,952	5,020,677
Total current assets		314,587,463	290,455,050
Non-current assets	1		
Loans and advances to customers	VII. 12	_	_
Debt investments	VII. 13	1,582,490	236,361
Long-term receivables	VII. 14	6,724,181	11,343,189
Long-term equity investments	VII. 15	21,378,782	18,260,754
Investments in other equity instruments	VII. 16	2,808,190	2,692,227
Other non-current financial assets	VII. 17	219,564	215,903
Investment properties	VII. 18	822,189	809,758
Fixed assets	VII. 19	60,359,901	60,828,121
Construction in progress	VII. 20	4,518,956	4,111,596
Right-of-use assets	VII. 21	1,880,270	1,442,775
Intangible assets	VII. 22	16,720,784	16,103,044
Development expenditures	VII. 23	715,820	749,396
Goodwill	VII. 24	307,406	261,739
Long-term deferred expenses		266,138	279,395
Deferred tax assets	VII. 25	3,871,473	3,630,804
Other non-current assets	VII. 26	35,028,128	30,720,034
Total non-current assets		157,204,272	151,685,096
Total assets		471,791,735	442,140,146



Consolidated Balance Sheet

31 December 2023

ITEM	Note	31 December 2023	31 December 2022
Current liabilities			
Short-term borrowings	VII. 28	8,129,856	13,627,730
Borrowings from the central bank	7.11.20	-	-
Borrowing funds		_	_
Held-for-trading financial liabilities		111,529	40,547
Bills payable	VII. 29	26,836,331	27,691,303
Accounts payable	VII. 30	154,033,728	130,957,703
Receipts in advance	VII. 31	11,695	14,067
Contract liabilities	VII. 32	23,176,845	23,732,490
Deposits from banks and other financial institutions	VII. 33	5,816,950	3,153,979
Employee benefits payable	VII. 34	2,051,384	2,289,570
Tax payable	VII. 35	3,298,101	3,093,070
Other payables	VII. 36	20,243,191	13,864,172
Non-current liabilities due within one year	VII. 37	4,252,671	6,473,081
Other current liabilities	VII. 38	2,445,225	2,466,039
Total current liabilities		250,407,506	227,403,751
Non-current liabilities			
Long-term borrowings	VII. 39	6,984,860	6,096,122
Bonds payable	VII. 40	_	_
Lease liabilities	VII. 41	1,545,186	1,150,855
Long-term payables	VII. 42	210,816	41,412
Long-term employee benefits payable	VII. 43	2,335,183	2,472,685
Provisions	VII. 44	6,979,515	7,369,015
Deferred income	VII. 45	5,979,206	6,233,688
Deferred tax liabilities	VII. 25	571,902	299,859
Other non-current liabilities	VII. 46	254,246	86,843
Total non-current liabilities		24,860,914	23,750,479
Total liabilities		275,268,420	251,154,230
Shareholders' equity			
Share capital	VII. 47	28,698,864	28,698,864
Capital reserve	VII. 48	41,568,178	41,353,278
Other comprehensive income	VII. 50	(900,051)	(687,727)





31 December 2023

		31 December	31 December
ITEM	Note	2023	2022
Special reserve	VII. 49	49,957	49,957
Surplus reserve	VII. 51	6,319,090	5,491,912
General risk reserve		670,960	693,662
Retained earnings	VII. 52	84,566,375	79,441,376
Total equity attributable to shareholders of the Company		160,973,373	155,041,322
Non-controlling interests		35,549,942	35,944,594
Total shareholders' equity		196,523,315	190,985,916
Total liabilities and sharehoders' equity		471,791,735	442,140,146

Legal representative Sun Yongcai Chief Accountant Li Zheng



The Company's balance sheet

31 December 2023

Prepared by: CRRC Corporation Limited

RMB'000

ITEM	Note	31 December 2023	31 December 2022
Current assets			
Cash and bank balances	XVIII. 1	16,888,480	17,754,170
Accounts receivable		4,007	3,475
Prepayments		536	5,000
Other receivables	XVIII. 2	18,643,362	12,417,489
Non-current assets due within one year		-	1,532,475
Other current assets		920	365
Total current assets		35,537,305	31,712,974
Non-current assets	'		
Long-term receivables		9,720,332	8,580,707
Long-term equity investments	XVIII. 3	114,732,716	110,620,363
Investments in other equity instruments		424,935	275,000
Fixed assets		11,774	18,234
Construction in progress		45,454	58,431
Right-of-use assets		17,879	34,523
Intangible assets		109,383	116,845
Other non-current assets		35,508	419,270
Total non-current assets		125,097,981	120,123,373
Total assets		160,635,286	151,836,347
Current liabilities	'		
Short-term borrowings		8,504,728	9,662,024
Accounts payable		_	9,768
Employee benefits payable		56,604	56,512
Taxes payable		12,837	3,383
Other payables		45,983,849	36,011,265
Non-current liabilities due within one year		4,751	2,583,764
Total current liabilities		54,562,769	48,326,716
Non-current liabilities			
Lease liabilities		15,331	24,221
Total non-current liabilities		15,331	24,221





31 December 2023

	31 December	31 December
ITEM Note	2023	2022
Total liabilities	54,578,100	48,350,937
Shareholders' equity		
Share capital	28,698,864	28,698,864
Capital reserve	62,809,965	62,808,927
Other comprehensive income	(6,296)	(45,031)
Surplus reserve	6,319,090	5,491,912
Retained earnings	8,235,563	6,530,738
Total shareholders' equity	106,057,186	103,485,410
Total liabilities and sharehoders' equity	160,635,286	151,836,347

Legal representative Sun Yongcai Chief Accountant Li Zheng



Consolidated Income Statement

From January to December 2023

Prepared by: CRRC Corporation Limited

RMB'000

ITE	М	Note	2023	2022
l	Total operating income	VII. 53	234,261,514	222,938,637
11.	Total operating costs		221,104,594	211,172,568
	Including: Operating costs	VII. 53	182,101,404	175,625,777
	Taxes and surcharges	VII. 54	1,708,504	1,634,686
	Selling expenses	VII. 55	9,184,750	7,724,210
	Administrative expenses	VII. 56	13,958,538	13,401,635
	Research and development expense	VII. 57	14,363,696	13,129,748
	Financial expense	VII. 58	(212,298)	(343,488)
	Including: Interest expenses		1,102,207	1,069,206
	Interest income		1,167,824	986,017
	Add: Other income	VII. 59	2,651,162	1,792,846
	Investment income	VII. 60	1,285,876	306,929
	Including: Gains from investments in associates and			
	joint ventures		98,561	229,228
	Loss arising from derecognition of financial			
	assets measured at amortised cost		(121,004)	(215,583)
	Gains from changes in fair value	VII. 61	392,037	489,773
	Impairment losses under expected credit loss model	VII. 62	(1,261,625)	(312,158)
	Assets impairment losses	VII. 63	(607,066)	(614,278)
	Gains on disposal of assets	VII. 64	408,456	2,550,521
III.	Operating profit		16,025,760	15,979,702
	Add: Non-operating income	VII. 65	542,671	779,950
	Less: Non-operating expenses	VII. 66	195,430	639,984
IV.	Total profit		16,373,001	16,119,668
	Less: Income tax expenses	VII. 67	1,803,354	1,767,493
V.	Net profit		14,569,647	14,352,175
	(I) Net profit classified by operating continuity			
	Net profit from continuing operations		14,569,647	14,352,175
	(II) Net profit classified by ownership			
	Net profit attributable to shareholders of the Company		11,711,576	11,653,448
	2. Net profit attributable to non-controlling interests		2,858,071	2,698,727





From January to December 2023

ITE	M				Note	2023	2022
VI.	Oth	er co	mpre	hensive income, net of income tax	VII. 50	(319,755)	763,437
	(1)	Oth	er co	mprehensive income attributable to shareholders of the			
	Company, net of income tax			y, net of income tax		(223,782)	589,562
		 Items that will not be reclassified to profit or loss 				(6,840)	(17,515)
			(1)	Remeasurement of the changes in net liabilities or net			
				assets of defined benefit plan		11,180	249,533
			(2)	Changes in fair value of investments in other equity			
				instruments		(18,020)	(267,048)
		2.	Iten	ns that may be reclassified to profit or loss		(216,942)	607,077
			(1)	Other comprehensive income that may be reclassified			
				to profit or loss under equity method		10,036	(43,640)
			(2)	Changes in fair value of other debt investments		(42,410)	88,695
			(3)	Provision for credit impairments of other debt			
				investments		(422)	23
			(4)	Translation differences arising from translation of			
				foreign currency financial statements		(123,616)	596,950
			(5)	Cash flow hedge reserve		(60,530)	(34,951)
(11)	Oth	er co	mpre	hensive income attributable to non-controlling			
	inte	erests	, net d	of income tax		(95,973)	173,875
VII.	Tota	al cor	nprel	nensive income		14,249,892	15,115,612
	(1)	Tota	al cor	nprehensive income attributable to shareholders of the			
		Cor	npan	y		11,487,794	12,243,010
	(11)	Tota	al cor	nprehensive income attributable to non-controlling			
		inte	rests			2,762,098	2,872,602
VIII.	Earr	nings	per s	hare:			
	(I)	Basi	ic ear	nings per share (RMB/per share)		0.41	0.41
	()	Dilu	ited e	earnings per share (RMB/per share)		0.41	0.41

Person in Charge of the Accounting

Legal representative Chief Accountant Sun Yongcai Li Zheng

Department Shi Jian Feng



The Company's income statement

From January to December 2023

Prepared by: CRRC Corporation Limited

R	M	R'	\cap	Λ	r
П	I۷۱	D	U	U	l

ITE	M No	ite	2023	2022	
-					
l.	Operating income XVII	II. 4	395,818	395,172	
	Less: Operating costs XVII	II. 4	4,047	4,047	
	Taxes and surcharges		1,851	1,069	
	Selling expenses		18,554	18,411	
	Administrative expenses		310,930	241,712	
	Research and development expenses		392,736	490,189	
	Financial expenses		78,269	11,862	
	Including: Interest expenses		927,759	831,326	
	Interest income		835,089	784,719	
	Add: Other income		1,041	1,667	
	Investment income XVII	II. 5	8,689,936	6,844,433	
	Including: Income from investment in associates and				
	joint ventures		23,445	87,814	
	Impairment losses under expected credit loss model		(7,189)	3,391	
11.	Operating profit		8,273,219	6,477,373	
	Add: Non-operating income		178	210	
	Less: Non-operating expenses		1,621	500	
III.	Total profit		8,271,776	6,477,083	
	Less: Income tax expenses		-	-	
IV.	Net profit		8,271,776	6,477,083	
	(I) Net profit from continuing operations		8,271,776	6,477,083	
V.	Other comprehensive income, net of income tax		38,735	(23,617)	
	(I) Items that will not be reclassified to profit or loss		_	_	
	1. Remeasurement of defined benefit plan		-	_	
	(II) Items that may be reclassified to profit or loss		38,735	(23,617)	
	1. Other comprehensive income recognized under equity				
	method		38,735	(23,617)	
VI.	Total comprehensive income for the year		8,310,511	6,453,466	

Legal representative Sun Yongcai Chief Accountant Li Zheng

Consolidated cash flow statement



From January to December 2023

Prepared by: CRRC Corporation Limited

RMB'000

ITE	и	Note	2023	2022
I.	Cash flows from operating activities:		220 777 204	222 207 502
	Cash receipts from the sale of goods and rendering of services		228,777,284	223,297,502
	Net increase in deposits from banks and other financial institutions		2,662,971	-
	Net decrease in loans and advances to customers		199,588	9,092,180
	Receipts of tax refunds		2,495,287	4,019,950
	Other cash receipts relating to operating activities	VII. 69	3,223,017	3,131,311
	Sub-total of cash inflows from operating activities		237,358,147	239,540,943
	Cash payments for goods purchased and services received		161,522,167	153,176,663
	Net decrease in deposits from banks and other financial institutions		-	1,447,641
	Net decrease in borrowings from the central bank		-	997,186
	Cash payments to and on behalf of employees		36,949,244	34,346,297
	Payment of various taxes		11,726,278	11,546,910
	Other cash payments relating to operating activities	VII. 69	12,438,842	14,073,030
	Sub-total of cash outflows from operating activities		222,636,531	215,587,727
	Net cash flow from operating activities	VII. 70	14,721,616	23,953,216
II.	Cash flows from investing activities:			
	Cash receipts from recovery of investments		32,781,802	42,474,735
	Cash receipts from investment income		995,637	1,012,768
	Net cash receipts from disposals of fixed assets, intangible assets and			
	other long-term assets		152,030	1,206,779
	Other cash received in connection with investing activities		40,800	_
	Sub-total of cash inflows from investing activities		33,970,269	44,694,282
	Cash payments to acquire or construct fixed assets, intangible assets			
	and other long-term assets		8,103,773	7,417,459
	Cash payments to acquire investments		35,696,407	46,035,383
	Other cash paid relating to investing activities		1,347,411	22,383
	Sub-total of cash outflows from investing activities		45,147,591	53,475,225
	Net cash flow used in investing activities		(11,177,322)	(8,780,943)



Consolidated cash flow statement

From January to December 2023

ITE	И	Note	2023	2022
III.	Cash flows from financing activities:			
	Cash receipts from capital contributions		1,201,098	450,693
	Including: Cash receipts from capital contributions by non-controlling	ng		
	interests of subsidiaries		1,201,098	450,693
	Cash receipts from borrowings		28,969,634	26,546,586
	Cash received from bonds issuing		23,000,000	26,200,000
	Sub-total of cash inflows from financing activities		53,170,732	53,197,279
	Cash repayments of borrowings	47,505,389	55,651,606	
	Cash payments for distribution of dividends or profits or settlement	of		
	interest expense		9,622,492	7,318,139
	Including: Payments for distribution of dividends or profits to non-			
	controlling interests of subsidiaries		2,788,254	1,043,342
	Other cash payments relating to financing activities		1,409,542	1,439,385
	Sub-total of cash outflows from financing activities		58,537,423	64,409,130
	Net cash flow (used in)/from financing activities		(5,366,691)	(11,211,851)
IV.	Effect of foreign exchange rate changes on cash and cash			
	equivalents		281,856	369,150
٧.	Net increase in cash and cash equivalents	VII. 70	(1,540,541)	4,329,572
	Add: Opening Balance of Cash and Cash Equivalents	VII. 70	47,607,566	43,277,994
VI.	Closing Balance of Cash and Cash Equivalents	VII. 70	46,067,025	47,607,566

Legal representative Sun Yongcai Chief Accountant Li Zheng

The Company's cash flow statement



From January to December 2023

Prepared by: CRRC Corporation Limited

RMB'000

ITE	М	Note	2023	2022	
I.	Cash flows from operating activities: Cash receipts from the sale of goods and rendering of services Receipts of tax refunds Other cash receipts relating to operating activities Sub-total of cash inflows from operating activities Cash payments for goods purchased and services received Cash payments to and on behalf of employees Payment of various taxes Other cash payments relating to operating activities Sub-total of cash outflows from operating activities		441,622 1,041 4,753,362 5,196,025 29,726 162,039 71,807 5,246,546 5,510,118	419,040 1,667 14,140,916 14,561,623 40,902 165,884 66,127 14,365,418 14,638,331	
	Net cash flow (used in)/from operating activities	XVIII.6	(314,093)	(76,708)	
II.	Cash flows from investing activities: Cash receipts from recovery of investments Cash receipts from investment income Net cash receipts from disposal of subsidiaries and other business units		28,024,046 6,044,643 –	30,061,194 6,090,418 11,670	
	Sub-total of cash inflows from investing activities		34,068,689	36,163,282	
	Cash payments to acquire or construct fixed assets, intangible assets and other long-term assets Payment for acquisition of investments Sub-total of cash outflows from investing activities Net cash flow from/(used in) investing activities		3,822 35,310,379 35,314,201 (1,245,512)	6,522 28,077,370 28,083,892 8,079,390	
III.	Cash flows from financing activities:				
	Cash receipts from bonds issuing Cash receipts from borrowings Cash receipts from other financing activities Sub-total of cash inflows from financing activities Cash repayments of borrowings		23,000,000 2,000,000 52,665,690 77,665,690 27,500,000	26,000,000 2,000,000 58,368,674 86,368,674 32,000,000	
	Cash payments for distribution of dividends or profits or settlement of interest expenses Other cash payments relating to financing activities Sub-total of cash outflows from financing activities Net cash flow (used in)/from financing activities		6,586,925 42,572,428 76,659,353 1,006,337	5,875,257 49,939,921 87,815,178 (1,446,504)	
IV.	Effect of Foreign Exchange Rate Changes on Cash and Cash				
	Equivalents		20,836	41,219	
٧.	Net increase in cash and cash equivalents Add: Opening Balance of Cash and Cash Equivalents	XVIII.6 XVIII.6	(532,432) 16,251,079	6,597,397 9,653,682	
VI.	Closing Balance of Cash and Cash Equivalents	XVIII.6	15,718,647	16,251,079	

Legal representative Sun Yongcai Chief Accountant Li Zheng



Consolidated statement of changes in owners' equity

From January to December 2023

Prepared by: CRRC Corporation Limited

RMB'000

For the year ended 31 December 2023

Equity attributable to owners of the Company Other

			· · ·						"	
	Share	Capital	comprehendsive	Special	Surplus	General risk	Retained		Noncontrolling	
ITEM	capital	reserve	income	reserve	reserve	reserve	earnings	Sub-total	interests	Total
I. Closing balance of the previous year	28,698,864	41,353,278	(687,727)	49,957	5,491,912	693,662	79,441,376	155,041,322	35,944,594	190,985,916
II. Opening balance of the current year	28,698,864	41,353,278	(687,727)	49,957	5,491,912	693,662	79,441,376	155,041,322	35,944,594	190,985,916
III. Changes in equity during the period	-	214,900	(212,324)	-	827,178	(22,702)	5,124,999	5,932,051	(394,652)	5,537,399
(I) Total comprehensive income	-	-	(223,782)	-	-	-	11,711,576	11,487,794	2,762,098	14,249,892
(II) Shareholders' contributions and reduction in capital	-	214,900	-	-	-	-	-	214,900	374,480	589,380
Capital contribution from owners	-	153,854	-	-	-	-	-	153,854	1,016,741	1,170,595
2. Others	-	61,046	-	-	-	-	-	61,046	(642,261)	(581,215)
(III) Profit distribution	-	-	-	-	827,178	-	(6,575,119)	(5,747,941)	(2,880,037)	(8,627,978)
1. Distributions to owners	-	-	-	-	-	-	(5,739,773)	(5,739,773)	(2,849,093)	(8,588,866)
2. Appropriation for surplus reserve	-	-	-	-	827,178	-	(827,178)	-	-	-
3. Others	-	-	-	-	-	-	(8,168)	(8,168)	(30,944)	(39,112)
(IV) Transfers within Shareholders' equity	-	-	11,458	-	-	-	(11,458)	-	-	-
1. Other comprehensive income carried forward to										
retained earnings	-	-	11,458	-	-	-	(11,458)	-	-	-
(V) Special reserve	-	-	-	-	-	-	-	-	-	-
Appropriation of special reserve	-	-	-	625,666	-	-	-	625,666	93,913	719,579
2. Amount utilised in the year	-	-	-	(625,666)	-	-	-	(625,666)	(93,913)	(719,579)
(VI) Others	-	-	-	-	-	(22,702)	-	(22,702)	(651,193)	(673,895)
IV. Closing balance of the current period	28,698,864	41,568,178	(900,051)	49,957	6,319,090	670,960	84,566,375	160,973,373	35,549,942	196,523,315

Legal representative Sun Yongcai Chief Accountant Li Zheng





From January to December 2023

Prepared by: CRRC Corporation Limited

RMB'000

For the year ended 31 December 2022

Equity attributable to owners of the Company

				•						
			Other							
	Share	Capital	comprehendsive	Special	Surplus	General risk	Retained		Noncontrolling	
ITEM	capital	reserve	income	reserve	reserve	reserve	earnings	Sub-total	interests	Total
L Closing balance of the previous year	28,698,864	41,887,193	(1,277,255)	49,957	4,844,204	654,226	73,717,157	148,574,346	33,717,160	182,291,506
II. Opening balance of the current year	28,698,864	41,887,193	(1,277,255)	49,957	4,844,204	654,226	73,717,157	148,574,346	33,717,160	182,291,506
III. Changes in equity during the period	-	(533,915)	589,528	-	647,708	39,436	5,724,219	6,466,976	2,227,434	8,694,410
(I) Total comprehensive income	-	-	589,562	-	-	-	11,653,448	12,243,010	2,872,602	15,115,612
(II) Shareholders' contributions and reduction in capital	-	(533,915)	-	-	-	-	(68,422)	(602,337)	528,435	(73,902)
1. Capital contribution from owners	-	52,984	-	-	-	-	-	52,984	598,756	651,740
2. Others	-	(586,899)	-	-	-	-	(68,422)	(655,321)	(70,321)	(725,642)
(III) Profit distribution	-	-	-	-	647,708	39,436	(5,860,841)	(5,173,697)	(1,173,603)	(6,347,300)
1. Appropriation for surplus reserve	-	-	-	-	647,708	-	(647,708)	-	-	-
2. Appropriation for general risk reserve	-	-	-	-	-	39,436	(39,436)	-	-	-
3. Distributions to owners	-	-	-	-	-	-	(5,165,796)	(5,165,796)	(1,166,062)	(6,331,858)
4. Others	-	-	-	-	-	-	(7,901)	(7,901)	(7,541)	(15,442)
(M) Transfers within Shareholders' equity	-	-	(34)	-	-	-	34	-	-	-
1. Other comprehensive income carried forward to retained										
earnings	-	-	(34)	-	-	-	34	-	-	-
(V) Special reserve	-	-	-	-	-	-	-	-	-	-
1. Appropriation of special reserve	-	-	-	588,885	-	-	-	588,885	121,574	710,459
2. Amount utilised in the year	-	-	-	(588,885)	-	-	-	(588,885)	(121,574)	(710,459)
(VI) Others	-	-	-	-	-	-	-	-	-	-
IV. Closing balance of the current period	28,698,864	41,353,278	(687,727)	49,957	5,491,912	693,662	79,441,376	155,041,322	35,944,594	190,985,916

Legal representative Sun Yongcai Chief Accountant Li Zheng



The Company's statement of changes in owners' equity

From January to December 2023

Prepared by: CRRC Corporation Limited

RMB'000

			For the year ended 31	December 2023		
			Other			
	Share	Capital	comprehensive	Surplus	Retained	
ITEM	capital	reserve	income	reserve	earnings	Total
I. Closing balance of the previous year	28,698,864	62,808,927	(45,031)	5,491,912	6,530,738	103,485,410
II. Opening balance of the current year	28,698,864	62,808,927	(45,031)	5,491,912	6,530,738	103,485,410
III. Changes in equity during the period	-	1,038	38,735	827,178	1,704,825	2,571,776
(I) Total comprehensive income	-	-	38,735	-	8,271,776	8,310,511
(II) Owners' contributions and reduction in capital	-	1,038	-	-	-	1,038
1. Others	-	1,038	-	-	-	1,038
(III) Profit distribution	-	-	-	827,178	(6,566,951)	(5,739,773)
1. Appropriation for surplus reserve	-	-	-	827,178	(827,178)	-
2. Distributions to owners (or shareholders)	-	-	-	-	(5,739,773)	(5,739,773)
(IV) Transfers within shareholders' equity	-	-	-	-	-	-
IV. Closing balance of the current period	28,698,864	62,809,965	(6,296)	6,319,090	8,235,563	106,057,186

Legal representative Sun Yongcai Chief Accountant Li Zheng Person in Charge of the Accounting Department Shi Jian Feng

Prepared by: CRRC Corporation Limited

RMB'000

				For the year ended 31	December 2022		
				Other			
		Share	Capital	comprehensive	Surplus	Retained	
ITE	M	capital	reserve	income	reserve	earnings	Total
I.	Closing balance of the previous year	28,698,864	62,809,651	(21,414)	4,844,204	5,867,159	102,198,464
.	Opening balance of the current year	28,698,864	62,809,651	(21,414)	4,844,204	5,867,159	102,198,464
.	Changes in equity during the period	_	(724)	(23,617)	647,708	663,579	1,286,946
	(I) Total comprehensive income	-	-	(23,617)	-	6,477,083	6,453,466
	(II) Owners' contributions and reduction in capital	-	(724)	-	-	-	(724)
	1. Others	-	(724)	-	-	-	(724)
	(III) Profit distribution	-	-	-	647,708	(5,813,504)	(5,165,796)
	1. Appropriation for surplus reserve	-	-	-	647,708	(647,708)	-
	2. Distributions to owners (or shareholders)	-	-	-	-	(5,165,796)	(5,165,796)
IV.	Closing balance of the current period	28,698,864	62,808,927	(45,031)	5,491,912	6,530,738	103,485,410

Legal representative Sun Yongcai Chief Accountant Li Zheng



For the year ended 31 December 2023

III. BASIC INFORMATION ABOUT THE COMPANY

1 General information

CSR Corporation Limited ("CSR") was incorporated in the PRC on 28 December 2007 as a joint stock company with limited liability under the Company Law of the PRC. CSR's A shares were listed on the Shanghai Stock Exchange (the "SSE") on 18 August 2008 and CSR's H shares were listed on the main board of The Stock Exchange of Hong Kong Limited on 21 August 2008. CSR non-public issued A-share ordinary shares in 2012, and the ordinary shares increased to 13,803,000,000 shares after the non-public issuing.

China CNR Corporation Limited ("CNR") was incorporated in the PRC on 26 June 2008 as a joint stock company with limited liability under the Company Law of the PRC. CNR made an initial public offering of A shares which were listed on the SSE on 29 December 2009. H shares of CNR were listed on the Main Board of the HKSE on 22 May 2014. As at 31 December 2014, CNR has issued total shares of 12,259,780,303.

CSR and CNR published a joint announcement on 30 December 2014, announcing that the two companies entered into a merger agreement with respect to a merger proposal ("2015 Business Combination"). CSR and CNR would merge by CSR issuing, on the basis of a single exchange ratio, CSR A shares and CSR H shares to holders of CNR A shares and CNR H shares respectively in exchange for all of the issued shares of CNR. The exchange proportion was 1:1.10, meaning that each CNR A share should be exchanged for 1.10 CSR A shares to be issued by CSR and that each CNR H share should be exchanged for 1.10 CSR H shares to be issued by CSR. As all of the conditions of the above agreement as specified in the merger agreement had been satisfied, the merger agreement became effective on 28 May 2015. CSR issued 2,347,066,040 H shares and 11,138,692,293 A shares on 26 May 2015 and 28 May 2015 respectively. CNR A shares were deregistered from the SSE and CNR H shares were deregistered from the Main Board of HKSE. After the completion of the merger, CSR assumed all the assets, liabilities and business of CNR and CNR was deregistered according to law. On 1 June 2015, the name of CSR was changed from "CSR Corporation Limited" to "CRRC Corporation Limited" to "CRRC Corporation Limited" or the "Company").

On 5 August 2015, the respective holding companies of the Company, namely CSR Group (formerly China South Locomotive and Rolling Stock Industry (Group) Corporation) and China Northern Locomotive & Rolling Stock Industry (Group) Corporation ("CNR Group") concluded the Merger Agreement by which CNR Group merged CSR Group with the latter deregistered and then was renamed to CRRC Group (later renamed to CRRC Group Co., Ltd., "CRRCG"). All assets, liabilities, business, employees, contracts, qualifications and other rights and obligations of CSR Group shall be inherited by CRRCG after the merger.



For the year ended 31 December 2023

III. BASIC INFORMATION ABOUT THE COMPANY (continued)

1 General information (continued)

As proposed and approved in the Company's 2015 annual general meeting of shareholders as well as approved by the China Securities Regulatory Commission ("CSRC") on Reply on the Approval of Non-public Issuance of Stocks by CRRC Corporation Limited (Zheng Jian Xu Ke [2016] No. 3203), the Company completed the non-public offering 1,410,105,755 A shares with par value RMB1.00 each to specific investors in January 2017. The number of share capital has increased to 28,698,864,088, and CRRC Group remains the controlling shareholder of the Company.

The address of the Company's registered office is No.16 Central West Fourth Ring Road, Haidian District, Beijing, the PRC.

The Company and its subsidiaries (collectively the "Group") are principally engaged in the research and development, design, manufacture, refurbishment and service of locomotives (including multiple units), metro cars, engineering machinery, mechanical and electric equipment, electronic equipment and related components products, electronic appliances and environmental protection equipment, as well as sales, technical services and equipment leasing of related products; information consultation; industrial investment of the above business; assets management; imports and exports.

2 Scope of consolidated financial statement

Company name	Principal place of business	Registered office	Type of legal entity	Legal representative	Business scope/ Nature of business	Unified social	Paid-in capital	Shareholding proportion (%)	Voting proportion (%)
Company name	or publicas	Unice	regul chility	representative	Huture of business	creat code	(Timb 000)	proportion (70)	proportion (70)
CRRC Changchun Railway Vehicles Co. Ltd. ("CRRC Changchun")	China	Changchun	Limited company	Wang Feng	Manufacturing	91220000735902224D	6,277,764	93.54	93.54
CRRC Zhuzhou Institute Co., Ltd. ("CRRC ZIC")	China	Zhuzhou	Limited liability company	Li Donglin	Manufacturing	9143020044517525X1	9,126,840	100.00	100.00
CRRC Zhuzhou Locomotive Co., Ltd. ("CRRC ZELC")	China	Zhuzhou	Limited liability company	Fu Chengjun	Manufacturing	914302007790310965	5,585,395	100.00	100.00
CRRC Tangshan Co., Ltd. ("CRRC Tangshan")	China	Tangshan	Limited liability company	Zhou Junnian	Manufacturing	911302216636887669	4,030,920	100.00	100.00
CRRC Dalian Co., Ltd. ("CRRC DLOCO")	China	Dalian Branch	Limited liability company	Lin Cunzeng	Manufacturing	91210200241283929E	4,370,470	100.00	100.00
CRRC Qiche Group Co., Ltd. ("CRRC Qiche Group")	China	Qiqihar	Limited liability company	Zhang Yuxiang	Manufacturing	91230200057435769W	7,900,000	100.00	100.00
CRRC Yangtze Group Co., Ltd. ("CRRC Yangtze Group")	China	Wuhan	Limited liability company	Zhang Lei	Manufacturing	91420115MA4KYAEH3B	5,716,509	100.00	100.00
CRRC Asset Management Co., Ltd ("CRRC Asset Management") (Note 4)	China	Beijing	Limited liability company	Tan Xiaofeng	Trading and financin lease	g911100007109247853	2,909,285	100.00	100.00
CRRC Qishuyan Co., Ltd. ("CRRC Qishuyan")	China	Changzhou	Limited liability company	Xu Shibao	Manufacturing	913204006638182170	2,298,020	100.00	100.00
CRRC Qishuyan Institute Co., Ltd. ("CRRC QSYRI") (Note 3)	China	Changzhou	Limited company	Wang Chenglong	Manufacturing	91320400137168058A	650,000	84.20	84.20
CRRC Capital Management Co., Ltd. ("CRRC Capital")	China	Beijing	Limited liability company	Lu Jianzhou	Finance	91110108MA00314Q4L	2,500,000	100.00	100.00





For the year ended 31 December 2023

III. BASIC INFORMATION ABOUT THE COMPANY (continued)

2 Scope of consolidated financial statement (continued)

	Principal place	Registered	Type of	Legal	Business scope/	Unified social	Paid-in capital	Shareholding	Voting
Company name	of business	office	legal entity	representative	Nature of business	credit code	(RMB'000)	proportion (%)	proportion (%)
CRRC Nanjing Puzhen Co., Ltd. ("CRRC Puzhen")	China	Nanjing	Limited liability company	Li Dingnan	Manufacturing	91320191663764650N	5,126,943	100.00	100.00
CRRC Hong Kong Capital Management Co., Ltd. ("CRRC Hong Kong Capital")	. China	Hong Kong	Limited liability company	Li Jin	Investment and capital operation	Not applicable	3,503,568	100.00	100.00
CRRC ITET Co., Ltd. ("CRRC ITET")	China	Beijing	Limited liability company	Wang Hongwei	Housing industry	91110106590663663T	1,500,000	50.00	50.00
CRRC Yongji Electric Co., Ltd. ("CRRC Yongji Electric")	China	Yongji	Limited liability company	Xing Xiaodong	Manufacturing	91140881664458751J	1,331,171	100.00	100.00
CRRC Sifang Institute Co., Ltd. ("CRRC Sifang Institute")	China	Qingdao	Limited liability company	Kong Jun	Manufacturing	91370200264582788W	1,754,475	100.00	100.00
CRRC Finance Co., Ltd. ("CRRC Finance")	China	Beijing	Limited liability company	Dong Xuzhang	Financing	911100000573064301	3,200,000	91.36	91.36
CRRC Zhuzhou Electric Co., Ltd. ("CRRC Zhuzhou Electric")	China	Zhuzhou	Limited liability company	Nie Ziqiang	Manufacturing	9143020076071871X7	1,342,200	100.00	100.00
CRRC Ziyang Co., Ltd. ("CRRC Ziyang")	China	Ziyang	Limited liability company	Chen Zhixin	Manufacturing	91512000786693055N	2,028,889	99.60	99.60
CRRC Beijing Nankou Co., Ltd. ("CRRC Nankou")	China	Beijing	Limited liability company	Tao Lu	Manufacturing	91110000664625580F	1,008,000	100.00	100.00
CRRC Datong Co., Ltd. (CRRC Datong")	China	Datong	Limited liability company	Huang Qichao	Manufacturing	91140200602161186E	656,000	100.00	100.00
CRRC Dalian Institute Co., Ltd. ("CRRC DLRI")	China	Dalian	Limited liability company	Zhang Bo	Manufacturing	91210200243024402A	903,000	100.00	100.00
CRRC Sifang Co., Ltd.("CRRC SFC")	China	Qingdao	Limited liability company	Ma Lijun	Manufacturing	9137020016357624X1	168,725	100.00	100.00
CRRC Logistics Co., Ltd. ("CRRC Logistics")	China	Beijing	Limited liability company	Zhang Mingdong	Logistics and trade	91110108737682982M	784,000	100.00	100.00
CRRC Academy Co., Ltd. ("CRRC ACADEMY")	China	Beijing	Limited liability company	Gong Ming	Research and development	911101063066897448	239,220	100.00	100.00
CRRC International Co., Ltd. ("CRRC International")	China	Beijing	Limited liability company	Wu Yan	Trade	911101067109217367	2,580,000	100.00	100.00
CRRC Information Technology Co., Ltd. ("CRRC InfoTech ")	China	Beijing	Limited liability company	Chen Kai	Software development	91110108700035941C	594,680	100.00	100.00
CRRC SA (PTY) LTD	South Africa	South Africa	Limited liability company	Han Xiaobo	Manufacturing	Notapplicable	ZAR 1,000	66.00	66.00
Zhuzhou CRRC Times Electric Co., Ltd. ("Times Electric") (Note 1)	China	Zhuzhou	Limited company	Li Donglin	Manufacturing	914300007808508659	1,416,237	47.72	47.72
Zhuzhou Times New Material Technology Co., Ltd. ("TMT") (Note 2)	China	Zhuzhou	Limited company	Peng Huawen	Manufacturing	91430200712106524U	824,538	38.52	49.54
CRRC Qihang New Energy Technology Co., Ltd	China	Beijing	Limited liability company	Liu Jianxun	Research and development	91110108MAD3W43D43	300,000	100.00	100.00
CRRC (Chongqing) Intelligent Rail Transit Technology Co., Ltd	China	Chong Qing	Limited liability company	Zhang Hongquan	Research and development	91500112MAD9CP0C01	1	/	1



For the year ended 31 December 2023

III. BASIC INFORMATION ABOUT THE COMPANY (continued)

2 Scope of consolidated financial statement (continued)

- Note 1: Times Electric is a subsidiary of CRRC ZIC. On September 7, 2021, Times Electric was listed on the Science and Technology Innovation Board of the Shanghai Stock Exchange (stock code: 688187) with a public offering of 240,760,275 new shares, resulting in the Group's shareholding in Times Electric passively diluted from 53.19% to 44.14%, and the voting rights ratio decreased from 53.19% to 44.14%. After the dilution of the share ratio, the Group will still be able to exercise control over Times Electric. From 2022 to 2023, CRRC Hong Kong Capital, a subsidiary of the Company, purchased 49,260,000 shares of Times Electric in the open market. As of December 31, 2023, the Group's shareholding in Times Electric was 47.72%.
- Note 2: TMT is a subsidiary of CRRC ZIC. On April 25, 2023, TMT held the 24th meeting of the 9th Board of Directors and the 17th meeting of the 9th Board of Supervisors. Reviewed and passed the "Motion on Adjusting the List of incentive objects and the number of Restricted Stock Grants for the first Time under the Company's 2022 Restricted Stock Incentive Plan" and the "Motion on Granting Restricted Stock for the first Time to the incentive objects of the Company's 2022 Restricted Stock Incentive Plan", on June 27, 2023, TMT held the 25th (interim) meeting of the 9th Board of Directors and the 18th (interim) meeting of the 9th Board of Supervisors, deliberating and passing the Proposal on Reserving and Granting Restricted Shares to Incentive Object of the Company's 2022 Restricted Stock Incetive Plan. As of the end of this report, TMT had a new share capital of 21.74 million shares. The Group's shareholding in TMT was passively diluted from 39.55% to 38.52%. At the same time, CRRC Group, the parent company of the Company, holds 11.02% of the equity of TMT, and CRRC Group has authorized its right to propose and vote at the shareholders' meeting of TMT to the Group, so the voting rights of the Group in TMT are passively diluted from 50.87% to 49.54%.
- Note 3: In the first half of 2023, CRRC QSYRI introduced strategic investors to complete the mixed ownership reform by increasing capital and expanding shares, and after the completion of the mixed ownership reform, CRRC QSYRI added a new paid-in capital of RMB407 million, the Group's shareholding in CRRC QSYRI was passively diluted from 100% to 84.20%, and the voting rights ratio was reduced from 100% to 84.20%, and the Company remained the controlling shareholder of CRRC QSYRI. In the second half of 2023, CRRC QSYRI completed the shareholding restructuring, and the paid-in capital of the Company was reduced to RMB650 million, and the Group's shareholding and voting rights in CRRC QSYRI remained at 84.20%. After the completion of the share restructuring, the company is still the controlling shareholder of CRRC QSYRI.
- Note 4: On January 12, 24, of CRRC Investment & Leasing Co., Ltd changed its name to CRRC Asset Management Co., Ltd.
- Note 5: During the period, the Company disposed of its holding subsidiary, CRRC Financial Leasing Co., Ltd., for details, please refer to "IX. Change in consolidation scope" 1. Disposal of Subsidiaries.



For the year ended 31 December 2023

IV. BASIS OF PREPARATION OF FINANCIAL STATEMENTS

1 Basis of preparation

The financial statements have been prepared on the going concern basis.

The Group has adopted the Accounting Standards for Business Enterprises and relative regulations ("ASBE") issued by the Ministry of Finance (the "MOF").

According to Acceptance of Mainland Accounting and Auditing Standards and Mainland Audit Firms for Mainland Incorporated Companies Listed in Hong Kong and other relevant Security Listing Rules Amendments issued by the Hong Kong Stock Exchange (Hong Kong Listing Rules) in December 2010, also referring to the relevant provisions issued by the MoF and the China Securities Regulatory Commission ("CSRC"), and approved by the 10th meeting of the second board of directors of the Company and the General Meeting of the Company, from 2019 fiscal year, the Company no longer provides the financial statements prepared in accordance with the ASBE and the International Financial Reporting Standards (the "IFRS") separately to stockholders of A shares and H shares. Instead, the Company provides the financial statements prepared in accordance with the ASBE to all stockholders, taking the relevant disclosure standards of Hong Kong Companies Ordinance and Hong Kong Listing Rules into consideration.

The financial data in this report are prepared based on ASBE.

In addition, the financial statements of the Company also comply with the disclosure requirements of financial statements and notes in the Information Disclosure and Preparation Rules for Companies Offering Securities to the Public No. 15 – General Provisions on Financial Reporting revised by the CSRC in 2023.

2 Going concern

The Group evaluated the going concern capability for the next twelve months from 31 December 2023 and found no matters or circumstances that could raise serious doubts about the going concern capability. These financial statements have been prepared on a going concern basis.



For the year ended 31 December 2023

V. SIGNIFICANT ACCOUNTING POLICIES AND ACCOUNTING ESTIMATES

1 Statement of compliance with the ASBE

These financial statements are in compliance with the ASBE to truly and completely reflect consolidated and the Company's financial position as at 31 December 2023, and consolidated and the Company's operating results, changes in shareholders' equity and cash flows for the 12 month period then ended.

2 Accounting period

The Company has adopted the calendar year as its accounting year, i.e. from 1 January to 31 December.

3 Business cycle

Business cycle refers to the period since purchasing assets for production till the realisation of cash or cash equivalents. The Company's business cycle is 12 months in general.

4 Reporting currency

The functional currency of the Company is RMB and is adopted to prepare the financial statements. Except for particular explanations, all items are presented in RMB'000. The functional currency of the Company's subsidiaries, joint ventures and associates is selected based on economic environment where they operate.

5 Method used to determine the materiality threshold and the basis for selection

Item	Materiality threshold
Material provision for bad and doubtful debts of accounts receivable on an individual basis	Amount over or equal to 0.50% of the owner's equity attributable to the parent company audited in the latest period
Material provision for bad and doubtful debts of accounts receivable on an individual basis	Amount over or equal to 0.50% of the owner's equity attributable to the parent company audited in the latest period
Material construction projects in progress	Amount over or equal to 0.50% of the owner's equity attributable to the parent company audited in the latest period
Material accounts payable/other payables aged over 1 year or overdue	Amount over or equal to 0.50% of the owner's equity attributable to the parent company audited in the latest period
Material joint ventures or associates	The carrying amount of long-term equity investments in joint ventures or associates is over or equal to 2.00% of the total equity attributable to shareholders of the company audited in the latest period



For the year ended 31 December 2023

V. SIGNIFICANT ACCOUNTING POLICIES AND ACCOUNTING ESTIMATES (continued)

The accounting treatment of business combinations involving enterprises under common control and business combinations not involving enterprises under common control

A business combination is a transaction or event that brings together two or more separate entities into one reporting entity. Business combinations includes business combinations involving enterprises under common control and business combinations involving enterprises not under common control.

A transaction constitutes a business combination when the Group obtains control of one or more entities (or a group of assets or net assets). Business combination is classified as either business combinations involving enterprises under common control or business combinations involving enterprises not under common control.

For a transaction involving enterprises not under common control, the acquirer determines whether acquired set of assets constitute a business. The Group may elect to apply the simplified assessment method, the concentration test, to determine whether an acquired set of assets is not a business. If the concentration test is met, the set of assets is determined not to be a business. If the concentration test is not met, the Group shall perform the assessment according to the guidance on the determination of a business.

When the set of assets the group acquired does not constitute a business, acquisition costs should be allocated to each identifiable assets and liabilities at their acquisition date fair values. It is not required to apply the accounting of business combination described as below.

(1) Business combinations involving enterprises under common control

A business combination involving entities under common control is a business combination in which all of the combining entities are ultimately controlled by the same party or parties both before and after the business combination, and that control is not transitory. For a business combination involving entities under common control, on the combination date, the party that, obtains control of another entity in the combination is the acquirer, while the other entity is the acquiree. The combination date is the date on which the acquirer obtains control of the acquiree.

Assets and liabilities obtained shall be measured at their respective carrying amounts as recorded by the combining entities at the date of the combination. The difference between the carrying amount of the net assets obtained and the carrying amount of the consideration paid for the combination (or the aggregate par value of the shares issued as consideration) is adjusted to share premium under capital reserve. If the capital reserve is not sufficient to absorb the difference, any excess shall be adjusted against retained earnings.

Costs that are directly attributable to the combination are charged to profit or loss in the period in which they are incurred.



For the year ended 31 December 2023

V. SIGNIFICANT ACCOUNTING POLICIES AND ACCOUNTING ESTIMATES (continued)

6 The accounting treatment of business combinations involving enterprises under common control and business combinations not involving enterprises under common control (continued)

(2) Business combinations not involving enterprises under common control and goodwill

A business combination involving entities not under common control is a business combination in which all of the combining entities are not ultimately controlled by the same party or parties both before and after the business combination.

The cost of combination is the aggregate of fair values of the assets given, liabilities incurred or assumed, and equity instruments issued by the acquirer in exchange for control of the acquiree. The intermediary expenses incurred by the acquirer in respect of auditing, legal services, valuation and consultancy services, etc. and other associated administrative expenses attributable to the business combination are recognised in profit or loss when they are incurred.

The acquiree's identifiable assets, liabilities and contingent liabilities acquired by the acquirer in a business combination involving enterprises not under common control shall be measured at fair value at the date of acquisition.

Where the cost of combination exceeds the acquirer's interest in the fair value of the acquiree's identifiable net assets, the difference is treated as an asset and recognised as goodwill, which is measured at cost on initial recognition. Where the cost of combination is less than the acquirer's interest in the fair value of the acquiree's identifiable net assets, the acquirer firstly reassesses the measurement of the fair values of the acquiree's identifiable assets, liabilities and contingent liabilities and measurement of the cost of combination. If after that reassessment, the cost of combination is still less than the acquirer's interest in the fair value of the acquiree's identifiable net assets, the acquirer recognises the remaining difference immediately in profit or loss for the current year.

The goodwill arising on a business combination should be separately disclosed in the consolidated financial statement and measured by the amount of costs deducted by the accumulative provision for impairment.



For the year ended 31 December 2023

V. SIGNIFICANT ACCOUNTING POLICIES AND ACCOUNTING ESTIMATES (continued)

7 Criteria of control and basis for preparation of consolidated financial statements

The scope of consolidation in the consolidated financial statements is determined on the basis of control. Control is achieved when the company has power over the investee; is exposed or has rights to variable returns from its involvement with the investee, and has the ability to use its power to affect its returns. A subsidiary is an enterprise that is controlled by the Company. The financial positions, operating results, and cash flow of subsidiaries are included in consolidated financial statement from acquisition date to termination date of control.

For subsidiaries acquired through a business combination involving enterprises under common control, they will be fully consolidated into consolidated financial statements from the date on which subsidiary was ultimately under common control by the same party or parties. Their operating results and cash flows from the beginning of the earliest reporting period are included in the consolidated income statement and consolidated statement of cash flows appropriately.

For a subsidiary acquired through a business combination involving enterprises not under common control, the acquired subsidiaries are consolidated in consolidated financial statement on the basis of fair value of identifiable assets and liabilities recognised on the date of acquisition.

The significant accounting policies and accounting periods adopted by the subsidiaries are determined based on the uniform accounting policies and accounting periods set out by the Company.

All significant intra-group balances and transactions are eliminated on consolidation.

The portion of subsidiaries' equity, profits or losses and comprehensive income that is attribute to their non-controlling shareholders is separately presented under "shareholders' equity" in the consolidated balance sheet, and "net profit" and "total comprehensive income" in the consolidated income statement.

When the amount of loss for the period attributable to the non-controlling shareholders of a subsidiary exceeds the non-controlling shareholders' portion of the opening balance of shareholders' equity of the subsidiary, the excess amount is still allocated against non-controlling interests.



For the year ended 31 December 2023

V. SIGNIFICANT ACCOUNTING POLICIES AND ACCOUNTING ESTIMATES (continued)

7 Criteria of control and basis for preparation of consolidated financial statements (continued)

Acquisition of non-controlling interests or disposal of interest in a subsidiary that does not result in the loss of control over the subsidiary is accounted for as equity transactions. The carrying amounts of the Company's interests and non-controlling interests are adjusted to reflect the changes in their relative interests in the subsidiary. The difference between the amount by which the non-controlling interests are adjusted and the fair value of the consideration paid or received is adjusted to capital reserve under shareholders' equity. If the capital reserve is not sufficient to absorb the difference, the excess is adjusted against retained earnings.

When the Group loses control over a subsidiary due to disposal of certain equity interest or other reasons, any retained interest is re-measured at its fair value at the date when control is lost. The difference between (i) the aggregate of the consideration received on disposal and the fair value of any retained interest and (ii) the share of the former subsidiary's net assets cumulatively calculated from the acquisition date according to the original proportion of ownership interest is recognized as investment income in the period in which control is lost, and offset goodwill simultaneously. Other comprehensive income associated with investment in the former subsidiary is reclassified to investment income in the period in which control is lost.

8 Classification of joint arrangements and accounting methods for joint management

The joint arrangement includes joint operations and joint ventures. The classification is determined by considering the structure, legal form and contract terms of the arrangement according to the rights and obligations of the joint party in the joint arrangement. Joint operation refers to whereby the parties that have joint control of the arrangement have rights to the assets, and obligations for the liabilities, relating to the arrangement. A joint venture is a joint venture arrangement whereby the parties that have joint control of the arrangement have rights to the net assets of the joint arrangement.

The Group's joint arrangements are joint ventures, which are accounted for using the equity method, and are set out in Note V.14.

9 Recognition criteria of cash and cash equivalent

Cash equivalents are the Group's short-term (it generally expires within three months from the date of purchase), highly liquid investments that are readily convertible to known amounts of cash and which are subject to an insignificant risk of changes in value.



For the year ended 31 December 2023

V. SIGNIFICANT ACCOUNTING POLICIES AND ACCOUNTING ESTIMATES (continued)

10 Translation of transactions and financial statements denominated in foreign currencies

For foreign currency transactions, the Group translates the amount of foreign currency into RMB.

Foreign currency transactions are initially recorded using the functional currency spot exchange rate at the date of the transactions. At the balance sheet date, foreign currency monetary items are translated into RMB using the spot exchange rate at the balance sheet date. Exchange differences arising from the differences between the spot exchange rates prevailing at the balance sheet date and those on initial recognition or at the previous balance sheet date are recognised in profit or loss for the period, except that (i) exchange differences related to a specific-purpose borrowing denominated in foreign currency that qualify for capitalisation are capitalised as part of the cost of the qualifying asset during the capitalisation period; (ii) exchange differences arising from changes in the carrying amounts (other than the amortised cost) of monetary items measured at fair value through other comprehensive income are recognised as other comprehensive income.

Foreign currency non-monetary items measured at historical cost are translated into the amounts in functional currencies at the spot exchange rates at the transaction dates. Foreign currency nonmonetary items measured at fair value are re-translated at the spot exchange rate on the date the fair value is determined. Difference between the re-translated functional currency amount and the original functional currency amount is treated as changes in fair value (including changes of exchange rate) and is recognised in profit and loss or as other comprehensive income.

For the purpose of preparing the consolidated financial statements, financial statements of a foreign operation are translated from the foreign currency into RMB using the following method: all the assets and liability items in the balance sheet are translated using the spot exchange rates at the balance sheet date, shareholders' equity items except of "retained earnings" are translated at the spot exchange rates at the date on which such items arose; income and expense items in the income statement are translated at the average exchange rates during the period in which the transaction occurs. Translation differences of financial statements denominated in foreign currencies arising hereby are recognised as other comprehensive income. When a foreign operation is disposed of, other comprehensive income associated with such foreign operation is transferred to profit or loss for the period in which it is disposed of. In case of a disposal or other reason that leads to the reduction of the proportion of foreign operation interests held but does not result in the Group losing control of a foreign operation, the proportionate share of accumulated exchange differences arising on translation of financial statements are re-attributed to non-controlling interests and are not recognised in profit and loss. For partial disposals of equity interests in foreign operations which are associates or joint ventures, the proportionate share of the accumulated exchange differences arising on translation of financial statements of foreign operations is reclassified to profit or loss.

Foreign currency cash flows and the cash flows of foreign subsidiaries are translated using the average exchange rate for the year during which the cash flows occur. The effect of exchange rate changes on cash and cash equivalents is regarded as a reconciling item and presented separately in the cash flow statement as effect of foreign exchange rate changes on cash and cash equivalents.



For the year ended 31 December 2023

V. SIGNIFICANT ACCOUNTING POLICIES AND ACCOUNTING ESTIMATES (continued)

11 Financial Instruments

Financial instruments include cash at bank and on hand, investments in debt and equity securities other than those classified as long-term equity investments (see Note V.14), receivables, payables, loans and borrowings, debentures payable and share capital.

(1) Recognition and initial measurement of financial assets and financial liabilities

A financial asset or financial liability is recognised in the balance sheet when the Group becomes a party to the contractual provisions of a financial instrument.

A financial asset or financial liability is measured initially at fair value. For financial assets and financial liabilities measured at fair value through profit or loss, any related directly attributable transaction costs are charged to profit or loss; for other categories of financial assets and financial liabilities, any related directly attributable transaction costs are included in their initial costs. Accounts receivables that do not have a significant financing component or do not account for the significant financing component in one-year-or-less contracts under the practical expedient are initially measured at the transaction price in accordance with Note V.25.

(2) Classification and subsequent measurement of financial assets

(a) Classification of financial assets

The classification of financial assets is generally based on the business model under which a financial asset is managed and its contractual cash flow characteristics. On initial recognition, a financial asset is classified as measured at amortised cost, at fair value through other comprehensive income ("FVOCI"), or at fair value through profit or loss ("FVTPL").

Financial assets are not reclassified subsequent to their initial recognition unless the Group changes its business model for managing financial assets, in which case all affected financial assets are reclassified on the first day of the first reporting period following the change in the business model.

A financial asset is measured at amortised cost if it meets both of the following conditions and is not designated as at FVTPL:

- it is held under a business model whose objective is to hold assets to collect contractual cash flows; and
- its contractual terms give rise on specified dates to cash flows that are solely payments of principal and interest on the principal amount outstanding.



For the year ended 31 December 2023

V. SIGNIFICANT ACCOUNTING POLICIES AND ACCOUNTING ESTIMATES (continued)

11 Financial Instruments (continued)

(2) Classification and subsequent measurement of financial assets (continued)

(a) Classification of financial assets (continued)

A financial asset is measured at FVOCI if it meets both of the following conditions and is not designated as at FVTPL:

- it is held under a business model whose objective is achieved by both collecting contractual cash flows and selling financial assets; and
- its contractual terms give rise on specified dates to cash flows that are solely payments of principal and interest on the principal amount outstanding.

On initial recognition of an equity investment that is not held for trading, the Group may irrevocably elect to present subsequent changes in the investment's fair value in other comprehensive income. This election is made on an investment-by-investment basis, and the instrument meets the definition of equity from the perspective of the issuer.

All financial assets not classified as measured at amortised cost or FVOCI as described above are measured at FVTPL. On initial recognition, the Group may irrevocably designate a financial asset that otherwise meets the requirements to be measured at amortised cost or at FVOCI as at FVTPL if doing so eliminates or significantly reduces an accounting mismatch that would otherwise arise.

The business model refers to how the Group manages its financial assets in order to generate cash flows. That is, the Group's business model determines whether cash flows will result from collecting contractual cash flows, selling financial assets or both. The Group determines the business model for managing the financial assets according to the facts and based on the specific business objective for managing the financial assets determined by the Group's key management personnel.

In assessing whether the contractual cash flows are solely payments of principal and interest, the Group considers the contractual terms of the instrument. For the purposes of this assessment, 'principal' is defined as the fair value of the financial asset on initial recognition. 'Interest' is defined as consideration for the time value of money and for the credit risk associated with the principal amount outstanding during a particular period of time and for other basic lending risks and costs, as well as a profit margin. The Group also assesses whether the financial asset contains a contractual term that could change the timing or amount of contractual cash flows such that it would not meet this condition.



For the year ended 31 December 2023

V. SIGNIFICANT ACCOUNTING POLICIES AND ACCOUNTING ESTIMATES (continued)

11 Financial Instruments (continued)

(2) Classification and subsequent measurement of financial assets (continued)

(b) Subsequent measurement of financial assets

Financial assets at FVTPL

These financial assets are subsequently measured at fair value. Net gains and losses, including any interest or dividend income, are recognised in profit or loss unless the financial assets are part of a hedging relationship.

Financial assets at amortised cost

These assets are subsequently measured at amortised cost using the effective interest method. A gain or loss on a financial asset that is measured at amortised cost and that is not part of a hedging relationship should be recognised in profit or loss when the financial asset is derecognised, reclassified, amortised under the effective interest method or when an impairment gain or loss is recognised.

Debt investments at FVOCI

These assets are subsequently measured at fair value. Interest income calculated using the effective interest method, and impairment and foreign exchange gains and losses are recognised in profit or loss. Other net gains and losses are recognised in other comprehensive income. On derecognition, gains and losses accumulated in other comprehensive income are reclassified to profit or loss.

Equity investments at FVOCI

These assets are subsequently measured at fair value. Dividends are recognised as income in profit or loss. Other net gains and losses are recognised in other comprehensive income. On derecognition, gains and losses accumulated in other comprehensive income are reclassified to retained earnings.



For the year ended 31 December 2023

V. SIGNIFICANT ACCOUNTING POLICIES AND ACCOUNTING ESTIMATES (continued)

11 Financial Instruments (continued)

(3) Classification and subsequent measurement of financial liabilities

Financial liabilities are classified as measured at FVTPL or as financial liabilities measured at amortised cost.

Financial liabilities at FVTPL

A financial liability is classified as at FVTPL if it is classified as held-for-trading (including derivative financial liabilities) or if it is designated as such on initial recognition.

Financial liabilities at FVTPL are subsequently measured at fair value; and net gains and losses, including any interest expense, are recognised in profit or loss, unless the financial liabilities are part of a hedging relationship.

Financial liabilities at amortised cost

These financial liabilities are subsequently measured at amortised cost using the effective interest method.

(4) Offsetting

Financial assets and financial liabilities are generally presented separately in the balance sheet, and are not offset. However, a financial asset and a financial liability are offset and the net amount is presented in the balance sheet when both of the following conditions are satisfied:

- The Group currently has a legally enforceable right to set off the recognised amounts;
- The Group intends either to settle on a net basis, or to realise the financial asset and settle the financial liability simultaneously.

(5) Derecognition of financial assets and financial liabilities

A financial asset is derecognised when one of the following conditions is met:

- the Group's contractual rights to the cash flows from the financial asset expire;
- the financial asset has been transferred and the Group transfers substantially all of the risks and rewards of ownership of the financial asset; or
- the financial asset has been transferred; and although the Group neither transfers nor retains substantially all of the risks and rewards of ownership of the financial asset, it does not retain control over the transferred asset.



For the year ended 31 December 2023

V. SIGNIFICANT ACCOUNTING POLICIES AND ACCOUNTING ESTIMATES (continued)

11 Financial Instruments (continued)

(5) Derecognition of financial assets and financial liabilities (continued)

Where a transfer of a financial asset in its entirety meets the criteria for derecognition, the difference between the two amounts below is recognised in profit or loss:

- the carrying amount of the financial asset transferred measured at the date of derecognition;
- the sum of the consideration received from the transfer and, when the transferred financial asset is a debt investment at FVOCI, any cumulative gain or loss that has been recognised directly in other comprehensive income for the financial asset derecognised.

The Group derecognises a financial liability (or part of it) only when its contractual obligation (or part of it) is extinguished.

(6) Impairment

The Group recognises loss allowances for expected credit loss (ECL) on:

- financial assets measured at amortised cost;
- contract assets; and
- lease receivables.

Financial assets measured at fair value, including debt investments or equity securities at FVTPL, equity securities designated at FVOCI and derivative financial assets, are not subject to the ECL assessment.

Measurement of ECLs

ECLs are a probability-weighted estimate of credit losses. Credit losses are measured as the present value of all cash shortfalls (i.e. the difference between the cash flows due to the Group in accordance with the contract and the cash flows that the Group expects to receive).

The maximum period considered when estimating ECLs is the maximum contractual period (including extension options) over which the Group is exposed to credit risk.

Lifetime ECLs are the ECLs that result from all possible default events over the expected life of a financial instrument.

12-month ECLs are the portion of ECLs that result from default events that are possible within the 12 months after the balance sheet date (or a shorter period if the expected life of the instrument is less than 12 months).



For the year ended 31 December 2023

V. SIGNIFICANT ACCOUNTING POLICIES AND ACCOUNTING ESTIMATES (continued)

11 Financial Instruments (continued)

(6) Impairment (continued)

Measurement of ECLs (continued)

Loss allowances for bills receivable, accounts receivable, receivables under financing and contract assets arising from oridinary business activities such as sale of goods and provision of services, as well as lease receivables arising from lease transactions are always measured at an amount equal to lifetime ECLs. ECLs on these financial assets are estimated using a provision matrix based on the Group's historical credit loss experience, adjusted for factors that are specific to the debtors and an assessment of both the current and forecast general economic conditions at the balance sheet date.

Except for bills receivable, accounts receivable, receivables under financing, contract assets, and lease receivables, the Group measures loss allowances at an amount equal to 12-month ECLs for the following financial instruments, and at an amount equal to lifetime ECLs for all other financial instruments:

- Financial instruments that have been determined to have low credit risk at the balance sheet date;
- Financial instruments for which credit risk has not increased significantly since initial recognition.

Provisions for bad and doubtful debts arising from receivables

(a) Categories of groups for collective assessment based on credit risk characteristics and basis for determination

Bills receivable	Based on the different credit risk characteristics of acceptors, the Group classifies bills receivable into two groups: bank acceptance bills and commercial acceptance bills.
Accounts receivable	According to the different credit risk characteristics of customers, the Group divides accounts receivable into three portfolios: central enterprise customer portfolio, local government/local state-owned enterprise customer portfolio and other customer portfolios.
Other receivables	Based on the nature of receivables and the credit risk characteristics of different counterparties, the Group classifies other receivables into 3 groups, specifically: the group of current accounts receivable and prepaid expenses, the group of deposit receivable and the group of others.
Contract assets	According to the different credit risk characteristics of customers, the Group divides accounts receivable into three portfolios: central enterprise customer

and other customer portfolios.

portfolio, local government/local state-owned enterprise customer portfolio



For the year ended 31 December 2023

V. SIGNIFICANT ACCOUNTING POLICIES AND ACCOUNTING ESTIMATES (continued)

11 Financial Instruments (continued)

(6) Impairment (continued)

Provisions for bad and doubtful debts arising from receivables (continued)

(b) Criteria for individual assessment

Bills receivable, accounts receivable, other receivables, and contract assets are usually assessed collectively as a group based on credit risk characteristics to make provisions. When a counterparty is significantly different from other counterparties in the group in terms of credit risk characteristics, or if there has been a significant change in its credit risk characteristics, the individual approach is adopted for receivables due from this counterparty.

Financial instruments that have low credit risk

The credit risk on a financial instrument is considered low if the financial instrument has a low risk of default, the borrower has a strong capacity to meet its contractual cash flow obligations in the near term, and adverse changes in economic and business conditions in the longer term may, but will not necessarily, reduce the ability of the borrower to fulfil its contractual cash flow obligations.

Significant increases in credit risk

In assessing whether the credit risk of a financial instrument has increased significantly since initial recognition, the Group compares the risk of default occurring on the financial instrument assessed at the balance sheet date with that assessed at the date of initial recognition.

When determining whether the credit risk of a financial asset has increased significantly since initial recognition, the Group considers reasonable and supportable information that is relevant and available without undue cost or effort, including forward-looking information. In particular, the following information is taken into account:

- failure to make payments of principal or interest on their contractual due dates;
- an actual or expected significant deterioration in a financial instrument's external or internal credit rating (if available);
- an actual or expected significant deterioration in the operating results of the debtor; and
- existing or forecast changes in the technological, market, economic or legal environment that have a significant adverse effect on the debtor's ability to meet its obligation to the Group.

Depending on the nature of the financial instruments, the assessment of a significant increase in credit risk is performed on either an individual basis or a collective basis. When the assessment is performed on a collective basis, the financial instruments are grouped based on shared credit risk characteristics, such as past due status and credit risk ratings.



For the year ended 31 December 2023

V. SIGNIFICANT ACCOUNTING POLICIES AND ACCOUNTING ESTIMATES (continued)

11 Financial Instruments (continued)

(6) Impairment (continued)

Credit-impaired financial assets

At each balance sheet date, the Group assesses whether financial assets carried at amortised cost and debt investments at FVOCI are credit-impaired. A financial asset is 'credit-impaired' when one or more events that have a detrimental impact on the estimated future cash flows of the financial asset have occurred. Evidence that a financial asset is credit-impaired includes the following observable data:

- significant financial difficulties of the issuer or debtor;
- a breach of contract, such as a default or delinquency in interest or principal payments;
- for economic or contractual reasons relating to the debtor's financial difficulties, the Group having granted to the debtor a concession that it would not otherwise consider;
- it is probable that the debtor will enter bankruptcy or other financial reorganisation; or
- the disappearance of an active market for the financial asset because of financial difficulties of the issuer or debtor.

Presentation of allowance for ECL

ECLs are remeasured at each balance sheet date to reflect changes in the financial instrument's credit risk since initial recognition. Any change in the ECL amount is recognised as an impairment gain or loss in profit or loss. Loss allowances for financial assets measured at amortised cost are deducted from the gross carrying amount of the assets. For debt investments that are measured at FVOCI, the loss allowance is recognised in other comprehensive income and not deducted from the carrying amount of the assets.

Write-off

The gross carrying amount of a financial asset is written off (either partially or in full) to the extent that there is no realistic prospect of recovery. A write-off constitutes a derecognition event. This generally occurs when the Group determines that the debtor does not have assets or sources of income that could generate sufficient cash flows to repay the amounts subject to the write-off. However, financial assets that are written off could still be subject to enforcement activities in order to comply with the Group's procedures for recovery of amounts due.

Subsequent recoveries of an asset that was previously written off are recognised as a reversal of impairment in profit or loss in the period in which the recovery occurs.



For the year ended 31 December 2023

V. SIGNIFICANT ACCOUNTING POLICIES AND ACCOUNTING ESTIMATES (continued)

11 Financial Instruments (continued)

(7) Equity instruments

The consideration received from the issuance of equity instruments net of transaction costs is recognised in shareholders' equity. Consideration and transaction costs paid by the Company for repurchasing self-issued equity instruments are deducted from shareholders' equity.

When the Company repurchases its own shares, those shares are treated as treasury shares. The entire repurchase expenditure is recorded as the cost of the treasury shares in the reference register. Treasury shares are excluded from profit distributions and are presented as a deduction from shareholders' equity on the balance sheet.

When treasury shares are cancelled, the share capital should be reduced to the extent of the total par value of the treasury shares cancelled. Where the cost of the treasury shares cancelled exceeds the total par value, the excess is deducted from capital reserve (share premium), surplus reserve and retained earnings sequentially. If the cost of treasury shares cancelled is less than the total par value, the difference is credited to the capital reserve (share premium).

When treasury shares are disposed of, any excess of proceeds above cost is recognised in capital reserve (share premium); otherwise, the shortfall is deducted against capital reserve (share premium), surplus reserve and retained earnings sequentially.

(8) Convertible instruments

Convertible instruments containing an equity component

Convertible instruments issued by the Group that can be converted to equity instruments of the Group, where a fixed number of equity instruments is issued in exchange for a fixed amount of consideration at the time of conversion, are accounted for as compound financial instruments containing both liability and equity components.

The initial carrying amount of a compound financial instrument is allocated to its equity and liability components. The Group first determines the fair value of the liability component which includes the fair value of any embedded derivatives other than the equity component. The amount allocated to the equity component is the residual amount after deducting the fair value of the liability component from the fair value of the entire compound instrument. Transaction costs that relate to the issue of a compound financial instrument are allocated to the liability and equity components of the instrument in proportion to the allocation of proceeds.

Subsequent to initial recognition, the liability component is measured at amortised cost using the effective interest method, unless it is designated upon recognition as measured at fair value through profit or loss. The equity component is not re-measured.



For the year ended 31 December 2023

V. SIGNIFICANT ACCOUNTING POLICIES AND ACCOUNTING ESTIMATES (continued)

11 Financial Instruments (continued)

(8) Convertible instruments (continued)

Convertible instruments containing an equity component (continued)

If the convertible instrument is converted, the liability component is transferred to equity and the equity component remains as equity, both of which are transferred to the relevant captions in equity. If the convertible instrument is redeemed, the consideration paid for the redemption and the transaction costs that relate to the redemption are allocated to the liability and equity components. The method used to allocate the consideration and transaction costs is consistent with that used for the issue of the convertible instrument. After allocating the consideration and transaction costs, the relevant difference between the allocated amount and carrying amount of the liability component is recognised in profit and loss, and the relevant difference between the allocated amount and carrying amount of the equity component is directly recognised in equity.

Other convertible instruments not containing an equity component

For other convertible instruments issued by the Group which do not contain an equity component, at initial recognition, the derivative component is measured at fair value, and the remainder of proceeds is recognised as the host liability component.

The derivative component is subsequently measured at fair value through profit or loss. The host liability component is subsequently carried at amortised cost using the effective interest method.

Upon conversion, the carrying amounts of the derivative and host liability components are transferred to the relevant captions in equity. If the instrument is redeemed, any difference between the redemption amount paid and the carrying amounts of both components is recognised in profit or loss.

(9) Preference shares and perpetual bonds

At initial recognition, preference shares and perpetual bonds issued by the Group or their components are classified as financial assets, financial liabilities or equity instruments based on their contractual terms and economic substance with reference to the definition of financial assets, financial liabilities and equity instruments.

Preference shares and perpetual bonds issued by the Group that should be classified as equity instruments are recognised in equity based on the actual proceeds received. Any distribution of dividends or interests during the instruments' duration is treated as profit appropriation. When the preference shares and perpetual bonds are redeemed according to the contractual terms, the redemption amount is recognised as a deduction from equity.



For the year ended 31 December 2023

V. SIGNIFICANT ACCOUNTING POLICIES AND ACCOUNTING ESTIMATES (continued)

12 Inventories

(1) Categories

Inventories include raw materials, work in progress, finished goods, commissioned processing materials and turnover materials, etc.

Inventories are initially measured at cost. Cost of inventories include purchase costs, processing cost and other costs.

(2) Measurement method of cost of inventories

The actual costs of inventories are determined on specific identification, first-in, first-out, or weighted average methods depending on business types.

(3) Inventory count system

The perpetual inventory system is maintained for stock system.

(4) Amortisation method for law-value consumables and packaging materials.

Reusable materials include low cost and short-lived consumables, packaging materials, etc., which are amortised using either one-off amortisation method or multiple-stage amortisation method.

(5) Criteria and method for provision for obsolete inventories.

At the balance sheet date, inventories are measured at the lower of cost and net realisable value. If the cost of inventories is higher than the net realisable value, a provision for decline in value of inventories is recognised in profit or loss. If factors that previously resulted in the provision for decline in value of inventories no longer exist, the amount of the write-down is reversed. The reversal is limited to the amount originally provided for the provision for the decline in value of inventories, and is recognised in profit or loss of the current period.

Net realisable value is the estimated selling price in the ordinary course of business less the estimated costs of completion, the estimated costs necessary to make the sale and relevant taxes. Net realisable value is determined on the basis of clear evidence obtained, and takes into consideration the purposes of holding inventories and effect of post balance sheet events.

For inventories that relate to a product series that is produced and marketed in the same geographical area, have the same or similar uses or purposes, and cannot be practicably evaluated separately from other items, provision for decline in value of inventories can be determined on an aggregate basis. Provision for decline in value of other inventories is made based on the excess of cost of inventory over its net realisable value on an item-by-item basis.



For the year ended 31 December 2023

V. SIGNIFICANT ACCOUNTING POLICIES AND ACCOUNTING ESTIMATES (continued)

13 Assets held for sale and discontinued operations

(1) Recognition criteria and accounting treatment methods of non-current assets or disposal groups classified as held for sales.

Non-current assets and disposal groups are classified as held for sale category when the Group recovers the carrying amount through a sale (including an exchange of nonmonetary assets that has commercial substance) rather than continuing use.

Non-current assets or disposal groups classified as held for sale are required to satisfy both of the following conditions: (1) the asset or disposal group is available for immediate sale in its present condition subject only to terms that are usual and customary for sales of such asset or disposal group; (2) the sale is highly probable, i.e. the Group has made a resolution about selling plan and obtained a confirmed purchase commitment and the sale is expected to be completed within one year.

The Group measures the non-current assets or disposal groups classified as held for sale at the lower of their carrying amount and fair value less costs to sell. Where the carrying amount is higher than the net amount of fair value less costs to sell, carrying amount should be reduced to the net amount of fair value less costs to sell, and such reduction is recognised in impairment loss of assets and included in profit or loss for the period. Meanwhile, provision for impairment of held-for-sale assets are made. When there is increase in the net amount of fair value of assets classified as held for sale less costs to sell at the balance sheet date, the original deduction should be reversed in impairment loss of assets recognised after the classification of held-for-sale category, and the reverse amount is included in profit or loss for the period.

Non-current assets classified as held-for-sale or disposal groups are not depreciated or amortised, interest and other costs of liabilities of disposal group classified as held for sale continue to be recognised.

(2) Recognition criteria and presentation method of discontinued operations

The Group classifies a separate component as a discontinued operation either upon disposal of the operation or when the operation meets the criteria to be classified as held for sale if it is separately identifiable and satisfies one of the following conditions:

- It represents a separate major line of business or a separate geographical area of operations;
- It is part of a single co-ordinated plan to dispose of a separate major line of business or a separate geographical area of operations;
- It is a subsidiary acquired exclusively with a view to resale.

Where an operation is classified as discontinued in the current period, profit or loss from continuing operations and profit or loss from discontinued operations are separately presented in the income statement for the current period. Profit or loss from continuing operation in the comparative income statement is re-presented as if the operation had been discontinued from the start of the comparative year.



For the year ended 31 December 2023

V. SIGNIFICANT ACCOUNTING POLICIES AND ACCOUNTING ESTIMATES (continued)

14 Long-term equity investments

(1) Judgment criteria for joint control and significant influence

Control is achieved when the investor has power over the investee; is exposed, or has rights, to variable returns from its involvement with the investee; and has the ability to use its power to affect its returns. Joint control is the contractually agreed sharing of control over an economic activity, and exists only when the strategic financial and operating policy decisions relating to the activity require the unanimous consent of the parties sharing control. Significant influence is the power to participate in the financial and operating policy decisions of the investee but is not control or joint control over those policies. When determining whether an investing enterprise is able to exercise control or significant influence over an investee, the effect of potential voting rights of the investee (for example, warrants and convertible debts) held by the investing enterprises or other parties that are currently exercisable or convertible shall be considered.

(2) Determination of investment cost

For a long-term equity investment acquired through a business combination involving enterprises under common control, the investment cost of the long-term equity investment is the share of the carrying amount of the shareholders' equity of the acquiree attributable to the ultimate controlling party at the date of combination. For a long-term equity investment acquired through business combination not involving enterprises under common control, the investment cost of the long-term equity investment is the cost of acquisition. For a business combination not involving enterprises under common control achieved in stages that involves multiple exchange transactions, the initial investment cost is carried at the aggregate of the carrying amount of the acquirer's previously held equity interest in the acquiree and the new investment cost incurred on the acquisition date. Except for long-term equity investment acquired through a business combination, other equity investment is initially measured at cost.

The expenses incurred by the acquirer in respect of auditing, legal services, valuation and consultancy services and other related administrative expenses attributable to the business combination are charged in profit or loss in the period in which they are incurred.

(3) Subsequent measurement and recognition of profit or loss

(a) Long-term equity investment measured under the cost method

The Company's financial statements measured the long-term equity investments of subsidiaries under the cost method. A subsidiary is the investee controlled by the Group.

Under the cost method, a long-term equity investment initial recognised at cost. Except for cash dividends or profits already declared but not yet paid that are included in the price or consideration actually paid upon acquisition of the long-term equity investment, investment income is recognised in the period in accordance with the attributable share of cash dividends or profit distributions declared by the investee.



For the year ended 31 December 2023

V. SIGNIFICANT ACCOUNTING POLICIES AND ACCOUNTING ESTIMATES (continued)

14 Long-term equity investments (continued)

(3) Subsequent measurement and recognition of profit or loss (continued)

(b) Long-term equity investment measured under the equity method

The Group measured investments in associates and joint ventures under the equity method. An associate is an entity over which the Group has significant influence, and a joint venture is an entity over which the Group has joint control along with other investors.

Under the equity method, where the initial investment cost of a long-term equity investment exceeds the Group's share of the fair value of the investee's identifiable net assets at the time of acquisition, no adjustment is made to the initial investment cost. Where the initial investment cost is less than the Group's share of the fair value of the investee's identifiable net assets at the time of acquisition, the difference is recognised in profit or loss for the period, and the cost of the long-term equity investment is adjusted accordingly.

Under the equity method, the Group recognises its share of the net profit or loss and other comprehensive income of the investee for the period as investment income or loss and other comprehensive income for the period. The Group recognises its share of the investee's net profit or loss based on the fair value of the investee's individual separately identifiable assets, etc. at the acquisition date after making appropriate adjustments to be confirmed with the Group's accounting policies and accounting period. Unrealised profits or losses resulting from the Group's transactions with its associates and joint ventures shall be eliminated when recognized investment income or loss to the extent that those attributable to the Group's equity interest. However, unrealised profits or losses resulting from the Group's transactions with its associates and joint ventures are recognised as investment income or loss to the extent that those attributable to the Group's equity interest are eliminated if the trading assets do not form a business. Unrealised losses are resulted from the Group's transactions with its associates and joint ventures, the impairment losses on the transferred assets are not eliminated. Changes in other equity of the investee other than net profit or loss, other comprehensive income and profit distribution shall be included in capital reserve, with the carrying amount of long-term equity investment correspondingly adjusted.

The Group discontinues recognising its share of net losses of the investee after the carrying amount of the longterm equity investment together with any long-term interests that in substance form part of its net investment in the investee is reduced to zero. If the Group has incurred obligations to assume additional losses of the investee, a provision is recognised according to the expected obligation, and recorded as investment loss for the period. Where net profits are subsequently realised by the investee, the Group resumes recognising its share of those profits only after its share of the profits exceeds the share of losses previously not recognised.



For the year ended 31 December 2023

V. SIGNIFICANT ACCOUNTING POLICIES AND ACCOUNTING ESTIMATES (continued)

14 Long-term equity investments (continued)

(3) Subsequent measurement and recognition of profit or loss (continued)

(c) Disposal of long-term equity investments

On disposal of a long-term equity investment, the difference between the proceeds actually received and receivable and the carrying amount is recognised in profit or loss for the period. For long-term equity investment measured under the equity method, the portion of other comprehensive income recognized before the Group had controlled over the investee under equity method or the financial assets recognition and measurement standard should be treated referring to the same fundamental of disposing related assets and liabilities.

(d) Methods of impairment assessment approach and provision for impairment are set out in Note V. 20.

15 Investment properties

The properties held by the Group for the purpose of earning rentals or for capital appreciation or for both purposes are categorised to investment property. The Group measures investment property under cost model, namely, investment properties are presented in balance sheet by cost deducting accumulated depreciation, amortisation and impairment loss. The investment properties are depreciated over its useful life by straight-line method after deducting estimated net residual value. The useful life, residual value rate and annual depreciation rate for various investment properties are as follows:

		Residual value rate	Annual depreciation
Item	Useful life (years)	(%) rate (%)	
Buildings	20-50	3-5	1.90-4.85
Land use rights	50	_	2.00

If the Group has conclusive evidence that the purpose for holding properties has changed and if one of the following conditions is met, the investment properties shall be converted into other assets, or other assets shall be converted into investment properties:

- The purpose for holding the property is changed to self-use;
- The self-use land use rights are stopped self-using, and changed to held for earning rentals or capital appreciation;
- Self-use buildings stopped self-using, and changed to for renting.

Under the cost model, the carrying amounts of the buildings remain unchanged before and after the purpose change.

Methods of impairment assessment and provision for impairment are set out in Note V. 20.



For the year ended 31 December 2023

V. SIGNIFICANT ACCOUNTING POLICIES AND ACCOUNTING ESTIMATES (continued)

16 Fixed assets

(1) Recognition criteria

Fixed assets are tangible assets that are held for use in the production or supply of goods or services, for rental to others, or for administrative purposes, and have useful lives of more than one accounting year.

The initial cost of purchased fixed assets includes purchase cost, relevant taxes and expenses attributable to the asset incurred before it reaches ready-to-use condition. The initial cost of self-constructed fixed assets is recognised in accordance with Note V. 17. The components of fixed assets, which have various useful life or contribute economic benefits to the Group in different ways, or at different depreciation rate or via different depreciation methods, will be recognised as individual fixed assets by the Group. The subsequent expenditure of fixed assets (including amount paid for replacing certain component of fixed assets), is recognised into cost of fixed assets if it qualifies recognition criteria. Meanwhile, the carrying amount of replaced component is deducted. The expense relating to routine maintenance of fixed assets is included in profit or loss when it is incurred. Fixed assets are presented on the balance sheet at cost less accumulated depreciation and impairment losses.

(2) Depreciation method

Category	Depreciation method	Depreciation period (year)	Residual value rate (%)	Annual depreciation rate (%)
Buildings	Straight-line method	10-50	3-5	1.90-9.70
Machinery and equipment	Straight-line method	3-28	3-5	3.39-32.33
Office equipment and other				
equipment	Straight-line method	5-12	3-5	7.92-19.40
Transportation vehicles	Straight-line method	5-15	3-5	6.33-19.40

If a fixed asset is upon disposal or no future economic benefits are expected to be generated from its use or disposal, the fixed asset is derecognised. When a fixed asset is sold, transferred, retired or damaged, the amount of any proceeds on disposal of the asset net of the carrying amount and related taxes is recognised in profit or loss for the period. The Group reviews the useful life and estimated net residual value of a fixed asset and the depreciation method applied at least once at the end of each fiscal year, and makes adjustments when necessary. The Group does not make depreciation for overseas land ownership, which has no residual value.

(3) Methods of impairment assessment and provision for impairment are set out in Note V. 20.



For the year ended 31 December 2023

V. SIGNIFICANT ACCOUNTING POLICIES AND ACCOUNTING ESTIMATES (continued)

17 Construction in progress

Construction in progress is measured at its actual costs. The actual costs include various construction expenditures during the construction period, borrowing costs capitalised before it is ready for intended use and other relevant costs.

Construction in progress is transferred to a fixed asset when it is ready for intended use. For purchased fixed assets, if the purchased fixed assets do not need to be installed, they can reach the expected serviceable status after the purchase acceptance; If the purchased fixed assets need to be installed, they will reach the intended serviceable condition after the installation and commissioning meet the design requirements or the standards specified in the contract. The self constructed fixed assets are transferred into fixed assets when the project is completed and reaches the expected serviceable condition.

For sale of products or by-products generated before a fixed asset reaches ready-to-use condition, the relevant income and cost shall be accounted for separately and included in the current profit and loss in accordance with the requirements of the Accounting Standards for Business Enterprises No. 14 – Revenue and the Accounting Standards for Business Enterprises No. 1 – Inventories.

Methods of impairment assessment and provision for impairment are set out in Note V. 20.

18 Borrowing Costs

Borrowing costs are interests and other costs incurred by the Group in connection with the borrowing of funds. Borrowing costs include interests, amortisation of discounts or premiums related to borrowings, ancillary costs incurred in connection with the arrangement of borrowings, and exchange differences arising from foreign currency borrowings.

The borrowing costs that are directly attributable to the construction or production of a qualifying asset are capitalised. The amounts of other borrowing costs incurred are recognised as an expense in the period in which they are incurred. Qualifying assets are assets that necessarily take a substantial period of time for construction or production to get ready for their intended use or sale.

The capitalisation of borrowing costs commences only when all of the following conditions are satisfied:

- · Expenditures for the asset have incurred; and
- Borrowing costs are being incurred; and
- Activities relating to the construction or production of the asset that are necessary to prepare the asset for its intended use or sale have commenced.

During the capitalisation period, the amount of interest to be capitalised for each accounting period shall be determined as follows:

Where funds are borrowed under a specific-purpose borrowing, the amount of interest to be capitalised is the actual interest expense incurred on that borrowing for the period less any bank interest earned from depositing the borrowed funds before being used on the asset or any investment income on the temporary investment of those funds;



For the year ended 31 December 2023

V. SIGNIFICANT ACCOUNTING POLICIES AND ACCOUNTING ESTIMATES (continued)

18 Borrowing Costs (continued)

Where funds are borrowed under general-purpose borrowings, the amount of interest to be capitalised on such
borrowings by applying a capitalisation rate to the weighted average of the excess of cumulative expenditures on the
asset over the amounts of specific-purpose borrowings. The capitalisation rate is the weighted average of the interest
rates applicable to the general-purpose borrowings.

Capitalisation of borrowing costs is suspended during periods in which the acquisition, construction or production of a qualifying asset is interrupted by activities other than those necessary to prepare the asset for its intended use or sale, when the interruption is for a continuous period of more than 3 months. Borrowing costs incurred during these periods are recognised as an expense of the current period until the acquisition, construction or production is resumed.

Capitalisation of borrowing costs ceases when the qualifying asset being acquired, constructed or produced becomes ready for its intended use or sale. Any borrowing costs incurred subsequently are recognised as an expense in the period in which they are incurred.

19 Intangible assets

(1) Valuation method, useful life and impairment test

A purchased intangible asset is measured initially at cost. An intangible asset acquired in the combination not involving enterprises under common control, it shall be separately recognised as an intangible asset at its fair value on the acquisition date.

The useful life of an intangible asset is determined according to the period over which it is expected to generate economic benefits for the Group. An intangible asset is regarded as having an indefinite useful life when there is no foreseeable limit period over which the asset is expected to generate economic benefits for the Group.

The useful lives of the intangible assets are as follows:

Item	Useful life	Basis for determination
Land use rights	50-70 years	Legal right of use
Proprietary technology and	3-25 years	The authorisation period agreed in the
technical know-how		contract or the period for which economic
		benefits are expected to be brought to the
		Group
Software use rights	2-10 years	The authorisation period agreed in the
		contract or the period for which economic
		benefits are expected to be brought to the
		Group
Customer relationship	7-15 years	The period for which economic benefits are expected to be brought to the Group
Backlogs and technical service	The period in which the services are	The period for rendering of services agreed in
preferential orders	rendered agreed in the contract	the contract



For the year ended 31 December 2023

V. SIGNIFICANT ACCOUNTING POLICIES AND ACCOUNTING ESTIMATES (continued)

19 Intangible assets (continued)

(1) Valuation method, useful life and impairment test (continued)

Land use rights acquired by the Group during the service period specified in the contract are accounted for as intangible assets. For buildings such as plants that are developed and constructed by the Group, the relevant land use rights and buildings are accounted for as intangible assets and fixed assets respectively. Payments for the land and buildings purchased are allocated between the land use rights and the buildings; if the payments cannot be reasonably allocated, all of the land use rights and buildings are accounted for as fixed assets.

An intangible asset with a finite useful life is amortised using the straight-line method over its useful life. For an intangible asset with a finite useful life, the Group reviews the useful life and the amortisation method at least at the end of each fiscal year and makes adjustment if necessary.

An intangible asset with an indefinite useful life is not amortised and its useful life is reviewed in each accounting period. If there is an evidence indicating that the useful life of the intangible asset is finite, it is accounted for using the above accounting policies applicable to intangible assets with finite useful lives.

(2) Collection scope of research and development expenditure and relvant accounting treatment methods

The Group classifies the expenditure on an internal research and development project into research expenditures and development expenditures.

Research expenditure is recognised as an expense in the period in which it is incurred.

Development expenditures which meet the criteria set out below shall capitalised, that is, it is technically feasible to complete the intangible asset so that it will be available for use or sale; the Group has the intention to complete the intangible asset and use or sell it; the Group can demonstrate the ways in which the intangible asset will generate economic benefits, including the evidence of the existence of a market for the output of the intangible asset or the intangible asset itself or, if it is to be used internally, the usefulness of the intangible asset need to be proved; the availability of adequate technical, financial and other resources to complete the development and the ability to use or sell the intangible asset; and the expenditure attributable to the intangible asset during its development phase can be reliably measured. Expenditure on the development phase that does not meet the above criteria is recognised in profit or loss for the period in which it is incurred. Research expenditure is recognised as an expense in the period in which it is incurred.

If the expenditures cannot be distinguished between the research phase and development phase, the Group recognises all of them in profit or loss for the period.

For sale of products or by-products generated during the research and development process, the relevant income and cost shall be accounted for separately and included in the current profit and loss in accordance with the requirements of the Accounting Standards for Business Enterprises No. 14 – Revenue and the Accounting Standards for Business Enterprises No. 1 – Inventories.

Methods of impairment assessment and provision for impairment are set out in Note V. 20.



For the year ended 31 December 2023

V. SIGNIFICANT ACCOUNTING POLICIES AND ACCOUNTING ESTIMATES (continued)

20 Impairment of long-term assets

The Group assesses at each balance sheet date whether there is any indication that long-term equity investment, fixed assets and construction in progress, investment properties, development expenditure, long-term deferred expenses and some other non-current assets under cost method, right-of-use assets and intangible assets with a finite useful life may be impaired. If there is any indication that such assets may be impaired, recoverable amounts are estimated for such assets. Intangible assets with indefinite useful life and intangible assets not yet available for use are tested for impairment annually, irrespective of whether there is any indication that the assets may be impaired.

Recoverable amount is estimated on the basis of individual asset. If it is not practical to estimate the recoverable amount of an individual asset, the recoverable amount of the asset group to which the asset belongs will be estimated. The recoverable amount of an asset is the higher of its fair value less disposal costs and the present value of the future cash flows expected to be derived from the asset.

If the recoverable amount of an asset or an asset group is less than its carrying amount, the deficit is accounted for as an impairment loss and is recognised in profit or loss for the period.

Goodwill is tested for impairment at least at each year end. When conduct impairment test for goodwill, it should be considered together with the related assets group(s), i.e., goodwill is reasonably allocated to the related assets group(s) or each of assets group(s) expected to benefit from the synergies of the combination. An impairment loss is recognised if the recoverable amount of the assets group or sets of assets groups (including goodwill) is less than its carrying amount. The impairment loss is firstly allocated to reduce the carrying amount of any goodwill allocated to such assets group or sets of assets groups, and then to the other assets of the group pro-rata on the basis of the carrying amount of each asset (other than goodwill) in the group.

Once the above impairment loss is recognised, it cannot be reversed in any subsequent accounting periods.

21 Long-term deferred expenses

Long-term deferred expenses are expenses incurred that should be amortised over the current and subsequent periods (amortisation period of more than one year). Long-term deferred expenses are amortised using the straight-line method over the expected periods in which benefits are derived.



For the year ended 31 December 2023

V. SIGNIFICANT ACCOUNTING POLICIES AND ACCOUNTING ESTIMATES (continued)

22 Employee benefits

Employee benefits are all forms of remuneration and compensation given by an entity in exchange for services rendered by employees or for the termination of employment and other remunerations. Employee benefits include short-term benefit, Retirement benefits, termination benefits and other long-term employee benefits. The benefits the Group provided to employees' spouse, children, dependent, and families of deceased employees and other beneficiaries also belong to employee benefits.

(1) Accounting for short-term employee benefits

During the accounting period in which the employees provide services, the Group's actual short-term remuneration is recognised as liabilities and included in the profits or losses of the current year or recognised as respective assets costs.

Regarding to the health insurance, industrial injury insurance, maternity insurance and other social insurances, housing fund and labour union expenditure and personnel education that the Group paid for employees, the Group should recognise corresponding employees benefits payable and include these expenses in the profits or losses of the current year or recognised as respective assets costs.

(2) Accounting for retirement benefits

Retirement benefits are classified into defined contribution plans and defined benefit plans.

In an accounting period in which an employee has rendered service to the Group, the amount payable calculated in accordance with the defined contribution plan is recognised as a liability and charged to profit or loss in the period, or included in cost of related assets.

For defined benefit plans, the independent actuary makes actuarial estimation to determine cost of benefits offered and attributable period by using projected unit credit method. Defined benefit costs are categorised as follows:

- (i) Service costs include current service cost, past service cost, as well as gains and losses on and settlements. Current service cost refers to the increase amount of present value of defined benefit obligation arising from service rendered in current year; past service cost refers to the change of present value of defined benefit obligation arising from modification of defined benefit plans;
- (ii) Net interest expense or income net of liabilities or assets (including interest income of planned assets, interest expenses of defined benefit plan liabilities and effect of asset ceiling;
- (iii) Changes arising from remeasurement of net liabilities or net assets of defined benefit plans (including actuarial gains and losses).

Unless benefits costs recognised in the cost of assets are required or permitted by other standards, the Group presents the above (i) and (ii) in profit or loss while (iii) in other comprehensive income, which will not be reversed to the profit or loss during the subsequent accounting period.

The defined benefit plans provided by the Group are set out in Note VII. 43.



For the year ended 31 December 2023

V. SIGNIFICANT ACCOUNTING POLICIES AND ACCOUNTING ESTIMATES (continued)

22 Employee benefits (continued)

(3) Accounting for termination benefits

When the Group terminates the employment relationship with employees before the end of the employment contracts or provides compensation as an offer to encourage employees to accept voluntary redundancy, a provision shall be recognised for the compensation arising from termination of employment relationship with employees, with a corresponding charge to the profit or loss for the current year, at the earlier of when:

- (i) The Group cannot unilaterally withdraw from the termination plan or the redundancy offer; or
- (ii) The Group recognises costs relating to termination benefits payment in respect of restructuring.

23 Provisions

Except for contingent consideration arised and contingent liabilities undertaken in business combinations, the Group recognises an obligation related to a contingency as a provision when all of the following conditions are satisfied: (i) the obligation is a present obligation of the Group; (ii) it is probable that an outflow of economic benefits will be required to settle the obligation; and; (iii) the amount of the obligation can be measured reliably. A provision is initially measured at the best estimate of the expenditure required to settle the related present obligation, with comprehensive consideration of factors such as the risks, uncertainty and time value of money relating to a contingency. The carrying amount of a provision is reviewed at each balance sheet date. If there is clear evidence that the carrying amount does not reflect the current best estimate, the carrying amount is adjusted to the best estimate.

Provisions are recognised when the Group has a present obligation related to a contingency such as warranty provisions/ onerous contract/outstanding litigations, it is probable that an outflow of economic benefits will be required to settle the obligation, and the amount of the obligation can be measured reliably. The amount recognised as a provision is the best estimate of the consideration required to settle the present obligation at the balance sheet date, taking into consideration of the factors pertaining to a contingency such as the risks, uncertainties and time value of money. Where the effect of the time value of money is material, the amount of the provision is determined by discounting the related future cash outflows.

24 Share-based payments

(1) Classification of share-based payments

Share-based payment transactions in the Group are classified as equity-settled share-based payments and cash-settled share-based payments.



For the year ended 31 December 2023

V. SIGNIFICANT ACCOUNTING POLICIES AND ACCOUNTING ESTIMATES (continued)

24 Share-based payments (continued)

(2) Accounting treatment of share-based payments

Equity-settled share-based payments

Where the Group uses shares or other equity instruments as consideration for services received from employees, the payment is measured at the fair value of the equity instruments granted to employees at the grant date. If the equity instruments granted to employees vest immediately, the fair value of the equity instruments granted is fully recognised as costs or expenses on the grant date, with a corresponding increase in capital reserve. If the equity instruments granted do not vest until the completion of services for a period, or until the achievement of a specified performance condition, the Group recognises an amount at each balance sheet date during the vesting period based on the best estimate of the number of equity instruments expected to vest according to newly obtained subsequent information regarding changes in the number of employees expected to vest the equity instruments. The Group measures the services received at the grant-date fair value of the equity instruments and recognises the costs or expenses as the services are received, with a corresponding increase in capital reserve.

When the Group receives services but has no obligation to settle the transaction because the relevant equity instruments are issued by the Company's ultimate parent or its subsidiaries outside the Group, the Group also classifies the transaction as equity-settled.

Cash-settled share-based payments

Where the Group receives services from employees by incurring a liability to deliver cash or other assets for amounts that are determined based on the price of shares or other equity instruments, the services received from employees are measured at the fair value of the liability incurred. If a cash-settled share-based payment vests immediately, the Group immediately recognises on the grant date the costs or expenses and the liability incurred at the fair value of the liability incurred. If a cash-settled share-based payment does not vest until the completion of services for a period, or until the achievement of a specified performance condition, the Group recognises costs or expenses as services are received, with a corresponding increase in liability, at an amount equal to the fair value of the liability based on the best estimate of the outcome of vesting. Until the liability is settled, the enterprise shall remeasure the fair value of the liability at each balance sheet date and at the date of settlement, with changes recognised in profit or loss for the current period.

When the Group receives services and has the obligation to settle the transaction, but the relevant equity instruments are issued by the Company's ultimate parent or its subsidiaries outside the Group, the Group classifies the transaction as cash-settled.



For the year ended 31 December 2023

V. SIGNIFICANT ACCOUNTING POLICIES AND ACCOUNTING ESTIMATES (continued)

25 Revenue

(1) Accounting policy for recognition and measurement of revenue from contracts with customers according to business type

The revenue of the Group is mainly generated from business types as follows:

- (i) Revenue from selling of goods;
- (ii) Revenue from rendering of services

The Group shall recognise revenue when the Group satisfies a performance obligation in the Contract, namely, when the customer obtains control over relevant goods or services, which is based on the transaction price allocated to the performance obligation. A performance obligation represents the commitment that a good and service that is distinct shall be transferred by the Group to the customer. Transaction price refers to the consideration that the Group is expected to receive due to the transfer of goods or services to the customer, but it does not include payments received on behalf of third parties and amounts that the Group expects to return to the customer.

Revenue is recognised over time by reference to the progress towards complete satisfaction of the relevant performance obligation if one of the following conditions is met: (i) the customer simultaneously receives and consumes the benefits provided by the Group's performance as the Group performs; (ii) the customer is able to control goods in the progress during the Group's performance; (iii) the Group's performance does not create an asset with an alternative use to the Group and the Group has an enforceable right to payment for performance completed to date. Otherwise, revenue is recognised at a point of time when the customer obtains control over the relevant goods or services.

For performance obligations performed over time, the Group adopts input method to determine the appropriate progress of performance, that is, the progress of the performance is determined according to the Group's input for fulfilling its performance obligations. Where the progress cannot be determined reasonably, the revenue is recognised based on the amount of cost that is expected to be compensated based on the cost already incurred, until the progress of performance is reasonably determined.

The specific accounting policies related to the main activities of the Group to obtain revenue are described as follows: for rail transit equipment and its extension products, the Group recognizes revenue at the time when the customer obtains the right to control the goods, that is, when the goods are signed or accepted for handover; For rail transit equipment extension services, as customers obtain and consume the economic benefits brought by performance at the same time of performance, it is a performance obligation performed within a certain period of time, and the Group recognizes revenue according to the performance progress.



For the year ended 31 December 2023

V. SIGNIFICANT ACCOUNTING POLICIES AND ACCOUNTING ESTIMATES (continued)

25 Revenue (continued)

(1) Accounting policy for recognition and measurement of revenue from contracts with customers according to business type (continued)

If the contract includes two or more performance obligations, at contract inception, the Group allocates the transaction price to single performance obligation according to relative proportion of the stand-alone selling prices of the goods or services promised by single performance obligation. However, where there is conclusive evidence that the contract discount or variable consideration is only related to one or more (not all) performance obligations in the contract, the Group shall allocate the contract discount or variable consideration to relevant one or more performance obligations. The stand-alone selling price is the price at which the Group would sell a promised good or service separately to a customer. If a stand-alone selling price is not directly observable, the Group shall consider all information that is reasonably available to the Group and maximize the use of observable inputs and apply estimation methods consistently in similar circumstances.

If the contract includes consideration payable to a customer (for example, supplier nomination fee, etc.), the Group shall account for consideration payable to a customer as a reduction of the transaction price unless the payment to the customer is in exchange for a distinct good or service, and recognised the reduction of revenue when (or as) the later of either of the following events occurs: 1) the Group recognises revenue for the transfer of the related goods or services to the customer; and 2) the Group pays or promises to pay the consideration.

For sales with quality assurance terms, if the quality assurance provides a separate service to the customer other than ensuring that the goods or services sold meet the established standards, the quality assurance constitutes a single performance obligation. Otherwise, the Group will account for the quality assurance responsibility in accordance with the Accounting Standards for Business Enterprises No. 13 – Contingencies.

If the contract contains a significant financing component, the Group determines the transaction price based on the amount payable under the assumption that the customer pays that amount payable in cash when "control" of the goods or services is obtained by the customer. The difference between the transaction price and the contract consideration shall be amortised within the contract period using effective interest rate. If the Group expects, at contract inception, that the period between when the Group transfers a promised good or service to a customer and when the customer pays for that good or service will be one year or less, the Group needs not to consider the significant financing component.

The Group determines whether it is a principal or an agent at the time of the transaction based on whether it owns the "control" of the goods or services before the transfer of such goods or services to the customer. The Group is a principal if it controls the specified good or service before that good or service is transferred to a customer, and the revenue shall be recognised based on the total consideration received or receivable; otherwise, the Group is an agent, and the revenue shall be recognised based on the amount of commission or handling fee that is expected to be charged, and such amount is determined based on the net amount of the total consideration received or receivable after deducting the prices payable to other related parties or according to the established commission amount or proportion.



For the year ended 31 December 2023

V. SIGNIFICANT ACCOUNTING POLICIES AND ACCOUNTING ESTIMATES (continued)

25 Revenue (continued)

(1) Accounting policy for recognition and measurement of revenue from contracts with customers according to business type (continued)

For a change in the scope or price of a contract that is approved by the parties to the contract, the Group accounts for the contract modification according to the following situations:

- (i) The addition of promised goods or services are distinct and the price of the contract increases by an amount of consideration reflects stand-alone selling prices of the additional promised goods or services, the Group shall account for a contract modification as a separate contract;
- (ii) If the above criteria are not met, and the remaining goods or services are distinct from the goods or services transferred on the date of the contract modification, the Group accounts for the contract modification as if it were a termination of the existing contract and the creation of a new contract;
- (iii) If the above criteria are not met, and the remaining goods or services are not distinct from the goods or services transferred on the date of the contract modification, the Group accounts for the contract modification as if it were a part of the existing contract. The effect that the contract modification has on the revenue is recognised as an adjustment to revenue in the reporting period.

When the Group collects amounts of sold goods or services in advance from the customer, the Group will firstly recognise the amounts as a liability and then transfer to revenue until satisfying relevant performance obligations.

Contract asset refers to the Group's right to consideration in exchange for goods or services that the Group has transferred to a customer when that right is conditioned on something other than the passage of time. Accounting policies relating to contract asset are specified in Note V. 11. The Group's unconditional (i.e., depending on the passage of time only) right to receive consideration from the customer is separately presented as receivables.

Contract liabilities refer to the Group's obligation to transfer goods or services to a customer for which the Group has received consideration from the customer.

Contract assets and contract liabilities under the same contract are presented at net amount.

Except for the income arising from contracts with customers, income of the Group includes interest income and lease income from daily operating activities. Relevant accounting policies are detailed in Note V. 11 and 28.



For the year ended 31 December 2023

V. SIGNIFICANT ACCOUNTING POLICIES AND ACCOUNTING ESTIMATES (continued)

26 Contract costs

Contract costs are either the incremental costs of obtaining a contract with a customer or the costs to fulfil a contract with a customer.

Incremental costs of obtaining a contract are those costs that the Group incurs to obtain a contract that it would not have incurred if the contract had not been obtained, e.g. an incremental sales commission. The Group recognises as an asset the incremental costs of obtaining a contract with a customer if it expects to recover those costs. Other costs of obtaining a contract are expensed when incurred.

If the costs to fulfil a contract with a customer are not within the scope of inventories or other accounting standards, the Group recognises an asset from the costs incurred to fulfil a contract only if those costs meet all of the following criteria:

- (i) the costs relate directly to an existing contract or to a specifically identifiable anticipated contract, including direct labour, direct materials, allocations of overheads (or similar costs), costs that are explicitly chargeable to the customer and other costs that are incurred only because the Group entered into the contract;
- (ii) the costs generate or enhance resources of the Group that will be used in satisfying (or in continuing to satisfy) performance obligations in the future; and
- (iii) the costs are expected to be recovered.

Assets recognised for the incremental costs of obtaining a contract and assets recognised for the costs to fulfil a contract (the "assets related to contract costs") are amortised on a systematic basis that is consistent with the transfer to the customer of the goods or services to which the assets relate and recognised in profit or loss for the current period.

The Group recognises an impairment loss in profit or loss to the extent that the carrying amount of an asset related to contract costs exceeds:

- (i) remaining amount of consideration that the Group expects to receive in exchange for the goods or services to which the asset relates; less
- (ii) the costs that relate directly to providing those goods or services that have not yet been recognised as expenses.



For the year ended 31 December 2023

V. SIGNIFICANT ACCOUNTING POLICIES AND ACCOUNTING ESTIMATES (continued)

27 Deferred tax assets/Deferred tax liabilities

The income tax expenses include current income tax and deferred tax. Except for that (1) goodwill arising from the business combination or (2) the current income tax and deferred income tax related to transactions or events recognised in other comprehensive income or shareholders' equity are included in other comprehensive income or shareholders' equity, other current income tax and deferred income tax expenses or gains are included in profit or loss for the period.

(1) Current income tax

Current tax assets and liabilities for the current and prior periods are measured at the amount expected to be recovered or paid according to the taxation laws and regulations.

(2) Deferred tax assets/deferred tax liabilities

For temporary differences between the carrying amounts of certain assets or liabilities and their tax base, or between the nil carrying amount of those items that are not recognised as assets or liabilities and their tax base that can be determined according to tax laws, deferred tax assets and liabilities are recognised using the balance sheet liability method.

A deferred tax liability is recognised for all taxable temporary differences, except:

- Where taxable temporary differences arise from the initial recognition of goodwill; or the initial recognition of an asset or liability in a transaction that is not a business combination, and at the time of the transaction, it affects neither accounting profit nor taxable profit or loss;
- For taxable temporary differences associated with investments in subsidiaries, joint ventures and associates, where the timing of the reversal of the temporary differences can be controlled by the Group and it is probable that the temporary differences will not reverse in the foreseeable future.

A deferred tax asset is recognised for deductible temporary differences, carry forward of unused deductible tax losses and tax credits, to the extent that it is probable that taxable profit will be available against which the deductible temporary differences, and the carry-forward of deductible tax losses and tax credits can be utilised, except:

- Where the deferred tax asset arises from a transaction that is not a business combination and, at the time of the transaction, neither affects the accounting profit nor taxable profit or loss;
- Deductible temporary differences associated with investments in subsidiaries, joint ventures and associates, a
 deferred tax asset is only recognised to the extent that it is probable that the temporary differences will reverse
 in the foreseeable future and taxable profit will be available against which the temporary differences can be
 utilised in the future.



For the year ended 31 December 2023

V. SIGNIFICANT ACCOUNTING POLICIES AND ACCOUNTING ESTIMATES (continued)

27 Deferred tax assets/Deferred tax liabilities (continued)

(2) Deferred tax assets/deferred tax liabilities (continued)

Deferred tax is not recognised for temporary differences arising from the initial recognition of assets or liabilities in a transaction that is not a business combination and that affects neither accounting profit nor taxable profit (or deductible loss).

At the balance sheet date, deferred income tax assets and liabilities are measured, subject the tax laws, at the applicable rate in the period in which deferred tax assets or liabilities are expected to be realised or settled, and the tax effects arising from the expected reversal of assets or liabilities are reflected at the balance sheet date.

The carrying amount of deferred tax assets is reviewed at the balance sheet date and reduced to the extent that it is no longer probable that sufficient taxable profit will be available in future periods to allow the deferred tax assets to be utilised. Unrecognised deferred tax assets are reassessed at the balance sheet date and are recognised to the extent that it has become probable that sufficient taxable profit will be available to allow all or part of the deferred tax asset to be recovered.

When the Group has a legal right to settle on a net basis and intends either to settle on a net basis or to realise the assets and settle the liabilities simultaneously, current tax assets and current tax liabilities are offset and presented on a net basis.

Deferred tax assets and deferred tax liabilities are offset and presented on a net basis if the Group has a legal right to set off the current tax assets against current tax liabilities on a net basis and the deferred taxes relate to the same taxable entity and the same taxation authority.



For the year ended 31 December 2023

V. SIGNIFICANT ACCOUNTING POLICIES AND ACCOUNTING ESTIMATES (continued)

28 Leases

As the judgement basis and accounting treatment method for the lessee to simplify short-term lease and low value asset lease

A contract is, or contains, a lease if the contract conveys the right to control the use of an identified asset for a period of time in exchange for consideration.

For contracts entered into on the date of initial application, the Group assesses whether a contract is or contains a lease at commencement date. Such contract will not be reassessed unless the terms and conditions of the contract are subsequently changed.

(1) As a lessee

(a) Allocation

For a contract that contains one or more lease component and non-lease components, the Group allocates the consideration in the contract to each lease component on the basis of the relative standalone price of the lease component and the aggregate stand-alone price of the non-lease components.

(b) Right-of-use assets

Except for short-term leases and leases of low value assets, the Group recognises right-of-use assets at the commencement date of the lease (i.e. the date the underlying asset is available for use). The right-of use asset is initially measured at cost. This cost includes:

- The initial measurement amount of the lease liabilities;
- Any lease payments made at or before the commencement date, less any lease incentives received;
- Any initial direct costs incurred by the Group; and
- An estimate of costs to be incurred by the Group in dismantling and removing the underlying assets, restoring the site on which it is located or restoring the underlying asset to the condition required by the terms and conditions of the lease, excluding the costs that are incurred to produce inventories.

After the commencement date of the lease, the carrying amount of right-of-use assets shall be adjusted when lease liability is remeasured.



For the year ended 31 December 2023

V. SIGNIFICANT ACCOUNTING POLICIES AND ACCOUNTING ESTIMATES (continued)

28 Leases (continued)

As the judgement basis and accounting treatment method for the lessee to simplify short-term lease and low value asset lease (continued)

(1) As a lessee (continued)

(b) Right-of-use assets

The Group makes depreciation for the right-of-use assets in accordance with the relevant depreciation regulations under the Accounting Standards for Business Enterprises No. 4-Fixed Assets. Right-of-use assets in which the Group is reasonably certain to obtain ownership of the underlying leased assets at the end of the lease term is depreciated from commencement date to the end of the useful life. Otherwise, right-of-use assets are depreciated on a straight-line basis over the shorter of its estimated useful life and the lease term.

For the method of testing the impairment of the right-of-use asset and the method of determining impairment provision, please refer to Note V. 20 for details.

(c) Lease liabilities

At the commencement date of a lease, the Group recognises and measures the lease liability at the present value of lease payments that are unpaid at that date. In calculating the present value of lease payments, the Group uses the incremental borrowing rate at the lease commencement date if the interest rate implicit in the lease is not readily determinable.

Lease payment refers to the amount paid by the Group to the lessor relating to the right to use an underlying asset during the lease term, including:

- Fixed payments (including in-substance fixed payments) less any lease incentives receivable;
- Variable lease payments depending on the index or ratio;
- The exercise price of a purchase option reasonably certain to be exercised by the Group;
- Payments of penalties for terminating a lease, if the lease term reflects the Group exercising the option to terminate; and
- Amounts expected to be paid under residual value guarantees.

The variable lease payments, depending on the index or ratio, are determined at the initial measurement based on the index or proportion at the beginning of the lease term. The variable lease payments that are not included in the measurement of the lease liability are recognised in profit or loss or related asset costs when incurred.



For the year ended 31 December 2023

V. SIGNIFICANT ACCOUNTING POLICIES AND ACCOUNTING ESTIMATES (continued)

28 Leases (continued)

As the judgement basis and accounting treatment method for the lessee to simplify short-term lease and low value asset lease (continued)

(1) As a lessee (continued)

(c) Lease liabilities (continued)

After the commencement date of the lease term, the Group calculates the interest expense of the lease liabilities for each period of the lease term based on a fixed periodic interest rate, and includes it in profit and loss or related asset costs.

After the commencement date of the lease term, the Group re-measures the lease liabilities and adjusts the corresponding right-of-use asset in the following circumstances. If the book value of the right-of-use asset has been reduced to zero, while the lease liabilities still need to be further reduced, the difference shall be included in the profit and loss:

- The Group re-measures the lease liabilities based on the present value of the post-change lease payments and the revised discount rate as a result of changes in the lease term or changes in the purchase option;
- The Group re-measures the lease liabilities based on the present value of the changed lease payments and the original discount rate, based on the amount of the amount payable or the index or proportion used to determine the lease payments. If the change in lease payments comes from changes in floating interest rates, the revised discount rate shall be adopted to calculate the present value.

(d) Short-term leases and leases of low-value assets

The Group applies the short-term lease recognition exemption to short-term leases of housing and buildings, machinery and equipment, motor vehicles, office equipment and other equipment and leases of low-value assets. Short-term leases are leases that have a lease term of 12 months or less from the commencement date and do not contain a purchase option. A lease of low value asset refers to a single lease asset, when new, is of low value.

Lease payments on short-term leases and leases of low-value assets are recognised in profit or loss or the cost of underlying assets on a straight-line basis over the lease term.



For the year ended 31 December 2023

V. SIGNIFICANT ACCOUNTING POLICIES AND ACCOUNTING ESTIMATES (continued)

28 Leases (continued)

As the judgement basis and accounting treatment method for the lessee to simplify short-term lease and low value asset lease (continued)

(1) As a lessee (continued)

(e) Lease modifications

The Group accounts for a lease modification as a separate lease if there is a lease modification and both of the following apply:

- the modification increases the scope of the lease by adding the right to use one or more underlying assets;
- the consideration for the leases increases by an amount commensurate with the stand-alone price for the
 increase in scope and any appropriate adjustments to that stand-alone price to reflect the circumstances
 of the particular contract.

For a lease modification that is not accounted for as a separate lease, the Group remeasures the lease liability based on the lease term of the modified lease by discounting the revised lease payments using a revised discount rate at the effective date of the modification.

If the scope of the lease is narrowed or the lease term is shortened as a result of the lease modification, the Group reduces the carrying amount of the right-of-use assets accordingly, and record the relevant gains or losses of partial or complete termination of the lease into the current profit and loss. In case of remeasurement of lease liabilities due to other lease modifications, the Group adjusts the carrying amount of the right-of-use assets accordingly.

(2) Sales and lease back

The Group acts as the seller and lessee

The Group determines whether the asset transfer in the sale and leaseback transaction is a sale in accordance with Note V. 25. If the transfer of assets is not a sale, the Group continues to recognise the transferred assets and recognises a financial liability equal to the transfer income, and accounts for the financial liabilities in accordance with Note V. 11. Where the transfer of assets belongs to sales, the Group measures the right-of-use assets formed by the sale and leaseback based on the portion of the original asset's book value that is related to the use rights obtained from the leaseback, and only recognises the relevant gains or loss of the rights to transfer to the lessor.



For the year ended 31 December 2023

V. SIGNIFICANT ACCOUNTING POLICIES AND ACCOUNTING ESTIMATES (continued)

28 Leases (continued)

Lease classification standard and accounting treatment method as lessor

(1) As a lessor

(a) Allocation

Where the contract includes both the lease and non-lease components, the Group apportions the contract consideration according to the provisions of Note V. 25 on the transaction price sharing. The basis of the apportionment is the individual selling price of the leased part and the non-lease part.

(b) Classification of lease

A lease that has substantially transferred almost all the risks and rewards related to the ownership of the leased asset is a financial lease. Leases other than finance leases are operating leases.

(i) The Group records the operating lease business as a lessor

During each period of the lease term, the Group uses the straight-line method to recognise the lease payments from operating leases as rental income. The initial direct costs incurred by the Group in relation to the operating leases are capitalised at the time of the acquisition, and are recognised in profit or loss.

(ii) The Group records the finance leasing business as a lessor

The net investment in the lease is measured at the aggregate of the unguaranteed residual value and the present value of the lease receivable that are not received at the commencement date, discounted using the interest rate implicit in the lease.



For the year ended 31 December 2023

V. SIGNIFICANT ACCOUNTING POLICIES AND ACCOUNTING ESTIMATES (continued)

28 Leases (continued)

Lease classification standard and accounting treatment method as lessor (continued)

- (1) As a lessor (continued)
 - (b) Classification of lease (continued)
 - (ii) The Group records the finance leasing business as a lessor (continued)

The amount of the lease receivable refers to the amount that the Group should collect from the lessee for the purpose of transferring the leased assets during the lease term, including:

- The fixed payment amount and the substantial fixed payment amount to be paid by the lessee, if there is a lease incentive, the amount related to the lease incentive is deducted;
- Variable lease payments depending on the index or ratio;
- The exercise price of the purchase option, provided that it is reasonably determined that the lessee will exercise the option;
- The lessee exercises the amount to be paid for the termination of the lease option, provided that the lease period reflects the lessee's exercise of the option to terminate the lease;
- The residual value of the guarantee provided by the lessee, the party concerned with the lessee and the independent third party with the financial ability to perform the guarantee obligation.

The Group calculates and recognises interest income for each period of the lease term based on a fixed periodic interest rate.



For the year ended 31 December 2023

V. SIGNIFICANT ACCOUNTING POLICIES AND ACCOUNTING ESTIMATES (continued)

28 Leases (continued)

Lease classification standard and accounting treatment method as lessor (continued)

(1) As a lessor (continued)

(c) Lease modification

The Group accounts for a modification to an operating lease as a new lease from the effective date of the modification, considering any prepaid or accrued lease payments relating to the original lease as part of the lease payments for the new lease.

If the finance lease changes and meets the following conditions, the Group will account for the change as a separate lease:

- The modification expands the scope of the lease by increasing the right to use one or more leased assets;
- The increased consideration is equal to the individual price of the expanded portion of the lease, as adjusted by the contractual situation.

If the modification of the finance lease is not treated as a separate lease, the Group will deal with the lease modification in the following cases:

- If the lease is classified as an operating lease when the change becomes effective on the lease start date, the Group begins accounting as a new lease from the effective date of the lease change and uses the net lease investment before the effective date of the lease change as the book value of the leased asset;
- If the change is effective on the lease start date and the lease is classified as a finance lease, the Group performs accounting treatment in accordance with the "Accounting Standards for Business Enterprises No. 22 Recognition and Measurement of Financial Instruments" provisions for the modification or rearrangement of contracts.

(2) Sales and leaseback

The Group acts as the buyer and lessor

If the asset transfer in the sale and leaseback transaction is not a sale, the Group does not recognise the transferred asset, but recognises a financial asset equal to the transfer income and performs accounting treatment on the financial asset in accordance with Note V. 11. If the asset transfer belongs to sales, the Group will account for the asset purchase according to other applicable accounting standards and conduct accounting treatment for the asset lease.



For the year ended 31 December 2023

V. SIGNIFICANT ACCOUNTING POLICIES AND ACCOUNTING ESTIMATES (continued)

29. Other Significant accounting policies and accounting estimates

1. Other significant accounting policies

(1) Profit distribution

The proposed dividend distribution after balance sheet date will not be included in liabilities on balance sheet date, and will be disclosed individually in notes.

(2) Production safety expenses

Production safety expenses accrued based on the aforesaid regulations shall be recorded in the costs of related products or expenses in profit or loss for the current period, and provided as a fund in the special reserve. When the expenditures are utilised as expenses, they should be recognised in the statement of profit or loss and offset against the special reserve; when the expenditures incurred relate to fixed assets, they shall be recognised in the cost of fixed assets, which will be recognised when it is ready for use. The same amount as the expenditure will be offset against the special reserve and recorded as accumulated depreciation equivalent at the same time.

(3) Debt restructuring

Recording debt restructuring obligation as a creditor

When a debt is settled by assets in a debt restructuring, the assets other than the transferred financial assets are initially recognised and measured at cost, including other costs such as the fair value of abandoned creditor's rights and taxes directly attributable to the asset. The difference between the fair value and the carrying amount of the abandoned creditor's right is included in the current profit or loss.

Where debt restructuring is carried out by modifying other terms, the Group recognises and measures the debt restructuring in accordance with the accounting policies described in Note V. 11.

(4) Related parties

If a party has the power to control, jointly control or exercise significant influence over another party, or vice versa, or where two or more parties are subject to common control or joint control from another party, they are considered to be related parties. Related parties may be individuals or enterprises. Enterprises with which the Company is under common control only from the state and that have no other related party relationships are not regarded as related parties.

In addition to the related parties stated above, the Company determines related parties based on the disclosure requirements of Administrative Procedures on the Information Disclosures of Listed Companies issued by the CSRC.



For the year ended 31 December 2023

V. SIGNIFICANT ACCOUNTING POLICIES AND ACCOUNTING ESTIMATES (continued)

29 Other Significant accounting policies and accounting estimates (continued)

2. Significant accounting estimates and judgements

The preparation of financial statements requires management to make judgements, estimates and assumptions, which will affect the presented amounts of revenue, cost, assets and liabilities and the disclosure of contingent liabilities on balance sheet date. However, the uncertainty of assumptions and estimates may have a significant risk of causing a material adjustment to the carrying amounts of assets and liabilities in future periods.

The following is key assumption and uncertainty in accounting estimates at the balance sheet date that have a significant risk of causing a material adjustment to the carrying amounts of assets and liabilities in future periods.

(1) Credit loss allowance for receivables and contract assets

Except for that the Group recognises credit loss for receivables and contract assets that are individually significant or have credit impaired on an individually basis, the Group determines the expected credit loss of receivables and contract assets on a collectively basis using a provision matrix. For receivables and contract assets whose credit loss are determined individually, the Group determines the credit loss by estimating the expected cash flows based on reasonable and evidenced information available on the balance sheet date with forward-looking information taken into consideration. For receivables and contract assets other than the above, the Group, based on the historical collection condition, determines the proportion of corresponding loss provision for each type of receivables and contract assets with similar credit risk characteristics on a portfolio basis. The provision matrix is based on the Group's historical credit loss experience and is based on reasonable and evidence-based forward-looking information that is available without undue cost or effort. As at 31 December 2023, the Group has reassessed the historical actual credit loss rate and considered changes in forward-looking information.

(2) Impairment of goodwill

For goodwill arising from business combination, the Group tests it for impairment at the year end. Impairment test requires an estimate of the recoverable amount of the relevant asset group containing goodwill, that is, the higher of its fair value less costs of disposal and the present value of the future cash flows expected to be derived from the asset. In determining the present value of the future cash flows of the relevant asset group or the fair value of such asset group under equity method, the Group needs to properly determine the expected growth rate of future cash flow prediction of related asset group, the gross profit margin, the investment income proportion of long-term assets, average growth rate and reasonable discount rate, etc. When the market conditions change, the recoverable amount of the relevant asset group may differ from the existing estimates, which will affect the profit and loss for the period. Relevant details of impairment of goodwill are set out in Note VII. 24.



For the year ended 31 December 2023

V. SIGNIFICANT ACCOUNTING POLICIES AND ACCOUNTING ESTIMATES (continued)

29 Other Significant accounting policies and accounting estimates (continued)

2. Significant accounting estimates and judgements (continued)

(3) Depreciation and amortisation of investment properties, fixed assets and intangible assets

Investment properties, fixed assets and intangible assets with a definite life are depreciated and amortised in their useful lives respectively by the Group after considering residual values. The Group reviews useful life of assets periodically so as to determine the amounts for depreciation and amortisation in each reporting period. The useful life of assets is determined on the basis of previous experiences and estimated technology upgrading. If prior estimates change significantly, make adjustment to depreciation and amortisation expenses.

(4) Supplementary pension benefits and other supplementary benefits plan liabilities

The Group has recognised supplementary pension benefits and other supplementary benefits plan as liabilities. The estimated amounts of such benefits expenses and liabilities are calculated on the basis of various assumption conditions, including discount rate, growth rate of related benefits and others. The difference between actual results and actuarial assumption may affect the accuracy of accounting estimations. The changes in above assumptions will affect amount of liabilities for supplementary pension benefits and other supplementary benefits plan liabilities, even though the management considers the assumptions are reasonable.

(5) Provision for impairment of inventories

The Group determines the write-down for obsolescence and slow movement of inventories. These estimates are made with reference to aged inventory analyses, projections of expected future salability of goods and management experience and judgement. Based on this review, write-down of inventories will be made when the carrying amounts of inventories decline below their estimated net realisable values. Due to changes in market conditions, actual salability of goods may be different from estimation and profit or loss could be affected by differences in this estimation.

(6) Deferred tax assets

Besides the exceptions that have been illustrated in the Note V. 27, deferred tax assets are recognised for unused tax losses and deductible temporary differences to the extent that it is probable that taxable profit will be available against which the losses and deductible temporary differences can be utilised. Significant management judgement is required to determine the amount of deferred tax assets that can be recognised, based upon the likely timing and level of future taxable profits together with future tax planning strategies.



For the year ended 31 December 2023

V. SIGNIFICANT ACCOUNTING POLICIES AND ACCOUNTING ESTIMATES (continued)

29 Other Significant accounting policies and accounting estimates (continued)

2. Significant accounting estimates and judgements (continued)

(7) Long-term assets impairment (excluding goodwill)

The Group determines if there is any indication showing impairment in long-term assets other than goodwill on balance sheet date. If there is any indication that it is unlikely to recover the carrying amount, the Group will make impairment assessment. Where the carrying amount of assets or assets group is higher than recoverable amount, namely the higher of net amount of fair value less disposal expense, and the present value of future estimated cash flow, the Group determines that impairment exists. The management must make estimation on future cash flow of such assets or assets group, and select reasonable discount rate to determine the present value of future cash flow.

(8) Warranties for product quality

Based on the recent experience in product maintenance, the Group will estimate the provisions for aftersales quality maintenance commitment provided to customers for the sale, maintenance and transformation of locomotives, vehicles and spare parts. As the recent maintenance experience may not reflect the maintenance situation of the sold products in the future, the management's judgments are requited to estimate the provisions. Any increase or decrease in the provision would affect profit or loss in future years.

30 Changes in significant accounting policies and accounting estimates

(1) Changes in significant accounting policies

In 2023, the Group has adopted the revised accounting requirements and guidance under CASs newly issued by the Ministry of Finance ("MOF").

(a) CAS 25 Insurance Contracts (Caikuai [2020] No.20) (the "New Insurance Standard") and the related implementation Q&As

The New Insurance Standard has replaced CAS 25 *Direct Insurance Contracts* and CAS 26 *Reinsurance Contracts* that were issued in 2006, and *Accounting Requirements for Insurance Contracts* (Caikuai [2009] No.15) that was issued in 2009.

The Group does not have transactions related to insurance contracts. Applying the New Insurance Standard does not have a material impact on the financial position or financial performance of the Group.



For the year ended 31 December 2023

V. SIGNIFICANT ACCOUNTING POLICIES AND ACCOUNTING ESTIMATES (continued)

- 30 Changes in significant accounting policies and accounting estimates (continued)
 - (1) Changes in significant accounting policies (continued)
 - (b) "The accounting treatment of deferred tax related to assets and liabilities arising from a single transaction excluded from the scope of the initial recognition exemption" in CAS Bulletin No.16 (Caikuai [2022] No.31) ("CAS Bulletin No.16")

According to the provisions, the Group does not apply the initial recognition exemption under CAS 18 *Income Taxes* to temporary differences arising from the initial recognition of assets or liabilities in a single transaction that is not a business combination, affects neither accounting profits nor taxable profit (or deductible losses) and gives rise to equal taxable and deductible temporary differences, such as leases. When such transactions occur, the Group recognises the corresponding deferred tax liabilities for the new taxable temporary differences arising from the initial recognition of the transaction in accordance with relevant provisions in CAS 18 *Income Tax*

In addition, the Group has sufficient deductible temporary differences, for which deferred tax assets have not yet been recognised, in the future periods when the aforementioned new taxable temporary differences are expected to reverse. Therefore, the Group has recognised additional deferred tax assets at the equal amount to the new deferred tax liabilities. The additional deferred tax assets and liabilities meet the conditions for offsetting and are presented on a net basis in the balance sheet. As a result of the net presentation, applying the above provisions does not have a material impact on the financial position or financial performance of the Group.

VI. TAXES

1 Major categories of taxes and tax rates

Category of tax	Basis of tax computation	Tax rate
VAT	Output VAT is calculated by applying applicable rate to the taxable income, less deductible input VAT of the current year.	6 – 13%
City maintenance and construction tax	Computed by value added tax payable	5 – 7%
Enterprise income tax	Computed by taxable income	25%



For the year ended 31 December 2023

VI. TAXES (continued)

2 Tax incentive

(1) VAT

According to The Notice of the MoF and the State Administration of Taxation on the Policy of Value Added Tax on Software Products (Cai Shui [2011] No. 100), the part of the actual tax burden of VAT exceeding 3% was levied and refunded upon collection, when CRRC Information Technology, CRRC Qiqihar Group, CRRC Sifang Institute and CRRC Dalian Institute, CRRC Zhuzhou Institute, CRRC Zhuzhou Locomotive and its holding subsidiaries sell their self- developed and self-produced software products in 2023.

According to the Announcement on the Policy of VAT Addition and Deduction for Advanced Manufacturing Enterprises (Announcement No. 43 of 2023 issued by the Ministry of Finance and the State Administration of Taxation), from January 1, 2023 to December 31, 2027, some subsidiaries of the Group, as advanced manufacturing enterprises, will deduct the VAT payable by adding 5% of the current deductible input tax.

(2) Enterprise income tax

As approved by relevant Provincial Department of Science and Technology, Provincial Department of Finance, Provincial Office of the State Administration of Taxation, and Provincial Local Taxation Bureau, CRRC Industrial Institute and CRRC Nanjing Puzhen obtained high-tech enterprise certificate in 2021, and is subject to an enterprise income tax at a reduced rate of 15% from 2021 to 2023.

As approved by relevant Municipal Department of Science and Technology, Municipal Department of Finance, Municipal Office of the State Administration of Taxation, and Municipal Local Taxation Bureau, CRRC Dalian obtained high-tech enterprise certificate in 2021, and is subject to an enterprise income tax at a reduced rate of 15% from 2021 to 2023.

As approved by Beijing Municipal Science & Technology Commission, Beijing Municipal Bureau of Finance, Beijing Municipal Office of the State Administration of Taxation and Beijing Local Taxation Bureau, CRRC Information Technology obtained high-tech enterprise certificate in 2023, and is subject to an enterprise income tax at a reduced rate of 15% from 2023 to 2025.

As approved by relevant Provincial Department of Science and Technology, Provincial Department of Finance, Provincial Office of the State Administration of Taxation, and Provincial Local Taxation Bureau, CRRC Changchun, CRRC Zhuzhou Institute, CRRC Zhuzhou Locomotive, CRRC Qishuyan, CRRC Yongji Moto, CRRC Zhuzhou Moto and CRRC Datong obtained high-tech enterprise certificate in 2023, and are subject to an enterprise income tax at a reduced rate of 15% from 2023 to 2025. CRRC Tangshan and CRRC Qishuyan Institute obtained the high-tech enterprise certificate in 2020, and paid the corporate income tax at a reduced rate of 15% from 2020 to 2022. At the end of 2023, CRRC Tangshan was listed in the third batch of high-tech enterprises registered by the accreditation authority of Hebei Province in 2023, and CRRC Qishuyan Institute was listed in the second batch of high-tech enterprises registered by the accreditation authority of Jiangsu Province in 2023, The above companies are expected to pay corporate income tax at a reduced preferential tax rate of 15% in 2023.



For the year ended 31 December 2023

VI. TAXES (continued)

2 Tax incentive (continued)

(2) Enterprise income tax (continued)

As approved by relevant Municipal Department of Science and Technology, Municipal Department of Finance, Municipal Office of the State Administration of Taxation, and Municipal Local Taxation Bureau, CRRC Sifang Institute obtained high-tech enterprise certificate in 2023, and are subject to an enterprise income tax at a reduced rate of 15% from 2023 to 2025, and CRRC Dalian Institute obtained high-tech enterprise certificate in 2020, and are subject to an enterprise income tax at a reduced rate of 15% from 2020 to 2022. At the end of 2023, in the first batch of high-tech enterprises registered and publicized by the accreditation body of Dalian, where CRRC Dalian Institute is located, in 2023, the above companies are expected to still pay corporate income tax at a preferential rate of 15% in 2023.

According to the Notice on Issues Concerning Relevant Tax Policies in Deepening the Implementation of the Western Development Strategy issued by the MoF, the General Administration of Customs and the State Administration of Taxation (Cai Shui [2011] No. 58), for the period from 1 January 2021 to 31 December 2030, the enterprise income tax imposed upon any enterprise established in western regions and included among the encouraged industries shall be collected at the reduced rate of 15%. As approved by the Sichuan Provincial Office of the State Administration of Taxation, CRRC Ziyang is subject to an enterprise income tax at a reduced rate of 15% since its primary business is included among the encouraged industries.

According to the PRC Enterprise Income Tax Law and its implementing regulations, as well as the Notice of the MoF and the State Administration of Taxation on Extending the Period for Carryover of Losses of High-tech Enterprises and Small and Medium-sized Technological Enterprises (Cai Shui [2018] No.76), the enterprises with the qualification of high-tech enterprises or small and medium-sized technological enterprises (hereinafter referred to as "qualification") in 2018, are allowed to carry forward the losses occurred from 2013 to 2017 that have not yet been covered to subsequent years, regardless of whether they are the enterprises with the qualification from 2013 to 2017. The maximum carry-over period is 10 years. Enterprises that are qualified from the year after 2018 carry forward losses to offset tax on the same basis. A number of companies under the Group, as high-tech enterprises, will carry forward the deductible losses for 10 years since 2018 according to the provisions.

According to the Notice of MoF and SAT on Further Improvements to the Policy of Weighted Pre-tax Deduction for R&D Expenses(Cai Shui [2023] No. 7), since 1 January 2023, for some subsidiaries of the Group, the R&D expenses, which do not form intangible assets and are included in the current P/L, can be deducted in accordance with provisions, with 100% of the actual amount deducted before tax additionally. If intangible assets are formed, 200% of R&D expenses can be deducted before tax during the aforementioned period with the aim of motivating R&D activities.

According to the Inland Revenue (Amendment) (No. 2) Ordinance 2016 of the Government of the Hong Kong Special Administrative Region of the PRC ("the Amendment"), CRRC Hong Kong Capital Management is a qualified enterprise treasury center, therefore, the taxable profit from the business types specified in the Amendment (such as certain types of fund lending business, financial asset investment business, etc.) is subject to a preferential tax rate of 8.25%, and the statutory tax rate of 16.5% is still applicable to enterprise business.



For the year ended 31 December 2023

VII. NOTES OF CONSOLIDATED FINANCIAL STATEMENTS

1 Cash and bank balances

RMB'000

Item	Closing balance	Opening balance
Cash on hand	1,015	932
Bank deposits	54,983,674	53,868,821
Other cash and bank balances	945,144	992,086
Total	55,929,833	54,861,839
Including: Total amount deposited overseas	5,467,298	3,317,824

Other descriptions:

Restricted funds of the Group:

Item	Closing balance	Opening balance
Statutory reserve deposited by CRRC Finance at central bank	1,747,985	1,517,836
Guarantee deposits for acceptances	641,802	622,370
Guarantee deposits for letter of credit	20,559	37,416
Guarantee deposits for letter of guarantee	113,994	194,558
Pledge of bank borrowings for the Group	-	1,836
Other deposits subject to restrictions	170,269	167,295
Total	2,694,609	2,541,311



For the year ended 31 December 2023

VII. NOTES OF CONSOLIDATED FINANCIAL STATEMENTS (continued)

1 · Cash and bank balances (continued)

As at 31 December 2023, the term deposits that have not been pledged or restricted for use for three months or over three months is RMB7,168,199,000 (as at 31 December 2022: RMB4,712,962,000).

2 Held-for-trading financial assets

RMB'000

			Rationale and basis for
Item	Closing balance	Opening balance	designation
Investments in equity instruments	3,834,853	3,204,616	/
Derivatives	2,541	6,798	/
Others (Note)	5,095,334	7,219,678	/
Total	8,932,728	10,431,092	/

Other descriptions:

Note Others are mainly short-term floating income wealth certificate of deposits purchased by the Group.

3 Bills receivable

(1) Category of bills receivable

Item	Closing balance	Opening balance
Bank acceptances	1,337,169	2,009,285
Commercial acceptances	10,525,991	17,599,888
Less: Credit loss allowance	(19,254)	(29,586)
Total	11,843,906	19,579,587



For the year ended 31 December 2023

VII. NOTES OF CONSOLIDATED FINANCIAL STATEMENTS (continued)

- 3 Bills receivable (continued)
 - (2) Bills receivable pledged at the end of the year

RMB'000

	Pledged amount at the end of the
Item	period
Bank acceptances	58,368
Commercial acceptances	4,292
Total	62,660

(3) Bills receivable endorsed or discounted but not matured at the balance sheet date

RMB'000

	Amount not	
	derecognised at	
	the end of the	
Item	period	
Bank acceptances	646,355	
Commercial acceptances	2,370,176	
Total	3,016,531	

(4) Analysis of bill receivable by categories based on method of provision for credit loss allowance

Closing balance					Opening balance					
	Воо	k value	Credit los	s allowance	Carrying	Bool	k value	Credit loss a	llowance	Carrying
Category	Amount	Percentage (%)	Amount	Percentage (%)	amount	Amount	Percentage (%)	Amount Pe	ercentage (%)	amount
Provision on portfolio basis	11,863,160	100.0	(19,254)	0.16	11,843,906	19,609,173	100.0	(29,586)	0.15	19,579,587
Total	11,863,160	100.0	(19,254)	1	11,843,906	19,609,173	100.0	(29,586)	/	19,579,587



For the year ended 31 December 2023

VII. NOTES OF CONSOLIDATED FINANCIAL STATEMENTS (continued)

3 Bills receivable (continued)

(4) Analysis of bill receivable by categories based on method of provision for credit loss allowance (continued)

Provision on portfolio basis:

RMB'000

	Closing balance Credit loss					
Item	Bill receivable	allowance	Proportion (%)			
Bank acceptances	1,337,169	-	0.0			
Commercial acceptances	10,525,991	(19,254)	0.1-2.0			
Total	11,863,160	(19,254)	1			

Provision on ECL basis:

RMB'000

	Lifetime ECL		
	(Non-credit		
Credit loss allowance	impaired)	Total	
Balance at 1 January 2023	29,586	29,586	
Provision	19,093	19,093	
Reversal	(29,425)	(29,425)	
Balance at 31 December 2023	19,254	19,254	

Other descriptions:

As at 31 December 2023, bills receivable due from related parties are set out in Note XIV.5.



For the year ended 31 December 2023

VII. NOTES OF CONSOLIDATED FINANCIAL STATEMENTS (continued)

4 Accounts receivable (continued)

(1). Aging analysis of accounts receivable

RMB'000

	Closing book	Opening book
Ageing	value	value
Within 1 year	94,221,825	79,686,838
1 – 2 years	8,666,945	7,939,643
2 – 3 years	3,645,018	1,547,684
3 – 4 years	832,952	1,139,872
4 – 5 years	980,253	678,959
Over 5 years	2,883,918	2,504,223
Sub-total	111,230,911	93,497,219
Less: Credit loss allowance	(5,525,084)	(4,510,182)
Total	105,705,827	88,987,037

The aging of accounts receivable of the Group is classified based on the related invoice dates.

(2) Analysis of accounts receivable by categories based on method of provision for credit loss allowance

	Closing balance					Opening balance					
	Воо	Book value Credit loss allowance			Воо	Book value Credit loss allowance					
					Carrying					Carrying	
Category	Amount	Percentage (%)	Amount	Percentage (%)	amount	Amount	Percentage (%)	Amount	Percentage (%)	amount	
Provision on individual basis	4,526,798	4.1	(3,087,057)	68.2	1,439,741	4,337,584	4.6	(2,663,979)	61.4	1,673,605	
Provision on portfolio basis	106,704,113	95.9	(2,438,027)	2.3	104,266,086	89,159,635	95.4	(1,846,203)	2.1	87,313,432	
Total	111,230,911	100.0	(5,525,084)	1	105,705,827	93,497,219	100.0	(4,510,182)	/	88,987,037	



For the year ended 31 December 2023

VII. NOTES OF CONSOLIDATED FINANCIAL STATEMENTS (continued)

4 Accounts receivable (continued)

(2) Analysis of accounts receivable by categories based on method of provision for credit loss allowance (continued)

(i) Analysis of accounts receivable for which credit loss allowance is provided on an individual basis:

RMB'000

	Closing balance						
		Credit loss Reason					
Item	Book value	allowance	Proportion (%)	provision			
Account receivable with individual							
provision for bad debts	4,526,798	(3,087,057)	68.2	Note			

Description of accounts receivable for which credit loss allowance is provided on an individual basis:

Note: The Group considered the reasonable and evidenced information (including forward-looking information) available in relation to the counterparty, assessed the expected credit losses and accrued loss allowance.

(ii) Analysis of accounts receivable for which credit loss allowance is provided on a portfolio basis:

Provision on portfolio basis:

RMB'000

	Closing balance				
	Expected	Book value		Carrying amount	
	credit loss rate	at 31 December	Credit loss	at 31 December	
Ageing	(%)	2023	allowance	2023	
Within 1 year	0.1-2.0	92,629,710	(658,728)	91,970,982	
1 – 2 years	1.0-10.0	8,550,313	(439,200)	8,111,113	
2 – 3 years	5.0-25.0	3,474,007	(368,130)	3,105,877	
3 – 4 years	20.0-30.0	725,860	(197,034)	528,826	
4 – 5 years	35.0-50.0	561,916	(234,579)	327,337	
Over 5 years	60.0-70.0	762,307	(540,356)	221,951	
Total	1	106,704,113	(2,438,027)	104,266,086	

If credit loss allowance is made based on the general model of expected credit loss, please refer to disclosures of other receivables:



For the year ended 31 December 2023

VII. NOTES OF CONSOLIDATED FINANCIAL STATEMENTS (continued)

4 Accounts receivable (continued)

(2) Analysis of accounts receivable by categories based on method of provision for credit loss allowance (continued)

RMB'000

	Lifetime ECL		
	(Non-credit	Lifetime ECL	
Credit loss allowance	impaired)	(Credit impaired)	Total
At 1 January 2023	1,846,203	2,663,979	4,510,182
Provision	746,742	2,003,979 551,371	1,298,113
Reversal	(161,408)	(147,022)	(308,430)
Write-off	(462)	(18,585)	(19,047)
Other changes	6,952	37,314	44,266
At 31 December 2023	2,438,027	3,087,057	5,525,084

(3) Five largest accounts receivable and contract assets by debtor at the end of the period:

RMB'000

			Closing balance		
				Proportion to total accounts	
			Accounts	receivable	
	Account	Contract	receivable and	and contract	Credit loss
Entity name	receivable	assets	contract assets	assets(%)	allowance
Entity 1	52,834,010	8,288,331	61,122,341	35.3	115,847
Entity 2	1,501,793	3,821,667	5,323,460	3.1	204,620
Entity 3	25,134	5,332,513	5,357,648	3.1	98,310
Entity 4	2,299,069	1,608,107	3,907,176	2.3	40,239
Entity 5	194,897	2,244,927	2,439,825	1.4	22,508
Total	56,854,903	21,295,545	78,150,450	45.1	481,524

Other descriptions:

As at 31 December 2023, the Group had accounts receivable with a carrying value equivalent to RMB71,595,000 (as at December 31, 2022: RMB857,247,000) as a pledge for the Group to obtain bank loans.

As at 31 December 2023, the accounts receivable balance includes amounts due from related parties of the Group, as detailed in note XIV.5



For the year ended 31 December 2023

VII. NOTES OF CONSOLIDATED FINANCIAL STATEMENTS (continued)

5 Contract assets

(1) Details of contract assets:

RMB'000

	(Closing balance		(Opening balance		
		Credit loss	Carrying		Credit loss Carryii		
Item	Book value	allowance	amount	Book value	allowance	amount	
Sale of goods related	50,038,763	(528,640)	49,510,123	45,551,602	(477,669)	45,073,933	
Engineering business related	11,861,781	(129,706)	11,732,075	4,098,163	(26,871)	4,071,292	
Sub-total	61,900,544	(658,346)	61,242,198	49,649,765	(504,540)	49,145,225	
Less: Contract assets presented under							
other non-current assets	1	1	(27,652,063)	/	/	(23,996,712)	
Total	1	1	33,590,135	/	/	25,148,513	

Note 1: For the sales of goods provided by the Group, it is agreed in the contract that the Group shall pay separately at different phases according to the proportion. The Group recognises revenue at the time of acceptance and delivery of goods, and the right to receive consideration that does not meet the unconditional right to receive payment is recognised as contract assets and presented under contract assets/other non-current assets according to the liquidity.

Note 2: Revenue from project engineering services provided by the Group shall be recognised based on the performance progress, and the contract consideration shall be collected after the customer completes the acceptance check and work settlement. The difference between the revenue recognised based on the performance progress and such consideration shall be recognised as contract assets and presented under contract assets/other non-current assets according to the liquidity.

Warranty provisions from project engineering services provided by the Group and customer settlement, the Group has the unconditional right to collect consideration from customers after the expiration of the warranty period without material quality problems. Therefore, the contract assets formed from this part of the warranty provisions should be recognised as receivable after the end of the quality guarantee period without material quality problems.

As at 31 December 2023, the carrying amount of the Group's contract assets used for pledging amounted to RMB533,276,000 (as at December 31, 2022: contract assets with a carrying amount of RMB567,992,000 were used as pledges for the Group's acquisition of bank loans)

As at 31 December 2023, details of current account balances with related parties included in the balance of contract assets are set out in Note XIV. 5.



For the year ended 31 December 2023

VII. NOTES OF CONSOLIDATED FINANCIAL STATEMENTS (continued)

5 Contract assets (continued)

(2) Analysis of contract assets by categories based on method of provision for credit loss allowance

RMB'000

	Closing balance				Opening l	balance				
	Воо	k value	Credit lo	ss allowance		Воо	k value	Credit los	s allowance	
					Carrying					Carrying
Category	Amount	Percentage (%)	Amount	Percentage (%)	amount	Amount	Percentage (%)	Amount	Percentage (%)	amount
Provision on individual basis	180,555	0.3	(79,894)	44.2	100,661	179,473	0.4	(79,743)	44.4	99,730
Provision on portfolio basis	61,719,989	99.7	(578,452)	0.9	61,141,537	49,470,292	99.6	(424,797)	0.9	49,045,495
Total	61,900,544	100.0	(658,346)	1	61,242,198	49,649,765	100.0	(504,540)	/	49,145,225

(i) Analysis of contract assets for which credit loss allowance is provided on an individual basis:

RMB'000

	Closing balance					
		Credit loss		Reason for		
Item	Book value	allowance	Propertion (%)	provision		
Contract assets with individual						
provision for bad debts	180,555	(79,894)	44.2	Note		

Description of contract assets for which credit loss allowance is provided on an individual basis:

Note: The Group considered the reasonable and evidenced information (including forward-looking information) available in relation to the counterparty, assessed the expected credit losses and accrued loss allowance.



For the year ended 31 December 2023

VII. NOTES OF CONSOLIDATED FINANCIAL STATEMENTS (continued)

5 Contract assets (continued)

(2) Analysis of contract assets by categories based on method of provision for credit loss allowance (continued)

(ii) Analysis of contract assets for which credit loss allowance is provided on a portfolio basis:

Provision on portfolio basis:

RMB'000

Clasica halana	Contract	Closing balance Credit loss	D
Closing balance	Contract assets	allowance	Proportion (%)
Portfolio 1	15,560,545	(23,266)	0.1
Portfolio 2	35,960,217	(384,011)	1.1
Portfolio 3	10,199,227	(171,175)	1.7
Total	61,719,989	(578,452)	/

(3) Provision for credit loss allowance of contract assets

	Lifetime ECL		
	(Non-credit	Lifetime ECL	
Credit loss allowance	impaired)	(Credit impaired)	Total
Balance at 1 January 2023	467,781	36,759	504,540
Provision	184,293	52,319	236,612
Reversal	(74,185)	(1,000)	(75,185)
Write-off	(59)	(5,820)	(5,879)
Other changes	622	(2,364)	(1,742)
Balance at 31 December 2023	578,452	79,894	658,346



For the year ended 31 December 2023

VII. NOTES OF CONSOLIDATED FINANCIAL STATEMENTS (continued)

6 Receivables at FVTOCI

(1) Category of bills receicables at FVTOCI

RMB'000

Item	Closing balance	Opening balance
Bills receivable	8,874,246	5,311,061
Accounts receivable	2,623,853	1,424,514
Total	11,498,099	6,735,575

(2) Bills receivable pledged at the end of the period:

RMB'000

Item	Closing balance
Bank acceptances	147,068
Total	147,068

(3) Bills receivable endorsed or discounted but not matured at the balance sheet date:

Item	Closing balance
Bank acceptances	9,223,121
Commercial acceptances	111,032
Total	9,334,153



For the year ended 31 December 2023

VII. NOTES OF CONSOLIDATED FINANCIAL STATEMENTS (continued)

- 6 Receivables at FVTOCI (continued)
 - (4) Analysis of accounts receivable by categories based on method of provision for credit loss allowance

RMB'000

	Closing balance			Opening balance						
	Воо	Book value Credit loss allowance		Воо	Book value Credit loss allowance					
					Carrying					Carrying
Category	Amount	Percentage (%)	Amount	Percentage (%)	amount	Amount	Percentage (%)	Amount	Percentage (%)	amount
Provision on portfolio basis	11,498,099	100.0	-	0.0	11,498,099	6,735,655	100.0	(80)	0.0	6,735,575
Total	11,498,099	100.0	-	1	11,498,099	6,735,655	100.0	(80)	/	6,735,575

Provision on ECL basis:

	Lifetime ECL (Non-credit		
Credit loss allowance	impaired)	Total	
At 1 January 2023	80	80	
Reversal	(80)	(80)	
At 31 December 2023	-	-	



For the year ended 31 December 2023

VII. NOTES OF CONSOLIDATED FINANCIAL STATEMENTS (continued)

6 Receivables at FVTOCI (continued)

(5) Changes in receivables at FVTOCI and fair value movements during the period

RMB'000

Item	Closing balance
Cost	11,735,442
Fair value	11,498,099
Fair value changes accumulated included in other comprehensive income	(237,343)

(6) Other descriptions

As at 31 December 2023, amounts due from related parties of the Group are set out in Note XIV. 5.

7 Prepayments

(1) Prepayments presented by aging

	Closing k	oalance	Opening balance		
Ageing	Amount	Percentage (%)	Amount	Percentage (%)	
Within 1 year	6,639,192	82.0	6,206,853	81.8	
1 – 2 years	339,124	4.2	232,770	3.1	
2 – 3 years	220,048	2.7	286,325	3.8	
Over 3 years	899,119	11.1	859,981	11.3	
Total	8,097,483	100.0	7,585,929	100.0	



For the year ended 31 December 2023

VII. NOTES OF CONSOLIDATED FINANCIAL STATEMENTS (continued)

7 Prepayments (continued)

(2) Details of prepayments with Top five closing balance

RMB'000

			Proportion to total
		Closing	prepayments
Entity name	Relationship with the Group	balance	(%)
Top 5 prepayments	Third party	1,249,664	15.43

⁽³⁾ As at 31 December 2023, prepayments made to related parties of the Group are set out in Note XIV. 5.

8 Other receivables

Presentation by categories

Item	Closing balance	Opening balance
Interest receivable	_	-
Dividends receivable	467,319	61,813
Other receivables	1,765,216	2,812,696
Total	2,232,535	2,874,509



For the year ended 31 December 2023

VII. NOTES OF CONSOLIDATED FINANCIAL STATEMENTS (continued)

8 Other receivables (continued)

Presentation by categories (continued)

(1) Dividends receivable

RMB'000

Item (or investee)	Closing balance	Opening balance
Related party	470,294	64,265
Third party	-	523
Sub-total	470,294	64,788
Less: Credit loss allowance	(2,975)	(2,975)
Total	467,319	61,813

(2) Analysis by aging

	Closing book	Opening book
Ageing	value	value
Within 1 year	1,306,671	2,207,167
1 – 2 years	237,146	223,823
2 – 3 years	151,911	488,355
3 – 4 years	323,463	80,793
4 – 5 years	41,277	422,552
Over 5 years	776,372	540,802
Sub-total	2,836,840	3,963,492
Less: Credit loss allowance	(1,071,624)	(1,150,796)
Total	1,765,216	2,812,696



For the year ended 31 December 2023

VII. NOTES OF CONSOLIDATED FINANCIAL STATEMENTS (continued)

8 Other receivables (continued)

Presentation by categories (continued)

(3) Categorised by nature:

RMB'000

	Closing book	Opening book
Nature	value	value
Advances paid for others	709,344	830,591
Deposits and securities	598,078	554,265
Others	457,794	1,427,840
Total	1,765,216	2,812,696

(4) Details of provision for credit loss allowance

		Phase 2	Phase 3	
		Lifetime ECL	Lifetime ECL	
	Phase 1	(Non-credit	(Credit	
Credit loss allowance	12-month ECL	impaired)	impaired)	Total
Balance at 1 January 2023	88,950	-	1,061,846	1,150,796
Provision	35,679	_	127,474	163,153
Reversal	(16,808)	_	(23,993)	(40,801)
Write-off	(37)	_	(200,549)	(200,586)
Other changes	(2,975)	_	2,037	(938)
Balance at 31 December 2023	104,809	_	966,815	1,071,624



For the year ended 31 December 2023

VII. NOTES OF CONSOLIDATED FINANCIAL STATEMENTS (continued)

8 Other receivables (continued)

Presentation by categories (continued)

(5) Details of other receivables from debtors with Top 5 closing balance

RMB'000

			Proportion to
			total closing
			balance
			of other
		Closing	receivables
Company name	Nature	balance	(%)
Top 5 other receivables	Related party/Third party	842,701	29.71

9 Inventories

(1) Category of inventories

	Closing balance Opening balance					
		Provision for				
		impairment of			Provision for	
		inventories/			impairment of	
		provision for			inventories/	
		impairment of			Provision for	
		costs to			impairment of	
		fullfill a			costs to fulfil a	
	Book	contract with	Carrying	Book	contract with	Carrying
Item	value	a customer	amount	value	a customer	amount
Raw materials	19,039,344	(733,385)	18,305,959	17,967,608	(721,655)	17,245,953
Work in progress	33,429,955	(1,149,440)	32,280,515	30,695,724	(1,181,603)	29,514,121
Finished goods	16,495,640	(553,470)	15,942,170	16,547,321	(496,079)	16,051,242
Turnover materials	267,680	(15,153)	252,527	275,236	(20,616)	254,620
Commissioned processing						
materials	67,586	(17)	67,569	70,096	(17)	70,079
Total	69,300,205	(2,451,465)	66,848,740	65,555,985	(2,419,970)	63,136,015



For the year ended 31 December 2023

VII. NOTES OF CONSOLIDATED FINANCIAL STATEMENTS (continued)

9 Inventories (continued)

(2) Provision for impairment of inventories and costs to fulfil a contract with a customer

RMB'000

	Opening	Increase	es		Decreases		Closing
Item	balance	Provision	Others	Reversal	Write-off	Others	balance
Raw materials	721,655	140,681	7,999	16,901	105,024	15,025	733,385
Work in progress	1,181,603	134,975	-	19,933	144,444	2,761	1,149,440
Finished goods	496,079	164,992	6,516	13,670	99,111	1,336	553,470
Turnover materials	20,616	1,973	-	7,291	140	5	15,153
Commissioned processing							
materials	17	_	-	-	-	-	17
Total	2,419,970	442,621	14,515	57,795	348,719	19,127	2,451,465

10 Non-current assets due within one year

Item	Closing balance	Opening balance
Loans and advances due within one year (Note VII. 12)	2,084,925	2,280,982
Long-term receivables due within one year (Note VII. 14)	851,994	3,399,606
Debt investments due within one year (Note VII. 13)	193,200	_
Other non-current assets due within one year (Note VII. 26)	1,430,397	339,089
Total	4,560,516	6,019,677



For the year ended 31 December 2023

VII. NOTES OF CONSOLIDATED FINANCIAL STATEMENTS (continued)

11 Other current assets

RMB'000

Item	Closing balance	Opening balance
Withholding VAT	4,084,048	3,307,608
Large deposit certificate	1,143,475	1,360,157
Others	43,429	352,912
Total	5,270,952	5,020,677

12 Loans and advances to customers

Item	Closing balance	Opening balance
Loans and advances made by CRRC Finance	2,095,416	2,295,004
Less: Credit loss allowance	(10,491)	(14,022)
Sub-total	2,084,925	2,280,982
Including: Loans and advances due within one year (Note VII. 10)	2,084,925	2,280,982

		Phase 2 Lifetime ECL	Phase 3 Lifetime ECL		
	Phase 1	(Non-credit	(Credit		
Credit loss allowance	12-month ECL	impaired)	impaired)	Total	
Balance at 1 January 2023	4,265	9,757	_	14,022	
Provision	4,514	5,905	_	10,419	
Reversal	(4,255)	(9,695)	_	(13,950)	
Balance at 31 December 2023	4,524	5,967	_	10,491	



For the year ended 31 December 2023

VII. NOTES OF CONSOLIDATED FINANCIAL STATEMENTS (continued)

13 Debt investments

(1) Details of debt investments

Carrying	
amount	

	(Closing balance		Opening balance				
	Book	Credit loss	Carrying	Book	Credit loss	Carrying		
Item	value	allowance	amount	value	allowance	amount		
Minsheng Bank Interbank								
Certificates of Deposit	981,193	-	981,193	-	-	-		
Ten-year US dollar bonds of								
China Life	375,304	-	375,304	_	-	-		
Ten-year US dollar bonds of								
CITIC Bank	211,953	-	211,953	_	-	-		
Seven-year Medium Term								
Notes of China Aircraft Leasing								
Group Holdings Limited	193,200	-	193,200	189,562	-	189,562		
Others	46,799	(32,759)	14,040	46,799	_	46,799		
Total	1,808,449	(32,759)	1,775,690	236,361	-	236,361		
Less: Debt investments included								
in non-current assets due								
within one year (note								
VII.10)	(193,200)	-	(193,200)	-	-	-		
Total	1,615,249	(32,759)	1,582,490	236,361	_	236,361		



For the year ended 31 December 2023

VII. NOTES OF CONSOLIDATED FINANCIAL STATEMENTS (continued)

14 Long-term receivables

(1) Details of long-term receivables:

RMB'000

	Closing balance			(
	Book	Credit loss	Carrying	Book	Credit loss	Carrying	Discount
Item	value	allowance	amount	value	allowance	amount	rate interval
Financing lease	2,065,744	(1,498,970)	566,774	10,694,258	(2,005,126)	8,689,132	3.6%-12.7%
Sales by instalments and others	7,125,496	(250,357)	6,875,139	5,975,078	(367,201)	5,607,877	1.2%-4.9%
Construction payment and							
Built-transfer receivables	470,262	(336,000)	134,262	726,626	(280,840)	445,786	4.75%
Total	9,661,502	(2,085,327)	7,576,175	17,395,962	(2,653,167)	14,742,795	/
Less: Long-term receivables due within							
one year (Note VII. 10)	1	1	(851,994)	/	/	(3,399,606)	/
Long-term receivables due after one year	1	1	6,724,181	/	/	11,343,189	/

(2) Analysis of Long-term receivables by categories based on method of provision for credit loss allowance

	Closing balance						Opening balance			
	Book	/alue	Credit loss	allowance		Book	value	Credit loss	Credit loss allowance	
		Percentage		Percentage	Carrying		Percentage		Percentage	Carrying
Category	Amount	(%)	Amount	(%)	amount	Amount	(%)	Amount	(%)	amount
Provision on individual basis	9,661,502	100.0	(2,085,327)	21.6	7,576,175	17,395,962	100.0	(2,653,167)	15.3	14,742,795
Total	9,661,502	100.0	(2,085,327)	1	7,576,175	17,395,962	100.0	(2,653,167)	/	14,742,795



For the year ended 31 December 2023

VII. NOTES OF CONSOLIDATED FINANCIAL STATEMENTS (continued)

14 Long-term receivables (continued)

(2) Analysis of Long-term receivables by categories based on method of provision for credit loss allowance (continued)

Analysis of Long-term receivables for which credit loss allowance is provided on an individual basis:

		Closing bal	lance		
		Credit loss	Proportion	Reason for	
Item	Book value	allowance	(%)	provision	
Long-term receivable 1	3,602,532	(3,603)	0.1	Note	
Long-term receivable 2	1,718,794	(26,233)	1.5	Note	
Long-term receivable 3	1,156,282	(2,652)	0.2	Note	
Others	3,183,894	(2,052,839)	64.5	Note	
Total	9,661,502	(2,085,327)	21.6	/	

Description of contract assets for which credit loss allowance is provided on an individual basis:

Note: The Group considered the reasonable and evidenced information (including forward-looking information) available in relation to the counterparty, assessed the expected credit losses and accrued loss allowance.

(3) Provision for credit loss allowance:

RMB'000

	Phase 2 Lifetime ECL	Stage 3 Lifetime ECL	
	(Non-credit	(Credit	
Credit loss allowance	impaired)	impaired)	Total
At 1 January 2022	705.050	1 057 217	2,652,167
At 1 January 2023	795,950	1,857,217	2,653,167
Provision	74,406	256,014	330,447
Reversal	(33,324)	(166,113)	(199,437)
Write-off	_	(348,054)	(348,054)
Other changes	(343,184)	(7,612)	(350,796)
At 31 December 2023	493,848	1,591,479	2,085,327

As at 31 December 2023, the Group has no long-term receivables (31 December 2022: RMB2,909,683,000) as pledge for the Group to obtain bank loans.

As at 31 December 2023, long-term receivables (inclusive of the portion due within one year) due from related parties of the Group are set out in Note XIV. 5.



For the year ended 31 December 2023

VII. NOTES OF CONSOLIDATED FINANCIAL STATEMENTS (continued)

15 Long-term equity investments

					Changes dur	ring the period				
Investee	Opening balance	Increasing investment	Decreasing investment	Investment gains or losses under equity method	Adjustment of other comprehensive income	Other equity movements	Announcement of cash dividends or profits	Provision for impairment loss	Others	Closing balance
I. Joint ventures Wuhu Yunda Rail Transit Construction And										
Operation Co., Ltd. ("Wuhu Yunda") Others	1,557,383 2,569,880	- 160,940	(104,030)	(5,770) 60,116	- 4	- 875	- (148,595)	-	36,943	1,551,613 2,576,133
Sub-total	4,127,263	160,940	(104,030)	54,346	4	875	(148,595)	-	36,943	4,127,746
II. Associates										
China United Insurance Holding Company										
("China United Insurance")	5,358,666	-	-	11,265	13,801	310	(10,000)	-	-	5,374,042
China Foreign Trade Finance Lease	-	3,301,347	-	-	-	-	-	-	-	3,301,347
CRRC Times Electric Vehicle Co., Ltd.	1,102,704	-	-	(301,093)	-	-	-	-	-	801,611
Jinan-Qingdao High-speed Railway Co., Ltd.	1,144,618	-	-	(10,536)	-	-	-	-	-	1,134,082
Others	6,527,503	500,128	(148,400)	344,579	(3,936)	(22,816)	(595,487)	-	38,383	6,639,954
Sub-total	14,133,491	3,801,475	(148,400)	44,215	9,865	(22,506)	(605,487)	-	38,383	17,251,036
Total	18,260,754	3,962,415	(252,430)	98,561	9,869	(21,631)	(754,082)	-	75,326	21,378,782



For the year ended 31 December 2023

VII. NOTES OF CONSOLIDATED FINANCIAL STATEMENTS (continued)

16 Investments in other equity instruments

(1) Details of investments in other equity instruments:

RMB'000

			Ch	nanges during the p	eriod						
				Gains included	Losses included				Accumulated	Accumulated	
				in other	in other			Dividend	gains included	losses included	
				comprehensive	comprehensive			income	in other	in other	
	Opening	Increasing	Decreasing	income during	income during		Closing	recognized	comprehensive	comprehensive	Reason for
Item	balance	investment	investment	the year	the year	Others	balance	during the year	income	income	derecognition
Listed equity instrument investments	996,284	-	59,562	52,977	83,721	1,668	907,646	31,259	52,941	(980,068)	1
Unlisted equity instruments											
investments	1,695,943	230,000	9,297	20,056	36,158	-	1,900,544	35,802	87,024	(23,060)	Note
Total	2,692,227	230,000	68,859	73,033	119,879	1,668	2,808,190	67,061	139,965	(1,003,128)	1

(2) Investments derecognised during the year

RMB'000

	Accumulated gains transferred	Accumulated losses	
	to retained earnings due	transferred to retained earnings due	Reason for
Item	to derecognition	to derecognition	derecognition
Listed equity instrument investments Unlisted equity instruments	-	438 11,020	disposal disposal
Total	_	11,458	_

Other descriptions:

Note: The unlisted equity instrument investments of the Group are investments planned to be held for the long term for the strategic purpose of the Group. Therefore, the above investments are designated as financial assets at FVTOCI by the Group.



For the year ended 31 December 2023

VII. NOTES OF CONSOLIDATED FINANCIAL STATEMENTS (continued)

17 Other non-current financial assets

RMB'000

Item	Closing balance	Opening balance
Financial assets investments: such as perpetual bond	219,564	215,903
Total	219,564	215,903

18 Investment properties

Measurement models of investment properties

(1) Investment properties measured using a cost model

098,428 104,107 103,209 898 - 44,079 44,079 - 158,456	124,774 9,642 - 9,642 12,208 - 12,208 122,208	1,223,202 113,749 103,209 898 9,642 56,287 44,079 12,208 1,280,664
04,107 103,209 898 - 44,079 44,079 - 158,456	9,642 - - 9,642 12,208 - 12,208	113,749 103,209 898 9,642 56,287 44,079 12,208
04,107 103,209 898 - 44,079 44,079 - 158,456	9,642 - - 9,642 12,208 - 12,208	113,749 103,209 898 9,642 56,287 44,079 12,208
103,209 898 - 44,079 44,079 - 158,456	9,642 12,208 – 12,208	103,209 898 9,642 56,287 44,079 12,208
898 - 44,079 44,079 - 158,456	12,208 - 12,208	898 9,642 56,287 44,079 12,208
44,079 44,079 - 158,456	12,208 - 12,208	9,642 56,287 44,079 12,208
44,079 - 158,456	12,208 - 12,208	56,287 44,079 12,208
44,079 - 158,456	- 12,208	44,079 12,208
– 58,456		12,208
	122,200	1,200,001
370 078	31 337	401,415
,	,	63,826
,	,	27,087
,	2,121	34,337
-	2 402	2,402
15.834	,	18,608
,		15,834
-	2 774	2,774
113 244	,	446,633
113,211	33,307	110,033
12 029	_	12,029
	_	187
	_	187
	_	11,842
11,012		11,072
733 370	88.819	822,189
,	,	809,758
	370,078 59,000 24,663 34,337 - 15,834 15,834 12,029 187 187 11,842 733,370 716,321	59,000 4,826 24,663 2,424 34,337 - - 2,402 15,834 2,774 15,834 - - 2,774 413,244 33,389 12,029 - 187 - 11,842 - 733,370 88,819



For the year ended 31 December 2023

VII. NOTES OF CONSOLIDATED FINANCIAL STATEMENTS (continued)

19 Fixed assets

Presented by item

RMB'000

Item	Closing balance	Opening balance
Fixed assets	60,324,620	60,805,505
Disposal of fixed assets	35,281	22,616
Total	60,359,901	60,828,121

Fixed assets

(1) Details of fixed assets:

					Office	
	Land		Machinery &	Motor	equipment &	
Item	assets	Buildings	equipment	vehicles	other equipment	Total
I.COST						
1. Opening balance	279,486	53,590,448	55,332,134	2,798,564	7,334,111	119,334,743
2. Increases	7,361	2,110,495	3,399,515	78,090	621,488	6,216,949
(1) Additions	-	80,899	1,060,717	26,946	236,818	1,405,380
(2) Transfer from construction in progress (Note VII. 20)	-	1,933,918	2,129,785	48,206	350,633	4,462,542
(3) Increase in mergers of enterprises not under the same control	-	-	99,196	880	6,344	106,420
(4) Transfer from investment properties (Note VII. 18)	-	44,079	-	-	-	44,079
(5) Translation differences arising from translation of foreign						
currency financial statements	7,361	51,599	109,817	2,058	27,693	198,528
3.Decreases	4,394	423,564	1,315,105	83,281	412,399	2,238,743
(1)Disposal or retirement	4,394	225,402	1,211,925	79,184	404,711	1,925,616
(2) Disposal of subsidiaries	-	6,129	-	-	6,348	12,477
(3) Transfer to construction in progress (Note VII. 20)	-	63,882	96,153	3,962	88	164,085
(4) Transfer to investment properties (Note VII. 18)	-	103,209	-	-	-	103,209
(5) Translation differences arising from translation of foreign						
currency financial statements	-	24,942	7,027	135	1,252	33,356
4.Closing balance	282,453	55,277,379	57,416,544	2,793,373	7,543,200	123,312,949





For the year ended 31 December 2023

VII. NOTES OF CONSOLIDATED FINANCIAL STATEMENTS (continued)

19 Fixed assets (continued)

Fixed assets (continued)

(1) Details of fixed assets: (continued)

					Office	
	Land		Machinery &	Motor	equipment &	
ltem	assets	Buildings	equipment	vehicles	other equipment	Total
II.Accumulated depreciation						
Opening balance	_	16,944,277	33,728,133	2,062,532	5,242,451	57,977,393
2. Increases	_	1,838,606	3,580,604	156,333	536,226	6,111,769
(1) Provision	_	1,806,135	3,517,475	155,771	516,191	5,995,572
(2) Transfer from investment properties (Note VII. 18)	_	15,834	5,517,175	155,771	510,151	15,834
(3) Translation differences arising from translation of foreign		15,051				15,051
currency financial statements	_	16,637	63.129	562	20,035	100,363
3. Decreases	_	197,417	1,118,829	59,734	279,465	1,655,445
(1) Disposal or retirement	-	139,185	1,042,635	56,360	274,730	1,512,910
(2) Disposal of subsidiaries	_	738	-	_	4,240	4,978
(3) Transfer to construction in progress (Note VII. 20)	_	17,927	69,830	3,260	57	91,074
(4) Transfer to investment properties (Note VII. 18)	-	34,337	-	-	_	34,337
(5) Translation differences arising from translation of foreign						
currency financial statements	-	5,230	6,364	114	438	12,146
4. Closing balance	-	18,585,466	36,189,908	2,159,131	5,499,212	62,433,717
III. Provision for impairment						
1. Opening balance	-	65,392	426,280	44,042	16,131	551,845
2. Increases	-	554	25,924	418	1,100	27,996
(1) Provision	-	-	22,719	418	306	23,443
(2) Translation differences arising from translation of foreign						
currency financial statements	-	367	3,205	-	794	4,366
(3) Transfer from investment properties (Note VII. 18)	-	187	-	-	-	187
3. Decreases	-	426	24,558	22	223	25,229
(1) Disposal or retirement	-	426	24,034	17	223	24,700
(2) Transfer to construction in progress (Note VII. 20)	-	-	524	5	-	529
4. Closing balance	-	65,520	427,646	44,438	17,008	554,612
IV. Carrying amount						
1. Carrying amount at the end of the period	282,453	36,626,393	20,798,990	589,804	2,026,980	60,324,620
2. Carrying amount at the beginning of the period	279,486	36,580,779	21,177,721	691,990	2,075,529	60,805,505



For the year ended 31 December 2023

VII. NOTES OF CONSOLIDATED FINANCIAL STATEMENTS (continued)

19 Fixed assets (continued)

Fixed assets (continued)

(2) Details of rent-out fixed assets under operating leases:

RMB'000

	Carrying
	amount at the end of
Item	the period
Machinery and equipment	24,112
Motor vehicles	5,065
Office equipment and other equipment	5
Total	29,182

(3) Details of fixed assets of which property right certificates had not been obtained yet:

		Reasons for having not obtained the
Item	Carrying amount	property right certificates
Buildings	2,143,010	In process



For the year ended 31 December 2023

VII. NOTES OF CONSOLIDATED FINANCIAL STATEMENTS (continued)

19 Fixed assets (continued)

Disposal of fixed assets

RMB'000

Item	Closing balance	Opening balance
Buildings	16,473	8,324
Machinery and equipment	10,895	9,687
Office and other equipment	112	52
Motor vehicles	7,801	4,553
Total	35,281	22,616

Other descriptions:

As at 31 December 2023, the Group has buildings and machinery and equipment with carrying amount equivalent to RMB222,488,000 (31 December 2022: RMB228,524,000) as collateral for the Group to obtain bank loans. Except for the fixed assets used as collateral, there was no other restriction on the ownership of fixed assets as at 31 December 2023.

20 Construction in progress

Presented by item

Item	Closing balance	Opening balance
Construction in progress	4,518,120	4,105,330
Materials for construction of fixed assets	836	6,266
Total	4,518,956	4,111,596



For the year ended 31 December 2023

VII. NOTES OF CONSOLIDATED FINANCIAL STATEMENTS (continued)

20 Construction in progress (continued)

Construction in progress

(1) Details of construction in progress

RMB'000

	Closing balance			Opening balance			
	Book	Provision for	Carrying	Book	Provision for	Carrying	
Item	value	impairment	amounts	value	impairment	amounts	
Construction in progress	4,523,553	(5,433)	4,518,120	4,110,376	(5,046)	4,105,330	
Total	4,523,553	(5,433)	4,518,120	4,110,376	(5,046)	4,105,330	

(2) Changes in significant construction in progress for the period

RMB'000

													Including:		
				Transfers to						Percentage of			Interest	Capitalisation	
				fixed assets	Transfer to	Transfer to				actual cost	Project	Accumulated	capitalised	rate of	
		Opening		during the	intangible	investment	Transfer from		Closing	to budget	progress	capitalized	in the current	interests	Sources of
ltem	Budget	balance	Increases	period	assets	properties	fixed assets	Others	balance	(%)	(%)	interest	period	(%)	funding
Construction in Progress	26,604,743	4,110,376	5,468,347	(4,462,542)	(556,802)	(898)	72,482	(107,410)	4,523,553	1	1	60,277	13,339	/	Proceeds, borrowings and self-raised
															self-raised

Materials for construction of fixed assets

(3) Details of materials for construction of fixed assets

	Closing balance			Opening balance			
	Book	Provision for	Carrying	Book	Provision for	Carrying	
Item	value	impairment	amount	value	impairment	amount	
Specialised materials	18	_	18	8	-	8	
Specialised equipment	818	-	818	6,258	-	6,258	
Total	836	_	836	6,266	-	6,266	



For the year ended 31 December 2023

VII. NOTES OF CONSOLIDATED FINANCIAL STATEMENTS (continued)

21 Right-of-use assets

	Plant &	Machinery &	Motor	Office & other	
Item	buildings	equipment	vehicles	equipment	Total
1.000					
I. COST					
1. Opening balance	2,289,330	207,063	81,593	18,472	2,596,458
2. Increases	983,481	140,074	36,169	41,428	1,201,152
(1) Newly rented	946,745	111,246	26,988	40,080	1,125,059
(2) Translation differences arising from translation of foreign					
currency financial statements	32,547	4,095	9,127	1,348	47,117
(3) Increase in mergers of enterprises not under the					
same control	4,189	24,733	54	-	28,976
3. Decreases	350,841	93,991	29,448	9,036	483,316
(1) Expiry of lease contract	251,347	74,801	29,448	9,036	364,632
(2) Translation differences arising from translation of foreign					
currency financial statements	10,336	17,986	-	_	28,322
(3) Disposal of subsidiaries	89,158	1,204	-	_	90,362
4. Closing balance	2,921,970	253,146	88,314	50,864	3,314,294
II. Accumulated depreciation					
1. Opening balance	1,061,120	24,372	51,133	17,058	1,153,683
2. Increases	520,732	68,230	19,753	32,156	640,871
(1) Provision	496,845	65,636	16,809	31,342	610,632
(2) Translation differences arising from translation of foreign					
currency financial statements	23,887	2,594	2,944	814	30,239
3. Decreases	253,688	76,701	21,105	9,036	360,530
(1) Expiry of lease contract	220,260	66,131	21,105	9,036	316,532
(2) Translation differences arising from translation of foreign					
currency financial statements	795	9,366	_	_	10,161
(3) Disposal of subsidiaries	32,633	1,204	_	_	33,837
4. Closing balance	1,328,164	15,901	49,781	40,178	1,434,024
III. Carrying amount	11	- 1	.,	., -	, - ,
Carrying amount at the end of the period	1,593,806	237,245	38,533	10,686	1,880,270
Carrying amount at the beginning of the period	1,228,210	182,691	30,460	1,414	1,442,775



For the year ended 31 December 2023

VII. NOTES OF CONSOLIDATED FINANCIAL STATEMENTS (continued)

22 Intangible assets

(1) Details of intangible assets

		Proprietary technology, technical know-how &			Backlog orders & technical service	
	Land	franchise	Software	Customer	preferential	
Item	use rights	rights	licences	relationship	contracts	Total
I. COST						
1. Opening balance	16,742,040	5,189,971	4,202,549	367,144	2,170	26,503,874
2. Increases	411,098	743,634	519,984	8,925	57,000	1,740,641
(1) Transfer from construction in progress (Note	111,000	7 13,03 1	317,701	0,723	37,000	1,7 10,0 11
VII. 20)	240,467	5,840	310,495	_	_	556,802
(2) Additions	157,308	8,327	149,976	_	_	315,611
(3) Increase in mergers of enterprises not under	137,500	0,527	115,570			313,011
the same control	_	235,517	14,622	_	57,000	307,139
(4) Transfer from development expenditure		233517	1 1,022		37,000	301,133
(Note VII. 23)	_	453,485	29,787	_	_	483,272
(5) Transfer from investment properties (Note V.		100/100	25/1 01			100/272
18)	12.208	_	_	_	_	12,208
(6) Translation differences arising from	12/200					12,200
translation of foreign currency financial						
statements	1.115	40,465	15,104	8,925	_	65,609
3. Decreases	56,656	303,777	226,266	-	_	586,699
(1) Transfer to investment properties (Note VII.			.,			,
18)	9,642	_	_	_	_	9,642
(2) Disposal	46.805	303,777	222,975	_	_	573,557
(3) Translation differences arising from	.,		,			,
translation of foreign currency financial						
statements	209	_	65	_	_	274
(4) Disposal of subsidiaries	_	-	3,226	_	_	3,226





For the year ended 31 December 2023

VII. NOTES OF CONSOLIDATED FINANCIAL STATEMENTS (continued)

22 Intangible assets (continued)

(1) Details of intangible assets (continued)

		Proprietary technology, technical know-how &			Backlog orders & technical service	
ltem	Land use rights	franchise rights	Software licences	Customer relationship	preferential contracts	Total
item	use rigitis	rigitis	licelices	relationship	Contracts	IUlai
4. Closing balance	17,096,482	5,629,828	4,496,267	376,069	59,170	27,657,816
II. Accumulated amortisation						
1. Opening balance	3,907,888	3,142,389	2,932,622	240,763	2,170	10,225,832
2. Increases	308,450	376,335	357,441	12,929	8,143	1,063,298
(1) Provision	305,676	375,591	347,308	7,702	8,143	1,044,420
(2) Transfer from investment properties (Note						
VII. 18)	2,774	-	_	_	_	2,774
(3) Translation differences arising from						
translation of foreign currency financial						
statements	_	744	10,133	5,227	_	16,104
3. Decreases	7,653	297,239	224,255	_	_	529,147
(1) Disposal	5,187	297,239	222,973	_	_	525,399
(2) Transfer from investment properties (Note V.	-,	. ,	,			,
18)	2,402	_	_	_	_	2,402
(3) Translation differences arising from	-,					-,
translation of foreign currency financial						
statements	64	_	70	_	_	134
(4) Disposal of subsidiaries	_	_	1,212	_	_	1,212
4. Closing balance	4,208,685	3,221,485	3,065,808	253,692	10,313	10,759,983
III. Provision for impairment	1,200,003	5,221,103	3,003,000	233,072	10,515	10,737,703
1. Opening balance	1.120	58.023	770	115,085	_	174,998
2. Increases	-	50,025	-	2,051	_	2,051
(1) Provision	_	_	_	2,031	_	2,051
(2) Translation differences arising from						
translation of foreign currency financial						
statements				2.051		2,051
3. Decreases		_	_	2,031	_	2,031
(1) Write-off	_	_	_	_	_	_
(2) Disposal of subsidiaries	_	_	_	_	_	_
4. Closing balance	1,120	58,023	770	117,136	_	177,049
V. Carrying amount	1,120	30,023	770	117,130	_	177,049
Carrying amount at the end of the period	12,886,677	2,350,320	1,429,689	5,241	48,857	16,720,784
Carrying amount at the beginning of the period	12,833,032	2,550,520 1,989,559		11,296	40,037	16,103,044
2. Carrying amount at the beginning of the period	12,033,032	לככ,לסל, ו	1,269,157	11,290		10,103,044



For the year ended 31 December 2023

VII. NOTES OF CONSOLIDATED FINANCIAL STATEMENTS (continued)

22 Intangible assets (continued)

(2) Details of land use rights of which property right certificates had not been obtained

RMB'000

		not obtained the
ltem	Carrying amount	property right certificates
Project land	174,682	In progress

Other descriptions:

As at 31 December 2023, the Group has intangible assets with a carrying amount equivalent to RMB760,152,000(31 December 2022: RMB808,924,000) as collateral.

23 Development expenditures

		Increases		Decre	ases	
	Balance at the			Recognised		
	beginning of	Internal		as intangible	Transfer to	
Item	the year	development	Others	assets	profit or loss	Closing balance
Development expenditures	749,396	14,809,227	4,165	483,272	14,363,696	715,820



For the year ended 31 December 2023

VII. NOTES OF CONSOLIDATED FINANCIAL STATEMENTS (continued)

24 Goodwill

(1) Book value of goodwill

RMB'000

				Changes in foreign	
	Opening			exchange	Closing
Name of investees	balance	Increases	Decreases	rates	balance
CRRC Zhuzhou Locomotive and its subsidiaries	56,934	-	-	-	56,934
CRRC Tangshan and its subsidiaries	36,379	-	_	_	36,379
CRRC Zhuzhou Institute and its subsidiaries	1,225,964	31,134	-	79,635	1,336,733
Other	13,849	-	-	-	13,849
Total	1,333,126	31,134	-	79,635	1,443,895

(2) Provision for impairment losses of goodwill

RMB'000

	Opening			Changes in foreign exchange	Closing
Name of investees	balance	Increases	decreases	rates	balance
CRRC Zhuzhou Locomotive and its subsidiaries	20,156	_	-	_	20,156
CRRC Zhuzhou Institute and its subsidiaries(note)	1,051,231	-	-	65,102	1,116,333
Total	1,071,387	-	_	65,102	1,136,489

Note: In 2019, Zhuzhou Times New Materials, a subsidiary of CRRC Zhuzhou Law Firm, made a full provision for the impairment of the goodwill of BOGE in Germany.



For the year ended 31 December 2023

VII. NOTES OF CONSOLIDATED FINANCIAL STATEMENTS (continued)

25 Deferred tax assets/Deferred tax liabilities

(1) Deferred tax assets before offsetting

	Closing balance		Opening b	alance
	Deductible		Deductible	
	temporary	Deferred	temporary	Deferred
Item	differences	tax assets	differences	tax assets
Expected warranty provisions	8,675,690	1,301,354	8,333,194	1,249,979
Provision for impairment of assets	2,137,201	406,068	2,161,625	399,148
Provision for credit losses	4,010,569	611,287	3,729,324	648,485
Unrealised profit from internal transactions	2,499,434	455,147	1,768,204	300,595
Estimated losses	196,984	31,813	636,717	97,911
Government grants	2,300,281	345,042	2,154,978	332,750
Accrued expenses	1,925,031	308,005	1,463,747	264,339
Unpaid employee salaries	405,546	62,860	369,408	59,144
Deductible tax losses	6,073,377	958,846	5,445,828	918,063
Changes in fair value of investments in				
other equity instruments	644,024	121,720	564,633	101,690
Changes in fair value of receivables at FVTOCI	187,880	31,940	138,005	24,194
Lease liabilities	1,279,506	224,057	1,096,357	199,771
Others	1,563,480	281,427	1,560,529	281,218
Total	31,899,003	5,139,566	29,422,549	4,877,287



For the year ended 31 December 2023

VII. NOTES OF CONSOLIDATED FINANCIAL STATEMENTS (continued)

25 Deferred tax assets/Deferred tax liabilities (continued)

(2) Deferred tax liabilities before offsetting

RMB'000

	Closing balance		Opening b	palance
	Taxable		Taxable	
	temporary	Deferred	temporary	Deferred
Item	differences	tax liabilities	differences	tax liabilities
Adjustment on fair value of acquisition of subsidiaries	291,228	55,333	223,018	42,373
Depreciation difference due to inconsistency of				
depreciation period between tax law and accounting	3,740,802	617,232	4,421,741	751,696
Changes in fair value of investments in other equity				
instruments	114,721	19,503	355,803	62,266
Gains on changes in fair value during the holding				
period of the financial assets at fair value through				
profit or loss	725,092	181,273	682,220	170,555
Right-of-use assets	1,244,544	217,935	1,080,063	197,214
Others	3,873,372	748,719	1,895,874	322,238
Total	9,989,759	1,839,995	8,658,719	1,546,342

(3) Deferred tax assets/liabilities after offsetting

	Amount of	Balances of	Amount of	Balances of
	offsetting of	deferred tax	offsetting of	deferred tax
	deferred tax	assets or	deferred tax	assets or
	assets and	liabilities after	assets and	liabilities after
	liabilities at	offsetting at	liabilities at	offsetting at
	the end of	the end of	the beginning	the beginning of
Item	the period	the period	of the period	the period
Deferred tax assets	1,268,093	3,871,473	1,246,483	3,630,804
Deferred tax liabilities	1,268,093	571,902	1,246,483	299,859



For the year ended 31 December 2023

VII. NOTES OF CONSOLIDATED FINANCIAL STATEMENTS (continued)

25 Deferred tax assets/Deferred tax liabilities (continued)

(4) Details of unrecognised deferred tax assets

RMB'000

Item	Closing balance	Opening balance
Deductible temporary differences	12,236,165	12,313,251
Deductible tax losses	17,517,744	19,331,268
Total	29,753,909	31,644,519

(5) Deductible tax losses, for which no deferred tax assets were recognised, will expire in the following years

Year	Closing balance	Opening balance
2023	-	3,575,487
2024	1,905,020	2,132,876
2025	1,690,112	1,747,644
2026	1,992,606	2,051,995
2027	2,979,753	3,024,433
2028	2,143,594	905,489
2029	1,112,957	1,136,623
2030	841,524	868,221
2031	1,026,844	1,041,857
2032	2,597,424	2,846,643
2033	1,227,910	-
Total	17,517,744	19,331,268



For the year ended 31 December 2023

VII. NOTES OF CONSOLIDATED FINANCIAL STATEMENTS (continued)

26 Other non-current assets

RMB'000

Item	Closing balance	Opening balance
rem	bulance	Balarice
Contract assets (Note VII. 5)	27,652,063	23,996,712
Prepayment of intangible assets	678,544	705,988
Prepayments of engineering equipment	1,450,788	498,177
Large deposit certificate	4,644,969	3,943,346
Others	2,032,161	1,914,900
Sub-total	36,458,525	31,059,123
Less: Other non-current assets due within one year (Note VII.10)	1,430,397	339,089
Total	35,028,128	30,720,034

As at 31 December 2023, prepayments made to related parties of the Group in the balance of other non-current assets are set out in Note XIV. 5.

27 Assets with restrictive ownership title or right of use

	Closing balance				Opening balance			
	Carrying	Carrying	Reason for	Notes for	Carrying	Carrying	Reason for	Notes for
ltem	amount	value	restriction	restriction	amount	value	restriction	restriction
Cash and bank balances	2,694,609	2,694,609	Other	Note VII.1	2,541,311	2,541,311	Other	Note VII.1
Bills receivable	3,088,023	3,079,191	Other	Note VII.3	10,470,985	10,458,987	Other	Note VII.3
Accounts receivable	71,640	71,595	Pledge	Note VII.4	858,994	857,247	Pledge	Note VII.4
Receivables at FVTOCI	147,068	147,068	Other	Note VII.6	27,816	27,816	Other	Note VII.6
Long-term receivables	-	-		Note VII.14	2,974,929	2,909,683	Pledge	Note VII.14
Contract assets (including current								
and non-current components)	553,830	553,276	Pledge	Note VII.5	568,561	567,992	Pledge	Note VII.5
Fixed assets	275,399	222,488	collateral	Note VII.19	272,761	228,524	collateral	Note VII.19
Intangible assets	861,544	760,152	collateral	Note VII.22	873,272	808,924	collateral	Note VII.22
Total	7,692,113	7,528,379	1	1	18,588,629	18,400,484	/	/



For the year ended 31 December 2023

VII. NOTES OF CONSOLIDATED FINANCIAL STATEMENTS (continued)

28 Short-term borrowings

Category of short-term borrowings

RMB'000

Item	Closing balance	Opening balance
Pledged loans	631,073	2,125,703
Credit loans	7,498,783	11,502,027
Total	8,129,856	13,627,730

Description of short-term borrowings classification:

As at 31 December 2023, the annual interest rate of short-term borrowings ranged from 0.12%-5.91% (31 December 2022: 0.12%-9.57%).

As at 31 December 2023, short-term borrowings from related parties of the Group are set out in Note XIV. 4.

29 Bills payable

(1) Details of bills payable:

RMB'000

Category	Closing balance	Opening balance
Commercial acceptance bills	1,233,025	1,505,074
Bank acceptance bills	25,603,306	26,186,229
Total	26,836,331	27,691,303

30 Account payable

(1) Details of accounts payable

Item	Closing balance	Opening balance
Related parties	7,738,039	6,173,252
Third parties	146,295,689	124,784,451
Total	154,033,728	130,957,703



For the year ended 31 December 2023

VII. NOTES OF CONSOLIDATED FINANCIAL STATEMENTS (continued)

30 Account payable (continued)

(2) Ageing analysis of accounts payable

RMB'000

	Closing	Opening
Item	balance	balance
Within 1 year	145,412,694	123,670,940
1-2 year	4,644,954	3,449,524
2-3 year	1,655,690	1,362,084
over 3 years	2,320,390	2,475,155
Total	154,033,728	130,957,703

Other descriptions:

The ageing of accounts payable of the Group is classified based on the invoicing date.

As at 31 December 2023, details of accounts payable due to related parties are set out in Note XIV. 5.

31 Receipts in advance

(1) Details of receipts in advance:

RMB'000

Item	Closing balance	Opening balance
Related parties	2,167	2,010
Third parties	9,528	12,057
Total	11,695	14,067

Other descriptions:

As at 31 December 2023, details of receipts payable due to related parties are set out in Note XIV. 5.



For the year ended 31 December 2023

VII. NOTES OF CONSOLIDATED FINANCIAL STATEMENTS (continued)

32 Contract liabilities

Details of contract liabilities

RMB'000

	Closing	Opening
Item	balance	balance
Sale of goods related (Note 1)	22,211,301	22,866,914
Project contracting services related (Note 2)	966,859	874,991
Sub-total	23,178,160	23,741,905
Less: Contract liabilities presented under		
other non-current liabilities (Note V. 46)	(1,315)	(9,415)
Total	23,176,845	23,732,490

Other descriptions:

Note 1: As at 31 December 2023, the acceptance and transfer of certain sales of goods of the Group was later than the customer's payment, generating contract liabilities related to the contract on sales of goods.

Note 2: As at 31 December 2023, the Group's contract liabilities related to the project contracting service contracts represented the excess of the settled amount over revenue recognised based on the progress of construction.

As at 31 December 2023, details of current account balances with related parties included in the balance of contract liabilities are set out in Note XIV. 5.

33 Deposits from banks and other financial institutions

RMB'000

	31 December	31 December
Item	2023	2022
customer deposits of CRRC Finance	5,816,950	3,153,979
Total	5,816,950	3,153,979

As at 31 December 2023, details of deposits from banks and other financial institutions with related parties are set out in Note XIV.5.



For the year ended 31 December 2023

VII. NOTES OF CONSOLIDATED FINANCIAL STATEMENTS (continued)

34 Employee benefits payable

(1) Details of employee benefits payable

RMB'000

	Opening			Closing
Item	balance	Increases	Decreases	balance
I. Short-term employee benefits	1,857,972	31,422,172	31,449,469	1,830,675
II. Post-employment benefits-Defined				
contribution plan	256,962	4,248,621	4,445,506	60,077
III. Labour expenditures	1,898	1,464,003	1,463,495	2,406
IV. Post-employment benefits due within				
one year-Net liabilities in defined benefit plan				
(Chinese Mainland)	166,861	114,670	139,212	142,319
V. Post-employment benefits due within				
one year-Net liabilities in defined benefit plan				
(other countries and regions)	5,877	28,758	18,728	15,907
Total	2,289,570	37,278,224	37,516,410	2,051,384

2) Presentation of short-term benefits

	Opening			Closing
Item	balance	Increases	Decreases	balance
I. Salaries, bonuses, allowances and subsidies	460,198	23,841,452	23,800,037	501,613
II. Welfare benefits	418,683	1,656,294	1,657,044	417,933
III. Social insurances	124,693	2,059,892	2,078,274	106,311
Including: Medical insurance	114,238	1,845,195	1,856,989	102,444
Work-related injury insurance	10,672	170,853	177,410	4,115
Maternity insurance	(217)	43,844	43,875	(248)
IV. Housing funds	56,935	2,273,632	2,291,881	38,686
V. Employee union funds and staff education funds	414,818	804,270	737,932	481,156
VI. Others	382,645	786,632	884,301	284,976
Total	1,857,972	31,422,172	31,449,469	1,830,675



For the year ended 31 December 2023

VII. NOTES OF CONSOLIDATED FINANCIAL STATEMENTS (continued)

34 Employee benefits payable (continued)

(3) Details of defined contribution plan

RMB'000

	Opening			Closing
Item	balance	Increases	Decreases	balance
1. Basic pension insurance	221,085	3,147,338	3,326,587	41,836
2. Unemployment insurance	8,269	122,429	128,884	1,814
3. Enterprise annuity	27,608	978,854	990,035	16,427
Total	256,962	4,248,621	4,445,506	60,077

Other descriptions:

Employees of the Group are required to participate in defined contribution schemes which are administered and operated by the local municipal government. The Group contributes funds which are calculated on certain percentage as agreed by the local municipal government to the scheme. The Group's contributions to the defined contribution plan, including the social pension insurance schemes and the annuity plan, are recognised as expenses when incurred. As at 31 December 2023 and 31 December 2022, there are no forfeited contributions that may be used by the Group to reduce the existing level of contribution (as at 31 December 2022 and 31 December 2021: nil).

35 Tax payable

Item	Closing balance	Opening balance
VAT	1,544,833	1,721,921
Enterprise income tax	949,824	707,485
Individual income tax	363,481	302,798
City maintenance and construction tax	90,992	101,859
Education surcharges	68,690	74,335
Property tax	47,499	52,140
Land use tax	23,367	25,800
Others	199,415	106,732
Total	3,298,101	3,093,070



For the year ended 31 December 2023

VII. NOTES OF CONSOLIDATED FINANCIAL STATEMENTS (continued)

36 Other payables

(1) Presented by item

RMB'000

	Closing	Opening
Item	balance	balance
Interests payable	-	13,593
Dividends payable	462,255	535,223
Other payables	19,780,936	13,315,356
Total	20,243,191	13,864,172

(2) Interest payable

RMB'000

Item	Closing balance	Opening balance
Loan interests	_	13,593
Total		13,593

(3) Dividends payable

	Closing	Opening
Item	balance	balance
Related parties	125,171	94,501
Third parties	337,084	440,722
Total	462,255	535,223



For the year ended 31 December 2023

VII. NOTES OF CONSOLIDATED FINANCIAL STATEMENTS (continued)

36 Other payables (continued)

(4) Other payable

Details of other payables by nature are as follows:

RMB'000

	Closing	Opening
Item	balance	balance
Borrowings from CRRC Group	10,050,690	3,133,880
Collections on behalf of other parties	3,351,506	2,909,110
Payments for equipment and projects	1,584,766	1,626,940
Deposits and securities, housing fund, and		
public facilities maintenance funds	1,165,137	1,520,002
Technology royalties and research expenditures	487,915	497,675
Utilities, repair and transportation expenses	274,988	304,587
Others	2,865,934	3,323,162
Total	19,780,936	13,315,356

Other descriptions:

As at 31 December 2023, details of other payables due to related parties are set out in Note XIV. 5.



For the year ended 31 December 2023

VII. NOTES OF CONSOLIDATED FINANCIAL STATEMENTS (continued)

37 Non-current liabilities due within one year

RMB'000

	Closing	Opening
Item	balance	balance
Long-term borrowings due within one year (Note VII. 39)	835,822	801,245
Bonds payable due within one year (Note VII. 40)	-	2,570,537
Long-term payables due within one year (Note VII. 42)	39,783	39,063
Lease liabilities due within one year (Note VII. 41)	458,358	382,440
Provisions due within one year (Note VII. 44)	2,918,572	2,679,276
Other non-current liabilities due within one year (Note VII. 46)	136	520
Total	4,252,671	6,473,081

Other descriptions:

As at 31 December 2023, details of current account balances with related parties included in the balance of non-current liabilities due within one year are set out in Note XIV. 5.

38 Other current liabilities

Details of other current liabilities:

ltem	Closing balance	Opening balance
Output VAT tax to be transferred and received VAT in advance	2,445,225	2,466,039
Total	2,445,225	2,466,039



For the year ended 31 December 2023

VII. NOTES OF CONSOLIDATED FINANCIAL STATEMENTS (continued)

38 Other current liabilities (continued)

The movements of short-term debentures payable:

Name of bonds	Par value	Issuing date	Maturity period	lssuance amount	Opening balance	Issuance during the period	Accrued interests at par value	Amortisation of premium or discounts	Current period	Closing balance
CRRC's Phase VIII Super short-term financing bi	ills									
in 2023	100 per piece	26/10/2023	56	3,000,000	-	3,000,000	10,080	-	(3,010,080)	-
CRRC's Phase VII Super short-term financing bil	lls									
in 2023	100 per piece	09/10/2023	79	3,000,000	-	3,000,000	13,311	-	(3,013,311)	-
CRRC's Phase VI Super short-term financing bill	s									
in 2023	100 per piece	01/09/2023	60	3,000,000	-	3,000,000	10,110	-	(3,010,110)	-
CRRC's Phase V Super short-term financing bills	S									
in 2023	100 per piece	01/09/2023	60	3,000,000	-	3,000,000	10,110	-	(3,010,110)	-
CRRC's Phase IV Super short-term financing bill	S									
in 2023	100 per piece	16/06/2023	92	2,000,000	-	2,000,000	9,729	-	(2,009,729)	-
CRRC's Phase III Super short-term financing bill	S									
in 2023	100 per piece	16/06/2023	30	2,000,000	-	2,000,000	3,173	-	(2,003,173)	-
CRRC's Phase II Super short-term financing bills	5									
in 2023	100 per piece	30/03/2023	270	3,000,000	-	3,000,000	49,488	-	(3,049,488)	-
CRRC's Phase I Super short-term financing bills	in									
2023	100 per piece	14/02/2023	90	4,000,000	-	4,000,000	20,121	-	(4,020,121)	-
Total	/	/	1	23,000,000	-	23,000,000	126,122	-	(23,126,122)	-



For the year ended 31 December 2023

VII. NOTES OF CONSOLIDATED FINANCIAL STATEMENTS (continued)

39 Long-term borrowings

Long-term borrowings by category

RMB'000

	Closing	Opening
Item	balance	balance
Credit loans	2,523,977	1,783,915
Pledged loans	5,144,698	4,937,867
Mortgage loans	152,007	175,585
Total	7,820,682	6,897,367
Less: Long-term borrowings due within one year	(835,822)	(801,245)
Including: Credit loans	(596,166)	(81,195)
Pledged loans	(157,466)	(688,033)
Mortgage loans	(82,190)	(32,017)
Long-term borrowings due after one year	6,984,860	6,096,122
Including: Credit loans	1,927,811	1,702,720
Pledged loans	4,987,232	4,249,834
Mortgage loans	69,817	143,568

Other descriptions including range of interest rates:

Analysis of long-term borrowings due after one year is as follows:

RMB'000

Subsequent to the balance sheet date	Closing balance	Opening balance
1-2 years	1,617,289	1,796,648
2-5 years	647,625	1,449,807
Over 5 years	4,719,946	2,849,667
Total	6,984,860	6,096,122

As at 31 December 2023, the annual interest rate of long-term borrowings ranged from 0.12% to 12.53% (31 December 2022: 0.20%-12.54%).



For the year ended 31 December 2023

VII. NOTES OF CONSOLIDATED FINANCIAL STATEMENTS (continued)

40 Bonds payable

(1) Bonds payable

RMB'000

	Closing	Opening
Item	balance	balance
Corporate bonds	-	2,570,537
Less: Bonds payable due within one year (Note VII. 37)	-	(2,570,537)
Bonds payable due after one year	-	_
Total	-	-

(2) Movements of bonds payable (excluding other financial instruments classified as financial liabilities, such as preference shares and perpetual bonds):

						Issuance	Accrued	Amortisation		
			Maturity	Issuance	Opening	during	interests at	of premium	Current	Closing
Name of bonds	Par value	Issuing date	period	amount	balance	the period	par value	or discounts	period	balance
CSR 2013 Corporate Bonds (Phase I)										
(Ten-year Term)	100 per piece	2013-04-22	10 years	1,500,000	1,548,312	-	26,688	-	(1,575,000)	-
CRRC 2020 Phase I Corporate Bonds	100 per piece	2020-04-01	3 years	1,000,000	1,022,225	-	7,275	-	(1,029,500)	-
Total	/	1	/	2,500,000	2,570,537	-	33,963	-	(2,604,500)	-
Less: Bonds payable due within										
one year (Note VII.37)	/	/	/	/	(2,570,537)	/	/	/	/	-
Bonds payable due after one year	/	/	/	/	-	/	/	/	/	-



For the year ended 31 December 2023

VII. NOTES OF CONSOLIDATED FINANCIAL STATEMENTS (continued)

41 Lease liabilities

RMB'000

Item	Closing balance	Opening balance
Lease liabilities Less: Lease liabilities included in non-current liabilities due within one year (Note VII. 37)	2,003,544 (458,358)	1,533,295
Total	1,545,186	1,150,855
Lease liabilities due over one year	1,545,186	1,150,855

Other descriptions:

As at 31 December 2023, the lease liability (including the one-year maturity) due to the related parties are set out in Note XIV. 5.

Analysis of lease liabilities due after one year is as follows:

	Closing
Subsequent to the balance sheet date:	balance
1 – 2 years	416,717
2 – 5 years	771,240
Over 5 years	678,785
Total undiscounted payments	1,866,742
Less: Unrecognised finance charges	(321,556)
Lease liabilities due over one year	1,545,186



For the year ended 31 December 2023

VII. NOTES OF CONSOLIDATED FINANCIAL STATEMENTS (continued)

42 Long-term payables

Presented by item

RMB'000

	Closing	Opening
Item	balance	balance
Long-term payables	249,334	79,210
Special payables	1,265	1,265
Total	250,599	80,475
Less: Presented under non-current liabilities due within one year		
(Note VII. 37)	(39,783)	(39,063)
Long-term payables due over one year	210,816	41,412

Long-term payables

(1) Details of long-term payables by nature are as follows:

	Closing	Opening
Item	balance	balance
Purchase of fixed assets by instalment, etc.	249,334	79,210
Less: Long-term payables due within one year	(38,518)	(37,798)
Long-term payables due over one year	210,816	41,412



For the year ended 31 December 2023

VII. NOTES OF CONSOLIDATED FINANCIAL STATEMENTS (continued)

42 Long-term payables

Special payables

(1) Details of special payables by nature are as follows:

RMB'000

	Opening			Closing
Item	balance	Increases	Decreases	balance
Research & development of the				
overall solution and prototype				
system of embedded system				
of the rail transit equipment	614	_	_	614
Others	651	_	_	651
Total	1,265	-	-	1,265
Less: Special payables due within one year	(1,265)	-	-	(1,265)
Special payables due over one year	/	_	-	1

43 Long-term employee benefits payable

(1) Table of long-term employee benefits payable

		RMB'000
	Closing	Opening
Item	balance	balance
I. Post-employment benefits-liabilities in defined benefit plan (Mainland		
China) (Note 1)	1,220,372	1,397,155
II. Post-employment benefits-liabilities in defined benefit plan (Other		
countries and regions) (Note 2)	893,493	741,199
III. Other long-term benefits	221,318	334,331
Total	2,335,183	2,472,685



For the year ended 31 December 2023

VII. NOTES OF CONSOLIDATED FINANCIAL STATEMENTS (continued)

43 Long-term employee benefits payable(continued)

(2) Changes in defined benefit plan (Mainland China)

Present value of the defined benefit plan obligation:

RMB'000

	Current	Prior
Item	period	period
I. Opening balance	1,564,016	1,623,565
II. Defined benefit cost recognised in profit or loss	408	120,155
1. Net interests	40,643	44,304
2. Cost of service in the current year	(407)	(2,550)
3. Cost of service in prior years	(39,838)	(1,385)
4. Settlement losses/(gains)	10	79,786
III. Defined benefit cost recognised in other comprehensive income	(62,521)	(13,967)
1. Actuarial gains	(62,521)	(13,967)
IV. Other changes	(139,212)	(165,737)
1. Paid benefits	(139,212)	(165,737)
V. Closing balance	1,362,691	1,564,016
Less: Post-employment benefits due within one year-liabilities		
in defined benefit plan (Note VII. 34)	(142,319)	(166,861)
VI. Post-employment benefits due after one year-liabilities in defined benefit plan	1,220,372	1,397,155

Other descriptions:

Note 1: For the Company and other domestic subsidiaries, in addition to the basic pension insurance provided by the local government departments, the Group also provides supplementary pension insurance plans and other comprehensive retirement benefit plans for employees retired before 1 July 2007. These plans include monthly living subsidies for employees after their retirement. The Group no longer provides (pays) any supplementary retirement benefits (including supplementary benefits such as retirement salaries, subsidies, medical care) for employees retired since 1 July 2007.

The Group engaged an independent actuary, Towers Watson (Shenzhen) Consulting Co., Ltd., to estimate the present value of its above retirement benefit plan obligations using the actuarial method based on the expected cumulative welfare unit method. Towers Watson (Shenzhen) Consulting Co., Ltd. is an actuarial institution with professional certification qualifications and a member of the American Academy of Actuaries. The undersigned actuary, Haichuan Wu, is member of the Society of Actuaries and China Association of Actuaries. The plan estimates future cash outflows based on inflation rate and mortality rate assumptions and determines its present value at a discount rate. The discount rate is determined based on the market yield of the national debt that matches the term and currency of the obligations of defined benefit plan on the balance sheet date.



For the year ended 31 December 2023

VII. NOTES OF CONSOLIDATED FINANCIAL STATEMENTS (continued)

43 Long-term employee benefits payable (continued)

(2) Changes in defined benefit plan (Mainland China) (continued)

The defined benefit plan exposes the Group to actuarial risks, including interest rate risk, longevity risk and inflation risk. A decrease in the rate of return of national debt will result in an increase in the present value of the defined benefit plan obligations. The present value of the defined benefit plan obligations is calculated based on the optimal estimate of the mortality rate of the participating employees, and an increase in the life expectancy of the plan members will result in an increase in the liabilities in the plan. In addition, the present value of the defined benefit plan obligation is related to the planned future payment standard, and the payment standard is determined based on the inflation rate. Therefore, the increase in the inflation rate will also result in an increase in the liabilities in the plan.

As at 31 December 2023, significant actuarial assumptions (discount rate and average growth rate of medical cost) used in determining present value of defined benefit plan obligations are as follows:

	31 December	31 December
	2023	2022
Item	(%)	(%)
Discount rate	2.50	2.75
Average growth rate of medical cost	7.00/12.00/8.00	7.00/12.00/8.00

The sensitivity analysis below is based on reasonably possible changes in the corresponding assumptions at the end of the year (all other assumptions remain unchanged):

	(Decrease)/	Increase/
	increase	(decrease)
	in liabilities	in liabilities
	recognized for	recognized for
	defined benefit	defined benefit
Item	plan	plan
Discount rate (increase)/decrease by 1%	(87,900)	102,110
Average growth rate of medical cost (increase)/decrease by 1%	15,630	(13,640)

The above sensitivity analysis is an inference based on the impact of key assumptions on the net defined benefit plan when there is a reasonable change on the balance sheet date. Because some of the assumptions may be relevant and one assumption cannot be changed in isolation, the above sensitivity analysis may not necessarily reflect the actual changes in the present value of the defined benefit plan obligations.



For the year ended 31 December 2023

VII. NOTES OF CONSOLIDATED FINANCIAL STATEMENTS (continued)

43 Long-term employee benefits payable (continued)

(3) Changes in defined benefit plan (Other countries and regions)

Present value of the defined benefit plan obligation:

RMB'000

	Current	Prior
Item	period	period
I. Opening balance	831,961	1,233,644
II. Defined benefit cost recognised in profit or loss	44,792	18,345
1. Net interests	34,288	15,222
2. Cost of service in the current year	8,974	1,215
3. Cost of service in prior years	1,530	1,908
III. Defined benefit cost recognised in other comprehensive income	141,464	(401,308)
1. Actuarial gains (Note)	93,907	(414,606)
2. Translation differences arising from translation of foreign		
currency financial statements	47,557	13,298
IV. Other changes	(18,730)	(18,720)
1. Paid benefits	(18,730)	(18,720)
V. Closing balance	999,487	831,961
Less: Post-employment benefits due within		
one year-liabilities in defined benefit plan		
(other countries and regions) (Note VII. 34)	(15,907)	(5,877)
VI. Post-employment benefits due after one year-liabilities in defined		
benefit plan (other countries and regions)	983,580	826,084

Note: The present value of the defined benefit plan obligation decreased during the year due to an increase in high quality corporate bond yields in active market.

Plan assets:

	Current	Prior
Item	period	period
I. Opening balance	84,885	83,161
II. Additions during the year	209	_
III. Decreased during the year	(3)	(594)
IV. Translation differences arising from translation of foreign currency financial		
statements	4,996	2,318
IV. Closing balance	90,087	84,885



For the year ended 31 December 2023

VII. NOTES OF CONSOLIDATED FINANCIAL STATEMENTS (continued)

43 Long-term employee benefits payable (continued)

(3) Changes in defined benefit plan (Other countries and regions) (continued)

Net liabilities of defined benefit plans:

Prior	
period	

RMB'000

	Current	Prior
Item (Note 2)	period	period
Present value of the defined benefit plan obligation	983,580	826,084
Less: plan assets	(90,087)	(84,885)
Net liabilities in defined benefit plan	893,493	741,199

Note 2: Post-employment benefits-net liabilities in defined benefit plan (other countries or regions) are based on the liabilities recognised in the pension plan provided by the Group's subsidiary, German Rubber and Plastics Business ("Germany BOGE") and Blue Engineering Co., Ltd. and its subsidiaries ("Blue Group"), and Vossloh Locomotives GmbH and its subsidiaries ("Vossloh AG") to their employees.

The principal pension plan of Germany BOGE provides a defined benefit plan for all eligible employees in Germany. For Germany BOGE, the actuarial valuation of the present value of the defined benefit plan obligations for the most recent period (i.e. the period ended 31 December 2023) was estimated and determined by the third-party evaluation agency, Mercer Deutschland GmbH, based on the expected cumulative benefit unit method. Mercer Deutschland GmbH is an actuarial institution with professional certification qualifications in Germany and a member of the German Association of Actuaries. As at 31 December 2023, the defined benefit plan is in the net liability position of RMB0.843 billion (31 December 2022: net liability of RMB0.696 billion). According to the Pension Plan 2005 ("Rentenordnung 2005") and the Pension Plan 2004 ("Versorgungszusage 2004"), Germany BOGE provides a traditional German pension plan group, including normal and early retirement benefits and benefits for long-term disabled people and survivors of deceased employees.

Germany BOGE paid Euros to the third party escrow account, which is a restricted asset and its fair value at period-end is approximate to its book value. As at 31 December 2023, fair value of the plan asset of Germany BOGE was about RMB90,087,000 (31 December 2022: about RMB84,885,000).

As at 31 December 2023, obligations under these defined benefit plans of Germany BOGE are 9.65% (31 December 2022: 10.87%) covered by the plan assets.

No material surplus or deficiency was noted for the abovementioned plan assets.



For the year ended 31 December 2023

VII. NOTES OF CONSOLIDATED FINANCIAL STATEMENTS (continued)

43 Long-term employee benefits payable (continued)

(3) Changes in defined benefit plan (Other countries and regions) (continued)

The Blue Group's post-employment benefit plan is a defined benefit plan for all eligible employees in Italy under the Italian Civil Code 2120 (2120 del codice civile italiano). For Blue Group, the actuarial valuation of the present value of the defined benefit plan obligations for the most recent period (i.e. the period ended 31 December 2023) was estimated and determined by the third-party evaluation agency, MANAGERS & PARTNERS-ACTUARIAL SERVICESS. P.A, based on the expected cumulative benefit unit method. MANAGERS & PARTNERS-ACTUARIAL SERVICESS.P.A is an actuarial institution with professional certification qualifications in Italy and a member of the Italian Society of Actuaries.

The principal pension plan of Vossloh Group provides a defined benefit plan for all eligible employees in German, including normal and early retirement benefits and benefits for survivors of deceased employees. For Vossloh Group, the actuarial valuation of the present value of the defined benefit plan obligations for the most recent period (i.e. the period ended 31 December 2023) was estimated and determined by the third-party evaluation agency, Lurse Pension & Benefits Consulting GmbH, based on the expected cumulative benefit unit method. Lurse Pension & Benefits Consulting GmbH is an actuarial institution with professional certification qualifications in Germany and a member of the German Association of Actuaries.

As at 31 December 2023, the average period of defined benefit plan obligations is 18-19 years.

The actuarial valuation of the present value of the defined benefit plan obligations is determined using the expected cumulative benefit unit method. In addition to the assumptions for life expectancy, other significant assumptions are as follows:

	31 December	31 December
	2023	2022
Item	(%)	(%)
Discount rate	3.16-3.75	3.20-4.25
Expected increase in wages and salaries	0.50-3.00	0.50-3.00
Increase in pension	2.20-3.00	2.20-3.08
Volatility	1.00-6.00	1.00-6.00

The expected increase in wages and salaries depends primarily on factors such as inflation, salary standards and the company's operating conditions.



For the year ended 31 December 2023

VII. NOTES OF CONSOLIDATED FINANCIAL STATEMENTS (continued)

44 Provisions

RMB'000

ltem	Closing balance	Opening balance	Reason
Warranties for product quality	9,456,264	9,233,920	Agreement on after-sales service
Others	441,823	814,371	Estimated liquidated damages and onerous contracts to be executed etc.
Total	9,898,087	10,048,291	/
Less: Provisions expected to due within one year (Note VII. 37) Provisions due after one year	(2,918,572) 6,979,515	(2,679,276) 7,369,015	/

45 Deferred income

Details of deferred income

	Opening			Closing
Item	balance	Increase	Decreases	balance
Government grants related to assets	4,720,050	76,922	342,973	4,453,999
Government grants related to income	1,513,638	694,014	682,445	1,525,207
Total	6,233,688	770,936	1,025,418	5,979,206



For the year ended 31 December 2023

VII. NOTES OF CONSOLIDATED FINANCIAL STATEMENTS (continued)

46 Other non-current liabilities

RMB'000

Item	Closing balance	Opening balance
Contract liabilities	1,315	9,415
Others	253,067	77,948
Less: Other non-current liabilities due within one year (Note VII. 37)	(136)	(520)
Total	254,246	86,843

47 Share capital

RMB'000

	Changes during the year (+/-)			
	Opening	Issuance of		Closing
	balance	new shares	Sub-total	balance
Total shares	28,698,864	_	_	28,698,864
Shares without restrictions for sales				
1. RMB ordinary shares	24,327,798	_	_	24,327,798
2. Overseas listed ordinary shares	4,371,066	_	_	4,371,066

48 Capital reserve

RMB'000

Item	Opening balance	Increase	Decrease	Closing balance
Share premium	40,482,504	_	_	40,482,504
Other capital reserves (Note)	870,774	214,900	_	1,085,674
Total	41,353,278	214,900	-	41,568,178

Note: Changes in other capital reserves were mainly due to increases or decreases in capital by non-controlling shareholders of the Company's subsidiaries and the Group's other equity changes in joint ventures and associates.



For the year ended 31 December 2023

VII. NOTES OF CONSOLIDATED FINANCIAL STATEMENTS (continued)

49 Special reserve

RMB'000

ltem	Opening balance	Increase	Decrease	Closing balance
Safety fund	49,957	625,666	625,666	49,957

50 Other comprehensive income

RMB'000

	Amount before income tax in current period							
			Less:	Less: Previously				
			Reclassification	recognised		Net-of-tax	Net-of-tax	
			adjustments	amount		amount	amount	
			for amounts	transferred to		attributable to	attributable to	
	Opening	Before-tax	transferred	retained	Less: Income	shareholders of	non-controlling	Closing
Item	balance	amount	to profit or loss	earnings	tax expense	the Company	interests	balance
I. Other comprehensive income that will not								
be reclassified to profit or loss	(902,290)	(81,414)	-	(11,458)	(4,161)	(6,840)	(70,413)	(897,672)
Including: Remeasurement of defined benefit								
plan	(140,551)	(34,568)	-	-	(4,387)	11,180	(41,361)	(129,371)
Changes in fair value of investments in other								
equity instruments	(761,739)	(46,846)	-	(11,458)	226	(18,020)	(29,052)	(768,301)
II. Items that may be reclassified to profit or								
loss	214,563	(253,140)	-	-	(10,638)	(216,942)	(25,560)	(2,379)
Including: Other comprehensive income								
recognised under equity method	(67,792)	10,041	-	-	-	10,036	5	(57,756)
Changes in fair value of other debt								
investments (Note)	(61,269)	(60,304)	-	-	(4,930)	(42,410)	(12,964)	(103,679)
Credit losses of other debt investments (Note)	421	(422)	-	-	-	(422)	-	(1)
Translation differences arising from translation								
of foreign currency financial statements	378,154	(136,217)	-	-	-	(123,616)	(12,601)	254,538
Cash flow hedge reserve	(34,951)	(66,238)	-	-	(5,708)	(60,530)	-	(95,481)
Total other comprehensive income	(687,727)	(334,554)	-	(11,458)	(14,799)	(223,782)	(95,973)	(900,051)

Note: Changes in fair value of other debt investment and credit losses of other debt investments are derived from receivables at FVTOCI.



For the year ended 31 December 2023

VII. NOTES OF CONSOLIDATED FINANCIAL STATEMENTS (continued)

51 Surplus reserve

RMB'000

	Opening			Closing
Item	balance	Increases	Decreases	balance
Statutory surplus reserve	5,491,912	827,178	_	6,319,090
Total	5,491,912	827,178	-	6,319,090

52 Retained earnings

RMB'000

Item	Current period	Prior period
Retained earnings at the beginning of the period	79,441,376	73,717,157
Add: Net profits for the period attributable to shareholders of the Company	11,711,576	11,653,448
Less: Appropriation for statutory surplus reserve	(827,178)	(647,708)
Appropriation to general risk reserve	-	(39,436)
Dividends to ordinary shares	(5,739,773)	(5,165,796)
Transfer of other comprehensive income to retained earnings	(11,458)	34
Others	(8,168)	(76,323)
Retained earnings at the end of the period	84,566,375	79,441,376

Adjustments on beginning retained earnings are as follows:

Note 1: The Company's 2022 profit distribution plan for 2022 was approved at the 2022 Annual General Meeting of Shareholders held on 15 June, 2023. Based on the total Company's share capital of 28,698,864,000 shares as at 31 December 2022, the annual dividends for 2022 were distributed to all shareholders, and a cash dividend of RMB0.20 (including tax) per share was distributed, totalling approximately RMB5,739,773,000.

Note 2: As at 31 December 2023, the balance of the Group's retained earnings included the surplus reserve already appropriated by the subsidiaries of RMB19,024,869,000 (31 December 2022: RMB17,789,746,000).



For the year ended 31 December 2023

VII. NOTES OF CONSOLIDATED FINANCIAL STATEMENTS (continued)

53 Revenue and operating costs

(1) Details of revenue and operating costs

RMB'000

	Current p	period	Prior pe	riod
Revenue	Revenue	Cost	Revenue	Cost
Principal operating activities	230,587,450	179,448,375	219,415,617	173,180,245
Other operating activities	3,674,064	2,653,029	3,523,020	2,445,532
Total	234,261,514	182,101,404	222,938,637	175,625,777

(2) Category of revenue and operating costs by business type

RMB'000 **Current period** Prior period Item Revenue Cost Revenue Cost Sale of goods 140,571,532 182,044,180 175,517,151 138,051,078 Rendering of services 51,215,683 41,266,749 46,018,990 37,263,573 Sub-total 233,259,863 181,838,281 221,536,141 175,314,651 Interest income 322,156 89,794 387,323 91,543 Lease income 679,495 173,329 1,015,173 219,583 234,261,514 182,101,404 Total 222,938,637 175,625,777

(3) Disaggregation of revenue from contracts with customers

		RMB'000
Rail transportation products and their extended industries	Current period	Prior period
Categorised by sales region		
Mainland China	205,565,026	197,221,763
Other countries and regions	27,694,837	24,314,378
Total	233,259,863	221,536,141



For the year ended 31 December 2023

VII. NOTES OF CONSOLIDATED FINANCIAL STATEMENTS (continued)

53 Revenue and operating costs (continued)

(4) Description on performance obligations

(i) Revenue from sales of goods (revenue recognised at a certain time point):

The goods sold by the Group are mainly rail transit equipment and its extension products. The Group recognises revenue when the customer obtains control of the goods, i.e. at the time of acceptance and delivery of the goods.

(ii) Revenue from rendering of services (revenue recognised within a certain period of time):

The Group's revenue from rendering of services is mainly extended services of railway transportation equipment. The Group recognises the revenue within a certain period of time according to the progress of the performance as the customer simultaneously receives and consumes the benefits provided by the Group's performance as the Group performs.

54 Taxes and surcharges

RMB'000

Item	Current period	Prior period
City maintenance and construction tax	427,498	415,415
Education surcharges	318,471	303,427
Property tax	418,774	374,611
Land use tax	253,614	248,446
Vehicle and vessel use tax	1,227	1,231
Stamp duty	217,839	204,940
Others	71,081	86,616
Total	1,708,504	1,634,686

55 Selling expenses

Item	Current period	Prior period
Expected warranty provisions	4,035,205	3,247,157
Employee benefits	2,767,180	2,469,320
Travel expenses	343,332	235,184
Others	2,039,033	1,772,549
Total	9,184,750	7,724,210



For the year ended 31 December 2023

VII. NOTES OF CONSOLIDATED FINANCIAL STATEMENTS (continued)

56 Administrative expenses

RMB'000

Item	Current period	Prior period
Employee benefits	8,891,792	8,326,273
Depreciation of fixed assets	782,871	750,575
Amortisation of intangible assets	675,533	676,253
Others	3,608,342	3,648,534
Total	13,958,538	13,401,635

For the year ended 2023, the audit expense of RMB29,600,000 (2022: RMB29,600,000) is included in aforementioned administrative expenses.

57 Research and development expenses

		RMB'000
Item	Current period	Prior period
Employee benefits	6,625,923	5,778,511
Depreciation charge	635,332	672,223
Amortisation of intangible assets	266,562	241,905
Others	6,835,879	6,437,109
Total	14,363,696	13,129,748

58 Financial expenses

Item	Current period	Prior period
Interest expense	1,020,997	1,036,040
Less: Capitalisation of interest	(13,339)	(34,284)
Interest expense from lease liabilities	94,549	67,450
Interest income	(1,167,824)	(986,017)
Exchange gains or losses	(244,617)	(496,865)
Handling charge of financial institutions	233,428	307,963
Actuarial interest adjustment	85,891	78,520
Others	(221,383)	(316,295)
Total	(212,298)	(343,488)



For the year ended 31 December 2023

VII. NOTES OF CONSOLIDATED FINANCIAL STATEMENTS (continued)

59 Other income

RMB'000

Item	Current period	Prior period
VAT Refund	337,755	224,832
Others	2,313,407	1,568,014
Total	2,651,162	1,792,846

60 Investment income

Item	Current period	Prior period
Income from long-term equity investment accounted for under equity method (Note		
VII. 15)	98,561	229,228
Investment income from disposal of subsidiaries	594,504	(160,937)
Investment income from disposal of associates and joint ventures	347,548	4,394
Dividend income from other equity instrument investments during the holding		
period	67,061	60,688
Investment income from disposal of debt investment	6,185	81,795
Investment income from disposal of held-for-trading financial assets	144,007	152,318
Derecognition loss of financial assets measured at amortized cost	(121,004)	(215,583)
Gains from disposal of residual equity of subsidiaries remeasured at fair value	_	1,750
The equity interest held by the subsidiary of the joint venture company is adjusted at		
fair value	35,503	_
Gains from debt restructuring	128,490	54,218
Others	(14,979)	99,058
Total	1,285,876	306,929



For the year ended 31 December 2023

VII. NOTES OF CONSOLIDATED FINANCIAL STATEMENTS (continued)

61 Gains from changes in fair value

RMB'000

Sources of gains from changes in fair value	Current period	Prior period
Financial assets held for trading	414,420	510,146
Including: Gains on fair value changes of derivative financial instruments	(7,586)	5,538
Gains from changes in fair value of investments in equity instruments	346,096	336,018
Others	75,910	168,590
Other non-current financial assets	-	12,878
Financial liabilities held for trading	(22,383)	(33,251)
Including: Gains on fair value changes of derivative financial instruments	(22,383)	(33,251)
Total	392,037	489,773

62 Impairment losses under expected credit loss model

RMB'000

Item	Current period	Prior period
Losses of credit impairment on bills receivable	(10,332)	(7,738)
Losses of credit impairment on accounts receivable	989,683	413,469
Losses of credit impairment on other receivables	122,352	(22,051)
Losses of credit impairment on receivables at FVTOCI	(80)	(18)
Losses of credit impairment on long-term receivables	131,010	52,771
Losses of credit impairment on debt investments	32,759	_
Losses of credit impairment on loans and advances	(3,531)	(126,311)
Losses of credit impairment on part of loan commitments and financial guarantee		
contracts	(236)	(149)
Others	-	2,185
Total	1,261,625	312,158

63 Assets impairment losses

Item	Current period	Prior period
Impairment losses of inventories	384,826	371,786
Impairment losses of fixed assets	23,443	53,199
Impairment losses of construction in progress	387	_
Impairment losses of long-term equity investments	_	103,350
Impairment losses of intangible assets	_	1,166
Impairment losses of contract assets	161,427	119,107
Others	36,983	(34,330)
Total	607,066	614,278



For the year ended 31 December 2023

VII. NOTES OF CONSOLIDATED FINANCIAL STATEMENTS (continued)

64 Gains on disposal of assets

RMB'000

Item	Current period	Prior period
Gains on disposal of fixed assets	199,666	1,907,483
Gains on disposal of intangible assets	208,790	643,038
Total	408,456	2,550,521

65 Non-operating income

Details of non-operating income

RMB'000

Amount recognised

in non-recurring Item **Current period** Prior period profit and loss Liquidated damages, fines and compensation 105,370 104,498 105,370 Unpayable amount 37,797 37,797 48,582 Gains on retirement of assets 28,497 26,769 28,497 Claim income 36,972 36,972 58,463 Others 334,035 541,638 334,035 542,671 779,950 Total 542,671

66 Non-operating expenses

RMB'000

Amount

recognised

in non-recurring

Item	Current period	Prior period	profit and loss
Liquidated damages and penalty expenses	35,583	20,869	35,583
Relocation expenditure	6,992	446,648	6,992
Losses on retirement of assets	52,186	36,849	52,186
Donation expenses	19,757	21,659	19,757
Flood control fund	25,133	23,443	25,133
Others	55,779	90,516	55,779
Total	195,430	639,984	195,430



For the year ended 31 December 2023

VII. NOTES OF CONSOLIDATED FINANCIAL STATEMENTS (continued)

67 Income tax expenses

(1) Table of income tax expenses

RMB'000

Item	Current period	Prior period
Current income tax expenses	1,754,481	1,640,766
Deferred income tax expenses	48,873	126,727
Total	1,803,354	1,767,493

(2) Reconciliation of accounting profits and income tax expenses

RMB'000

Item	Current period	Prior period
Profit before tax	16,373,001	16,119,668
Income tax expenses at statutory tax rate (25%)	4,093,250	4,029,917
Effect of different tax rates applied by subsidiaries	(1,114,317)	(1,332,593)
Adjustments to income tax of previous periods	(10,582)	77,856
Effect of income free of tax	(16,765)	(15,172)
Effect of joint ventures and associates	(24,640)	(57,307)
Effect of non-deductible costs, expense and losses	268,417	192,423
Effect of using the deductible losses for which no deferred tax asset was		
recognised in previous periods	(399,800)	(110,241)
Effect of deductible temporary differences or deductible losses for which no		
deferred tax asset was recognised this period	458,786	781,535
Other tax incentives (Note)	(1,450,995)	(1,798,925)
Income tax expenses	1,803,354	1,767,493

Other description:

Note: Other tax incentives are mainly weighted deduction performed on technology research and development expenditures

68 Other comprehensive income

Please refer to Note VII.50.



For the year ended 31 December 2023

VII. NOTES OF CONSOLIDATED FINANCIAL STATEMENTS (continued)

69 Items in the cash flow statement

(1) Cash related to operating activities

Other cash receipts relating to operating activities

RMB'000

Item	Current year	Prior year
Interest income Others	933,516 2,289,501	775,797 2,355,514
Total	3,223,017	3,131,311

Other cash payments relating to operating activities

RMB'000

Item	Current year	Prior year
Product development, design fees	6,796,130	6,412,501
Expenses for product transportation, packaging and insurance	1,771,070	2,556,252
Marketing expenses	1,123,100	1,050,629
Product quality assurance expenses	687,099	604,637
Administrative office expenses	675,347	586,495
Expenses for water, electricity and kinetic energy, etc.	136,236	121,580
Others	1,249,860	2,740,936
Total	12,438,842	14,073,030

(2) Cash related to financing activities

Changes in liabilities arising from financing activities

		Increase durin	g current year	Decrease durin	g current year	
			Non-cash		Non-cash	
Item	31 Dec 2022	Cash movements	movements	Cash movements	movements	31 Dec 2023
Short-term borrowings	13,627,730	12,835,770	95,956	14,141,613	4,287,987	8,129,856
Long-term borrowings (including due within						
one year)	6,897,367	2,583,174	218,460	1,229,896	648,423	7,820,682
Lease liabilities (including due within one						
year)	1,533,295	-	1,203,286	665,018	68,019	2,003,544
Bonds payable (including due within one						
year)	2,570,537	-	33,963	2,604,500	-	-
Other payables – Ioan from CRRC Group	3,133,880	13,550,690	-	6,633,880	-	10,050,690
Other accounts payable – dividends payable	535,223	-	8,588,866	8,528,027	133,807	462,255
Other current liabilities – super short-term						
financing bills	-	23,000,000	126,122	23,126,122	-	-
Total	28,298,032	51,969,634	10,266,653	56,929,056	5,138,236	28,467,027



For the year ended 31 December 2023

VII. NOTES OF CONSOLIDATED FINANCIAL STATEMENTS (continued)

70 Supplementary information to the cash flow statement

(1) Supplementary information to the cash flow statement

		RMB'000
Supplementary information	Current year	Prior year
1. Reconciliation of net profit to cash flow from operating activities:		
Net profit	14,569,647	14,352,175
Add: Impairment losses	607,066	614,278
Credit losses	1,261,625	312,158
Depreciation of fixed assets and amortisation of investment properties	6,022,659	6,062,620
Depreciation of right-of-use assets	610,632	524,106
Amortisation of intangible assets	1,044,420	1,237,123
Amortisation of long-term deferred expenses	196,384	117,499
Gains from disposal of fixed assets, intangible assets, and other long-		
term assets	(384,767)	(2,540,441)
Gains from changes in fair value	(392,037)	(489,773)
Financial expenses	627,115	605,045
Gains arising from investment	(1,406,880)	(522,512)
Change in deferred tax assets and liabilities	48,873	126,727
(Increase) in gross inventories	(3,876,379)	(1,878,579)
Increase in operating receivables	(38,827,807)	(12,498,170)
Increase in operating payables	34,774,363	17,993,857
Changes in restricted monetary funds	(153,298)	(62,897)
Net cash flows from operating activities	14,721,616	23,953,216
2. Net changes in cash and cash equivalents:		
Closing balance of cash and cash equivalents	46,067,025	47,607,566
Less: Opening balance of cash and cash equivalents	47,607,566	43,277,994
Net (decrease)/increase in cash and cash equivalents	(1,540,541)	4,329,572

(2) Composition of cash and cash equivalents

Item	Closing balance	Opening balance
I. Cash	46,067,025	47,607,566
Including: Cash on hand	1,015	932
Bank deposits available on demand	46,066,010	47,606,634
II. Closing balance of cash and cash equivalents	46,067,025	47,607,566



For the year ended 31 December 2023

VII. NOTES OF CONSOLIDATED FINANCIAL STATEMENTS (continued)

71 Foreign-currency monetary items

(1) Foreign-currency monetary items

ltem	Foreign currency balance as at the end of the year	bal Exchange rate	Translated RMB ance as at the end of the year
Cash and bank balances			
Including: USD	415,662	7.0827	2,944,006
EUR	277,025	7.8592	2,177,196
HKD	726,808	0.9062	658,647
AUD	91,652	4.8484	444,365
MXN	3,181,984	0.4181	1,330,539
Others	, ,	/	1,034,571
Held-for-trading financial assets			
Including: USD	216	7.0827	1,531
Accounts receivable			
Including: USD	406,455	7.0827	2,878,802
EUR	177,259	7.8592	1,393,112
HKD	366,353	0.9062	331,996
AUD	10,540	4.8484	51,102
Others	1	/	389,241
Other receivables			
Including: USD	3,218	7.0827	22,793
EUR	10,335	7.8592	81,223
HKD	42,558	0.9062	38,567
AUD	1,207	4.8484	5,854
MXN	16,396	0.4181	6,856
Others	1	/	94,723
Other non-current financial assets			
Including: USD	31,000	7.0827	219,564
Long-term receivables (including those due within one year)			
EUR	3,270	7.8592	25,702
Short-term borrowings			
Including: USD	150,689	7.0827	1,067,285
EUR	182,290	7.8592	1,432,654
HKD	712,512	0.9062	645,693
MXN	100,529	0.4181	42,036
Others	1	/	50,085



For the year ended 31 December 2023

VII. NOTES OF CONSOLIDATED FINANCIAL STATEMENTS (continued)

- **71** Foreign-currency monetary items (continued)
 - (1) Foreign-currency monetary items (continued)

	Foreign currency balance as at the end		Translated RMB balance as at the end of the
Item	of the year	Exchange rate	year
Accounts payables			
Including: USD	182,046	7.0827	1,289,376
EUR	232,558	7.8592	1,827,720
HKD	106,825	0.9062	96,807
AUD	50,655	4.8484	245,596
Others	1	/	889,637
Other payables			
Including: USD	100,960	7.0827	715,072
EUR	45,415	7.8592	356,926
HKD	316,990	0.9062	287,263
AUD	40,369	4.8484	195,727
Others	1	/	353,043
Long-term borrowings (including those due within one year)			
Including: EUR	19,752	7.8592	155,237
MXN	7,221,599	0.4181	3,019,694
Lease liabilities (including those due within one year)			
Including: USD	7,398	7.0827	52,398
EUR	42,602	7.8592	334,818
HKD	65,116	0.9062	59,009
AUD	1,185	4.8484	5,744
MXN	28,977	0.4181	12,117
Others	1	/	45,897

(2) Notes to overseas business entity including disclosures of significant principal place of business, functional currency and basis for determining the functional currency as well as reasons for changes in functional currency for those significant overseas business entity

	Principal place	
Name of overseas business entity	of business	Functional currency
CRRC NEW MATERIAL TECHNOLOGIES GMBH	Germany	EUR
Specialist Machine Developments	Britain	GBP



For the year ended 31 December 2023

VII. NOTES OF CONSOLIDATED FINANCIAL STATEMENTS (continued)

72 Lease

(1) As a Lessee

Lease expenses for short-term leases or low-value assets with simplified treatment for the period amounted to RMB233,870,000.

Total cash outflow related to leases RMB852,329,000.

(2) As a Lessor

Operating leases as leaser

RMB'000

		Including: Income related to variable lease payments not included in lease
Item	Lease income	receivable
Operating leases	265,647	_
Total	265,647	_

Financing leases as lessor

			Income related to variable lease
			payments not included in net
Item	Gain/loss on sales	Financing gains	lease investment
Financing leases	-	413,848	_
Total	_	413,848	_



For the year ended 31 December 2023

VII. NOTES OF CONSOLIDATED FINANCIAL STATEMENTS (continued)

(2) As a Lessor (continued)

The undiscounted lease receipts to be received after the balance sheet date are as follows

RMB'000

Item	Closing balance	Opening balance
The minimum amount of the lease receivable:		
1st year after the balance sheet date	1,666,577	4,809,870
2nd year after the balance sheet date	27,441	2,051,602
3rd year after the balance sheet date	346,321	2,054,312
4th year after the balance sheet date	411,358	1,070,131
5th year after the balance sheet date	25,543	657,231
Years afterwards	118	1,803,897
Total of the minimum amount of the lease receivable	2,477,358	12,447,043
Less: Unrealised financing income	(411,614)	(1,752,785)
Credit loss allowance	(1,498,970)	(2,005,126)
Financing lease receivable	566,774	8,689,132
Including: Financing lease receivable due within one year	244,126	2,701,307
Financing lease receivable due after one year	322,648	5,987,825

VIII. R&D EXPENDITURES

(1) Presented by the nature

Item	Current period	Prior period
Employee benefits	6,726,898	5,852,903
Depreciation charge	641,228	678,115
Amortisation of intangible assets	283,344	247,002
Others	7,161,922	6,514,436
Total	14,813,392	13,292,456
Including: Expense R&D expenditures	14,363,696	13,129,748
Capitalize R&D expenditures	449,696	162,708



For the year ended 31 December 2023

IX. CHANGE IN CONSOLIDATION SCOPE

1 Disposal of subsidiaries

												Investment
											Method and key	income or loss/
								Carrying amount	Fair value of		assumptions	retained earnings
								of remaining	remaining		for determining	transferred
			Shareholding	I				equity interests	equity interests		the fair value	from other
			being	Disposal		Difference between	Proportion	on the date of	on the date of	Gain or loss from	of remaining	comprehensive
			disposed on	method on		consideration received	of remaining	losing contro	losing control	remeasurement	equity interests	income related to
		Consideration on	the date of	the date of		and the related share of	shareholding on	in consolidated	in consolidated	of remaining	in consolidated	previous equity
Entity	Date of losing	the date of losing	losing contro	l losing	Basis for determining	net assets in consolidated	the date of losing	financial	financial	equity interests	financial	investments in
name	control	control	(%)	control	date of losing control	financial statements	control	statements	statements	to fair value	statements	subsidiaries
CRRC Financial	2023-12-30	3,301,347	81%	Share swaps	CRRC Financial Leasing	594,504	-	-	-	-	Not Applicable	=
LeasingCo., Lt	td				Co., Ltd. Signed							
					amemorandum of							
					delivery with Foreign							
					Trade Financial Leasing							
					Co., Ltd. To complete							
					the equity delivery							

Other description

In December 2023, the Company and its parent company, CRRC Group, entered into a merger agreement with Foreign Trade Financial Leasing Co., Ltd., whereby Foreign Trade Financial Leasing Co., Ltd. intends to absorb and merge CRRC Financial Leasing Co., Ltd., a holding subsidiary of the Group, that is, Foreign Trade Financial Leasing Co., Ltd. will convert the equity of CRRC Financial Leasing Company held by such shareholders by issuing additional equity to the existing shareholders of CRRC Financial Leasing Co., Ltd. After the completion of the transaction, the Group acquired 23.29663478% of the equity of Foreign Trade Financial Leasing Company by exchanging 81% of the equity of CRRC Financial Leasing Co., Ltd. for shares, and CRRC Group acquired 2.58851498% equity interest in Foreign Trade Financial Leasing by exchanging 9% equity interest in CRRC Financial Leasing Co., Ltd. for shares. On December 30, 2023, the two parties completed the equity delivery of CRRC Financial Leasing, and CRRC Financial Leasing Co., Ltd. was no longer included in the consolidated financial statements of the Group.



For the year ended 31 December 2023

X. INTERESTS IN OTHER ENTITIES

1 Interests in subsidiaries

(1) Material non-wholly owned subsidiaries

RMB'000

Name of the Subsidiary	Proportion of ownership interest held by non-controlling interests (%)	Profit or loss allocated to non-controlling interests during the year	Dividend declared to non-controlling shareholders during the year	Balance of non-controlling interests at the end of the year
CRRC Times Electric Zhuzhou Times New Material CRRC Changchun Railway Vehicles	52.28 61.48	1,667,642 159,119	608,178 93,781	19,963,856 4,101,977
Co., Ltd.	6.46	171,696	67,746	2,613,378

(2) Key financial information of significant non-wholly owned subsidiaries

			Balance at the	end of the year					At the beginn	ing of the year		
	Current	Non-current	Total	Current	Non-current	Total	Current	Non-current	Total	Current	Non-current	Total
Name of the Subsidiary	assets	assets	assets	liabilities	liabilities	liabilities	assets	assets	assets	liabilities	liabilities	liabilities
CRRC Times Electric	37,514,973	15,889,875	53,404,848	13,432,152	2,256,165	15,688,317	36,443,205	12,066,350	48,509,555	11,701,912	1,511,912	13,213,824
Zhuzhou Times New Material	12,263,535	5,966,473	18,230,008	9,147,760	2,555,317	11,703,077	11,630,524	5,626,515	17,257,039	8,354,962	2,573,530	10,928,492
CRRC Changchun Railway Vehicles Co.,												
Ltd.	51,135,449	14,724,654	65,860,103	39,947,066	1,158,049	41,105,115	49,258,417	13,823,433	63,081,850	38,207,418	1,459,758	39,667,176
				2023					2	022		
						Cash flows						Cash flows
					Total	from					Total	from
	0	perating	Net	compre	hensive	operating	Ор	erating		compreh	ensive	operating
Name of the Subsidiary		income	profit		income	activities		income	Net profit	ir	ncome	activities
CRRC Times Electric	21	798,941	3,150,094	3,	111,650	2,781,886	18,0	033,779	2,591,973	2,5	82,685	2,041,235
Zhuzhou Times New Material	17	537,867	326,515		279,272	795,428	15,0	034,880	250,673	7	01,638	(655,488)
CRRC Changchun Railway Vehicles												
Co., Ltd.	29	310,616	2,170,662	2,	202,311	1,107,035	26,0	017,661	1,975,752	1,9	84,439	1,139,267



For the year ended 31 December 2023

X. INTERESTS IN OTHER ENTITIES (continued)

2 Equity in associates or joint ventures

(1) Material associates or joint ventures

Name of joint	Principal place of	Registered	Nature of	Sharehol percentag	,	Accounting treatment of investments in joint ventures or
venture or associate	business	place	business	Direct	Indirect	associates
China United Insurance China Foreign Trade Finance	Beijing ial Beijing	Beijing Beijing	Financial industry Financial industry	13.0633 23.2966	-	Equity method Equity method
Leasing Co., Ltd						1. 9

Basis for holding less than 20% of the voting rights but having significant influence, or holding 20% or more of the voting rights but not having significant influence: The Group holds 13.0633% voting power of China United Insurance, so that the Group has the right to assign one director to the board of directors of China United Insurance, and the Group has substantive power of decision-making, participation therefore has significant influence over China United Insurance.



For the year ended 31 December 2023

X. INTERESTS IN OTHER ENTITIES (continued)

2 Equity in associates or joint ventures (continued)

(2) Key financial information of significant associates

China United Insurance

	Balance at	Balance at
	31 December	31 December
	2023/Amount	2022/Amount
	for the	for the
China United Insurance	current year	prior year
Total assets	106,367,017	100,541,850
Total liabilities	85,775,155	80,122,111
Non-controlling interests	2,283,497	2,227,627
Equities attributable to shareholders of parent company	18,308,365	18,192,112
Group's share of net assets	2,391,677	2,376,301
Goodwill	2,982,365	2,982,365
Carrying amount of equity investments in associates	5,374,042	5,358,666
Operating income	65,032,636	60,554,738
Net profit	168,633	751,923
Net profit attributable to shareholders of parent company	84,781	629,413
Other comprehensive income attributable to shareholders of parent company	106,702	(181,846)
Total comprehensive income attributable to shareholders of parent company	191,483	447,567
Dividends received from associates in the current year	10,000	10,000



For the year ended 31 December 2023

X. INTERESTS IN OTHER ENTITIES (continued)

2 Equity in associates or joint ventures (continued)

(2) Key financial information of significant associates (continued)

China Foreign Trade Financial Leasing Co., Ltd:

	Balance at	Balance at
	31 December	31 December
	2023/Amount	2022/Amount
	for the	for the
China United Insurance	current year	prior year
Total assets	70,164,026	_
Total liabilities	57,490,236	_
Non-controlling interests	-	_
Equities attributable to shareholders of parent company	12,673,790	_
Group's share of net assets	2,952,567	_
Goodwill	348,780	_
Carrying amount of equity investments in associates	3,301,347	_
Operating income	3,178,494	_
Net profit	1,172,172	_
Net profit attributable to shareholders of parent company	1,172,172	_
Other comprehensive income attributable to shareholders of parent company	(1,088)	_
Total comprehensive income attributable to shareholders of parent company	1,171,084	_
Dividends received from associates in the current year	-	



For the year ended 31 December 2023

X. INTERESTS IN OTHER ENTITIES (continued)

2 Equity in associates or joint ventures (continued)

(3) Financial information of insignificant joint ventures and associates

RMB'000

	Balance at 31 December 2023/Amount for the current year	Balance at 31 December 2022/Amount for the prior year
laint vanturas		
Joint ventures: Aggregate carrying amount of investments	4,127,746	4,127,263
Total amounts calculated based on shareholding proportions	.,,.	.,,
– Net profit	54,346	14,166
- Other comprehensive income	4	4,687
– Total comprehensive income	54,350	18,853
Associates:		
Total carrying amount of investment	8,575,647	8,774,825
Total amounts calculated based on shareholding proportions		
– Net profit	32,950	133,029
- Other comprehensive income	(3,936)	(24,826)
– Total comprehensive income	29,014	108,203

XI. GOVERNMENT SUBSIDIES

1 Liabilities involving government subsidies

The current liabilities related to government subsidies are detailed in notes VII.45.

2 Government subsidies included in current profit and loss

The government grants recognised in profit or loss for the current period are detailed in notes VII.59.



For the year ended 31 December 2023

XII. RISKS RELATED TO FINANCIAL INSTRUMENTS

1 Risks of financial instruments

The Group's main financial instruments include cash and bank balances, held-for-trading financial assets, bills receivable, accounts receivable, receivables at FVTOCI, a part of other receivables, a part of non-current assets due within one year, a part of other current assets, loans and advances to customers, debt investments, long-term receivables, investments in other equity instruments, other non-current financial assets, other non-current assets, short-term borrowings, borrowings from central bank, deposits from banks and other financial institutions, bills payable, accounts payable, a part of employee benefits payable, other payables, a part of non-current liabilities due within one year, long-term borrowings, bonds payable, lease liabilities, a part of other long-term payables. The risks associated with these financial instruments and the policies on how to mitigate these risks are set out below. Management manages and monitors these exposures to ensure the risks are monitored at a certain level.

The Group adopts sensitivity analysis technique to analyse how the profit and loss for the period and shareholders' equity would have been affected by reasonably possible changes in the relevant risk variables. As it is unlikely that risk variables will change in an isolated manner, and the interdependence among risk variables will have significant effect on the amount ultimately influenced by the changes in a single risk variable, the following are based on the assumption that the change in each risk variable is on a stand-alone basis.



For the year ended 31 December 2023

XII. RISKS RELATED TO FINANCIAL INSTRUMENTS (continued)

2 Category of financial instruments

(1) Carrying amount of financial assets

		At	Classified	Designated	
		amortised	as at	as at	
Item	At FVTPL	cost	FVTOCI	FVTOCI	Total
Cash and bank balances	_	55,929,833	_	_	55,929,833
Held-for-trading financial assets	8,932,728	-	_	-	8,932,728
Bills receivable	-	11,843,906	_	-	11,843,906
Accounts receivable	-	105,705,827	_	-	105,705,827
Receivables at FVTOCI	-	-	11,498,099	-	11,498,099
Other receivables (Except for government					
grant and advance to staffs)	-	1,677,373	-	-	1,677,373
Other current assets (Large deposit					
certificate)	-	1,143,475	-	-	1,143,475
Loans and advances to customers					
(including those due within one year)	-	2,084,925	-	-	2,084,925
Debt investments (including those due					
within one year)	-	1,775,690	-	-	1,775,690
Long-term receivables (including those					
due within one year) (except for finance					
lease)	-	7,009,401	-	-	7,009,401
Investments in other equity instruments	-	-	-	2,808,190	2,808,190
Other non-current financial assets	219,564	_	_	-	219,564
Other non-current assets	-	4,644,969	-	-	4,644,969
Total	9,152,292	191,815,399	11,498,099	2,808,190	215,273,980



For the year ended 31 December 2023

XII. RISKS RELATED TO FINANCIAL INSTRUMENTS (continued)

2 Category of financial instruments (continued)

(2) Carrying amount of financial liabilities

RMB'000

	3.	I December 2023 Financial	
	Financial	liabilities at	
	Liabilities at	carrying	
Item	FVTPL	amount	Total
Short-term borrowings	_	8,129,856	8,129,856
Deposits from banks and other financial institutions	_	5,816,950	5,816,950
Financial liabilities held for trading	111,529	_	111,529
Bills payable	_	26,836,331	26,836,331
Accounts payable	_	154,033,728	154,033,728
Employee benefits payable			
(Except for defined benefit plan)	_	1,893,158	1,893,158
Other payables	_	20,243,191	20,243,191
Lease liabilities (including those due within one year)	_	2,003,544	2,003,544
Long-term borrowings (including those due within one			
year)	_	7,820,682	7,820,682
Long-term payables (including those due			
within one year) (except for special accounts payable)		249,334	249,334
Total	111,529	227,026,774	227,138,303

3 Credit risk

Credit risk represents the risk that the failure to perform obligation by one party of the financial instruments will cause financial loss to the other party.

As at 31 December 2023, the Group's maximum exposure to credit risk which will cause losses of financial assets, contract assets and lease accounts receivables to the Group due to failure to discharge an obligation by the counterparties is arising from:



For the year ended 31 December 2023

XII. RISKS RELATED TO FINANCIAL INSTRUMENTS (continued)

3 Credit risk (continued)

- (i) The carrying amount of the respective recognized financial assets as stated in the consolidated balance sheet. For financial instruments measured at fair value, the carrying amount reflects the exposure to risks but not the maximum exposure to risks. The maximum exposure to risks would vary according to the future changes in fair value.
- (iii) The amounts of external guarantees disclosed in Note XV. 2.

The Group only has transactions with recognised and reputable third parties. According to the Group's policies, for all the customers that require to make transactions on credit, the Group needs to review the credit of the customers and determines the manner of sales on the basis of customers' credit grading, credit line and credit period. For sales on credit, the payment period and the amount on credit need to be specified in the sales contract, with the payment period not exceeding credit period, and the accumulated amount of credit sales shall not exceed the credit line. For cash on delivery, the goods are not shopped until all the collection procedures are completed, so as to ensure the Group will not be exposed to significant credit loss.

The specific method used by the Group to assess whether the credit risk of financial instruments has increased significantly since initial recognition and the basis for determining that the financial assets are impaired, as well as the policies of immediate write-off of financial assets etc. are set out in Note V. 11.

The Group's credit risk exposure to any single financial instrument is limited because the bank deposits are deposited with banks with high credit ratings.

China State Railway Group Co., Ltd. is one of the major customers for the Group (including the China State Railway Group Co., Ltd. it belongs to and other subsidiaries, together as "State Railway Group") accounts for a larger proportion of the Group's revenue, accordingly, the accounts receivable from such customer also account for a larger proportion. The Group's management believes that the customer is of reliable and good reputation, therefore the Group has no significant credit risk in respect of the receivables from this customer. Except for this customer, the Group has no other significant concentration of credit risk.

The Group's major operating activities and corresponding concentration of operating risk are located in Mainland China.

As at 31 December 2023, included in the Group's accounts receivable, the accounts receivable from the top one and top five customers respectively account for 47.5% (31 December 2022: 41.9%) and 53.9% (31 December 2022: 50.6%);

As at 31 December 2023, included in the Group's long-term receivables (including those due within one year), the long-term receivables from top one and top five customers account for 37.3% (31 December 2022: 9.8%) and 78.3% (31 December 2022: 49.7%) respectively.



For the year ended 31 December 2023

XII. RISKS RELATED TO FINANCIAL INSTRUMENTS (continued)

3 Credit risk (continued)

(1) The credit risk exposure of the Group's financial assets and other items

RMB'000

ltem	Note VII	12-month ECL	Balance at 31 E Lifetime ECL (no credit loss occurred)	December 2023 Lifetime ECL (Credit loss occurred)	Total
Financial assets measured at amortised					
cost					
Cash and bank balances	1	55,929,833	-	-	55,929,833
Bills receivable	3	-	11,863,160	-	11,863,160
Accounts receivable	4	-	106,704,113	4,526,798	111,230,911
Other receivables	8	1,481,465	-	1,355,375	2,836,840
Other current assets	11	1,143,475	-	-	1,143,475
Loans and advances to customers (including					
those due within one year)	12	1,193,490	901,926	_	2,095,416
Debt investments (including due within					
one year)	13	1,808,449	_	_	1,808,449
Long-term receivables (except for					
finance lease) (including those due					
within one year)	14	_	4,889,913	2,705,845	7,595,758
walling one year,			.,000,0.0	_,, 00,0 .0	.,000,00
Financial assets classified as at FVTOCI					
Receivables at FVTOCI	6	_	11,498,099	_	11,498,099
neceivables at 1 v Toel	O		11,420,022		11,420,022
Other items:					
Contract assets (Include non-current part)	5	_	61,719,989	180,555	61,900,544
	J	_	01,713,303	100,555	01,900,344
Long-term receivables-finance lease	1 /		1 201 225	764 500	2.065.744
(including those due within one year)	14	_	1,301,235	764,509	2,065,744

Note 1: For accounts receivable and contract assets formed under revenue standards as well as finance lease receivables formed under lease standards, the Group adopts simple method to measure the amount of lifetime ECL.

The movements of loss allowance for the Group's bills receivable, accounts receivable, receivables at FVTOCI, other receivables, contract assets, loans and advances to customers, debt investments and long-term receivables are detailed in Note VII3, VII4, VII6, VII8, VII12, VII13 and VII14.



For the year ended 31 December 2023

XII. RISKS RELATED TO FINANCIAL INSTRUMENTS (continued)

4 Liquidity risk

Liquidity risk represents the risk that the entity encounters shortage of funds when performing the obligation relating to financial liabilities. The Group's objective is to maintain the balance between the continuity and flexibility of financing by comprehensively using multiple financing measures such as settlement with notes, bank borrowing, short-term financing bonds and corporate bonds etc. and adopting proper combination of long-term and short-term financing as well as the method of optimizing financing structure. The Group has obtained bank credit from several commercial banks to meet its need of working capital and capital expenditures. The management has been monitoring the Group's liquidity so as to ensure the Group has sufficient liquidity to repay all the due debts and get maximum benefits from its financial resources.

Maturity analysis of non-derivative financial liabilities and lease liabilities based on undiscounted contract cash flows

	31 December 2023					
	Within 1 year	1-2 years	2-5 years	Over		
Item	(inclusive)	(inclusive)	(inclusive)	5 years	Total	
Short-term borrowings	8,129,856	-	-	-	8,129,856	
Deposits from banks and						
other financial institutions	5,816,950	_	_	_	5,816,950	
Bills payable	26,836,331	_	_	_	26,836,331	
Accounts payable	154,033,728	-	-	-	154,033,728	
Other payables	20,243,191	-	-	-	20,243,191	
Long-term borrowings (including due within						
one year)	925,360	1,687,890	827,246	4,817,084	8,257,580	
Long-term payables (including due within						
one year) (except for special accounts payable)	38,519	19,063	1,095	222,359	281,036	
Lease liabilities (Including due within one year)	458,358	416,717	771,240	678,785	2,325,100	
Total	216,482,293	2,123,670	1,599,581	5,718,228	225,923,772	



For the year ended 31 December 2023

XII. RISKS RELATED TO FINANCIAL INSTRUMENTS (continued)

5 Market risk

Market risk is the risk that the fair value or future cash flows of financial instruments will fluctuate due to the changes in market price. The market risk mainly includes interest rate risk, currency risk and price risk.

(1) Interest rate risk

Interest risk is the risk that the fair value or future cash flows of financial instruments will fluctuate due to the changes in market interest rate. The risk of fluctuations in the fair value of the Group's financial instruments due to changes in market interest rates is primarily related to the Group's fixed-rate borrowings, bonds payable, other current assets, and long-term receivables. The risk of fluctuations in the future cash flows of the Group's financial instruments due to changes in market interest rates is primarily related to the Group's liabilities with floating interest rates.

The following table sets out the sensitivity analysis of interest rate risk, reflecting the effect of reasonably possible changes in interest rate on net profit (via effect on variable-rate borrowings) (with effect of capitalisation of borrowing costs considered) under the assumption that all the other variables held constant.

Item	January- Dece	mber 2023	January- December 2022		
	Increase in	Decrease in	Increase in	Decrease in	
Rate of variable-rate borrowings	25 point	25 point	25 point	25 point	
(Decrease)/Increase in					
net profit (RMB'000)	(38,596)	38,596	(17,850)	17,850	

(2) Other price risk

The Group's price risk is mainly arising from held-for-trading equity instrument investments and equity instruments at fair value through other comprehensive income. The Group adopts combination of multiple equity securities to mitigate the price risk of investments in equity securities.

(3) Currency risk

Currency risk is the risk that the fair value or future cash flows of financial instruments will fluctuate because of changes in foreign exchange rates. The Group's exposure to the currency risk is primarily associated with its operating activities (settled in foreign currency other than the functional currency).



For the year ended 31 December 2023

XII. RISKS RELATED TO FINANCIAL INSTRUMENTS (continued)

5 Market risk (continued)

(3) Currency risk (continued)

The Group's operating activities are mainly located in China and most of the transactions are denominated in RMB, except for certain sales, purchases and borrowings which are settled in foreign currency. The fluctuation of the exchange rate between such foreign currency and RMB will affect the Group's operating performance.

The Group tries to mitigate the currency risk to the minimum extent mainly by closely monitoring the changes in market exchange rate and actively adopting responsive measures. In the export business, the Group's policy is to provide quotation based on the expected changes of exchange rate in respect of the external contracts under negotiation; during the negotiation, it is required to specify the range of exchange rate and the risks on the buyer and seller respectively. In import business, the enterprises are required to seize the moment of foreign exchange settlement for import so as to control the currency risk.

(i) Foreign currency financial assets and financial liabilities

Item	31 December	31 December
item	2023	2022
Foreign currency financial assets:		
Cash and bank balances	8,589,326	5,592,106
Held-for-trading financial assets	1,531	13,905
Accounts receivable	4,528,269	4,244,102
Other receivables	247,068	226,670
Long-term receivables (including due within one year)	25,702	316,952
Other non-current financial assets	219,564	215,903
Total	13,611,460	10,609,638
Foreign currency financial liabilities:		
Short-term borrowings	3,237,753	1,401,637
Accounts payable	4,349,136	3,247,423
Other payables	1,908,031	1,381,379
Long-term borrowings (including due within one year)	3,174,931	1,981,271
Lease liabilities (including due within one year)	509,983	525,568
Total	13,179,834	8,537,278



For the year ended 31 December 2023

XII. RISKS RELATED TO FINANCIAL INSTRUMENTS (continued)

5 Market risk (continued)

(3) Currency risk (continued)

(i) Foreign currency financial assets and financial liabilities (continued)

The following table sets out the sensitivity analysis on currency risk, reflecting the effect of reasonably possible changes in exchange rate of EUR and USD on net profit under the assumption that all the other variables held constant. As the effect changes in exchange rate of other currencies is not significant, related sensitivity analysis is not presented.

EUR	31 Deceml	oer 2023	31 Decemb	per 2022
	Increase	Decrease	Increase	Decrease
Against RMB	8.81%	8.81%	7.64%	7.64%
(Decrease)/increase in net profit (RMB'000)	(37,223)	37,223	3,463	(3,463)
USD	31 Deceml	per 2023	31 Decemb	per 2022
	Increase	Decrease	Increase	Decrease
Against RMB	5.68%	5.68%	12.88%	12.88%
(Decrease)/increase in net profit (RMB'000)	121,373	(121,373)	254.836	(254.836)



For the year ended 31 December 2023

XII. RISKS RELATED TO FINANCIAL INSTRUMENTS (continued)

6 Capital management

The major objective of the Group's capital management is to ensure the Group's continuing operation, and provide the shareholders with continuous return by establishing a price of products and service that matches the risk level so as to obtain financing at reasonable cost.

The Group reviews and manages its capital structure on a regular basis, aiming to achieve most ideal capital structure and return to shareholders. The factors that the Group takes into consideration include: the Group's future capital demand, capital efficiency, actual and expected profitability, expected cash flows, expected capital expenditures and etc. If the economic conditions change and affect the Group, the Group will adjust the capital structure.

The Group monitors and manages its capital structure using asset-liability proportion. As at 31 December 2023 and 31 December 2022, the asset-liability proportion are as follows:

	31 December	31 December
	2023	2022
Asset-liability proportion (%)	58.35	56.80



For the year ended 31 December 2023

XII. RISKS RELATED TO FINANCIAL INSTRUMENTS (continued)

7 Transfer of financial assets

As at 31 December 2023, the Group endorsed receivables at FVTOCI of RMB5,134,098,000 (31 December 2022: RMB7,983,900,000) to its suppliers to pay the accounts payable; discounted bills receivable of RMB4,200,055,000 (31 December 2022: RMB1,315,886,000) to bank to obtain currency funds. The Group believes that the risk and rewards of the ownership of such endorsed or discounted bills receivable have been substantially transferred to the supplier or discounting bank, and therefore derecognised such endorsed or discounted bills receivable. If the acceptor can't cash such notes, according to relevant laws and regulations of China, the Group is held jointly liable for such bills receivable. The Group believes that as the acceptor is of good reputation, there is miner risk of the acceptor's failure to cash the notes upon maturity. On 31 December 2023, if the acceptor fails to cash such notes upon maturity, i.e. the Group's maximum exposure to loss is equivalent to the amount that the Group should pay the supplier or discounting bank in respect of such endorsed or discounted notes. For all the bills receivable endorsed to suppliers or discounted to bank, the maturity is within one year after the end of reporting year.

As at 31 December 2023, the Group endorsed bills receivable of RMB2,412,929,000 (31 December 2022: RMB8,677,483,000) to its suppliers to pay the accounts payable; discounted bills receivable of RMB603,602,000 (31 December 2022: RMB1,024,628,000) to bank to obtain currency funds. The Group determines that it retains substantially all risk and rewards of the ownership of such endorsed or discounted bills receivable (including relevant risk of default), and therefore continues to recognise such endorsed or discounted bills receivable as well as the carrying amount of relevant accounts payable that have been repaid. After the endorsement or discounting of bills receivable, the Group does not retain any right to use such endorsed or discounted notes, including selling, transferring or pledging such endorsed or discounted notes to any third party.

For the year ended 31 December 2023, the Group transferred accounts receivable of RMB3,570,164,000 (for the year ended 31 December 2022: RMB6,191,797,000) to bank to obtain currency funds. The Group determines that it has transferred substantially all the risks and rewards of ownership of such accounts receivable, and therefore derecognises such accounts receivable. The Group's losses arising from derecognition of such accounts receivable are included in investment income amounting to RMB44,760,000 (for the year ended 31 December 2022: RMB140,102,000).



For the year ended 31 December 2023

XIII. DISCLOSURE OF FAIR VALUE

1 Closing fair value of assets and liabilities measured at fair value

			Fair value at 31 D	ecember 2023		
	Level 1	Level 2	Level 3		Valuation	Significant
	Fair value	Fair value	Fair value		techniques	unobservable
Item	measurement	measurement	measurement	Total	and inputs	inputs
I. Recurring fair value measurements						
(I) Held-for-trading financial assets	-	5,097,875	3,834,853	8,932,728		
1. Derivative financial assets	-	2,541	-	2,541	Note 1	1
2. Certificate of deposits, etc.	-	5,095,334	-	5,095,334	Note 3	1
3. Unlisted equity instrument investments	-	-	3,834,853	3,834,853	Note 4	Note 4
(II) Receivables at FVTOCI	-	11,498,099	-	11,498,099	Note 3	1
(III) Investments in other equity instruments	907,646	-	1,900,544	2,808,190		
1. Listed equity instrument investments	907,646	-	-	907,646	Note 2	1
2. Unlisted equity instrument investments	-	-	1,900,544	1,900,544	Note 5	Note 5
(IV) Other non-current financial assets	219,564	-	-	219,564		
1. Perpetual bonds etc. investments	219,564	-	-	219,564	Note 1	1
Total assets measured at fair value on						
a recurring basis	1,127,210	16,595,974	5,735,397	23,458,581		
(V) Held-for-trading financial liabilities	_	111,529	-	111,529		
Derivative financial liabilities	-	111,529	_	111,529	Note 1	1
Total liabilities measured at fair value on						
a recurring basis	-	111,529	-	111,529		

- Note 1: Discounted cash flow method. Future cash flows are based on forward exchange rate (sourced from the forward exchange rate observed at financial statement date) and estimated contractual forward exchange rate, and discounted using the discounting rate reflecting the credit risk of counterparty.
- Note 2: Quoted price (unadjusted) in active market.
- Note 3: Discounted cash flow method. Future cash flows are estimated based on expected return and discounted using the discounting rate reflecting the credit risk of counterparty.
- Note 4: Discounted cash flow method. Unobservable inputs include revenue growth and system risk factor. The revenue growth is based on the estimate of the management of the investee. The system risk factor is based on the system risk factor of historical stock price of comparative companies.
- Note 5: Comparative listed company comparing method and dividends discounting model. The unobservable inputs of the comparative listed company comparing method include liquidity discount. The unobservable inputs of dividends discounting model include expected growth rate and discounting rate.



For the year ended 31 December 2023

XIII. DISCLOSURE OF FAIR VALUE (continued)

2 Reconciliation from the opening balances to the closing balances, and sensitivity analysis on unobservable inputs for items measured at recurring Level 3 fair value measurements.

RMB'000

		Investments in
	Held-for-trading	other equity
	financial assets	instruments
	(unlisted equity	(unlisted equity
	instrument	instruments
Item	investments)	investment)
1 January 2023	3,204,616	1,695,943
Additions	4,589,448	230,000
Disposals	(4,305,307)	(9,297)
Transferred out in this period	-	-
Profits/(Losses)	346,096	(16,102)
Included in profit or loss	346,096	-
Included in other comprehensive income	-	(16,102)
31 December 2023	3,834,853	1,900,544

For the current year, there is no transfer among level 1, level 2 and level 3 fair value measurement of the Group's financial assets.



For the year ended 31 December 2023

XIII. DISCLOSURE OF FAIR VALUE (continued)

3 Fair value of financial assets and financial liabilities not measured at fair value

The Group's financial assets and financial liabilities measured at amortised cost are detailed in Note IX.2. Except for the items listed below, the management of the Group determines that the carrying amount of these financial assets and financial liabilities in the financial statements approximates the fair value of such assets and liabilities.

RMB'000

	Carrying amount		Fair v	value .
	31 December	31 December	31 December	31 December
Item	2023	2022	2023	2022
Fixed-rate debt investments	1,582,490	236,361	1,376,729	202,007
Fixed-rate long-term receivables	6,724,181	11,343,189	5,632,004	9,294,649
Fixed-rate long-term borrowings	5,089,072	3,820,289	3,091,877	2,483,898
Fixed-rate corporate bonds payable	-	2,500,000	-	2,540,605

Of the debt investments, those in listed bonds can be publicly traded in an active market and are attributable to level 1 fair value measurement; and debt investments (exclusive of investments in listed bonds), long-term receivables, long-term borrowings and corporate bonds payable are determined based on discounted cash flows and attributable to level 2 fair value measurement, with the discounting rate reflecting the credit risk of the issuer as the key inputs.



For the year ended 31 December 2023

XIV. RELATED PARTIES AND RELATED PARTY TRANSACTIONS

1 Parent of the Company

RMB'000

				Proportion of ownership interest held by the parent	Proportion of voting power held by the parent
_	Registered	Nature of	Registered	company	company
Company name	place	business	capital	(%)	(%)
CRRC Group	Beijing	Manufacturing	23,000,000	51.40	51.40

The ultimate controlling party of the Company is State-owned Assets Supervision and Administration Commission of the State Council (the "SASAC").

2 Subsidiaries of the Company

The Company's subsidiaries are detailed in Note III. 1.



For the year ended 31 December 2023

XIV. RELATED PARTIES AND RELATED PARTY TRANSACTIONS (continued)

3 Joint ventures and associates of the Company

Please see Note X.2(1) for information of important joint ventures and associates of the Company.

The joint ventures and associates that have transactions with the Group in the current year are as follows:

	Relationship with
Name of joint ventures or associates	the Company
Qiqihar EEE Forging Equipment Co., Ltd.	Associates
Changchun Changke Alstom Rail Vehicle Co., Ltd.	Joint ventures
Dalian Toshiba Locomotive Electric Equipment Co., Ltd.	Joint ventures
Beijing Nankou SKF Railway Bearing Co., Ltd.	Associates
Knorr-Bremse Nankou Air Supply Unit (Beijing) Co., Ltd.	Associates
Datong Faiveley Railway Vehicle Equipment Company Limited	Associates
ABB Datong Traction Transformers Co., Ltd.	Associates
Xinyang Amsted Tonghe Wheels Co., Ltd.	Associates
Guangzhou Electric Locomotive Co., Ltd.	Associates
Xi'an Alstom Yongji Electrical Equipment Co., Ltd.	Associates
Qingdao Alstom Railway Equipment Co. Ltd.	Associates
Qingdao Sifang Faiveley Railway Brake Co., Ltd.	Joint ventures
Changchun Xiangtie Vehicle Equipment Manufacturing Co., Ltd.	Associates
Tianjin Electric Locomotive Co., Ltd.	Associates
Shenyang CRRC Westinghouse Railway Brake Technology Co., Ltd.	Joint ventures
China Railway Shenyang Railway Equipment Co., Ltd.	Associates
Shanghai Alstom Transport Electrical Equipment Co., Ltd.	Associates
Chengdu Changke Xinzhu Rail Transportation Equipment Co., Ltd.	Associates
Shanghai Shentong Changke Rail Transit Vehicle Co., Ltd.	Joint ventures
Shenzhen CRRC Railway Vehicle Co., Ltd.	Joint ventures
Rail Vehicle Equipment (Thailand) Co., Ltd	Associates
Qingdao Sifang Kawasaki Vehicle Technology Co., Ltd.	Joint ventures
Zhuzhou Times Mitsubishi Transportation Equipment Co., Ltd.	Joint ventures
Zhuzhou Siemens Traction Equipment Co., Ltd.	Associates
Zhuzhou CRRC Times Investment Co., Ltd	Joint ventures
Changzhou RuiYang Transmission Technology Co., Ltd	Joint ventures
Hunan Times Westinghouse Transportation Equipment Co., Ltd.	Associates
Huaneng Tieling Daxing Wind Power Co., Ltd.	Associates
Huaneng Panjin Wind Power Co., Ltd.	Associates



For the year ended 31 December 2023

XIV. RELATED PARTIES AND RELATED PARTY TRANSACTIONS (continued)

3. Joint ventures and associates of the Company (continued)

N. C.	Relationship with
Name of joint ventures or associates	the Company
Sichuan Sharing Foundry Co., Ltd.	Associates
Guangzhou Metro Microfinance Co., Ltd.	Associates
Hunan Maglev Transportation Development Co., Ltd.	Associates
Guangzhou Sifang Rail Transit Equipment Co., Ltd.	Joint ventures
Xi'an Sifang Rail Traffic Equipment Co., Ltd.	Joint ventures
Shanxi Jinlong Sifang Railway Vehicle Equipment Co., Ltd.	Joint ventures
China-Germany Joint R&D Center for Railway Technology (Dresden) Co., Ltd.	Associates
Shanghai Shentong CRRC Rail Transit Operation Safety Engineering Technology Research Co., Ltd.	Joint ventures
Changchun Changke Rail Environmental Protection Equipment Co., Ltd.	Joint ventures
Beijing Sifang Tongchuang Rail Transit Equipment Co., Ltd.	Joint ventures
CRRC Zhaoyin (Tianjin) Equity Investment Fund Management Co., Ltd	Joint ventures
CRRC Capital (Tianjin) Equity Investment Fund Management Co., Ltd	Associates
Vertex Railcar Corporation	Associates
Beijing Beijiufang Rail Transit Technology Co., Ltd.	Associates
Australian Rail Track Co., Ltd	Associates
Chongqing Dynamic Investment Rail Transit Equipment Co., Ltd.	Associates
Baweitong Technology Co., Ltd.	Associates
Wuhu Yunda Rail Transit Construction and Operation Co., Ltd.	Joint ventures
Taizhou Taichung Rail Transit Co., Ltd.	Associates
Datong Semco Railway Traffic Co., Ltd.	Associates
Beijing Tianlu Longxiang Transportation Equipment Co., Ltd	Joint ventures
Zhejiang Times Lanp New Energy Co., Ltd.	Joint ventures
Shenyang CRRC Rail Transit Equipment Co., Ltd.	Joint ventures
CRRC China Innovation Fund Co., Ltd.	Associates
CRRC Ziyang Transmission Co., Ltd.	Associates
Sichuan CRRC Railway Investment Rail Transit Co., Ltd.	Associates
China Offshore Industry Innovation Center Co., Ltd	Associates
Wuhan Digital Design and Manufacturing Innovation Centre Co., Ltd.	Associates
Inner Mangolia First Machinery Group Like Plastic Products Co., Ltd.	Associates
Zhuzhou Times Engineering Plastics Technology Co., Ltd.	Associates
Hunan Honghui Technology Co., Ltd.	Associates
Hunan Guoci Power Technology Co., Ltd	Associates
Shangcai Shenhua CRRC New Energy Co.	Associates
Jiangsu Leadrun Manden Casting Co., Ltd.	Joint ventures
Zhuzhou Times Electric Insulation Co., Ltd.	Associates
Sichuan Zhongxin Composite Material Co., Ltd	Associates
Qingdao Sifang Sri Intellectual Technology Co., Ltd.	Joint ventures
Qinguao silang sit intellectual recritiology co., Etd.	שטוווג אבווגעופט



For the year ended 31 December 2023

XIV. RELATED PARTIES AND RELATED PARTY TRANSACTIONS (continued)

3. Joint ventures and associates of the Company (continued)

Zhuzhou National Innovation Railway Technology Co., Ltd. Associates Tongche Zhongdian Railway Equipment Co., Ltd. Associates Oingdao Metro Rail Transit Intelligent Maintenance Co., Ltd. Associates Jiangxi Shangye Shengyilun Electric Co., Ltd. Associates Zhuzhou Times Huaxin New Material Technology Co., Ltd. Associates Dalian Kaifeng Heavy Industry Co., Ltd Associates Nanjing Tengsheng Energy Internet Technology Co., Ltd Associates Zhejiang Railway Transportation Operation Management Group Co., Ltd Associates Jiangsu CRRC Digital Technology Co., Ltd. Associates Jiangsu China Railway Transportation Technology Co., Ltd Associates Ouangxi China Railway Transportation Technology Co., Ltd Associates Digital Rail (Shangha) Transportation Technology Co., Ltd Associates Chengdu Digital China Railway Technology Co., Ltd Associates Chengdu Digital China Railway Technology Co., Ltd Associates China United Insurance Holding Co., Ltd Associates China United Insurance Holding Co., Ltd. Associates Mawan Railway Company Co., Ltd. Associates Jinan Sriu Rail Transport Construction & Investment Co., Ltd. Ass	Name of joint ventures or associates	Relationship with the Company
Zhuzhou National Innovation Railway Technology Co., Ltd. Associates Tongche Zhongdian Railway Equipment Co., Ltd. Associates Oingdao Metro Rail Transit Intelligent Maintenance Co., Ltd. Associates Jiangxi Shangye Shengyilun Electric Co., Ltd. Associates Zhuzhou Times Huaxin New Material Technology Co., Ltd. Associates Dalian Kaifeng Heavy Industry Co., Ltd Associates Nanjing Tengsheng Energy Internet Technology Co., Ltd Associates Zhejiang Railway Transportation Operation Management Group Co., Ltd Associates Jiangsu CRRC Digital Technology Co., Ltd. Associates Jiangsu China Railway Transportation Technology Co., Ltd Associates Ouangxi China Railway Transportation Technology Co., Ltd Associates Digital Rail (Shangha) Transportation Technology Co., Ltd Associates Chengdu Digital China Railway Technology Co., Ltd Associates Chengdu Digital China Railway Technology Co., Ltd Associates China United Insurance Holding Co., Ltd Associates China United Insurance Holding Co., Ltd. Associates Mawan Railway Company Co., Ltd. Associates Jinan Sriu Rail Transport Construction & Investment Co., Ltd. Ass		
Tongche Zhongdian Railway Equipment Co., Ltd. Associates Jiangxi Shangye Shengyilun Electric Co., Ltd. Associates Jiangxi Shangye Shengyilun Electric Co., Ltd. Associates Zhixin Semiconductors Co., Ltd. Associates Zhixin Semiconductors Co., Ltd. Associates Dalian Kaifeng Heavy Industry Co., Ltd Associates Nanjing Tengsheng Energy Internet Technology Co., Ltd Associates Nanjing Tengsheng Energy Internet Technology Co., Ltd Associates Zhejiang Railway Transportation Operation Management Group Co., Ltd Associates Jiangsu CRRC Digital Technology Co., Ltd. Associates Jiangsu China Railway Transportation Technology Co., Ltd Associates Jiangsu China Railway Digital Technology Co., Ltd Associates Guangxi China Railway Digital Technology Co., Ltd Associates Digital Rail (Shangha) Transportation Technology Co., Ltd Associates Chengdu Digital Technology Co., Ltd Associates Associates Chengdu Digital Technology Co., Ltd Associates China United Insurance Holding Co., Ltd Associates China United Insurance Holding Co., Ltd Associates Jianan-Qingdao High-speed Railway Co., Ltd. Associates Mawan Railway Company Co., Ltd. Associates Jianan-Qingdao High-speed Railway Co., Ltd. Associates CRRC Foshan Investment Development Co., Ltd. Associates CRRC Foshan Investment Development Co., Ltd. Associates Lunan Motor Vehicle Inspection Technology Co., Ltd. Associates Jianan Siri Rail Transport Construction & Investment Co., Ltd. Associates Jianan Siri Rail Transter Equipment Technology Co., Ltd. Associates CRRC Foshan Investment Development Co., Ltd. Associates CRRC Eduzhou Byan Technology Co., Ltd. Associates Jianan Siri Rail Transter Equipment Technology Co., Ltd. Associates Jianan Siri Rail Transter Equipment Technology Co., Ltd. Associates CRRC (Seijing) Transformation and Upgrading Fund Management Co., Ltd. Associates Aviation Materials Guochuang (Qingdao) High Speed Railway Materials Research Institute Co., Ltd. Associates Aviation Materials Guochuang (Qingdao) High Speed Railway Materials Research Institute Co., Ltd. Associates CR	Shanghai CRRC Voith Transmission Technology Co., Ltd.	Associates
Qingdao Metro Rail Transit Intelligent Maintenance Co., Ltd. Associates Jiangxi Shangye Shengyilun Electric Co., Ltd. Associates Zhuzhou Times Huaxin New Material Technology Co., Ltd. Associates Zhixin Semiconductors Co., Ltd. Associates Dalian Kaifeng Heavy Industry Co., Ltd Associates Nanjing Tengsheng Energy Internet Technology Co., Ltd Associates Zhejiang Railway Transportation Operation Management Group Co., Ltd Associates Jiangsu China Railway Transportation Technology Co., Ltd Associates Jiangsu China Railway Transportation Technology Co., Ltd Associates Guangxi China Railway Transportation Technology Co., Ltd Associates Chengdu Digital Technology Co., Ltd Associates Chengdu Digital Technology Co., Ltd Associates Chengdu Digital Technology Co., Ltd Associates China United Insurance Holding Co., Ltd Associates China United Insurance Holding Co., Ltd. Associates Gity Rail Innovation Network Center Co., Ltd. Associates Jiangung Lingh-speed Railway Co., Ltd. Associates Foshan Gaoming Modern Rail Transport Construction & Investment Co., Ltd. Associates <t< td=""><td>Zhuzhou National Innovation Railway Technology Co., Ltd.</td><td>Associates</td></t<>	Zhuzhou National Innovation Railway Technology Co., Ltd.	Associates
Jiangxi Shangye Shengyilun Electric Co., Ltd. Associates Zhuxhou Times Huaxin New Material Technology Co., Ltd. Associates Zhixin Semiconductors Co., Ltd. Associates Jalian Kaifeng Heavy Industry Co., Ltd Associates Associates Associates Associates Associates Associates Zhejiang Railway Transportation Operation Management Group Co., Ltd Associates Jiangsu CRRC Digital Technology Co., Ltd. Associates Jiangsu China Railway Transportation Technology Co., Ltd Associates Guangxi China Railway Digital Technology Co., Ltd Associates Chengdu Digital China Railway Technology Co., Ltd Associates Chengdu Digital China Railway Technology Co., Ltd Associates China United Insurance Holding Co., Ltd Associates China United Insurance Holding Co., Ltd Associates Anhui Zhiyun Digital Technology Co., Ltd. Associates Mawan Railway Company Co., Ltd. Associates Associates Associates Associates Associates Associates CRRC Foshan Investment Development Co., Ltd. Associates CRRC Foshan Investment Development Co., Ltd. Associates CECC (Yantai) Wind Power Co., Ltd. Associates Associates Associates Associates Associates CRRC Zhuzhou Bryan Technology Co., Ltd. Associates CRRC Beijing) Transformation and Upgrading Fund Management Co., Ltd. Associates CRRC Gelijing) Transformation and Upgrading Fund Management Co., Ltd. Associates Associates Associates CRRC Gelijing) Transformation and Upgrading Fund Management Co., Ltd. Associates Associates CRRC Glorigado Welding Engineering Innovation Center Co., Ltd. Associates Associates Associates Associates Associates Associates Associates Associates CSCEC (Shandong) Industrial Development Co., Ltd. Associates Associates Associates Associates Associates Associates Associates Associates Associates Associa	Tongche Zhongdian Railway Equipment Co., Ltd	Associates
Zhuxhou Times Huaxin New Material Technology Co., Ltd. Associates Zhixin Semiconductors Co., Ltd. Associates Dallan Kaifeng Heavy Industry Co., Ltd Associates Xanjing Tengsheng Energy Internet Technology Co., Ltd Associates Zhejiang Railway Transportation Operation Management Group Co., Ltd Associates Jiangsu CRRC Digital Technology Co., Ltd. Associates Jiangsu China Railway Transportation Technology Co., Ltd Associates Guangxi China Railway Digital Technology Co., Ltd Associates Guangxi China Railway Digital Technology Co., Ltd Associates Chengdu Digital China Railway Technology Co., Ltd Associates Chengdu Digital China Railway Technology Co., Ltd Associates Anhui Zhiyun Digital Technology Co., Ltd Associates China United Insurance Holding Co., Ltd Associates City Rail Innovation Network Center Co., Ltd. Associates Wawan Railway Company Co., Ltd. Associates Jinan-Qingdao High-speed Railway Co., Ltd. Associates CRRC Foshan Investment Development Co., Ltd. Associates CRRC Foshan Investment Development Technology Co., Ltd. Associates Lida Transit Equipmen	Qingdao Metro Rail Transit Intelligent Maintenance Co., Ltd.	Associates
Zhixin Semiconductors Co., Ltd. Dalian Kaifeng Heavy Industry Co., Ltd Associates Associates Nanjing Tengsheng Energy Internet Technology Co., Ltd Associates Zhejiang Railway Transportation Operation Management Group Co., Ltd Associates Jiangsu CRRC Digital Technology Co., Ltd. Jiangsu CRRC Digital Technology Co., Ltd. Associates Jiangsu China Railway Transportation Technology Co., Ltd Associates Guangxi China Railway Digital Technology Co., Ltd Associates Digital Rail (Shanghai) Transportation Technology Co., Ltd Associates Digital Rail (Shanghai) Transportation Technology Co., Ltd Associates Chengdu Digital China Railway Technology Co., Ltd Associates Anhui Zhiyun Digital Technology Co., Ltd Associates Anhui Zhiyun Digital Technology Co., Ltd Associates China United Insurance Holding Co., Ltd Associates China United Insurance Holding Co., Ltd Associates Mawan Railway Company Co., Ltd. Associates Mawan Railway Company Co., Ltd. Associates Mawan Railway Company Co., Ltd. Associates CRRC Foshan Investment Development Co., Ltd. Associates CRRC Foshan Investment Development Co., Ltd. Jinan-Ojingdao High-speed Railway Co., Ltd. Jinan Sirui Rail Transit Equipment Technology Co., Ltd. Jinan Sirui Rail Transit Equipment Technology Co., Ltd. Jinan Sirui Rail Transit Equipment Technology Co., Ltd. Associates IMATEOSAS Joint ventures Associates CRRC Zhuzhou Bryan Technology Co., Ltd. Associates CRRC (Beijing) Transformation and Upgrading Fund Management Co., Ltd. Associates CRRC (Beijing) Transformation and Upgrading Fund Management Co., Ltd. Associates Associates Associates Associates CRRC (Beijing) Transformation and Upgrading Fund Management Co., Ltd. Associates CRRC (Beijing) Transformation and Upgrading Fund Management Co., Ltd. Associates CRRC (Beijing) Transformation and Upgrading Fund Management Co., Ltd. Associates CRRC (Beijing) Transformation and Upgrading Fund Management Co., Ltd. Associates CRRC (Beijing) Transformation and Upgrading Fund Managem	Jiangxi Shangye Shengyilun Electric Co., Ltd.	Associates
Dalian Kaifeng Heavy Industry Co., Ltd Nanjing Tengsheng Energy Internet Technology Co., Ltd Associates Associates Associates Associates Associates Jiangsu CRRC Digital Technology Co., Ltd. Associates Jiangsu CRRC Digital Technology Co., Ltd. Associates Jiangsu China Railway Transportation Deratnology Co., Ltd Associates Jiangsu China Railway Digital Technology Co., Ltd Associates Digital Rail (Shanghai) Transportation Technology Co., Ltd Associates Digital Rail (Shanghai) Transportation Technology Co., Ltd Associates Chengdu Digital China Railway Technology Co., Ltd Associates Chengdu Digital Technology Co., Ltd Associates Chengdu Digital Technology Co., Ltd Associates China United Insurance Holding Co., Ltd Associates City Rail Innovation Network Center Co., Ltd. Associates Associates City Rail Innovation Network Center Co., Ltd. Associates Associates Associates Associates CRRC Foshan Gaoming Modern Rail Transport Construction & Investment Co., Ltd. Associates CRRC Foshan Investment Development Co., Ltd. Associates CRCC (Yantai) Wind Power Co., Ltd Jinan Sirui Rail Transit Equipment Technology Co., Ltd. Associates CRCC (Yantai) Wind Power Co., Ltd Jians Sirui Rail Transit Equipment Technology Co., Ltd. Associates CRRC Chuzhou Rail Transit Periodical Press Co., Ltd. Associates CRRC (Beijing) Transformation and Upgrading Fund Management Co., Ltd. Associates CRRC (Beijing) Transformation and Upgrading Fund Management Co., Ltd. Associates Avaicino Materials Guochuang (Qingdao) High Speed Railway Materials Research Institute Co., Ltd. Associates Hadronic (Qingdao) Welding Engineering Innovation Center Co., Ltd. Associates CSCEC (Shandong) Industrial Development Co., Ltd. Associates Wuxi Times Intelligent Transit Operation Research Institute Co., Ltd. Associates Chengdhou Times Transport Electrical Equipment Co., Ltd.	Zhuzhou Times Huaxin New Material Technology Co., Ltd.	Associates
Nanjing Tengsheng Energy Internet Technology Co., Ltd Associates Zhejiang Railway Transportation Operation Management Group Co., Ltd Associates Jiangsu CRRC Digital Technology Co., Ltd. Associates Jiangsu China Railway Transportation Technology Co., Ltd Associates Guangxi China Railway Digital Technology Co., Ltd Associates Digital Rail (Shanghai) Transportation Technology Co., Ltd Associates Chengdu Digital China Railway Technology Co., Ltd Associates Chengdu Digital China Railway Technology Co., Ltd Associates China United Insurance Holding Co., Ltd Associates China United Insurance Holding Co., Ltd Associates City Rail Innovation Network Center Co., Ltd. Associates Mawan Railway Company Co., Ltd. Associates Jinan-Qingdao High-speed Railway Co., Ltd. Associates CRRC Foshan Investment Development Co., Ltd. Associates CRRC Foshan Investment Development Co., Ltd. Associates CECC (Yantai) Wind Power Co., Ltd Jinan Sirui Rail Transit Equipment Technology Co., Ltd. Associates IMATEQSAS MATEQSAS Associates CRRC Chaphou Rail Transit Periodical Press Co., Ltd. Associates CRRC (Beijing) Transformation and Upgrading Fund Management Co., Ltd. Associates CRRC (Beijing) Transformation and Upgrading Fund Management Co., Ltd. Associates Aviation Materials Guochuang (Qingdao) High Speed Railway Materials Research Institute Co., Ltd Associates Hadronic (Qingdao) Welding Engineering Innovation Center Co., Ltd. Associates CSCEC (Shandong) Industrial Development Co., Ltd Associates CSCEC (Shandong) Industrial Development Co., Ltd. Associates Usual Times Intelligent Transportation Research Institute Co., Ltd. Associates Usual Times Intelligent Transportation Research Institute Co., Ltd. Associates Dionity ventures	Zhixin Semiconductors Co., Ltd.	Associates
Zhejiang Railway Transportation Operation Management Group Co., Ltd Associates Jiangsu CRRC Digital Technology Co., Ltd. Associates Jiangsu China Railway Transportation Technology Co., Ltd Associates Guangxi China Railway Digital Technology Co., Ltd Associates Digital Rail (Shanghai) Transportation Technology Co., Ltd Associates Chengdu Digital China Railway Technology Co., Ltd Associates Anhui Zhiyun Digital Technology Co., Ltd Associates China United Insurance Holding Co., Ltd Associates China United Insurance Holding Co., Ltd. Associates City Rail Innovation Network Center Co., Ltd. Associates Mawan Railway Company Co., Ltd. Associates Jinan-Qingdao High-speed Railway Co., Ltd. Associates Foshan Gaoming Modern Rail Transport Construction & Investment Co., Ltd. Associates CRRC Foshan Investment Development Co., Ltd. Associates CECC (Yantai) Wind Power Co., Ltd Associates Luan Motor Vehicle Inspection Technology Co., Ltd. Associates Liman Sirui Rail Transit Equipment Technology Co., Ltd. Associates Jinan Sirui Rail Transit Equipment Technology Co., Ltd. Associates CRRC (Beijing) Transformation and Upgrading Fund Ma	Dalian Kaifeng Heavy Industry Co., Ltd	Associates
Jiangsu CRRC Digital Technology Co., Ltd. Jiangsu China Railway Transportation Technology Co., Ltd Associates Guangxi China Railway Digital Technology Co., Ltd Associates Digital Rail (Shanghai) Transportation Technology Co., Ltd Associates Chengdu Digital China Railway Technology Co., Ltd Associates Chengdu Digital China Railway Technology Co., Ltd Associates Chengdu Digital Technology Co., Ltd Associates China United Insurance Holding Co., Ltd Associates City Rail Innovation Network Center Co., Ltd. Associates Mawan Railway Company Co., Ltd. Associates Jinan-Qingdao High-speed Railway Co., Ltd. Associates CRRC Foshan Gaoming Modern Rail Transport Construction & Investment Co., Ltd. Associates CRRC Foshan Investment Development Co., Ltd. Hunan Motor Vehicle Inspection Technology Co., Ltd. Associates Jinan Sirui Rail Transit Equipment Technology Co., Ltd. Associates Jinan Firui Rail Transit Equipment Technology Co., Ltd. Associates Jinan Firui Rail Transit Equipment Technology Co., Ltd. Associates Jinan Firui Rail Transit Periodical Press Co., Ltd. Associates CRRC Chuzhou Bryan Technology Co., Ltd. Associates CRRC Geijing) Transformation and Upgrading Fund Management Co., Ltd. Associates CRRC (Beijing) Transformation and Upgrading Fund Management Co., Ltd. Associates Aviation Materials Guochuang (Qingdao) High Speed Railway Materials Research Institute Co., Ltd. Associates Aviation Materials Guochuang (Qingdao) High Speed Railway Materials Research Institute Co., Ltd. Associates Tianjin Line 1 Rail Transit Operation Co., Ltd. Associates Tianjin Line 1 Rail Transit Operation Research Institute Co., Ltd. Associates Wuxi Times Intelligent Transportation Research Institute Co., Ltd. Joint ventures	Nanjing Tengsheng Energy Internet Technology Co., Ltd	Associates
Jiangsu China Railway Transportation Technology Co., Ltd Associates Guangxi China Railway Digital Technology Co., Ltd Associates Digital Rail (Shanghai) Transportation Technology Co., Ltd Associates Chengdu Digital China Railway Technology Co., Ltd Associates Anhui Zhiyun Digital Technology Co., Ltd Associates China United Insurance Holding Co., Ltd Associates City Rail Innovation Network Center Co., Ltd. Associates Mawan Railway Company Co., Ltd. Associates Jinan-Qingdao High-speed Railway Co., Ltd. Associates CRRC Foshan Investment Development Co., Ltd. Associates Hunan Motor Vehicle Inspection Technology Co., Ltd. Jinan Sirui Rail Transit Equipment Technology Co., Ltd. Associates Jinan Sirui Rail Transit Equipment Technology Co., Ltd. Associates CRRC CRRC Eduan Technology Co., Ltd. Associates CRRC CRRC Eduan Technology Co., Ltd. Associates CECC (Yantai) Wind Power Co., Ltd Joint ventures Jinan Sirui Rail Transit Equipment Technology Co., Ltd. Associates CRRC Eduan Technology Co., Ltd. Associates CRRC CRRC Shangha Technology Co., Ltd. Associates CRRC Chardou Rail Transit Periodical Press Co., Ltd. Associates CRRC CRC Cyburhou Rail Transit Periodical Press Co., Ltd. Associates Aviation Materials Guochuang (Qingdao) High Speed Railway Materials Research Institute Co., Ltd Associates Hadronic (Qingdao) Welding Engineering Innovation Center Co., Ltd. Associates Tianjin Line 1 Rail Transit Operation Co., Ltd. Associates Wuxi Times Intelligent Transportation Research Institute Co., Ltd. Associates Doint ventures	Zhejiang Railway Transportation Operation Management Group Co., Ltd	Associates
Guangxi China Railway Digital Technology Co., Ltd Associates Digital Rail (Shanghai) Transportation Technology Co., Ltd Associates Chengdu Digital China Railway Technology Co., Ltd Associates Anhui Zhiyun Digital Technology Co., Ltd Associates China United Insurance Holding Co., Ltd Associates City Rail Innovation Network Center Co., Ltd. Associates Mawan Railway Company Co., Ltd. Associates Jinan-Qingdao High-speed Railway Co., Ltd. Foshan Gaoming Modern Rail Transport Construction & Investment Co., Ltd. Associates CRRC Foshan Investment Development Co., Ltd. Hunan Motor Vehicle Inspection Technology Co., Ltd. GECC (Yantai) Wind Power Co., Ltd Joint ventures Jinan Sirui Rail Transit Equipment Technology Co., Ltd. Associates IMATEQSAS Joint ventures Zhuzhou Bryan Technology Co., Ltd. Associates CRRC (Beijing) Transformation and Upgrading Fund Management Co., Ltd. Associates CRRC (Beijing) Transformation and Upgrading Fund Management Co., Ltd. Associates Associates Hadronic (Qingdao) Welding Engineering Innovation Center Co., Ltd. Associates Tianjin Line 1 Rail Transit Operation Co., Ltd. Associates CCEC (Shandong) Industrial Development Co., Ltd. Associates CCEC (Shandong) Industrial Development Co., Ltd. Associates CCEC (Shandong) Industrial Development Co., Ltd. Associates Uxix Times Intelligent Transportation Research Institute Co., Ltd. Associates Uxix Times Intelligent Transportation Research Institute Co., Ltd. Associates Uxix Times Intelligent Transportation Research Institute Co., Ltd. Associates Uxix Times Intelligent Transportation Research Institute Co., Ltd. Associates	Jiangsu CRRC Digital Technology Co., Ltd.	Associates
Digital Rail (Shanghai) Transportation Technology Co., Ltd Associates Chengdu Digital China Railway Technology Co., Ltd Associates Anhui Zhiyun Digital Technology Co., Ltd Associates China United Insurance Holding Co., Ltd Associates City Rail Innovation Network Center Co., Ltd. Associates Mawan Railway Company Co., Ltd. Associates Jinan-Qingdao High-speed Railway Co., Ltd. Associates CRRC Foshan Gaoming Modern Rail Transport Construction & Investment Co., Ltd. Associates CRRC Foshan Investment Development Co., Ltd. Associates CECC (Yantai) Wind Power Co., Ltd Joint ventures Jinan Sirui Rail Transit Equipment Technology Co., Ltd. MATEQSAS Joint ventures Zhuzhou Bryan Technology Co., Ltd. Associates CRRC Clubray Rail Transit Periodical Press Co., Ltd. Associates CRRC Geijing) Transformation and Upgrading Fund Management Co., Ltd. Associates CRRC Shangchi Electric Co., Ltd. Associates Aviation Materials Guochuang (Qingdao) High Speed Railway Materials Research Institute Co., Ltd Associates Tianjin Line 1 Rail Transit Operation Co., Ltd. Associates CSCEC (Shandong) Industrial Development Co., Ltd Associates CSCEC (Shandong) Industrial Development Co., Ltd. Associates Uxix Times Intelligent Transportation Research Institute Co., Ltd. Associates Uxix Times Intelligent Transportation Research Institute Co., Ltd. Associates Uxix Times Intelligent Transportation Research Institute Co., Ltd. Associates	Jiangsu China Railway Transportation Technology Co., Ltd	Associates
Chengdu Digital China Railway Technology Co., Ltd Associates Anhui Zhiyun Digital Technology Co., Ltd Associates China United Insurance Holding Co., Ltd Associates City Rail Innovation Network Center Co., Ltd. Associates Mawan Railway Company Co., Ltd. Associates Jinan-Qingdao High-speed Railway Co., Ltd. Associates Foshan Gaoming Modern Rail Transport Construction & Investment Co., Ltd. Associates CRRC Foshan Investment Development Co., Ltd. Associates Hunan Motor Vehicle Inspection Technology Co., Ltd. Associates CECC (Yantai) Wind Power Co., Ltd Joint ventures Jinan Sirui Rail Transit Equipment Technology Co., Ltd. Associates IMATEQSAS Joint ventures Zhuzhou Bryan Technology Co., Ltd. Associates CRRC Gbeijing) Transformation and Upgrading Fund Management Co., Ltd. Associates CRRC (Beijing) Transformation and Upgrading Fund Management Co., Ltd. Associates Aviation Materials Guochuang (Qingdao) High Speed Railway Materials Research Institute Co., Ltd Associates Hadronic (Qingdao) Welding Engineering Innovation Center Co., Ltd. Associates CSCEC (Shandong) Industrial Development Co., Ltd Associates Wuxi Times Intelligent Transportation Research Institute Co., Ltd. Associates Zhengzhou Times Transport Electrical Equipment Co., Ltd. Joint ventures	Guangxi China Railway Digital Technology Co., Ltd	Associates
Anhui Zhiyun Digital Technology Co., Ltd China United Insurance Holding Co., Ltd Associates City Rail Innovation Network Center Co., Ltd. Associates Mawan Railway Company Co., Ltd. Associates Jinan-Qingdao High-speed Railway Co., Ltd. Associates Foshan Gaoming Modern Rail Transport Construction & Investment Co., Ltd. Associates CRRC Foshan Investment Development Co., Ltd. Associates Hunan Motor Vehicle Inspection Technology Co., Ltd. Associates CECC (Yantai) Wind Power Co., Ltd Joint ventures Jinan Sirui Rail Transit Equipment Technology Co., Ltd. Associates IMATEQSAS Joint ventures Zhuzhou Bryan Technology Co., Ltd. Associates CRRC Egijing) Transformation and Upgrading Fund Management Co., Ltd. Associates CRRC (Beijing) Transformation and Upgrading Fund Management Co., Ltd. Associates Aviation Materials Guochuang (Qingdao) High Speed Railway Materials Research Institute Co., Ltd Associates Hadronic (Qingdao) Welding Engineering Innovation Center Co., Ltd. Associates CSCEC (Shandong) Industrial Development Co., Ltd Associates Vuxi Times Intelligent Transportation Research Institute Co., Ltd. Associates Joint ventures	Digital Rail (Shanghai) Transportation Technology Co., Ltd	Associates
China United Insurance Holding Co., Ltd. Associates City Rail Innovation Network Center Co., Ltd. Associates Mawan Railway Company Co., Ltd. Associates Jinan-Qingdao High-speed Railway Co., Ltd. Foshan Gaoming Modern Rail Transport Construction & Investment Co., Ltd. Associates CRRC Foshan Investment Development Co., Ltd. Hunan Motor Vehicle Inspection Technology Co., Ltd. Associates CECC (Yantai) Wind Power Co., Ltd Joint ventures Jinan Sirui Rail Transit Equipment Technology Co., Ltd. MATEQSAS Joint ventures Zhuzhou Bryan Technology Co., Ltd. Associates CRRC Zhuzhou Rail Transit Periodical Press Co., Ltd. Associates CRRC (Beijing) Transformation and Upgrading Fund Management Co., Ltd. Associates Aviation Materials Guochuang (Qingdao) High Speed Railway Materials Research Institute Co., Ltd Associates Hadronic (Qingdao) Welding Engineering Innovation Center Co., Ltd. Associates CSCEC (Shandong) Industrial Development Co., Ltd Associates Wuxi Times Intelligent Transport Electrical Equipment Co., Ltd. Associates Joint ventures Associates Associates Associates Joint ventures Associates Associates Associates Associates Associates Joint ventures	Chengdu Digital China Railway Technology Co., Ltd	Associates
City Rail Innovation Network Center Co., Ltd. Associates Mawan Railway Company Co., Ltd. Associates Jinan-Qingdao High-speed Railway Co., Ltd. Foshan Gaoming Modern Rail Transport Construction & Investment Co., Ltd. Associates CRRC Foshan Investment Development Co., Ltd. Associates Hunan Motor Vehicle Inspection Technology Co., Ltd. Associates CECC (Yantai) Wind Power Co., Ltd Joint ventures Jinan Sirui Rail Transit Equipment Technology Co., Ltd. Associates IMATEQSAS Joint ventures Zhuzhou Bryan Technology Co., Ltd. Associates CRRC Zhuzhou Rail Transit Periodical Press Co., Ltd. Associates CRRC (Beijing) Transformation and Upgrading Fund Management Co., Ltd. Associates Aviation Materials Guochuang (Qingdao) High Speed Railway Materials Research Institute Co., Ltd Associates Hadronic (Qingdao) Welding Engineering Innovation Center Co., Ltd. Associates CSCEC (Shandong) Industrial Development Co., Ltd Associates Wuxi Times Intelligent Transportation Research Institute Co., Ltd. Associates Joint ventures Associates Jianjin Line 1 Rail Transit Operation Co., Ltd. Associates Associates Associates Associates Associates Joint ventures	Anhui Zhiyun Digital Technology Co., Ltd	Associates
Mawan Railway Company Co., Ltd. Associates Jinan-Qingdao High-speed Railway Co., Ltd. Associates Foshan Gaoming Modern Rail Transport Construction & Investment Co., Ltd. Associates CRRC Foshan Investment Development Co., Ltd. Hunan Motor Vehicle Inspection Technology Co., Ltd. Associates CECC (Yantai) Wind Power Co., Ltd Joint ventures Jinan Sirui Rail Transit Equipment Technology Co., Ltd. Associates IMATEQSAS Joint ventures Zhuzhou Bryan Technology Co., Ltd. Associates CRRC Zhuzhou Rail Transit Periodical Press Co., Ltd. Associates CRRC (Beijing) Transformation and Upgrading Fund Management Co., Ltd. Associates Aviation Materials Guochuang (Qingdao) High Speed Railway Materials Research Institute Co., Ltd Hadronic (Qingdao) Welding Engineering Innovation Center Co., Ltd. Associates Tianjin Line 1 Rail Transit Operation Co., Ltd. Associates CSCEC (Shandong) Industrial Development Co., Ltd. Associates Wuxi Times Intelligent Transportation Research Institute Co., Ltd. Joint ventures	China United Insurance Holding Co., Ltd	Associates
Jinan-Qingdao High-speed Railway Co., Ltd. Foshan Gaoming Modern Rail Transport Construction & Investment Co., Ltd. Associates CRRC Foshan Investment Development Co., Ltd. Hunan Motor Vehicle Inspection Technology Co., Ltd. CECC (Yantai) Wind Power Co., Ltd Joint ventures Jinan Sirui Rail Transit Equipment Technology Co., Ltd. Associates IMATEQSAS Joint ventures Zhuzhou Bryan Technology Co., Ltd. Associates CRRC Zhuzhou Rail Transit Periodical Press Co., Ltd. Associates CRRC (Beijing) Transformation and Upgrading Fund Management Co., Ltd. Associates Aviation Materials Guochuang (Qingdao) High Speed Railway Materials Research Institute Co., Ltd Associates Hadronic (Qingdao) Welding Engineering Innovation Center Co., Ltd. Associates CSCEC (Shandong) Industrial Development Co., Ltd Associates Wuxi Times Intelligent Transportation Research Institute Co., Ltd. Joint ventures Joint ventures Associates Joint ventures	City Rail Innovation Network Center Co., Ltd.	Associates
Foshan Gaoming Modern Rail Transport Construction & Investment Co., Ltd. Associates CRRC Foshan Investment Development Co., Ltd. Hunan Motor Vehicle Inspection Technology Co., Ltd. Associates CECC (Yantai) Wind Power Co., Ltd Joint ventures Jinan Sirui Rail Transit Equipment Technology Co., Ltd. Associates IMATEQSAS Joint ventures Zhuzhou Bryan Technology Co., Ltd. Associates CRRC Zhuzhou Rail Transit Periodical Press Co., Ltd. Associates CRRC (Beijing) Transformation and Upgrading Fund Management Co., Ltd. Associates Aviation Materials Guochuang (Qingdao) High Speed Railway Materials Research Institute Co., Ltd Hadronic (Qingdao) Welding Engineering Innovation Center Co., Ltd. Associates Tianjin Line 1 Rail Transit Operation Co., Ltd. Associates Wuxi Times Intelligent Transportation Research Institute Co., Ltd. Associates Zhengzhou Times Transport Electrical Equipment Co., Ltd.	Mawan Railway Company Co., Ltd.	Associates
CRRC Foshan Investment Development Co., Ltd. Hunan Motor Vehicle Inspection Technology Co., Ltd. CECC (Yantai) Wind Power Co., Ltd Joint ventures Jinan Sirui Rail Transit Equipment Technology Co., Ltd. Associates IMATEQSAS Joint ventures Zhuzhou Bryan Technology Co., Ltd. Associates CRRC Zhuzhou Rail Transit Periodical Press Co., Ltd. Associates CRRC (Beijing) Transformation and Upgrading Fund Management Co., Ltd. Associates Aviation Materials Guochuang (Qingdao) High Speed Railway Materials Research Institute Co., Ltd. Associates Hadronic (Qingdao) Welding Engineering Innovation Center Co., Ltd. Associates Tianjin Line 1 Rail Transit Operation Co., Ltd. Associates CSCEC (Shandong) Industrial Development Co., Ltd Associates Wuxi Times Intelligent Transportation Research Institute Co., Ltd. Associates Zhengzhou Times Transport Electrical Equipment Co., Ltd.	Jinan-Qingdao High-speed Railway Co., Ltd.	Associates
Hunan Motor Vehicle Inspection Technology Co., Ltd. CECC (Yantai) Wind Power Co., Ltd Joint ventures Joint ventures Joint ventures Associates IMATEQSAS Joint ventures Zhuzhou Bryan Technology Co., Ltd. CRRC Zhuzhou Rail Transit Periodical Press Co., Ltd. CRRC Zhuzhou Rail Transit Periodical Press Co., Ltd. CRRC (Beijing) Transformation and Upgrading Fund Management Co., Ltd. Associates CRRC (Beijing) CRRC Shangchi Electric Co., Ltd. Associates Aviation Materials Guochuang (Qingdao) High Speed Railway Materials Research Institute Co., Ltd Hadronic (Qingdao) Welding Engineering Innovation Center Co., Ltd. Associates Tianjin Line 1 Rail Transit Operation Co., Ltd. Associates CSCEC (Shandong) Industrial Development Co., Ltd Associates Wuxi Times Intelligent Transportation Research Institute Co., Ltd. Joint ventures	Foshan Gaoming Modern Rail Transport Construction & Investment Co., Ltd.	Associates
CECC (Yantai) Wind Power Co., Ltd Jinan Sirui Rail Transit Equipment Technology Co., Ltd. Associates IMATEQSAS Joint ventures Zhuzhou Bryan Technology Co., Ltd. CRRC Zhuzhou Rail Transit Periodical Press Co., Ltd. CRRC Zhuzhou Rail Transit Periodical Press Co., Ltd. CRRC (Beijing) Transformation and Upgrading Fund Management Co., Ltd. Associates Zhejiang CRRC Shangchi Electric Co., Ltd. Associates Aviation Materials Guochuang (Qingdao) High Speed Railway Materials Research Institute Co., Ltd Hadronic (Qingdao) Welding Engineering Innovation Center Co., Ltd. Tianjin Line 1 Rail Transit Operation Co., Ltd. Associates CSCEC (Shandong) Industrial Development Co., Ltd Associates Wuxi Times Intelligent Transportation Research Institute Co., Ltd. Joint ventures	CRRC Foshan Investment Development Co., Ltd.	Associates
Jinan Sirui Rail Transit Equipment Technology Co., Ltd. IMATEQSAS Zhuzhou Bryan Technology Co., Ltd. CRRC Zhuzhou Rail Transit Periodical Press Co., Ltd. CRRC Zhuzhou Rail Transit Periodical Press Co., Ltd. CRRC (Beijing) Transformation and Upgrading Fund Management Co., Ltd. Associates Zhejiang CRRC Shangchi Electric Co., Ltd. Associates Aviation Materials Guochuang (Qingdao) High Speed Railway Materials Research Institute Co., Ltd Hadronic (Qingdao) Welding Engineering Innovation Center Co., Ltd. Associates Tianjin Line 1 Rail Transit Operation Co., Ltd. Associates CSCEC (Shandong) Industrial Development Co., Ltd Associates Wuxi Times Intelligent Transportation Research Institute Co., Ltd. Zhengzhou Times Transport Electrical Equipment Co., Ltd.	Hunan Motor Vehicle Inspection Technology Co., Ltd.	Associates
IMATEQSAS Zhuzhou Bryan Technology Co., Ltd. Associates CRRC Zhuzhou Rail Transit Periodical Press Co., Ltd. CRRC (Beijing) Transformation and Upgrading Fund Management Co., Ltd. Associates Zhejiang CRRC Shangchi Electric Co., Ltd. Associates Aviation Materials Guochuang (Qingdao) High Speed Railway Materials Research Institute Co., Ltd Hadronic (Qingdao) Welding Engineering Innovation Center Co., Ltd. Tianjin Line 1 Rail Transit Operation Co., Ltd. CSCEC (Shandong) Industrial Development Co., Ltd Associates Wuxi Times Intelligent Transportation Research Institute Co., Ltd. Zhengzhou Times Transport Electrical Equipment Co., Ltd. Joint ventures	CECC (Yantai) Wind Power Co., Ltd	Joint ventures
Zhuzhou Bryan Technology Co., Ltd. CRRC Zhuzhou Rail Transit Periodical Press Co., Ltd. Associates CRRC (Beijing) Transformation and Upgrading Fund Management Co., Ltd. Associates Zhejiang CRRC Shangchi Electric Co., Ltd. Associates Aviation Materials Guochuang (Qingdao) High Speed Railway Materials Research Institute Co., Ltd Hadronic (Qingdao) Welding Engineering Innovation Center Co., Ltd. Tianjin Line 1 Rail Transit Operation Co., Ltd. CSCEC (Shandong) Industrial Development Co., Ltd Associates Wuxi Times Intelligent Transportation Research Institute Co., Ltd. Zhengzhou Times Transport Electrical Equipment Co., Ltd. Joint ventures	Jinan Sirui Rail Transit Equipment Technology Co., Ltd.	Associates
CRRC Zhuzhou Rail Transit Periodical Press Co., Ltd. CRRC (Beijing) Transformation and Upgrading Fund Management Co., Ltd. Associates Zhejiang CRRC Shangchi Electric Co., Ltd. Associates Aviation Materials Guochuang (Qingdao) High Speed Railway Materials Research Institute Co., Ltd Hadronic (Qingdao) Welding Engineering Innovation Center Co., Ltd. Associates Tianjin Line 1 Rail Transit Operation Co., Ltd. CSCEC (Shandong) Industrial Development Co., Ltd Associates Wuxi Times Intelligent Transportation Research Institute Co., Ltd. Zhengzhou Times Transport Electrical Equipment Co., Ltd.	IMATEQSAS	Joint ventures
CRRC (Beijing) Transformation and Upgrading Fund Management Co., Ltd. Associates Zhejiang CRRC Shangchi Electric Co., Ltd. Associates Aviation Materials Guochuang (Qingdao) High Speed Railway Materials Research Institute Co., Ltd. Hadronic (Qingdao) Welding Engineering Innovation Center Co., Ltd. Tianjin Line 1 Rail Transit Operation Co., Ltd. CSCEC (Shandong) Industrial Development Co., Ltd Associates Wuxi Times Intelligent Transportation Research Institute Co., Ltd. Zhengzhou Times Transport Electrical Equipment Co., Ltd. Joint ventures	Zhuzhou Bryan Technology Co., Ltd.	Associates
Zhejiang CRRC Shangchi Electric Co., Ltd. Associates Aviation Materials Guochuang (Qingdao) High Speed Railway Materials Research Institute Co., Ltd Hadronic (Qingdao) Welding Engineering Innovation Center Co., Ltd. Tianjin Line 1 Rail Transit Operation Co., Ltd. CSCEC (Shandong) Industrial Development Co., Ltd Associates Wuxi Times Intelligent Transportation Research Institute Co., Ltd. Zhengzhou Times Transport Electrical Equipment Co., Ltd. Joint ventures	CRRC Zhuzhou Rail Transit Periodical Press Co., Ltd.	Associates
Aviation Materials Guochuang (Qingdao) High Speed Railway Materials Research Institute Co., Ltd Hadronic (Qingdao) Welding Engineering Innovation Center Co., Ltd. Tianjin Line 1 Rail Transit Operation Co., Ltd. CSCEC (Shandong) Industrial Development Co., Ltd Associates Wuxi Times Intelligent Transportation Research Institute Co., Ltd. Zhengzhou Times Transport Electrical Equipment Co., Ltd. Joint ventures	CRRC (Beijing) Transformation and Upgrading Fund Management Co., Ltd.	Associates
Hadronic (Qingdao) Welding Engineering Innovation Center Co., Ltd. Tianjin Line 1 Rail Transit Operation Co., Ltd. CSCEC (Shandong) Industrial Development Co., Ltd Associates Wuxi Times Intelligent Transportation Research Institute Co., Ltd. Zhengzhou Times Transport Electrical Equipment Co., Ltd. Joint ventures	Zhejiang CRRC Shangchi Electric Co., Ltd.	Associates
Tianjin Line 1 Rail Transit Operation Co., Ltd. CSCEC (Shandong) Industrial Development Co., Ltd Associates Wuxi Times Intelligent Transportation Research Institute Co., Ltd. Zhengzhou Times Transport Electrical Equipment Co., Ltd. Joint ventures	Aviation Materials Guochuang (Qingdao) High Speed Railway Materials Research Institute Co., Ltd	Associates
Tianjin Line 1 Rail Transit Operation Co., Ltd. CSCEC (Shandong) Industrial Development Co., Ltd Associates Wuxi Times Intelligent Transportation Research Institute Co., Ltd. Zhengzhou Times Transport Electrical Equipment Co., Ltd. Joint ventures	Hadronic (Qingdao) Welding Engineering Innovation Center Co., Ltd.	Associates
CSCEC (Shandong) Industrial Development Co., Ltd Wuxi Times Intelligent Transportation Research Institute Co., Ltd. Zhengzhou Times Transport Electrical Equipment Co., Ltd. Joint ventures	Tianjin Line 1 Rail Transit Operation Co., Ltd.	Associates
Wuxi Times Intelligent Transportation Research Institute Co., Ltd. Zhengzhou Times Transport Electrical Equipment Co., Ltd. Joint ventures	CSCEC (Shandong) Industrial Development Co., Ltd	Associates
Zhengzhou Times Transport Electrical Equipment Co., Ltd. Joint ventures	Wuxi Times Intelligent Transportation Research Institute Co., Ltd.	Associates
	Zhengzhou Times Transport Electrical Equipment Co., Ltd.	Joint ventures
	Jiangsu Zhongcheng Transportation Equipment Co., Ltd.	Associates



For the year ended 31 December 2023

XIV. RELATED PARTIES AND RELATED PARTY TRANSACTIONS (continued)

3. Joint ventures and associates of the Company (continued)

	Relationship with
Name of joint ventures or associates	the Company
Guangzhou CRRC Junfa Electric CO., Ltd	Associates
Huaneng Tieling Daxing Wind Power Co., Ltd	Associates
Changshu Zhishui Environmental Protection Water Co., Ltd.	Joint ventures
Hebei CRRC Luxing Anti Loosening Technology Co., Ltd.	Associates
Foshan Zhongshi Zhihui Transportation Technology Co., Ltd.	Associates
Guangzhou Qinglan Semiconductor Co., Ltd.	Joint ventures
Tieke (Beijing) Rail Equipment & Technology Co., Ltd.	Associates
Huaneng Zhongji Environmental Protection Technology Co., Ltd	Joint ventures
Nanjing Metro Air Conditioning Technology Co., Ltd.	Associates
China Resources New Energy (Alaska) Co., Ltd	Associates
China Resources New Energy (Ordos) Co., Ltd	Associates
CRRC Pioneer Electric (India) Pvt. Ltd.	Associates
Chengdu Ruiyang Rail Transmission Technology Co., Ltd	Joint ventures
Anhui CRRC Puzhen Urban Rail Transit Operation and Maintenance Technology Co., Ltd.	Associates
Nanjing Rail Transit Industry Development Co., Ltd.	Associates
Hunan Magnetic Power Technology Co., Ltd.	Associates
Zhuzhou Sway Railway Products Co., Ltd.	Joint ventures
Guangzhou High Speed Rail Technology Co., Ltd.	Associates
Qingdao Green Development Research Institute Co., Ltd.	Associates
Puli Zhi Xing (Shanghai) Industrial Design Co., Ltd.	Associates
Taizhou Changhang Railway Transportation Operation Management Co., Ltd.	Associates
China National Offshore Engineering Equipment Technology Development Co., Ltd.	Associates
Hunan Maglev Group Co., Ltd.	Associates
Hebei Hongrui Environmental Protection Technology Co., Ltd.	Associates
China Foreign Trade Finance & Leasing Co., Ltd.	Associates
Tiemei (Dalian) New Material Technology Co., Ltd.	Joint ventures



For the year ended 31 December 2023

XIV. RELATED PARTIES AND RELATED PARTY TRANSACTIONS (continued)

4 Related party transactions

(1) Purchases and sales of goods, rendering and receipt of services

Purchase of goods/receipt of service

Related party	Content of related party transaction	January- December 2023	January- December 2022
Joint ventures of the Group	Purchase of goods	350,804	635,288
Associates of the Group	Purchase of goods	1,517,454	1,476,923
CRRC Group and subsidiaries (Note 1)	Purchase of goods	971,086	1,065,917
Joint ventures and associates of CRRC Group and subsidiaries (Note 2)	Purchase of goods	14,632	6,265
Joint ventures of the Group	Receipt of service	73,068	52,057
Associates of the Group	Receipt of service	121,031	94,719
CRRC Group and subsidiaries (Note 1)	Receipt of service	131,080	46,935
Joint ventures and associates of CRRC Group and subsidiaries (Note 2)	Receipt of service	3,774	4,066
Total	/	3,182,929	3,382,170

Note 1: These related party transactions are continuing connected transactions in accordance with Chapter 14A of the Listing Rules by HKEx.

Note 2: Transaction amounts of RMB12,587,000 constituted the continuing connected transactions in accordance with Chapter 14A of the Listing Rules by HKEx.



For the year ended 31 December 2023

XIV. RELATED PARTIES AND RELATED PARTY TRANSACTIONS (continued)

4 Related party transactions (continued)

(1) Purchases and sales of goods, rendering and receipt of services (continued)

Sale of goods/rendering of service

RMB'000

		January-	January-
	Content of related	December	December
Related party	party transaction	2023	2022
Joint ventures of the Group	Sale of goods	1,251,843	1,125,482
Associates of the Group	Sale of goods	5,897,106	3,514,252
CRRC Group and its subsidiaries (Note 1)	Sale of goods	1,092,847	1,521,036
Joint ventures and associates of CRRC Group and	Sale of goods	983,603	1,005,232
subsidiaries (Note 2)			
Joint ventures of the Group	Rendering of services	57,189	21,390
Associates of the Group	Rendering of services	47,377	27,559
CRRC Group and its subsidiaries (Note 1)	Rendering of services	47,428	89,893
Joint ventures and associates of CRRC Group and	Rendering of services	4,665,308	4,676,593
subsidiaries (Note 2)			
Total	/	14,042,701	11,981,437

Note 1: These related party transactions are continuing connected transactions in accordance with Chapter 14A of the Listing Rules by HKFx

Note 2: Transaction amounts of RMB5,636,118,000 constituted the continuing connected transactions in accordance with Chapter 14A of the Listing Rules by HKEx.



For the year ended 31 December 2023

XIV. RELATED PARTIES AND RELATED PARTY TRANSACTIONS (continued)

4 Related party transactions (continued)

(2) Leases with related parties

The Company as the lessor:

		Lease income recognised in	Lease income recognised in
Name of lessee	Type of leased assets	current year	prior year
Joint ventures of the Group	Fixed assets	574	2,530
Associates of the Group	Fixed assets	3,569	15,711
CRRC Group and its subsidiaries (Note 1)	Fixed assets	4,245	4,981
Joint ventures and associates of CRRC Group	p Fixed assets	2,866	4,828
and subsidiaries (Note 2)			
Total	/	11,254	28,050

Note 1: These related party transactions are continuing connected transactions in accordance with Chapter 14A of the Listing Rules by HKEx.

Note 2: Transaction amounts of RMB1,846,000 constituted the continuing connected transactions in accordance with Chapter 14A of the Listing Rules by HKEx.



For the year ended 31 December 2023

XIV. RELATED PARTIES AND RELATED PARTY TRANSACTIONS (continued)

4 Related party transactions (continued)

(2) Leases with related parties (continued)

The Company as the lessee:

RMB'000

Name of lessor	Type of leased assets	leases and leas	for short-term ses of low- value plified treatment vlicable)	ow-value Variable lease payments not treatment included in the measurement		Ren	t paid		expense on ties assumed	Increased rigi	nt-to-use assets
		January-	January-	January-	January-	January-	January-	January-	January-	January-	January-
		December 2023	December 2022	December 2023	December 2022	December 2023	December 2022	December 2023	December 2022	December 2023	December 2022
Joint ventures of the Group	Fixed assets	-	225	-	-	-	225	-	-	-	-
Associates of the Group	Fixed assets	-	-	-	-	891	668	224	244	-	5,144
CRRC Group and its	Fixed assets	83,825	237,293	-	-	107,225	236,454	2,344	823	35,294	1,633
subsidiaries (Note 1)											
Joint ventures and associates of	Fixed assets	190	223	-	-	190	223	-	-	-	-
CRRC Group and its subsidiarie	!S										
(Note 2)											

Note 1: These related party transactions are continuing connected transactions in accordance with Chapter 14A of the Listing Rules by HKEx, the amount is RMB119,119,000.

Note 2: Transaction amounts of RMB190,000 constituted the continuing connected transactions in accordance with Chapter 14A of the Listing Rules by HKEx.

(3) Guarantees with related parties

The Company as the guarantor

The guaranteed company	Guarantee amount	Guarantee Start Date	Guarantee expiration date	Whether the guarantee has been fulfilled
Wuhu Yunda	1,559,480	20/06/2017	20/06/2047	No
CRRCE-LOCOSUPPLY(PTY) LTD			Date of completion	
	1,102,060	17/03/2014	of project implementation	No
CONSORCIOTRENLIGEROLINEA4 GUADALAJARA, S.A.P.I.deC.V	686,000	28/09/2023	28/09/2025	No
CONSORCIOTRENLIGEROLINEA4 GUADALAJARA, S.A.P.I.deC.V	231,223	27/10/2023	25/10/2059	No



For the year ended 31 December 2023

XIV. RELATED PARTIES AND RELATED PARTY TRANSACTIONS (continued)

4 Related party transactions (continued)

(3) Guarantees with related parties (continued)

The Company as the guarantee holder

RMB'000

Name of minumber	Guarantee amount	Cuavantas Stant Data		guarantee has been
Name of guarantor	Guarantee amount	Guarantee Start Date	Guarantee expiration date	Tullilled
CRRC Group	1,102,060	17/03/2014	Date of completion of project implementation	No

(4) Funding from related party

	Amount of	lu continu	Maturitae	
Related party	borrowing/ loan	Inception date	Maturity date	Note
Funds received				
CRRC Group and its subsidiaries	312,960	05/12/2023	04/12/2024	/
CRRC Group and its subsidiaries	1,100,000	11/12/2023	10/12/2024	/
CRRC Group and its subsidiaries	249,770	11/12/2023	10/12/2024	/
CRRC Group and its subsidiaries	300,000	15/11/2023	14/11/2024	/
CRRC Group and its subsidiaries	22,560	15/11/2023	14/11/2024	/
CRRC Group and its subsidiaries	148,590	15/11/2023	14/11/2024	/
CRRC Group and its subsidiaries	216,810	19/12/2023	18/12/2024	/
CRRC Group and its subsidiaries	100,000	18/04/2023	17/04/2024	/
CRRC Group and its subsidiaries	3,000,000	20/12/2023	19/12/2024	/
CRRC Group and its subsidiaries	3,000,000	11/12/2023	10/12/2024	/
CRRC Group and its subsidiaries	1,600,000	18/04/2023	17/04/2024	/



For the year ended 31 December 2023

XIV. RELATED PARTIES AND RELATED PARTY TRANSACTIONS (continued)

4 Related party transactions (continued)

(5) Assets transfer/debt restructuring with related parties

RMB'000

		January-	January-
Related party	Nature of transaction	December 2023	December 2022
Joint ventures of the Group	Purchase of fixed assets from related parties	290	-
Associates of the Group	Purchase of fixed assets from related parties	4,220	6,467
Joint ventures and associates of the CRRC Group (Note 2)	Purchase of fixed assets from related parties	1,336	-
CRRC Group and its subsidiaries (Note 1)	Purchase of fixed assets from related parties	4,668	32,396
CRRC Group and its subsidiaries	Purchase of intangible assets from related parties	-	1,456
Total		10,514	40,319

Note 1: These related party transactions are continuing connected transactions in accordance with Chapter 14A of the Listing Rules by HKEx.

Note 2: Transaction amounts of RMB1,336,000 constituted the continuing connected transactions in accordance with Chapter 14A of the Listing Rules by HKEx.

(6) Remuneration of key management personnel

	January-	January-
	December	December
Item	2023	2022
Remuneration of key management personnel	11,879	11,354



For the year ended 31 December 2023

XIV. RELATED PARTIES AND RELATED PARTY TRANSACTIONS (continued)

- 4 Related party transactions (continued)
 - (6) Remuneration of key management personnel (continued)
 - (i) Directors', supervisors' and chief executive's emoluments

	January- December	January- December
	2023	2022
Fees	304	294
Other emoluments:		
Salaries	1,882	1,452
Performance-related bonuses (Note 1)	3,582	2,445
Social security contributions (other than pension		
scheme contributions) (Note 2)	785	560
Pension scheme contributions (Note 3)	201	145
Total	6,754	4,896

- Note 1: The performanced-related bonuses are determined by the remuneration committee in accordance with the relevant remuneration polices of the Company.
- Note 2: The social security contribution (other than pension scheme contributions) represent the Company statutory contributions directly to the PRC government, and are determined based an a certain percentage of the salaries of the directors supervisors and the chief executive.
- Note 3: The person scheme contributions represent the Company's statutory contributions to a defined contribution pension scheme organised by the PRC government, and are determined based on a certain percentage of the salaries of the director, supervisors and the chief executive.



For the year ended 31 December 2023

XIV. RELATED PARTIES AND RELATED PARTY TRANSACTIONS (continued)

4 Related party transactions (continued)

(6) Remuneration of key management personnel (continued)

(i) Directors', supervisors' and chief executive's emoluments (continued)

As at December 31, 2023, the name of the directors, supervisors and the chief executive and their emoluments are as follows:

	Fees	Salaries	Performance related bonuses	Social security contributions (other than pension scheme contributions)	Pension scheme contributions	Total
Executive director:		240	452	424	24	4.045
Sun Yongcai	_	240	653	121	31	1,045
Ma Yunshuang	-	214	581	121	31	947
Wang An (Note 1)	-	100	- 575	-	- 22	- 060
Lou Qiliang (Departure)		180	5/5	90	23	868
Sub-total Sub-total	-	634	1,809	332	85	2,860
Non-executive directors:						
Jiang Renfeng	-	-	-	-	-	-
Sub-total	-	-	-	-	-	-
Independent non-executive directors:						
Shi Jianzhong	80	-	-	-	-	80
Weng Yiran	80	-	-	-	-	80
Wei Mingde	144	-	-	-	-	144
Sub-total	304	-	-	-	-	304
Supervisors:						
Zhao Hu	-	389	513	121	31	1,054
Chen Zhenhan	-	302	435	121	31	889
Zhang Shidong	-	303	434	121	31	889
Chen Xiaoyi (Departure)	-	254	391	90	23	758
Sub-total	-	1,248	1,773	453	116	3,590
Total	304	1,882	3,582	785	201	6,754



For the year ended 31 December 2023

XIV. RELATED PARTIES AND RELATED PARTY TRANSACTIONS (continued)

4 Related party transactions (continued)

(6) Remuneration of key management personnel (continued)

(i) Directors', supervisors' and chief executive's emoluments (continued)

Note 1: Executive Director Mr. Wang An's remuneration is charged to the Group.

Contributions to the remuneration and benefits of individual directors, supervisors and the President for the year ended December 31, 2022, are as follows:

	Fees	Salaries	Performance related bonuses	Social security contribution (other than pension scheme contributions)	Pension scheme contributions	Total
Executive director:						
Sun Yongcai	_	234	629	112	29	1,004
Lou Qiliang	-	223	598	112	29	962
Wang An (Note 1)	-	-	-	-	-	-
Sub-total		457	1,227	224	58	1,966
Non-executive directors:						
Jiang Renfeng	-	-	-	-	-	-
Sub-total	_	-	_	-	_	-
Independent non-executive directors:						
Shi Jianzhong	100	-	-	-	-	100
Weng Yiran	62	-	-	-	-	62
Wei Mingde	132	-	-	-	-	132
Sub-total	294	-	-	-	-	294
Supervisors:						
Zhao Hu	-	389	454	112	29	984
Chen Zhenhan	-	302	382	112	29	825
Chen Xiaoyi	-	304	382	112	29	827
Sub-total	-	995	1,218	336	87	2,636
Total	294	1,452	2,445	560	145	4,896



For the year ended 31 December 2023

XIV. RELATED PARTIES AND RELATED PARTY TRANSACTIONS (continued)

- 4 Related party transactions (continued)
 - (6) Remuneration of key management personnel (continued)
 - (i) Directors', supervisors' and chief executive's emoluments (continued)
 - Note 1: Executive Director Mr. Wang An's remuneration is charged to the Group.
 - Note 2: During the reporting period, Sun Yongcai, Lou Qiliang, Wang An, Wang Jun, Wei Yan, Yu Weiping, Li Zheng, Ma Yunshuang and Wang Gongcheng received 2019-2021 tenure incentive income from the Company, the details of which are as follows:

	2019-2021	
		_
	•	Term
Position (Note)	of yuan)	incentive time
Executive director, Chairman	737	2019.01-2021.12
Executive director, President	676	2019.01-2021.12
Executive director	=	2019.01-2021.12
Vice President	663	2019.01-2021.12
Vice President	663	2019.01-2021.12
Vice President	657	2019.01-2021.12
Financial Director	474	2019.01-2021.12
Vice President	310	2019.01-2021.12
Vice President	310	2019.01-2021.12
/	4,490	/
	Executive director, President Executive director Vice President Vice President Vice President Vice President Vice President Vice President	tenure incentive income (thousands Position (Note) of yuan) Executive director, Chairman 737 Executive director, President 676 Executive director - Vice President 663 Vice President 663 Vice President 657 Financial Director 474 Vice President 310 Vice President 310



For the year ended 31 December 2023

XIV. RELATED PARTIES AND RELATED PARTY TRANSACTIONS (continued)

4 Related party transactions (continued)

(6) Remuneration of key management personnel (continued)

(ii) Five highest paid employees

The five highest paid employees of the Group during the year are neither directors, supervisors nor chief executive.

Details of the remuneration of the five highest paid employees during the year are as follows:

RMB'000

	Accrued during the period	Accrued during the prior period
Salaries	1,787	1,948
Performance-related bonuses	8,146	8,269
Social security contributions (other than pension scheme contributions)	531	471
Pension scheme contributions	197	171
Total	10,661	10,859

The number of five highest paid employees whose remuneration fell within the following band is as follows:

	2023	2022
HKD2,000,001 to HKD2,500,000	-	_
HKD2,500,001 to HKD3,000,000	5	5



For the year ended 31 December 2023

XIV. RELATED PARTIES AND RELATED PARTY TRANSACTIONS (continued)

4 Related party transactions (continued)

(7) Other related party transactions

RMB'000

	Nature of related	Accrued during	Accrued during
Related party	party transaction	the period	the prior period
Joint ventures of the Group	Financial service and interest income	5,457	11,045
Associates of the Group	Financial service and interest income	5,161	1,088
CRRC Group and its subsidiaries (Note 1)	Financial service and interest income	39,780	175,950
Joint ventures of the Group	Interest expenses	329	278
Associates of the Group	Interest expenses	97	69
CRRC Group and its subsidiaries	Interest expenses	169,948	160,894
Joint ventures and associates of CRRC Group	Interest expenses	14	19
and its subsidiaries			
Total	/	220,786	349,343

Note 1: Transaction amounts of RMB0 constituted the continuing connected transaction in accordance with Chapter 14A of the Listing Rules by HKEx.



For the year ended 31 December 2023

XIV. RELATED PARTIES AND RELATED PARTY TRANSACTIONS (continued)

5 Amounts due from/to related parties.

(1) Receivables

		Closing ba	alance	Opening b	alance
			Provision		Provision
			for bad and		for bad and
		Carrying	doubtful	Carrying	doubtful
ltem	Related party	amount	debts	amount	debts
Bills receivable	laint vantures of the Croup	1,160		24,125	
Bills receivable	Joint ventures of the Group Associates of the Group	80,483	35	238,652	559
Bills receivable	'	00, 4 03	33	•	569
Accounts receivable	CRRC Group and its subsidiaries	- 067 200	15.024	16,821	
	Joint ventures of the Group	867,399	15,824	685,610	24,949
Accounts receivable Accounts receivable	Associates of the Group	1,170,943	18,465	1,861,285	14,264
	CRRC Group and its subsidiaries Joint ventures and associates of CRRC	871,299	38,997	1,335,692	40,594
Accounts receivable		200,969	5,911	265,589	6,842
D : 11 . FV.TOCI	Group and its subsidiaries	22.004		2.724	
Receivables at FVTOCI	Joint ventures of the Group	22,904	-	3,721	- 20
Receivables at FVTOCI	Associates of the Group	1,033,636	-	413,896	20
Receivables at FVTOCI	CRRC Group and its subsidiaries	41,066	-	247,699	-
Prepayments	Joint ventures of the Group	65,535	_	138,848	50
Prepayments	Associates of the Group	61,976	167	157,807	-
Prepayments	CRRC Group and its subsidiaries	197,232	-	10,881	-
Other receivables	Joint ventures of the Group	2,319	18	5	-
Other receivables	Associates of the Group	20,503	1,168	19,287	327
Other receivables	CRRC Group and its subsidiaries	65,580	6,360	143,255	7,195
Other receivables	Joint ventures and associates of CRRC	956	5	_	-
	Group and its subsidiaries				
Contract assets	Joint ventures of the Group	21,759	165	4,625	50
Contract assets	Associates of the Group	231,137	2,942	331,444	4,805
Contract assets	CRRC Group and its subsidiaries	252,749	4,438	202,495	3,987
Contract assets	Joint ventures and associates of CRRC	133,359	133	_	-
	Group and its subsidiaries				



For the year ended 31 December 2023

XIV. RELATED PARTIES AND RELATED PARTY TRANSACTIONS (continued)

5. Amounts due from/to related parties (continued)

(1) Receivables (continued)

		Closing b	alance	Opening b	alance
			Provision		Provision
			for bad and		for bad and
		Carrying	doubtful	Carrying	doubtful
ltem	Related party	amount	debts	amount	debts
Non-current assets due within one year	Joint ventures of the Group	77,961	6,131	281,556	599
Non-current assets due within one year	Associates of the Group	1,297	3	251,715	573
Non-current assets due within one year	CRRC Group and its subsidiaries	2,016,161	4,357	2,001,167	2,682
Long-term receivables	Associates of the Group	374,517	374,517	412,221	368,316
Other non-current assets	Joint ventures of the Group	96,094	1,169	62,236	1,120
Other non-current assets	Associates of the Group	602,465	6,636	810,030	4,926
Other non-current assets	CRRC Group and its subsidiaries	306,174	658	170,109	172
Other non-current assets	Joint ventures and associates of CRRC	2,028,994	10,664	220,452	220
	Group and its subsidiaries				
Total	/	10,846,627	498,763	10,311,223	482,819



For the year ended 31 December 2023

XIV. RELATED PARTIES AND RELATED PARTY TRANSACTIONS (continued)

5. Amounts due from/to related parties (continued)

(2) Payables

Item	Related party	Closing book Value	Beginning book value
Deposits from banks and other financial institutions	Joint ventures of the Group	32,985	26,951
Deposits from banks and other financial institutions	Associates of the Group	13,592	37,682
Deposits from banks and other financial institutions	CRRC Group and its subsidiaries	5,674,750	3,029,384
Deposits from banks and other financial institutions	Joint ventures and associates of CRRC Group and its subsidiaries	95,623	59,962
Bills payable	Joint ventures of the Group	29,023	316,314
Bills payable	Associates of the Group	89,135	58,476
Bills payable	CRRC Group and its subsidiaries	26,079	82,961
Bills payable	Joint ventures and associates of CRRC Group and its subsidiaries	736	-
Accounts payable	Joint ventures of the Group	1,981,160	1,685,795
Accounts payable	Associates of the Group	2,168,038	1,813,630
Accounts payable	CRRC Group and its subsidiaries	3,495,245	2,577,955
Accounts payable	Joint ventures and associates of CRRC Group and its subsidiaries	93,596	95,872
Receipts in advance	CRRC Group and its subsidiaries	2,167	2,010
Contract liabilities	Joint ventures of the Group	1,044	2,761
Contract liabilities	Associates of the Group	74,391	148,492
Contract liabilities	CRRC Group and its subsidiaries	39,856	167,228
Contract liabilities	Joint ventures and associates of CRRC Group and its subsidiaries	71,433	519,188
Other payables	Joint ventures of the Group	9,278	11,042
Other payables	Associates of the Group	93,330	57,948
Other payables	CRRC Group and its subsidiaries	10,368,236	3,334,817
Other payables	Joint ventures and associates of CRRC Group and its subsidiaries	4,525	4,909
Non-current liabilities due within one year	CRRC Group and its subsidiaries	-	11,341
Lease liabilities	Associates of the Group	3,355	4,720
Lease liabilities	CRRC Group and its subsidiaries	15,955	15,235
Total	/	24,383,532	14,064,673



For the year ended 31 December 2023

XIV. RELATED PARTIES AND RELATED PARTY TRANSACTIONS (continued)

6 Related party commitments

(1) Commitments relating to related parties that have been entered into but not necessary to be presented in the financial statements are as follows

RMB'000

		31 December	31 December
Item	Related party	2023	2022
Sale of goods to related parties	Joint ventures of the Group	85,432	111,466
Sale of goods to related parties	Associates of the Group	69,162	76,461
Sale of goods to related parties	CRRC Group and its subsidiaries	81	2,556
Purchase of goods from related parties	Associates of the Group	4,482	41,057
Purchase of goods from related parties	CRRC Group and its subsidiaries	632	1,481
Total	/	159,789	233,021

XV. COMMITMENTS AND CONTINGENCIES

1 Significant commitments

Item	31 December 2023	31 December 2022
Construction in progress, fixed assets and land use rights	4,726,508	3,399,975
Other intangible assets	10,749	10,905
Total	4,737,257	3,410,880



For the year ended 31 December 2023

XV. COMMITMENTS AND CONTINGENCIES (continued)

2 Contingencies

(1) Significant contingencies existing at the balance sheet date

RMB'000

		Amount of	
Relevant entity	Guarantee holder	guarantee	Type of guarantee
The Company	Wuhu Yunda	1,559,480	Guarantee for performance, financing and profit or loss
CRRC Zhuzhou Locomotive Co., Ltd	CRRC E-LOCO SUPPLY(PTY) LTD	1,102,060	Guarantee for performance
CRRC (Hong Kong) Co. Limited.	CONSORCIO TREN LIGERO LINEA 4 GUADALAJARA, S.A.P.I. de C.V	917,223	Guarantee for performance and financing

(2) If there are no significant contingencies, disclose this fact:

The thirtieth meeting of the second session of the Board of Directors held on 18 July 2021 resolved that, CRRC Zhuzhou Locomotive, a wholly-owned subsidiary of the Company, entered into the Entrustment Agreement (the "Entrustment Agreement") and a series of related agreements with Zhuzhou Locomotive Industrial, a whollyowned subsidiary of CRRC Group, which shall entrust Zhuzhou Locomotive Industrial to manage the 100% equity interest of CRRC E-LOCO SUPPLY (PTY) LTD. ("the Target Company"), and entrust Zhuzhou Locomotive Industrial to exercise all shareholders' rights from the date of the Entrustment Agreement. Based on the Entrustment Agreement, during the Entrustment Period, all operating income or operating losses of the Target Company shall be enjoyed or borne by Zhuzhou Locomotive Industrial, and the rewards and risk of changes in the overall value of the Target Company's interests shall also be enjoyed or borne by Zhuzhou Locomotive Industrial. CRRC Zhuzhou Locomotive shall relinquish all shareholders' rights from the date of the Entrustment Agreement and the Target Company will cease to be consolidated in the consolidated financial statements of the Company and the Target Company will cease to be a subsidiary of the Group. Prior to the Entrustment Agreement, in respect of the performance obligations of the Target Company and its subsidiaries under the Locomotive Supply Contracts, CRRC Zhuzhou Locomotive has provided performance guarantee ("the Guarantee") for the Target Company's subsidiary. Accordingly, CRRC Zhuzhou Locomotive will continue to provide the performance guarantee for the Target Company's subsidiary upon the effective date of the Entrustment Agreement. CRRC Group will provide the Counter Guarantee for the obligations of CRRC Zhuzhou Locomotive under the Guarantee pursuant to the Counter Guarantee Agreement, signed by CRRC Group and CRRC Zhuzhou Locomotive. As at 31 December 2023, the balance of the performance guarantee provided by CRRC Zhuzhou Locomotive for CRRC E-LOCO SUPPLY (PTY) LTD. amounted to RMB1.102 billion.



For the year ended 31 December 2023

XVI. SUBSEQUENT EVENTS

1 Profit distribution

RMB'000

	31 December
Item	2023
Profit or dividend to be distributed	5,739,773
Profits or dividends declared after consideration and approval	_

On March 28, 2024, the Twenty-third Meeting of the Third Session of the Board of Directors of the Company was held to consider and approve the "Proposal on Profit Distribution for the Year 2023 of China Railway Company Limited", which proposed to distribute cash dividends to all shareholders on the basis of the total share capital registered on the date of registration of the shareholdings for the implementation of the equity distribution (the specific date of which will be specified in the announcement for the implementation of the equity distribution). As at December 31, 2023, the total share capital of the Company was 28,698,864,088 shares, based on which a cash dividend of RMB2 (inclusive of tax) per 10 shares will be paid, a total cash dividend of RMB5,740 million (inclusive of tax) is proposed to be paid, and the remaining undistributed profits will be carried forward to the next year for distribution. The amount of the Company's cash dividend for the current year represents 49% of the Company's net profit attributable to shareholders of the listed company for the year 2023. If, during the period from the date of disclosure of the announcement of the Company's profit distribution plan to the date of registration of shareholders for the implementation of the equity distribution, there is a change in the total share capital of the Company as a result of the conversion of convertible bonds/share repurchase/share buyback and cancellation of shares granted under share incentives/subsequent share buyback and cancellation of shares granted under major asset reorganization, the Company intends to maintain the total amount of the distribution unchanged, with the allocation ratio per share adjusted accordingly. If there is any subsequent change in the total share capital, the specific adjustment will be announced separately. The profit distribution proposal is yet to be considered and approved by the 2023 annual general meeting of the Company.

2 Description of other post-balance sheet events

(1). Convening of extraordinary general meeting of shareholders

The First Extraordinary General Meeting of 2024 of China CNR Corporation Limited was held on March 19, 2024, at which the matter to be considered was a proposal for the addition of directors to the Third Board of Directors of China CNR Corporation Limited.



For the year ended 31 December 2023

XVII. OTHER SIGNIFICANT ITEMS

1 Segment information

(1) Basis for determining reporting segment and accounting policies

Based on the requirements of operation management, the Group's operating activities are classified in to one separate operating segment, mainly supplying the market with rail transit equipment and extended products and services, therefore the Group has no other operating segment.

(2) Financial information of reporting segments

(i) External revenue

RMB'000

	Accrued during	Accrued during
Item	the period	the prior period
Products and services information:		
Rail transit equipment and extended products and services	234,261,514	222,938,637
Total	234,261,514	222,938,637
Geographical information:		
Mainland China	206,528,536	198,557,034
Other countries and regions	27,732,978	24,381,603
Total	234,261,514	222,938,637

(ii) Specified non-current assets

RMB'000

	31 December	31 December
Item	2023	2022
Mainland China	135,598,358	127,449,001
Other countries and regions	6,010,470	6,117,609
Total	141,608,828	133,566,610

The non-current assets are attributable to the regions where the assets are located, and exclude financial assets, financing lease receivable and deferred tax assets



For the year ended 31 December 2023

XVII.OTHER SIGNIFICANT ITEMS (continued)

Segment information (continued)

(2) Financial information of reporting segments

(iii) Major customers

The Group's operating income from major customer China State Railway Group is RMB89,958,290,000 (January-December 2022: RMB71,359,152,000). The Group has no other single customer from which the revenue accounts for over 10% of the Group's operating income.

2 Other significant transactions or events affecting investors' decision-making

(1) Net current assets

RMB'000

	31 December	31 December
Item	2023	2022
Current assets	314,587,463	290,455,050
Less: Current liabilities	250,407,506	227,403,751
Net current assets	64,179,957	63,051,299

(2) Total assets minus current liabilities

	31 December	31 December
Item	2023	2022
Total assets	471,791,735	442,140,146
Less: Current liabilities	250,407,506	227,403,751
Total assets less current liabilities	221,384,229	214,736,395



For the year ended 31 December 2023

XVII. OTHER SIGNIFICANT ITEMS (continued)

3 Others

(1) Basic earnings per share

The basic earnings per share is calculated by dividing the current net profit attributable to the common shareholders of the company by the weighted average number of common shares issued:

Item	2023	2022
Net profit of the year attributable to ordinary shareholders (RMB'000)	11,711,576	11,653,448
Number of ordinary shares issued in the current period (thousand shares)	28,698,864	28,698,864
Basic earnings per share (RMB/share)	0.41	0.41

(2) Diluted earnings per share

Item	2023	2022
Net profit of the year attributable to ordinary shareholders (RMB'000)	11,711,576	11,653,448
Plus: impact of convertible bonds (RMB'000)	-	_
Net profit used to calculate diluted earnings per share (RMB'000)	11,711,576	11,653,448
Number of ordinary shares issued in the current period (thousand shares)	28,698,864	28,698,864
Plus: impact of convertible bonds (thousand shares)	-	_
Number of ordinary shares issued in the current period to calculate diluted		
earnings per share (thousand share)	28,698,864	28,698,864
Diluted earnings per share (RMB/share)	0.41	0.41



For the year ended 31 December 2023

XVIII. NOTES TO KEY ITEMS IN THE COMPANY'S FINANCIAL STATEMENTS

1 Cash and bank on hand

(1) Cash at bank and on hand

RMB'000

	31 December	31 December
Item	2023	2022
Deposits with banks	16,388,480	17,252,667
Other monetary funds	500,000	501,503
Total	16,888,480	17,754,170

(2) Cash at bank and on hand with restrictive ownership title or right of use

RMB'000

	31 December	31 December
Category	2023	2022
Bank acceptance bills deposit	500,000	501,503
Total	500,000	501,503

As at 31 December 2023, there were RMB669,833,000 unsecured and unrestricted time deposits with maturity of three months and above (31 December 2022: RMB1,001,588,000).



For the year ended 31 December 2023

XVIII. NOTES TO KEY ITEMS IN THE COMPANY'S FINANCIAL STATEMENTS (continued)

2 Other receivables

Presented by item

RMB'000

Category	Closing balance	Opening balance
Dividends receivable	6,254,719	3,745,736
Other receivables	12,388,643	8,671,753
Total	18,643,362	12,417,489

Dividenda by item

	Closing	Opening
Item (or investee)	balance	balance
Dividends receivable from subsidiaries	6,102,781	3,745,736
Dividends receivable from associates	151,938	_
Total	6,254,719	3,745,736



For the year ended 31 December 2023

XVIII. NOTES TO KEY ITEMS IN THE COMPANY'S FINANCIAL STATEMENTS (continued)

2 Other receivables (continued)

Other receivables

(1) Analysis by aging

RMB'000

	Carrying amount at	
	the end of	Opening
Ageing	the period	balance
Within 1 year	12,366,325	8,190,349
1-2 years	9,249	22,238
2-3 years	15,601	26,739
Over 3 years	13,317	440,707
Sub-total Sub-total	12,404,492	8,680,033
Less: Credit loss allowance	(15,849)	(8,280)
Total	12,388,643	8,671,753

(2) Other receivables categorized by nature

	Carrying	Carrying
	amount at	amount at
	the end	the beginning
Nature of other receivables	of the period	of the period
Transactions between subsidiaries	12,370,132	8,666,004
Others	18,511	5,749
Total	12,388,643	8,671,753



For the year ended 31 December 2023

XVIII. NOTES TO KEY ITEMS IN THE COMPANY'S FINANCIAL STATEMENTS (continued)

2 Other receivables (continued)

Other receivables (continued)

(3) Top five entities with the largest balances of other receivables

RMB'000

	Book value at 31 December	Proportion to total closing balance of other receivables	Balance of loss allowance at 31 December
Name of enterprise	2023	(%)	2023
Top 5 Other receivables	10,114,396	81.54	10,114

3 Long-term equity investments

	Closing balance Opening balance					
		Provision for Carrying			Provision for	Carrying
Item	Book value	impairment	amount	Book value	impairment	amount
Investments in subsidiaries	105,102,093	-	105,102,093	104,311,230	-	104,311,230
Investments in joint ventures and associates	9,630,623	-	9,630,623	6,309,133	-	6,309,133
Total	114,732,716	-	114,732,716	110,620,363	-	110,620,363



For the year ended 31 December 2023

XVIII. NOTES TO KEY ITEMS IN THE COMPANY'S FINANCIAL STATEMENTS (continued)

3 Long-term equity investments (continued)

(1) Investments in subsidiaries

Investee	Opening balance	Additions during the period	Decrease during the period	Closing balance
CDDC CL	44.020.206	40.000		44.070.206
CRRC Changchun	11,938,306	40,000	_	11,978,306
CRRC Zhuzhou Institute	11,927,572	6,000	_	11,933,572
CRRC Zhuzhou Locomotive	5,742,786	57,065	_	5,799,851
CRRC Tangshan	8,462,469	_	_	8,462,469
CRRC Dalian	6,362,241	12,270	_	6,374,511
CRRC Qiqihar Group	8,794,071	_	_	8,794,071
CRRC Yangtze River Group	5,716,509	_	_	5,716,509
CRRC Asset Management	3,214,106	_	_	3,214,106
CRRC Qishuyan	2,411,044	_	_	2,411,044
CRRC Qishuyan Institute	2,254,296	_	_	2,254,296
CRRC Capital Management	2,511,188	_	_	2,511,188
CRRC Nanjing Puzhen	5,125,667	22,403	_	5,148,070
CRRC Hong Kong Capital Management	3,180,486	_	_	3,180,486
CRRC Construction Engineering	845,372	_	_	845,372
CRRC Yongji Electric	2,292,988	12,130	_	2,305,118
CRRC Sifang Institute	3,153,977	16,215	_	3,170,192
CRRC Finance	3,348,213	_	_	3,348,213
CRRC Zhuzhou Electric	1,365,677	10,200	_	1,375,877
CRRC Ziyang	1,061,086	_	_	1,061,086
CRRC Beijing Nankou	727,412	_	_	727,412
CRRC Datong	1,313,207	_	_	1,313,207
CRRC Dalian R&D	196,206	_	_	196,206
CRRC Dalian Institute	818,907	448,000	_	1,266,907
CRRC Logistics	630,196	24,000	_	654,196
CRRC Industrial Institute	228,000	11,220	_	239,220
CRRC International	682,337	1,880,000	_	2,562,337
CRRC Information Technology	288,125	375,730	_	663,855
CRRC Financial Leasing	2,430,000	_	(2,430,000)	_
CRRC Sifang Vehicles	5,672,011	838,072	_	6,510,083
CRRC Qihang New Energy Technology	_	180,000	_	180,000
Other subsidiaries	1,616,775		(712,442)	904,333
Total	104,311,230	3,933,305	(3,142,442)	105,102,093



For the year ended 31 December 2023

XVIII. NOTES TO KEY ITEMS IN THE COMPANY'S FINANCIAL STATEMENTS (continued)

3 Long-term equity investments (continued)

(2) Investments in joint ventures and associates

RMB'000

				Changes fo	or the year			
				Investment	Adjustment			
				income or	of other		Cash dividend	
	Opening	Additional	Decrease in	loss under	comprehensive	Other equity	or profits	Closing
Name of investee	balance	investments	investments	equity-method	income	movements	declared	balance
I. Joint ventures								
Wuhu Yunda	145,356	-	-	(539)	-	-	-	144,817
Sub-total	145,356	-	-	(539)	-	-	-	144,817
II. Associates								
China United Insurance	5,358,666	-	-	11,265	13,801	310	(10,000)	5,374,042
CRRC Financial Leasing	-	3,301,347	-	-	-	-	-	3,301,347
Others	805,111	-	-	12,719	-	728	(8,141)	810,417
Sub-total	6,163,777	3,301,347	-	23,984	13,801	1,038	(18,141)	9,485,806
Total	6,309,133	3,301,347	-	23,445	13,801	1,038	(18,141)	9,630,623

4 Revenue and operating cost

(1) Details of revenue and operating costs

	Accrued during th	e period	Accrued during the prior period		
Item	Income Cost		Income	Cost	
Principal operating activities	-	_	_	-	
Other operating activities	395,818	4,047	395,172	4,047	
Total	395,818	4,047	395,172	4,047	



For the year ended 31 December 2023

XVIII. NOTES TO KEY ITEMS IN THE COMPANY'S FINANCIAL STATEMENTS (continued)

4 Revenue and operating cost (continued)

(2) Details of revenue from contracts

RMB'000

	Rail transit	
	equipment	
	and extended	
	products and	
Type of contract	services	Total
By geographical regions		
Mainland China	395,818	395,818
Other countries and regions	-	_
Total	395,818	395,818

5 Investment income

	January –	January –
Item	December 2023	December 2022
Income from long-term equity investments accounted for using cost method	7,795,142	6,740,771
Income from long-term equity investments accounted for under equity method	23,445	87,814
Investment income from disposal of long-term equity investments	871,349	9,233
Others	-	6,615
Total	8,689,936	6,844,433



For the year ended 31 December 2023

XVIII. NOTES TO KEY ITEMS IN THE COMPANY'S FINANCIAL STATEMENTS (continued)

6 Supplementary information to the cash flow statement

(1) Supplementary information to the cash flow statement

RMB'000

	Accrued during the	Accrued during the
Supplementary information	period	prior period
1. Reconciliation of net profit to cash flow from operating activities:		
Net profit	8,271,776	6,477,083
Credit losses	7,189	(3,391)
Depreciation of fixed assets	6,253	6,344
Depreciation of right-of-use assets	23,201	12,547
Amortisation of intangible assets	22,842	22,864
Losses from disposal of fixed assets	1,002	_
Financial expenses	49,942	5,387
Investment income	(8,689,936)	(6,844,433)
Decrease in operating receivables	1,396,409	464,393
Increase in operating payables	(1,402,771)	(217,502)
Net cash flows generated from operating activities	(314,093)	(76,708)
2. Net changes in cash and cash equivalents		
Closing balance of cash and cash equialents	15,718,647	16,251,079
Less: Opening balance of cash and cash equialents	16,251,079	9,653,682
Net increase in cash and cash equivalents	(532,432)	6,597,397

(2) Composition of cash and cash equivalents

	Accrued	Accrued
	during the	during the
Item	period	prior period
I. Cash	15,718,647	16,251,079
Including: Cash on hand	-	_
Bank deposits available on demand	15,718,647	16,251,079
II. Cash equivalents	-	-
III. Closing balance of cash and cash equivalents	15,718,647	16,251,079



For the year ended 31 December 2023

XIX. SUPPLEMENTARY INFORMATION

1 Breakdown of non-recurring gain or loss

RMB'000

Item	Amount	Note
Profit or loss on disposal of non-current assets	408,456	/
Government grants recognised in profit or loss (other than grants which are closely related		
to the Company's business and are based on defined criteria, and have a continuous		
impact on the Company's profit or lossin accordance with the national standard)	1,558,417	/
One time expenses incurred by the enterprise due to the discontinuance of relevant		
business activitie, such as staff compensation cost	(193,124)	/
Gains or losses from debt restructuring	128,490	/
Changes in fair value of financial assets and liabilities held by non-financial companies, and		
disposal of financial assets and liabilities, other than those held for effective hedging		
related to normal operations	443,569	/
Profit and loss from disposal of subsidiaries' assets	594,504	/
Other profit and loss items that meet the definition of non recurring profit and loss	337,129	/
Other non-operating income and expenses besides items above	216,817	/
Tax effect	(554,133)	/
Effects attributable to minority interests	(334,867)	/
Total	2,605,258	/

Reason for defining items as non-recurring gain or loss items according to Information Disclosure and Presentation Rules for Companies Making Public Offering of Securities No.1 – Non-recurring Gain or Loss, and reasons for defining non-recurring gain or loss items illustrated in information Disclosure and Presentation Rules for Companies Making Public Offering of Securities No.1 – Non-recurring Gain or Loss as recurring gain or loss items should be specified.

2 Return on net assets and earnings per share

	Weighted	Earnings p	oer share	
	average return on	Basic earnings	Diluted earnings	
Profit for the reporting period	net assets per share		per share	
Net profit attributable to the Company's ordinary equity shareholders	7.41	0.41	0.41	
Net profit excluding extraordinary gain and loss attributable				
to the Company's ordinary equity shareholders	5.77	0.32	0.32	

Chairman: Sun Yongcai

Board of Directors' Approval of Submission Date: March 28, 2024

Definitions

Articles of Association the Articles of Association of the Company

A Share(s) the Company's domestic share(s) listed on the Shanghai Stock Exchange

Board the board of directors of the Company, unless the context requires otherwise

Board of Supervisors the board of supervisors of the Company, unless the context requires otherwise

China United Insurance Holding Corporation (中華聯合保險集團股份有限公司)

CNR former China CNR Corporation Limited (中國北車股份有限公司)

CNRG former China Northern Locomotive & Rolling Stock Industry (Group) Corporation (中國北

方機車車輛工業集團公司)

CRRC Changchun CRRC Changchun Railway Vehicles Co., Ltd. (中車長春軌道客車股份有限公司)

CRRC Dalian CRRC Dalian Locomotive & Rolling Stock Co., Ltd. (中車大連機車車輛有限公司)

CRRC Financial and Securities CRRC Financial and Securities Investment Co., Ltd. (中車金證投資有限公司)

CRRC GROUP Co., Ltd. (中國中車集團有限公司)

CRRC or Company CRRC Corporation Limited (中國中車股份有限公司)

CRRC Harbin CRRC Harbin Rolling Stock Co., Ltd. (中車哈爾濱車輛有限公司)

CRRC Hongkong Co., Ltd. (中國中車(香港)有限公司)

CRRC ITET Co., Ltd. (中車智能交通工程技術有限公司)

CRRC Nanjing Puzhen Co., Ltd. (中車南京浦鎮車輛有限公司)

CRRC Qiche Group Co., Ltd. (中車齊車集團有限公司)

CRRC Qiqihaer Rolling Stock Co., Ltd. (中車齊齊哈爾車輛有限公司)

CRRC QSYRI CRRC Qishuyan Institute Co., Ltd. (中車戚墅堰機車車輛工藝研究所股份有限公司),

former CRRC Qishuyan Institute Co., Ltd. (中車戚墅堰機車車輛工藝研究所有限公司)

CRRC Sifang CRRC Sifang Co., Ltd. (中車青島四方機車車輛股份有限公司)

CRRC Tangshan Co., Ltd. (中車唐山機車車輛有限公司)

CRRC Yangtze CRRC Yangtze Transport Equipment Group Co., Ltd. (中車長江運輸設備集團有限公司)

CRRC ZELRI or Zhuzhou Institute CRRC Zhuzhou Electric Locomotive Research Institute Co., Ltd. (中車株洲電力機車研究所

有限公司)



CRRC Zhuzhou Electric Co., Ltd. (中車株洲電機有限公司)

CRRC Zhuzhou CRRC Zhuzhou Locomotive Co., Ltd. (中車株洲電力機車有限公司)

CSR former CSR Corporation Limited (中國南車股份有限公司)

CSR and CNR CSR and CNR

CSRC China Securities Regulatory Commission (中國證券監督管理委員會)

CSRG former CSR Group (中國南車集團公司)

Director(s) director(s) of the Company, unless the context requires otherwise

Finance Company CRRC Finance Co., Ltd. (中車財務有限公司)

Financial Leasing Company CRRC Financial Leasing Co., Ltd. (中車金融租賃有限公司)

Group the Company and its subsidiaries

Hong Kong Listing Rules the Rules Governing the Listing of Securities on The Stock Exchange of Hong Kong Limited

H Share(s) the Company's foreign share(s) listed on the Stock Exchange

Model Code Model Code for Securities Transactions by Directors of Listed Issuers set out in Appendix C3

to the Hong Kong Listing Rules

SASAC State-owned Assets Supervision and Administration Commission of the State Council (図

務院國有資產監督管理委員會)

Senior Management senior management of the Company, unless the context requires otherwise

SFO the Securities and Futures Ordinance (Chapter 571 of the Laws of Hong Kong)

Shandong Wind Power Co., Ltd. (中車山東風電有限公司)

SSE Shanghai Stock Exchange

Stock Exchange The Stock Exchange of Hong Kong Limited

Supervisor(s) supervisor(s) of the Company, unless the context requires otherwise

Times Electric Zhuzhou CRRC Times Electric Co., Ltd. (株洲中車時代電氣股份有限公司)

Times New Material Zhuzhou Times New Material Technology Co., Ltd. (株洲時代新材料科技股份有限公司)

Company Profile

CHINESE NAME 中國中車股份有限公司

ENGLISH NAME CRRC Corporation Limited

REGISTERED OFFICE No. 16 Central West Fourth Ring Road, Haidian District, Beijing 100036, the PRC

BUSINESS ADDRESS OF THE HEAD OFFICE No. 16 Central West Fourth Ring Road, Haidian District, Beijing 100036, the PRC

PRINCIPAL PLACE OF BUSINESS IN HONG KONG Unit 4601, 46/F., Office Tower, Convention Plaza, No. 1 Harbour Road, Wanchai,

Hong Kong

LEGAL REPRESENTATIVE Sun Yongcai

EXECUTIVE DIRECTORS Sun Yongcai

Ma Yunshuang Wang An

NON-EXECUTIVE DIRECTOR Jiang Renfeng

INDEPENDENT NON-EXECUTIVE DIRECTORS Shi Jianzhong

Weng Yiran Ngai Ming Tak

AUTHORIZED REPRESENTATIVES Ma Yunshuang

Xiao Shaoping

JOINT COMPANY SECRETARIES Wang Jian

Xiao Shaoping

SECRETARY TO THE BOARD Wang Jian

SECURITIES REPRESENTATIVE Jin Yonggang

TELEPHONE FOR INFORMATION INQUIRY (8610) 5186 2188

FAX (8610) 6398 4785

WEBSITE http://www.crrcgc.cc/

E-MAIL ADDRESS crrc@crrcgc.cc

H SHARE REGISTRAR Computershare Hong Kong Investor Services Limited

Shops 1712-1716, 17th Floor, Hopewell Centre

183 Queen's Road East

Wanchai Hong Kong



PLACES OF LISTING The Stock Exchange of Hong Kong Limited

Shanghai Stock Exchange

STOCK NAME 中國中車(CRRC)

STOCK CODE 1766 (Hong Kong)

601766 (Shanghai)

INDEPENDENT AUDITOR KPMG Huazhen LLP

Certified Public Accountants 8/F, Tower E2, Oriental Plaza 1 East Chang'an Avenue Dongcheng District

Beijing, PRC

LEGAL ADVISERS As to Hong Kong laws:

Baker & McKenzie

14th Floor, One Taikoo Place

979 King's Road Quarry Bay Hong Kong

As to PRC laws: Jia Yuan Law Firm F408 Ocean Plaza

158 Fuxing Men Nei Avenue

Beijing the PRC