

CONTENTS

1	About HKT
4	Statement from the Chairman
6	Statement from the Group Managing Director
10	HKT in Numbers
12	Significant Events in 2023
14	Board of Directors
19	Combined Corporate Governance Report
48	Management's Discussion and Analysis
60	Financial Information
203	Corporate Information

ABOUT HKT

HKT is a technology, media, and telecommunication leader with more than 150 years of history in Hong Kong. As the city's true 5G provider, HKT connects businesses and people locally and globally. Our end-to-end enterprise solutions make us a market-leading digital transformation partner of choice for businesses, whereas our comprehensive mobile communication and smart living offerings enrich people's lives and cater for their diverse needs for work, entertainment, education, well-being, and even a sustainable low-carbon lifestyle. Together with our digital ventures which support digital economy development and help connect Hong Kong to the world as an international financial centre, HKT endeavours to contribute to smart city development and help our community tech forward.





TOTAL CONSUMER EXPERIENCE

As Hong Kong's unparalleled quadruple-play service provider, HKT delivers a diverse spectrum of telecommunications and smart living services. Harnessing the collective power of our premium brands and cutting-edge technology, we are dedicated to providing a future-proof lifestyle for simplicity, enjoyment and advancement.

For the home, we endeavour to create an all-rounded space for work, learning, entertainment and gaming. With our extensive fibre-to-the-home connectivity and wireless infrastructure, we offer high-quality broadband for gaming and streaming. a broad suite of world-class entertainment, live sporting events, e-learning activities and smart communication services encompassing video and voice calls through

NETVIGATOR, Now TV, HKT education and HKT Home Phone. We innovate to offer a diverse range of Smart Living solutions for an elevated lifestyle.

mobile voice and data services via the csl and 1010 brands. With a substantial amount of 5G spectrum and a robust and extensive fibreuniquely positioned to offer a differentiated 5G experience. A variety of 5G applications are available including 4K live streaming, VR content, AR experience with virtual content, 24-bit music and 5G mobile gaming.

Our 1010 Home brand taps our distinct edge and comprehensive services to seamlessly integrate value-added services across our mobile, broadband, fixed-line and entertainment portfolio to provide all-round privileges for our premium customers.

In addition, through SUN Mobile, a joint venture company, the Group also offers mobile voice and data services to the public at affordable prices.





ENTERPRISE SOLUTIONS

In addition to connectivity services, HKT provides solutions leveraging emerging technologies such as 5G, Al, IoT, cloud computing, data analytics and robotics for different industry verticals to empower enterprise digital transformation. Powered by our best-in-class fixed and mobile networks, HKT Enterprise Solutions enables enterprises to enhance operational efficiency and capture business opportunities.

DIGITAL ECOSYSTEM

HKT Digital Ventures' vision is to be one of the leading catalysts for digital innovation and transformation in Hong Kong and beyond. It has created a thriving ecosystem that integrates the company's loyalty programme, digital commerce, travel, insurance, healthtech, big data analytics and fintech services.

and rewards programme that offers personal and household merchandise, dining, travel, wellness, experiences, insurance protection, financial services and more. DrGo, the end-to-end app-based healthtech platform pioneered by HKT, provides one-stop telemedicine consultation and diversified healthcare services through partnering with over 140 healthcare professionals in Hong Kong. Our fintech arm supports the digital transformation of Hong Kong into a smart city via a wide range of service offerings for consumers and merchants, including mobile payment, merchant services, O2O solutions and a mobile financing platform, under the banners of Tap & Go, HKT Merchant Services and HKT Flexi. We are scaling for Web 2.0, ready for Web 3.0.

INTERNATIONAL TELECOMMUNICATIONS SERVICES

PCCW Global is a leading international communications service provider, offering the latest mobility, voice and data solutions to multinational enterprises, telecommunications partners, cloud and application service providers. It operates a Tier-1 global Internet backbone and the Console Connect Software Defined interconnection platform. Console Connect can be accessed from over 900 data centres worldwide in more than 50 countries.

STATEMENT FROM THE CHAIRMAN

The year 2023 was marked by tightening global policies and modest economic growth. Despite the headwinds, HKT remained resilient, delivering innovative, dependable services to our customers while contributing to Hong Kong's advancement.

Our consumer mobile business benefited from accelerated roaming recovery, spurred by new service options aligned with the latest travel patterns. As a result, consumer outbound roaming revenue in the second half of 2023 reached 95% of pre-pandemic levels. As our 5G post-paid penetration reached 41%, we pioneered 5G Standalone (SA) and mmWave technology for the National Day fireworks broadcast, affirming our dedication to 5G innovation.

As Hong Kong's only quadruple-play solutions provider, our launch of 1010 HOME in early 2024 marked a milestone. This comprehensive offering extends a suite of privileges to our loyal customers across mobile, broadband, pay TV and Smart Living. Our expansive 10G broadband network, now covering over 2.4 million households, positions us well to meet the escalating demand for high-speed connectivity, as evidenced by the remarkable interest in our differentiating 2500M broadband. Bridging the digital divide with the Hong Kong Government's support, our installation of optic-fibre cables on Lamma Island reinforces our dedication to improving connectivity in remote areas, with a view to improving hiker safety, enhancing resident convenience and optimising business operations.

Now TV introduced an over-the-top (OTT) service, expanding our reach to digital natives by providing multi-device access to live channels and on-demand content without additional equipment. Our broadcast of the returning UEFA European Championship and NBA games on top of the English Premier League, LALIGA, Formula 1® and Wimbledon underscores our status as the Home of Sports. Our inclusion of major sports events awarded with "M" Mark status, such as Association of Tennis Professionals (ATP) and Women's Tennis Association (WTA) tournaments, demonstrates our commitment to fostering a sustainable sporting culture in Hong Kong.

For enterprises, HKT continued to promote digital transformation through vertical-focused 5G, artificial intelligence (AI) and cloud solutions. Our contracts with 16 public and private hospitals allowed us to tap emerging technologies for the enhancement of patient care, including delivering the city's first 5G hospital private network for Kwong Wah Hospital and deploying a public hospital management organisation's first clinical management system integration. Together with the increasing number of video consultations under DrGo, our healthtech platform, it projects a growth trajectory for healthcare within the HKT ecosystem.

Beyond Hong Kong, our global network coverage and strategic partnerships have enabled us to facilitate information and communication technology expansion for both Chinese companies venturing abroad and international corporations entering the mainland market. Accordingly, we recorded a 32% growth in revenue for mainland China.

In support of the Government's efforts to further develop the digital economy, HKT Digital Ventures participated in a number of key initiatives. These included the Hong Kong Monetary Authority's e-HKD Pilot Programme and FPS x PromptPay service for Hong Kong-Thailand cross-border retail payments, reinforcing our commitment to advance fintech.

For the community, we sought to support youth development through the Strive and Rise Programme. We also assisted Hong Kong law enforcement and financial regulators in combating telephone fraud by introducing measures to fight scam and raise public awareness of this serious issue.

Having consolidated our strengths in technology and bolstered our business foundation in 2023, we are now poised to incorporate further cutting-edge technologies such as generative AI for enhanced efficiency and service quality. At the same time, we will remain committed to delivering consistent returns for our shareholders through prudent management of our diverse portfolio, while leveraging innovation to explore new avenues for sustainable growth.



Richard Li Chairman 22 February 2024

STATEMENT FROM THE GROUP MANAGING DIRECTOR

In a year of stringent monetary policies, slower-thanexpected economic recovery and persistent geopolitical uncertainties, HKT harnessed its innovation, reliability and robust telecommunications infrastructure to deliver another set of solid annual results in 2023.

Integrated service for a connected lifestyle

As global travel resumed during the year, HKT saw a surge in demand for its consumer mobile business, particularly roaming services. Our proactive approach to addressing consumer preferences, including the introduction of flexible options such as day and capacity passes, contributed significantly to the recovery of our roaming revenue. Consumer outbound roaming revenue reached 95% of pre-pandemic levels in the second half of the year and surpassed them in December, while the number of roamers almost doubled. As a result, total roaming revenue in 2023 soared by 176% year-on-year.

As part of our commitment to advancing 5G technology, we continued to champion the high-speed, low-latency connectivity experience. By the end of 2023, the number of our 5G users approached 1.4 million, representing 41% of our total post-paid base and over half of our csl and 1010 customer base. Notably, we were the first in the world to utilise 5G Standalone (SA) architecture and mmWave technology for a live broadcast of the National Day fireworks display, while simultaneously serving 430,000 spectators without signal interference despite heavy traffic and the high altitude. We expect that, in the near term, the deployment of SA will also benefit the provision of private networks to enterprises.

As connectivity has become an integral part of everyday life and more important than ever, we have been making a coordinated effort to enhance our residential network services. Our 2500M broadband service, for example, distinguishes itself with its symmetrical upload and download speeds. This has driven promising growth in the number of users and a HK\$98 increase in service plan fee. What's more, by applying leading XGSPON

technology, we are ready to offer speeds of up to 10G for 2.4 million households in over 50,000 buildings across the city. Since our latest future-ready equipment allows for upgrades from 2500M onwards without on-site visits, not only can we improve operational efficiency but also enhance the customer journey. Having secured contracts for over 260 pre-installed Smart Living solution projects, we look forward to further collaborations with leading developers to drive Internet of Things (IoT) usage for greater home connectivity and convenience.

In terms of entertainment, Now TV has strengthened its content proposition and reinforced its status as the Home of Sports by securing the return of the UEFA European Championship and NBA games. During the year, we delighted fans with global attractions such as the English Premier League, LALIGA, Formula 1® and Wimbledon. With our broadcast of "M" Mark major Hong Kong sporting events such as the Association of Tennis Professionals (ATP) and Women's Tennis Association (WTA) tournaments, we provided content that engaged customers and contributed to the sustainable development of local sports.

Drawing on our deep understanding of Hongkongers' preferences, we introduced the value-for-money Now Signature Pack in early 2024. It encompasses local and overseas blockbusters on Now Baogu Movies and MOVIE MOVIE, hit series on the Now Chinese Drama Channel, exclusive documentaries on Now True, live action on Now Sports Prime and Watch n Learn for children.

Moreover, our video-streaming service now offers an over-the-top (OTT) service option, enabling simultaneous multi-device access both to live channels and video on demand (VOD) without a set-top box. This strategic addition stimulates acquisition, retention and penetration, allowing us to broaden our user base, increase our appeal to advertisers and encourage stronger intra-group collaborations.

Always in search of better ways to deliver our quality services, we launched 1010 HOME to extend the superb privileges and offers currently enjoyed by 1010 users to our premier broadband, pay TV and Smart Living subscribers. The total experience capitalises on our distinct edge as Hong Kong's only quadruple-play service provider by seamlessly integrating our mobile, broadband, fixed-line and entertainment portfolio. By making our value-added services more visible and accessible, we are able to enrich the experience enjoyed by our loyal customers and create further synergy that will contribute to our sustainable growth.

In a similar vein, we sought to broaden the reach of our reliable network to residents throughout Hong Kong. With the support of the government's Subsidy Scheme to Extend Fibre-based Networks to Villages in Remote Areas, HKT completed the extension of a dedicated optic-fibre cable to Lamma Island. Building on earlier connections to Peng Chau and Cheung Chau, the service will improve 5G reception as well as broadband speeds and capacity for visitors, local residents and businesses.

Technological evolution for economic progress and public well-being

In 2023, HKT Enterprise Solutions further contributed to Hong Kong's smart city transformation by delivering vertical-centric support to industries in both the private and public sectors to improve their digital resilience.

As one of the sectors facing the most acute manpower shortage, Hong Kong's healthcare system was among our key focus areas for 2023. During the year, we secured 16 contracts with public and private hospitals, underscoring our commitment to enhancing medical services. These included our implementation of the city's first 5G hospital private network at Kwong Wah Hospital, which has helped strengthen their medical diagnostic productivity with exceptional reliability, performance, security and accessibility. The complementary mobile app also helps improve patient care by enabling real-time collaboration, secure data transfer, 4K live-streamed remote surgery consultation and workflow optimisation.

For outpatient clinics, we carried out a public hospital management organisation's first clinical management system integration under our eSmartHealth initiative. The cross-system incorporation of terabytes of data has allowed clinicians to gain a more comprehensive view of health records on millions of patients, leading to improved outcomes. The system also facilitates engagement with the community, encouraging patients to be more proactive in managing their care while promoting digital inclusion.

As pioneers of Microsoft 365 Copilot implementation, we spearheaded the early adoption of artificial intelligence (AI) among corporations, providing user training for portfolio rationalisation and accelerating their speed to market. Combining 5G applications and Enterprise Managed Services (EMS) with blockchain, machine learning and cloud computing, we have optimised efficiency and sustainability to drive the evolution of smart city solutions.

In the face of more complex cybersecurity threats, our comprehensive information security solutions such as software-defined wide area network (SD-WAN) and value-added secure access service edge (SASE) pave the way towards a more resilient future. Our multi-dimensional streamlined Al-powered processes also bolster threat prevention, detection and response for more effective protection.

Furthermore, we are actively contributing to Hong Kong's deepening integration with the Greater Bay Area by assisting with the development of the Lok Ma Chau Loop. For the Batch 1A Development of the Hong Kong-Shenzhen Innovation and Technology Parks, we have implemented smart building features and cutting-edge information and communication technology (ICT). This includes a smart campus solution with smart apps for visitors and facility management as well as talent accommodation. By enhancing the sustainability of the park, these initiatives help attract innovative companies, thereby promoting cross-boundary technological and economic development.

Further north, we expedited the ICT expansion of Chinese enterprises overseas by harnessing our geographical advantages and extensive international network coverage. Our strong strategic partnerships also enabled us to accelerate the entry of global enterprises into the mainland market. Collectively, these efforts contributed to a significant increase of 32% in our revenue for mainland China in 2023.

Collective progress through our digital ecosystem

In support of the government's efforts to develop a digital economy, HKT Payment participated in the Hong Kong Monetary Authority (HKMA)'s e-HKD Pilot Programme as part of a consortium with an international consultancy and fintech peers. We invited enterprises in healthcare, travel, education and e-commerce to take part in a "tokenised property-backed secured lending with ring-fenced usage" use case to test the relevant features of a hypothetical e-HKD loan and contribute our input to the HKMA. By exploring the potential of enhanced credit assessments and personalised offers, we seek to identify benefits for consumers, merchants and Hong Kong as a global digital asset centre in the trend towards programmable money.

To promote fintech and expand payment options, our Tap & Go mobile wallet was among the first to offer Hong Kong-Thailand cross-border retail payment services under the HKMA's FPS x PromptPay QR Payment scheme. This has allowed Hongkongers to make hassle-free retail payments at over 8 million merchants when visiting Thailand. By minimising handling fees and the need for currency exchange, the convenient payment method increases digital payment adoption while generating business opportunities for local merchants. As more Hong Kong people travel north, Tap & Go has also seen a rise in mainland transaction volume.

Our customer loyalty and e-commerce platform, The Club, further enhanced its ecosystem with lifestyle products and services during the year. Fan merchandise

as well as movie pre-screenings, priority concert bookings and other exclusive experiences have all enhanced brand awareness and engagement. Our Club Care service partnered with FWD Hong Kong to launch an online insurance platform. This enriches the Group's adjacencies via insurtech and encourages customers to make long-tail insurance purchases for better protection.

With increased telemedicine adoption since the pandemic, our telemedicine platform, DrGo, saw a 50% increase in the number of video consultations made in 2023. The platform also introduced DrGo Me+personalised supplements through a subscription option that sustains engagement. By complementing public sector projects under HKT Enterprise Solutions, it forms part of a comprehensive healthcare ecosystem to safeguard the community's well-being.

Promoting a sustainable community

During the year, 1010 collaborated with Smart Charge, our electric vehicle (EV) home-charging solutions joint venture with CLP Holdings Limited, to address the shortage of chargers across the city. By offering a buy-and-own model for premier customers and a subscription-and-rental model for the mainstream segment, we hope to encourage the adoption of EVs and promote Hong Kong's sustainable development. Smart Charge was also awarded a contract to provide an EV-charging service for electric taxis in Sai Kung by the Environmental Protection Department on top of its existing services for Lantau Island.

Together with FWD Insurance, we presented the HKT x FWD 2023 National Day Fireworks Display. This festive event complemented the Night Vibes Hong Kong campaign, which we supported through the launch of thematic programmes, retail activities, exclusive offers and district festivities. Celebrating Hong Kong's return to the world stage, we hosted HKT x WESTK POPFEST, the city's largest music festival, to highlight its appeal as an events capital.

Following the inaugural graduation ceremony of the Strive and Rise Programme, HKT has committed to mentoring a second cohort of underprivileged youth to encourage their upward mobility. Assisting the Hong Kong Police Force and financial regulators in their fight against fraud-related crime, our consumer mobile business took the lead in setting up a 24-hour dedicated anti-scam hotline and created messages for retail, online and social channels to increase consumer vigilance.

Outlook


In 2023, we adopted cutting-edge technologies and refined our strategies aimed at providing enhanced services to our customers. This serves as a foundation for us to implement state-of-the-art tools such as generative AI for driving better efficiency, additional cost savings and more impactful growth.

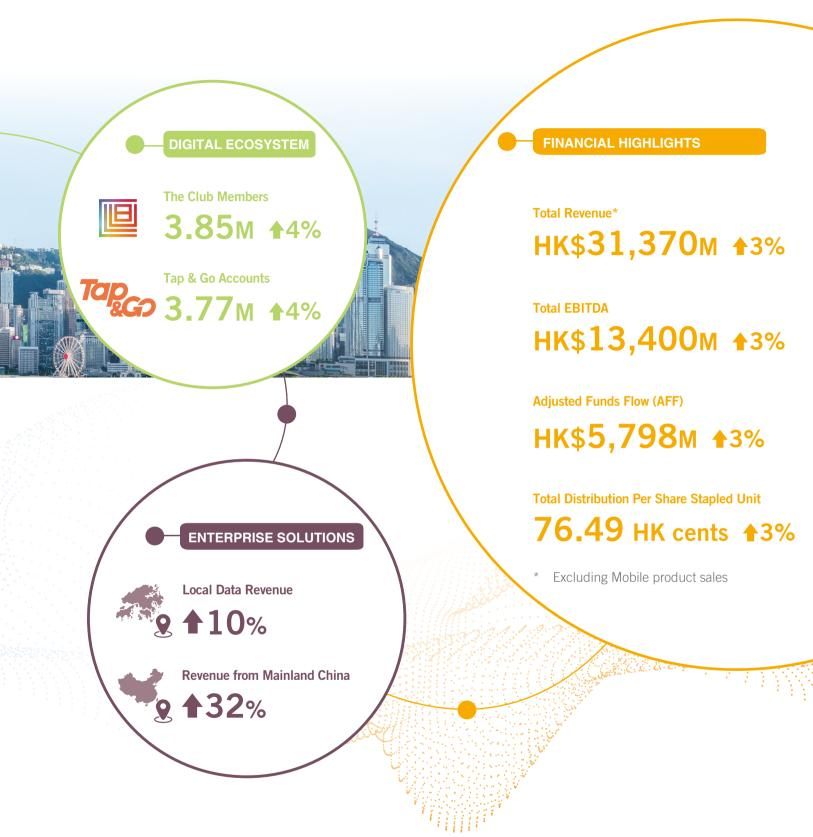
With interest rates forecast to moderate later in 2024, HKT is well positioned to explore emerging gateways for its diverse portfolio. As we navigate the unfolding economic landscape with caution, we look forward to further innovating and enriching our services while contributing to the sustainable future of our community.

Susanna Hui

Group Managing Director 22 February 2024

HKT IN NUMBERS





SIGNIFICANT EVENTS IN 2023





- HKT introduces Hong Kong's first 5G private network for hospitals at Kwong Wah Hospital, receives "Best HealthTech – Gold Award" at CAHK STAR Awards 2023
- Tap & Go among first to participate in Hong Kong-Thailand cross-border retail payment service
- Now TV signs agreement to broadcast NBA in Hong Kong for three seasons
- HKT named "Broadband Telecom Company of the Year – Hong Kong" and "Infrastructure Initiative of the Year – Hong Kong" at Asian Telecom Awards 2023
- 2 Club Care partners with FWD Hong Kong to launch online insurance platform

- **3** HKT and FWD Insurance present HKT x FWD 2023 National Day Fireworks Display
- ② DrGo launches DrGo Me+ personalised nutritional supplement pack
- Now TV signs deal with LALIGA to extend broadcast rights for next three seasons
- 6 HKT Enterprise Solutions hosts Tech Week 2023











- 7 HKT connects Lamma Island with optic-fibre network
- Now TV joins forces with beIN SPORTS to bring Formula 1° in 4K to Hong Kong viewers for next three seasons
- HKT participates as consortium member in Hong Kong Monetary Authority's inaugural e-HKD Pilot Programme for retail central bank digital currency (CBDC) assessment
- 8 PCCW & HKT host Strive and Rise Programme visit
- Netvigator launches Hong Kong's first 5000M residential FTTH broadband service

- 9 HKT launches Smart Kiosk pilot scheme
- Smart Charge launches EV Charger Rental Service
- Club Travel announces partnership with Agoda
- 10 HKT presents HKT x WESTK POPFEST with West Kowloon Cultural District









13

BOARD OF DIRECTORS

EXECUTIVE DIRECTORS

LI Tzar Kai, Richard

Executive Chairman

Mr Li, aged 57, was appointed the Executive Chairman and an Executive Director of HKT Limited (HKT) and HKT Management Limited, the trustee-manager of the HKT Trust, in November 2011. He is the Chairman of HKT's Executive Committee and a member of the Nomination Committee of the HKT Board. Mr Li has also been an Executive Director and the Chairman of PCCW Limited (PCCW) since August 1999, the Chairman of PCCW's Executive Committee and a member of the Nomination Committee of the board of directors of PCCW. He is also the Chairman and Chief Executive of the Pacific Century Group, a Director of certain FWD group companies, an Executive Director of Pacific Century Premium Developments Limited (PCPD), the Chairman of PCPD's Executive Committee, a member of PCPD's Remuneration Committee and Nomination Committee. the Chairman and an Executive Director of Singapore-based Pacific Century Regional Developments Limited (PCRD), and the Chairman of PCRD's Executive Committee.

Mr Li is a member of the Center for Strategic and International Studies' International Councillors' Group in Washington, D.C. He was awarded the Lifetime Achievement Award by the Cable & Satellite Broadcasting Association of Asia in November 2011.

HUI Hon Hing, Susanna

Group Managing Director

Ms Hui, aged 59, is the Group Managing Director of HKT Limited (HKT) and HKT Management Limited (Trustee-Manager), the trustee-manager of the HKT Trust, since September 2018. She has also been an Executive Director of HKT and the Trustee-Manager since November 2011. She is a member of HKT's Executive Committee and holds directorships in various Group companies. She was the Group Chief Financial Officer of HKT from November 2011 to August 2018 primarily responsible for overseeing the financial matters of the Group. Ms Hui is also the Acting Group Managing Director, Group Chief Financial Officer and Executive Director of PCCW Limited (PCCW) and a member of PCCW's Executive Committee.

Ms Hui joined Cable & Wireless HKT Limited (which was subsequently acquired by PCCW) in September 1999. Since then, she has served the PCCW Group in various capacities in the past 25 years, including as Director of Group Finance of the PCCW Group from September 2006 to April 2007, and the Director of Finance of the PCCW Group with responsibility for the telecommunications services sector and regulatory accounting. Ms Hui was also an Executive Director of Pacific Century Premium Developments Limited (PCPD) from May 2018 to December 2021 and the Chief Financial Officer of PCPD from July 2009 to November 2011.

Prior to joining Cable & Wireless HKT Limited, Ms Hui was the chief financial officer of a listed company engaged in hotel and property investment and management.

Ms Hui graduated with a bachelor's degree in social sciences from the University of Hong Kong with first class honours. She is a qualified accountant and a member of both the Hong Kong Institute of Certified Public Accountants and the American Institute of Certified Public Accountants.

Ms Hui is a Fellow and a Council Member of The Hong Kong Management Association as well as a Vice-Chairman of Employers' Federation of Hong Kong. She is also a member of the Hong Kong Trade Development Council Belt and Road & Greater Bay Area Committee and its Greater Bay Area Task Force on Innovation and Technology. In addition, she is a non-official member of the Digital Economy Development Committee of the Hong Kong Special Administrative Region Government and a Director of Mox Bank Limited.

NON-EXECUTIVE DIRECTORS

Peter Anthony ALLEN

Non-Executive Director

Mr Allen, aged 68, was appointed a Non-Executive Director of HKT Limited (HKT) and HKT Management Limited (Trustee-Manager), the trustee-manager of the HKT Trust, in November 2011. He is a member of HKT's Audit Committee and the Trustee-Manager's Audit Committee. Mr Allen also holds directorships in certain Group companies. He is an Executive Director and the Group Managing Director of Pacific Century Regional Developments Limited. an Executive Director and the Chief Financial Officer of the Pacific Century Group, a Director of certain FWD group companies and Senior Advisor to PCCW Limited (PCCW). He is also a Director of certain other companies controlled by Mr Li Tzar Kai, Richard, the Executive Chairman of HKT and the Trustee-Manager. Mr Allen was an Executive Director of PCCW from August 1999 to November 2011.

Prior to joining the Pacific Century Group, Mr Allen joined KPMG in 1976 before taking up an appointment at Occidental International Oil Incorporated in 1980. In 1983, he joined Schlumberger Limited and worked in various countries holding key management positions. In 1989, he moved to Singapore as Regional Financial Director of the Vestey Group.

Mr Allen joined Boustead Singapore Limited as the Group Operations Controller in 1992 before taking up an appointment with Morgan Grenfell Investment Management (Asia) Limited as a Director and Chief Operating Officer in 1995. He joined the Pacific Century Group in 1997.

Mr Allen was educated in England and graduated from the University of Sussex with a degree in economics. He is a Fellow of the Institute of Chartered Accountants in England and Wales, a Fellow Member of CPA Australia, a Fellow of the Hong Kong Institute of Directors and a Fellow of the Institute of Singapore Chartered Accountants.

CHUNG Cho Yee. Mico

Non-Executive Director

Mr Chung, aged 63, was appointed a Non-Executive Director of HKT Limited and HKT Management Limited, the trustee-manager of the HKT Trust, in November 2011. Mr Chung was a Non-Executive Director of PCCW Limited (PCCW) from May 2010 to November 2011. He was an Executive Director of PCCW from November 1996 who was responsible for merger and acquisition activities and was re-designated to a Non-Executive Director of PCCW in May 2010. He joined the Pacific Century Group in March 1999.

Mr Chung graduated from University College London in the United Kingdom with a law degree in 1983.

Mr Chung is currently the Chairman and an Executive Director of CSI Properties Limited which he joined in 2004. He was an Independent Non-Executive Director of HKC (Holdings) Limited.

TANG Yongbo

Non-Executive Director

Mr Tang, aged 49, was appointed a Non-Executive Director of HKT Limited (HKT) and HKT Management Limited, the trustee-manager of the HKT Trust, in August 2023. He is a member of HKT's Remuneration Committee, Nomination Committee and Executive Committee. Mr Tang became a Non-Executive Director and the Deputy Chairman of the board of directors of PCCW Limited (PCCW) in August 2023. He is a member of PCCW's Executive Committee.

Mr Tang is a vice general manager of China United Network Communications Group Company Limited, a senior vice president of China United Network Communications Limited, a senior vice president of China Unicom (Hong Kong) Limited, and a director and a senior vice president of China United Network Communications Corporation Limited. In addition, he serves as a non-executive director of China Tower Corporation Limited and China Communications Services Corporation Limited.

Mr Tang was a deputy general manager and a general manager of Hunan Branch of China Unicom, and a general manager of marketing department of China United Network Communications Group Company Limited. He was a deputy to the 13th National People's Congress.

Mr Tang received a master's degree in Business Administration from Central South University. He has extensive experience in management and the telecommunications industry.

WANG Fang

Non-Executive Director

Ms Wang, aged 53, was appointed a Non-Executive Director of HKT Limited (HKT) and HKT Management Limited, the trustee-manager of the HKT Trust, in December 2021. She is a member of HKT's Regulatory Compliance Committee. Ms Wang is also a Non-Executive Director of PCCW Limited (PCCW) and a member of the Nomination Committee of the board of directors of PCCW.

Ms Wang is currently the General Manager of the Finance Department of China United Network Communications Group Company Limited (Unicom). She is also the Vice Chairman and a Director of Unicom Group Finance Company Limited (UGFCL), and the Supervisor of Unicompay Company Limited (Unicompay).

Ms Wang was the Deputy General Manager of Hebei Branch and the Finance Department of China Netcom (Group) Company Limited, the Deputy General Manager of the Finance Department of Unicom, an Executive Director, the legal representative and General Manager of Unicompay, and the General Manager of UGFCL and the General Manager of Capital Management Center.

Ms Wang is a Senior Accountant, and a university graduate with a master's degree in Business Administration. Ms Wang has extensive experience in corporate finance and investment management.

INDEPENDENT NON-EXECUTIVE DIRECTORS

CHANG Hsin Kang

Independent Non-Executive Director

Mr Chang, aged 83, was appointed an Independent Non-Executive Director of HKT Limited (HKT) and HKT Management Limited (Trustee-Manager), the trustee-manager of the HKT Trust, in November 2011. He is the Chairman of HKT's Regulatory Compliance Committee, a member of HKT's Audit Committee, Remuneration Committee and Nomination Committee, and a member of the Trustee-Manager's Audit Committee. Mr Chang was an Independent Non-Executive Director of PCCW Limited from October 2000 to November 2011

Mr Chang became an Honorary Professor of Peking University in 2006 and an Honorary Professor of Tsinghua University in September 2007. He was the President and University Professor of City University of Hong Kong from 1996 to 2007. Prior to that, he was the Dean of the School of Engineering at the University of Pittsburgh in the United States from 1994 to 1996, Founding Dean of the School of Engineering at Hong Kong University of Science and Technology from 1990 to 1994 and the Chairperson of the Department of Biomedical Engineering at the University of Southern California in the United States from 1985 to 1990.

Mr Chang is a Foreign Member of the Royal Academy of Engineering of the United Kingdom, a Member of International Eurasian Academy of Sciences; and Chevalier dans l'Ordre National de la Légion d'Honneur as well as Commandeur dans l'Ordre des Palmes Académiques of France. He was appointed Justice of the Peace in July 1999 and awarded the Gold Bauhinia Star by the Hong Kong Government in July 2002.

Mr Chang obtained his bachelor's degree in civil engineering from the National Taiwan University, a master's degree in structural engineering from Stanford University in the United States and a doctorate in biomedical engineering from Northwestern University in the United States.

Mr Chang was an Independent Non-Executive Director of Hang Lung Properties Limited, Hon Kwok Land Investment Company, Limited, Brightoil Petroleum (Holdings) Limited and Nanyang Commercial Bank, Limited.

Sunil VARMA

Independent Non-Executive Director

Mr Varma, aged 80, was appointed an Independent Non-Executive Director of HKT Limited (HKT) and HKT Management Limited (Trustee-Manager), the trustee-manager of the HKT Trust, in November 2011. He is also the Chairman of both HKT's Audit Committee and the Trustee-Manager's Audit Committee and a member of HKT's Nomination Committee, Remuneration Committee and Regulatory Compliance Committee.

Mr Varma is a certified chartered accountant as well as a cost and management accountant. He has extensive working experience of over 40 years including with Price Waterhouse Management Consultants and the IBM Consulting Group, specialising in management and business-problem consulting. He was the partner responsible for establishing and developing the Price Waterhouse consulting practice in Indonesia and was the Head of the Price Waterhouse consulting practice in Hong Kong until 1994. Mr Varma was the Vice President and Principal responsible for the IBM Consulting Group in India between 1996 and 1998. He was the Interim Chief Financial Officer and Managing Director of Asia Online, Ltd. from 1999 to 2000 and was the Interim Chief Financial Officer of HCL - Perot Systems in India in 2003.

Mr Varma had previously worked in a number of countries in Africa and the Asia Pacific region including Australia, India, Indonesia, Hong Kong, Thailand and the PRC. He advised large multinationals as well as domestic companies in the areas of corporate governance, financial management, organisational strengthening, efficiency improvement, process re-engineering and business systems. He is experienced in a cross-section of industries including financial services, information technology, energy, fertilisers and steel. He had previously conducted several large assignments for public sector organisations, funded by World Bank, Asian Development Bank and other multi-lateral funding agencies. Mr Varma was a Lead Independent Director, the Chairman of Audit Committee and a member of various committees of Dr. Lal PathLabs Limited in India.

Mr Varma obtained his Bachelor of Arts degree in mathematics and economics from Panjab University in July 1962. He has been an Associate member of the Institute of Chartered Accountants of India since August 1966 and a Fellow since June 1972, and an associate member of the Institute of Cost and Management Accountants of India since September 1975.

Aman MEHTA

Independent Non-Executive Director

Mr Mehta, aged 77, was appointed an Independent Non-Executive Director of HKT Limited (HKT) and HKT Management Limited, the trustee-manager of the HKT Trust, in May 2014. He is the Chairman of HKT's Nomination Committee. Mr Mehta has been an Independent Non-Executive Director of PCCW Limited (PCCW) since February 2004. He is also the Chairman of the Audit Committee, the Nomination Committee and the Remuneration Committee of the board of directors of PCCW.

Mr Mehta joined the board of directors of PCCW following a distinguished career in the international banking community. Mr Mehta held the position of Chief Executive Officer of The Hongkong and Shanghai Banking Corporation Limited (HSBC) until December 2003, when he retired.

Born in India in 1946, Mr Mehta joined HSBC group in Bombay in 1967. After a number of assignments throughout HSBC group, he was appointed Manager - Corporate Planning at HSBC's headquarters in Hong Kong in 1985. After a three-year posting to Riyadh in Saudi Arabia, he was appointed Group General Manager in 1991, and General Manager – International the following year, with responsibility for overseas subsidiaries. He subsequently held senior positions in the United States, overseeing HSBC group companies in the Americas and later becoming responsible for HSBC's operations in the Middle East.

In 1998, Mr Mehta was reappointed General Manager – International, after which he became Executive Director International. In 1999, he was appointed Chief Executive Officer, a position he held until retirement. Following his retirement in December 2003, Mr Mehta took up residence in New Delhi. He is an Independent Director on the board of several public companies and institutions in India and internationally. He is an Independent Non-Executive Director of Wockhardt Limited in Mumbai, India and Max Financial Services Limited in New Delhi. India. He was an Independent Non-Executive Director of Emaar MGF Land Limited, Jet Airways (India) Limited, Cairn India Limited, Vedanta Resources plc, Tata Consultancy Services Limited, Vedanta Limited, Godrej Consumer Products Limited and Tata Steel Limited; and an Independent Director on the Supervisory Board of ING Groep N.V., a Netherlands company.

Mr Mehta is also a member of the Governing Board of Indian School of Business, Hyderabad.

Frances Waikwun WONG

Independent Non-Executive Director

Ms Wong, aged 62, was appointed an Independent Non-Executive Director of HKT Limited (HKT) and HKT Management Limited, the trustee-manager of the HKT Trust, in May 2015. She is the Chairwoman of HKT's Remuneration Committee. Ms Wong has been an Independent Non-Executive Director of PCCW Limited (PCCW) since March 2012 and is the Chairwoman of the Regulatory Compliance Committee and a member of the Nomination Committee and the Remuneration Committee of the board of directors of PCCW. She was an Independent Non-Executive Director of Pacific Century Regional Developments Limited from June 2013 to April 2023.

Ms Wong is currently a financial advisor of Good Harbour Finance Limited. She began her career as a management consultant at McKinsey & Company in the United States. Ms Wong returned to Hong Kong and joined the Hutchison Whampoa group of companies in 1988, taking on various positions. She was managing director of Weatherite Manufacturing Limited, an air conditioning manufacturer. Later, Ms Wong became chief executive officer of Metro Broadcast Corporation Limited. Eventually, she became chief financial officer of Star TV, Asia's first satellite television company. After leaving the Hutchison Whampoa Group, she became group chief financial officer for the Pacific Century Group. After she resigned from the Pacific Century Group, she founded the Independent Schools Foundation in Hong Kong in 2000.

Ms Wong was educated in the United States at Stanford University where she received a Bachelor of Science degree. She holds a Master of Science degree from the Massachusetts Institute of Technology. Ms Wong was a member of the Central Policy Unit, the Government of the Hong Kong Special Administrative Region (think tank). She has served on many educational boards including the Canadian International School of Hong Kong, Hong Kong Metropolitan University and was a member of the Joint Committee on Student Finance of Student Financial Assistance Agency.

Charlene DAWES

Independent Non-Executive Director

Ms Dawes, aged 44, was appointed an Independent Non-Executive Director of HKT Limited and HKT Management Limited, the trustee-manager of the HKT Trust, in February 2024. She has been an Independent Non-Executive Director of Pacific Century Regional Developments Limited since December 2022.

Ms Dawes is the founding owner and Managing Director of Tastings Group Limited, a food and beverage management company operating Michelin-starred restaurants, World's 50 Best bars and ready-to-drink cocktail brands. She completed her Wine and Spirit Education Trust (WSET) Level 3 Certification in 2011. Ms Dawes is an established beverage judge in Hong Kong for various competitions and events including the renowned yearly Cathay Hong Kong International Wine & Spirit Competition.

Ms Dawes obtained her Bachelor of Arts degree from Pepperdine University in the United States of America, majoring in International Studies and a minor in Marketing.

Ms Dawes is an Associate Member of the Singapore Institute of Directors.
She is also a Mentor under The Women's Foundation Mentoring Programme for Women Leaders.

COMBINED CORPORATE GOVERNANCE REPORT

The board of directors of HKT Management Limited (in its capacity as the trustee-manager of the HKT Trust) (the "Trustee-Manager") (the "Trustee-Manager Board") and the board of directors of HKT Limited (the "Company") (the "Company Board") (together, the "Boards" or each, the "Board") present the corporate governance report of the HKT Trust and the Company on a combined basis for the year ended 31 December 2023.

The HKT Trust is a trust constituted pursuant to a Deed of Trust dated 7 November 2011 under the laws of Hong Kong (the "Trust Deed") and managed by the Trustee-Manager. The HKT Trust, the Trustee-Manager and the Company are committed to maintaining a high standard of corporate governance, the principles of which serve to uphold a high standard of ethics, transparency, responsibility and integrity in all aspects of their businesses, and to ensure that their affairs are conducted in accordance with applicable laws and regulations.

The Boards have adopted a Code of Conduct (formerly Corporate Responsibility Policy) and a Corporate Social Responsibility Policy that apply throughout HKT Trust, HKT Limited and its subsidiaries (together, the "Group") to all employees, including directors and officers, of the Trustee-Manager and of the Company and its subsidiaries (together, the "HKT Limited Group").

The Code of Conduct sets out standards for the way in which employees should conduct the HKT Limited Group's business in the following areas: civic responsibilities, equal opportunities, preservation of company information and property, privacy of personal data, prevention of bribery, conflicts of interest and ensuring health and safety at work. This policy also prescribes procedures to enable employees to raise concerns with management and directors on a confidential basis.

The Corporate Social Responsibility Policy sets out standards for the way in which the HKT Limited Group should conduct its business to enhance its positive contribution to society and the environment.

CORPORATE STRATEGY

The Company's fixed-line, broadband, mobile communication and media entertainment services offer a unique quadruple-play experience in Hong Kong. The Company's strategy for generating and preserving unitholder value is to invest prudently in its technology and service platforms to ensure that its fixed-line business remains the market leader, its broadband offering delivers increasingly fast connectivity, its mobile network coverage and speed continuously improve, and its media service continues to provide viewers with premium content – and overall to invest in our people to continuously improve the quality of service that the Company provides to its customers. The Company generates and preserves value by investing in these businesses and pursuing growth opportunities via its technology and digital services. Its strategy is to continue to be the market leader via innovation and broadening its service offerings in the telecommunications, technology and ancillary businesses.

CULTURE

The Company strives to leverage our expertise in technology, media and telecommunications to raise the quality of lives of people, help businesses thrive, and contribute to the sustainable development of our community. We embrace a culture of integrity, respect, collaboration, inclusion and care, where our teams are committed to continuous innovation and pursuit of excellence for the good of the Company and society at large. Our directors lead the drive to promote this culture across our organisation.

CORPORATE GOVERNANCE CODE

The HKT Trust and the Company are both listed on The Stock Exchange of Hong Kong Limited (the "Stock Exchange") and are both subject to the provisions of the Rules Governing the Listing of Securities on The Stock Exchange of Hong Kong Limited (the "Listing Rules"). The HKT Trust is not a separate legal entity, and can only act through the Trustee-Manager.

Pursuant to the Trust Deed, (i) the Trustee-Manager shall be responsible for compliance by the HKT Trust with the Listing Rules applicable to the HKT Trust and other relevant rules and regulations; (ii) the Company shall be responsible for compliance by the Company with the Listing Rules applicable to the Company and other relevant rules and regulations; and (iii) each of the Trustee-Manager and the Company must co-operate with each other to ensure that each party complies with the Listing Rules obligations and to co-ordinate disclosure to the Stock Exchange.

CORPORATE GOVERNANCE CODE (CONTINUED)

During the year ended 31 December 2023, the HKT Trust and the Company have adopted the code provisions of the Corporate Governance Code (the "CG Code") as set out in Appendix C1 to the Listing Rules applicable during the period as the corporate governance code of the HKT Trust and the Company. The HKT Trust and the Company have applied the principles, and complied with all relevant code provisions of the applicable CG Code in each case as set out in Appendix C1 to the Listing Rules during the year ended 31 December 2023, save and except for the code provisions set out below. The requirement to establish a separate Remuneration Committee with written terms of reference for the Trustee-Manager under the code provision E.1.2 of the CG Code is not relevant to the Trustee-Manager as its directors are not entitled to any remuneration under the Trust Deed, and therefore has not been complied with. In addition, given the unique circumstances of the HKT Trust i.e., the fact that the Trust Deed requires that the directors of the Company and the directors of the Trustee-Manager must always be the same individuals, the establishment of a separate Nomination Committee with written terms of reference for the Trustee-Manager as required by code provision B.3.1 of the CG Code is not relevant to the Trustee-Manager, and therefore has not been complied with.

MODEL CODE SET OUT IN APPENDIX C3 TO THE LISTING RULES

The HKT Trust and the Company have adopted their own code of conduct regarding securities transactions, namely the HKT Trust and HKT Limited Code of Conduct for Securities Transactions (the "HKT Code"), which applies to all directors of the Trustee-Manager and the Company and their employees (where applicable) on terms no less exacting than the required standard indicated by the Model Code for Securities Transactions by Directors of Listed Issuers (the "Model Code") as set out in Appendix C3 to the Listing Rules.

Having made specific enquiry of all directors of the Trustee-Manager and the Company, confirmations have been received of compliance with the required standard set out in the Model Code and the HKT Code during the year.

The interests and short positions of the directors and the chief executives of the Trustee-Manager and the Company in the share stapled units jointly issued by the HKT Trust and the Company (the "Share Stapled Units"), underlying Share Stapled Units and debentures of the Company and its associated corporation have been disclosed in the Combined Report of the Directors of this annual report.

BOARDS OF DIRECTORS

Pursuant to the Trust Deed, the directors of the Trustee-Manager shall at all times comprise of the same individuals who serve as directors of the Company; no person shall serve as a director of the Trustee-Manager unless he also serves as a director of the Company at the same time; and no person shall serve as a director of the Company unless he also serves as a director of the Trustee-Manager at the same time.

The Company Board is responsible for the management of the Company. Key responsibilities of the Company Board include formulation of the overall strategies of the HKT Limited Group, the setting of management targets, and supervision of management performance. The Company Board confines itself to making broad policy decisions and exercising a number of reserved powers as mentioned below, delegating responsibility for more detailed considerations to the Company's Executive Committee under the leadership of the Company's Executive Chairman:

- those functions and matters as set out in the terms of reference of various committees (as amended from time to time) for which Company Board approval must be sought from time to time;
- those functions and matters for which Company Board approval must be sought in accordance with the HKT Limited Group's internal policies (as amended from time to time);
- consideration and approval of the HKT Limited Group's financial statements in the interim and annual reports, and announcements of interim and annual results;

- · consideration of dividend amounts in accordance with the distribution policy as adopted by the Boards; and
- monitoring of the corporate governance practices and procedures; and maintenance of appropriate and effective risk management and internal control systems of the HKT Limited Group to ensure compliance with applicable rules and regulations.

The Trustee-Manager Board is responsible for the administration of the HKT Trust (including but not limited to the safe custody of all the property and rights of any kind whatsoever which are held on trust for the holders of Share Stapled Units (the "Trust Property")). Key responsibilities of the Trustee-Manager Board include taking all reasonable steps to ensure that the Trustee-Manager discharges its duties under the Trust Deed, ensuring that the Trust Property is properly accounted for, and being answerable to the holders of units of the HKT Trust for the application or misapplication of any Trust Property. The Trustee-Manager Board confines itself to making broad policy decisions and exercising a number of reserved powers as below:

- those functions and matters as set out in the terms of reference of various committees (where applicable) (as amended from time to time) for which Trustee-Manager Board approval must be sought from time to time;
- consideration and approval of the financial statements of the HKT Trust and the Trustee-Manager in the interim and annual reports, and annuancements of interim and annual results;
- consideration of distributions to holders of Share Stapled Units; and
- monitoring of the corporate governance practices and procedures; and maintenance of appropriate and effective risk management and internal control systems of the HKT Trust to ensure compliance with applicable rules and regulations.

The Executive Chairman and the Group Managing Director of the Trustee-Manager and the Company are Li Tzar Kai, Richard and Hui Hon Hing, Susanna, respectively. The role of the Executive Chairman is separate from that of the Group Managing Director. The Executive Chairman is responsible for ensuring the Boards function effectively, providing leadership for the Boards in setting objectives and strategies, and ensuring good corporate governance practices are enforced. The Group Managing Director is responsible for leading the management of the Trustee-Manager and the Company in conducting their business affairs in accordance with the Group's objectives, and implementing the Group's strategies and policies. The Boards' compositions are set out in the Combined Report of the Directors of this annual report.

All directors of the Trustee-Manager and the Company have full and timely access to all relevant information, including monthly updates from the management, regular reports from various Boards committees and briefings on significant legal, regulatory or accounting issues affecting the Group. Directors may take independent professional advice, which will be paid for by the Trustee-Manager or the Company, as appropriate.

The directors of the Trustee-Manager and the Company acknowledge their responsibility for preparing the financial statements of the Group, the HKT Limited Group and the Trustee-Manager, as appropriate, for each financial year, which give a true and fair view of the financial position of the Group and of the HKT Limited Group and of the Trustee-Manager, and of the financial performance and cash flows of the Group and of the HKT Limited Group and of the Trustee-Manager, for the year in accordance with Hong Kong Financial Reporting Standards, the Hong Kong Companies Ordinance and the Listing Rules. In preparing the financial statements for the year ended 31 December 2023, the directors of the Trustee-Manager and the Company have selected suitable accounting policies and applied them consistently; made judgements and estimates that are prudent and reasonable; stated the reasons for any significant departure from applicable accounting standards in Hong Kong; and have prepared the financial statements on a going concern basis. The statements of the external auditor relating to its reporting responsibilities on the financial statements of the HKT Trust and HKT Limited, and the Trustee-Manager are respectively set out in the Independent Auditor's Reports of this annual report.

As at the date of this report, each of the Boards is comprised of eleven directors including two executive directors, four non-executive directors and five independent non-executive directors. At least one-third of each of the Boards are independent non-executive directors and at least one of them from each Board has appropriate professional qualifications, or accounting or related financial management expertise. Biographies of all members of the Boards are set out on pages 14 to 18 of this annual report and are available on the Company's website (www.hkt.com). The relationships (including financial, business, family or other material or relevant relationships), if any, among members of the Boards have also been disclosed in the Combined Report of the Directors of this annual report.

Board Composition

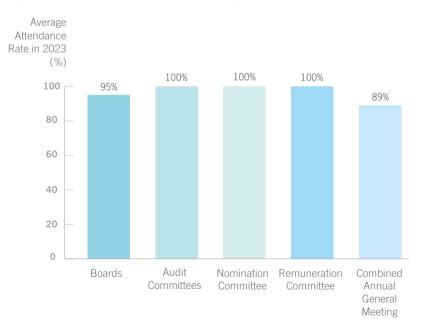


The Trustee-Manager and the Company have arranged appropriate directors and officers liability insurance cover for their directors and officers.

Biographies of senior corporate executives and heads of business units of the HKT Limited Group as at the date of this report are also available on the Company's website (www.hkt.com).

The Boards each held four meetings in 2023. The Combined Annual General Meeting was held on 31 May 2023 with the attendance of the external auditor to answer questions.

The following charts show the average meeting attendance rate in 2023 and the attendance of individual directors at the Boards and their respective committee meetings, and the Combined Annual General Meeting held in 2023:



	Meetings attended/eligible to attend in 2023 (Note 1)						
	Company			Trustee-Manager		Combined	
Name	Board	Audit Committee (Note 2)	Nomination Committee (Note 2)	Remuneration Committee (Note 2)	Board	Audit Committee (Note 3)	Annual General Meeting
Executive Directors							
Li Tzar Kai, Richard	4/4	N/A	1/1	N/A	4/4	N/A	1/1
Hui Hon Hing, Susanna	4/4	N/A	N/A	N/A	4/4	N/A	1/1
Non-Executive Directors							
Peter Anthony Allen	4/4	4/4	N/A	N/A	4/4	4/4	1/1
Chung Cho Yee, Mico	4/4	N/A	N/A	N/A	4/4	N/A	1/1
Tang Yongbo (Note 4)	1/1	N/A	N/A	N/A	1/1	N/A	N/A
Wang Fang	2/4	N/A	N/A	N/A	2/4	N/A	0/1
Independent Non-Executive Directors	S						
Chang Hsin Kang	4/4	4/4	1/1	1/1	4/4	4/4	1/1
Sunil Varma	4/4	4/4	1/1	1/1	4/4	4/4	1/1
Aman Mehta	4/4	N/A	1/1	N/A	4/4	N/A	1/1
Frances Waikwun Wong	4/4	N/A	N/A	1/1	4/4	N/A	1/1

Notes:

- 1. Directors may attend meetings in person or by means of telephone or other audio communications equipment in accordance with the Company's Articles of Association (as amended and restated from time to time) (the "Company Articles") and the Trustee-Manager's Articles of Association (the "Trustee-Manager Articles").
- 2. For the composition of and the number of meetings held in 2023 by the Audit Committee, Nomination Committee and Remuneration Committee of the Company, please refer to the section headed "Committees of the Company Board" in this Combined Corporate Governance Report.
- 3. For the composition of and the number of meetings held in 2023 by the Audit Committee of the Trustee-Manager, please refer to the section headed "Committees of the Trustee-Manager Board" in this Combined Corporate Governance Report.
- 4. Appointed as a non-executive director of the Company and the Trustee-Manager, and as a member of the Company's Executive Committee, Remuneration Committee and Nomination Committee, with effect from 2 August 2023.

The Company and the Trustee-Manager together have received from each of their independent non-executive directors a confirmation of his/her independence pursuant to Rule 3.13 of the Listing Rules and consider that all five independent non-executive directors as at the date of this report, namely Chang Hsin Kang, Sunil Varma, Aman Mehta, Frances Waikwun Wong and Charlene Dawes, remain independent having regard to the independence criteria as set out in Rule 3.13 of the Listing Rules. Please also refer to the details disclosed in the section headed "Independent Non-Executive Directors" in the Combined Report of the Directors of this annual report.

The Boards have established mechanisms to ensure independent views and input are available to the Boards. A private meeting between the Chairman and the independent non-executive directors takes place at least once each year, to provide an avenue for independent views to be communicated to the Chairman directly. The Boards also conduct an annual evaluation of their performance, whereby directors anonymously submit their comments on the effectiveness of the Boards and suggest areas for improvement. In addition, directors are entitled to take independent professional advice as appropriate at the expense of the Trustee-Manager or the Company in order to facilitate proper discharge of their duties.

According to the Company Articles and the Trust Deed, any director appointed by the Company Board either to fill a casual vacancy or as an addition shall also be appointed as a director of the Trustee-Manager. Any director of the Company and the Trustee-Manager appointed to fill a casual vacancy or as an addition to the Board shall hold office only until the first general meeting of the Company and of the HKT Trust after his/her appointment and shall be eligible for re-election at that meeting.

In addition, according to the Company Articles, at each annual general meeting of the Company no less than one-third of the directors for the time being shall retire from office by rotation provided that every director (including those appointed for a specific term) shall be subject to retirement by rotation at least once every three years. Apart from retirement by rotation pursuant to the Company Articles, each non-executive director has a term of three years. Under the Trust Deed, the directors of the Trustee-Manager must be the same individuals who serve as directors of the Company at the relevant time; no person shall serve as a director of the Trustee-Manager unless he also serves as a director of the Company at the same time; and the office of a director of the Trustee-Manager shall be vacated if the relevant person ceases to be a director of the Company. These provisions are also contained in the Trustee-Manager Articles. Accordingly, the retirement by rotation provisions are also applicable, indirectly, in relation to the Trustee-Manager Board. Therefore, no director of either the Company or the Trustee-Manager will remain in office for a term of more than three years. The directors who shall retire from office of both the Company and the Trustee-Manager at the forthcoming Combined Annual General Meeting are set out in the Combined Report of the Directors of this annual report.

The Boards have a structured process to evaluate their own performance and directors' contribution on an annual basis including a self-evaluation questionnaire which is completed by all directors. The objectives of the evaluation are to assess whether the Boards and the committees, as well as the directors, have adequately and effectively performed their roles and fulfilled their responsibilities; have devoted sufficient time commitment to the Company's and Trustee-Manager's affairs and made contributions to the Boards; and to recommend areas for improvement. The evaluation process has confirmed that the Boards and committees continue to operate effectively and that the performance of the directors and the time commitment in discharging their duties as directors of the Company and the Trustee-Manager for the year ended 31 December 2023 were generally satisfactory.

DIRECTORS' CONTINUOUS PROFESSIONAL DEVELOPMENT

Every newly appointed director of the Company and the Trustee-Manager will meet with fellow directors and senior management to assist him/her in understanding the Group's operations and business, and he/she will receive a tailored induction handbook containing the Group's governance structure, key policies and an overview of director's responsibilities, as well as a briefing by a qualified professional on the general and specific duties of a director under legal and regulatory requirements. Mr Tang Yongbo and Ms Charlene Dawes obtained the legal advice referred to in Rule 3.09D of the Listing Rules on 12 October 2023 and 5 February 2024, respectively, and confirmed that they understood their obligations as a director of the Company and the Trustee-Manager.

As part of an ongoing process of director's continuous professional development ("CPD") training, the directors of the Company and the Trustee-Manager are regularly briefed on legal and regulatory requirements relevant to their duties through their participation in the training seminars organised by the company secretary, and the operations, organisation and governance policies of the Group through regular meetings with management. In addition to receiving regular updates on the Group's business affairs, directors are also provided with reading materials from time to time to help develop and refresh their knowledge and skills. The company secretary organises seminars presented by qualified professionals on relevant topics with emphasis on directors' duties and responsibilities which count towards their CPD training.

DIRECTORS' CONTINUOUS PROFESSIONAL DEVELOPMENT (CONTINUED)

According to the directors' training records provided to the Company and the Trustee-Manager for the year ended 31 December 2023, the CPD training undertaken by all directors during the year is summarised as below:

Name of Director	Type of CPD training (Note(s))
Li Tzar Kai, Richard	(a), (b)
Hui Hon Hing, Susanna	(a), (b)
Peter Anthony Allen	(a), (b)
Chung Cho Yee, Mico	(a), (b)
Tang Yongbo	(b)
Wang Fang	(b)
Chang Hsin Kang	(a), (b)
Sunil Varma	(a), (b)
Aman Mehta	(a), (b)
Frances Waikwun Wong	(a), (b)

Notes:

- (a) participated in seminars/forums/conferences (including giving speeches)
- (b) read seminar materials/journals/articles/business or industry updates

COMMITTEES OF THE COMPANY BOARD



The Company Board has established the following committees with defined terms of reference. The terms of reference of the Remuneration Committee, the Nomination Committee and the Audit Committee are on no less exacting terms than those set out in the CG Code. The Audit Committee, the Nomination Committee, the Regulatory Compliance Committee and the Remuneration Committee have been structured to include a majority of independent non-executive directors.

Executive Committee and Sub-committees

The Executive Committee of the Company Board operates as a general management committee with overall delegated authority from the Company Board. The Executive Committee determines the HKT Limited Group's strategies, reviews trading performance, ensures adequate funding, examines major investments and monitors management performance. The Executive Committee reports through the Executive Chairman to the Company Board.

The Executive Committee is comprised of three members, being two executive directors and one non-executive director.

As at the date of this annual report, the members of the Executive Committee are:

Li Tzar Kai, Richard *(Chairman)* Hui Hon Hing, Susanna Tang Yongbo

During the year, Tang Yongbo was appointed as a member of the Executive Committee with effect from 2 August 2023.

Reporting to the Executive Committee are sub-committees comprising of executive and non-executive directors and members of senior management, who oversee all key operating and functional areas within the HKT Limited Group. Each sub-committee has defined terms of reference covering its authority and duties, meets frequently and reports to the Executive Committee on a regular basis.

The *Finance and Management Committee* was established with effect from the date of listing of the Share Stapled Units on 29 November 2011 (the "Listing Date"). This committee is chaired by the Group Managing Director and meets on a regular basis to review management and strategic matters across the HKT Limited Group and to set overall financial objectives and policies.

The *Operational Committee* was established with effect from the Listing Date. This committee is chaired by the Group Managing Director and meets on a regular basis to direct all of the business units/operations within the HKT Limited Group.

The *Risk Management, Controls and Compliance Committee*, which reports to the Finance and Management Committee, was established with effect from the Listing Date. It is comprised of senior members of the Company's Group Finance, Group Legal Office and Corporate Secretariat, Group Communications, Group Internal Audit, and Group Risk Management & Compliance departments. The committee reviews procedures for the preparation of the annual and interim reports of HKT Trust and HKT Limited and the Group's policies from time to time to ensure compliance with the various rules and obligations imposed under the Listing Rules, and assists directors in the review of the effectiveness of the risk management and internal control systems of the Group on an ongoing basis.

The Sustainability Committee, which reports to the Finance and Management Committee, was established with effect from the Listing Date and was renamed from the "Corporate Social Responsibility Committee" to "Sustainability Committee" on 23 February 2023. It is comprised of senior members of the Company's Group Communications, Group Human Resources, Group Legal Office and Corporate Secretariat, Group Finance, Group Risk Management & Compliance, Network Planning and Operations, Investor Relations, and Group Purchasing & Supply departments, as well as management from individual business units. The committee ensures that the Company operates in a manner that enhances its positive contribution to society and the environment. The committee is also responsible for reviewing the Company's sustainability strategy, principles and policies; setting guidance, direction and overseeing practices and procedures; and monitoring progress on the Company's sustainability and related activities.

The *PRC Business Development Committee* was established with effect from the Listing Date to advise on possible opportunities for expanding the HKT Limited Group's operations in the PRC and monitoring the use of funds allocated and approved by the Company Board or relevant committee for PRC opportunities.

Remuneration Committee

The Company Board established the Remuneration Committee with effect from the Listing Date. The primary responsibility of the Remuneration Committee is to assist the Board in achieving its objectives of attracting, retaining and motivating high-caliber directors and senior management of the Company and other members of the HKT Limited Group who will underpin the success of the Company and enhance the value of the Company for the benefit of the holders of Share Stapled Units.

The Remuneration Committee is responsible for overseeing the establishment and operation of formal and transparent procedures for developing the remuneration packages of directors and senior management of the Company and other members of the HKT Limited Group and determining, with delegated responsibility, the remuneration packages of individual executive directors and senior management of the Company and to make recommendations to the Company Board on the remuneration of non-executive directors. In addition, the committee provides effective supervision and administration of the HKT Trust and the Company's Share Stapled Units option scheme, as well as other Share Stapled Units incentive schemes. The committee's authority and duties are set out in written terms of reference that are posted on the Company's website at www.hkt.com/ir and the website of Hong Kong Exchanges and Clearing Limited ("HKEX") at www.hkexnews.hk. This committee is comprised of four members, being three independent non-executive directors and one non-executive director, and is chaired by an independent non-executive director.

As at the date of this annual report, the members of the Remuneration Committee are:

Frances Waikwun Wong *(Chairperson)*Chang Hsin Kang
Sunil Varma
Tang Yongbo

During the year, Tang Yongbo was appointed as a member of the Remuneration Committee with effect from 2 August 2023.

The objective of the Company's remuneration policy is to help establish fair and competitive remuneration packages based on our business requirements and industry practice. In order to determine the level of remuneration and fees paid to members of the Company Board, market rates and factors such as each director's workload, responsibility and job complexity are taken into account. The following factors are considered when determining the remuneration packages of directors and senior management of the Company:

- business requirements;
- individual performance and contribution to results;
- company performance and profitability;
- retention considerations and the potential of individuals;
- corporate goals and objectives;
- changes in relevant markets, including supply and demand fluctuations and changes in competitive conditions; and
- general economic situation.

Remuneration Committee (continued)

During the review process, no individual director is involved in decisions relating to his/her own remuneration.

The Remuneration Committee met once in 2023. The attendance of individual directors at the committee meetings is set out on page 23 of this annual report.

The work performed by the Remuneration Committee during 2023 included:

- (i) review of the terms of reference of the Remuneration Committee;
- (ii) review and approval of the emoluments of executive director and senior management, including 2022 performance bonus; and
- (iii) review and approval of the 2023 business key performance indicators and performance bonus scheme for executive director and senior management.

Details of emoluments of each director and senior executives are set out in note 11 to the consolidated financial statements of the HKT Trust and the Company.

Nomination Committee

The Company Board established the Nomination Committee with effect from the Listing Date. The primary objective of the Nomination Committee is to assist the Company Board in ensuring a fair and transparent procedure for the appointment and re-appointment of directors to the Company Board, and maintaining a balance of skills, knowledge, experience and diversity of perspectives on the Company Board which are appropriate to the requirements of the Company's business. The duties of the Nomination Committee are set out in its written terms of reference which are posted on the websites of the Company and HKEX.

The Boards jointly adopted a board diversity policy (the "Board Diversity Policy") with a primary objective to enhance the effectiveness of the Boards and the corporate governance standard through promoting and achieving diversity on the Boards. The Group recognises the importance of having a diverse team of Board members, and is committed to maintaining Board diversity that is free of harassment or discrimination, which are essential elements in maintaining an effective Board.

The Group worked relentlessly in the past year towards our corporate objectives in diversity and inclusion. In 2023, our total workforce gender diversity is at 43:57 female to male ratio. The gender diversity ratio for senior staff is at 31:69. We consider that at present there is a reasonably high gender diversity in the Group's workforce, and will continue to monitor the need to maintain or, if desired or necessary, increase diversity to meet our corporate objectives.

The Boards also jointly adopted a nomination policy (the "Nomination Policy") which sets out the procedures and criteria to be used by the Nomination Committee for the selection, appointment and re-appointment of directors.

The Nomination Committee is delegated with the authority to review and assess the diversity of perspectives of the Company Board, develop measurable objectives for achieving diversity of the Company Board and monitor the implementation of the Board Diversity Policy and the Nomination Policy as appropriate. As at the date of this annual report, the female representation on the Company Board is 36%, which exceeds the target set as a long term objective under the Board Diversity Policy when it was adopted. As such, the implementation of the Board Diversity Policy is considered to be effective. The Nomination Committee considers that at present there is a reasonably high gender diversity in the Company Board, and will continue to monitor the need for appointing members of a particular gender in order to maintain or, if desired or necessary, increase diversity. Both the Board Diversity Policy and the Nomination Policy are available on the Company's website.

Nomination Committee (continued)

In assessing the suitability of a candidate as well as considering the Board's succession, the Nomination Committee will give consideration to the Nomination Policy and the Board Diversity Policy, including the measurable objectives set for achieving diversity. Candidates will be selected based on merit against objective criteria and with due regard to the benefits of diversity on the Company Board and other factors which are relevant to the Company. The Nomination Committee will consider, among other things, the accomplishment, expertise, experience and diversity of perspective that the candidate can bring to the Boards, and the candidate's commitment in respect of available time and relevant interests. The Nomination Committee will make recommendations to the Company Board on the selection of candidate(s) nominated for directorships. In the case of the appointment and re-appointment of independent non-executive directors, the Nomination Committee will assess the independence of the appointees having regard to the criteria set out in the Listing Rules and make recommendations to the Company Board with respect to their re-election by shareholders at general meetings.

The Nomination Committee is comprised of five members, being one executive director, one non-executive director and three independent non-executive directors. It is chaired by an independent non-executive director.

As at the date of this annual report, the members of the Nomination Committee are:

Aman Mehta (Chairman) Chang Hsin Kang Li Tzar Kai, Richard Tang Yongbo Sunil Varma

During the year, Tang Yongbo was appointed as a member of the Nomination Committee with effect from 2 August 2023.

On 22 February 2024, the Nomination Committee, having reviewed the Company Board's structure, size and composition, nominated Tang Yongbo, Chang Hsin Kang, Sunil Varma, Frances Waikwun Wong and Charlene Dawes to the Company Board for it to consider and recommend to shareholders their re-election at the forthcoming annual general meeting. The nominations were made in accordance with the Nomination Policy and the Board Diversity Policy. The Nomination Committee was satisfied that each of Chang Hsin Kang, Sunil Varma, Frances Waikwun Wong and Charlene Dawes has the required integrity, skills and knowledge to continue acting in an independent capacity and contributing to the diversity of the Board with their unique combination of experience and knowledge as described in their biographies set out in this annual report. The Nomination Committee formed the view that the Company Board has maintained an appropriate mix and balance of skills, knowledge, experience and diversity of perspectives appropriate to the requirements of the Company's business.

The Nomination Committee met once in 2023. The attendance of individual directors at the committee meeting is set out on page 23 of this annual report.

The work performed by the Nomination Committee during 2023 included:

- (i) review of the terms of reference of the Nomination Committee;
- (ii) review and assessment of the independence of all independent non-executive directors of the Company;
- (iii) recommendation to the Company Board for approval the list of retiring directors of the Company for re-election at the Combined Annual General Meeting on 31 May 2023;
- (iv) annual review of the structure, size and composition of the Company Board taking into account the Board Diversity Policy and the Nomination Policy, with a recommendation to the Company Board for approval; and
- (v) recommendation to the Company Board for approval of the appointment of Tang Yongbo as a non-executive director of the Company after consideration of a range of factors in accordance with the Board Diversity Policy and the Nomination Policy.

Audit Committee

The Company Board established the Audit Committee with effect from the Listing Date. The Audit Committee is responsible for assisting the Company Board to ensure objectivity and credibility of financial reporting of the HKT Limited Group, and that the directors have exercised the care, diligence and skills prescribed by law when presenting the HKT Limited Group's results to the holders of Share Stapled Units. The Audit Committee is also responsible for assisting the Company Board to ensure that effective risk management and internal control systems of the HKT Limited Group are in place and good corporate governance standards and practices are maintained by the HKT Limited Group. The committee's authority and duties are set out in written terms of reference that are posted on the websites of the Company and HKEX.

The Audit Committee's responsibilities also include the appointment, compensation and supervision of the external auditors. To oversee the external auditors' independence, procedures have been adopted by the Audit Committee for the monitoring and approval of all audit and permitted non-audit services to be undertaken by the external auditors.

The HKT Limited Group's external auditor is PricewaterhouseCoopers (Certified Public Accountants and Registered Public Interest Entity Auditor). PricewaterhouseCoopers has written to the Audit Committee confirming that they are independent with respect to the Company and that there is no relationship between PricewaterhouseCoopers and the Company which may reasonably be thought to bear on their independence. In order to maintain the external auditor's independence, it would only be employed for non-audit work if the work does not compromise the external auditor's independence and has been approved by the Audit Committee.

During the year, the external auditor provided audit, audit related and permissible non-audit services to the HKT Limited Group. Audit services include services provided in connection with the audit of the HKT Limited Group's consolidated financial statements. Audit related services include services such as issuance of special audit or assurance reports for regulatory purposes, where the external auditor is best placed to undertake in its capacity as auditor. Permissible non-audit services include services such as tax compliance and tax planning, and non-financial reporting information systems consultation, which require specific review and approval by the Audit Committee.

For the year ended 31 December 2023, the fees paid or payable in respect of audit, audit related and permissible non-audit services provided to the HKT Limited Group by the external auditor amounted to approximately HK\$14 million, HK\$2 million and HK\$11 million, respectively.

On 21 February 2024, the Audit Committee recommended to the Company Board the re-appointment of PricewaterhouseCoopers to conduct statutory audits in respect of the Company for the financial year 2024 at the forthcoming Combined Annual General Meeting. Pursuant to the terms of the Trust Deed, the HKT Trust, the Company and the Trustee-Manager must have the same auditor.

The Audit Committee is comprised of three members, being two independent non-executive directors and one non-executive director, and is chaired by an independent non-executive director.

The members of the Audit Committee during 2023 and up to the date of this annual report are:

Sunil Varma (Chairman) Chang Hsin Kang Peter Anthony Allen

Audit Committee (continued)

The Audit Committee is provided with sufficient resources to discharge its duties and meets regularly with management, the internal auditor and external auditor and also reviews their reports. During 2023, the committee met four times. The attendance of individual directors at the committee meetings is set out on page 23 of this annual report.

The work performed by the Audit Committee during 2023 included:

- (i) review of the terms of reference of the Audit Committee;
- (ii) review of the draft annual report and the draft annual results announcement for the year ended 31 December 2022, with a recommendation to the Company Board for approval;
- (iii) review and approval of PricewaterhouseCoopers' confirmation of independence, its report to the Audit Committee and the draft management representation letter for the year ended 31 December 2022, with a recommendation to the Company Board for the reappointment of PricewaterhouseCoopers at the 2023 Combined Annual General Meeting;
- (iv) review and assessment of effectiveness of the risk management and internal control systems under the CG Code for the year ended 31 December 2022, with a recommendation to the Company Board for approval;
- (v) review of the continuing connected transactions (including PricewaterhouseCoopers' report on the continuing connected transactions) for the year ended 31 December 2022, with a recommendation to the Company Board for approval;
- (vi) review and approval of the Group Internal Audit reports (including the internal audit work plans) and the progress of the internal audit function made during 2023;
- (vii) review of the draft interim report and the draft interim results announcement for the six months ended 30 June 2023, with a recommendation to the Company Board for approval;
- (viii) review and approval of PricewaterhouseCoopers' confirmation of independence and its report to the Audit Committee for the six months ended 30 June 2023;
- (ix) review and approval of the audit strategy memorandum for the year ending 31 December 2023;
- (x) review and approval of PricewaterhouseCoopers' draft letters of engagement for the year ending 31 December 2023;
- (xi) review and assessment of effectiveness of the risk management and internal control systems during 2023;
- (xii) review and approval of PricewaterhouseCoopers' pre-year end report to the Audit Committee for the year 2023;
- (xiii) consideration and approval of the 2023 audit and non-audit services and the 2024 annual budget for audit and non-audit services;
- (xiv) review of the draft corporate governance report and practices for the year ended 31 December 2022 and the corporate governance disclosure for the six months ended 30 June 2023, in each case with a recommendation to the Company Board for approval;
- (xv) review of the draft environmental, social and governance ("ESG") report for the year ended 31 December 2022, with a recommendation to the Company Board for approval;

Audit Committee (continued)

(xvi) review of the results of the directors' self-evaluation and the board's self-assessment exercise for the year ended 31 December 2022 to evaluate the performance of the Company Board, its committees, and directors' contribution, with a recommendation to the Company Board for approval; and

(xvii) review and monitoring of training and CPD for directors and senior management.

Subsequent to the year end, the Audit Committee reviewed the draft annual report and the draft annual results announcement, the effectiveness of the risk management and internal control systems, as well as the draft ESG report for the year ended 31 December 2023, with recommendations to the Company Board for approval.

Regulatory Compliance Committees

The Regulatory Compliance Committee of the Company is comprised of three members, being two independent non-executive directors and one non-executive director. It primarily reviews and monitors the HKT Limited Group's dealings with the CK Hutchison Holdings Limited ("CK Hutchison") Group and the CK Asset Holdings Limited ("CK Asset") Group to ensure that all dealings with these entities are conducted on an arm's-length basis and do not raise any anti-competitive concerns under the Competition Ordinance. The Regulatory Compliance Committee is chaired by an independent non-executive director. The written terms of reference setting out the committee's authority and duties are posted on the websites of the Company and HKEX.

The members of the Regulatory Compliance Committee during 2023 and as at the date of this annual report are:

Chang Hsin Kang *(Chairman)* Sunil Varma Wang Fang

PCCW Media Limited ("PCCW Media"), previously an indirect wholly-owned subsidiary of PCCW Limited ("PCCW"), has become an indirect wholly-owned subsidiary of the Company since September 2020. The Regulatory Compliance Committee of PCCW Media primarily reviews and monitors dealings of PCCW Media with the CK Hutchison Group and the CK Asset Group to ensure that all dealings with these entities are conducted on an arm's-length basis and do not raise any anti-competitive concerns under the Competition Ordinance. It also monitors disqualified persons matters under the Broadcasting Ordinance. The written terms of reference setting out the committee's authority and duties are posted on the websites of the Company and HKEX.

COMMITTEES OF THE TRUSTEE-MANAGER BOARD



The Trustee-Manager Board has established an Audit Committee (the "Trustee-Manager Audit Committee") with defined terms of reference which are on no less exacting terms than those set out in the CG Code. The Trustee-Manager Audit Committee has been structured to include a majority of independent non-executive directors of the Trustee-Manager.

The Trustee-Manager Audit Committee is responsible for assisting the Trustee-Manager Board to ensure objectivity and credibility of financial reporting of the HKT Trust and the Trustee-Manager, and that the directors of the Trustee-Manager have exercised the care, diligence and skills prescribed by law when presenting the HKT Trust's and the Trustee-Manager's results to the holders of Share Stapled Units. The Trustee-Manager Audit Committee is also responsible for assisting the Trustee-Manager Board to ensure that effective risk management and internal control systems of each of the HKT Trust and the Trustee-Manager (where applicable) are in place and good corporate governance standards and practices are maintained by the HKT Trust and the Trustee-Manager. The committee's authority and duties are set out in written terms of reference that are posted on the websites of the Company and HKEX.

The Trustee-Manager Audit Committee's responsibilities also include the appointment, compensation and supervision of the external auditors. To oversee the external auditors' independence, procedures have been adopted by the Trustee-Manager Audit Committee for the monitoring and approval of all audit and permitted non-audit services to be undertaken by the external auditors.

The external auditor of the HKT Trust and the Trustee-Manager is PricewaterhouseCoopers (Certified Public Accountants and Registered Public Interest Entity Auditor). PricewaterhouseCoopers has written to the Trustee-Manager Audit Committee confirming that they are independent with respect to the HKT Trust and the Trustee-Manager and that there is no relationship between PricewaterhouseCoopers and the HKT Trust and the Trustee-Manager which may reasonably be thought to bear on their independence. In order to maintain the external auditor's independence, it would only be employed for non-audit work if the work does not compromise the external auditor's independence and has been approved by the Trustee-Manager Audit Committee.

During the year, the external auditor provided audit services to the HKT Trust and the Trustee-Manager. Audit services include services provided in connection with the audit of the consolidated financial statements of the HKT Trust and the HKT Limited Group and the financial statements of the Trustee-Manager. No audit related services or non-audit services have been provided by the external auditor.

For the year ended 31 December 2023, the fees paid or payable in respect of audit services provided to the HKT Trust and the Trustee-Manager by the external auditor amounted to approximately HK\$0.06 million.

On 21 February 2024, the Trustee-Manager Audit Committee recommended to the Trustee-Manager Board the re-appointment of PricewaterhouseCoopers to conduct statutory audits in respect of the HKT Trust and the Trustee-Manager for the financial year 2024 at the forthcoming Combined Annual General Meeting. Pursuant to the terms of the Trust Deed, the HKT Trust, the Company and the Trustee-Manager must have the same auditor. Furthermore, the fees and expenses of the auditors of the HKT Trust and the Trustee-Manager in connection with the audit of the consolidated financial statements of the HKT Trust and the financial statements of the Trustee-Manager are to be paid out of the Trust Property (as defined in the Trust Deed). The Trust Deed also requires that the membership of the Trustee-Manager Audit Committee must be the same as the membership of the Audit Committee of the Company Board.

COMMITTEES OF THE TRUSTEE-MANAGER BOARD (CONTINUED)

The Trustee-Manager Audit Committee is comprised of three members, being two independent non-executive directors and one non-executive director and each of them is a member of the Audit Committee of the Company Board. The Trustee-Manager Audit Committee is chaired by an independent non-executive director.

The members of the Trustee-Manager Audit Committee during 2023 and up to the date of this annual report are:

Sunil Varma (Chairman) Chang Hsin Kang Peter Anthony Allen

The Trustee-Manager Audit Committee is provided with sufficient resources to discharge its duties and meets regularly with management, the internal auditor and external auditor and also reviews their reports. During 2023, the committee met four times. The attendance of individual directors at the committee meetings is set out on page 23 of this annual report.

The Trustee-Manager Audit Committee reviewed and noted the resolutions passed and matters approved and confirmed at the Audit Committee of the Company, whose work performed during 2023 and subsequent to the year end is set out under the heading of "Audit Committee" on pages 31 and 32 of this annual report, and where appropriate, approved and confirmed those items specific to the HKT Trust and the Trustee-Manager. Other work performed by the Trustee-Manager Audit Committee during 2023 included:

- (i) review of the terms of reference of the Trustee-Manager Audit Committee;
- (ii) review of the draft financial statements of the Trustee-Manager for the year ended 31 December 2022, with a recommendation to the Trustee-Manager Board for approval;
- review and approval of PricewaterhouseCoopers' confirmation of independence, its report to the Trustee-Manager Audit Committee and the draft management representation letter for the year ended 31 December 2022, with a recommendation to the Trustee-Manager Board for the re-appointment of PricewaterhouseCoopers at the 2023 Combined Annual General Meeting;
- (iv) review and assessment of effectiveness of the risk management and internal control systems under the CG Code for the year ended 31 December 2022, with a recommendation to the Trustee-Manager Board for approval;
- (v) review of the continuing connected transactions (including PricewaterhouseCoopers' report on the continuing connected transactions) for the year ended 31 December 2022, with a recommendation to the Trustee-Manager Board for approval;
- (vi) review and approval of the Group Internal Audit reports (including the internal audit work plans) and the progress of the internal audit function made during 2023;
- (vii) review of the draft financial information of the Trustee-Manager for the six months ended 30 June 2023, with a recommendation to the Trustee-Manager Board for approval;
- (viii) review and approval of PricewaterhouseCoopers' confirmation of independence and its report to the Trustee-Manager Audit Committee for the six months ended 30 June 2023;
- (ix) review and approval of the audit strategy memorandum for the year ending 31 December 2023;
- (x) review and approval of PricewaterhouseCoopers' draft letters of engagement for the year ending 31 December 2023;
- (xi) review and assessment of effectiveness of the risk management and internal control systems during 2023; and
- (xii) review and approval of PricewaterhouseCoopers' pre-year end report to the Trustee-Manager Audit Committee for the year 2023.

COMMITTEES OF THE TRUSTEE-MANAGER BOARD (CONTINUED)

Subsequent to the year end, the Trustee-Manager Audit Committee reviewed the draft annual report and the draft annual results announcement of the HKT Trust (including the financial statements of the Trustee-Manager), the effectiveness of the risk management and internal control systems, as well as the draft ESG report for the year ended 31 December 2023, with recommendations to the Trustee-Manager Board for approval.


The Trustee-Manager has not established a separate Remuneration Committee and Nomination Committee as its directors are not entitled to any remuneration under the Trust Deed, and as the Trust Deed requires that the directors of the Company and the directors of the Trustee-Manager must always be the same individuals given the unique circumstances of the HKT Trust.

RISK MANAGEMENT AND INTERNAL CONTROLS

The Boards acknowledge their responsibility for overseeing the risk management and internal control systems (including ESG risks) of the Group and reviewing their effectiveness at least annually through the Trustee-Manager Audit Committee and the Company Audit Committee (collectively the "Audit Committees") respectively. The Audit Committees assist the Boards in fulfilling their corporate governance roles in overseeing the Group's financial, operational, compliance, risk management and internal controls along with ESG performance and reporting, as well as the resourcing of both finance and internal audit functions.

Risk Management Culture

Risk management culture drives our shared common values, attitudes and responsible behaviours towards managing and monitoring risks in the daily operating processes. A strong and effective risk management culture facilitates the Group to informed decision making processes that embed risks. The Group has a well-instilled risk management culture to ensure that the operating units, as first line risk owners are accountable for identifying and managing the risks they have accepted with the corresponding control measurements to ensure there is an effective process in place to manage those acceptable risks across different levels of business activity. In addition, the Group Risk Management & Compliance ("GRM&C") plays an oversight role in formulating and supervising the Group's enterprise risk management framework while providing advisory support to key business risk management decisions.



Advocating the importance of installing culture in sound compliance and risk management across the Group, our ethical standards have been reinforced by a comprehensive scope of Group policies and procedures and all Group members, including directors, officers, and employees, must adhere to a set of behaviour standards that goes beyond the local statutory requirements.

Risk Management Culture (continued)

Whistleblowing Policy and Procedure Manual

The Audit Committee has established and overseen a whistleblower policy and procedure manual, including a set of comprehensive procedures whereby employees, customers, suppliers and other concerned parties can report any actual or suspected occurrence of improper conduct involving a member of the Group, and for such matters to be investigated and dealt with efficiently in an appropriate, transparent and independent manner while the confidentiality of the whistleblower will be properly protected.

Upon receipt of the case through the official notification channels, the Head of Group Internal Audit ("GIA") will conduct an initial assessment on the nature and materiality of the case. The Head of GIA shall notify the Group Managing Director and the Group Chief Financial Officer, who shall collaboratively determine the appropriate "Case Manager" assignment for the endorsement of the Chairman of the Audit Committee.

The Case Manager is typically an independent and appropriate senior member of the Company's staff of relevant Corporate Functions.

The Case Manager should notify the Head of GIA immediately when the investigation is completed, together with details of any disciplinary and/or corrective action(s) determined. The report shall be provided to the Head of GIA for collation and reporting to the Risk Management, Controls and Compliance Committee ("RMCCC") for their consideration and further reporting to the Audit Committee of the Company as they deem appropriate.

Anti-Bribery and Corruption Policy and Procedure Manual

The Board has zero tolerance towards any form of bribery and corruption at any level in association with any aspect of the Group's activities. Our Anti-Bribery and Corruption Policy ("ABC Policy") provides principles for all directors, officers, employees, and external parties acting in any capacity on behalf of the Group to conduct business with integrity and honesty and to reduce the risk of corruption. Furthermore, an Anti-Bribery and Corruption Procedure Manual ("Procedure Manual") has also been developed to provide detailed guidance on mitigating potential bribery and corruption risks in conjunction with the ABC Policy while maintaining the highest possible ethical standards in its business practice. In furtherance of this commitment, the Group has enhanced disclosure and transparency with effective anti-bribery and corruption framework in place by releasing the Statement of ABC Policy which cites the key principles of ABC Policy and Procedure Manual on the Company's website.

Procedures in handling and dissemination of inside information (part of Code of Conduct)

The Group regulates the handling and dissemination of inside information as set out in the Code of Conduct and various supplementary procedures are in place to ensure inside information remains confidential until the disclosure of such information is appropriately approved, and the dissemination of such information is efficiently and consistently made.

Governance Structure and Enterprise Risk Management Framework

The Group has established an organisational structure with defined levels of responsibility, reporting and escalation procedures. The RMCCC and GIA assist the Boards and/or the Audit Committees in reviewing the effectiveness of the Group's risk management and internal control systems on an ongoing basis. The Boards, through these committees, are kept regularly apprised of the significant risks that may have impact on the Group's performance.

Appropriate policies and controls have been designed and established by the Group to ensure that assets are safeguarded against improper use or disposal, while relevant rules and regulations are being adhered to and complied with, including reliable financial and accounting records are maintained in accordance with relevant accounting standards and regulatory reporting requirements, as well as key risks that may impact the Group's reputation and performance are appropriately identified and managed. The systems and internal controls can only provide reasonable, though not absolute, assurance against material misstatement or loss, as they are designed to mitigate rather than eliminate the risk of failure to achieve business objectives.

The Group's enterprise risk management framework is guided by the "Three Lines of Defence" model as shown below:



The First Line of Defence is responsible for identifying and managing risk as part of its accountability for achieving business and operational objectives where it also designs and executes the internal control measures on a daily basis. Being the risk owners, the First Line of Defence has the responsibility to monitor and update the risk profiles on an ongoing basis which are measured against a pre-defined set of likelihood and impact criteria.

The Second Line of Defence provides the policies, frameworks, tools, techniques and advisory support to enable risk and compliance oversight of the First Line of Defence while ascertaining the relevant embedded controls are effective, as well as ensuring the consistency of categorisation and measurement of risk attributes. The risk management process integrates both top-down and bottom-up approaches to enable the identification, evaluation and management of risks holistically. Mitigation controls will be implemented where opportunities for enhancing the existing control environment arise. This process is reviewed regularly by the Audit Committees and the RMCCC such that any material findings will be reported to the Boards.

The Third Line of Defence provides the Boards, executive and senior management of the Group with assurance in an independent and objective manner. Such assurance work covers the effectiveness of governance, risk management, and internal controls, including the manner which the First and Second Lines of Defence operate in achieving firm-wide risk management and control objectives.

Governance Structure and Enterprise Risk Management Framework (continued)


GRM&C is responsible for the supervision of enterprise risk management activities while reviewing significant aspects of risk exposures to the Group through reporting to the Audit Committees at each regularly scheduled meeting, including key risks of the Group and the appropriate mitigation and/or transfer of identified risks. GRM&C is responsible for managing the Group business risk portfolio while working with the Audit Committee to ensure that the business risk registers are kept current, factual and consistent across all operating units. The operating units of the HKT Limited Group, as risk owners identify, evaluate, mitigate and monitor their own risks, and report such risk management activities to GRM&C on a regular basis. GRM&C assesses and presents regular reports to the RMCCC at each regularly scheduled meeting.

GIA adopts a risk-based audit approach. The annual work plan of GIA covers the key risks affecting major activities and processes of the Group's operations, businesses and service units. Special reviews are also performed at the request of senior management. The results of these audit activities are communicated to key members of executive and senior management of the Group when needed, as well as upon completion. Additionally, the results of the audit activities are communicated to the Audit Committees through monthly reports and at each regularly scheduled meeting throughout the year. Audit issues are closely tracked and followed up for proper implementation such that progress is reported to the Audit Committees, executive and senior management of the Group periodically.

GIA maintains primary accountability to the Boards and is independent from the responsibilities of management. The Head of GIA reports functionally to the Chairmen of the Audit Committees, and administratively to the Group Managing Director and the Chief Financial Officer of the Group.

The senior management of the Group, supported by the RMCCC, GRM&C and GIA, is responsible for the design, implementation and monitoring of the enterprise risk management and internal control systems, and for providing regular reports to the Boards and/or the Audit Committees on the effectiveness of these systems.

The Group incorporates the principles of ISO 31000:2018 Risk Management – Guidelines as its overarching approach to manage its business and operational risks. The following diagram illustrates the key processes used to identify, evaluate and manage the Group's significant risks:



The Group has adopted policies and procedures for assessing and, where prudent, improving the effectiveness of its enterprise risk management and internal control systems, including the requirement for executive management of the Group to regularly assess and, at least annually to certify that such aforementioned matters are deemed appropriate and functioning effectively with the view that they will further enhance the corporate governance of the Group and its business practices.

Governance Structure and Enterprise Risk Management Framework (continued)

The Group has embedded its risk management systems in the daily operating practices. On a continuous basis, the respective operating units of the HKT Limited Group review and assess the status of potential risks which may impact their business objectives and/or those of the Group. This review process includes assessment of whether the existing internal control system remains relevant and effective, while adequately addresses potential risks, and/or should be supplemented.

The diagram below demonstrates the ongoing risk assessment process adopted by the Group:



Our key risk monitoring activities are conducted on an ongoing basis by risk owners who review and monitor the remedial actions of their respective operating units. Review results are recorded in the operating units risk registers for tracking and incorporated into the Group's consolidated repository for analysis of potential strategic implications and regular reporting to senior management and directors of the Group.

Review of the effectiveness of the Risk Management and Internal Control Systems

The Group has implemented processes to undertake extensive testing of its internal controls, and there is an annual certification process in place to support the assessment of the effectiveness of its enterprise risk management and internal control systems.

During 2023, GRM&C worked closely with the operating units, senior management, and the directors to further enhance the enterprise risk management systems including such activities, among other matters, increasing the number of training sessions and risk workshops; further standardising risk reporting narrative, classification, and quantification; closer aligning assessment of internal controls with their inherent risks; and increasing the depth and frequency of interactions with the designated directors with respect to the design, operation and findings of the enterprise risk management system. GRM&C presented reports to the Audit Committees where they were reviewed and distributed to the Boards. The same reports highlighted the development progress while assisted the directors in the review of the effectiveness of the enterprise risk management and internal control systems of the Group throughout the year.

Over the same period, GIA reviewed the effectiveness of the Group's risk management and internal control systems over financial, operational and compliance controls with emphases on information technology and security, data privacy and protection, third party management and regulatory compliance. Additionally, as part of the annual internal audit planning process, GIA reviewed the risk registers which the heads of business and corporate functions of the HKT Limited Group were required to update to complete their evaluation of their respective internal controls.

The Audit Committees and the Boards were not aware of any areas of concern that would have a material impact on the financial position or results of operations of the Group (including the Trustee-Manager) and considered the enterprise risk management and internal control systems to be generally effective and adequate including the adequacy of resources, staff qualifications and experience, training programmes and the budget of accounting, financial reporting, GRM&C and GIA functions as well as other corporate functions pertaining to the Group's ESG performance and reporting. Both the Board and the Audit Committee remained satisfied that the internal risk control framework implemented by the Group continues to provide the necessary elements of enabling business flexibility without compromising the integrity of risk management and internal control systems.

In addition to the review of enterprise risk management and internal controls undertaken within the Group, the external auditor also assessed the adequacy and effectiveness of risk management and internal controls as part of their statutory audits. Where appropriate, the external auditor's recommendations are adopted and enhancements to the risk management and internal controls would be made.

Further information on risk management and internal controls adopted and implemented by the Group is available under the "Corporate Governance" section on the Company's website.

Principal Risks and Uncertainties

The ability of the Group to manage risks, including ESG risks in accordance with the latest requirements of the Listing Rules, has been continuously evolving through focusing on risk management capabilities, ensuring that they remain robust where risks are timely identified, assessed and mitigated effectively.

The table below shows the principal risks and uncertainties encountered by the Group and its corresponding key mitigating strategies. These risks may adversely and/or materially affect the overall business performance, financial conditions, operations and growth prospects of the Group if they are not managed properly. These principal risks listed below are not exhaustive or comprehensive, and there may be other risks, which are not known to the Group or may not be material at this juncture but could turn out to become material in the future. Due to the pace and nature at which risks are evolving, the Group remains vigilant in addressing areas of concern while developing appropriate control measures.

Risk	Risk Level Trend in 2023	Description	Key Mitigation Strategies
Technology Risk Cybersecurity Threat		The Group relies on a sound IT infrastructure and operating environment in supporting all aspects of its business, including handling of customer data, personal information and other sensitive commercial data which are susceptible to cybersecurity threats.	Group Information and Cybersecurity Council ("GICSC") oversees all cybersecurity-related initiatives, investments and ongoing maintenance pertaining to the protection of the Group's core infrastructure including networks, servers and endpoints. The Group continues to monitor suspicious activity to combat cyberattacks by subscribing Attack Surface Management and Continuous Automated Red Teaming solution, as well as bounty hunting platform for in-depth threat assessment. Furthermore, the Company has participated in taskforce allied with government authorities and other telcos to tackle the scams across different e-commerce platforms in Hong Kong while implementing in-call voice alert to remind customer of suspicious calls.
Information Security and Data Protection		With the Group's comprehensive digital ecosystem, information security and customer data privacy protection are two of the material risk attributes recognised.	The Group has ensured a strict compliance with applicable data privacy laws and the Group Information Technology Security Policy in daily operations by constantly reviewing endpoint security and network protection to ensure an alignment between Group information security standards and our data privacy obligations.
Technology Trend	••	New technologies including generative artificial intelligence (AI) and other market forces may outpace the ability of the Group to face emerging technological complexity and new customer experience.	The Group has been staying vigilant in identifying potential vulnerabilities, while ensuring effective governance and oversight in addressing regulatory requirements and technology risk using enhanced technology assessment framework on Al adoption in accordance with the strategic roadmap and priorities of the Group.

Risk	Risk Level Trend in 2023	Description	Key Mitigation Strategies
Regulatory and Legal Risk Non-compliance with Laws and Regulations	••	The Group operates in markets and industries requiring compliance with legal and regulatory standards adopted in various sectors, as well as jurisdictions such as telecommunications, broadcasting, rules that govern the use of personal data, financial related services, etc.	The Group has conducted a series of Group initiatives with the commitment to meet the highest standards of corporate governance and recognise the value in building trust with our global business partners and stakeholders by launching ongoing trainings pertaining to Risk Management & Compliance topics while revamping Group policies & procedures to further enhance disclosure and transparency in relation to ESG aspects.
Project Risk Project Management	•	To attain the sustainable growth of the Group and to create long-term value for stakeholders, there are different scale business projects initiated. The operating units must manage the projects effectively to ensure timeliness and quality of deliverables.	The Group has been providing ongoing risk management support to business units and their project teams ensuring effective mitigation controls have been put in place for addressing key risk items with significant impact(s) on overall project delivery schedule.
People Risk Employee Retention and Talent Development		As a prominent multi-service and technologies provider, a proactive review approach of workforce strategy in retaining and developing the best people with the right skills and attitudes across all levels is the key, and to further enhance the scaling of our people in accordance with business and operational requirements.	The Group has established training, performance management and reward programmes to retain, develop and motivate staff members. Furthermore, the Group has continued to support the post-implementation of Group Human Resources system in promoting learning culture amongst employees and to develop succession planning to avoid any major disruption resulting from the loss of key employees. This will ensure continuity of business strategy while fostering a culture of strength.

Risk	Risk Level Trend in 2023	Description	Key Mitigation Strategies
Operational Risk Business Interruption	* •	Business interruption due to external factors beyond control.	The Group has adopted a Business Continuity Management Policy and Corporate Incident Response Plan to ensure any significant corporate incidents reported/escalated are handled promptly with care and in a cautious manner to protect our staff with the readiness to resume normal operations and mobilising resources to bolster recovery and growth.
Third-Party Vendor	••	Business interruption due to third-party service failure.	Effective vendor risk management with periodic due diligence and ongoing monitoring, diversification of supply chain and technologies deployment through sourcing and working with multiple vendors operating in different jurisdictions mitigate residual risk exposure while achieving diversification without relying to a single vendor.
Market Risk Market Competition		The Group operates in markets and industries where the regulatory environment promotes competition and consumer protection. In 2023, market competition further intensified due to technological innovation emerging in the marketplace, such as generative AI.	The Group has operated in this competitive landscape for over twenty years and continued to strive to compete primarily based on attributes such as functionality, coverage, time to market, ease of integration, pricing, and quality of products and services, as well as longstanding market experience, goodwill and reputation. Furthermore, we have leveraged the networking of the Group's other operating units to enable more cross selling opportunities, as well as customer feedback management, and the adoption of AI tools in Group's operations aiming to drive more extensive digital transformation in pursuit of a sustainable future.

strategies	Key Mitigation Strat		Description	Level Trend in 2023	Risk Le	Risk
coolitical landscape and conue trends through lio of leading media inesses into other ts such as FinTech the Group continues strategic business	reviewing of revenue diversified portfolio of and telecom busines industry segments so and HealthTech, the to explore more strat opportunities on differ	nal footprint of the n several jurisdictions. macroeconomy due uncertainty and policy y and interest rate ay expose the Group to cial and strategic risks.	Group spans in Changes in the to geopolitical u driven currency fluctuations may	•	4	Strategic Risk Political Landscap
subject matter er with external ppropriate, can essary information relevant matters	The Group's conside knowledge and subject expertise, together wadvisors where approprovide any necessal and guidance on release and pending change adverse impact on the Group.	orth, whether by way orth or through new gamation or strategic of telecommunications	of organic growt business amalga		Strategy	Failure of Strategy
ı ar	and guidance on and pending char adverse impact or		and/or technolo	roadly the same 🔒	Trending Legend Risk level remains broad New risk	1 1

POTENTIAL CONFLICTS OF INTERESTS

The Trustee-Manager and the Company have instituted the following procedures and established the following measures to deal with potential conflicts of interest issues, including:

- if a director has a conflict of interest in a matter to be considered by the Company Board or the Trustee-Manager Board which the relevant Board has determined to be material, the matter will be dealt with by a physical board meeting rather than a written resolution, and independent non-executive directors who, and whose close associates, have no material interest in the transaction must be present at that board meeting.
- in respect of matters in which PCCW and/or its subsidiaries have an interest, direct or indirect, any nominees appointed by PCCW and/or its subsidiaries to the Company Board or the Trustee-Manager Board to represent PCCW's (or its subsidiaries') interests will abstain from voting. In such matters, the quorum must comprise of a majority of the independent non-executive directors and must exclude any nominee directors appointed by PCCW and/or its subsidiaries.
- where matters concerning the HKT Limited Group relate to transactions entered into or to be entered into with a related party of the Trustee-Manager (which would include relevant associates thereof), the HKT Trust or the Company, the relevant Board is required to consider the terms of the transactions to satisfy itself that the transactions are conducted on normal commercial terms, are not prejudicial to the interests of the HKT Limited Group and the holders of Share Stapled Units and are in compliance with applicable requirements of the Listing Rules and the Trust Deed relating to the transaction in question. The relevant Board will also review these contracts to ensure that they comply with the provisions of the Listing Rules and the Trust Deed relating to connected transactions (as may be amended from time to time) as well as any other guidelines as may from time to time be prescribed by the Securities and Futures Commission of Hong Kong and the Stock Exchange that are applicable to the HKT Trust.
- a regime for all of the existing continuing connected transactions has already been established, with the ongoing requirement that all such transactions (other than those qualifying for an exemption) be reviewed and reported annually by the independent non-executive directors and the external auditor.
- the HKT Trust and the Company has each established an Audit Committee in accordance with the Listing Rules to, among other
 matters, regularly review their respective risk management and internal control systems and internal audit reports.

COMPANY SECRETARY

Ms Cheung Hok Chee, Vanessa has been appointed as the Group General Counsel and Company Secretary of the Trustee-Manager and the Company since October 2021. She is also the Group General Counsel and Company Secretary of PCCW. All directors of the Trustee-Manager and the Company have access to the advice and services of the company secretary, who is responsible for ensuring that the board procedures are followed, advising the Boards on all corporate governance matters, and arranging induction programmes including briefings on the general and specific duties of directors under legal and regulatory requirements for newly appointed directors. The company secretary facilitates the induction and professional development of directors.

During the year ended 31 December 2023, Ms Cheung has received no less than 15 hours of relevant professional training to refresh her skills and knowledge.

RIGHTS OF HOLDERS OF SHARE STAPLED UNITS

Procedures to convene an extraordinary general meeting of the Company and the HKT Trust and put forward proposals at general meetings

General meetings of the Company shall be convened on the written requisition of any two or more shareholders of the Company deposited at the principal office of the Company in Hong Kong specifying the objects of the meeting and signed by the requisitionists holding as at the date of deposit of the requisition not less than, for as long as the Trust Deed remains in force, 5% or, thereafter, one-tenth of the paid up capital of the Company which carries the right of voting at general meetings of the Company.

The Trustee-Manager may (and the Trustee-Manager shall at the request in writing of registered holders of units of the HKT Trust holding not less than 5% of the units of the HKT Trust for the time being in issue and outstanding) at any time convene a meeting of registered holders of units of the HKT Trust at such time or place in Hong Kong.

Shareholders of the Company and the holders of units of the HKT Trust can refer to the detailed requirements and procedures as set forth in the relevant sections of the Company Articles and the Trust Deed when making any requisitions or proposals for transaction at the general meetings of the Company and the HKT Trust.

Procedures by which enquiries may be put to the Boards

Holders of Share Stapled Units may send enquiries to the Boards in writing c/o the Corporate Secretariat with the following contact details:

Attention: Company Secretary

Address: 39th Floor, PCCW Tower, Taikoo Place,

979 King's Road, Quarry Bay, Hong Kong

Fax: +852 2962 5926 Email: cosec@hkt.com

INVESTOR RELATIONS AND COMMUNICATION WITH THE HOLDERS OF SHARE STAPLED UNITS

The HKT Trust (including the Trustee-Manager) and the Company are committed to promoting and maintaining effective communication with the holders of Share Stapled Units (both individual and institutional). A Unitholders Communication Policy has been adopted for ensuring the HKT Trust and the Company provide the holders of Share Stapled Units and the investment community at large with ready, equal and timely access to balanced and understandable information about the HKT Trust and the Company in order to enable the holders of Share Stapled Units to exercise their rights in an informed manner, and to allow holders of Share Stapled Units and the investment community to engage actively with the HKT Trust and the Company. The Unitholders Communication Policy is available on the Company's website (www.hkt.com/ir).

The Company and the Trustee-Manager encourage two-way communications with institutional and retail investors, as well as financial and industry analysts. Extensive information on the Group's activities is provided in the annual and interim reports and circulars which are sent to the holders of Share Stapled Units and are also available on the websites of the Company and HKEX.

In addition to despatching this annual report to the holders of Share Stapled Units, financial and other information relating to the Group, HKT Limited Group and the Trustee-Manager and their respective business activities is disclosed on the Company's website in order to promote effective communication.

Regular dialogue takes place with the investment community. Inquiries from individuals on matters relating to their holdings in the Share Stapled Units, the business of the Company and the HKT Trust are dealt with in an informative and timely manner. The relevant contact information is provided on page 203 of this annual report and also provided in the Unitholders Communication Policy. Based on the information set out in the above paragraphs, the implementation of the Unitholders Communication Policy is considered to be effective.

INVESTOR RELATIONS AND COMMUNICATION WITH THE HOLDERS OF SHARE STAPLED UNITS (CONTINUED)

The Boards approved and adopted a distribution policy in November 2018 which sets out their respective overall objective to deliver steady and sustainable returns to the holders of Share Stapled Units. In proposing any distribution payment, the Boards will take into account a number of factors which include the Group's Adjusted Funds Flow, after adjusting for potential debt repayment, if required, the Group's financial position and results of operation, and other factors the Boards may consider relevant and appropriate. In general, the distribution payment for a financial year will be made on a semi-annual basis. Under the Trust Deed, the HKT Trust is required to distribute 100% of the amounts received from the HKT Limited Group, after deduction of all amounts permitted to be deducted or paid under the Trust Deed. The policy states the current intention of the Company Board which is subject to change.

The Combined Annual General Meeting of the Company and the HKT Trust will be held in 2024 for which reasonable notice will be given in compliance with applicable requirements. At the meeting, directors will be available to answer questions on the business relating to HKT Limited Group and external auditor will be available to answer questions about the conduct of the audit, the preparation and content of the auditor's reports, the accounting policies and the auditor independence.

CONSTITUTIONAL DOCUMENTS

During the year ended 31 December 2023, there were no changes made to the Company's Articles and the Trust Deed. Copies of these constitutional documents are available on the websites of the Company and HKEX.

By order of the boards of HKT Management Limited and HKT Limited

Cheung Hok Chee, Vanessa

Group General Counsel and Company Secretary Hong Kong, 22 February 2024

MANAGEMENT'S DISCUSSION AND ANALYSIS

- Total revenue excluding Mobile product sales increased by 3% to HK\$31,370 million, reflecting the robust demand and execution of digital transformation projects for enterprises and government customers, sustained demand for our reliable fibre services, accelerated recovery in roaming revenue and broader 5G adoption; total revenue grew by 1% to HK\$34,330 million despite softer Mobile product sales;
- Total EBITDA increased by 3% to HK\$13,400 million, spurred by higher revenue and concerted cost optimisation efforts that included the deployment of Al applications across the Group;
- Adjusted funds flow also increased by 3% to HK\$5,798 million despite the 77% increase in net finance costs paid during the year;
- Profit attributable to holders of Share Stapled Units increased by 2% to HK\$4,991 million; basic earnings per Share Stapled Unit was 65.89 HK cents; and
- Final distribution per Share Stapled Unit is 44.44 HK cents, resulting in a total distribution of 76.49 HK cents representing the full payout of adjusted funds flow per Share Stapled Unit for the year.

MANAGEMENT REVIEW

In the face of tight monetary conditions, slower than expected economic recovery and ongoing geopolitical uncertainties, HKT leveraged its innovation, trusted reputation and robust telecommunications infrastructure to deliver another set of solid annual results in 2023.

The Mobile business recorded accelerated growth in services revenue of 5% to HK\$8,348 million for the year ended 31 December 2023. This reflected the rapid recovery in roaming revenue, further momentum of 5G adoption and strong growth in our post-paid customer base, despite the intense market

competition in the price-sensitive segment. As international travel fully resumed, the Mobile business experienced a surge in demand for data roaming services. Notably, the consumer outbound roaming revenue in the second half of 2023 reached 95% of pre-pandemic levels in 2019. As a result, total roaming revenue in 2023 soared by 176% year-on-year. 5G penetration continued with the customer base approaching 1.4 million, representing 41% of our total post-paid customers at the end of December 2023.

MANAGEMENT REVIEW (CONTINUED)

Total Mobile revenue declined marginally to HK\$11,308 million as Mobile product sales were softer falling to HK\$2,960 million from HK\$3,624 million as consumers delayed the replacement of handsets due to weak overall sentiment and lack of new features to entice upgrades. However, with improved operating efficiencies, EBITDA from the Mobile segment increased by 4% to HK\$5,060 million during the year at an improved margin of 45%, with EBITDA from Mobile services increasing 5% to HK\$5,057 million at a margin of 61%.

Enterprise segment recorded robust growth as we delivered industry specific solutions that helped the enterprise customers serve their clients better and more efficiently. As a result, local data revenue registered an impressive growth of 10% in 2023. Furthermore. HKT successfully secured new project wins from enterprise customers with a total contract value of over HK\$4 billion as at year end. With continued demand for high-speed, reliable broadband solutions from individuals, households and enterprises, broadband revenue increased by 2% spurred by ongoing upgrades to our fibre-to-the-home ("FTTH") services, including the newly launched 2.5Gbps offering. Our Pay TV business remained resilient during the year as Now TV further strengthened its content proposition and enhanced the viewing experience while the Local Telephony business continued to be affected by the shift away from basic voice services to mobile and data and weakness in the small and medium-sized enterprise ("SME") segment. Consequently, revenue in the Local Telecommunications Services ("TSS") segment grew by 2% to HK\$16,873 million.

Total TSS revenue grew by 1% to HK\$24,170 million reflecting the solid performance in Local TSS Services revenue which was partially offset by lower voice revenue in the International Telecommunications Services business. Total TSS EBITDA grew by 3% to HK\$9,371 million with an improved margin of 39%.

On a consolidated basis, HKT's total revenue, excluding Mobile product sales, for the year ended 31 December 2023 increased by 3% to HK\$31,370 million, while total revenue increased by 1% to HK\$34,330 million.

Operating costs improved by 12% as a result of the Group's continued focus on operating efficiency and cost optimisation initiatives across each of the business lines including the deployment of AI applications, which lifted total EBITDA for the year by 3% to HK\$13,400 million with margin improving from 38% to 39%.

Profit attributable to holders of share stapled units of the HKT Trust and HKT ("Share Stapled Units") was HK\$4,991 million for the year, an increase of 2% over the previous year.

Basic earnings per Share Stapled Unit was 65.89 HK cents.

Adjusted funds flow for the year ended 31 December 2023 rose to HK\$5,798 million, an increase of 3% over the previous year. Annual adjusted funds flow per Share Stapled Unit was 76.49 HK cents.

The board of directors of the Trustee-Manager has recommended the payment of a final distribution of 44.44 HK cents per Share Stapled Unit for the year ended 31 December 2023. This brings the 2023 full-year distribution to 76.49 HK cents per Share Stapled Unit (comprising 32.05 HK cents as interim distribution and 44.44 HK cents as final distribution) representing the full payout of the annual adjusted funds flow per Share Stapled Unit.

OUTLOOK

During 2023, we strengthened our capabilities through the adoption of cutting-edge technologies and the refinement of our strategies, all aimed at providing enhanced services to our customers. This strong foundation will enable us to implement state-of-the-art tools such as generative AI ("GenAI") in 2024, resulting in improved efficiency, further cost savings and more impactful growth.

With interest rates forecast to temper later in the year, HKT is well positioned to explore emerging gateways for its diverse portfolio. As we navigate the unfolding economic landscape with caution, we look forward to further innovating and enriching our services and contributing towards the sustainable future of our community.

FINANCIAL REVIEW BY SEGMENT

For the year ended 31 December HK\$ million		2022			2023		Better/ (Worse)	
ттф пішоп	H1	H2	Full Year	H1	H2	Full Year	y-0-y	
Revenue								
TSS	11,596	12,376	23,972	11,685	12,485	24,170	1%	
– Local TSS Services	7,968	8,535	16,503	8,159	8,714	16,873	2%	
- International Telecommunications Services	3,628	3,841	7,469	3,526	3,771	7,297	(2)%	
Mobile	4,936	6,630	11,566	4,968	6,340	11,308	(2)%	
- Mobile Services	3,647	4,295	7,942	3,815	4,533	8,348	5%	
 Mobile Product Sales 	1,289	2,335	3,624	1,153	1,807	2,960	(18)%	
Other Businesses	567	314	881	596	286	882	_	
Eliminations	(942)	(1,352)	(2,294)	(849)	(1,181)	(2,030)	12%	
Total revenue	16,157	17,968	34,125	16,400	17,930	34,330	1%	
Total revenue (excluding								
Mobile Product Sales)	14,868	15,633	30,501	15,247	16,123	31,370	3%	
Cost of sales	(8,134)	(8,960)	(17,094)	(8,279)	(9,175)	(17,454)	(2)%	
Operating costs before depreciation,								
amortisation, and losses on								
disposal of property, plant and								
equipment and right-of-use assets, net	(2,189)	(1,778)	(3,967)	(2,112)	(1,364)	(3,476)	12%	
EBITDA ¹								
TSS	4,104	5,036	9,140	4,219	5,152	9,371	3%	
Mobile	2,122	2,766	4,888	2,194	2,866	5,060	4%	
– Mobile Services	2,107	2,705	4,812	2,194	2,863	5,057	5%	
- Mobile Product Sales	15	61	76	· _	3	3	(96)%	
Other Businesses	(392)	(572)	(964)	(404)	(627)	(1,031)	(7)%	
Total EBITDA ¹	5,834	7,230	13,064	6,009	7,391	13,400	3%	
TSS EBITDA ¹ Margin	35%	41%	38%	36%	41%	39%		
Mobile EBITDA ¹ Margin	43%	42%	42%	44%	45%	45%		
– Mobile Services EBITDA¹ Margin	58%	63%	61%	58%	63%	61%		
Total EBITDA ¹ Margin	36%	40%	38%	37%	41%	39%		
Total EBITDA ¹ Margin								
(excluding Mobile Product Sales)	39%	46%	43%	39%	46%	43%		
Depreciation and amortisation	(2,825)	(2,982)	(5,807)	(2,700)	(2,952)	(5,652)	3%	
Losses on disposal of property,	•			•	,	, ,		
plant and equipment and								
right-of-use assets, net	_	(3)	(3)	_	(2)	(2)	33%	
Other gains/(losses), net	3	(11)	(8)	9	1	10	NA	
Finance costs, net	(627)	(962)	(1,589)	(925)	(1,209)	(2,134)	(34)%	
Share of results of associates and		,	. //		. ,	- //	,- ,,-	
joint ventures	(38)	(59)	(97)	(60)	(54)	(114)	(18)%	
Profit before income tax	2,347	3,213	5,560	2,333	3,175	5,508	(1)%	
Profit before income tax	2,347	3,213	5,560	2,333	3,175	5,508	(1	

ADJUSTED FUNDS FLOW³

For the year ended 31 December HK\$ million	2022			2023			Better/ (Worse)
	H1	H2	Full Year	Н1	H2	Full Year	y-0-y
Total EBITDA ¹	5,834	7,230	13,064	6,009	7,391	13,400	3%
Less cash outflows in respect of capital expenditures, customer acquisition costs and licence fees ² , and changes in working capital:							
Capital expenditures	(1,140)	(1,113)	(2,253)	(1,078)	(1,060)	(2,138)	5%
Customer acquisition costs and licence fees Fulfilment costs Right-of-use assets Changes in working capital	(595) (309) (687) (298)	(970) (258) (702) (379)	(1,565) (567) (1,389) (677)	(794) (270) (686) 192	(937) (383) (744) 23	(1,731) (653) (1,430) 215	(11)% (15)% (3)% NA
Adjusted funds flow ³ before tax paid							
and net finance costs paid	2,805	3,808	6,613	3,373	4,290	7,663	16%
Adjusted for: Net finance costs paid	(353)	(528)	(881)	(693)	(865)	(1,558)	(77)%
Tax payment	(75)	(9)	(84)	(251)	(56)	(307)	(265)%
Adjusted funds flow ³	2,377	3,271	5,648	2,429	3,369	5,798	3%
Annual adjusted funds flow per Share Stapled Unit (HK cents) ⁴			74.51			76.49	

KEY OPERATING DRIVERS⁵

	2022		2023		Better/ (Worse)	
	H1	H2	H1	H2	у-о-у	
Exchange lines in service ('000)	2,405	2,343	2,283	2,227	(5)%	
Business lines ('000)	1,186	1,176	1,160	1,148	(2)%	
Residential lines ('000)	1,219	1,167	1,123	1,079	(8)%	
Total broadband access lines ('000) (Consumer, business and wholesale)	1,640	1,640	1,642	1,647	0.4%	
Retail consumer broadband access lines ('000)	1,464	1,465	1,468	1,471	0.4%	
Retail business broadband access lines ('000)	163	162	162	164	1%	
Mobile subscribers ('000)	4,817	4,787	4,656	4,764	_	
Post-paid subscribers ('000)	3,305	3,323	3,383	3,428	3%	
Prepaid subscribers ('000)	1,512	1,464	1,273	1,336	(9)%	
Pay TV installed base ('000)	1,378	1,398	1,428	1,429	2%	
The Club members ('000)	3,630	3,707	3,778	3,847	4%	
Tap & Go accounts in use ('000)	3,522	3,634	3,711	3,772	4%	

MANAGEMENT'S DISCUSSION AND ANALYSIS (CONTINUED)

- Note 1 EBITDA represents earnings before interest income, finance costs, income tax, depreciation and amortisation, gains/losses on disposal of property, plant and equipment, interests in leasehold land, right-of-use assets and intangible assets, net other gains/losses, losses on property, plant and equipment, restructuring costs, impairment losses on goodwill, tangible and intangible assets and interests in associates and joint ventures, and the Group's share of results of associates and joint ventures. While EBITDA is commonly used in the telecommunications industry worldwide as an indicator of operating performance, leverage and liquidity, it is not presented as a measure of operating performance in accordance with the Hong Kong Financial Reporting Standards ("HKFRSs") and should not be considered as representing net cash flows from operating activities. The computation of the Group's EBITDA may not be comparable to similarly titled measures of other companies.
- Note 2 Group capital expenditures represent additions to property, plant and equipment and interests in leasehold land. Fulfilment costs and right-of-use assets are considered as part of customer acquisition costs and capital expenditures, respectively, for the purpose of adjusted funds flow calculation.
- Adjusted funds flow is defined as EBITDA less capital expenditures, customer acquisition costs and licence fees paid, taxes paid, finance costs and interest expense paid, and adjusted for interest income received and changes in working capital. It is not presented as a measure of leverage or liquidity in accordance with HKFRSs and should not be considered as representing net cash flows or any other similar measures derived in accordance with HKFRSs, or an alternative to cash flow from operations or a measure of liquidity. The Group's adjusted funds flow is computed in accordance with the above definition using financial information derived from the Group's audited consolidated financial statements. The adjusted funds flow may be used for debt repayment.
- Note 4 Annual adjusted funds flow per Share Stapled Unit is calculated by dividing the adjusted funds flow for the year by the number of Share Stapled Units in issue as at the respective year end.
- Note 5 Figures are stated as at the period end.
- Note 6 Gross debt refers to the principal amount of short-term borrowings and long-term borrowings.

Telecommunications Services

For the year ended 31 December HK\$ million		2022 2023		2023		Better/ (Worse)	
	H1	H2	Full Year	Н1	H2	Full Year	у-о-у
TSS Revenue							
Local TSS Services	7,968	8,535	16,503	8,159	8,714	16,873	2%
International Telecommunications Services	3,628	3,841	7,469	3,526	3,771	7,297	(2)%
Total TSS Revenue	11,596	12,376	23,972	11,685	12,485	24,170	1%
Cost of sales	(6,302)	(6,356)	(12,658)	(6,306)	(6,516)	(12,822)	(1)%
Operating costs before depreciation and amortisation	(1,190)	(984)	(2,174)	(1,160)	(817)	(1,977)	9%
Total TSS EBITDA ¹	4,104	5,036	9,140	4,219	5,152	9,371	3%
TSS EBITDA ¹ margin	35%	41%	38%	36%	41%	39%	

Local TSS Services revenue grew by 2% to HK\$16,873 million for the year ended 31 December 2023, underpinned by an increase of 6% in Local Data Services revenue to HK\$12,822 million. Local Data Services represents the largest component of the Local TSS Services segment comprising 76% of revenue. Pay TV Services generated a revenue of HK\$2,365 million while Local Telephony Services revenue was HK\$2,229 million. During the year, the International Telecommunications Services business experienced a lower revenue of HK\$7,297 million. As a result, total TSS revenue rose by 1% to HK\$24,170 million.

Local Data Services. Comprising broadband revenue and local data revenue, Local Data Services revenue rose by 6% to HK\$12,822 million for the year ended 31 December 2023.

The broadband business recorded revenue growth for the 16th consecutive year, with revenue increasing by 2% as demand for our high-speed, reliable fibre services from individuals, households and enterprises continued during the year. Our FTTH connections reached over 1 million, which represented a net increase of 38,000 or 4% growth from a year earlier and now represents 68% of our consumer broadband base of 1.471 million as at the end of December 2023.

To further consolidate our market leadership, we began offering symmetric 2.5/5/10Gbps services in May 2023. The response from consumers has been positive with the 2.5Gbps service registering an encouraging growth in the number of connections with a plan fee uplift of HK\$98. Deploying the latest XGSPON technology, our FTTH service enables upgrades from 2.5Gbps onwards without the need for further on-site visits, thus enhancing customer experience as well as improving operational efficiency and can support multiple home users via the latest Wi-Fi 7 routers. This upgraded service currently covers over 50,000 buildings and 2.4 million households in Hong Kong, representing 80% coverage of our entire FTTH network.

On the enterprise side, local data revenue achieved an impressive growth of 10%, reflecting the accelerating demand for our unique integrated fixed-mobile solutions that include smart city and digital transformation solutions incorporating GenAl, Internet of Things ("IoT") and cybersecurity applications.

Telecommunications Services (CONTINUED)

A key differentiator for our HKT Enterprise Solutions is the deep industry expertise of the team which enables them to deliver highly customised solutions for enterprise customers across different verticals. For example, we have developed a portfolio of solutions for the healthcare sector in Hong Kong which led us to successfully win contracts from 16 public and private hospitals across the city to upgrade their communications and IT infrastructure as well as deploy healthcare related applications. With our extensive experience, we have also driven various smart city development projects with digital solutions to enhance overall productivity and operations, including smart building and campus solutions for the construction sector and connected audio-visual solutions for the exhibition, aviation and hospitality sectors.

In mainland China, our enterprise business registered significant growth with revenue expanding by 32%. Leveraging HKT's know-how, reputation for high quality services and international network coverage, HKT Enterprise Solutions partners with Hong Kong and global enterprises entering the mainland market and Chinese companies branching out regionally by offering a comprehensive digital solution to support their expansion needs.

Pay TV Services. Pay TV Services revenue was HK\$2,365 million for the year ended 31 December 2023 versus HK\$2,499 million a year earlier. The softer revenue was primarily due to the impact from the exclusive broadcast of the FIFA World Cup in 2022 and lower advertising revenue in 2023 as advertising spending, particularly for TV, was impacted by the weaker than expected economic recovery. Nevertheless, the Now TV business continued to grow its installed base to 1.429 million, an increase of 2% versus 1.398 million a year earlier.

To compete with the wide range of video streaming services now available, Now TV has focused its content proposition and reinforced its status as the Home of Sports by securing major sports programmes such as the UEFA European Football Championship™ 2024 as well as the return of NBA games for three seasons, on top of fan favourites including the English Premier League, La Liga, Formula 1® and Wimbledon. Now TV also broadcast several "M" Mark sporting events including the ATP and WTA tennis tournaments in Hong Kong. To tailor to the taste of all family members, Now TV has recently introduced the Now Signature Pack, encompassing the latest Chinese, Asian and Hollywood blockbuster movies, hit drama series, award-winning variety entertainment as well as live sports and kids' content with 16,000 hours of on-demand programmes available.

To further enhance the user experience and better tap our mobile customer base, Now TV recently began offering a video streaming service to facilitate instant access to its top class and comprehensive linear channels and ever-expanding video-on-demand content. The new video streaming service is compatible with all smart devices including handsets, tablets and TVs allowing customers to subscribe immediately with instant activation. This will enhance the upsell to our 1010 and csl mobile customers leading to increased customer spend and stickiness.

Local Telephony Services. Local Telephony Services revenue registered a decline of 11% to HK\$2,229 million for the year ended 31 December 2023 versus HK\$2,518 million a year earlier. This reflected the continued trend of mobile and broadband substitution, lingering effect of emigration and weakness in the SME segment. As such, the total number of fixed lines in service at the end of December 2023 dropped to 2.227 million from 2.343 million a year earlier.

International Telecommunications Services. International Telecommunications Services revenue was HK\$7,297 million for the year ended 31 December 2023 versus HK\$7,469 million a year earlier. The lower revenue primarily stemmed from the wholesale voice business which carries thin margin as well as the one-off cable revenues recorded in the prior year. In response to the growing demand for cloud connectivity services and investment opportunities in new subsea cable builds, the International business established a strategic partnership with Infratil Limited, a New Zealand infrastructure investment fund, to accelerate the growth of the Console Connect business. Closing of the transaction is pending subject to various regulatory approvals.

The TSS business registered an increase of 3% in EBITDA to HK\$9,371 million, which was fuelled by further operating efficiencies and an ongoing focus on cost initiatives during the year, resulting in an improved EBITDA margin of 39%.

Mobile

For the year ended 31 December HK\$ million		2022			2023		
	H1	H2	Full Year	Н1	H2	Full Year	у-о-у
Mobile Revenue							
Mobile Services	3,647	4,295	7,942	3,815	4,533	8,348	5%
Mobile Product Sales	1,289	2,335	3,624	1,153	1,807	2,960	(18)%
Total Mobile Revenue	4,936	6,630	11,566	4,968	6,340	11,308	(2)%
Mobile EBITDA ¹							
Mobile Services	2,107	2,705	4,812	2,194	2,863	5,057	5%
Mobile Product Sales	15	61	76	_	3	3	(96)%
Total Mobile EBITDA ¹	2,122	2,766	4,888	2,194	2,866	5,060	4%
Mobile EBITDA ¹ margin	43%	42%	42%	44%	45%	45%	
Mobile Services EBITDA ¹ margin	58%	63%	61%	58%	63%	61%	

The Mobile business recorded accelerated growth in services revenue of 5% to HK\$8,348 million for the year ended 31 December 2023. The expansion in services revenue was spurred by the rapid recovery in roaming revenue, further momentum in 5G adoption and strong growth in our post-paid customer base, despite the intense market competition in the price-sensitive segment. As international travel fully resumed in 2023, the Mobile business experienced a surge in demand for data roaming services. This drove a rebound in consumer outbound roaming revenue in the second half of the year to 95% of pre-pandemic levels in 2019, although businessrelated travel witnessed a slower recovery. As such, total roaming revenue in 2023 soared by 176% year-on-year. Notably, the consumer outbound roaming revenue in December 2023 surpassed pre-pandemic levels, while the number of roamers almost doubled, boding well for the continued recovery in 2024.

Despite the market competition, the Mobile business reported a record net gain of 105,000 or 3% growth in the post-paid customer base to reach 3.428 million. Of note, our premium 1010 customer base expanded by 5% year-on-year. The 5G customer base further increased to 1.399 million at the end of December 2023, representing 41% of our total post-paid base and over half of our 1010 and csl customer base.

The post-paid exit average revenue per user ("ARPU") as at December 2023 rose by 2% to HK\$191 versus HK\$188 as at December 2022, benefitting from the roaming recovery and broader adoption of 5G services. The churn rate for post-paid customers remained steady at 0.8% during the year due to vigorous customer retention efforts including through The Club which helped to deepen customer engagement and loyalty.

To further enhance the customer experience, HKT recently launched 1010 HOME to integrate our service offering in mobile with broadband, entertainment and voice services to deliver a one-stop Smart Living solution for a premium customer experience.

Mobile product sales of HK\$2,960 million for the year ended 31 December 2023 was comparatively softer as consumers delayed the replacement of handsets due to weak overall sentiment and lack of new features to entice upgrades.

Mobile services EBITDA for the year rose by 5% to HK\$5,057 million with a margin of 61%, reflecting sustained efficiency gains from mobile network operations including improved cell site architecture enabling network design optimisation and the enhancement of 020 sales channels. Total Mobile EBITDA for the year increased by 4% to HK\$5,060 million from HK\$4,888 million a year earlier. The overall EBITDA margin improved to 45% from 42% a year earlier.

Other Businesses

Other Businesses primarily comprise other new businesses such as The Club's loyalty platform and HKT Financial Services, and corporate support functions. With a return to normal in e-commerce spending post COVID, revenue from Other Businesses was steady at HK\$882 million for the year ended 31 December 2023 versus HK\$881 million a year earlier.

The Club's membership base further expanded by 4% to 3.85 million in 2023 from 3.71 million a year earlier. During the year, The Club has deepened its market penetration and enhanced the customer experience by strengthening its ecosystem with a variety of new lifestyle products and services. In addition to shopping and travel services, The Club launched an online insurance platform, Club Care, in the fourth quarter of 2023, enriching its product offering and extending the health protection for our customers.

With the increased utilisation of mobile payment as well as its popularity amongst the youth market segment who are digital natives, Tap & Go's number of accounts rose to 3.77 million, an increase of 4% from 3.63 million a year earlier. Committed to harnessing fintech to expand payment possibilities, Tap & Go became one of the first FPS acquirers to offer Hong Kong-Thailand cross-border retail payment services in support of the Hong Kong Monetary Authority's FPS x PromptPay QR Payment scheme, enabling a hassle-free retail payment experience for Tap & Go users at over 8 million merchants in Thailand, while Hong Kong merchants can accept PromptPay payments from Thai tourists via the FPS service.

Eliminations

Eliminations were HK\$2,030 million for the year ended 31 December 2023 versus HK\$2,294 million a year earlier, reflecting the collaboration across HKT's business segments.

Cost of Sales

Cost of sales for the year ended 31 December 2023 increased by 2% to HK\$17,454 million, which was in line with the revenue growth during the year.

General and Administrative Expenses

For the year ended 31 December 2023, operating costs before depreciation, amortisation, and losses on disposal of property, plant and equipment and right-of-use assets, net ("operating costs") improved by 12% to HK\$3,476 million, reflecting the Group's continued focus on operating efficiency and cost optimisation initiatives across each of the business lines, including workforce optimisation and digitalising business processes via the adoption of GenAI, consolidation of business operations and rationalisation of IT platforms. As such, overall operating costs-to-revenue ratio for the year further improved to 10.1% versus 11.6% a year earlier.

Depreciation and amortisation expenses decreased by 3% to HK\$5,652 million for the year ended 31 December 2023, as certain intangible assets in relation to the customer base were fully amortised in 2022.

As a result of the above, general and administrative expenses decreased by 7% to HK\$9,130 million for the year ended 31 December 2023 versus HK\$9,777 million a year earlier.

EBITDA¹

With the steady growth in the TSS and Mobile businesses and further operating efficiencies, total EBITDA increased by 3% to HK\$13,400 million for the year ended 31 December 2023 versus HK\$13,064 million a year earlier. The overall EBITDA margin improved to 39% in 2023 versus 38% a year earlier. Excluding Mobile product sales, the EBITDA margin was 43%.

Finance Costs, Net

Net finance costs for the year ended 31 December 2023 increased by 34% to HK\$2,134 million from HK\$1,589 million a year earlier, mainly due to the steep rise in HIBOR during the year. The average cost of debt was around 4% during the year, compared to 3% a year earlier, with the impact of higher HIBOR mitigated by our healthy mix of fixed and floating rate debt. With market consensus expecting lower interest rates later in 2024, we will continue to closely monitor our gearing levels and the fixed to floating ratio.

Income Tax

Income tax expense for the year ended 31 December 2023 was HK\$496 million, as compared to HK\$641 million a year earlier. The effective tax rate for the year was 9.0%, compared to 11.5% a year earlier. The decrease in the tax expense was primarily due to the reversal of income tax provisions made in the prior years.

Non-controlling Interests

Non-controlling interests of HK\$21 million (2022: HK\$18 million) comprised the net profits/losses attributable to the non-controlling shareholders of the Group's subsidiaries.

Profit Attributable to Holders of Share Stapled Units/ Shares of the Company

Profit attributable to holders of Share Stapled Units/shares of the Company for the year ended 31 December 2023 increased by 2% to HK\$4,991 million (2022: HK\$4,901 million).

LIQUIDITY AND CAPITAL RESOURCES

The Group actively and regularly reviews and manages its capital structure to maintain a balance between shareholder return and sound capital position. Adjustments are made, when necessary, to maintain an optimal capital structure in light of changes in economic conditions and to reduce the cost of capital.

HKT's gross debt⁶ was HK\$44,804 million as at 31 December 2023 (31 December 2022: HK\$44,179 million). Cash and short-term deposits totalled HK\$1,709 million as at 31 December 2023 (31 December 2022: HK\$2,113 million). HKT's gross debt⁶ to total assets was 40% as at 31 December 2023 (31 December 2022: 40%).

As at 31 December 2023, HKT had ample liquidity as evidenced by banking facilities totalling HK\$34,812 million, of which HK\$12,733 million remained undrawn.

CREDIT RATINGS OF HONG KONG TELECOMMUNICATIONS (HKT) LIMITED

As at 31 December 2023, Hong Kong Telecommunications (HKT) Limited, an indirect wholly-owned subsidiary of the Company, had investment grade ratings with Moody's Investors Service (Baa2) and S&P Global Ratings (BBB).

CAPITAL EXPENDITURE²

Capital expenditure including capitalised interest for the year ended 31 December 2023 was HK\$2,273 million (2022: HK\$2,346 million). Capital expenditure relative to revenue was 6.6% for the year ended 31 December 2023 (2022: 6.9%).

Capital expenditure for HKT's Mobile business declined during the year reflecting the completion of our territory-wide 5G coverage rollout in 2022, with investments focused on capacity upgrades and indoor coverage enhancement. TSS capital expenditure dropped slightly during the year, with the investments largely to support growing demand for our unique integrated fixed-mobile solutions including smart city solutions for enterprises.

HKT will continue to invest in building digital capabilities to support its existing businesses and enable its growth in new areas, and prudently invest in expanding its 5G network while taking into account the prevailing market conditions using assessment criteria including internal rate of return, net present value and payback period.

ADJUSTED FUNDS FLOW³

Adjusted funds flow ("AFF") increased by 3% to HK\$5,798 million for the year ended 31 December 2023 from HK\$5,648 million for the year ended 31 December 2022.

Notably, our operating AFF in 2023 increased by 16% driven by the 3% expansion in EBITDA, disciplined capex investments and continuous improvement in working capital management, partially offset by increases in customer acquisition costs and fulfilment costs to serve our growing base of consumer and enterprise customers. After accounting for higher net finance costs and tax payment, our total AFF increased by 3% during the year.

The amounts presented in adjusted funds flow calculation represent the respective cash flows to the Group during the year, which may be different from the related corresponding amounts recognised in the consolidated income statement due to various reasons such as non-cash items recognised in the consolidated income statement and timing difference between accounting recognition and actual cash flows.

HEDGING

Market risk arises from foreign currency and interest rate exposure related to investments and financing. As a matter of policy, HKT continues to manage the market risk directly relating to its operations and financing and does not undertake any speculative derivative trading activities. The Finance and Management Committee, a sub-committee of the Executive Committee of the board of directors of the Company, determines the appropriate risk management activities with the aim of prudently managing the market risk associated with transactions undertaken in the normal course of the Group's business. All treasury risk management activities are carried out in accordance with policies and guidelines approved by the Finance and Management Committee, which are reviewed on a regular basis.

More than three quarters of HKT's consolidated revenue and costs are denominated in Hong Kong dollars. For those operations with revenues denominated in foreign currencies, the related costs and expenses are usually denominated in the same foreign currencies and hence provide a natural hedge against each other. Therefore, the Group is not exposed to significant foreign currency fluctuation risk from operations.

A significant portion of HKT's financing is denominated in foreign currencies including United States dollars. Accordingly, HKT has entered into forward and swap contracts in order to manage its exposure to adverse fluctuations in foreign currency exchange rates and interest rates. These instruments are executed with creditworthy financial institutions. As at 31 December 2023, all forward and swap contracts were designated as cash flow hedges for the related financing of HKT.

As a result, the impacts of these operational and financial risks to HKT are considered not material.

CHARGE ON ASSETS

As at 31 December 2023, no assets of the Group (2022: nil) were pledged to secure loans and banking facilities of HKT.

CONTINGENT LIABILITIES

As at 31 December HK\$ million	2022	2023
Performance guarantees Others	1,053 6	1,027 2
	1,059	1,029

The Group is subject to certain corporate guarantee obligations to guarantee the performance of its subsidiaries in the normal course of their businesses. The amount of liabilities arising from such obligations, if any, cannot be ascertained but the directors are of the opinion that any resulting liability will not materially affect the financial position of the Group.

HUMAN RESOURCES

HKT had over 13,600 employees as at 31 December 2023 (2022: 14,900) located in 22 countries and cities. About 64% of these employees work in Hong Kong and the others are based mainly in mainland China, the United States, the United Kingdom and the Philippines. HKT has established performance-based bonus and incentive schemes designed to motivate and reward employees at all levels to achieve business performance targets. Payment of performance bonuses is generally based on achievement of revenue, EBITDA and free cash flow targets for HKT as a whole and for each of the individual business units and performance ratings of employees.

FINAL DIVIDEND/DISTRIBUTION

The board of directors of the Trustee-Manager has recommended the payment of a final distribution by the HKT Trust in respect of the Share Stapled Units, of 44.44 HK cents per Share Stapled Unit (after deduction of any operating expenses permissible under the trust deed dated 7 November 2011 constituting the HKT Trust (the "Trust Deed")), in respect of the year ended 31 December 2023 (and in order to enable the HKT Trust to pay that distribution, the board of directors of the Company has recommended the payment of a final dividend in respect of the ordinary shares in the Company held by the Trustee-Manager, of 44.44 HK cents per ordinary share, in respect of the same period), subject to the approval of unitholders of the HKT Trust and of shareholders of the Company at the forthcoming annual general meeting of unitholders of the HKT Trust and of shareholders of the Company to be held on a combined basis as a single meeting characterised as an annual general meeting of registered holders of Share Stapled Units ("AGM"). An interim distribution/dividend of 32.05 HK cents per Share Stapled Unit/ordinary share of the Company for the six months ended 30 June 2023 was paid to holders of Share Stapled Units/shareholders of the Company in September 2023.

The board of directors of the Trustee-Manager has confirmed, in accordance with the Trust Deed, that (i) the auditor of the Group has performed limited assurance procedures in accordance with Hong Kong Standard on Assurance Engagements 3000 (Revised) Assurance Engagements Other than Audits or Reviews of Historical Financial Information issued by the Hong Kong Institute of Certified Public Accountants to review and verify the Trustee-Manager's calculation of the above distribution entitlement per Share Stapled Unit and (ii) having made all reasonable enquiries, immediately after making the above distribution to the registered unitholders of the HKT Trust, the Trustee-Manager will be able to fulfil, from the Trust Property (as defined in the Trust Deed), the liabilities of the HKT Trust as they fall due.

FINANCIAL INFORMATION

61 Combined Report of the Directors of HKT Trust, HKT Limited, and HKT Management Limited

HKT Trust and HKT Limited

88	Independent Auditor's Report
94	Consolidated Income Statement
95	Consolidated Statement of Comprehensive Income
96	Consolidated Statement of Changes in Equity
98	Consolidated Statement of Financial Position
100	Consolidated Statement of Cash Flows
101	Notes to the Consolidated Financial Statements
190	Five Year Financial Summary
HKT Ma	nagement Limited
191	Independent Auditor's Report
193	Income Statement
194	Statement of Comprehensive Income
195	Statement of Financial Position
196	Statement of Changes in Equity
197	Statement of Cash Flows
198	Notes to the Financial Statements

COMBINED REPORT OF THE DIRECTORS

The board of directors of HKT Management Limited (in its capacity as the trustee-manager of the HKT Trust) (the "Trustee-Manager") (the "Trustee-Manager Board") and the board of directors of HKT Limited (the "Company" or "HKT") (the "Company Board") present their combined report together with the audited consolidated financial statements of (i) the HKT Trust and the Company and its subsidiaries (collectively the "Group") and (ii) the Company and its subsidiaries (collectively the "HKT Limited Group") (the consolidated financial statements of the Group and the HKT Limited Group are presented together and referred to as the "HKT Trust and HKT Limited consolidated financial statements") for the year ended 31 December 2023.

The Trustee-Manager Board also presents its audited financial statements for the year ended 31 December 2023, which are set out in the accompanying financial statements on pages 191 to 202.

PRINCIPAL ACTIVITIES

The HKT Trust, a trust constituted on 7 November 2011 under the laws of the Hong Kong Special Administrative Region ("Hong Kong") and managed by the Trustee-Manager, has been established as a fixed single investment trust, with its activities being limited to investing in the Company and anything necessary or desirable for or in connection with investing in the Company.

The principal activity of the Company is investment holding, and the principal activities of the HKT Limited Group are the provision of technology and telecommunications and related services including enterprise solutions, consumer mobile, total home solutions, healthtech services, media entertainment and other new businesses such as The Club's loyalty platform and HKT Financial Services. It operates primarily in Hong Kong, and also serves customers in mainland China and other parts of the world.

The principal activities of the Company's principal subsidiaries are set out in note 24 to the HKT Trust and HKT Limited consolidated financial statements.

An analysis of the Group's performance for the year by operating segment is set out in note 7 to the HKT Trust and HKT Limited consolidated financial statements.

The Trustee-Manager, an indirect wholly-owned subsidiary of PCCW Limited ("PCCW"), has a specific and limited role which is to administer the HKT Trust. The Trustee-Manager is not actively engaged in running the businesses managed by the HKT Limited Group. The Trustee-Manager itself does not beneficially own any subsidiary.

BUSINESS REVIEW

A fair review of the business of the Group during the year and particulars of important events affecting the Group that have occurred since the end of the financial year 2023 as well as a discussion on the Group's future business development are provided in the Statement from the Chairman, the Statement from the Group Managing Director and the Management's Discussion and Analysis on pages 4 to 5, pages 6 to 9 and pages 48 to 59 respectively. The above discussions form part of this report. In addition, this review has also identified a list of principal risks and uncertainties faced by the Group. For more details on the description of these principal risks and uncertainties, please refer to the Combined Corporate Governance Report on pages 19 to 47.

Discussions on the Group's sustainability policies and performance, relationships with its key stakeholders, and compliance with relevant laws and regulations which would have a significant impact on the Group are provided in the paragraphs below.

Sustainability Policies and Performance

As a responsible corporate citizen, HKT recognises the importance of good environmental, social and governance practices and performance. In this connection, HKT has in place a Corporate Social Responsibility Policy and other related policies and procedures. A Sustainability Committee sets forth and promulgates the Company's sustainability strategy and initiatives. An Environmental Advisory Group comprising group unit heads provides suggestions on our environmental targets. Encompassing electricity consumption, greenhouse gas emissions, general waste and water consumption, these targets are published in HKT's Environmental, Social and Governance Report 2023 (the "ESG Report"), which also includes environment-related key performance indicators.

In 2023, HKT continued to voluntarily disclose its carbon emissions data to the Environmental Protection Department's Carbon Footprint Repository for Listed Companies in Hong Kong.

Sustainability Policies and Performance (continued)

The Group incorporates environmentally friendly considerations into its sustainable business activities. Through an equal joint venture, Smart Charge (HK) Limited, with CLP Holdings Limited, HKT provides electric vehicle charging solutions to encourage electric mobility for a cleaner environment

In a bid to conserve resources in its daily operations, HKT and its subsidiaries (collectively the "HKT Limited Group") have invested in modernising air-conditioning systems and equipment at its exchange buildings to achieve better energy efficiency and reduce energy consumption. We have also participated in the electricity companies' Renewable Energy Feed-in Tariff (FiT) Scheme to help promote renewable energy use. As a signatory to the Charter on External Lighting scheme as well as the Energy Saving Charter of the Environment and Ecology Bureau, we have pledged to adopt energy-saving practices in our exchange buildings and offices. Solar power panels have been installed on the rooftops of four of our exchange buildings, with more additions underway.

The Group has also adopted paperless systems in HR, procurement, retail shops and customer service, implementing initiatives such as e-billing. For necessary printing, we use paper made from sustainable materials under the Programme for the Endorsement of Forest Certification (PEFC). We have replaced single-use materials such as plastic straws and cutlery in our canteens with eco-friendly alternatives.

We have well-established practices for recycling industrial batteries and scrap metals including copper, iron and steel. In accordance with the Producer Responsibility Scheme on Waste Electrical and Electronic Equipment (WPRS), removal services for regulated electrical equipment are provided to our customers. We were recognised as one of the Friends of EcoPark 2023 by the Environmental Protection Department for our contributions to waste recycling and recovery.

The Company actively participates in various external environmental working groups. HKT's parent company, PCCW, is a council member of the Business Environment Council. HKT has also joined Mastercard's Priceless Planet Coalition to support forest restoration.

As at 31 December 2023, we have committed over US\$3 billion in sustainability-linked loan facilities with financial institutions.

In 2023, HKT received multiple accolades for its commitment to sustainability. HKT was included in the S&P Global Sustainability Yearbook (China Edition) 2023. HKT is a Constituent of the MSCI World ESG Leaders Index, MSCI World ESG Screened Index, MSCI World ESG Enhanced Focus CTB Index, MSCI ACWI ESG Leaders Index and MSCI ACWI ESG Universal Index, with an AA rating in the MSCI ESG Rating since 2021, ranking in the top 43% of its global telecommunication services peers as at the end of December 2023.

We registered a win in the "Best in Reporting – Large Market Capitalisation" category and merit in "Best in ESG – Large Market Capitalisation" under the BDO ESG Awards. We were bestowed the titles of "ESG Leading Enterprise" and "Leading Social Initiative" under the fifth ESG Leading Enterprises campaign co-organised by *Bloomberg Businessweek/Chinese Edition* and Deloitte.

We received the Elite of Sustainability Performance Award at the Ming Pao ESG Award 2023 and a certificate of appreciation from *Hong Kong Economic Journal* under the ESG Achievement Programme 2023. We are proud to be named a Hong Kong Green Organisation by the Environmental Campaign Committee.

Relationships with Stakeholders

HKT is committed to operating in a sustainable manner while balancing the interests of our various stakeholders including our employees, customers, suppliers, business partners and the community.

We believe that human capital is a core organisational asset that powers our long-term success, and strive to provide a fair, inclusive and high-performing work culture for our global workforce with a diverse range of expertise and backgrounds. Our comprehensive employment policies protect employees' rights and benefits while offering competitive pay and career progression opportunities. We have in place a fair and effective performance appraisal system and incentive bonus schemes designed to cultivate a performance-driven culture.

Relationships with Stakeholders (continued)

Endeavouring to be an Employer of Choice, we have devised talent strategies geared towards enabling the best employee experience and sustaining a diverse and vibrant team. We have established robust succession pipelines as well as comprehensive training and leadership programmes to nurture the talent we need to fuel our business growth. We offer opportunities for employees to participate in projects which equip them with knowledge of state-of-the-art technology. In addition, our continual development initiatives help ensure that our staff's knowledge, skills and business acumen remain current with advances in technology. Committed to fostering young talent to drive our business forward, the Company offers fresh graduates opportunities to build a career in the fast-paced technology sector through a well-structured Graduate Development Programme.

HKT endeavours to promote work-life balance and maintain the health and well-being of our employees. We continued to provide healthcare benefits and services as well as organise talks and workshops on physical and mental well-being throughout the year.

To maintain high occupational health and safety standards across the Group, safety training is provided regularly to new and existing staff.

HKT believes direct and effective communication is essential to building a strong partnership between management and employees. We have established channels for employees to share feedback and suggestions with senior management and to understand company and business development. These include online and offline meetings and social media.

With a commitment to transforming customers' lifestyle through continuous innovation, HKT has extended service offerings beyond connectivity into a wide range of digital services such as fintech and healthtech. We have in place a customer loyalty and rewards programme, The Club, which offers a great variety of privileges to help retain customers while providing us with insights to personalise offerings to its members.

As a customer-focused service provider, we consider our customers one of our most important stakeholders. Our customer-related key performance indicators are set out in the Management's Discussion and Analysis of this annual report.

To ensure a high level of customer satisfaction, our customer service representatives can be reached via service hotlines, live webchat, online enquiry through the My HKT portal, and at retail shops and customer service centres. We conduct customer satisfaction surveys, customer transaction surveys, net promoter score surveys and mystery shopper programmes to evaluate our service quality and gain customer feedback.

In recognition of its outstanding customer service, the Group won over 80 awards throughout 2023 in different categories from the Hong Kong Customer Contact Association, Hong Kong Management Association, Hong Kong Retail Management Association, and Mystery Shopper Service Association, among others. HKT received over 22,000 customer compliments in 2023.

We adhere to the highest standards of cybersecurity practices in efforts to protect our customers' privacy and our business data. Our information security policies and guidelines reference industrial best practices including ISO 27001. The Group periodically reviews such guidelines to ensure their effectiveness.

The Group Information and Cybersecurity Council ("GICSC") oversees all cybersecurity-related initiatives, investments and ongoing maintenance pertaining to the protection of the Group's core infrastructure including networks, servers and endpoints. The GICSC reports directly to top management on any cybersecurity matters requiring escalation. Moreover, there is a dedicated team under the Group, known as the Group Information and Cybersecurity Office, responsible for reviewing the overall cybersecurity risk profile and monitoring suspicious traffic and activity to combat cyberattacks. The team constantly reviews the latest developments in cybersecurity to enhance our policies and investment in capabilities and technologies to be well-equipped for timely response in the case of any newly identified risk.

HKT is committed to upholding the highest ethical and professional standards when dealing with suppliers and contractors. The Group maintains relationship with over 5,000 suppliers globally. To meet the growing expectations from our stakeholders, HKT is increasingly making responsible sourcing an integral part of its procurement and supply chain management processes to manage the relevant risks.

Relationships with Stakeholders (continued)

To integrate sustainable practices throughout our supply chain, the Company has in place the Group Purchasing Policy and Principles, and a Supplier Code of Conduct to facilitate a common means whereby we can better communicate with our business partners regarding their compliance with local regulations governing labour, health and safety, and the environment. In order to closely and better monitor supplier performance, our buying units conduct performance reviews and supplier visits throughout the year targeting our major suppliers and contractors and communicate with any suppliers with unsatisfactory ratings for rectification or improvements.

Since 2018, we have attained the ISO 9001:2015 quality management system certification which enables us to continuously improve our procurement process and achieve the highest standards of business practices and service offering. As one of the founding members, HKT continues to be a member of the Sustainable Procurement Charter established by the Green Council.

Together with PCCW, HKT supports the Hong Kong community through a diverse range of initiatives nurturing the next generation, combating climate change and protecting biodiversity as well as serving the elderly and other groups. We have made monetary and in-kind contributions totalling over HK\$17 million and mobilised staff volunteers to support programmes for the needy and sponsor events to promote Hong Kong's development as an inclusive smart city.

We also sought to address the community's needs with longer-term, innovative programmes. We joined the Government's Strive and Rise Programme through corporate volunteering, hosting group activities and serving as a vice-chair of the Programme's Partners' Board. The Programme fosters collaboration between the Government, the business sector and the community to effectively connect education and employment through mentoring, helping to broaden the mentees' horizons with a view to encouraging upward mobility.

As a premier telecommunications service provider in Hong Kong, the Group provides hardware and communications services for charities and various community groups in need. We also strive to connect elderly people with technologies that promote active and smart ageing. Our one-stop HKT Elderly Hotline offers timely technical support for senior citizens aged 65 or above, helping with contracts and bills as well as service relocation. Special concessions for home phone, broadband and mobile services are available for eligible applicants from low-income families.

For more than 25 years, the Group has engaged staff volunteers, their family members and company retirees in a variety of volunteer services to build a better community. In appreciation of the commitment of our staff volunteers, HKT operates a Volunteer Appreciation Scheme offering volunteer leave days to employees participating in community services.

HKT was also awarded the 10 Years Plus Caring Company Logo by the Hong Kong Council of Social Service.

Compliance with the Applicable Laws and Regulations which have a Significant Impact on the Group

The Group and its activities are subject to requirements under various laws and regulations. These include, among others, the Telecommunications Ordinance (Cap. 106), the Broadcasting Ordinance (Cap. 562), the Trade Descriptions Ordinance (Cap. 362), the Competition Ordinance (Cap. 619), the Personal Data (Privacy) Ordinance (Cap. 486), the Payment Systems and Stored Value Facilities Ordinance (Cap. 584), the Employment Ordinance (Cap. 57), and the applicable regulations, guidelines, policies and licence terms issued or promulgated under or in connection with these statutes. In addition, the Listing Rules apply to the HKT Trust, HKT and the Trustee-Manager. The Company seeks to ensure compliance with these requirements through various measures such as internal controls and approval procedures, trainings and oversight of various business units with the designated resources at different levels of the Group. While these measures require considerable internal resources and result in additional operational cost, the Group highly values the importance of ensuring compliance with applicable legal and regulatory requirements.

Telecommunications Ordinance ("TO")

The Hong Kong Government's policies relating to liberalisation of the telecommunications industry have led to increased competition for the Group. Under the TO and the licences it holds under the TO, the Group has certain obligations and the Communications Authority ("CA") has certain powers to direct the Group to take specified actions (for example, to undertake and provide certain interconnection services and facilities) and to impose the terms and conditions of interconnection. It may also direct its licensees to co-operate and share any facilities owned by them in the public interest. Under the TO, licensees may be fined up to HK\$1 million for repeated breaches of the TO or any licence condition, regulation or direction issued under the TO, or a higher amount if allowed by the court. In extreme cases, the Government or the CA may cancel, withdraw or suspend licences.

Broadcasting Ordinance ("BO")

The Company, through its indirect subsidiary, PCCW Media Limited, holds a domestic pay television programme services licence. The media entertainment market in Hong Kong is highly competitive. Under the BO and the licences granted under the BO, licensees have various content and compliance obligations. Breaches of the BO, licence conditions, relevant directions, orders, determinations, regulations and/or codes issued by the CA may lead to fines (up to HK\$1 million for repeated breaches) or licence suspension or revocation in extreme cases.

Trade Descriptions Ordinance ("TDO")

The enforcement of the TDO is generally undertaken by the Customs and Excise Department, although the CA has concurrent jurisdiction as to telecommunications and broadcasting licensees. To ensure compliance with the TDO, the Group provides training for all employees involved in sales and marketing. In addition, all sales and marketing materials are reviewed to ensure compliance with the TDO. Under the TDO, misrepresentations as to the sale of goods or services, inappropriate sales practices and the omission of relevant information may be a criminal offence, with a fine of up to HK\$500,000 and imprisonment for 5 years. Liability may extend to the Group as well as relevant employees.

Competition Ordinance ("CO")

The CO came into effect in December 2015 and is generally consistent with other competition laws. The enforcement of the CO is generally undertaken by the Competition Commission ("CC"), although the CA has concurrent jurisdiction with the CC as to undertakings operating in the telecommunications and broadcasting sectors. To ensure compliance with the CO and various guidelines issued under the CO, the Group provides training for all staff involved in sales, marketing, bids, pricing, contracts, strategy formation, management etc. and reviews and monitors business practices continuously. Under the CO, serious anti-competitive conduct carries a maximum penalty of 10% of annual turnover obtained in Hong Kong (up to 3 years). Individuals may also be subject to pecuniary penalties and may be disqualified from being a director of a company.

Personal Data (Privacy) Ordinance ("PDPO")

The PDPO aims to protect data privacy rights by regulating the collection, retention and handling of personal data. Non-compliance with the data protection principles or any specific provisions in PDPO could lead to issuance of enforcement notice by the Privacy Commissioner or even constitute an offence punishable by fine and imprisonment. The Group maintains various internal policies and procedures as well as regular reviews, training and audits to ensure that personal data is properly handled and managed with due care and in accordance with the legal requirements. For effective communications with the regulator and also for complying with the requirement in General Data Protection Regulation, a Group Data Protection Officer has been appointed to monitor all Group activities in relation to data privacy compliance.

ENVIRONMENTAL, SOCIAL AND GOVERNANCE REPORT

A separate ESG report for 2023 will be published on the websites of the Company and Hong Kong Exchanges and Clearing Limited at the same time as the publication of this annual report in compliance with the ESG Reporting Guide as set out in Appendix C2 to the Listing Rules.

RESULTS, APPROPRIATIONS AND DISTRIBUTIONS

The results of the Group for the year ended 31 December 2023 are set out in the consolidated income statement of HKT Trust and of HKT Limited on page 94.

The results of the Trustee-Manager for the year ended 31 December 2023 are also set out in the income statement of HKT Management Limited on page 193.

An interim distribution/dividend of 32.05 HK cents per share stapled unit of HKT Trust and the Company (the "Share Stapled Unit")/ ordinary share of the Company for the six months ended 30 June 2023 was paid to holders of Share Stapled Units/shareholder of the Company in September 2023.

The Trustee-Manager Board has recommended the payment of a final distribution by the HKT Trust in respect of the Share Stapled Units, of 44.44 HK cents per Share Stapled Unit (after deduction of any operating expenses permissible under the Trust Deed (as defined below)), in respect of the year ended 31 December 2023 (and in order to enable the HKT Trust to pay that distribution, the Company Board has recommended the payment of a final dividend in respect of the ordinary shares in the Company held by the Trustee-Manager, of 44.44 HK cents per ordinary share, in respect of the same period), subject to the approval of unitholders of the HKT Trust and of shareholders of the Company at the forthcoming annual general meeting of unitholders of the HKT Trust and of shareholders of the Company to be held on a combined basis as a single meeting characterised as an annual general meeting of registered holders of Share Stapled Units ("AGM").

The Trustee-Manager Board does not recommend the payment of a final dividend for the year ended 31 December 2023 to CAS Holding No. 1 Limited, the sole member of the Trustee-Manager.

FINANCIAL SUMMARY

A summary of the consolidated results and of the assets and liabilities of the Group for the last five financial years is set out on page 190.

FIXED ASSETS

Details of movements in the Group's property, plant and equipment, and interests in leasehold land during the year are set out in notes 15 and 17 respectively to the HKT Trust and HKT Limited consolidated financial statements.

BORROWINGS

Particulars of the Group's borrowings are set out in note 27 to the HKT Trust and HKT Limited consolidated financial statements.

SHARE STAPLED UNITS/SHARES ISSUED

There were no new Share Stapled Units/shares of the Company issued during the year ended 31 December 2023. Details of the share capital of the Company for the year ended 31 December 2023 are set out in note 30 to the HKT Trust and HKT Limited consolidated financial statements.

There were no new shares of the Trustee-Manager issued during the year ended 31 December 2023. Details of the share capital of the Trustee-Manager for the year ended 31 December 2023 are set out in note 7 to the financial statements of HKT Management Limited.

RESERVES

Details of movements in reserves of the Company and the Group during the year are set out in notes 30 and 31 respectively to the HKT Trust and HKT Limited consolidated financial statements.

The statement of changes in equity of HKT Management Limited during the year is set out on page 196.

MAJOR CUSTOMERS AND SUPPLIERS

For the year ended 31 December 2023, less than 30% of the Group's revenue from sales of goods or rendering of services was attributable to the Group's five largest customers, and less than 30% of the Group's purchases were attributable to the Group's five largest suppliers.

DIRECTORS

The directors of the Company (the "Company Directors") and the directors of the Trustee-Manager (the "Trustee-Manager Directors") (the Company Directors and the Trustee-Manager Directors collectively referred to as the "Directors") who held office during the year and up to the date of this report are:

Executive Directors

Li Tzar Kai, Richard (Executive Chairman) Hui Hon Hing, Susanna (Group Managing Director)

Non-Executive Directors

Peter Anthony Allen Chung Cho Yee, Mico Tang Yongbo Wang Fang

(appointed with effect from 2 August 2023)

Independent Non-Executive Directors

Chang Hsin Kang Sunil Varma Aman Mehta Frances Waikwun Wong Charlene Dawes

(appointed with effect from 22 February 2024)

Under the trust deed dated 7 November 2011 constituting the HKT Trust entered into between the Trustee-Manager and the Company (as supplemented, amended or substituted from time to time) (the "Trust Deed"), the Trustee-Manager Directors must be the same individuals who serve as the Company Directors. Accordingly, the retirement by rotation provisions are also applicable, indirectly, in relation to the Trustee-Manager Directors.

In accordance with the Company's articles of association (as amended and restated from time to time) and the Trust Deed, Tang Yongbo, Chang Hsin Kang, Sunil Varma, Frances Waikwun Wong and Charlene Dawes shall retire from office of both the Company and the Trustee-Manager at the forthcoming AGM and, being eligible, offer themselves for re-election.

INDEPENDENT NON-EXECUTIVE DIRECTORS

The Trustee-Manager and the Company together have received from each of their independent non-executive Directors a confirmation of his/her independence pursuant to Rule 3.13 of the Listing Rules and consider that all five independent non-executive Directors as at the date of this report, namely, Chang Hsin Kang, Sunil Varma, Aman Mehta, Frances Waikwun Wong and Charlene Dawes are independent having regard to the independence guidelines set out in Rule 3.13 of the Listing Rules.

With respect to Aman Mehta, on 15 February 2013, Pacific Century Regional Developments Limited ("PCRD", a substantial shareholder of PCCW) announced the execution of a term sheet between PCRD Services Pte Ltd ("PCRD Services", a wholly-owned subsidiary of PCRD) and, amongst the others, KSH Distriparks Private Limited ("KSH Distriparks"), Pasha Ventures Private Limited ("Pasha Ventures"), Aman Mehta (an independent non-executive Director) and Akash Mehta (the adult son of Aman Mehta) (together, the "Mehta Family") and Sky Advance Associates Limited ("Sky Advance", a company controlled by Akash Mehta) in relation to a proposed restructuring (the "Restructuring") of their respective interests in Pasha Ventures and KSH Distriparks by way of a scheme of amalgamation. As of 11 March 2012, PCRD Services, Aman Mehta and Akash Mehta held 74%, 21% and 5% of the paid up issued equity capital of Pasha Ventures respectively. KSH Distriparks is an Indian private limited logistics company with an inland container depot located in Pune, India and owned at that time as to 25.94% and 5.19% respectively by PCRD Services and Sky Advance. As a result of the Restructuring, Pasha Ventures was amalgamated with KSH Distriparks and Pasha Ventures ceased to be a subsidiary of PCRD and was dissolved in June 2013. Accordingly, the shareholdings of PCRD Services, Sky Advance and the Mehta Family in KSH Distriparks were approximately 49.87%, 2.61% and 12.94% respectively. Pursuant to a scheme of demerger filed with, and sanctioned by, the High Court at Bombay, KSH Infra Private Limited ("KSH Infra"), a wholly-owned subsidiary of KSH Distriparks was demerged from KSH Distriparks with effect from 31 January 2016 (the "Demerger") with KSH Infra shareholders holding the same percentage shareholdings in the share capital of KSH Infra as those percentage shareholdings in KSH Distriparks at the time of the Demerger. Interests held by PCRD Services, Sky Advance and the Mehta Family in KSH Infra were disposed of in January 2019. In 2020, Sky Advance disposed of its 2.61% stake in KSH Distriparks. As at 31 December 2023, PCRD Services and the Mehta Family's shareholdings in KSH Distriparks were approximately 49.87% and 8.23% respectively. Aman Mehta is a passive investor in KSH Distriparks and does not hold any directorship in KSH Distriparks. Save as disclosed above, Aman Mehta is not in any way connected to PCRD, PCRD Services, PCCW, the Company or the Trustee-Manager.

Notwithstanding Aman Mehta's investment in KSH Distriparks, the Company and the Trustee-Manager are of the view that Aman Mehta's continued independence in accordance with the terms of the independence guidelines set out in Rule 3.13 of the Listing Rules is not affected by this investment for the following reasons: (i) Aman Mehta's investment in KSH Distriparks is a purely passive personal investment; he does not hold any directorship in KSH Distriparks nor has he any involvement or participation in the daily operations and management of KSH Distriparks; (ii) the businesses of KSH Distriparks do not overlap or conflict with the businesses of the Company; and (iii) save as disclosed above, neither Aman Mehta nor Akash Mehta hold any interest, direct or indirect in PCRD and/or its subsidiaries.

DIRECTORS' SERVICE CONTRACTS

No Director proposed for re-election at the forthcoming AGM has an unexpired service contract with the HKT Limited Group which is not determinable by the HKT Limited Group within one year without payment of compensation (other than statutory compensation).

DIRECTORS' AND CHIEF EXECUTIVES' INTERESTS AND SHORT POSITIONS IN THE SHARE STAPLED UNITS AND UNDERLYING SHARE STAPLED UNITS, AND THE SHARES, UNDERLYING SHARES AND DEBENTURES OF THE COMPANY AND ITS ASSOCIATED CORPORATIONS

As at 31 December 2023, the Directors, the chief executives of the Company and the Trustee-Manager (collectively referred to as the "Chief Executives") and their respective close associates had the following interests or short positions in the Share Stapled Units and underlying Share Stapled Units, and the shares, underlying shares and debentures of the Company and its associated corporations (within the meaning of Part XV of the Securities and Futures Ordinance (Cap. 571) (the "SFO")) as recorded in the register(s) required to be kept under Section 352 of the SFO or as otherwise notified to the Company, the Trustee-Manager and The Stock Exchange of Hong Kong Limited (the "Stock Exchange") pursuant to the Model Code for Securities Transactions by Directors of Listed Issuers (the "Model Code") set out in Appendix C3 to the Listing Rules:

1. Interests in HKT Trust and HKT Limited

The table below sets out the aggregate long positions in the Share Stapled Units held by the Directors and the Chief Executives:

Name of Director/Chief Executive	Personal interests	Number of Share Corporate interests	e Stapled Units held Other interests	Total	Approximate percentage of the total number of Share Stapled Units in issue
Name of Birector/offici Executive		Interests	micresis		Offito III 10000
Li Tzar Kai, Richard	_	67,655,964 (Note 1(a))	152,802,281 (Note 1(b))	220,458,245	2.91%
Hui Hon Hing, Susanna	4,892,306	_	1,264,415 (Note 2)	6,156,721	0.08%
Peter Anthony Allen (Note 3)	21,530	-	17,119 (Note 4)	38,649	0.001%

Each Share Stapled Unit confers an interest in:

- (a) one voting ordinary share of HK\$0.0005 in the Company; and
- (b) one voting preference share of HK\$0.0005 in the Company,

for the purposes of Part XV of the SFO, in addition to an interest in one unit in the HKT Trust.

Under the Trust Deed and the Company's articles of association (as amended and restated from time to time), the number of ordinary shares and preference shares of the Company in issue must be the same at all times and must also, in each case, be equal to the number of units of the HKT Trust in issue; and each of them is equal to the number of Share Stapled Units in issue.

DIRECTORS' AND CHIEF EXECUTIVES' INTERESTS AND SHORT POSITIONS IN THE SHARE STAPLED UNITS AND UNDERLYING SHARE STAPLED UNITS, AND THE SHARES, UNDERLYING SHARES AND DEBENTURES OF THE COMPANY AND ITS ASSOCIATED CORPORATIONS (CONTINUED)

1. Interests in HKT Trust and HKT Limited (continued) Notes:

- (a) Of these Share Stapled Units, Pacific Century Diversified Limited ("PCD"), a wholly-owned subsidiary of Chiltonlink Limited ("Chiltonlink"), held 20,227,614 Share Stapled Units, Eisner Investments Limited ("Eisner") held 46,020,000 Share Stapled Units and Hopestar Holdings Limited ("Hopestar") held 1,408,350 Share Stapled Units. Li Tzar Kai, Richard owned 100% of the issued share capital of Chiltonlink, Eisner and Hopestar.
 - (b) These interests represented:
 - (i) a deemed interest in 130,511,730 Share Stapled Units held by Pacific Century Group Holdings Limited ("PCGH"). Li Tzar Kai, Richard was the founder of certain trusts which held 100% interests in PCGH. Accordingly, Li Tzar Kai, Richard was deemed, under the SFO, to have an interest in the 130,511,730 Share Stapled Units held by PCGH; and
 - (ii) a deemed interest in 22,290,551 Share Stapled Units held by PCRD, a company in which PCGH had, through itself and certain wholly-owned subsidiaries being Anglang Investments Limited, Pacific Century Group (Cayman Islands) Limited, Pacific Century International Limited and Borsington Limited, an aggregate of 88.67% interest. Li Tzar Kai, Richard was the founder of certain trusts which held 100% interests in PCGH. Accordingly, Li Tzar Kai, Richard was deemed, under the SFO, to have an interest in the 22,290,551 Share Stapled Units held by PCRD. Li Tzar Kai, Richard was also deemed to be interested in 1.06% of the issued share capital of PCRD through Hopestar.
- These interests represented awards made to Hui Hon Hing, Susanna, which were subject to certain vesting conditions pursuant to the relevant award schemes
 of the Company and PCCW, namely the HKT Share Stapled Units Purchase Scheme and the PCCW Purchase Scheme. Details of the HKT Share Stapled Units
 Purchase Scheme are set out in the section below headed "Share Stapled Unit Schemes". For details of the PCCW Purchase Scheme, please see the
 2023 annual report of PCCW Limited.
- 3. As disclosed in the previous annual and interim reports of HKT Trust and HKT Limited, a private company owned by Li Tzar Kai, Richard ("Private Co") provided an interest-free loan facility not exceeding the amount of \$\$25,000,000 (equivalent to approximately HK\$148,000,000*) to Peter A. Allen at his request and for personal reasons. In 2020, the parties agreed to amend the terms of this loan facility to increase the principal amount of the loan by \$\$23,000,000 (equivalent to approximately HK\$136,000,000*) to a total amount of not more than \$\$48,000,000 (equivalent to approximately HK\$284,000,000*). The loan is repayable upon written request by Private Co giving six months' prior notice. As of 31 December 2023, the loan had been fully repaid. This private arrangement is not connected with and does not conflict with Peter A. Allen's duties at HKT Trust and HKT Limited.
 - * Hong Kong dollar figures are for reference only based on prevailing exchange rates
- 4. These interests represented awards made to Peter A. Allen, which were subject to certain vesting conditions pursuant to an award scheme of PCCW, namely the PCCW Purchase Scheme. For details of the PCCW Purchase Scheme, please see the 2023 annual report of PCCW Limited.

2. Interests in the Associated Corporation of the Company

PCCW (the holding company of the HKT Trust and the Company)

The table below sets out the aggregate long positions in the shares of PCCW held by the Directors and the Chief Executives:

	Number of ordinary shares of PCCW held				Approximate percentage of the total number of
	Personal	Corporate	Other		shares of
Name of Director/Chief Executive	interests	interests	interests	Total	PCCW in issue
Li Tzar Kai, Richard	_	535,291,134 (Note 1(a))	1,928,842,224 (Note 1(b))	2,464,133,358	31.84%
Hui Hon Hing, Susanna	9,852,645	-	3,232,583 (Note 2)	13,085,228	0.17%
Peter Anthony Allen	246,596	-	44,757 (Note 2)	291,353	0.004%

DIRECTORS' AND CHIEF EXECUTIVES' INTERESTS AND SHORT POSITIONS IN THE SHARE STAPLED UNITS AND UNDERLYING SHARE STAPLED UNITS, AND THE SHARES, UNDERLYING SHARES AND DEBENTURES OF THE COMPANY AND ITS ASSOCIATED CORPORATIONS (CONTINUED)

2. Interests in the Associated Corporation of the Company (continued)

PCCW (the holding company of the HKT Trust and the Company) (continued)

Nates:

- 1. (a) Of these shares of PCCW, PCD held 342,475,956 shares, Eisner held 38,222,413 shares, and Trade Champion Limited, a wholly-owned subsidiary of Excel Global Holdings Limited ("Excel Global"), held 154,592,765 shares. Li Tzar Kai, Richard owned 100% of the issued share capital of Excel Global.
 - (b) These interests represented:
 - (i) a deemed interest in 175,312,270 shares of PCCW held by PCGH. Li Tzar Kai, Richard was deemed, under the SFO, to have an interest in the 175,312,270 shares of PCCW held by PCGH; and
 - (ii) a deemed interest in 1,753,529,954 shares of PCCW held by PCRD. Li Tzar Kai, Richard was deemed, under the SFO, to have an interest in the 1,753,529,954 shares of PCCW held by PCRD.
- 2. These interests represented awards made to these Directors, which were subject to certain vesting conditions pursuant to an award scheme of PCCW, namely the PCCW Purchase Scheme. For details of the PCCW Purchase Scheme, please see the 2023 annual report of PCCW Limited.

Save as disclosed in the foregoing, as at 31 December 2023, none of the Directors or the Chief Executives or their respective close associates had any interests or short positions in any Share Stapled Units or underlying Share Stapled Units, or in any shares, underlying shares or debentures of the Company or any of its associated corporations (within the meaning of Part XV of the SFO) as recorded in the register(s) required to be kept under Section 352 of the SFO or as otherwise notified to the Company, the Trustee-Manager and the Stock Exchange pursuant to the Model Code of the Listing Rules.

SHARE STAPLED UNIT SCHEMES

1. Share Stapled Units Option Scheme

HKT Trust and the Company operate a Share Stapled Units option scheme which was adopted by the holders of Share Stapled Units and the shareholders of PCCW at their annual general meetings held on 7 May 2021 (the "Adoption Date") (the "2021-2031 Option Scheme"). Under the 2021-2031 Option Scheme, the Trustee-Manager Board and the Company Board shall be entitled to offer to grant a Share Stapled Unit option to any eligible participant whom the Trustee-Manager Board and the Company Board may, at their absolute discretion, select. The major terms of the 2021-2031 Option Scheme are set out below:

- (1) The purpose of the 2021-2031 Option Scheme is to enable the HKT Trust and the Company, acting jointly by mutual agreement between them, to grant options to the eligible participants as incentives or rewards for their contribution to the growth of the Group and to provide the Group with a more flexible means to reward, remunerate, compensate and/or provide benefits to the eligible participants.
- (2) Eligible participants include (a) any full time or part time employee of the Company and/or any of its subsidiaries; (b) any director (including executive, non-executive or independent non-executive) of the Company and/or any of its subsidiaries; and (c) any consultant or adviser (whether professional or otherwise and whether on an employment or contractual or honorary basis or otherwise and whether paid or unpaid), distributor, contractor, supplier, service provider, agent, customer and/or business partner of the Company and/or any of its subsidiaries. The Trustee-Manager is not an eligible participant under the 2021-2031 Option Scheme.

- 1. Share Stapled Units Option Scheme (continued)
 - (3) (i) Notwithstanding any other provisions of the 2021-2031 Option Scheme, no options may be granted under the 2021-2031 Option Scheme if the exercise of the options may result in PCCW ceasing to hold at least 51% of the Share Stapled Units in issue (on a fully diluted basis assuming full conversion or exercise of all outstanding options and other rights of subscription, conversion and exchange for Share Stapled Units).
 - (ii) In addition, the maximum aggregate number of Share Stapled Units which may be issued upon exercise of all outstanding options granted and yet to be exercised under the 2021-2031 Option Scheme and any other share option schemes of the HKT Trust and the Company must not exceed 30% of the issued Share Stapled Units from time to time. No options may be granted under the 2021-2031 Option Scheme if this will result in such limit being exceeded.
 - (iii) Subject to the further limitation in (i) above, as required by the Listing Rules, the total number of Share Stapled Units which may be issued upon exercise of all options to be granted under the 2021-2031 Option Scheme and any other share option schemes of the HKT Trust and the Company must not, in aggregate, exceed 10% of the issued Share Stapled Units as at the Adoption Date unless the approval of holders of Share Stapled Units has been obtained.

As at the date of this annual report, the total number of Share Stapled Units available for issue in respect of options which may be granted under the 2021-2031 Option Scheme is 757,574,233, representing approximately 9.99% of the Share Stapled Units in issue as at that date.

- (4) The total number of Share Stapled Units issued and to be issued upon exercise of options granted and to be granted to each eligible participant (other than a substantial holder of Share Stapled Units or an independent non-executive director of the Trustee-Manager and the Company, or any of their respective associates) under the 2021-2031 Option Scheme (including exercised, cancelled and outstanding options under the 2021-2031 Option Scheme) in any 12-month period shall not exceed 1% of the Share Stapled Units in issue at the relevant time. For options granted or to be granted to a substantial holder of Share Stapled Units or an independent non-executive director of the Trustee-Manager and the Company, or any of their respective associates, the said limit is reduced to 0.1% of the Share Stapled Units in issue and HK\$5 million in aggregate value based on the closing price of the Share Stapled Units on the date of each grant. Any further grant of Share Stapled Unit options in excess of such limits is subject to the approval of registered holders of Share Stapled Units in general meeting.
- (5) The options granted under the 2021-2031 Option Scheme will be vested according to the terms and conditions as determined by the Trustee-Manager Board and the Company Board, provided that such terms and conditions shall not be inconsistent with the 2021-2031 Option Scheme and no option may be exercised 10 years after the date of grant.
- (6) The 2021-2031 Option Scheme does not specify any consideration which is payable on acceptance of an option. Upon acceptance of the offer, the date on which the option is offered shall be deemed to be the date of grant of the relevant option, except in determining the date of grant for the purpose of calculating the subscription price for grants requiring approval of holders of Share Stapled Units in accordance with the provisions of the 2021-2031 Option Scheme.
- (7) The subscription price for Share Stapled Units in respect of any particular option shall not be less than the highest of (i) the closing price per Share Stapled Unit on the main board as stated in the Stock Exchange's daily quotation sheet on the date of grant, which must be a business day; (ii) the average closing price per Share Stapled Unit on the main board as stated in the Stock Exchange's daily quotation sheet for the 5 business days immediately preceding the date of grant; and (iii) the nominal value of a Share Stapled Unit.
- (8) Subject to the early termination by an ordinary resolution in general meeting of registered holders of Share Stapled Units or resolutions of the Trustee-Manager Board and the Company Board, the 2021-2031 Option Scheme shall be valid and effective for a period of 10 years commencing from the Adoption Date and expiring on the tenth anniversary thereof, after which period no further options shall be granted but the provisions of the 2021-2031 Option Scheme shall remain in full force and effect in all other respects.

1. Share Stapled Units Option Scheme (continued)

No Share Stapled Unit options have been granted under the 2021-2031 Option Scheme since its adoption and up to and including 31 December 2023.

As at each of 1 January 2023 and 31 December 2023, the number of Share Stapled Unit options available for grant under the 2021-2031 Option Scheme mandate was 757,574,233.

2. Share Stapled Units Award Schemes

On 11 October 2011, the Company adopted two award schemes pursuant to which awards of Share Stapled Units may be made, namely the HKT Share Stapled Units Purchase Scheme and the HKT Share Stapled Units Subscription Scheme (collectively the "Share Stapled Units Award Schemes"). The purposes of the Share Stapled Units Award Schemes are to incentivise and reward participants for their contribution to the growth of the HKT Limited Group and to provide the HKT Limited Group with a more flexible means to reward, remunerate, compensate and/or provide benefits to the participants.

Participants of the Share Stapled Units Award Schemes include any director or employee of the Company or any of its subsidiaries.

The Share Stapled Units Award Schemes are administered by the Company Board, any committee or sub-committee of the Company Board and/or any person delegated with the power and authority to administer all or any aspects of the respective Share Stapled Units Award Schemes (the "Approving Body") and an independent trustee (the "Trustee") appointed to hold the relevant Share Stapled Units until such time as the Share Stapled Units vest in the selected participants.

Pursuant to the scheme rules, no sum of money shall be set aside and no Share Stapled Units shall be purchased or subscribed (as the case may be), nor any amounts paid to the Trustee for the purpose of making such a purchase or subscription, if, as a result of such purchase or subscription, the number of Share Stapled Units administered under the respective schemes would represent in excess of 1% of the total number of Share Stapled Units in issue from time to time, excluding the Share Stapled Units which have been transferred to selected participants on vesting. In addition, under the HKT Share Stapled Units Subscription Scheme, no sum of money shall be set aside and no Share Stapled Units shall be subscribed nor any amounts paid to the Trustee for the purpose of making such a subscription if:

- (i) as a result of such subscription, PCCW's aggregate holding of Share Stapled Units would on a fully-diluted basis (which shall take into account the relevant subscription(s) proposed to be made under the HKT Share Stapled Units Subscription Scheme, the amount of all outstanding options in respect of Share Stapled Units as granted pursuant to the Share Stapled Units option scheme(s), and all other rights or entitlements granted by the Company concerning the prospective allotment of new Share Stapled Units) represent less than 51% of the total number of Share Stapled Units as would exist were all such commitments to allot new Share Stapled Units to be duly fulfilled; or
- (ii) the Company does not have a relevant general mandate or specific mandate from holders of Share Stapled Units necessary to effect the allotment and issue of Share Stapled Units pursuant to the scheme.

As at the date of this annual report, the total number of Share Stapled Units available for issue in respect of awards which may be granted under the HKT Share Stapled Units Subscription Scheme is 74,277,332, representing approximately 0.98% of the Share Stapled Units in issue as at that date.

2. Share Stapled Units Award Schemes (continued)

In respect of the HKT Share Stapled Units Purchase Scheme, the Approving Body shall either (i) set aside a sum of money; or (ii) determine a number of Share Stapled Units which it wishes to be the subject of a bonus award or set aside returned Share Stapled Units. Where a sum of money has been set aside (or a number of Share Stapled Units has been determined) by the Approving Body, it shall pay (or cause to be paid) that amount or an amount sufficient to purchase that number of Share Stapled Units from the HKT Limited Group's resources, and the Trustee will then apply the same towards the purchase of the relevant Share Stapled Units on the Stock Exchange pursuant to the trust deed.

In respect of the HKT Share Stapled Units Subscription Scheme, the Approving Body shall either (i) determine a notional cash amount; or (ii) determine a number of Share Stapled Units which it wishes to be the subject of a bonus award or set aside returned Share Stapled Units. Where a notional cash amount has been determined by the Approving Body, the Approving Body shall determine the maximum number of Share Stapled Units, rounded down to the nearest whole number, which could be acquired with such notional cash amount on the Stock Exchange. The Approving Body shall pay (or cause to be paid) an amount equal to the aggregate subscription price for either (i) the maximum number of Share Stapled Units, rounded down to the nearest whole number, which could be acquired with such notional cash amount on the Stock Exchange (where the Approving Body has determined a notional cash amount); or (ii) the number of Share Stapled Units (where the Approving Body has determined such number) which amount shall be as directed by the Company but is expected only to be a nominal amount per Share Stapled Unit, or such other amount as may be required to effect the allotment pursuant to the relevant general mandate of the Company from the HKT Limited Group's resources, and the Trustee shall then apply the same towards the subscription of Share Stapled Units, provided always that no Share Stapled Units shall be allotted in respect of such subscription unless and until the Company shall have received from the Stock Exchange a grant of the listing of, and permission to deal in, such Share Stapled Units and unless and until such allotment shall have been approved by the Approving Body and the holders of Share Stapled Units (where required).

Subject to the relevant scheme rules, each scheme provides that prior to the vesting of the awards under the relevant scheme to selected participants, the relevant Share Stapled Units will be held in trust by the Trustee for such selected participants, and will be vested over a period of time determined by the Approving Body, provided that each selected participant shall remain at all times up to and including the relevant vesting date (or, as the case may be, each relevant vesting date) an employee or a director of the HKT Limited Group, and satisfies any other conditions specified at the time the award is made, notwithstanding that the Approving Body shall be at liberty to waive such conditions. Other than satisfying the vesting conditions, selected participants are not required to provide any consideration in order to acquire the Share Stapled Units awarded to him/her under the schemes. The Approving Body may by resolution terminate the operation of the schemes at any time subject to the terms of the schemes.

The previous term of each of the Share Stapled Units Award Schemes expired on 10 October 2021. In order to enable the Company to continue granting awards of Share Stapled Units under the Share Stapled Units Award Schemes, on 5 August 2021, the Company Board approved the extension of the duration of each of the Share Stapled Units Award Schemes for a period of 10 years from 11 October 2021. As a result of such extension, each of the Share Stapled Units Award Schemes shall be valid and effective for a further term of 10 years commencing from 11 October 2021, expiring on 10 October 2031. Save as disclosed above, all other terms and conditions of the Share Stapled Units Award Schemes remain unchanged and continue in full force and effect after such extension.

2. Share Stapled Units Award Schemes (continued)

Details of the Share Stapled Unit awards granted and their movements during the year ended 31 December 2023 are as follows:

					Number of S	Share Stapled Unit	awards	
				Unvested		Lapsed/		Unvested
			Fair value	as at	Granted	Forfeited	Vested	as at
Name or category			at the date	1 January	during	during	during	31 December
of participants	Date of grant	Vesting period	of grant ^(a)	2023	the year(b)	the year	the year	2023
			HK\$					
(I) HKT Share Stapled U	Inits Purchase Scheme							
Director/Chief Executive								
Hui Hon Hing, Susanna	16 April 2021	16 April 2021 to 16 April 2023	11.06	159,897	-	-	(159,897) ^(h)	-
	19 April 2022	19 April 2022 to 19 April 2023	10.86	155,620	-	-	(155,620) ^(h)	-
	19 April 2022	19 April 2022 to 19 April 2024	10.86	155,619	-	-	-	155,619
	4 August 2023	4 August 2023 to 4 August 2024	9.10	-	167,292 ^(d)	-	-	167,292
	4 August 2023	4 August 2023 to 4 August 2025	9.10	-	167,292 ^(d)	-	-	167,292
Five Highest Paid Individua	ıls							
In aggregate(c)	16 April 2021	16 April 2021 to 16 April 2023	11.06	14,626	-	_	(14,626) ^(h)	-
	19 April 2022	19 April 2022 to 19 April 2023	10.86	20,014	_	_	(20,014) ^(h)	_
	19 April 2022	19 April 2022 to 19 April 2024	10.86	20,014	_	_	_	20,014
	30 May 2023	30 May 2023 to 30 May 2024	9.98	_	21,647 ^(e)	_	_	21,647
	30 May 2023	30 May 2023 to 30 May 2025	9.98	-	21,646 ^(e)	-	-	21,646
Other Grantees								
In aggregate	16 April 2021	16 April 2021 to 16 April 2023	11.06	34,205	_	(437)	(33,768) ^(h)	_
пт абы обато	19 April 2022	19 April 2022 to 19 April 2023	10.86	37,083	_	(449)	(36,634) ^(h)	_
	19 April 2022	19 April 2022 to 19 April 2024	10.86	37,003	_	(10,334)	(50,054)	26,744
	19 April 2023	19 April 2023 to 19 April 2024	10.18	-	5,135 ^(f)	(10,554)	_	5,135
	19 April 2023	19 April 2023 to 19 April 2025	10.18	_	5,132 ^(f)	_	_	5,132
	30 May 2023	30 May 2023 to 30 May 2024	9.98	_	27,746 ^(e)	_	_	27,746
	30 May 2023	30 May 2023 to 30 May 2025	9.98	_	27,740 ^(e)	_	_	27,740
	1 June 2023	1 June 2023 to 1 June 2024	9.96	_	1,646 ^(e)	_	_	1,646
	1 June 2023	1 June 2023 to 1 June 2025	9.96	-	1,645 ^(e)	-	-	1,645
Total				634,156	446,925	(11,220)	(420,559)	649,302
TOLAT				034,130	440,920	(11,220)	(420,009)	049,302
(II) HKT Share Stapled U	Inits Subscription Scheme	e						
Employee Participants								
In aggregate	11 May 2020	11 May 2020 to 16 April 2023	12.86	7,858	-	-	(7,858) ^(h)	-
	16 April 2021	16 April 2021 to 16 April 2023	11.06	440,667	-	(9,090)	(431,577) ^(h)	-
	2 July 2021	2 July 2021 to 16 April 2023	10.56	12,601	-	-	(12,601) ^(h)	_
	4 March 2022	4 March 2022 to 16 April 2023	10.60	8,537	_	-	(8,537) ^(h)	-
	19 April 2022	19 April 2022 to 19 April 2023	10.86	543,311	_	(14,790)	(528,521) ^(h)	_
	19 April 2022	19 April 2022 to 19 April 2024	10.86	542,398	_	(54,428)	_	487,970
	15 August 2022	15 August 2022 to 19 April 2023	11.00	2,347	-	_	(2,347) ^(h)	-
	15 August 2022	15 August 2022 to 19 April 2024	11.00	2,346	-	_	-	2,346
	19 April 2023	19 April 2023 to 19 April 2024	10.18	_	452,085 ^(f)	(39,279)	_	412,806
	19 April 2023	19 April 2023 to 19 April 2025	10.18	_	451,298 ^(f)	(39,198)	_	412,100
	30 May 2023	30 May 2023 to 30 May 2024	9.98	_	78,560 ^(e)	(1,250)	_	77,310
	30 May 2023	30 May 2023 to 30 May 2025	9.98	_	78,548 ^(e)	(1,250)	_	77,298
	23 June 2023	23 June 2023 to 23 June 2024	9.05	_	27,726 ^(g)	(2,570)	_	25,156
	23 June 2023	23 June 2023 to 23 June 2025	9.05	-	27,666 ^(g)	(2,561)	-	25,105
Total				1,560,065	1,115,883	(164,416)	(991,441)	1,520,091
								,

2. Share Stapled Units Award Schemes (continued)

Notes:

- (a) The fair value of awards granted is measured by the quoted market price of the Share Stapled Units at the respective dates of grant. A description of the basis for fair value measurement is set out in note 3(ad)(iii) to the HKT Trust and HKT Limited consolidated financial statements.
- (b) The identity of the grantees and the number of awards granted to each grantee were determined by the Company's Remuneration Committee after having taken into account the performance of the HKT Limited Group and the grantees' contribution thereto for the relevant financial period, such that relevant performance targets have already been met before any grant is decided to be made. Accordingly, there is no performance target stipulated as a condition to vesting of the awards granted.
- (c) Excluding the details of the awards granted to a Director who being one of the five individuals with the highest emoluments during the year, where the details of which are reflected in the category of "Director/Chief Executive".
- (d) The closing price of the Share Stapled Units immediately before the date on which the awards were granted was HK\$9.10 per Share Stapled Unit.
- (e) The closing price of the Share Stapled Units immediately before the date on which the awards were granted was HK\$10.00 per Share Stapled Unit.
- (f) The closing price of the Share Stapled Units immediately before the date on which the awards were granted was HK\$10.28 per Share Stapled Unit.
- (g) The closing price of the Share Stapled Units immediately before the date on which the awards were granted was HK\$9.06 per Share Stapled Unit.
- (h) The weighted average closing price of the Share Stapled Units immediately before the dates on which the awards vested was HK\$10.45 per Share Stapled Unit.

As at 1 January 2023 and 31 December 2023, the number of Share Stapled Unit awards available for grant under the HKT Share Stapled Units Subscription Scheme mandate was 74,237,358 and 74,277,332 respectively.

Further details of the Share Stapled Units Award Schemes are set out in note 29(c) to the HKT Trust and HKT Limited consolidated financial statements.

For the year ended 31 December 2023, options and awards to subscribe for a total of 1,115,883 Share Stapled Units were granted under the 2021-2023 Option Scheme and the HKT Share Stapled Units Subscription Scheme, representing approximately 0.01% of the weighted average number of Share Stapled Units in issue.

Save as disclosed above, at no time during the year under review was the Trustee-Manager, the Company or any of their subsidiaries, holding companies or fellow subsidiaries a party to any arrangement that may enable the Directors to acquire benefits by means of the acquisition of Share Stapled Units in HKT Trust and the Company, or shares in, or debentures of, the Company or any other body corporate and none of the Directors or the Chief Executives or their spouses or children under 18 years of age had any right to subscribe for equity or debt securities of the HKT Trust and/or the Company or any of its associated corporations or had exercised any such right during the year under review.

EQUITY-LINKED AGREEMENTS

Details of the 2021-2031 Option Scheme adopted by the HKT Trust and the Company, and the Share Stapled Units Award Schemes adopted by the Company are set out in the section above headed "**Share Stapled Unit Schemes**" and note 29(c) to the HKT Trust and HKT Limited consolidated financial statements.

INTERESTS AND SHORT POSITIONS OF SUBSTANTIAL HOLDERS OF SHARE STAPLED UNITS

As at 31 December 2023, the following persons (other than Directors or Chief Executives) were substantial holders of Share Stapled Units, and of ordinary shares and preference shares in the Company, and had interests or short positions in the Share Stapled Units and underlying Share Stapled Units, and in the shares and underlying shares of the Company as recorded in the register(s) required to be kept under Section 336 of the SFO:

Name	Capacity	Number of Share Stapled Units held in long position	Approximate percentage of the total number of Share Stapled Units in issue	Notes
PCCW	Interest in controlled corporation	3,979,780,681	52.51%	1, 2
CAS Holding No. 1 Limited	Beneficial owner	3,979,780,681	52.51%	

Each Share Stapled Unit confers an interest in:

- (a) one voting ordinary share of HK\$0.0005 in the Company; and
- (b) one voting preference share of HK\$0.0005 in the Company,

for the purposes of Part XV of the SFO, in addition to an interest in one unit in the HKT Trust.

Under the Trust Deed and the Company's articles of association (as amended and restated from time to time), the number of ordinary shares and preference shares of the Company in issue must be the same at all times and must also, in each case, be equal to the number of units of the HKT Trust in issue; and each of them is equal to the number of Share Stapled Units in issue.

Notes:

The Trustee-Manager held all of the issued ordinary shares of the Company in its capacity as trustee and manager of the HKT Trust, upon and subject to the terms and conditions of the Trust Deed.

- 1. PCCW indirectly held these interests through its direct wholly-owned subsidiary, CAS Holding No. 1 Limited.
- 2. The number and percentage of Share Stapled Units disclosed reflect that which the Trustee-Manager and the Company were aware of as at 31 December 2023, and may differ from what is publicly disclosed through the Disclosure of Interests Online (DION) System operated by the Stock Exchange.

Save as disclosed above in this section, the Trustee-Manager and the Company have not been notified of any other persons (other than Directors or Chief Executives) who had an interest or a short position in the Share Stapled Units or underlying Share Stapled Units, or in the shares, underlying shares or debentures of the Company as recorded in the register(s) required to be kept under Section 336 of the SFO as at 31 December 2023.

DIRECTORS' INTERESTS IN TRANSACTIONS, ARRANGEMENTS AND CONTRACTS OF SIGNIFICANCE

Details of the connected transaction and continuing connected transactions; and significant related party transactions are disclosed in this report and in note 6 to the HKT Trust and HKT Limited consolidated financial statements, as well as in note 4 to the financial statements of HKT Management Limited.

Save for the above, no other transactions, arrangements or contracts of significance in relation to the Group's business to which the Trustee-Manager, the Company, or any of its subsidiaries, fellow subsidiaries or parent company was a party, and in which a Director or his/her connected entity had a material interest, whether directly or indirectly, subsisted at the end of the year or at any time during the year.

MANAGEMENT CONTRACTS

The Trustee-Manager has the necessary powers under the Trust Deed to perform its function of administering the HKT Trust.

Save for the Trust Deed, no contracts, other than employment contracts, concerning the management and administration of the whole or any substantial part of any business of the HKT Trust, the Company and the Trustee-Manager were entered into or subsisted during the year.

DIRECTORS' INTERESTS IN COMPETING BUSINESS

During the year ended 31 December 2023, the interests of the Directors in competing business required to be disclosed pursuant to Rule 8.10 of the Listing Rules were as follows:

Li Tzar Kai, Richard

Li Tzar Kai, Richard has a personal interest in 75,240 shares in CK Hutchison Holdings Limited ("CK Hutchison"), and is one of the discretionary beneficiaries of certain discretionary trusts which hold units in unit trusts ("Family Trusts"). The Family Trusts are interested in certain shares of CK Hutchison. CK Hutchison and its subsidiaries are involved in the core businesses of ports and related services, retail, infrastructure and telecommunications. Certain businesses of CK Hutchison may compete with certain aspects of the businesses of the HKT Limited Group during the year.

Tang Yongbo and Wang Fang

Tang Yongbo is a vice general manager of China United Network Communications Group Company Limited ("Unicom"), a senior vice president of China United Network Communications Limited ("Unicom A-Share"), a senior vice president of China Unicom (Hong Kong) Limited ("Unicom HK"), and a director and a senior vice president of China United Network Communications Corporation Limited ("CUCL"). In addition, he serves as a non-executive director of China Tower Corporation Limited ("CTCL") and China Communications Services Corporation Limited ("CCSCL"), both of which are listed on the Stock Exchange.

Wang Fang is the general manager of the Finance Department of Unicom.

Unicom is the ultimate parent company of Unicom HK and Unicom A-Share is a shareholder of Unicom HK. CUCL is a subsidiary of Unicom HK. Unicom HK is a company listed on the Stock Exchange and Unicom A-Share is a company listed on the Shanghai Stock Exchange. Save for Tang Yongbo and Wang Fang (where applicable), each of the companies mentioned above has its own management team separate from the HKT Limited Group. Unicom group companies are engaged in telecommunications business and other related businesses, whereas CTCL is engaged in construction and operation of telecommunications towers and CCSCL is engaged in the provision of integrated comprehensive smart solutions in the field of informatisation and digitalisation. These companies may compete with certain aspects of the businesses of the HKT Limited Group.

Other than as disclosed above, none of the Directors is interested in any business, apart from the HKT Limited Group's businesses, which competes or is likely to complete, either directly or indirectly, with the HKT Limited Group's businesses.

PERMITTED INDEMNITY

As permitted by the Trust Deed, the Trustee-Manager and any director of the Trustee-Manager shall be indemnified out of, and shall be entitled for the purpose of indemnity to have recourse to, the Trust Property (as defined in the Trust Deed) or any part thereof against any action, costs, claims, damages, expenses, penalties or demands to which it or he/she may be put as Trustee-Manager of the HKT Trust and as director of the Trustee-Manager.

According to the Company's articles of association (as amended and restated from time to time), every director shall be entitled to be indemnified out of the assets of the Company against all losses or liabilities incurred or sustained by him/her as a director of the Company in defending any proceedings, whether civil or criminal, in which judgment is given in his/her favour, or in which he/she is acquitted.

According to the articles of association of the Trustee-Manager and subject to the provisions of the Companies Ordinance (Cap. 622), every director and managing director for the time being of the Trustee-Manager shall be indemnified out of the assets of the Trustee-Manager (excluding, for the avoidance of doubt, the Trust Property) against any liability incurred by him/her in relation to the Trustee-Manager in defending any proceedings, whether civil or criminal, in which judgment is given in his/her favour or in which he/she is acquitted.

In addition, PCCW has maintained appropriate directors and officers liability insurance cover for the directors and officers of its subsidiaries (including the HKT Limited Group and the Trustee-Manager).

DONATIONS

During the year, the Group made donations for charitable and other purposes of approximately HK\$51,000 (2022: HK\$29,700,000).

PURCHASE, SALE OR REDEMPTION OF LISTED SECURITIES

Under the Trust Deed and for so long as the Trust Deed remains in effect, the Share Stapled Units cannot be repurchased or redeemed by the HKT Trust and the Company unless and until specific regulations which expressly permit repurchase or redemption are introduced by the Securities and Futures Commission. Therefore, the holders of Share Stapled Units have no right to request the Trustee-Manager to repurchase or redeem their Share Stapled Units, and the HKT Trust and the Company are not allowed to repurchase their own Share Stapled Units.

During the year ended 31 December 2023, none of the HKT Trust (including the Trustee-Manager), the Company or the Company's subsidiaries purchased, sold or redeemed any Share Stapled Units.

CONTINUING CONNECTED TRANSACTIONS

During the year ended 31 December 2023, members of the HKT Limited Group entered into continuing connected transactions (as defined in the Listing Rules) under various agreements as described below.

A. PCCW and its subsidiaries (excluding the HKT Limited Group) (collectively, the "PCCW Group")

The Trustee-Manager and the Company issued an announcement on 23 December 2022 in relation to the renewal of certain continuing connected transaction agreements made between the HKT Limited Group and the PCCW Group with new annual caps for a term of three years ending 31 December 2025.

PCCW is the controlling holder of the Share Stapled Units in issue and therefore a connected person (as defined in the Listing Rules) of the HKT Trust and HKT.

Set out below are the continuing connected transactions between the HKT Limited Group and the PCCW Group during the year ended 31 December 2023 under the relevant agreements with a term not exceeding three years. The Trustee-Manager and the Company have complied with the applicable requirements under Chapter 14A of the Listing Rules with respect to the below continuing connected transactions during the year.

Products and services and floor space supplied by the HKT Limited Group to PCCW Media Holdings Limited ("PCCW Media Holdings", an indirect wholly-owned subsidiary of PCCW) and its subsidiaries (collectively the "Media Group")

- (1) Provision of carriage services
 - On 23 December 2022, Hong Kong Telecommunications (HKT) Limited ("HK Telecom"), an indirect wholly-owned subsidiary of the Company, and PCCW Media Holdings entered into a carriage services agreement, pursuant to which HK Telecom agreed to provide or procure the provision of carriage services to the Media Group to facilitate the Media Group's delivery of its pay-TV, free TV, over-the-top services and other services to its customers.
- (2) Provision of marketing and sales services
 - On 23 December 2022, HK Telecom and PCCW Media Holdings entered into a marketing and sales services agreement, pursuant to which HK Telecom agreed to market and sell Media Group's products and services through the HKT Limited Group's direct marketing staff, front-line (i.e. on the street) sales teams, online shopping platform, shops and via its call centres; and to provide a unified call-centre support service. This agreement is the reciprocal arrangement of the agreement referred to in paragraph (8) below, on like terms, governing sales by the Media Group's dedicated sales staff of the HKT Limited Group's products and services.
- (3) Provision of internal (specialist telecom) services
 - On 23 December 2022, HK Telecom and PCCW Media Holdings entered into an internal services agreement, pursuant to which HK Telecom agreed to procure that relevant members of the HKT Limited Group provide to the Media Group a range of specialised support services that are integral to the operation of the Media Group's business.

- A. PCCW and its subsidiaries (excluding the HKT Limited Group) (collectively, the "PCCW Group") (continued)

 Products and services and floor space supplied by the HKT Limited Group to PCCW Media Holdings Limited

 ("PCCW Media Holdings", an indirect wholly-owned subsidiary of PCCW) and its subsidiaries (collectively the "Media Group")

 (continued)
 - (4) Provision of customer premises equipment (CPE) solutions, cloud and networking services
 On 23 December 2022, HK Telecom and PCCW Media Holdings entered into a customer premises equipment (CPE), cloud and networking services agreement, pursuant to which HK Telecom agreed to provide customer premises equipment and solutions, cloud, network connectivity relocation and set-up and other related services to the Media Group so as to meet demand from the Media Group for its plan of ongoing infrastructure upgrade and expansion.

(5) Licensed access to floor space

Under the licence agreement dated 23 December 2022, PCCW Media Holdings was afforded certain limited access rights to floor space for it and members of the Media Group at a number of premises of PCCW-HKT Telephone Limited ("HKTC", an indirect wholly-owned subsidiary of PCCW) ("HKTC's Premises"). Pursuant to a licence agreement signed between HK Telecom and HKTC, HKTC granted to HK Telecom a licence to, among other things, install, store, operate and maintain equipment, machinery, chattels and installations at HKTC's Premises. HKTC continues to meet and defray all costs, expenses and outgoings of HKTC's Premises but HK Telecom is responsible for reimbursing HKTC the outgoings on a periodic basis. HKTC is also required to pay the amount of any income or profit received or to be received by HKTC to HK Telecom in respect of HKTC's Premises. Accordingly, the licence fees paid by the Media Group are passed on by HKTC to HK Telecom pursuant to the aforesaid arrangement. In effect, therefore, these licensing arrangements are akin to direct arrangements between HK Telecom and the Media Group.

On 23 December 2022, PCCW Media Limited ("PCCW Media"), an indirect wholly-owned subsidiary of the Company, and PCCW Media Holdings entered into a licence agreement, pursuant to which PCCW Media agreed to grant to members of the Media Group certain limited rights of access to and use of certain floor space. The licence and related fees are charged based on the area used by the Media Group and, if applicable, in proportion to the total floor space leased by PCCW Media on a pro-rata basis at market rate.

(6) Content provision arrangements

On 23 December 2022, PCCW Media and PCCW Media Holdings entered into a media content services agreement, pursuant to which PCCW Media agreed to provide or procure the provision of media content supply, management, production and production support services to the Media Group for distribution through its various platforms, and media event production, management, consultancy and related services. This agreement is the reciprocal arrangement of the agreement referred to in paragraph (9) below, under which the Media Group provides media content services to the HKT Limited Group.

Products and services supplied by the Media Group to the HKT Limited Group

(7) Provision of service and product packaging

On 23 December 2022, HK Telecom and PCCW Media Holdings entered into a service and product packaging agreement, comprising two aspects:

- a mutual commitment to package the HKT Limited Group's products and services and the Media Group's products and services from time to time, from which results a dynamic and ongoing series of promotional packages; and
- a commitment by the Media Group to provide the HKT Limited Group and/or its customers with certain services and products, the composition of which is agreed between the parties from time to time.

- A. PCCW and its subsidiaries (excluding the HKT Limited Group) (collectively, the "PCCW Group") (continued)

 Products and services supplied by the Media Group to the HKT Limited Group (continued)
 - (8) Provision of marketing and sales services

On 23 December 2022, HK Telecom and PCCW Media Holdings entered into a marketing and sales services agreement, which represents the reciprocal arrangement to that provided for in the agreement described in paragraph (2) above. By this agreement, PCCW Media Holdings agreed to procure that relevant members of the Media Group will market the products and services of the HKT Limited Group.

(9) Content provision arrangements

On 23 December 2022, HK Telecom and PCCW Media Holdings entered into a media content services agreement, pursuant to which PCCW Media Holdings has a first right of supply and agreed to supply, procure the supply of or provide content management, production and production support services to the HKT Limited Group for distribution through its various platforms including Now TV, **eye** and mobile platforms or other platforms.

Services and floor space supplied by the HKT Limited Group to PCCW Solutions Holdings Limited (formerly known as HKT Solutions Holdings Limited) and its subsidiaries (collectively the "Solutions Group")

(10) Provision of telecommunications services and other miscellaneous services

On 23 December 2022, HK Telecom and PCCW Solutions Limited ("PCCW Solutions"), an indirect non-wholly owned subsidiary of PCCW, entered into a telecommunications services and other miscellaneous services agreement, whereby HK Telecom and its specified affiliates in the HKT Limited Group agreed to provide certain agreed telecommunications and other miscellaneous services to the Solutions Group on normal commercial terms.

(11) Licensed access to floor space

Under the licence agreement dated 23 December 2022, PCCW Solutions was afforded certain limited access rights to floor space for it and members of the Solutions Group at a number of HKTC's Premises. Pursuant to a licence agreement signed between HK Telecom and HKTC, HKTC granted to HK Telecom a licence to, among other things, install, store, operate and maintain equipment, machinery, chattels and installations at HKTC's Premises. HKTC continues to meet and defray all costs, expenses and outgoings of HKTC's Premises but HK Telecom is responsible for reimbursing HKTC for the outgoings on a periodic basis. HKTC is also required to pay the amount of any income or profit received or to be received by HKTC to HK Telecom in respect of HKTC's Premises. Accordingly, the licence fees paid by the Solutions Group are passed on by HKTC to HK Telecom pursuant to the aforesaid arrangement. In effect, therefore, these licensing arrangements are akin to direct arrangements between HK Telecom and the Solutions Group.

Other transactions between the HKT Limited Group and the PCCW Group

(12) Provision of corporate shared services

On 23 December 2022, HKT Services Limited ("HKT Services"), an indirect wholly-owned subsidiary of the Company, and PCCW Services Limited, a direct wholly-owned subsidiary of PCCW, entered into a shared services agreement, pursuant to which HKT Services and its affiliates agreed to provide certain members of the PCCW Group with a range of corporate support services that are integral to the operation of both groups, including managerial support.

(13) Provision of marketing and promotion services

On 23 December 2022, HK Telecom and PCCW-HKT Limited, an indirect wholly-owned subsidiary of PCCW, entered into a marketing and promotion services agreement, pursuant to which HK Telecom agreed to provide marketing and promotion services to members of the PCCW Group for the marketing and promotion of the PCCW Group's products and services.

A. PCCW and its subsidiaries (excluding the HKT Limited Group) (collectively, the "PCCW Group") (continued)

The approximate aggregate value and the annual cap for each category of continuing connected transactions as described in paragraphs (1) to (13) above for the financial year ended 31 December 2023 are set out below:

Agreement/Service description	Approximate aggregate values for the financial year ended 31 December 2023 HK\$'000	Annual caps for the financial year ended 31 December 2023 HK\$'000
Products and services and floor space supplied by the HKT Limited Group to the Media Group		
(1) Provision of carriage services	28,200	100,000
(2) Provision of marketing and sales services	102,069	380,000
(3) Provision of internal (specialist telecom) services	12,937	13,400
(4) Provision of customer premises equipment (CPE) solutions, cloud and networking services	76,705	160,000
(5) Licensed access to floor space	11,451	19,200
(6) Content provision arrangements	73,157	225,000
Products and services supplied by the Media Group to the HKT Limited Group		
(7) Provision of service and product packaging	20,883	135,000
(8) Provision of marketing and sales services	74,897	95,000
(9) Content provision arrangements	196,296	577,200
Services and floor space supplied by the HKT Limited Group to the Solutions Group		
(10) Provision of telecommunications services and other miscellaneous services	1,482,026	1,550,000
(11) Licensed access to floor space	0	2,200
Other transactions between the HKT Limited Group and the PCCW Group		
(12) Provision of corporate shared services	368,678	460,000
(13) Provision of marketing and promotion services	177,052	300,000

B. FWD Group Holdings Limited and its subsidiaries (collectively, the "FWD Group")

The HKT Trust and the Company and PCCW jointly issued an announcement on 23 December 2022 in relation to, among other things, the renewal of certain existing continuing connected transaction agreements made between the HKT Limited Group and the FWD Group, with new annual caps for a term of three years ending 31 December 2025 for the provision and receipt of certain services and products by the HKT Limited Group to or from the FWD Group. It is considered that provision of these services can be expected to generate additional revenue and operating profit for the relevant members of the HKT Limited Group providing the services, and to increase utilisation of their existing resources.

The FWD Group is indirectly majority owned and controlled by Li Tzar Kai, Richard who is a director of certain FWD Group companies and also a director of HKT and the Trustee-Manager. Accordingly, members of the FWD Group are associates of Li Tzar Kai, Richard and thus connected persons of the HKT Trust and HKT under Chapter 14A of the Listing Rules.

Set out below are the continuing connected transactions between the HKT Limited Group and the FWD Group during the year ended 31 December 2023 under the relevant agreements with a term not exceeding three years. The Trustee-Manager and the Company have complied with the applicable requirements under Chapter 14A of the Listing Rules with respect to the below continuing connected transactions during the year.

Services provided by the HKT Limited Group to the FWD Group

- (I) Telecommunications and related services
 - On 23 December 2022, HK Telecom and FWD Group Management Holdings Limited, a member of the FWD Group, entered into a telecommunications and related services agreement, pursuant to which HK Telecom has agreed to provide, or procure other members of the HKT Limited Group to provide, telecommunications and related services to the FWD Group. The services are expected to include, without limitation, the following:
 - telecommunications services such as telephone services (fixed-line, unified communications and mobile services) and
 devices; connectivity services including local data, broadband, wifi, Datapak, private network connectivity, SkyExchange,
 cloud connectivity, facilities managed network services, Internet access, international telecommunications, international private
 leased circuit and other network services; cloud computing services; Internet of Things (IoT) products and services; and
 other telecommunications services as agreed to be provided by members of the HKT Limited Group to the FWD Group.
 The services are charged at prevailing market rates for services of similar scope, scale, quality, reliability and service levels that
 would be charged for independent third party customers, as agreed by the relevant members of the HKT Limited Group
 and the FWD Group from time to time; and
 - 2. other support services, such as computer and customer premises equipment (CPE) rental services; teleservices; network, operational and maintenance support services; equipment and facilities leasing services; and other support services as agreed to be provided by members of the HKT Limited Group to the FWD Group. The services are charged on cost-plus basis as agreed by the relevant members of the HKT Limited Group and the FWD Group from time to time.

- B. FWD Group Holdings Limited and its subsidiaries (collectively, the "FWD Group") (continued)
 Services provided by the HKT Limited Group to the FWD Group (continued)
 - (II) Insurance and related services

On 23 December 2022, HKT Financial Services (IA) Limited ("HKTIA"), an indirect wholly-owned subsidiary of the Company, and FWD Life Insurance Company (Bermuda) Limited ("FWD Life Insurance"), a member of the FWD Group, entered into an insurance and related services agreement, pursuant to which HKTIA has agreed to provide, or procure other members of the HKT Limited Group to provide, insurance and related services to the FWD Group. The services are expected to include, without limitation, the following:

- insurance agency services in Hong Kong to be provided by members of the HKT Limited Group as insurance agent in
 Hong Kong for selling certain insurance products of members of the FWD Group. Commission for such insurance agency
 services will be charged at such rates determined with reference to market rates charged by third party insurance agents for
 similar insurance products or services as agreed by the relevant members of the HKT Limited Group and the FWD Group;
- 2. reinsurance services to be provided by the HKT Limited Group to the FWD Group under which relevant members of the HKT Limited Group, such as PCCW Risk Finance Limited, being a registered insurer in Bermuda, may reinsure some of the FWD Group's underwriting liabilities arising from insurance policies issued in Hong Kong to members of the HKT Limited Group. Premiums to be received by the HKT Limited Group from the FWD Group will be determined based on prevailing market rates and actuarial review of the relevant members of the HKT Limited Group and the FWD Group; and
- 3. other insurance and related services as may be agreed to be provided by members of the HKT Limited Group and the FWD Group from time to time.

(III) Branding and marketing arrangements

On 23 December 2022, now Productions Limited ("now Productions"), an indirect wholly-owned subsidiary of the Company, entered into a branding and marketing arrangements framework agreement with FWD Life Insurance, pursuant to which now Productions will provide or enter into, or procure other members of the HKT Limited Group to provide or enter into, branding and marketing arrangements to or with the FWD Group. The arrangements include, without limitation, group spokesperson opportunities and related marketing or branding campaigns and events.

Services provided by the FWD Group to the HKT Limited Group

(IV) FWD Insurance services and products

On 23 December 2022, HKT Services and FWD Life Insurance entered into a FWD Insurance services and products agreement, pursuant to which FWD Life Insurance has agreed to provide, or procure other members of the FWD Group to provide, insurance and related services and products to the HKT Limited Group. The services and products are expected to include, without limitation, the following:

- 1. insurance services and products of the FWD Group, which will be charged at such rates determined with reference to market rates for similar insurance services or products as agreed by members of the HKT Limited Group and the FWD Group; and
- 2. other insurance and related services and products as may be agreed to be provided by members of the HKT Limited Group and the FWD Group from time to time.

B. FWD Group Holdings Limited and its subsidiaries (collectively, the "FWD Group") (continued)

The approximate aggregate value and the annual cap for each category of continuing connected transactions as described in paragraphs (I) to (IV) above for the financial year ended 31 December 2023 are set out below:

Agreement/Service description	Approximate aggregate values for the financial year ended 31 December 2023 HK\$'000	Annual caps for the financial year ended 31 December 2023 HK\$'000
Services provided by the HKT Limited Group to the FWD Group		
(I) Telecommunications and related services	46,160	125,000
(II) Insurance and related services	51,740	100,000
(III) Branding and marketing arrangements	213	5,000
Services provided by the FWD Group to the HKT Limited Group		
(IV) FWD Insurance services and products	214,601	300,000

Annual Review of Continuing Connected Transactions

The Company's external auditor was engaged to report on the continuing connected transactions described in paragraphs (1) to (13) above entered into between the HKT Limited Group and the PCCW Group and in paragraphs (I) to (IV) above entered into between the HKT Limited Group and the FWD Group for the year ended 31 December 2023 in accordance with Hong Kong Standard on Assurance Engagements 3000 (Revised) "Assurance Engagements Other Than Audits or Reviews of Historical Financial Information" and with reference to Practice Note 740 (Revised) "Auditor's Letter on Continuing Connected Transactions under the Hong Kong Listing Rules" issued by the Hong Kong Institute of Certified Public Accountants. The external auditor has issued their unqualified letter containing their findings and conclusions in respect of the above continuing connected transactions in accordance with Rule 14A.56 of the Listing Rules.

The Trustee-Manager Board and the Company Board, including the independent non-executive Directors, have reviewed and confirmed that the continuing connected transactions described in paragraphs (1) to (13) and (I) to (IV) above for the year ended 31 December 2023 were entered into:

- (i) in the ordinary and usual course of business of the HKT Limited Group;
- (ii) on normal commercial terms or better; and
- (iii) according to the relevant agreements governing them on terms that are fair and reasonable and in the interests of the holders of the Share Stapled Units as a whole.

RELATED PARTY TRANSACTIONS

The significant related party transactions which were undertaken in the normal course of business are set out in note 6 to the HKT Trust and HKT Limited consolidated financial statements and in note 4 to the financial statements of HKT Management Limited. For those related party transactions that constituted connected transactions or continuing connected transactions (as the case may be) (other than those described in the section above headed "Continuing Connected Transactions") under the Listing Rules, these transactions are exempt from reporting, annual review, announcement and independent shareholders' approval requirements under Chapter 14A of the Listing Rules.

PRE-EMPTIVE RIGHTS

There are no provisions for pre-emptive rights under the Company's articles of association (as amended and restated from time to time) or the laws of the Cayman Islands, which would oblige the Company to offer new shares on a pro rata basis to existing shareholders.

PUBLIC FLOAT

As at the date of this report, the HKT Trust (including the Trustee-Manager) and the Company have complied with the prescribed public float requirement under the Listing Rules, based on the information that is publicly available to the Trustee-Manager and the Company and within the knowledge of the Directors.

AUDITOR

The HKT Trust and HKT Limited consolidated financial statements for the financial year ended 31 December 2023 and the financial statements of the Trustee-Manager for the financial year ended 31 December 2023 have been audited by PricewaterhouseCoopers who will retire and, being eligible, offer themselves for re-appointment at the forthcoming AGM. A resolution for the re-appointment of PricewaterhouseCoopers as auditor of the HKT Trust, the Company and the Trustee-Manager is to be proposed at the forthcoming AGM.

MISCELLANEOUS

The Trustee-Manager Board has confirmed that the charges paid or payable out of the Trust Property (as defined in the Trust Deed) of the HKT Trust to the Trustee-Manager are in accordance with the Trust Deed; and it is not aware of any violation of duties of the Trustee-Manager which would have a materially adverse effect on the business of the HKT Trust or on the interests of all the holders of the Share Stapled Units as a whole.

By order of the boards of HKT Management Limited and HKT Limited

Cheung Hok Chee, Vanessa

Group General Counsel and Company Secretary Hong Kong, 22 February 2024

INDEPENDENT AUDITOR'S REPORT



羅兵咸永道

TO THE HOLDERS OF SHARE STAPLED UNITS OF HKT TRUST AND HKT LIMITED

(HKT Trust is a trust constituted under the laws of Hong Kong; HKT Limited is incorporated in the Cayman Islands with limited liability)

Opinion

What we have audited

The consolidated financial statements of HKT Trust, HKT Limited (the "Company") and its subsidiaries (together the "Group") and of HKT Limited and its subsidiaries (the "HKT Limited Group") set out on pages 94 to 189 (together referred to as the "HKT Trust and HKT Limited consolidated financial statements"). As explained in note 1 to the HKT Trust and HKT Limited consolidated financial statements of the HKT Trust and the consolidated financial statements of HKT Limited are presented together. The HKT Trust and HKT Limited consolidated financial statements together comprise:

- the consolidated statement of financial position as at 31 December 2023;
- the consolidated income statement for the year then ended;
- the consolidated statement of comprehensive income for the year then ended;
- the consolidated statement of changes in equity for the year then ended;
- the consolidated statement of cash flows for the year then ended; and
- the notes to the consolidated financial statements, comprising material accounting policy information and other explanatory information.

Our opinion

In our opinion, the HKT Trust and HKT Limited consolidated financial statements give a true and fair view of the consolidated financial position of the Group and of the HKT Limited Group as at 31 December 2023, and of their consolidated financial performance and their consolidated cash flows for the year then ended in accordance with Hong Kong Financial Reporting Standards ("HKFRSs") issued by the Hong Kong Institute of Certified Public Accountants ("HKICPA") and have been properly prepared in compliance with the disclosure requirements of the Hong Kong Companies Ordinance.

Basis for Opinion

We conducted our audit in accordance with Hong Kong Standards on Auditing ("HKSAs") issued by the HKICPA. Our responsibilities under those standards are further described in the Auditor's Responsibilities for the Audit of the HKT Trust and HKT Limited Consolidated Financial Statements section of our report.

We believe that the audit evidence we have obtained is sufficient and appropriate to provide a basis for our opinion.

Independence

We are independent of the Group and of the HKT Limited Group in accordance with the HKICPA's Code of Ethics for Professional Accountants (the "Code"), and we have fulfilled our other ethical responsibilities in accordance with the Code.

Key Audit Matters

Key audit matters are those matters that, in our professional judgement, were of most significance in our audit of the HKT Trust and HKT Limited consolidated financial statements of the current period. These matters were addressed in the context of our audit of the HKT Trust and HKT Limited consolidated financial statements as a whole, and in forming our opinion thereon, and we do not provide a separate opinion on these matters.

Key audit matters identified in our audit are summarised as follows:

- Revenue recognition
- Impairment assessments for cash-generating units ("CGUs") containing goodwill
- Income taxes

Key Audit Matter

How our audit addressed the Key Audit Matter

Revenue recognition

Refer to notes 7 and 8 to the HKT Trust and HKT Limited consolidated financial statements

The Group and the HKT Limited Group recognised revenue of HK\$34,330 million for the year ended 31 December 2023, including external revenue from Telecommunications Services ("TSS") Business and Mobile Business of HK\$22,867 million and HK\$10,621 million respectively.

The Group and the HKT Limited Group enter into bundled sale contracts with customers in which, apart from the provision of telecommunications services, the Group and the HKT Limited Group have certain other performance obligations to customers such as the delivery of handsets, equipment and gifts.

Revenue recognition is subject to high degree of estimation uncertainty and significant inherent risk. Significant management's judgements were needed to appropriately identify the number of performance obligations included in the multiple-element arrangements, to estimate the stand-alone selling price of each performance obligation, and to allocate the total transaction prices from customers to each performance obligation of multiple-element arrangements based on its relative stand-alone selling price.

Significant effort was spent auditing the revenue recognised by TSS Business and Mobile Business due to the large volume of transactions, the complexity of the systems used, the significant judgements involved in the identification of performance obligations and the estimation of the stand-alone selling price of each performance obligation to allocate the total transaction prices to multiple-element arrangements.

Our procedures in relation to the judgements and estimates used in the recognition of revenue included:

- Obtaining an understanding of and evaluating the internal controls, and validating key controls in place on revenue recognition and assessing the inherent risk of material misstatement by considering the degree of estimation uncertainty and the judgement involved in determining assumptions to be applied;
- Assessing the appropriateness of management's assessments on the identification of performance obligations based on the contractual agreements and our knowledge of the business;
- Assessing the reasonableness of management's judgements and estimates used to determine the stand-alone selling price of each performance obligation and to allocate revenue to multiple-element arrangements with reference to observable market data;
- Testing, on a sample basis, the revenue transactions by tracing the transactions from the billing systems to supporting documents, such as underlying invoices, contractual agreements and evidence of cash receipts;
- Testing, on a sample basis, the calculation and allocation of total transaction prices to each performance obligation of multiple-element arrangements; and
- Assessing the adequacy of the disclosures related to revenue recognition in the context of HKFRSs disclosure requirements.

Based on the procedures performed, we considered that the judgements and estimates used in the recognition of revenue are supported by the available evidence.

Key Audit Matters (continued)

Key Audit Matter

How our audit addressed the Key Audit Matter

Impairment assessments for CGUs containing goodwill

Refer to note 18 to the HKT Trust and HKT Limited consolidated financial statements

As at 31 December 2023, the Group and the HKT Limited Group had goodwill amounting to HK\$49,806 million.

Goodwill was allocated to CGUs, and the recoverable amount of each CGU was determined by management based on value-in-use calculation using cash flow projections which is subject to high degree of estimation uncertainty and significant inherent risk. In carrying out the impairment assessments, significant management's judgements were used to appropriately identify CGUs and to determine the key assumptions, including average revenue growth rates, average EBITDA growth rates, terminal growth rates and discount rates used in the value-in-use calculations. Management has concluded that there is no impairment in respect of the goodwill in the current year.

Our procedures in relation to the judgements and estimates used in the impairment assessments included:

- Obtaining an understanding of the management's control procedures of the impairment assessments and assessing the inherent risk of material misstatement by considering the degree of estimation uncertainty and the judgement involved in determining assumptions to be applied;
- Assessing the reasonableness of management's identification
 of CGUs based on the Group's and the HKT Limited Group's
 accounting policies and our understanding of the Group's and
 the HKT Limited Group's businesses;
- Involving our internal expert in assessing the value-in-use calculation methodology in accordance with Hong Kong Accounting Standard 36 Impairment of Assets;
- Assessing the reasonableness of the key assumptions, including average revenue growth rates, average EBITDA growth rates, terminal growth rates and discount rates, based on our knowledge of the business and the observable market data of the industry and with the involvement of our internal expert, where applicable;
- Comparing the data in the cash flow projections to the relevant CGUs' historical performance, financial budgets and forecasts;
- Performing sensitivity analyses on the key assumptions to which the recoverable amounts are the most sensitive; and
- Assessing the adequacy of the disclosures related to the impairment assessments in the context of HKFRSs disclosure requirements.

Based on the procedures performed, we considered that the judgements and key assumptions used in the impairment assessments are supported by the available evidence.

Key Audit Matters (continued)

Key Audit Matter

How our audit addressed the Key Audit Matter

Income taxes

Refer to notes 12 and 32 to the HKT Trust and HKT Limited consolidated financial statements

The Group and the HKT Limited Group operate across several jurisdictions and are subject to Hong Kong and overseas taxes. From time to time, there are queries raised by relevant tax authorities in respect of the tax treatments of certain matters. Significant judgements were used to estimate the outcome of these matters and the appropriate amount of current income tax liabilities. These estimations are subject to high degree of estimation uncertainty and significant inherent risk.

The Group and the HKT Limited Group recognised deferred income tax assets of HK\$1,103 million related to available tax losses as at 31 December 2023. In assessing the amount of deferred income tax assets to be recognised, the Group and the HKT Limited Group have considered future taxable profits and business plans.

Our procedures in relation to the judgements and estimates used in the recognition of current income tax liabilities and deferred income tax assets included:

- Understanding management's internal controls and processes for the recognition of current income tax liabilities and deferred income tax assets and assessing the inherent risk of material misstatement by considering the degree of estimation uncertainty and the judgement involved in determining assumptions to be applied;
- Enquiring with management and assessing management's basis used to compute the current income tax liabilities and the estimated outcome of queries raised by relevant tax authorities;
- Assessing the appropriateness of the current income tax computation for the current year, according to the tax rules in the respective jurisdictions;
- Validating, on a sample basis, available tax losses, including the respective expiry periods to tax returns and tax correspondence of the relevant subsidiaries;
- Assessing the reasonableness of the recognition of deferred income tax assets and the future taxable profits by comparing the data in the future taxable profits projections to the historical performance and considering the reasonableness of the key assumptions, including revenue growth rates and EBITDA growth rates, based on our knowledge of the business and the observable market data of the industry, where applicable; and
- Assessing the adequacy of the disclosures related to the recognition of current income tax liabilities and deferred income tax assets in the context of HKFRSs disclosure requirements.

Based on the procedures performed, we considered that the judgements and assumptions used in the recognition of current income tax liabilities and deferred income tax assets are supported by the available evidence.

Other Information

The directors of HKT Management Limited (in its capacity as the trustee-manager of the HKT Trust) (the "Trustee-Manager") and the directors of the Company are responsible for the other information. The other information comprises all of the information included in the HKT Trust and HKT Limited 2023 annual report other than the HKT Trust and HKT Limited consolidated financial statements, the financial statements of HKT Management Limited and our auditor's reports thereon.

Our opinion on the HKT Trust and HKT Limited consolidated financial statements does not cover the other information and we do not express any form of assurance conclusion thereon.

In connection with our audit of the HKT Trust and HKT Limited consolidated financial statements, our responsibility is to read the other information and, in doing so, consider whether the other information is materially inconsistent with the HKT Trust and HKT Limited consolidated financial statements or our knowledge obtained in the audit, or otherwise appears to be materially misstated.

If, based on the work we have performed, we conclude that there is a material misstatement of this other information, we are required to report that fact. We have nothing to report in this regard.

Responsibilities of Directors and the Audit Committee for the HKT Trust and HKT Limited Consolidated Financial Statements

The directors of the Trustee-Manager and the directors of the Company are responsible for the preparation of the HKT Trust and HKT Limited consolidated financial statements that give a true and fair view in accordance with HKFRSs issued by the HKICPA and the disclosure requirements of the Hong Kong Companies Ordinance, and for such internal control as the directors determine is necessary to enable the preparation of the HKT Trust and HKT Limited consolidated financial statements that are free from material misstatement, whether due to fraud or error.

In preparing the HKT Trust and HKT Limited consolidated financial statements, the directors are responsible for assessing the Group's and the HKT Limited Group's ability to continue as a going concern, disclosing, as applicable, matters related to going concern and using the going concern basis of accounting unless the directors either intend to liquidate the Group and the HKT Limited Group or to cease operations, or have no realistic alternative but to do so.

The Audit Committee assists the directors in discharging their responsibilities for overseeing the Group's and the HKT Limited Group's financial reporting process.

Auditor's Responsibilities for the Audit of the HKT Trust and HKT Limited Consolidated Financial Statements

Our objectives are to obtain reasonable assurance about whether the HKT Trust and HKT Limited consolidated financial statements as a whole are free from material misstatement, whether due to fraud or error, and to issue an auditor's report that includes our opinion. We report our opinion solely to you, as a body, and for no other purpose. We do not assume responsibility towards or accept liability to any other person for the contents of this report. Reasonable assurance is a high level of assurance, but is not a guarantee that an audit conducted in accordance with HKSAs will always detect a material misstatement when it exists. Misstatements can arise from fraud or error and are considered material if, individually or in the aggregate, they could reasonably be expected to influence the economic decisions of users taken on the basis of these HKT Trust and HKT Limited consolidated financial statements.

As part of an audit in accordance with HKSAs, we exercise professional judgement and maintain professional scepticism throughout the audit. We also:

Identify and assess the risks of material misstatement of the HKT Trust and HKT Limited consolidated financial statements, whether
due to fraud or error, design and perform audit procedures responsive to those risks, and obtain audit evidence that is sufficient and
appropriate to provide a basis for our opinion. The risk of not detecting a material misstatement resulting from fraud is higher than for
one resulting from error, as fraud may involve collusion, forgery, intentional omissions, misrepresentations, or the override of internal
control.

Auditor's Responsibilities for the Audit of the HKT Trust and HKT Limited Consolidated Financial Statements (continued)

- Obtain an understanding of internal control relevant to the audit in order to design audit procedures that are appropriate in the
 circumstances, but not for the purpose of expressing an opinion on the effectiveness of the Group's and the HKT Limited Group's
 internal control
- Evaluate the appropriateness of accounting policies used and the reasonableness of accounting estimates and related disclosures
 made by the directors.
- Conclude on the appropriateness of the directors' use of the going concern basis of accounting and, based on the audit evidence obtained, whether a material uncertainty exists related to events or conditions that may cast significant doubt on the Group's and the HKT Limited Group's ability to continue as a going concern. If we conclude that a material uncertainty exists, we are required to draw attention in our auditor's report to the related disclosures in the HKT Trust and HKT Limited consolidated financial statements or, if such disclosures are inadequate, to modify our opinion. Our conclusions are based on the audit evidence obtained up to the date of our auditor's report. However, future events or conditions may cause the Group and the HKT Limited Group to cease to continue as a going concern.
- Evaluate the overall presentation, structure and content of the HKT Trust and HKT Limited consolidated financial statements, including the disclosures, and whether the HKT Trust and HKT Limited consolidated financial statements represent the underlying transactions and events in a manner that achieves fair presentation.
- Obtain sufficient appropriate audit evidence regarding the financial information of the entities or business activities within the Group and the HKT Limited Group to express an opinion on the HKT Trust and HKT Limited consolidated financial statements. We are responsible for the direction, supervision and performance of the group audit. We remain solely responsible for our audit opinion.

We communicate with the Audit Committee regarding, among other matters, the planned scope and timing of the audit and significant audit findings, including any significant deficiencies in internal control that we identify during our audit.

We also provide the Audit Committee with a statement that we have complied with relevant ethical requirements regarding independence, and to communicate with them all relationships and other matters that may reasonably be thought to bear on our independence, and where applicable, actions taken to eliminate threats or safeguards applied.

From the matters communicated with the Audit Committee, we determine those matters that were of most significance in the audit of the HKT Trust and HKT Limited consolidated financial statements of the current period and are therefore the key audit matters. We describe these matters in our auditor's report unless law or regulation precludes public disclosure about the matter or when, in extremely rare circumstances, we determine that a matter should not be communicated in our report because the adverse consequences of doing so would reasonably be expected to outweigh the public interest benefits of such communication.

The engagement partner on the audit resulting in this independent auditor's report is Ng Ka Ho.

PricewaterhouseCoopers

Certified Public Accountants

Hong Kong, 22 February 2024

CONSOLIDATED INCOME STATEMENT OF HKT TRUST AND OF HKT LIMITED

For the year ended 31 December 2023

In HK\$ million (except for earnings per Share Stapled Unit/share of the Company)	Note(s)	2022	2023
Revenue	7, 8	34,125	34,330
Cost of sales	9(b)	(17,094)	(17,454)
General and administrative expenses	9(c)	(9,777)	(9,130)
Other (losses)/gains, net		(8)	10
Finance costs, net	10	(1,589)	(2,134)
Share of results of associates		(106)	(108)
Share of results of joint ventures		9	(6)
Profit before income tax	7, 9	5,560	5,508
Income tax	12	(641)	(496)
Profit for the year		4,919	5,012
Profit attributable to:			
Holders of Share Stapled Units/shares of the Company		4,901	4,991
Non-controlling interests		18	21
Profit for the year		4,919	5,012
Earnings per Share Stapled Unit/share of the Company	14		
Basic		64.71 cents	65.89 cents
Diluted		64.70 cents	65.88 cents

The notes on pages 101 to 189 form part of the consolidated financial statements. As explained in note 1, the consolidated financial statements of the HKT Trust and the consolidated financial statements of HKT Limited are presented together.

CONSOLIDATED STATEMENT OF COMPREHENSIVE INCOME OF HKT TRUST AND OF HKT LIMITED

For the year ended 31 December 2023

In HK\$ million	2022	2023
Profit for the year	4,919	5,012
Other comprehensive (loss)/income		
Item that will not be reclassified subsequently to consolidated income statement:		
Change in fair value of a financial asset at fair value through other comprehensive income	_	(17)
Items that have been reclassified or may be reclassified subsequently to		
consolidated income statement:		
Translation exchange differences:		
 exchange differences on translating foreign operations of subsidiaries 	(74)	24
 exchange differences on translating foreign operations of joint ventures 	(24)	_
Cash flow hedges:		
– effective portion of changes in fair value	(46)	(179)
- transfer from equity to consolidated income statement	101	(147)
Costs of hedging	(114)	(41)
Other comprehensive loss for the year	(157)	(360)
Total comprehensive income for the year	4,762	4,652
Attributable to:		
Holders of Share Stapled Units/shares of the Company	4,744	4,631
Non-controlling interests	18	21
Total comprehensive income for the year	4,762	4,652

The notes on pages 101 to 189 form part of the consolidated financial statements. As explained in note 1, the consolidated financial statements of the HKT Trust and the consolidated financial statements of HKT Limited are presented together.

CONSOLIDATED STATEMENT OF CHANGES IN EQUITY OF HKT TRUST AND OF HKT LIMITED For the year ended 31 December 2023

			2022	
		Attributable to holders of		
		Share Stapled		
		Units/shares of	Non-controlling	
In HK\$ million	Note	the Company	interests	Total equity
As at 1 January 2022		37,141	56	37,197
Total comprehensive income for the year				
Profit for the year		4,901	18	4,919
Other comprehensive (loss)/income				
Items that have been reclassified or may be reclassified				
subsequently to consolidated income statement:				
Translation exchange differences:				
 exchange differences on translating foreign operations of 				
subsidiaries		(74)	-	(74)
 exchange differences on translating foreign operations of 				
joint ventures		(24)	-	(24)
Cash flow hedges:				
- effective portion of changes in fair value	28(c)	(46)	_	(46)
- transfer from equity to consolidated income statement	28(c)	101	_	101
Costs of hedging	28(c)	(114)	_	(114)
Other comprehensive loss		(157)	_	(157)
Total comprehensive income for the year		4,744	18	4,762
Transactions with equity holders				
Issue of Share Stapled Units/shares of the Company under				
the HKT Share Stapled Units Subscription Scheme	30(a)(i)	43	-	43
Purchase/Subscription of Share Stapled Units under the				
Share Stapled Units Award Schemes		(48)	_	(48)
Receipt of shares of PCCW Limited ("PCCW Shares") under				
the PCCW Subscription Scheme		36	_	36
Employee share-based compensation		16	-	16
Distribution/Dividend for Share Stapled Units/shares of the Company				
granted under the Share Stapled Units Award Schemes		(2)		(2)
Distribution/Dividend paid in respect of the previous year	13	(3,186)	_	(3,186)
Interim distribution/dividend declared and paid in respect of		/·		/\
the current year	13	(2,375)	_	(2,375)
Dividends declared and paid to non-controlling shareholders			(1.4)	(4.4)
of subsidiaries		_	(14)	(14)
Total transactions with equity holders		(5,516)	(14)	(5,530)
As at 31 December 2022		36,369	60	36,429

2023

In HK\$ million	Note	Attributable to holders of Share Stapled Units/shares of the Company	Non-controlling interests	Total equity
As at 1 January 2023		36,369	60	36,429
Total comprehensive income for the year Profit for the year		4,991	21	5,012
Other comprehensive (loss)/income Item that will not be reclassified subsequently to consolidated income statement: Change in fair value of a financial asset at fair value through other comprehensive income Items that have been reclassified or may be reclassified		(17)	-	(17)
subsequently to consolidated income statement: Exchange differences on translating foreign operations of subsidiaries Cash flow hedges:		24	-	24
- effective portion of changes in fair value - transfer from equity to consolidated income statement Costs of hedging	28(c) 28(c) 28(c)	(179) (147) (41)	- - -	(179) (147) (41)
Other comprehensive loss		(360)	_	(360)
Total comprehensive income for the year		4,631	21	4,652
Transactions with equity holders Purchase of Share Stapled Units under the Share Stapled Units Award Schemes Employee share-based compensation		(4) 14	<u>-</u> -	(4) 14
Distribution/Dividend for Share Stapled Units/shares of the Company granted under the Share Stapled Units Award Schemes Distribution/Dividend paid in respect of the previous year Interim distribution/dividend declared and paid in respect of	13	(2) (3,269)	-	(2) (3,269)
the current year Dividends declared and paid to the non-controlling shareholder of a subsidiary	13	(2,427)	- (11)	(2,427)
Total transactions with equity holders		(5,688)	(11)	(5,699)
As at 31 December 2023		35,312	70	35,382

The notes on pages 101 to 189 form part of the consolidated financial statements. As explained in note 1, the consolidated financial statements of the HKT Trust and the consolidated financial statements of HKT Limited are presented together.

CONSOLIDATED STATEMENT OF FINANCIAL POSITION OF HKT TRUST AND OF HKT LIMITED

As at 31 December 2023

In HK\$ million	Note	2022	2023
ASSETS AND LIABILITIES			
Non-current assets			
Property, plant and equipment	15	26,286	27,278
Right-of-use assets	16	1,897	1,988
Interests in leasehold land	17	177	165
Goodwill	18	49,803	49,806
Intangible assets	19	16,415	17,675
Fulfilment costs		1,658	1,925
Customer acquisition costs		864	912
Contract assets		285	324
Interests in associates	20	410	484
Interests in joint ventures	21	493	478
Financial assets at fair value through other comprehensive income	22	147	130
Financial assets at fair value through profit or loss	23	34	28
Derivative financial instruments	28	27	29
Deferred income tax assets	32	968	895
Other non-current assets	25	571	558
		100,035	102,675
Current assets			
Inventories	26(a)	1,607	959
Prepayments, deposits and other current assets	26(b)	3,079	3,176
Contract assets	20(b)	637	511
Trade receivables, net	26(c)	3,254	2,838
	26(c) 6(c)	3,25 4 25	2,030
Amounts due from related companies Financial assets at fair value through profit or loss	23	12	15
Derivative financial instruments			15
Tax recoverable	28	58	-
Restricted cash	OC(4)	275	2
	26(d)	375	211
Short-term deposits	24/)	116	79
Cash and cash equivalents	34(c)	1,997	1,630
		11,160	9,443
Current liabilities			
Short-term borrowings	26(e)	(3,950)	(1,049)
Trade payables	26(f)	(5,500)	(5,781)
Accruals and other payables		(5,973)	(6,002)
Derivative financial instrument	28	(98)	(151)
Carrier licence fee liabilities	33	(331)	(338)
Amount due to a fellow subsidiary	6(c)	(2,049)	(2,349)
Amounts due to related companies	6(c)	(54)	(84)
Advances from customers		(286)	(279)
Contract liabilities		(1,410)	(1,450)
Lease liabilities		(1,049)	(1,070)
Current income tax liabilities		(1,909)	(1,576)
		(22,609)	(20,129)

In HK\$ million	Note	2022	2023
Non-current liabilities			
Long-term borrowings	27	(39,888)	(43,518)
Derivative financial instruments	28	(223)	(602)
Deferred income tax liabilities	32	(5,048)	(5,498)
Carrier licence fee liabilities	33	(3,340)	(3,086)
Contract liabilities		(1,031)	(980)
Lease liabilities		(925)	(979)
Other long-term liabilities		(1,702)	(1,944)
		(52,157)	(56,607)
Net assets		36,429	35,382
CAPITAL AND RESERVES			
Share capital	30(a)	8	8
Reserves	31	36,361	35,304
Equity attributable to holders of Share Stapled Units/shares of the Company		36,369	35,312
Non-controlling interests	24(b)	60	70
Total equity		36,429	35,382

Approved and authorised for issue by the boards of directors of HKT Management Limited and HKT Limited (collectively, the "Boards") on 22 February 2024 and signed on behalf of the Boards by

Li Tzar Kai, Richard

Director

Hui Hon Hing, Susanna Director

The notes on pages 101 to 189 form part of the consolidated financial statements. As explained in note 1, the consolidated financial statements of the HKT Trust and the consolidated financial statements of HKT Limited are presented together.

CONSOLIDATED STATEMENT OF CASH FLOWS OF HKT TRUST AND OF HKT LIMITED

For the year ended 31 December 2023

In HK\$ million	Note	2022	2023
NET CASH GENERATED FROM OPERATING ACTIVITIES	34(a)	10,691	11,261
INVESTING ACTIVITIES			
Proceeds from disposal of property, plant and equipment		4	6
Purchases of property, plant and equipment		(2,253)	(2,138)
Additions of intangible assets		(2,747)	(2,897)
Investment in an associate		(156)	(129)
Investment in a joint venture		_	(30)
Loans to a joint venture		(46)	(63)
Decrease in short-term deposits with maturity more than three months		356	37
NET CASH USED IN INVESTING ACTIVITIES		(4,842)	(5,214)
FINANCING ACTIVITIES			
New borrowings raised	34(b)	22,803	22,983
Finance costs paid	34(b)	(899)	(1,599)
Repayments of borrowings	34(b)	(22,502)	(22,994)
Payment for lease liabilities (including interest)	34(b)	(1,389)	(1,430)
Movement in amount due to a fellow subsidiary	34(b)	1,306	2,312
Movement in amount due to a related company	34(b)	(7)	29
Proceeds from issuance of Share Stapled Units/shares of the Company		43	_
Distributions/Dividends paid to holders of Share Stapled Units/shareholders of			
the Company	13	(5,561)	(5,696)
Dividends paid to non-controlling shareholders of subsidiaries		(14)	(11)
NET CASH USED IN FINANCING ACTIVITIES		(6,220)	(6,406)
NET DECREASE IN CASH AND CASH EQUIVALENTS		(371)	(359)
Exchange differences		(43)	(8)
CASH AND CASH EQUIVALENTS			
Beginning of year		2,411	1,997
End of year	34(c)	1,997	1,630

The notes on pages 101 to 189 form part of the consolidated financial statements. As explained in note 1, the consolidated financial statements of the HKT Trust and the consolidated financial statements of HKT Limited are presented together.

NOTES TO THE HKT TRUST AND HKT LIMITED CONSOLIDATED FINANCIAL STATEMENTS

31 December 2023

1 BASIS OF PRESENTATION

In accordance with the Trust Deed (as defined below), HKT Trust (the "HKT Trust") and HKT Limited (the "Company") are each required to prepare their own sets of financial statements on a consolidated basis. The HKT Trust consolidated financial statements for the year ended 31 December 2023 comprise the consolidated financial statements of the HKT Trust, the Company and its subsidiaries (together the "Group"), and the Group's interests in associates and joint ventures. The HKT Limited consolidated financial statements for the year ended 31 December 2023 comprise the consolidated financial statements of the Company and its subsidiaries (together the "HKT Limited Group") and the HKT Limited Group's interests in associates and joint ventures, and the Company's statement of financial position.

The HKT Trust controls the Company and the sole activity of the HKT Trust during the year ended 31 December 2023 was investing in the Company. Therefore, the consolidated financial results and financial position that would be presented in the consolidated financial statements of the HKT Trust are identical to the consolidated financial results and financial position of the Company with the only differences being disclosures of the capital of the Company. The directors of the Trustee-Manager (as defined below) and the directors of the Company believe therefore that it is clearer to present the consolidated financial statements of the HKT Trust and the consolidated financial statements of the Company are presented together to the extent they are identical and are hereinafter referred to as the "HKT Trust and HKT Limited consolidated financial statements".

The consolidated income statements, consolidated statements of comprehensive income, consolidated statements of financial position, consolidated statements of changes in equity, consolidated statements of cash flows, material accounting policies and the related explanatory information are common to the HKT Trust and the Company. The HKT Limited consolidated financial statements also include the stand-alone statement of financial position of the Company as shown in note 5, and the relevant explanatory information in note 30 where information specific to the Company are disclosed separately.

The Group and the HKT Limited Group are referred to as the "Groups".

2 GENERAL INFORMATION

The HKT Trust is constituted by a Hong Kong law governed trust deed as supplemented, amended or substituted from time to time (the "Trust Deed"), entered into between HKT Management Limited (in its capacity as the trustee-manager of the HKT Trust) (the "Trustee-Manager") and the Company. Under the Trust Deed, the Trustee-Manager has been appointed as the trustee and manager of the HKT Trust. The scope of activities of the HKT Trust specified in the Trust Deed is essentially limited to investing in the Company and all the issued and paid-up ordinary shares of the Company are held by the HKT Trust. The Company was incorporated in the Cayman Islands as an exempted company with limited liability under the Companies Law, Cap. 22 (Law 3 of 1961, as consolidated and revised) of the Cayman Islands on 14 June 2011. The Company has established a principal place of business in the Hong Kong Special Administrative Region ("Hong Kong") at 39th Floor, PCCW Tower, Taikoo Place, 979 King's Road, Quarry Bay, Hong Kong and is registered as a non-Hong Kong company. The HKT Limited Group is principally engaged in the provision of technology and telecommunications and related services including enterprise solutions, consumer mobile, total home solutions, healthtech services, media entertainment (the "Pay TV business") and other new businesses such as The Club's loyalty platform and HKT Financial Services. It operates primarily in Hong Kong, and also serves customers in mainland China and other parts of the world.

The share stapled units (the "Share Stapled Units") structure comprises: (a) a unit in the HKT Trust; (b) a beneficial interest in a specifically identified ordinary share in the Company which is "linked" to the unit and held by the Trustee-Manager as legal owner in its capacity as the trustee-manager of the HKT Trust; and (c) a specifically identified preference share in the Company which is "stapled" to the unit. The Share Stapled Units, which are jointly issued by the HKT Trust and the Company, are listed on the Main Board of The Stock Exchange of Hong Kong Limited (the "Stock Exchange").

The ultimate holding company of both the HKT Trust and the Company is PCCW Limited ("PCCW"), a company incorporated in Hong Kong with its shares listed on the Main Board of the Stock Exchange and traded in the form of American Depositary Receipts on the OTC Markets Group Inc. in the United States.

These financial statements are presented in Hong Kong dollars, unless otherwise stated.

31 December 2023

3 BASIS OF PREPARATION AND MATERIAL ACCOUNTING POLICIES

a. Statement of compliance

The HKT Trust and HKT Limited consolidated financial statements have been prepared in accordance with all applicable Hong Kong Financial Reporting Standards, which is a collective term for all individual Hong Kong Financial Reporting Standards ("HKFRSs"), Hong Kong Accounting Standards ("HKASs") and Interpretations issued by the Hong Kong Institute of Certified Public Accountants ("HKICPA"), accounting principles generally accepted in Hong Kong and the disclosure requirements of the Hong Kong Companies Ordinance (Cap. 622). A summary of the material accounting policies adopted by the Groups is set out below.

b. Basis of preparation of the financial statements

The following amended Hong Kong Financial Reporting Standards are adopted for the financial year beginning 1 January 2023, but have no material effect on the Groups' reported results and financial position for the current and prior accounting periods.

- HKAS 1 (Revised) (Amendments), Presentation of Financial Statements
- HKAS 8 (Amendments), Accounting Policies, Changes in Accounting Estimates and Errors
- HKAS 12 (Amendments), Income Taxes
- HKFRS 17 and HKFRS 17 (Amendments), Insurance Contracts

The amendments to HKAS 12 require disclosure about income tax arising from Pillar Two model rules ("Pillar Two Income Taxes") published by the Organisation for Economic Co-operation and Development ("OECD"), see note 12(c).

The Groups have not early adopted any new or amended Hong Kong Financial Reporting Standards that are not yet effective for the current accounting period, details of which are set out in note 40.

The consolidated financial statements for the year ended 31 December 2023 comprise the financial statements of the Groups, and the Groups' interests in associates and joint ventures.

The measurement basis used in the preparation of the financial statements is the historical cost basis, except that the following assets and liabilities are stated at fair value as explained in the accounting policies set out below:

- financial assets at fair value through profit or loss (see note 3(n));
- financial assets at fair value through other comprehensive income (see note 3(n)); and
- derivative financial instruments (see note 3(p)).

As at 31 December 2023, the current liabilities of the Groups exceeded their current assets by HK\$10,686 million. Included in the current liabilities were (i) short-term borrowings of HK\$1,049 million, which represented borrowings with maturity dates fall due within the next 12-month period and the Groups have arrangements to refinance this balance via long-term borrowings; and (ii) current portion of contract liabilities of HK\$1,450 million recognised for which no direct cash settlement is required but will gradually reduce over the contract terms through the satisfaction of performance obligations. Also, considering the Groups' ability to generate net operating cash inflows and raise additional debt financing, and the undrawn banking facilities totalling HK\$12,733 million as at 31 December 2023, management considers the Groups are able to meet their liabilities as and when they fall due within the next 12-month period. Accordingly, these consolidated financial statements have been prepared on a going concern basis.

The preparation of financial statements in conformity with Hong Kong Financial Reporting Standards requires management to make judgements, estimates and assumptions that affect the application of accounting policies and reported amounts of assets, liabilities, income and expenses. The estimates and associated assumptions are based on historical experience and various other factors that are believed to be reasonable under the circumstances, the results of which form the basis of judgements about the carrying amounts of assets and liabilities that are not readily apparent from other sources. Actual results may differ from these estimates.

3 BASIS OF PREPARATION AND MATERIAL ACCOUNTING POLICIES (CONTINUED)

b. Basis of preparation of the financial statements (continued)

The estimates and underlying assumptions are reviewed on an ongoing basis. Revisions to accounting estimates are recognised in the period in which the estimate is revised if the revision affects only that period, or in the period of the revision and future periods if the revision affects both current and future periods.

Judgements made by management in the application of Hong Kong Financial Reporting Standards that have significant effect on the HKT Trust and HKT Limited consolidated financial statements and estimates with a significant risk of material adjustment in the next year are discussed in note 4.

c. Subsidiaries and non-controlling interests

Subsidiaries are entities (including structured entities) controlled by the Groups. Control exists when the Groups are exposed to, or have rights to, variable returns from their involvement with the entity and have the ability to affect those returns through their power over the entity.

An interest in a subsidiary is consolidated into the HKT Trust and HKT Limited consolidated financial statements from the date that control commences until the date that control ceases.

The acquisition method of accounting is used to account for the acquisition of subsidiaries by the Groups. The cost of an acquisition is measured as the aggregate fair value of the assets transferred, equity instruments issued and liabilities incurred or assumed at the date of exchange. The consideration transferred includes the fair value of any asset, liability or equity resulting from a contingent consideration arrangement. A subsequent change to the fair value of the contingent consideration that is deemed to be an asset or a liability is recognised in accordance with HKFRS 9 (2014) *Financial Instruments* in the consolidated income statement. Contingent consideration that is classified as equity is not remeasured, and its subsequent settlement is accounted for within equity.

Acquisition-related costs are expensed as incurred. Identifiable assets acquired and liabilities and contingent liabilities assumed in a business combination are measured initially at their fair values at the acquisition date. On an acquisition-by-acquisition basis, the Groups recognise any non-controlling interest in the acquiree either at fair value or at the non-controlling interest's proportionate share of the acquiree's net assets. All other components of non-controlling interests are measured at their acquisition-date fair value, unless another measurement basis is required by Hong Kong Financial Reporting Standards.

The excess of the consideration transferred, the amount of any non-controlling interest in the acquiree and the acquisition-date fair value of any previous equity interest in the acquiree over the fair value of the identifiable net assets acquired is recorded as goodwill (see note 3(i)). If this is less than the fair value of the net assets of the subsidiary acquired in the case of a bargain purchase, the difference is recognised directly in the consolidated income statement. Where businesses are acquired and fair values of the net assets of the acquired business are finalised within 12 months of the acquisition date, all fair value adjustments are recorded with effect from the date of acquisition and consequently may result in the restatement of previously reported financial results.

If the business combination is achieved in stages, the acquisition-date carrying amount of the acquirer's previously held equity interest in the acquiree is remeasured to fair value at the acquisition date; any gains or losses arising from such remeasurement are recognised in the consolidated income statement.

The Groups treat transactions with non-controlling interests that do not result in a loss of control as transactions with equity holders of the Groups. The difference between the fair value of any consideration paid and the relevant share acquired of the carrying amount of net assets of the subsidiary is recorded in equity. Gains or losses on disposals to non-controlling interests are also recorded in equity.

For subsidiaries which have accounting year ends different from the Groups, the subsidiaries prepare, for the purpose of consolidation, financial statements up to and as at the same date as the Groups.

Adjustments are made to the financial statements of subsidiaries when necessary to align their accounting policies to ensure consistency with policies adopted by the Groups.

31 December 2023

3 BASIS OF PREPARATION AND MATERIAL ACCOUNTING POLICIES (CONTINUED)

c. Subsidiaries and non-controlling interests (continued)

Intra-group balances and transactions and any unrealised profits arising from intra-group transactions are eliminated in full in preparing the HKT Trust and HKT Limited consolidated financial statements. Unrealised losses resulting from intra-group transactions are eliminated in the same way as unrealised profits.

In the Company's statement of financial position, interests in subsidiaries are stated at cost less impairment losses. Cost includes direct attributable costs of investment. Cost is adjusted to reflect changes in consideration arising from contingent consideration amendments. The results of subsidiaries are accounted for by the Company on the basis of dividends received and receivable.

d. Associates

An associate is an entity over which the Groups have significant influence but not control, generally accompanying a shareholding of between 20% and 50% of the voting rights.

Investments in associates are accounted for in the HKT Trust and HKT Limited consolidated financial statements using the equity method and are initially recorded at cost. The Groups' interests in associates include goodwill identified on acquisition, net of any accumulated impairment loss and adjust thereafter for the post-acquisition changes in the Groups' share of the associates' net assets. The consolidated income statement includes the Groups' share of post-acquisition, post-tax results of the associates and any impairment losses for the year. The consolidated statement of comprehensive income includes the Groups' share of the post-acquisition, post-tax items of the associates' other comprehensive income.

When the Groups' share of losses exceeds their interest in the associate, the Groups' interest is reduced to nil and recognition of further losses is discontinued except to the extent that the Groups have incurred legal or constructive obligations or made payments on behalf of the associate. For this purpose, the Groups' interest in the associate is the carrying amount of the investment using the equity method together with the Groups' long-term interests that in substance form part of the Groups' net interest in the associate.

Unrealised profits and losses resulting from transactions between the Groups and their associates are eliminated to the extent of the Groups' interests in the associates, except where unrealised losses provide evidence of an impairment of the asset transferred, in which case they are recognised immediately in the consolidated income statement.

If the ownership interest in an associate is reduced but significant influence is retained, only a proportionate share of the amounts previously recognised in other comprehensive income is reclassified to the consolidated income statement where appropriate.

Adjustments are made to the financial statements of associates when necessary to align their accounting policies to ensure consistency with policies adopted by the Groups.

e. Joint arrangements

The Groups apply HKFRS 11 *Joint Arrangements* to all joint arrangements. Under HKFRS 11, joint arrangements are classified as either joint ventures or joint operations depending on the contractual rights and obligations of each investor.

The Groups classify joint arrangements as joint ventures when the Groups have rights to the net assets of the joint arrangement.

Investments in joint ventures are accounted for in the HKT Trust and HKT Limited consolidated financial statements using the equity method, as described in note 3(d).

Adjustments are made to the financial statements of joint ventures when necessary to align their accounting policies to ensure consistency with policies adopted by the Groups.

3 BASIS OF PREPARATION AND MATERIAL ACCOUNTING POLICIES (CONTINUED)

f. Gaining or losing control

When the Groups cease to have control, any retained interest in the entity is remeasured to its fair value at the date when control is lost, with the change in carrying amount recognised in the consolidated income statement. The fair value is the initial carrying amount for the purposes of subsequently accounting for the retained interest as an associate, joint arrangement or financial asset. In addition, any amounts previously recognised in other comprehensive income in respect of that entity are accounted for as if the Groups had disposed of the related assets or liabilities. This may mean that amounts previously recognised in other comprehensive income are reclassified to the consolidated income statement.

g. Property, plant and equipment

The following items of property, plant and equipment are stated in the consolidated statement of financial position at cost less accumulated depreciation and impairment losses (see note 3(o)(ii)):

- buildings held for own use which are situated on leasehold land, where the fair value of the building could be measured separately from the fair value of the leasehold land at the inception of the lease (see note 3(h)); and
- other items of plant and equipment.

The cost of an item of property, plant and equipment comprises (i) its purchase price, (ii) any directly attributable costs of bringing the asset to its working condition and location for its intended use, and (iii) the initial estimate at the time of installation and during the period of use, where relevant, of the costs of dismantling and removing the items and restoring the site on which they are located.

Subsequent costs are included in the carrying amount of an item of property, plant and equipment or recognised as a separate item of property, plant and equipment, as appropriate, only when it is probable that future economic benefits associated with the item will flow to the Groups and the cost of the item can be measured reliably. All other costs, such as repairs and maintenance and overhaul costs, are recognised in the consolidated income statement as an expense in the period in which they are incurred.

Gains or losses arising from the retirement or disposal of an item of property, plant and equipment are determined as the difference between the net disposal proceeds and the carrying amount of the item and are recognised in the consolidated income statement on the date of retirement or disposal.

Projects under construction are not depreciated. Depreciation on other property, plant and equipment is calculated to write off the cost of items of property, plant and equipment, less their expected residual value, if any, using the straight-line method over their estimated useful lives as follows:

Buildings Over the shorter of the unexpired term of land lease and the estimated useful life

Exchange equipment 5 to 25 years
Transmission plant 5 to 50 years
Other plant and equipment 1 to 20 years

The assets' useful lives and residual values, if any, are reviewed, and adjusted if appropriate, at the end of each reporting period.

NOTES TO THE HKT TRUST AND HKT LIMITED CONSOLIDATED FINANCIAL STATEMENTS (CONTINUED)

31 December 2023

3 BASIS OF PREPARATION AND MATERIAL ACCOUNTING POLICIES (CONTINUED)

Leased assets

An arrangement, comprising a transaction or a series of transactions, is or contains a lease if the Groups determine that the arrangement conveys a right to control the use of an identified asset for a period of time in exchange for consideration. Such determination is made on an evaluation of the substance of the arrangement, regardless of whether the arrangements take the legal form of a lease.

i. Assets leased to the Groups

Leases are initially recognised as a right-of-use asset/interest in leasehold land and corresponding liability, where applicable, at the date of which the leased asset is available for use by the Groups. Each lease payment is allocated between the liability and finance cost. The finance cost is charged to the consolidated income statement over the lease term so as to produce a constant periodic rate of interest on the remaining balance of the liability for each period. The right-of-use asset is depreciated on a straight-line basis over the shorter of the asset's useful life and the lease term. Interest in leasehold land is amortised on a straight-line basis over the lease term.

The Groups have elected the practical expedient not to separate lease and non-lease components of certain class of underlying assets and account for whole as a single lease component in the measurement of lease liabilities and right-of-use assets.

Assets leased to the Groups and the corresponding liabilities are initially measured on a present value basis. Lease liabilities include the net present value of the following lease payments:

- fixed payments (including in-substance fixed payments), less any lease incentives receivable;
- variable lease payments that are based on an index or a rate; and
- payments of penalties for terminating the lease, if the lease term reflects the Groups, as lessees, exercising an option to terminate the lease.

Lease payments to be made under reasonably certain extension options are also included in the measurement of the liability.

The lease payments are discounted using the interest rate implicit in the lease, if that rate can be determined, or the incremental borrowing rate of respective entities. Right-of-use assets are measured at cost comprising the following:

- the amount of the initial measurement of lease liabilities;
- any lease payments made at or before the commencement date, less any lease incentives received;
- any initial direct costs; and
- restoration costs.

Payments associated with short-term leases and leases of low-value assets are recognised on a straight-line basis as an expense in the consolidated income statement. Short-term leases are leases with a lease term of 12 months or less. Low-value assets comprise equipment and small items of office furniture.

h. Leased assets (continued)

ii. Assets leased out by the Groups

A lease is classified as a finance lease if it transfers substantially all the risks and rewards incidental to ownership of an underlying asset. A lease is classified as an operating lease if it does not transfer substantially all the risks and rewards incidental to ownership of an underlying asset.

Where the Groups lease out assets under operating leases, the assets are included in the consolidated statement of financial position according to their nature and, where applicable, are depreciated in accordance with the Groups' depreciation policies. Impairment losses are accounted for in accordance with the accounting policy as set out in note 3(o)(ii). Revenue arising from operating leases is recognised in the consolidated income statement in equal instalments over the accounting periods covered by the lease term. Lease incentives granted are recognised in the consolidated income statement as an integral part of the aggregate net lease payments receivable. Contingent rentals are recognised as income in the accounting period in which they are earned.

i. Goodwill

Goodwill represents the excess of the cost of the consideration transferred, the amount of any non-controlling interest in the acquiree and the acquisition-date fair value of any previous equity interest in the acquiree over the Groups' interest in the net fair value of the acquiree's identifiable assets, liabilities and contingent liabilities at the date of acquisition.

Goodwill is stated in the consolidated statement of financial position at cost less accumulated impairment losses. Goodwill is allocated to cash-generating units ("CGUs") and is tested at least annually for impairment (see note 3(o)(ii)). In respect of associates and joint ventures, the carrying amount of goodwill is included in the carrying amount of the interests in associates and joint ventures.

On disposal of a CGU or part of a CGU, an associate or a joint venture during the year, any attributable amount of purchased goodwill is included in the calculation of the gain or loss on disposal.

j. Intangible assets (other than goodwill)

i. Carrier licences

Carrier licences to establish and maintain the telecommunications network and to provide telecommunications services are recorded as intangible assets. Upon the issuance of the licence, the cost thereof, which is the discounted value of the minimum annual fees payable over the period of the licence and directly attributable costs of preparing the asset for its intended use, is recorded as an intangible asset together with the related obligations. Where the Groups have the right to return a licence and expect to do so, the asset and the related obligation recorded reflect the expected period that the licence will be held. Amortisation is provided on a straight-line basis over the estimated useful life of the licence, commencing from the date of launch of the relevant telecommunications services.

The difference between the discounted value of the minimum annual fees and the total minimum annual fee payments represents the effective cost of financing. Such finance cost will be charged to the consolidated income statement in the period in which it is incurred using the effective interest method.

Variable annual payments on top of the minimum annual payments, if any, are recognised in the consolidated income statement as incurred.

31 December 2023

3 BASIS OF PREPARATION AND MATERIAL ACCOUNTING POLICIES (CONTINUED)

j. Intangible assets (other than goodwill) (continued)

ii. Capitalised programme costs

Costs incurred to produce or acquire television rights, for which the Groups can determine the broadcasting schedules, are capitalised as intangible assets. The intangible assets are amortised on an accelerated basis over the shorter of the expected economic life of 1 to 5 years and the licence period. Other costs incurred for the transmission rights for showing programmes, sports events and films on the Groups' television channels, including sport rights for multiple seasons or competitions, of which the broadcasting schedules are determined by the content providers, are recognised in the consolidated income statement on a straight-line basis over the period of transmission rights across the season or competition. Other payments of programme costs made in advance or in arrears are recognised in the consolidated statement of financial position as prepayments, deposits and other current assets or accruals and other payables, as appropriate.

iii. Software

Costs incurred to acquire, develop or enhance scientific or technical knowledge, and design and implement new process or systems, licences and market knowledge are capitalised as intangible assets if they are identifiable and the Groups have power to obtain future economic benefits flowing from the underlying resource.

Development costs that are directly attributable to the design and testing of the identifiable software are capitalised as intangible assets if the following criteria are met:

- it is technically feasible to complete the software so that it will be available for use;
- adequate technical, financial and other resources are available to complete the development and to use the software;
- the costs attributable to acquisition, development and enhancement of the software can be reliably measured; and
- the Groups have power to obtain future economic benefits flowing from the underlying resource.

Development costs that do not meet the above criteria are expensed in the consolidated income statement as incurred.

Capitalised software costs are amortised on a straight-line basis over the estimated useful life of 8 to 10 years.

iv. Other intangible assets

Other intangible assets that are acquired by the Groups are stated in the consolidated statement of financial position at cost less accumulated amortisation (where the estimated useful life is finite) and impairment losses (see note 3(o)(ii)). Expenditures on internally generated goodwill and brands are recognised as expenses in the period in which they are incurred.

Amortisation of intangible assets with finite useful lives is charged to the consolidated income statement on a straight-line basis over their estimated useful lives. The following intangible assets with finite useful lives are amortised from the date they are available for use and their estimated useful lives are as follows:

Trademarks 20 years
Customer base 8 to 10 years

The assets' useful lives and their amortisation methods are reviewed annually.

k. Fulfilment costs

Direct costs incurred in fulfilling a contract with a customer, which mainly comprise setup and related costs in respect of the Groups' telecommunications and pay-TV services, are capitalised as an asset to the extent that the cost generates or enhances resources of the Groups that will be used in satisfying performance obligations in the future and are expected to be recovered. Fulfilment costs are amortised on a straight-line basis over the expected life of the customer contract.

I. Customer acquisition costs

Incremental costs incurred to obtain a contract with a customer, which mainly comprise sales commission, are capitalised as customer acquisition costs if the Groups expect to recover those costs. Costs of obtaining a contract are amortised on a systematic basis over the expected life of the customer contract.

m. Contract assets/liabilities

Customer pays according to a pre-agreed payment schedule. If the performance obligations fulfilled by the Groups exceed the total non-refundable payments received and unconditional rights to contract consideration to date, a contract asset is recognised. If the total non-refundable payments received and unconditional rights to contract consideration to date exceed the performance obligation fulfilled, a contract liability is recognised. The contract assets are transferred to receivables when the Groups' rights to the contract consideration become unconditional.

Advances from customers represent refundable customer advances, please refer to note 3(u) for the accounting policies.

n. Investments in debt and equity securities

Classification

The Groups classify their investments in debt and equity securities, other than interests in subsidiaries, associates, and joint arrangements, as:

- those to be measured subsequently at fair value (at either fair value through other comprehensive income ("FVOCI") or fair value through profit or loss ("FVPL")); and
- those to be measured at amortised cost.

The classification depends on the Groups' business model for managing the financial assets and the contractual terms of the cash flows.

For assets measured at fair value, gains and losses will either be recorded in profit or loss or other comprehensive income. For investments in debt instruments, this will depend on the business model in which the investment is held. For investments in equity instruments that are not held for trading, this will depend on whether the Groups have made an irrevocable election at the time of initial recognition to account for the equity instrument at FVOCI.

The Groups reclassify debt instruments when and only when their business model for managing those assets changes.

Recognition and derecognition

Regular way purchases and sales of financial assets are recognised on trade-date, the date on which the Groups commit to purchase or sell the asset. Financial assets are derecognised when the rights to receive cash flows from the financial assets have expired or have been transferred and the Groups have transferred substantially all the risks and rewards of ownerships.

Initial measurement

At initial recognition, the Groups measure a financial asset at its fair value plus, in the case of a financial asset not at FVPL, transaction costs that are directly attributable to the acquisition of the financial asset. Transaction costs of financial assets carried at FVPL are expensed in the consolidated income statement.

Financial assets with embedded derivatives are considered in their entirety when determining whether their cash flows are solely payments of principal and interest.

31 December 2023

3 BASIS OF PREPARATION AND MATERIAL ACCOUNTING POLICIES (CONTINUED)

n. Investments in debt and equity securities (continued)

Subsequent measurement

Debt instruments

Subsequent measurement of debt instruments depends on the Groups' business model for managing the asset and the cash flow characteristics of the asset. There are three measurement categories into which the Groups classify their debt instruments:

- Amortised cost: Assets that are held for collection of contractual cash flows where those cash flows represent solely payments of principal and interest are measured at amortised cost. A gain or loss on a debt instrument that is subsequently measured at amortised cost is recognised in the consolidated income statement when the asset is derecognised or impaired. Interest income from these financial assets is included in interest income using the effective interest method.
- FVOCI: Assets that are held for collection of contractual cash flows and for sale, where the assets' cash flows represent solely payments of principal and interest, are measured at FVOCI. Movements in the carrying amount are taken through other comprehensive income, except for the recognition of impairment losses, interest income using the effective interest method and foreign exchange gains and losses which are recognised in the consolidated income statement. When the financial asset is derecognised, the cumulative gain or loss previously recognised in other comprehensive income is reclassified from equity to the consolidated income statement and recognised in other gains/(losses), net.
- FVPL: Assets that do not meet the criteria for amortised cost or FVOCI are measured at FVPL. A gain or loss on a debt instrument
 that is subsequently measured at FVPL is recognised and presented net in the consolidated income statement within other
 gains/(losses), net in the period in which it arises.

Equity instruments

The Groups subsequently measure all equity instruments at fair value. Where the Groups' management has made an irrevocable election at initial recognition to present fair value gains and losses on equity instruments in other comprehensive income, there is no subsequent reclassification of fair value gains and losses to the consolidated income statement following the derecognition of the investment, any balance within the financial assets at FVOCI reserve for these equity investments is reclassified to retained profits. Dividends from such investments continue to be recognised in the consolidated income statement as other gains/(losses), net when the Groups' right to receive payments is established.

Changes in the fair value of financial assets at FVPL are recognised in other gains/(losses), net in the consolidated income statement as applicable.

Impairment losses (and reversal of impairment losses) on equity instruments measured at FVOCI are not reported separately from other changes in fair value.

o. Impairment of assets

i. Investments in debt instruments and trade and other receivables
The Groups assess on forward-looking basis the expected credit losses associated with their debt instruments carried at amortised cost or FVOCI, and trade and other receivables carried at amortised cost.

For investments in debt instruments and other receivables, the Groups consider the probability of default upon initial recognition of asset and whether there has been a significant increase in credit risk on an ongoing basis throughout each reporting period. To assess whether there is a significant increase in credit risk, the Groups compare the risk of a default occurring on the asset as at the reporting date with the risk of default as at the date of initial recognition by considering available reasonable and supportive forward-looking information. Considerations may include:

- internal credit rating;
- external credit rating (as far as available);

o. Impairment of assets (continued)

- i. Investments in debt instruments and trade and other receivables (continued)
 - actual or expected significant adverse changes in business, financial or economic conditions that are expected to cause a significant change to the borrower's ability to meet its obligations;
 - actual or expected significant changes in the operating results of the borrower;
 - significant increases in credit risk on other financial instruments of the same borrower; and
 - significant changes in the expected performance and behaviour of the borrower, including changes in the payment status of
 the borrower in the Groups and changes in the operating results of the borrower.

Regardless of the analysis above, a significant increase in credit risk is presumed if a debtor is delinquent and in default status when there are unsettled amounts remaining on the account on the day after the invoice due date.

At each reporting date, the Groups measure the loss allowance for a financial asset at an amount equal to the lifetime expected credit losses if the credit risk on that financial asset has increased significantly since initial recognition. If, at the reporting date, the credit risk on a financial asset has not increased significantly since initial recognition, the Groups measure the loss allowance for that financial asset at an amount equal to 12-month expected credit losses.

For trade receivables and contract assets, the Groups apply the simplified approach to providing for expected credit losses, which permits the use of the lifetime expected loss provision for all trade receivables and contract assets. To measure the expected credit losses, trade receivables have been grouped based on shared credit risk characteristics and the days past due. When measuring expected credit losses, the Groups consider the risk or probability that a credit loss occurs by reflecting the possibility that a credit loss occurs and possibility that no credit loss occurs.

Financial assets are written off when there is no reasonable expectation of recovery. The Groups categorise a financial asset for write-off when a debtor fails to make contractual payments for a period greater than predefined limit. Where loans or receivables have been written off, the Groups continue to engage in enforcement activity to attempt to recover the amounts due. Where recoveries are made, these are recognised in the consolidated income statement.

ii. Impairment of other assets

Internal and external sources of information are reviewed at the end of each reporting period, or whenever events or changes in circumstances indicate that the carrying amount may not be recoverable, to identify indications that the following assets may be impaired or, except in the case of goodwill, an impairment loss previously recognised no longer exists or may have decreased:

- property, plant and equipment;
- right-of-use assets;
- interests in leasehold land;
- fulfilment costs;
- customer acquisition costs;
- intangible assets;
- interests in associates and joint ventures; and
- goodwill.

31 December 2023

3 BASIS OF PREPARATION AND MATERIAL ACCOUNTING POLICIES (CONTINUED)

o. Impairment of assets (continued)

ii. Impairment of other assets (continued)

If any such indication exists, the asset's recoverable amount is estimated. Impairment tests are performed for CGUs containing goodwill, intangible assets that are not yet available for use and intangible assets that have indefinite useful lives annually whether or not there is any indication of impairment.

Calculation of recoverable amount

The recoverable amount of an asset is the higher of its fair value less costs of disposal and value-in-use. Fair value less costs of disposal is the amount obtainable from the sale of an asset in an arm's length transaction between knowledgeable, willing parties, less the costs of disposal. In assessing value-in-use, the estimated future cash flows are discounted to their present value using a pre-tax discount rate that reflects current market assessments of the time value of money and the risks specific to the asset. Where an asset does not generate cash inflows largely independent of those from other assets, the recoverable amount is determined for the smallest group of assets that generates cash inflows independently (i.e. a CGU).

Recognition of impairment losses

An impairment loss is recognised in the consolidated income statement whenever the carrying amount of an asset, or the CGU to which it belongs, exceeds its recoverable amount. Impairment losses recognised in respect of CGUs are allocated first to reduce the carrying amount of any goodwill allocated to the CGU and then, to reduce the carrying amount of the other assets in the CGU on a pro rata basis, except that the carrying amount of an asset will not be reduced below its individual fair value less costs of disposal, or value-in-use, if determinable.

Reversals of impairment losses

In respect of assets other than goodwill, an impairment loss is reversed if there has been a favourable change in the estimates used to determine the recoverable amount. An impairment loss in respect of goodwill is not allowed to be reversed.

A reversal of an impairment loss is limited to the asset's carrying amount that would have been determined had no impairment loss been recognised in prior years. Reversals of impairment losses are credited to the consolidated income statement in the period in which the reversals are recognised.

iii. Interim financial reporting and impairment

Under the Rules Governing the Listing of Securities on The Stock Exchange of Hong Kong Limited, the Groups are required to prepare an interim financial report in compliance with HKAS 34 *Interim Financial Reporting*, in respect of the first six months of the financial year. At the end of the interim period, the Groups apply the same impairment testing, recognition, and reversal criteria as it would at the end of the financial year (see notes 3(o)(i) and 3(o)(ii)).

Impairment losses recognised in an interim period in respect of goodwill are not reversed in a subsequent period. This is the case even if no loss, or a smaller loss, would have been recognised had the impairment been assessed only at the end of the financial year to which the interim period relates.

p. Derivative financial instruments

Derivative financial instruments are initially recognised at fair value on the date a derivative contract is entered into and are subsequently remeasured at their fair value at the end of each reporting period. The gain or loss on remeasurement to fair value is recognised immediately in the consolidated income statement, except where the derivatives are designated and qualify for hedge accounting, in which case recognition of any resultant gain or loss depends on the nature of the item being hedged (see note 3(q)).

The full fair value of a hedging derivative is classified as a non-current asset or liability when the remaining maturity of the hedged item is more than 12 months, and as a current asset or liability when the remaining maturity of the hedged item is 12 months or less than 12 months. Trading derivatives are classified as current assets or liabilities.

q. Hedging

At inception of the hedge relationship, the Groups document the economic relationship between hedging instruments and hedged items including whether changes in the cash flows of the hedging instruments are expected to offset changes in the cash flows of hedged items. The Groups document their risk management objective and strategy for undertaking their hedge transactions.

Cash flow hedges

The effective portion of changes in the fair value of derivatives that are designated and qualify as cash flow hedges is recognised in the hedging reserve within equity. The gain or loss relating to the ineffective portion is recognised immediately in the consolidated income statement, within finance costs.

When forward contracts are used to hedge forecast transactions, the Groups designate only the change in fair value of the forward contract related to the spot component as the hedging instrument. Gains or losses relating to the effective portion of the change in the spot component of the forward contracts are recognised in the hedging reserve within equity. The change in the forward element is recognised in the consolidated income statement.

When cross currency swap contracts are used to hedge future cash flows, the Groups designate only the change in fair value of the swap contract after exclusion of the foreign currency basis spread component as the hedging instrument. Gains or losses relating to the effective portion of the swap contract after exclusion of foreign currency basis spread component are recognised in the hedging reserve within equity. The change in fair value of the foreign currency basis spread of the swap contract to the extent it relates to the hedged item is recognised in the costs of hedging reserve within equity.

Amounts accumulated in equity are reclassified in the periods when the hedged item affects the consolidated income statement, as follows:

- The gain or loss relating to the effective portion of forward contracts is recognised in the consolidated income statement as the hedged item affects profit or loss.
- The gain or loss relating to the effective portion of the cross currency swap contracts hedging borrowings denominated in foreign currency is recognised in the consolidated income statement within finance costs at the same time as the interest expense on the hedged borrowings.
- The gain or loss relating to the effective portion of the interest rate swap contracts hedging variable rate borrowings is recognised in the consolidated income statement within finance costs at the same time as the interest expense on the hedged borrowings.

When a hedging instrument expires, or is sold or terminated, or when a hedge no longer meets the criteria for hedge accounting, any cumulative deferred gain or loss and deferred costs of hedging in equity at that time remains in equity until the forecast transaction occurs and affects profit or loss. When the forecast transaction is no longer expected to occur, the cumulative gain or loss and deferred costs of hedging that were reported in equity are immediately reclassified to the consolidated income statement.

Hedge ineffectiveness is recognised in the consolidated income statement within finance costs.

r. Inventories

Inventories consist of purchased parts and materials, finished goods and consumable inventories.

Purchased parts and materials and finished goods are carried at the lower of cost and net realisable value. Net realisable value is the estimated selling price in the ordinary course of business less the estimated costs of completion and the estimated costs necessary to make the sale.

Consumable inventories, held for use in the maintenance and expansion of the Groups' telecommunications systems, are stated at cost less provision for deterioration and obsolescence.

Cost is calculated using the weighted average cost formula and comprises all costs of purchase, costs of conversion and other costs incurred in bringing the inventories to their present location and condition.

31 December 2023

3 BASIS OF PREPARATION AND MATERIAL ACCOUNTING POLICIES (CONTINUED)

s. Trade and other receivables

Trade and other receivables are recognised initially at the amount of consideration that is unconditional unless they contain significant financing component, when they are recognised at fair value. The Groups hold trade and other receivables with the objective to collect the contractual cash flows and therefore measure them subsequently at amortised cost using the effective interest method, less loss allowance for expected credit losses (see note 3(o)(i)).

t. Cash and cash equivalents

Cash and cash equivalents comprise cash at bank and on hand, demand deposits with banks and other financial institutions (other than restricted cash), and short-term, highly liquid investments that are readily convertible into known amounts of cash and which are subject to an insignificant risk of changes in value, having been within three months of maturity at acquisition and form an integral part of the Groups' cash management.

u. Trade and other payables

Trade payables, advances from customers and other payables are initially recognised at fair value and subsequently stated at amortised cost using the effective interest method.

v. Borrowings

Borrowings are recognised initially at fair value less attributable transaction costs. Subsequent to initial recognition, borrowings are stated at amortised cost with any difference between the amount initially recognised, being the proceeds net of transaction costs, and the redemption value being recognised in the consolidated income statement over the period of the borrowings, using the effective interest method.

w. Provisions and contingent liabilities

Provisions are recognised when (i) the Groups have a present legal or constructive obligation arising as a result of a past event; (ii) it is probable that an outflow of economic benefits will be required to settle the obligation; and (iii) a reliable estimate can be made of the amount of the obligation. Where the time value of money is material, provisions are stated at the present value of the expenditure expected to settle the obligation. The increase in provision due to the passage of time is recognised as interest expense.

Where it is not probable that an outflow of economic benefits will be required, or the amount cannot be estimated reliably, the obligation is disclosed as a contingent liability, unless the probability of outflow of economic benefits is remote. Possible obligations, whose existence will only be confirmed by the occurrence or non-occurrence of one or more future events, are also disclosed as contingent liabilities unless the probability of outflow of economic benefits is remote.

x. Revenue recognition

Telecommunications services comprise local telephony, local data and broadband, international telecommunications, mobile, enterprise solutions, the Pay TV business, and other telecommunications businesses such as customer premises equipment sales, outsourcing, consulting, and contact centres.

Local telephony, local data and broadband, international telecommunications and mobile businesses earn revenue primarily by providing access to and usage of the telecommunications network locally and internationally. As part of the bundled service offerings, the Groups also deliver handsets, equipment, gifts and reward points from the Groups' customer loyalty programme offering a variety of goods and services ("Reward Points"), which are considered as separate performance obligations.

Revenue is measured at the fair value of the consideration received or receivable for the sales of goods and rendering of services in the ordinary course of the Groups' activities. Revenue is recognised when the control of the goods or services is transferred to the customer. Depending on the terms of the contract and the laws that apply to the contract, control of the goods or services may be transferred over time or at a point in time.

x. Revenue recognition (continued)

The Groups often enter into bundled sale contracts with customers in which, apart from the provision of telecommunications, media entertainment, and other services, the Groups have certain other performance obligations to customers such as the delivery of handsets, equipment, gifts and Reward Points. When multiple-element arrangements exist, the total transaction price receivable from customers is allocated among the Groups' performance obligations on a relative stand-alone selling price basis. Management estimates the stand-alone selling price at contract inception mainly based on observable retail prices and observable market data of the respective performance obligations in similar circumstances to similar customers. If a bundled discount is granted, it is allocated to respective performance obligations based on their relative stand-alone selling prices. The costs of respective handsets, equipment and gifts delivered are recognised as cost of sales when the corresponding revenue is recognised.

For the telecommunications services, revenue is recognised over time as the customer simultaneously receives and consumes the benefits provided by the Groups' performance as the Groups perform and is based on the output method, either as the service allowance units are used or as time elapses, because it reflects the pattern by which the Groups satisfy the performance obligation through the rendering of services to the customer. For service plan based on usage, where monthly usage exceeds the allowance, the overage usage represents options held by the customer for incremental services and the usage-based fee is recognised when the customer exercises the option. Income from other telecommunications services are recognised when services are rendered. Customers are invoiced in advance on a monthly basis or invoiced according to the pre-agreed payment schedule as set out in the customer contracts.

For the sales of the handsets, equipment and gifts, revenue is generally recognised when control passes to the customer, being when the products are delivered to and accepted by the customer. The customer has full discretion over the handsets, equipment and gifts and there are no unfulfilled obligations that can affect the customer's acceptance of those goods. Customers are invoiced immediately or invoiced according to the pre-agreed payment schedule as set out in the customer contracts.

When the Reward Points are awarded to the members, such revenue at their relative stand-alone selling price is deferred as a liability until the Reward Points are redeemed. Breakage, referring to Reward Points that are expected to expire, is recognised and determined based on assumptions such as historical experience, future redemption pattern and programme design.

Revenue from enterprise solutions services is recognised over time as the Groups' performance creates or enhances an asset that the customer controls as the asset is created or enhanced. Input method is used to measure the progress as it depicts the Groups' performance in transferring the control of the asset. The progress is measured by reference to the percentage of contract costs incurred to date to estimated total contract costs for the contract. When the outcome of a contract cannot be estimated reliably, revenue is recognised only to the extent that it is probable the contract costs incurred will be recoverable. Customers make settlement periodically throughout the contract period according to the pre-agreed payment schedule. Accumulated experience is used to estimate the variable consideration to the extent that it is highly probable that a significant reversal will not occur, using the expected value method, to be included in the transaction price.

Subscription income from the interactive pay-TV services is recognised rateably over the contract period which generally coincides with when the services are rendered.

Advertising income from interactive pay-TV services is recognised (i) when the advertisements are telecast on pay-TV, delivered through Internet and mobile platforms; or (ii) rateably over the contractual display period of the contract when the advertisements are placed on the Groups' website and mobile platforms.

Commission income is recognised when entitlement to the income is ascertained.

Customers are invoiced in advance on a monthly basis or invoiced according to the pre-agreed payment schedule as set out in the customer contracts.

A financing component, if any, might exist when timing of the payment for goods or services by the customers, differs from the timing of satisfaction of the performance obligation. Such financing component is not significant to the Groups.

31 December 2023

3 BASIS OF PREPARATION AND MATERIAL ACCOUNTING POLICIES (CONTINUED)

y. Interest income

Interest income is recognised on a time-apportioned basis using the effective interest method.

z. Dividend income

Dividend income is recognised when the shareholder's right to receive payment is established.

aa. Borrowing costs

Borrowing costs are expensed in the consolidated income statement in the period in which they are incurred, except to the extent that they are capitalised as being directly attributable to the acquisition, construction or production of an asset which necessarily takes a substantial period of time to get ready for its intended use or sale.

The capitalisation of borrowing costs as part of the cost of a qualifying asset commences when expenditure for the asset is being incurred, borrowing costs are being incurred and activities that are necessary to prepare the asset for its intended use or sale are in progress. Capitalisation of borrowing costs is suspended or ceases when substantially all the activities necessary to prepare the qualifying asset for its intended use or sale are interrupted or completed.

Discounts or premiums relating to borrowings, and ancillary costs incurred in connection with arranging borrowings, to the extent that they are regarded as adjustments to interest costs, are recognised as expenses over the period of the borrowing using the effective interest method.

ab. Cost of sales and general and administrative expenses

General and administrative expenses represent operating costs incurred other than cost of sales. Cost of sales mainly includes cost of inventories sold, connectivity costs and staff costs relating to sales; while general and administrative expenses mainly include depreciation of property, plant and equipment, depreciation of right-of-use assets, amortisation of land lease premium, amortisation of intangible assets, amortisation of fulfilment costs, amortisation of customer acquisition costs, impairment loss for trade receivables and other staff costs.

ac. Income tax

- i. Income tax for the year comprises current income tax and movements in deferred income tax assets and liabilities. Current income tax and movements in deferred income tax assets and liabilities are recognised in the consolidated income statement except to the extent that they relate to items recognised in other comprehensive income or directly in equity, in which case the relevant amounts are recognised in other comprehensive income or directly in equity, respectively.
- ii. Current income tax is the expected tax payable on the taxable income for the year, using tax rates enacted or substantively enacted at the end of the reporting period, and any adjustment to income tax payable in respect of previous years.
- iii. Deferred income tax is recognised in respect of temporary differences between the carrying amounts of assets and liabilities for financial reporting purposes and the amounts used for taxation purposes. Deferred income tax is not recognised for:
 - temporary differences on the initial recognition of assets or liabilities in a transaction that is not a business combination and that affects neither accounting nor taxable profit or loss and does not give rise to equal taxable and deductible temporary differences;
 - temporary differences related to investments in subsidiaries, associates and joint ventures to the extent that the Groups
 are able to control the timing of the reversal of the temporary differences and it is probable that they will not reverse in the
 foreseeable future;
 - taxable temporary differences arising on the initial recognition of goodwill; and
 - those related to Pillar Two Income Taxes.

ac. Income tax (continued)

iii. (continued)

The Groups recognised deferred income tax assets and deferred income tax liabilities separately in relation to its lease liabilities and right-of-use assets.

Deferred income tax assets are recognised for unused tax losses, unused tax credits and deductible temporary differences to the extent that it is probable that future taxable profits will be available against which the asset can be utilised, are recognised. Future taxable profits that may support the recognition of deferred income tax assets arising from deductible temporary differences include those that will arise from the reversal of existing taxable temporary differences, provided those differences relate to the same taxation authority and the same taxable entity, and are expected to reverse either in the same period as the expected reversal of the deductible temporary difference or in periods into which a tax loss arising from the deferred income tax asset can be carried back or forward.

The amount of deferred income tax recognised is measured based on the expected manner of realisation or settlement of the carrying amount of the assets and liabilities, using tax rates enacted or substantively enacted at the end of the reporting period and are expected to apply when the related deferred income tax asset is realised and the deferred income tax liability is settled. Deferred income tax assets and liabilities are not discounted.

The carrying amount of a deferred income tax asset is reviewed at the end of each reporting period and is reduced to the extent that it is no longer probable that sufficient taxable profits will be available to allow the related tax benefit to be utilised. Any such reduction is reversed to the extent that it becomes probable that sufficient taxable profits will be available.

- iv. Current income tax balances and deferred income tax balances, and movements therein, are presented separately from each other and are not offset. Current income tax assets are offset against current income tax liabilities, and deferred income tax assets against deferred income tax liabilities, if the Groups have the legally enforceable right to set off current income tax assets against current income tax liabilities and the following additional conditions are met:
 - in the case of current income tax assets and liabilities, the Groups intend either to settle on a net basis, or to realise the asset and settle the liability simultaneously; or
 - in the case of deferred income tax assets and liabilities, if they relate to income taxes levied by the same taxation authority on either:
 - the same taxable entity; or
 - different taxable entities, which, in each future period in which significant amounts of deferred income tax liabilities or assets are expected to be settled or recovered, intend to realise the current income tax assets and settle the current income tax liabilities on a net basis or realise and settle simultaneously.

31 December 2023

3 BASIS OF PREPARATION AND MATERIAL ACCOUNTING POLICIES (CONTINUED)

ad. Employee benefits

i. Short-term employee benefits

Salaries, annual bonuses, annual leave and the cost of non-monetary benefits are accrued in the year in which the associated services are rendered by employees. Where payment or settlement is deferred and the effect would be material, these amounts are stated at their present values.

ii. Retirement and other post-employment benefits

The Groups offer the following retirement and other post-employment benefits to its employees:

- defined contribution retirement schemes (including the Mandatory Provident Fund "MPF"); and
- Long Service Payments ("LSP") under Hong Kong Employment Ordinance for employees in Hong Kong.

The assets of retirement schemes are generally held in separate trustee-administered funds. The schemes are generally funded by contributions from the relevant companies in the Groups.

For defined contribution retirement schemes, the Groups pay contributions to publicly or privately administered pension insurance plans on a mandatory, contractual or voluntary basis. The Groups have no further payment obligations once the contributions have been paid. The Groups' contributions to the defined contribution retirement schemes are recognised as an expense in the consolidated income statement in the period to which the contributions relate.

The Groups' LSP obligations (as classified as other payables) recognised in the consolidated statement of financial position are calculated annually by independent qualified actuaries using the projected unit credit method. The present values of the LSP obligations are determined by discounting the estimated future cash outflows using discount rate with reference to market bond yields at the end of the reporting period, which have terms approximating the terms of the related liabilities. The net interest cost is calculated by applying the discount rate to the net balance of the obligations. This cost is included in staff costs in the consolidated income statement. In calculating the Groups' LSP obligations, any actuarial gains and losses arising from experience adjustments and changes in actuarial assumptions are charged or credited to equity in other comprehensive income in the period in which they arise.

iii. Share-based payments

PCCW and the Groups operate share option schemes where employees of the Groups (including directors) are granted options to acquire PCCW Shares and Share Stapled Units at specified exercise prices. The fair value of the employee services received in exchange for the grant of options to acquire PCCW Shares and Share Stapled Units is recognised as staff costs in the consolidated income statement with a corresponding increase in a capital contribution from members in respect of employee share-based compensation under equity and an employee share-based compensation reserve respectively. The fair value of the options granted is measured at grant date using the trinomial option pricing model, taking into account the terms and conditions upon which the options were granted, and spread over the respective vesting period during which the employees become unconditionally entitled to the options. During the vesting period, the number of options that are expected to vest is reviewed. Any adjustment to the cumulative fair value recognised in prior years regarding the options to acquire PCCW Shares and options to acquire Share Stapled Units is charged or credited in the consolidated income statement for the year of the review, unless the original staff costs qualify for recognition as an asset, with a corresponding adjustment to the capital contribution from members in respect of employee share-based compensation under equity and the employee share-based compensation reserve respectively. On vesting date, the amount recognised as staff costs regarding the options to acquire PCCW Shares and options to acquire Share Stapled Units is adjusted to reflect the actual number of options that vests (with a corresponding adjustment to the capital contribution from members in respect of employee share-based compensation under equity and the employee share-based compensation reserve respectively). The equity amount regarding the options to acquire PCCW Shares remains in the capital contribution from members in respect of employee share-based compensation under equity. The equity amount regarding the options to acquire Share Stapled Units is recognised in the employee share-based compensation reserve until either the options are exercised (when it is transferred to the share capital and share premium account) or the options expire (when it is released directly to retained profits).

ad. Employee benefits (continued)

iii. Share-based payments (continued)

Share Stapled Units may be granted to employees at nil consideration under the Company's Share Stapled Units award schemes, under which the awarded Share Stapled Units are either newly issued at issue price (the "HKT Share Stapled Units Subscription Scheme") or purchased from the open market (the "HKT Share Stapled Units Purchase Scheme").

The cost of Share Stapled Units purchased from the open market under the HKT Share Stapled Units Purchase Scheme and the issue price of newly issued Share Stapled Units under the HKT Share Stapled Units Subscription Scheme are recognised in equity as treasury stock. The fair value of the employee services received in exchange for the grant of Share Stapled Units under both schemes is recognised as staff costs in the consolidated income statement with a corresponding increase in an employee share-based compensation reserve under equity. The fair value of the awarded Share Stapled Units is measured by the quoted market price of the Share Stapled Units at grant date and is charged to the consolidated income statement over the respective vesting period. During the vesting period, the number of awarded Share Stapled Units that are expected to vest is reviewed. Any adjustment to the cumulative fair value recognised in prior years is charged or credited in the consolidated income statement for the year of the review, unless the original staff costs qualify for recognition as an asset, with a corresponding adjustment to the employee share-based compensation reserve. On vesting date, the amount recognised as staff costs is adjusted to reflect the actual number of awarded Share Stapled Units that vests (with a corresponding adjustment to the employee share-based compensation reserve) and the cost of awarded Share Stapled Units recognised as treasury stock is transferred to the employee share-based compensation reserve with the difference recognised in equity.

PCCW also grants PCCW Shares to employees of PCCW and its participating companies at nil consideration under its share award schemes, under which the awarded PCCW Shares are either newly issued at issue price (the "PCCW Subscription Scheme") or purchased from the open market (the "PCCW Purchase Scheme").

Awards under the PCCW Purchase Scheme and the PCCW Subscription Scheme are accounted for as cash-settled share-based payments. The fair value of the awarded PCCW Shares represents the quoted market price of PCCW Shares purchased from the open market under the PCCW Purchase Scheme and the issue price of PCCW Shares under the PCCW Subscription Scheme is recognised as financial assets at FVPL, and subsequently measured at fair value. The fair value of the employee services received in exchange for the grant of PCCW Shares is recognised as staff costs in the consolidated income statement over the respective vesting period with a corresponding obligation being recognised. During the vesting period, the number of awarded PCCW Shares that are expected to vest is reviewed. Any adjustment to the cumulative fair value recognised in prior years is charged or credited in the consolidated income statement for the year of the review, unless the original staff costs qualify for recognition as an asset, with a corresponding adjustment to the obligation. On vesting date, the amount recognised as staff costs is adjusted to reflect the actual number of awarded PCCW Shares that vests (with a corresponding adjustment to the obligation) and the carrying amount of awarded PCCW Shares recognised in the financial assets at FVPL is offset with the obligation.

iv. Termination benefits

Termination benefits are recognised only after either an agreement is in place with the appropriate employee representatives specifying the terms of redundancy and the number of employees affected, or individual employees have been advised of the specific terms.

31 December 2023

3 BASIS OF PREPARATION AND MATERIAL ACCOUNTING POLICIES (CONTINUED)

ae. Translation of foreign currencies

Items included in the financial statements of each of the Groups' entities are measured using the currency of the primary economic environment in which the entity operates (the "functional currency"). The HKT Trust and HKT Limited consolidated financial statements are presented in Hong Kong dollars (HK\$), which is the functional currency of HKT Trust and HKT Limited and the presentation currency of the Groups.

Foreign currency transactions during the year are translated at the foreign exchange rates ruling at the transaction dates. Monetary assets and liabilities denominated in foreign currencies are translated at the foreign exchange rates ruling at the end of the reporting period. Exchange gains and losses are recognised in the consolidated income statement, except when deferred in other comprehensive income as qualifying cash flow hedges.

Non-monetary assets and liabilities that are measured in terms of historical cost in a foreign currency are translated using the foreign exchange rates ruling at the transaction dates. Non-monetary assets and liabilities denominated in foreign currencies that are stated at fair value are translated using the foreign exchange rates ruling at the dates when the fair values are determined. Exchange differences arising on translation of non-monetary assets and liabilities, such as equity instruments at FVPL, are reported as part of the fair value gain or loss in the consolidated income statement. Exchange differences arising on translation of non-monetary assets and liabilities, such as equity instruments measured at FVOCI, are included in the fair value gain or loss in the financial assets at FVOCI reserve under equity.

The results of foreign operations are translated into Hong Kong dollars at the exchange rates approximating the foreign exchange rates ruling at the dates of transactions. Items of foreign operations in the consolidated statement of financial position, including goodwill arising on consolidation of foreign operations, are translated into Hong Kong dollars at the foreign exchange rates ruling at the end of the reporting period. The resulting exchange differences are recognised in other comprehensive income and accumulated separately in the currency translation reserve under equity.

On consolidation, exchange differences arising from the translation of the net investment in foreign operations, and of borrowings and other currency instruments designated as hedges of such investments, if any, are taken to other comprehensive income and accumulated separately in the currency translation reserve under equity. On disposal of a foreign operation, the cumulative amount of the exchange differences recognised in the currency translation reserve under equity which relates to that foreign operation is included in the calculation of the profit or loss on disposal.

af. Related parties

For the purposes of the HKT Trust and HKT Limited consolidated financial statements, a party is considered to be related to the Groups if:

- i. the party has the ability, directly or indirectly through one or more intermediaries, to control the Groups or exercise significant influence over the Groups in making financial and operating policy decisions, or has joint control over the Groups;
- ii. the Groups and the party are subject to common control;
- iii. the party is an associate of the Groups or a joint venture in which the Groups are venturers;
- iv. the party is a member of key management personnel of the Groups or the Groups' parent, or a close family member of such an individual, or is an entity under the control, joint control or significant influence of such individual;
- v. the party is a close family member of a party referred to in note i above or is an entity under the control, joint control or significant influence of such party;
- vi. the party is a post-employment benefit plan which is for the benefit of employees of the Groups or of any entity that is a related party of the Groups; or
- vii. the entity, or any member of the Groups of which it is a part, provides key management personnel services to the Groups.

Close family members of an individual are those family members who may be expected to influence, or be influenced by, that individual in their dealings with the entity.

ag. Segment reporting

Operating segments are reported in a manner consistent with the internal reporting provided to the chief operating decision-maker (the "CODM"). The CODM, who is responsible for allocating resources and assessing performance of the operating segments, has been identified as the Groups' senior executive management.

Segment revenue, expenses, results and assets include items directly attributable to a segment as well as those that can be allocated on a reasonable basis to that segment. Segment revenue, expense and segment performance include transactions between segments. Inter-segment pricing is based on similar terms to those available to other external parties for similar services. Inter-segment transactions are eliminated in full in preparing the HKT Trust and HKT Limited consolidated financial statements.

Segment capital expenditure is the total cost incurred during the year to acquire segment assets (including property, plant and equipment and interests in leasehold land) that are expected to be used for more than one year.

ah. Distribution/Dividend to the holders of Share Stapled Units/shares of the Company

Distribution/Dividend to the holders of Share Stapled Units/shares of the Company is recognised as a liability in the HKT Trust and HKT Limited consolidated financial statements and the Company's financial statements in the period in which the distribution/dividend is approved by the Boards or holders of Share Stapled Units/shares of the Company, where appropriate.

31 December 2023

4 CRITICAL ACCOUNTING ESTIMATES AND JUDGEMENTS

Estimates and judgements are continually evaluated and are based on historical experience and other factors, including expectations of future events that are believed to be reasonable under the circumstances.

The Groups make estimates and assumptions concerning the future. The resulting accounting estimates will, by definition, seldom equal the related actual results. Notes 18 and 36 contain information about the assumptions and their risk factors relating to goodwill impairment and financial instruments. Management has also made judgements in applying the Groups' accounting policies. These judgements and other key sources of estimation uncertainty are discussed below:

i. Impairment of assets (other than investments in debt instruments and trade and other receivables)

At the end of each reporting period, the Groups review internal and external sources of information to identify indications that the following assets may be impaired or, except in the case of goodwill, an impairment loss previously recognised no longer exists or may have decreased.

	llowing assets may be impaired or, except in the case of goodwill, an impairment loss previously recognised no longer exists or may ave decreased:
-	property, plant and equipment;
-	right-of-use assets;

- fulfilment costs;
- customer acquisition costs;

interests in leasehold land;

- intangible assets;
- interests in associates and joint ventures; and
- goodwill.

If any such indication exists, the asset's recoverable amount is estimated. Impairment tests are performed for CGUs containing goodwill, intangible assets that are not yet available for use and intangible assets that have indefinite useful lives annually whether or not there is any indication of impairment. Significant judgement is used to identify CGUs appropriately. An impairment loss is recognised in the consolidated income statement whenever the carrying amount of an asset exceeds its recoverable amount.

The sources utilised to identify indications of impairment are often subjective in nature and the Groups are required to use judgement in applying such information to their business. The Groups' interpretation of this information has a direct impact on whether an impairment assessment is performed as at the end of any given reporting period. Such information is particularly significant as it relates to the Groups' telecommunications services and infrastructure businesses in Hong Kong.

If an indication of impairment is identified, such information is further subject to an exercise that requires the Groups to estimate the recoverable amount, representing the greater of the asset's fair value less costs of disposal or its value-in-use. Depending on the Groups' assessment of the overall materiality of the asset under review and complexity of deriving a reasonable estimate of the recoverable amount, the Groups may perform such assessments utilising internal resources or the Groups may engage external advisors to counsel the Groups. Regardless of the resources utilised, the Groups are required to make many assumptions to make these assessments, including the utilisation of such asset, the cash flows to be generated, appropriate market discount rates and the projected market and regulatory conditions. Changes in any of these assumptions could result in a material change to future estimates of the recoverable amount of any asset.

4 CRITICAL ACCOUNTING ESTIMATES AND JUDGEMENTS (CONTINUED)

ii. Revenue recognition

Under certain arrangements, apart from the provision of telecommunications, media entertainment, and other services, the Groups have certain other performance obligations to customers such as the delivery of handsets, equipment, gifts and Reward Points. When multiple-element arrangements exist, the total transaction price receivable from customers is allocated among the Groups' performance obligations on a relative stand-alone selling price basis. Management estimates the stand-alone selling price at contract inception mainly based on observable retail prices and observable market data of the respective performance obligations in similar circumstances to similar customers. If a bundled discount is granted, it is allocated to respective performance obligations based on their relative stand-alone selling prices. The Groups are required to exercise considerable judgement in relation to estimating the stand-alone selling price.

iii. Deferred income tax

While deferred income tax liabilities are provided in full on all taxable temporary differences, deferred income tax assets are recognised only to the extent that it is probable that future taxable profit will be available against which the temporary differences can be utilised. In assessing the amount of deferred income tax assets that need to be recognised, the Groups consider future taxable income and business plans. In the event that the Groups' estimates of projected future taxable income and benefits from available business plans are changed, or changes in current income tax regulations are enacted that would impact the timing or extent of the Groups' ability to utilise the tax benefits of net operating loss carry-forward in the future, adjustments to the recorded amount of net deferred income tax assets and income tax expense would be made.

iv. Current income tax

The Groups make a provision for current income tax based on estimated taxable income for the year. The estimated income tax liabilities are primarily computed based on the tax computations as prepared by the Groups. Nevertheless, from time to time, there are queries raised by the tax authorities of Hong Kong and elsewhere on the tax treatment of items included in the tax computations and certain non-routine transactions. If the Groups consider it probable that these queries or judgements will result in different tax positions, the most likely amounts of the outcome will be estimated and adjustments to the income tax expense and income tax liabilities will be made accordingly.

v. Lives of property, plant and equipment, intangible assets (other than goodwill), fulfilment costs and customer acquisition costs

The Groups have significant property, plant and equipment, intangible assets (other than goodwill), fulfilment costs and customer acquisition costs. The Groups are required to estimate the lives of property, plant and equipment, intangible assets (other than goodwill), fulfilment costs and customer acquisition costs in order to ascertain the amount of depreciation and amortisation charges for each reporting period.

The lives are estimated at the time of purchase of these assets or direct costs incurred in fulfilling or acquiring a contract with a customer after considering future technology changes, business developments, the Groups' strategies and expected lives of customer contracts. The Groups perform annual reviews to assess the appropriateness of the estimated lives. Such reviews take into account any unexpected adverse changes in circumstances or events, including declines in projected operating results, negative industry or economic trends and rapid advancements in technology. The Groups extend or shorten the lives according to the results of the reviews.

vi. Lease term and discount rate determination

In determining the lease term, management considers facts and circumstances such as conditions of the Groups' existing leases, future technology changes, business developments and the Groups' strategies, that create an economic incentive to exercise an extension option, or not exercise a termination option. Extension options (or periods after termination options) are only included in the lease term if the lease is reasonably certain to be extended (or not terminated). Potential future cash outflows are not included in the lease liability because it is not reasonably certain that the leases will be extended (or not terminated). The assessment is reviewed if a significant event or a significant change in circumstances occurs which affects this assessment and that is within the control of the lessee. As at 31 December 2023, potential future undiscounted cash outflows of HK\$640 million (2022: HK\$602 million) have not been included in the lease liabilities because it is not reasonably certain that the lease will be extended (or not terminated).

In determining the discount rate, the Groups are required to exercise considerable judgement by taking into account the nature of the underlying assets and the terms and conditions of the leases, at both the commencement date and the effective date of the lease modification (if any).

5 STATEMENT OF FINANCIAL POSITION OF THE COMPANY

In HK\$ million	Note	2022	2023
ASSETS AND LIABILITIES			
Non-current assets			
Interests in subsidiaries		30,919	31,125
		30,919	31,125
Current assets			
Prepayments and deposits		9	13
Amounts due from subsidiaries		4,492	4,360
		4,501	4,373
Current liabilities			
Accruals and other payables		(3)	(4)
Amounts due to subsidiaries		(158)	(158)
Current income tax liabilities		(5)	(23)
		(166)	(185)
Net assets		35,254	35,313
CAPITAL AND RESERVES			
Share capital	30(a)	8	8
Reserves	30(b)	35,246	35,305
Total equity		35,254	35,313

Approved and authorised for issue by the board of directors of the Company on 22 February 2024 and signed on behalf of the board of directors of the Company by

Li Tzar Kai, Richard

Director

Hui Hon Hing, Susanna Director

6 RELATED PARTY TRANSACTIONS

PCCW is the controlling holder of Share Stapled Units. CAS Holding No. 1 Limited and PCCW are the immediate and ultimate holding companies of the Company respectively.

During the year, the Groups had the following significant transactions with related parties:

In HK\$ million	Note	2022	2023
Telecommunications service fees, data centre service fees and contact centre			
service charges received or receivable from a substantial shareholder of PCCW Telecommunications service fees and data centre service fees paid or payable	a	158	186
to a substantial shareholder of PCCW	а	119	163
Telecommunications service fees, IT development and support service charges, contact centre service charges, hotline services fees, consultancy service charges, interest income and other costs recharge received or			
receivable from joint ventures	а	48	50
Telecommunications service fees, outsourcing fees, rental charges and interest	0	238	259
expense paid or payable to joint ventures Telecommunications service fees, connectivity service fees, contact centre service charges, equipment sales, customer acquisition service fees, consultancy service charges, advertising fees and other costs recharge	а		259
received or receivable from an associate	а	26	27
Customer acquisition service fees paid or payable to an associate	а	_	2
Advertising fees and licence fees received or receivable from an associate of PCCW IT charges, logistics charges and other contractor services fees paid or payable	а	-	11
to an associate of PCCW Telecommunications service fees, data centre service fees, connectivity service fees, equipment sales, insurance premium, insurance agency service charges, advertising fees, management fee, travel agency service fees and other costs recharge received or receivable from related parties under a	а	397	738
common holder of Share Stapled Units/shareholder with the Company Insurance premium and rental charges paid or payable to related parties under	а	69	109
a common holder of Share Stapled Units/shareholder with the Company Telecommunications service fees, carriage service fees, marketing and sales services fees, connectivity service fees, management fee, equipment sales, content provision fees, insurance premium, travel agency service fees, rental	а	225	218
charges and other costs recharge received or receivable from fellow subsidiaries Data centre service fees, IT and logistics charges, system development and integration charges, consultancy service charges, management fee, content provision fees, outsourcing fees, marketing and sales services fees and	а	2,455	2,378
other costs recharge paid or payable to fellow subsidiaries	а	775	306
Key management compensation	b	29	28

a. The above transactions were carried out after negotiations between the Groups and the related parties in the ordinary course of business and on the basis of estimated market value as determined by the directors. In respect of transactions for which the price or volume has not yet been agreed with the relevant related parties, the directors have determined the relevant amounts based on their best estimation.

b. Details of key management compensation

In HK\$ million	2022	2023
Salaries and other short-term employee benefits Share-based compensation Post-employment benefits	22 6	21 6
i ost-employment benefits	29	28

c. Balances with related companies and a fellow subsidiary

As at 31 December 2022 and 2023, other than as specified in notes 20 and 21 and the amount due to a related company which comprised an unsecured loan of HK\$82 million (2022: HK\$53 million) which bears interest at 2.5% per annum (2022: same) and is repayable within 1 year (2022: same), the amount due to a fellow subsidiary and the other amounts due from/to related companies are unsecured, non-interest bearing, and have no fixed repayment terms.

31 December 2023

7 SEGMENT INFORMATION

The CODM is the Groups' senior executive management. The CODM reviews the Groups' internal reporting in order to assess performance and allocate resources and the segment information is reported below in accordance with this internal reporting.

The CODM considers the business from the product perspective and assesses the performance of the following segments:

- Telecommunications Services ("TSS") is the leading provider of technology and telecommunications and related services including enterprise solutions, total home solutions, healthtech services, and media entertainment. It operates primarily in Hong Kong, and also serves customers in mainland China and other parts of the world.
- Mobile includes the Groups' mobile telecommunications businesses in Hong Kong.
- Other businesses of the Groups ("Other Businesses") primarily comprise other new businesses such as The Club's loyalty platform and HKT Financial Services, and corporate support functions.

The CODM assesses the performance of the operating segments based on a measure of adjusted earnings before interest, tax, depreciation and amortisation ("EBITDA"). EBITDA represents earnings before interest income, finance costs, income tax, depreciation and amortisation, gains/losses on disposal of property, plant and equipment, interests in leasehold land, right-of-use assets and intangible assets, net other gains/losses, losses on property, plant and equipment, restructuring costs, impairment losses on goodwill, tangible and intangible assets and interests in associates and joint ventures, and the Groups' share of results of associates and joint ventures.

Segment revenue, expense and segment performance include transactions between segments. Inter-segment pricing is based on similar terms to those available to other external parties for similar services. The revenue from external parties reported to the CODM is measured in a manner consistent with that in the consolidated income statement.

Information regarding the Groups' reportable segments as provided to the Groups' CODM is set out below:

			2022 Other		
In HK\$ million	TSS	Mobile	Businesses	Eliminations	Consolidated
Revenue					
External revenue	22,705	10,556	864	_	34,125
Inter-segment revenue	1,267	1,010	17	(2,294)	-
Total revenue	23,972	11,566	881	(2,294)	34,125
External revenue from contracts with					
customers:					
Timing of revenue recognition					
At a point in time	3,357	3,224	766	_	7,347
Over time	19,272	7,332	98	_	26,702
External revenue from other sources:					
Rental income	76	_	_	-	76
	22,705	10,556	864	-	34,125
Results					
EBITDA	9,140	4,888	(964)	-	13,064
Other information					
Capital expenditure (including					
property, plant and equipment					
and interests in leasehold land)					
incurred during the year	1,426	791	129	-	2,346

7 SEGMENT INFORMATION (CONTINUED)

Information regarding the Groups' reportable segments as provided to the Groups' CODM is set out below: (continued)

			2023		
In HK\$ million	TSS	Mobile	Other Businesses	Eliminations	Consolidated
Revenue					
External revenue	22,867	10,621	842	_	34,330
Inter-segment revenue	1,303	687	40	(2,030)	-
Total revenue	24,170	11,308	882	(2,030)	34,330
External revenue from contracts with					
customers:					
Timing of revenue recognition					
At a point in time	4,123	2,824	492	_	7,439
Over time	18,655	7,797	350	_	26,802
External revenue from other sources:					
Rental income	89	_	_	_	89
	22,867	10,621	842	-	34,330
Results					
EBITDA	9,371	5,060	(1,031)	-	13,400
Other information					
Capital expenditure (including					
property, plant and equipment					
and interests in leasehold land)					
incurred during the year	1,397	728	148	-	2,273
A reconciliation of total segment EBITDA to pr	ofit before income tax	is provided as fo	ollows:		
In HK\$ million				2022	2023
Total segment EBITDA				13,064	13,400
Losses on disposal of property, plant and equi	pment and right-of-us	e assets. net		(3)	(2)
Depreciation and amortisation		,		(5,807)	(5,652)
Other (losses)/gains, net				(8)	10
Finance costs, net				(1,589)	(2,134)
Share of results of associates				(106)	(108)
Share of results of joint ventures				9	(6)
Profit before income tax				5,560	5,508

31 December 2023

7 SEGMENT INFORMATION (CONTINUED)

The following table sets out information about the geographical location of the Groups' revenue from external customers. In presenting information on the basis of geographical segments, segment revenue is based on the geographical location that the Groups derive revenue from customers.

In HK\$ million	2022	2023
Hong Kong (place of domicile)	28,120	28,240
Mainland and other parts of China	1,231	1,583
Others	4,774	4,507
	34,125	34,330

As at 31 December 2023, the total of non-current assets, other than financial instruments and deferred income tax assets, located in Hong Kong was HK\$98,755 million (2022: HK\$95,899 million), and the total of these non-current assets located in other geographical locations was HK\$2,718 million (2022: HK\$2,840 million).

8 REVENUE

In HK\$ million	2022	2023
Revenue from contracts with customers Revenue from other sources: rental income	34,049 76	34,241 89
	34,125	34,330
a. Revenue recognition in relation to contract liabilities		
In HK\$ million	2022	2023
Revenue recognised that was included in the contract liabilities balance at the beginning of the year	1,513	1,410
b. Unsatisfied long-term fixed-price contracts		
In HK\$ million	2022	2023
Aggregate amount of the transaction price allocated to long-term fixed-price contracts that are partially or fully unsatisfied as at 31 December	20,078	19,953

As at 31 December 2023, management expected that 54% and 29% (2022: 55% and 27%) of the transaction price allocated to the unsatisfied long-term fixed-price contracts would be recognised as revenue during the first and second year respectively after the end of the reporting period. The remaining 17% (2022: 18%) would be recognised as revenue in the periods afterward. The amount disclosed above does not include unsatisfied performance obligation that is related to the Groups' contracts with customers with duration of one year or less and contracts with customers billed directly according to performance completed to date.

9 PROFIT BEFORE INCOME TAX

Profit before income tax was stated after charging and crediting the following:

a. Staff costs

In HK\$ million 2022	2023
Salaries, bonuses and other benefits 2,361	2,225
Share-based compensation expenses 30	31
Retirement costs for staff under defined contribution retirement schemes 321	308
2,712	2,564
Less: staff costs included in cost of sales (788)	(750)
Staff costs included in general and administrative expenses 1,924	1,814
b. Cost of sales In HK\$ million 2022	2023
Cost of inventories sold 6,509	6,940
Connectivity costs 7,028	7,043
Staff costs 788	750
Provision for/(Write-back of provision for) inventory obsolescence, net	(3)
Others 2,746	2,724
17,094	17,454

31 December 2023

9 PROFIT BEFORE INCOME TAX (CONTINUED)

Profit before income tax was stated after charging and crediting the following: (continued)

c. General and administrative expenses

In HK\$ million	2022	2023
Staff costs	1,924	1,814
Impairment loss for trade receivables	130	188
Depreciation of property, plant and equipment	1,240	1,301
Depreciation of right-of-use assets – land and buildings	1,264	1,224
Depreciation of right-of-use assets – network capacity and equipment	116	109
Amortisation of land lease premium – interests in leasehold land	12	12
Amortisation of intangible assets	1,652	1,419
Amortisation of fulfilment costs	421	386
Amortisation of customer acquisition costs	1,102	1,201
Exchange (gains)/losses, net	(112)	142
Less: cash flow hedges: transfer from equity	123	(126)
Losses on disposal of property, plant and equipment and right-of-use assets, net	3	2
Remuneration to the Company's auditor		
– audit and audit related services	15	16
– non-audit services	5	11
Remuneration to other auditors		
 audit and audit related services 	7	10
– non-audit services	1	1
Others	1,874	1,420
	9,777	9,130

10 FINANCE COSTS, NET

In HK\$ million	2022	2023
Interest expense, excluding interest expense on lease liabilities	(1,515)	(2,103)
Interest expense on lease liabilities	(64)	(84)
Notional accretion on carrier licence fee liabilities	(95)	(89)
Other finance costs	(10)	(9)
Hedge ineffectiveness: cross currency swap contracts and foreign exchange forward contracts		
 cash flow hedges for foreign currency risk 	(55)	(97)
Hedge ineffectiveness: interest rate swap contracts – cash flow hedges for interest rate risk	_	19
Cash flow hedges: transfer from equity	22	21
Unwind of derivative financial instruments	8	_
Impact of redesignation of fair value hedges	(16)	(4)
	(1,725)	(2,346)
Interest capitalised in property, plant and equipment and intangible assets (note a)	107	156
Total finance costs	(1,618)	(2,190)
Total interest income	29	56
Finance costs, net	(1,589)	(2,134)

a. The capitalisation rates used to determine the amount of interest eligible for capitalisation in property, plant and equipment and intangible assets ranged from 3.52% to 5.19% for the year ended 31 December 2023 (2022: from 3.00% to 4.37%).

11 DIRECTORS' AND SENIOR EXECUTIVES' EMOLUMENTS

Details of directors' emoluments are set out below:

a. Directors' emoluments - cash and cash equivalents paid/payable

2022

				202	_			
						Retirement		
	Directors'			Benefits in		scheme	Share-based	
In HK\$ million	fees	Salaries	Allowances	kind ¹	Bonuses ²	contributions	compensation ³	Total
Executive directors								
Li Tzar Kai, Richard	_	_	_	_	_	_	_	_
Hui Hon Hing, Susanna	-	4.69	4.69	0.03	6.74	0.56	6.45	23.16
Non-executive directors								
Srinivas Bangalore Gangaiah ⁴	_	_	_	_	-	-	-	_
Peter Anthony Allen	_	_	_	_	_	_	_	_
Chung Cho Yee, Mico	0.25	_	_	_	-	-	-	0.25
Mai Yanzhou⁵	0.106	_	_	-	-	-	_	0.10
Wang Fang	0.257	-	-	-	-	-	-	0.25
Independent non-executive directors								
Chang Hsin Kang	0.25	_	_	_	-	-	-	0.25
Sunil Varma	0.378	_	_	_	-	-	-	0.37
Aman Mehta	0.379	_	_	-	-	-	_	0.37
Frances Waikwun Wong	0.3710	-	-	-	-	-	-	0.37
	1.96	4.69	4.69	0.03	6.74	0.56	6.45	25.12

Notes:

- 1 Benefits in kind mainly includes medical insurance premium.
- 2 Bonus amount shown above represents the 2021 bonuses that were paid in 2022. It was determined by reference to the Groups and the individual performance during the year ended 31 December 2021.
- 3 Share-based compensation amount shown above represents the aggregate fair values at the respective award dates of the PCCW Shares and Share Stapled Units vested in 2022 for the director under the share award schemes.
- 4 Retired as a non-executive director with effect from 28 February 2022.
- 5 Resigned as a non-executive director with effect from 30 May 2022.
- 6 Fee receivable as a non-executive director in 2022 was surrendered to a subsidiary of China United Network Communications Group Company Limited in accordance with an arrangement between Mr Mai Yanzhou and China United Network Communications Group Company Limited.
- Fee receivable as a non-executive director in 2022 was surrendered to a subsidiary of China United Network Communications Group Company Limited in accordance with an arrangement between Ms Wang Fang and China United Network Communications Group Company Limited.
- 8 Includes HK\$124,400 fee as Chairman of Audit Committee.
- 9 Includes HK\$124,400 fee as Chairman of Nomination Committee.
- 10 Includes HK\$124,400 fee as Chairwoman of Remuneration Committee.

11 DIRECTORS' AND SENIOR EXECUTIVES' EMOLUMENTS (CONTINUED)

Details of directors' emoluments are set out below: (continued)

a. Directors' emoluments – cash and cash equivalents paid/payable (continued)

2023

In HK\$ million	Directors' fees	Salaries	Allowances	Benefits in kind ¹	Bonuses ²	Retirement scheme contributions	Share-based compensation ³	Total
Executive directors								
Li Tzar Kai, Richard	_	_	_	_	-	-	_	-
Hui Hon Hing, Susanna	-	4.87	4.87	0.03	7.03	0.58	6.97	24.35
Non-executive directors								
Peter Anthony Allen	-	-	_	-	_	-	-	_
Chung Cho Yee, Mico	0.25	_	_	_	-	-	_	0.25
Tang Yongbo ⁴	0.105	-	_	-	-	-	-	0.10
Wang Fang	0.256	-	_	_	-	-	-	0.25
Independent non-executive directors								
Chang Hsin Kang	0.25	_	_	-	-	-	_	0.25
Sunil Varma	0.377	_	_	-	-	-	_	0.37
Aman Mehta	0.378	_	_	_	-	_	_	0.37
Frances Waikwun Wong	0.37 ⁹	-	-	_	-	-	-	0.37
	1.96	4.87	4.87	0.03	7.03	0.58	6.97	26.31

Notes

- 1 Benefits in kind mainly includes medical insurance premium.
- 2 Bonus amount shown above represents the 2022 bonuses that were paid in 2023. It was determined by reference to the Groups and the individual performance during the year ended 31 December 2022.
- 3 Share-based compensation amount shown above represents the aggregate fair values at the respective award dates of the PCCW Shares and Share Stapled Units vested in 2023 for the director under the share award schemes.
- 4 Appointed as a non-executive director with effect from 2 August 2023.
- 5 Fee receivable as a non-executive director in 2023 was surrendered to a subsidiary of China United Network Communications Group Company Limited in accordance with an arrangement between Mr Tang Yongbo and China United Network Communications Group Company Limited.
- 6 Fee receivable as a non-executive director in 2023 was surrendered to a subsidiary of China United Network Communications Group Company Limited in accordance with an arrangement between Ms Wang Fang and China United Network Communications Group Company Limited.
- 7 Includes HK\$124,400 fee as Chairman of Audit Committee.
- 8 Includes HK\$124,400 fee as Chairman of Nomination Committee.
- 9 Includes HK\$124,400 fee as Chairwoman of Remuneration Committee.

31 December 2023

11 DIRECTORS' AND SENIOR EXECUTIVES' EMOLUMENTS (CONTINUED)

b. Directors' other services

No other emoluments were paid to or receivable by any director in respect of directors' other services in connection with the management of the affairs of the Company or its subsidiary undertakings during the year ended 31 December 2023 (2022: nil).

c. Directors' retirement benefits

No retirement benefits were paid to or receivable by any director during the year ended 31 December 2023 by a defined contribution retirement scheme operated by the Groups in respect of services as a director of the Company and its subsidiaries (2022: nil).

No other retirement benefits were paid to or receivable by any director in respect of other services in connection with the management of the affairs of the Company or its subsidiary undertakings during the year ended 31 December 2023 (2022: nil).

d. Directors' termination benefits

No payments or benefits in respect of the termination of directors' services were paid to or receivable by the directors during the year ended 31 December 2023 (2022: nil).

e. Consideration provided to third parties for making available directors' services

No consideration was provided to or receivable by third parties for making available directors' services during the year ended 31 December 2023 (2022: nil).

f. Information about loans, quasi-loans and other dealings entered into by the Company or subsidiary undertakings of the Company, where applicable, in favour of directors

There were no loans, quasi-loans or other dealings in favour of directors, their controlled bodies corporate and connected entities during the year ended 31 December 2023 (2022: nil).

g. Directors' material interests in transactions, arrangements or contracts

No significant transactions, arrangements and contracts in relation to the Groups' business to which the Company was a party and in which a director of the Company had a material interest, whether directly or indirectly, subsisted at the end of the reporting period or at any time during the year ended 31 December 2023 (2022: nil).

11 DIRECTORS' AND SENIOR EXECUTIVES' EMOLUMENTS (CONTINUED)

h. Individuals with highest emoluments

i. Of the five individuals with the highest emoluments, one (2022: one) is a director of the Company and the Trustee-Manager whose emoluments are disclosed in note 11(a). The emoluments in respect of the four (2022: four) non-director individuals for the year ended 31 December 2023 were as follows:

In HK\$ million	2022	2023
Salaries, share-based compensation, allowances and benefits in kind	16	16
Bonuses	3	3
Retirement scheme contributions	1	1
	20	20

ii. The emoluments of the four (2022: four) non-director individuals for the year ended 31 December 2023 were within the following emolument ranges:

	Number of individuals	
	2022	2023
HK\$3,000,001 – HK\$3,500,000	1	_
HK\$3,500,001 – HK\$4,000,000	-	1
HK\$4,500,001 - HK\$5,000,000	1	1
HK\$5,500,001 - HK\$6,000,000	1	2
HK\$6,500,001 – HK\$7,000,000	1	-
	4	4

12 INCOME TAX

a. Income tax in the consolidated income statement represents:

In HK\$ million	2022	2023
Current income tax:		
Hong Kong profits tax		
– provision for current year	460	337
under/(over) provision in respect of prior years	3	(392)
Overseas tax		
– provision for current year	15	25
 under provision in respect of prior years 	-	2
Movement of deferred income tax (note 32(a))	163	524
	641	496

Hong Kong profits tax is provided at the rate of 16.5% (2022: 16.5%) on the estimated assessable profits for the year.

Overseas tax is calculated on the estimated assessable profits for the year at the rates of taxation prevailing in the respective jurisdictions.

31 December 2023

12 INCOME TAX (CONTINUED)

b. Reconciliation between income tax expense and accounting profit at applicable tax rate:

In HK\$ million 2022	2023
Profit before income tax 5,560	5,508
Notional tax on profit before income tax, calculated at the Hong Kong tax rate of 16.5%	
(2022: 16.5%) 917	909
Effect of different tax rates of subsidiaries operating overseas 3	15
Income not subject to tax (13)	(22)
Expenses not deductible for tax purposes 125	140
Tax losses not recognised 65	68
Under/(Over) provision in respect of prior years, net	(390)
Reversal/(Utilisation) of previously recognised/unrecognised tax losses 6	(10)
Recognition of previously unrecognised tax losses (455)	_
Recognition of previously unrecognised temporary differences 59	10
Results of associates and joint ventures not deductible for tax purposes 16	19
Corporate income tax incentives (85)	(243)
Income tax expense 641	496

c. Pillar Two Income Taxes

In December 2021, OECD released the Pillar Two model rules (the Global Anti-Base Erosion Proposal, the "GloBE") to reform international corporate taxation.

The Groups are within the scope of OECD Pillar Two model rules. Pillar Two legislation has been enacted or substantively enacted in several jurisdictions in which the Groups operate, including Belgium, Canada, France, Germany, Japan, Malaysia, South Korea, Sweden, Switzerland, the Netherlands, and the United Kingdom, and will come into effect on or after 1 January 2024. It is expected that Hong Kong will apply the Pillar Two model rules from 2025 onwards. Since the Pillar Two legislation was not effective at the reporting date, the Groups have no related current tax exposure. The Groups have applied the temporary mandatory exception to recognise and disclose information about deferred income tax assets and liabilities associated with Pillar Two Income Taxes, as provided in the amendments to HKAS 12 issued in July 2023.

Under the legislation, the Groups are liable to pay a top-up tax for the difference between its GloBE effective tax rate ("ETR") per jurisdiction and the 15% minimum rate. Given the complexities involved in calculating GloBE income for the year ended 31 December 2023, the Groups have assessed the average ETR of the jurisdictions in which the Groups operate based on the financial data for the year ended 31 December 2022. Based on the assessment, all jurisdictions in which the Groups operate satisfied the Transitional CbCR Safe Harbour (as defined in the Safe Harbours and Penalty Relief released by OECD) criteria or have an average ETR beyond 15%, except for one jurisdiction.

The average ETR in that exceptional jurisdiction is less than 15%. However, that jurisdiction represents less than 0.05% of the Groups' consolidated revenue and therefore any top-up tax exposure that may arise would be immaterial. The Groups will continue to monitor global developments and reassess potential impacts. It is also noted that the exceptional jurisdiction will impose corporate income tax at 15% effective beginning in 2025.

13 DISTRIBUTIONS/DIVIDENDS

In HK\$ million	2022	2023
Interim distribution/dividend declared and paid in respect of the current year of 32.05 HK cents (2022: 31.36 HK cents) per Share Stapled Unit/ordinary share of the Company Less: distribution/dividend for Share Stapled Units/ordinary shares of the Company held by	2,377	2,429
the Share Stapled Units Award Schemes	(2)	(2)
	2,375	2,427
Final distribution/dividend declared in respect of the previous financial year, approved and paid during the year of 43.15 HK cents (2022: 42.07 HK cents) per Share Stapled Unit/		
ordinary share of the Company	3,189	3,271
Less: distribution/dividend for Share Stapled Units/ordinary shares of the Company held by the Share Stapled Units Award Schemes	(3)	(2)
	3,186	3,269
	5,561	5,696

For the year ended 31 December 2023, the Company proposed a final dividend of 44.44 HK cents per ordinary share, totalling HK\$3,369 million (2022: 43.15 HK cents per ordinary share, totalling HK\$3,271 million) to the HKT Trust after the end of the reporting period.

For the year ended 31 December 2023, the HKT Trust proposed a final distribution of 44.44 HK cents per Share Stapled Unit, totalling HK\$3,369 million (2022: 43.15 HK cents per Share Stapled Unit, totalling HK\$3,271 million) to holders of Share Stapled Units after the end of the reporting period.

The final distribution/dividend proposed after the end of the reporting period, referred to above, is not recognised as a liability as at the end of the reporting period.

14 EARNINGS PER SHARE STAPLED UNIT/SHARE OF THE COMPANY

The calculations of basic and diluted earnings per Share Stapled Unit/share of the Company were based on the following data:

	2022	2023
Earnings (in HK\$ million)		
Earnings for the purpose of basic and diluted earnings per Share Stapled Unit/		
share of the Company	4,901	4,991
Number of Share Stapled Units/shares of the Company		
Weighted average number of Share Stapled Units/ordinary shares of the Company	7,578,460,142	7,579,742,334
Effect of Share Stapled Units held under the Share Stapled Units Award Schemes	(4,744,087)	(5,020,059)
Weighted average number of Share Stapled Units/ordinary shares of the Company for		
the purpose of basic earnings per Share Stapled Unit/share of the Company	7,573,716,055	7,574,722,275
Effect of Share Stapled Units awarded under the Share Stapled Units Award Schemes	1,410,043	1,192,489
Weighted average number of Share Stapled Units/ordinary shares of the Company for		
the purpose of diluted earnings per Share Stapled Unit/share of the Company	7,575,126,098	7,575,914,764

31 December 2023

15 PROPERTY, PLANT AND EQUIPMENT

\circ	0	2	1
/	u	/	/

		202	22		
			Other	Projects	
	_		•		
Buildings	equipment	plant	equipment	construction	Total
1,353	23,626	28,744	16,320	2,296	72,339
_	386	269	427	1,264	2,346
_	(204)	(4)	(350)	_	(558)
_	163	800	274	(1,237)	_
_	(38)	11	(54)	(2)	(83)
1,353	23,933	29,820	16,617	2,321	74,044
781	17,701	17,197	11,462	_	47,141
28	412	483	317	_	1,240
_	(203)	(2)	(346)	_	(551)
_	(31)	10	(51)	-	(72)
809	17,879	17,688	11,382	-	47,758
544	6,054	12,132	5,235	2,321	26,286
572	5,925	11,547	4,858	2,296	25,198
	781 28 - - 809	1,353 23,626 - 386 - (204) - 163 - (38) 1,353 23,933 781 17,701 28 412 - (203) - (31) 809 17,879	Buildings Exchange equipment Transmission plant 1,353 23,626 28,744 - 386 269 - (204) (4) - 163 800 - (38) 11 1,353 23,933 29,820 781 17,701 17,197 28 412 483 - (203) (2) - (31) 10 809 17,879 17,688 544 6,054 12,132	Buildings Exchange equipment Transmission plant plant equipment 1,353 23,626 28,744 16,320 - 386 269 427 - (204) (4) (350) - 163 800 274 - (38) 11 (54) 1,353 23,933 29,820 16,617 781 17,701 17,197 11,462 28 412 483 317 - (203) (2) (346) - (31) 10 (51) 809 17,879 17,688 11,382 544 6,054 12,132 5,235	Buildings Exchange equipment Transmission plant Other plant and equipment Projects under under equipment 1,353 23,626 28,744 16,320 2,296 - 386 269 427 1,264 - (204) (4) (350) - - 163 800 274 (1,237) - (38) 11 (54) (2) 1,353 23,933 29,820 16,617 2,321 781 17,701 17,197 11,462 - 28 412 483 317 - 28 412 483 317 - - (31) 10 (51) - 809 17,879 17,688 11,382 - 544 6,054 12,132 5,235 2,321

15 PROPERTY, PLANT AND EQUIPMENT (CONTINUED)

2023

			202	23		
				Other	Projects	
		Exchange	Transmission	plant and	under	
In HK\$ million	Buildings	equipment	plant	equipment	construction	Total
Cost						
Beginning of year	1,353	23,933	29,820	16,617	2,321	74,044
Additions	_	290	383	367	1,233	2,273
Disposals	_	(734)	(132)	(285)	_	(1,151)
Transfers	_	102	521	264	(887)	-
Exchange differences	-	2	56	(35)	16	39
End of year	1,353	23,593	30,648	16,928	2,683	75,205
Accumulated depreciation and						
impairment						
Beginning of year	809	17,879	17,688	11,382	_	47,758
Charge for the year	27	419	532	323	_	1,301
Disposals	_	(731)	(131)	(280)	_	(1,142)
Exchange differences	-	1	42	(33)	-	10
End of year	836	17,568	18,131	11,392	-	47,927
Net book value						
End of year	517	6,025	12,517	5,536	2,683	27,278
Beginning of year	544	6,054	12,132	5,235	2,321	26,286

The depreciation charge for the year is included in general and administrative expenses in the consolidated income statement.

31 December 2023

16 RIGHT-OF-USE ASSETS

In HK\$ million	2022	2023
Land and buildings Network capacity and equipment	1,672 225	1,793 195
Total	1,897	1,988

The Groups obtain right to control the use of various land and buildings, and network capacity and equipment for a period of time through lease arrangements. Lease arrangements are negotiated on an individual basis and contain a wide range of different terms and conditions including lease payments and lease terms ranging from 1 to 14 years for land and buildings, and from 1 to 15 years for network capacity and equipment. Except for lease covenants mainly related to the maintenance and use of the leased assets that are commonly found in lease arrangements, there are no other covenants or restrictions imposed by the lease agreements. The leased assets may not be used as security for borrowing purposes.

Additions to the right-of-use assets during the year ended 31 December 2023 were HK\$1,436 million (2022: HK\$1,149 million).

During the year ended 31 December 2023, total cash outflow for leases amounted to HK\$1,519 million (2022: HK\$1,493 million), which included cash outflow for short-term lease expenses amounted to HK\$89 million (2022: HK\$104 million) that were recognised in the consolidated income statement.

The depreciation charge for the year is included in general and administrative expenses in the consolidated income statement.

17 INTERESTS IN LEASEHOLD LAND

In HK\$ million	2022	2023
Cost		
Beginning and end of year	536	536
Accumulated amortisation		
Beginning of year	347	359
Charge for the year	12	12
End of year	359	371
Net book value		
End of year	177	165
Beginning of year	189	177

18 GOODWILL

Total

L. 11174 ...:111...

In HK\$ million	2022	2023
Cost		
Beginning of year	49,809	49,803
Exchange differences	(6)	3
End of year	49,803	49,806
Goodwill was allocated to the Groups' CGUs identified according to c In HK\$ million	perating segments as follows: 2022	2023
TSS		
Local telephony and data services	31,740	31,739
- Global	1,210	1,214
Mobile	16,853	16,853

The recoverable amounts of the CGUs are determined based on value-in-use calculations. For the year ended 31 December 2023, these calculations use cash flow projections based on financial budgets approved by management generally covering a 5-year period.

The key assumptions used for the value-in-use calculation of Local telephony and data services include average revenue growth rate of 1% (2022: 2%), average EBITDA growth rate of 1% (2022: 2%), estimated terminal growth rate of 1% (2022: 1%) and pre-tax discount rate of 9% (2022: 9%).

The key assumptions used for the value-in-use calculation of Global Business include average revenue growth rate of 2% (2022: 2%), average EBITDA growth rate of 8% (2022: 2%) based on past performance and taking into account expectation of future business and market developments, estimated terminal growth rate of 3% (2022: 3%) and pre-tax discount rate of 15% (2022: 15%).

The key assumptions used for the value-in-use calculation of Mobile include average revenue growth rate of 2% (2022: 2%), average EBITDA growth rate of 2% (2022: 2%), estimated terminal growth rate of 2% (2022: 2%) and pre-tax discount rate of 14% (2022: 12%).

The average revenue and EBITDA growth rates used are based on the financial budgets approved by management, taking into account the market growth rate, past experience, growth target of each CGU, as well as expected efficiency improvements. The terminal growth rates used to extrapolate the cash flows beyond the financial budgets period are based on the long-term average growth rates for the businesses in which the CGUs operate. The pre-tax discount rates used reflect specific risks relating to the relevant CGU.

There was no impairment required from the review on goodwill. A reasonably possible change in assumptions would not result in impairment and as such disclosure of sensitivity analysis is not considered necessary.

49,803

49,806

31 December 2023

19 INTANGIBLE ASSETS

	2022							
					Capitalised			
		Carrier	Customer		programme			
In HK\$ million	Trademarks	licences	base	Software	costs	Others	Total	
Cost								
Beginning of year	2,054	8,324	2,926	10,500	227	67	24,098	
Additions	_	193	_	2,151	105	3	2,452	
Write-off	_	(52)	(2,716)	_	(39)	_	(2,807)	
Exchange differences	(5)	_	-	_	_	-	(5)	
End of year	2,049	8,465	210	12,651	293	70	23,738	
Accumulated amortisation								
Beginning of year	856	2,337	2,682	2,470	128	8	8,481	
Charge for the year	102	623	80	733	107	7	1,652	
Write-off	_	(52)	(2,716)	_	(39)	_	(2,807)	
Exchange differences	(3)	_	_	_	_	_	(3)	
End of year	955	2,908	46	3,203	196	15	7,323	
Net book value								
End of year	1,094	5,557	164	9,448	97	55	16,415	
Beginning of year	1,198	5,987	244	8,030	99	59	15,617	

19 INTANGIBLE ASSETS (CONTINUED)

2023

In HK\$ million	Trademarks	Carrier licences	Customer base	Software	Capitalised programme costs	Others	Total
Cost							
Beginning of year	2,049	8,465	210	12,651	293	70	23,738
Additions	_	50	_	2,334	81	212	2,677
Write-off	_	(50)	_	_	(19)	_	(69)
Exchange differences	4	_	-	-	-	_	4
End of year	2,053	8,465	210	14,985	355	282	26,350
Accumulated amortisation							
Beginning of year	955	2,908	46	3,203	196	15	7,323
Charge for the year	103	625	21	532	95	43	1,419
Write-off	_	(50)	-	-	(19)	-	(69)
Exchange differences	2	_	_	_	-	_	2
End of year	1,060	3,483	67	3,735	272	58	8,675
Net book value							
End of year	993	4,982	143	11,250	83	224	17,675
Beginning of year	1,094	5,557	164	9,448	97	55	16,415

The amortisation charge for the year is included in general and administrative expenses in the consolidated income statement.

As at 31 December 2022 and 2023, no impairment loss was recognised for the intangible assets. Impairment assessments for intangible assets are performed as part of the impairment assessments for the corresponding CGUs. For details of the accounting policies and the impairment assessments, please refer to notes 3(o)(ii) and 18.

NOTES TO THE HKT TRUST AND HKT LIMITED CONSOLIDATED FINANCIAL STATEMENTS (CONTINUED)

31 December 2023

20 INTERESTS IN ASSOCIATES

In HK\$ million	2022	2023
Share of net assets of associates	469	546
Loan due from an associate	7	7
Provision for impairment	(66)	(69)
	410	484

During the year ended 31 December 2023, the Groups made investments in an associate engaged in business in the provision of virtual banking services of HK\$182 million (2022: HK\$156 million).

As at 31 December 2023, loan due from an associate of HK\$7 million (2022: HK\$7 million), is secured, bears interest at 8% per annum (2022: same) and is repayable within 1 year (2022: same). The loan is considered as equity in nature for which full provision for impairment has been made as at 31 December 2022 and 2023.

During the year ended 31 December 2023, no provision for impairment was recognised for interests in associates in the consolidated income statement (2022: nil).

a. As at 31 December 2022 and 2023, the Groups considered that there were no principal associates.

b. Contingent liabilities in respect of associates

There were no contingent liabilities relating to the Groups' interests in the associates. As at 31 December 2023, the Groups' share of the contingent liabilities of an associate was HK\$2 million (2022: HK\$2 million).

c. Summarised unaudited financial information of the Groups' associates

For the year ended 31 December 2023, the aggregate net amounts of the Groups' share of loss after income tax, other comprehensive income and total comprehensive loss of the individually immaterial associates that are accounted for using the equity method were HK\$108 million (2022: HK\$106 million), nil (2022: nil) and HK\$108 million (2022: HK\$106 million), respectively.

d. Reconciliation of summarised unaudited financial information of the Groups' associates

As at 31 December 2023, the aggregate carrying amount of interests in individually immaterial associates that are accounted for using the equity method was HK\$484 million (2022: HK\$410 million).

During the year ended 31 December 2023, the Groups did not have any unrecognised share of losses of associates (2022: nil). As at 31 December 2023, there was no accumulated share of losses of associates unrecognised by the Groups (2022: nil).

21 INTERESTS IN JOINT VENTURES

In HK\$ million	2022	2023
Share of net assets of joint ventures Loan due from a joint venture	298 195	322 156
	493	478

During the year ended 31 December 2023, the Groups made an investment in a joint venture engaged in business in the provision of electric vehicle charging solutions of HK\$30 million (2022: nil).

As at 31 December 2023, the loan due from a joint venture of HK\$156 million (2022: HK\$195 million) bears interest at HIBOR plus 3% per annum (2022: same). The loan is unsecured and has no fixed repayment terms. The amount is considered as part of the interests in joint ventures.

a. As at 31 December 2023, the Groups considered that there were no principal joint ventures (2022: one).

b. Commitments and contingent liabilities in respect of joint ventures

As at 31 December 2023, the Groups' commitments in respect of joint ventures are as follows:

In HK\$ million	2022	2023
The Groups' commitments to provide funding	34	45
The Groups' share of joint ventures' capital commitments authorised and contracted for acquisition of property, plant and equipment	16	24
The Groups' share of joint ventures' other commitments	25	17

There were no contingent liabilities relating to the Groups' interests in the joint ventures. As at 31 December 2023, the Groups had no share of contingent liabilities of the joint ventures (2022: nil).

c. Summarised unaudited financial information of the Groups' joint ventures

For the year ended 31 December 2023, the aggregate net amounts of the Groups' share of loss after income tax, other comprehensive loss and total comprehensive loss of the individually immaterial joint ventures that are accounted for using the equity method were HK\$6 million (2022: share of profit after income tax of HK\$9 million), nil (2022: HK\$24 million) and HK\$6 million (2022: HK\$15 million), respectively.

d. Reconciliation of summarised unaudited financial information of the Groups' joint ventures

As at 31 December 2023, the aggregate carrying amount of interests in individually immaterial joint ventures that are accounted for using the equity method was HK\$478 million (2022: HK\$493 million).

During the year ended 31 December 2023, the Groups did not have any unrecognised share of losses of joint ventures (2022: nil). As at 31 December 2023, there was no accumulated share of losses of joint ventures unrecognised by the Groups (2022: nil).

22 FINANCIAL ASSETS AT FAIR VALUE THROUGH OTHER COMPREHENSIVE INCOME

In HK\$ million 2022	2023
Beginning of year 124	147
Additions 23	-
Change in fair value	(17)
End of year 147	130

As at 31 December 2023, financial assets at FVOCI comprised unlisted equity investments which are held for strategic purposes (2022: same).

23 FINANCIAL ASSETS AT FAIR VALUE THROUGH PROFIT OR LOSS

In HK\$ million	2022	2023
Listed securities	36	33
Less: securities held for employee share award schemes to be vested within one year classified as current assets	(12)	(15)
Listed securities (non-current)	24	18
Unlisted securities (non-current)	10	10
Total non-current portion	34	28

Financial assets at FVPL mainly comprise:

- equity investments for which the Groups have not elected to recognise fair value gains and losses through other comprehensive income; and
- PCCW Shares acquired and subscribed under the PCCW Purchase Scheme and PCCW Subscription Scheme. Refer to note 29(c)(ii) for details of the share award schemes of PCCW.

During the year ended 31 December 2023, there was no disposal of unlisted instruments recognised as financial assets at FVPL (2022: HK\$23 million).

During the year ended 31 December 2023, there was no addition of unlisted instruments recognised as financial assets at FVPL (2022: nil).

24 INTERESTS IN SUBSIDIARIES

a. Particulars of the principal subsidiaries of the Company as at 31 December 2023 are as follows:

	Place of incorporation/	Amount of issued capital/	Interes by the C	st held company	
Company name	operations	registered capital	Directly	Indirectly	Principal activities
HKT Group Holdings Limited ("HKTGH")	Cayman Islands	US\$636,000,030	100%	-	Investment holding
HKT Services Limited	Hong Kong	HK\$1	_	100%	Provision of management services to group companies
Hong Kong Telecommunications (HKT) Limited ("HKTL")	Hong Kong	HK\$9,945,156,001	-	100%	Provision of telecommunications services
CSL Mobile Limited	Hong Kong	HK\$7,900,280,100 ordinary shares and HK\$1,254,000,000 non-voting deferred shares	-	100%	Provision of mobile services to its customers and the sale of mobile handsets and accessories
Sun Mobile Limited	Hong Kong	HK\$41,600,002	_	60%1	Provision of mobile telecommunications services to customers in Hong Kong
Club HKT Limited	Hong Kong	HK\$1	_	100%	Operating customer loyalty programme and online merchandise sales in Hong Kong
Gateway Global Communications Limited	United Kingdom	GBP2	-	100%	Provision of network-based telecommunications services to external customers and related companies
PCCW Global B.V.	Netherlands/ France	EUR18,000	-	100%	Sales, distribution and marketing of telecommunications services and products

24 INTERESTS IN SUBSIDIARIES (CONTINUED)

a. Particulars of the principal subsidiaries of the Company as at 31 December 2023 are as follows: (continued)

	Place of incorporation/	Amount of issued capital/		st held Company	
Company name	operations	registered capital	Directly	Indirectly	Principal activities
PCCW Global, Inc.	Delaware, U.S.	US\$18.01	-	100%	Provision of voice and network-based telecommunications services, and technical consulting and engineering services
PCCW Global Limited	Hong Kong/ Dubai Media City	HK\$240,016,690.65	-	100%	Provision of network-based telecommunications services
PCCW Global (Japan) K.K.	Japan	JPY10,000,000	-	100%	Provision of telecommunications services
PCCW Global (HK) Limited	Hong Kong	HK\$10	-	100%	Provision of satellite-based and network-based telecommunications services
HKT Global (Singapore) Pte. Ltd.	Singapore/ Malaysia	\$\$260,960,522.64	-	100%	Provision of telecommunications solutions related services
PCCW (Macau), Limitada	Macau	MOP2,000,000	-	75%²	Selling customer premises equipment and related solutions, conducting systems integration projects and providing outsourced contact centre services
PCCW Media Limited	Hong Kong	HK\$8,041,216,269 ordinary shares, HK\$1 "A" Class share and HK\$4 "B" Class shares	-	100%	Provision of pay television programme services, interactive multimedia services, the sale of advertising in various telephone directories, the publishing of those directories in Hong Kong and the sale of advertising on the Internet
PCCW Content Limited	Hong Kong	HK\$1	-	100%	Distribution of media content

24 INTERESTS IN SUBSIDIARIES (CONTINUED)

a. Particulars of the principal subsidiaries of the Company as at 31 December 2023 are as follows: (continued)

	Place of incorporation/	Amount of issued capital/	Interest held by the Company		
Company name	operations	registered capital	Directly	Indirectly	Principal activities
廣州電盈綜合客戶服務技術 發展有限公司 ⁴ (PCCW Customer Management Technology and Services (Guangzhou) Limited ⁵)	The People's Republic of China (the "PRC")	HK\$93,240,000	-	100%	Customer service and consultancy
HKT Teleservices International Limited	Hong Kong	HK\$350,000,002	-	100%	Provision of customer relationship management and customer contact management solutions and services
北京訊通通信服務有限公司 (Beijing Xun Tong HKT Communications Services (China) Limited ^{5,6})	The PRC	RMB10,000,000	-	50%³	Provision of telecommunications services, internet information services and computer system services

Certain subsidiaries which do not materially affect the results or financial position of the Groups are not included in the above.

Notes:

- 1 The equity interest held by non-controlling interest is 40% as at 31 December 2023.
- 2 The equity interest held by non-controlling interest is 25% as at 31 December 2023.
- 3 The equity interest held by non-controlling interest is 50% as at 31 December 2023. The entity is accounted for as a subsidiary of the Groups as the Groups own more than half of the voting rights in the board of directors even though the equity interest attributable to the Groups is 50%.
- 4 Represents a wholly-foreign owned enterprise.
- 5 Unofficial company name.
- 6 Unofficial company name previously known as "Beijing Xun Tong Communications Services Limited".

b. Non-controlling interests of the Groups' subsidiaries

The total of non-controlling interests as at 31 December 2023 was HK\$70 million (2022: HK\$60 million), of which HK\$54 million (2022: HK\$47 million) was attributable to non-controlling interests in Sun Mobile Limited and PCCW (Macau), Limitada.

25 OTHER NON-CURRENT ASSETS

In HK\$ million	2022	2023
Prepayments Deposits	451 120	438 120
	571	558

26 CURRENT ASSETS AND LIABILITIES

a. Inventories

In HK\$ million	2022	2023
Purchased parts and materials	930	578
Finished goods	631	351
Consumable inventories	46	30
	1,607	959

b. Prepayments, deposits and other current assets

In HK\$ million	2022	2023
Prepayments	989	796
Deposits	343	364
Other current assets	1,747	2,016
	3,079	3,176

As at 31 December 2023, included in prepayments were prepaid programme costs of HK\$87 million (2022: HK\$235 million).

c. Trade receivables, net

In HK\$ million	2022	2023
Trade receivables (note i) Less: loss allowance (note ii)	3,400 (146)	2,977 (139)
Trade receivables, net	3,254	2,838

The balance represents amounts due from customers for goods sold or services performed in the ordinary course of business. They are generally due for settlement within 30 days from the date of invoice and therefore are all classified as current. Details about the Groups' impairment policies are provided in note 3(o)(i).

As at 31 December 2023, included in trade receivables, net were amounts due from related parties of HK\$104 million (2022: HK\$55 million).

26 CURRENT ASSETS AND LIABILITIES (CONTINUED)

c. Trade receivables, net (continued)

i. The ageing of trade receivables based on the date of invoice is set out below:

In HK\$ million	2022	2023
1 – 30 days	2,135	1,873
31 – 60 days	489	363
61 – 90 days	193	175
91 – 120 days	114	139
Over 120 days	469	427
	3,400	2,977

ii. Impairment for trade receivables

The Groups apply the HKFRS 9 (2014) simplified approach to measure loss allowance for expected credit losses which uses a lifetime expected loss allowance for trade receivables.

To measure the expected credit losses, trade receivables are grouped based on shared credit risk characteristics and the days past due. The expected loss rates are estimated based on the corresponding historical credit losses experienced, adjusted with the expected change between current and forward-looking information on macroeconomic factors, if material. On that basis, the loss allowance as at 31 December 2023 was determined as follows:

Expected credit loss rate	2022	2023
Current	1%	2%
1 – 120 days past due	4%	5%
Over 120 days past due	37%	26%
The movements in the loss allowance during the year were as follows:		
The movements in the loss allowance during the year were as follows: In HK\$ million	2022	2023
g ,	2022	2023
In HK\$ million		

d. Restricted cash

End of year

As at 31 December 2023, restricted cash included a cash balance of HK\$211 million (2022: HK\$375 million) which has been mainly received from and restricted for the use of certain customers.

139

146

31 December 2023

26 CURRENT ASSETS AND LIABILITIES (CONTINUED)

e. Short-term borrowings

In HK\$ million	2022	2023
US\$500 million 3.75% guaranteed notes due 2023 (note i) Bank borrowings (note ii)	3,894 56	- 1,049
	3,950	1,049
Secured	-	-
Unsecured	3,950	1,049

i. US\$500 million 3.75% guaranteed notes due 2023

On 8 March 2013, PCCW-HKT Capital No.5 Limited, an indirect wholly-owned subsidiary of the Company, issued US\$500 million 3.75% guaranteed notes due 2023, which were listed on the Singapore Exchange Securities Trading Limited. The notes were irrevocably and unconditionally guaranteed by HKTGH and HKTL and ranked pari passu with all other outstanding unsecured and unsubordinated obligations of HKTGH and HKTL. The notes were fully redeemed in March 2023 and were delisted from the Singapore Exchange Securities Trading Limited.

ii. Refer to note 39 for details of the Groups' banking facilities.

f. Trade payables

The ageing of trade payables based on the date of invoice is set out below:

In HK\$ million	2022	2023
1 – 30 days	2,009	3,015
31 – 60 days	1,105	1,084
61 – 90 days	1,205	804
91 – 120 days	517	340
Over 120 days	664	538
	5,500	5,781

As at 31 December 2023, included in trade payables were amounts due to related parties of HK\$96 million (2022: HK\$325 million).

27 LONG-TERM BORROWINGS

In HK\$ million	2022	2023
Repayable within a period		
- over one year, but not exceeding two years	3,377	6,969
- over two years, but not exceeding five years	25,325	25,366
– over five years	11,186	11,183
	39,888	43,518
Representing:		
US\$300 million zero coupon guaranteed notes due 2030 (note a)	2,330	2,335
US\$500 million 3.625% guaranteed notes due 2025 (note b)	3,881	3,895
EUR200 million 1.65% guaranteed notes due 2027 (note c)	1,646	1,718
US\$750 million 3.00% guaranteed notes due 2026 (note d)	5,832	5,845
US\$500 million 3.25% guaranteed notes due 2029 (note e)	3,851	3,832
US\$650 million 3.00% guaranteed notes due 2032 (note f)	5,005	5,016
Bank borrowings (note g)	17,343	20,877
	39,888	43,518
Secured	-	-
Unsecured	39,888	43,518

a. US\$300 million zero coupon guaranteed notes due 2030

On 15 January 2015, HKT Capital No. 1 Limited, an indirect wholly-owned subsidiary of the Company, issued US\$300 million zero coupon guaranteed notes due 2030, which are listed on the Taipei Exchange. The notes are irrevocably and unconditionally guaranteed by HKTGH and HKTL and rank pari passu with all other outstanding unsecured and unsubordinated obligations of HKTGH and HKTL.

b. US\$500 million 3.625% guaranteed notes due 2025

On 2 April 2015, HKT Capital No. 2 Limited, an indirect wholly-owned subsidiary of the Company, issued US\$500 million 3.625% guaranteed notes due 2025, which are listed on the Singapore Exchange Securities Trading Limited. The notes are irrevocably and unconditionally guaranteed by HKTGH and HKTL and rank pari passu with all other outstanding unsecured and unsubordinated obligations of HKTGH and HKTL.

NOTES TO THE HKT TRUST AND HKT LIMITED CONSOLIDATED FINANCIAL STATEMENTS (CONTINUED)

31 December 2023

27 LONG-TERM BORROWINGS (CONTINUED)

c. EUR200 million 1.65% guaranteed notes due 2027

On 10 April 2015, HKT Capital No. 3 Limited, an indirect wholly-owned subsidiary of the Company, issued EUR200 million 1.65% guaranteed notes due 2027, which are listed on the Singapore Exchange Securities Trading Limited. The notes are irrevocably and unconditionally guaranteed by HKTGH and HKTL and rank pari passu with all other outstanding unsecured and unsubordinated obligations of HKTGH and HKTL.

d. US\$750 million 3.00% guaranteed notes due 2026

On 14 July 2016, HKT Capital No. 4 Limited, an indirect wholly-owned subsidiary of the Company, issued US\$750 million 3.00% guaranteed notes due 2026, which are listed on the Singapore Exchange Securities Trading Limited. The notes are irrevocably and unconditionally guaranteed by HKTGH and HKTL and rank pari passu with all other outstanding unsecured and unsubordinated obligations of HKTGH and HKTL.

e. US\$500 million 3.25% guaranteed notes due 2029

On 30 September 2019, HKT Capital No. 5 Limited, an indirect wholly-owned subsidiary of the Company, issued US\$500 million 3.25% guaranteed notes due 2029, which are listed on the Singapore Exchange Securities Trading Limited. The notes are irrevocably and unconditionally guaranteed by HKTGH and HKTL and rank pari passu with all other outstanding unsecured and unsubordinated obligations of HKTGH and HKTL.

f. US\$650 million 3.00% guaranteed notes due 2032

On 18 January 2022, HKT Capital No. 6 Limited, an indirect wholly-owned subsidiary of the Company, issued US\$650 million 3.00% guaranteed notes due 2032, which are listed on the Singapore Exchange Securities Trading Limited. The notes are irrevocably and unconditionally guaranteed by HKTGH and HKTL and rank pari passu with all other outstanding unsecured and unsubordinated obligations of HKTGH and HKTL.

g. Refer to note 39 for details of the Groups' banking facilities.

28 DERIVATIVE FINANCIAL INSTRUMENTS

In HK\$ million	2022	2023
Non-current assets		
Cross currency swap contracts – cash flow hedges for foreign currency risk (note a)	27	_
Interest rate swap contracts – cash flow hedges for interest rate risk (note b)	-	29
	27	29
Current assets		
Cross currency swap contracts – cash flow hedges for foreign currency risk (note a)	58	-
Current liabilities		
Interest rate swap contract – cash flow hedge for interest rate risk (note b)	(98)	(151)
Non-current liabilities		
Cross currency swap contracts and foreign exchange forward contracts		
- cash flow hedges for foreign currency risk (note a)	(223)	(602)

Derivatives are mainly used for economic hedging purposes and not as speculative investments. However, where derivatives do not meet the hedge accounting criteria, they are accounted for at FVPL.

Hedge effectiveness is determined at the inception of the hedging relationship and through periodic prospective effectiveness assessments to ensure that an economic relationship exists between the hedged item and the hedging instrument.

Hedge ineffectiveness for the Groups' cross currency swap, foreign exchange forward and interest rate swap contracts may occur due to:

- differences in critical terms between the hedged item and the hedging instrument; and
- changes in credit risk of the derivative counterparty.

31 December 2023

28 DERIVATIVE FINANCIAL INSTRUMENTS (CONTINUED)

a. Cash flow hedges for foreign currency risk

For certain borrowings denominated in foreign currencies, the Groups have entered into cross currency swap contracts and foreign exchange forward contracts to hedge the foreign currency risk. The Groups performed qualitative assessment of hedge effectiveness. As the cross currency swap contracts and the foreign exchange forward contracts have similar critical terms as the hedged items, such as notional amounts, maturity dates and payment dates, the economic relationship exists between the hedged items and the hedging instruments.

The effects of the foreign currency related hedging instruments outstanding at the end of the reporting period on the Groups' financial position and performance are as follows:

	2022	2023
Net carrying amount (liabilities)	(HK\$138 million)	(HK\$602 million)
Notional amount	EUR200 million and	EUR200 million and
	US\$3,370 million	US\$2,870 million
Maturity date	March 2023 to	January 2025 to
	January 2032	January 2032
Hedge ratio	1:1*	1:1*
Change# in fair value of the hedging instruments during the year	(HK\$129 million)	(HK\$324 million)
Change# in value of the hedged items during the year	HK\$74 million	HK\$225 million
Weighted average hedged exchange rate for the year	EUR1:HK\$8.32	EUR1:HK\$8.32
	US\$1:HK\$7.80	US\$1:HK\$7.80

^{*} The hedge ratio is 1:1 as the notional amount and timing of the hedging instruments match with that of the hedged items.

b. Cash flow hedges for interest rate risk

For certain borrowings subject to cash flow interest rate risk, the Groups have entered into floating-to-fixed interest rate swap contracts. The Groups performed qualitative assessment of hedge effectiveness. As the interest rate swap contracts have similar critical terms as the hedged items, such as notional amounts, maturity dates and payment dates, the economic relationship exists between the hedged items and the hedging instruments.

The effects of the interest rate related hedging instruments outstanding at the end of the reporting period on the Groups' financial position and performance are as follows:

	2022	2023
Net carrying amount (liabilities) Notional amount	(HK\$98 million) HK\$1,000 million	(HK\$122 million) HK\$2,600 million
Maturity date		March 2024 to
	March 2023	July 2025
Hedge ratio	1:1*	1:1*
Change# in fair value of the hedging instruments during the year	HK\$28 million	HK\$45 million
Change# in value of the hedged items during the year	(HK\$28 million)	(HK\$26 million)
Weighted average receive leg/pay leg interest ratio	0.79	1.16

 $^{^{*}}$ The hedge ratio is 1:1 as the notional amount and timing of the hedging instruments match with that of the hedged items.

[#] Positive change refers to increase in net assets, whereas negative change refers to decrease in net assets.

Positive change refers to increase in net assets, whereas negative change refers to decrease in net assets.

28 DERIVATIVE FINANCIAL INSTRUMENTS (CONTINUED)

c. Hedging reserve and costs of hedging reserve

The Groups' hedging reserve and costs of hedging reserve relate to the following hedging instruments:

In HK\$ million	Cash flow hedges for foreign currency risk	Cash flow hedges for interest rate risk	Total
Hedging reserve As at 1 January 2022 Cash flow hedges:	86	(11)	75
effective portion of changes in fair valuetransfer from equity to consolidated income statement	(74) 90	28 -	(46) 90
As at 31 December 2022 and 1 January 2023 Cash flow hedges:	102	17	119
- effective portion of changes in fair value - transfer from equity to consolidated income statement	(205) (159)	26 -	(179) (159)
As at 31 December 2023	(262)	43	(219)
In HK\$ million			Cash flow hedges for foreign currency risk
Costs of hedging reserve As at 1 January 2022 Cash flow hedges:			(13)
transfer from equity to consolidated income statement Costs of hedging			11 (114)
As at 31 December 2022 and 1 January 2023 Cash flow hedges:			(116)
transfer from equity to consolidated income statement Costs of hedging			12 (41)
As at 31 December 2023			(145)

29 EMPLOYEE BENEFITS

a. Employee retirement benefits - Defined contribution retirement schemes

The Groups operate defined contribution retirement schemes, including the Mandatory Provident Fund Scheme (the "MPF scheme") under the Hong Kong Mandatory Provident Fund Schemes Ordinance, for employees employed under the jurisdiction of the Hong Kong Employment Ordinance. The schemes are administered by independent trustees.

Under the defined contribution retirement scheme, the employer is required to make contributions to the scheme at rates specified under the rules of the scheme. Where employees leave the scheme prior to the full vesting of the employer's contributions, the amount of forfeited contributions is used to reduce the contributions payable by the Groups.

Under the MPF scheme, the employer and its employees are each required to make contributions to the scheme at 5% of the employees' relevant income, subject to a current cap of monthly relevant income of HK\$30,000. Contributions to the scheme vest immediately upon the completion of the services in the relevant service period.

Forfeited contributions totalling HK\$10 million (2022: HK\$13 million) were utilised during the year ended 31 December 2023 to reduce contributions and no forfeited contribution (2022: nil) was available as at 31 December 2023.

NOTES TO THE HKT TRUST AND HKT LIMITED CONSOLIDATED FINANCIAL STATEMENTS (CONTINUED)

31 December 2023

29 EMPLOYEE BENEFITS (CONTINUED)

b. Other post-employment benefits

In July 2023, the HKICPA published "Accounting implications of the abolition of the MPF-LSP offsetting mechanism in Hong Kong" that provides accounting guidance relating to the offsetting mechanism and the abolition of the mechanism. As at 31 December 2023, included in other payables were LSP obligations of HK\$22 million (2022: HK\$7 million).

c. Equity compensation benefits

PCCW and the Groups operate the following share option schemes and share award schemes:

Share option schemes

- Share option scheme of PCCW adopted on 8 May 2014 (the "PCCW 2014 Scheme").
- Share Stapled Units option scheme of the HKT Trust and the Company adopted on 7 May 2021 (the "2021-2031 Option Scheme").

Share award schemes

- Share award schemes of PCCW namely the PCCW Purchase Scheme and the PCCW Subscription Scheme (collectively the "PCCW Share Award Schemes").
- Share Stapled Units award schemes of the Company namely the HKT Share Stapled Units Purchase Scheme and the HKT Share Stapled Units Subscription Scheme (collectively the "Share Stapled Units Award Schemes").

The details of the 2021-2031 Option Scheme and the Share Stapled Units Award Schemes are disclosed under the section "Share Stapled Unit Schemes" in the Combined Report of the Directors of the 2023 Annual Report of the HKT Trust and the Company.

i. Share option schemes

No share options/Share Stapled Unit options have been granted under the PCCW 2014 Scheme and the 2021-2031 Option Scheme since their adoption and up to and including 31 December 2023.

ii. Share award schemes

Subject to the relevant scheme rules of the PCCW Share Award Schemes and the Share Stapled Units Award Schemes, each scheme provides that prior to the vesting of the awards under the relevant scheme to selected participants (including any director or employee of PCCW and its participating companies for the PCCW Share Award Schemes, and any director or employee of the Company or any of its subsidiaries for the Share Stapled Units Award Schemes), the relevant PCCW Shares/Share Stapled Units will be held in trust by the trustee for such selected participants, and will be vested over a period of time determined by the respective approving body, provided that each selected participant shall remain at all times up to and including the relevant vesting date (or, as the case may be, each relevant vesting date) an employee or a director of PCCW, the Company, the relevant participating company or subsidiary, and satisfies any other conditions specified at the time the award is made, notwithstanding that the respective approving body shall be at liberty to waive such conditions. Other than satisfying the vesting conditions, selected participants are not required to provide any consideration in order to acquire the PCCW Shares/Share Stapled Units awarded to him/her under the relevant schemes.

During the year ended 31 December 2023, share-based compensation expenses in respect of the PCCW Share Award Schemes of HK\$17 million (2022: HK\$14 million) were recognised in the consolidated income statement and as an obligation in liabilities in the consolidated statement of financial position, respectively.

During the year ended 31 December 2023, share-based compensation expenses in respect of the Share Stapled Units Award Schemes of HK\$14 million (2022: HK\$16 million) were recognised in the consolidated income statement and employee share-based compensation reserve in the consolidated statement of financial position, respectively.

- c. Equity compensation benefits (continued)
- ii. Share award schemes (continued)
- (1) Movements in the number of PCCW Shares held under the PCCW Share Award Schemes and the Share Stapled Units held under the Share Stapled Units Award Schemes

	Number of PCCW Shares	
	2022	2023
PCCW Purchase Scheme:		
Beginning of year	1,091,637	1,036,729
Purchases from the market by the trustee at weighted average market price of HK\$3.90	, ,	, ,
(2022: HK\$4.29) per PCCW Share	958,000	1,099,000
PCCW Shares vested	(1,012,908)	(1,034,287
End of year	1,036,729	1,101,442
PCCW Subscription Scheme:		
Beginning of year	3,803,886	9,165,906
PCCW Shares obtained	8,000,000	
PCCW Shares vested	(2,637,980)	(2,351,198
End of year	9,165,906	6,814,708
	Number of Share	
-IKT Share Stapled Units Purchase Scheme:		
HKT Share Stapled Units Purchase Scheme: Beginning of year		2023
·	2022	2023
Beginning of year Purchases from the market by the trustee at weighted average market price of HK\$9.67	2022	2023 422,111
Beginning of year	2022 429,725	2023 422,111 435,000
Beginning of year Purchases from the market by the trustee at weighted average market price of HK\$9.67 (2022: HK\$10.80) per Share Stapled Unit	2022 429,725 391,000	422,111 435,000 (420,559
Beginning of year Purchases from the market by the trustee at weighted average market price of HK\$9.67 (2022: HK\$10.80) per Share Stapled Unit Share Stapled Units vested End of year	2022 429,725 391,000 (398,614)	422,111 435,000 (420,559
Beginning of year Purchases from the market by the trustee at weighted average market price of HK\$9.67 (2022: HK\$10.80) per Share Stapled Unit Share Stapled Units vested End of year HKT Share Stapled Units Subscription Scheme:	2022 429,725 391,000 (398,614) 422,111	422,111 435,000 (420,559 436,552
Beginning of year Purchases from the market by the trustee at weighted average market price of HK\$9.67 (2022: HK\$10.80) per Share Stapled Unit Share Stapled Units vested End of year HKT Share Stapled Units Subscription Scheme: Beginning of year	2022 429,725 391,000 (398,614)	422,111 435,000 (420,559
Beginning of year Purchases from the market by the trustee at weighted average market price of HK\$9.67 (2022: HK\$10.80) per Share Stapled Unit Share Stapled Units vested End of year HKT Share Stapled Units Subscription Scheme: Beginning of year New Share Stapled Units jointly issued by the HKT Trust and the Company at issue price	2022 429,725 391,000 (398,614) 422,111 2,368,189	422,111 435,000 (420,559 436,552
Beginning of year Purchases from the market by the trustee at weighted average market price of HK\$9.67 (2022: HK\$10.80) per Share Stapled Unit Share Stapled Units vested End of year HKT Share Stapled Units Subscription Scheme: Beginning of year New Share Stapled Units jointly issued by the HKT Trust and the Company at issue price of approximately HK\$10.84 per Share Stapled Unit	2022 429,725 391,000 (398,614) 422,111 2,368,189 4,000,000	422,111 435,000 (420,559 436,552 5,329,111
Beginning of year Purchases from the market by the trustee at weighted average market price of HK\$9.67 (2022: HK\$10.80) per Share Stapled Unit Share Stapled Units vested End of year HKT Share Stapled Units Subscription Scheme: Beginning of year New Share Stapled Units jointly issued by the HKT Trust and the Company at issue price	2022 429,725 391,000 (398,614) 422,111 2,368,189	422,111 435,000 (420,559 436,552

31 December 2023

29 EMPLOYEE BENEFITS (CONTINUED)

- c. Equity compensation benefits (continued)
- ii. Share award schemes (continued)
- (2) Movements in the number of unvested PCCW Shares and Share Stapled Units and their related weighted average fair value on the

2022 Number of PCCW Shares

				INUITI	JCI UI I UUW JI	iaics	
Date of award	Vesting period	Fair value on the date of award HK\$	As at 1 January 2022	Awarded	Forfeited	Vested	As at 31 December 2022
PCCW Purchase Schen	ne (PCCW Shares)						
16 April 2020	16 April 2020 to 16 April 2022	4.64	525,777	-	(31,661)	(494,116)	-
16 April 2021	16 April 2021 to 16 April 2022	4.53	562,417	-	(43,625)	(518,792)	-
16 April 2021	16 April 2021 to 16 April 2023	4.53	562,410	-	(43,624)	-	518,786
19 April 2022	19 April 2022 to 19 April 2023	4.52	_	517,681	_	_	517,681
19 April 2022	19 April 2022 to 19 April 2024	4.52	-	517,674	-	-	517,674
Total			1,650,604	1,035,355	(118,910)	(1,012,908)	1,554,141
Weighted average fair v	value on the date of award (HK\$)		4.57	4.52	4.56	4.58	4.52
PCCW Subscription Sch	heme (PCCW Shares)						
28 February 2020	28 February 2020 to 17 April 2022	4.69	9,612	_	_	(9,612)	_
28 February 2020	28 February 2020 to 17 April 2023	4.69	9,610	_	(9,610)	_	-
16 April 2020	16 April 2020 to 16 April 2022	4.64	1,299,298	_	(36,245)	(1,263,053)	-
11 May 2020	11 May 2020 to 16 April 2022	4.77	40,900	_	(40,900)	_	-
11 May 2020	11 May 2020 to 16 April 2023	4.77	20,448	_	_	_	20,448
16 April 2021	16 April 2021 to 16 April 2022	4.53	1,242,674	_	(37,358)	(1,205,316)	_
16 April 2021	16 April 2021 to 16 April 2023	4.53	1,241,806	_	(146,559)	_	1,095,247
2 July 2021	2 July 2021 to 16 April 2022	4.09	143,177	_	_	(143,177)	_
2 July 2021	2 July 2021 to 16 April 2023	4.09	143,177	_	(111,857)	_	31,320
4 March 2022	4 March 2022 to 16 April 2022	4.34	_	16,822	_	(16,822)	-
4 March 2022	4 March 2022 to 16 April 2023	4.34	-	21,114	-	-	21,114
19 April 2022	19 April 2022 to 19 April 2023	4.52	-	1,357,097	(121,204)	-	1,235,893
19 April 2022	19 April 2022 to 19 April 2024	4.52	-	1,356,074	(121,093)	-	1,234,981
15 August 2022	15 August 2022 to 19 April 2023	4.15	-	5,710	-	-	5,710
15 August 2022	15 August 2022 to 19 April 2024	4.15	-	5,710	-	-	5,710
Total			4,150,702	2,762,527	(624,826)	(2,637,980)	3,650,423
Weighted average fair v	value on the date of award (HK\$)		4.54	4.52	4.47	4.56	4.52

- c. Equity compensation benefits (continued)
- ii. Share award schemes (continued)
- (2) Movements in the number of unvested PCCW Shares and Share Stapled Units and their related weighted average fair value on the date of award *(continued)*

2022 Number of Share Stapled Units

				Number	of Share Staple	ed Units	
Date of award	Vesting period	Fair value on the date of award HK\$	As at 1 January 2022	Awarded	Forfeited	Vested	As at 31 December 2022
HKT Share Stapled Un	nits Purchase Scheme (Share Stapled Units)						
16 April 2020	16 April 2020 to 16 April 2022	11.86	202,046	-	(12,167)	(189,879)	-
16 April 2021	16 April 2021 to 16 April 2022	11.06	226,287	-	(17,552)	(208,735)	-
16 April 2021	16 April 2021 to 16 April 2023	11.06	226,280	-	(17,552)	-	208,728
19 April 2022	19 April 2022 to 19 April 2023	10.86	-	212,717	-	-	212,717
19 April 2022	19 April 2022 to 19 April 2024	10.86	_	212,711	-	-	212,711
Total			654,613	425,428	(47,271)	(398,614)	634,156
Weighted average fair	value on the date of award (HK\$)		11.31	10.86	11.27	11.44	10.93
·	its Subscription Scheme (Share Stapled Units)						
28 February 2020	28 February 2020 to 17 April 2022	11.66	3,845	-	-	(3,845)	-
28 February 2020	28 February 2020 to 17 April 2023	11.66	3,844	-	(3,844)	-	-
16 April 2020	16 April 2020 to 16 April 2022	11.86	499,289	-	(13,932)	(485,357)	-
11 May 2020	11 May 2020 to 16 April 2022	12.86	15,717	-	(15,717)	-	-
11 May 2020	11 May 2020 to 16 April 2023	12.86	7,858	-	-	-	7,858
16 April 2021	16 April 2021 to 16 April 2022	11.06	500,518	-	(15,051)	(485,467)	-
16 April 2021	16 April 2021 to 16 April 2023	11.06	499,639	-	(58,972)	-	440,667
2 July 2021	2 July 2021 to 16 April 2022	10.56	57,607	-	_	(57,607)	-
2 July 2021	2 July 2021 to 16 April 2023	10.56	57,606	-	(45,005)	-	12,601
4 March 2022	4 March 2022 to 16 April 2022	10.60	-	6,802	-	(6,802)	-
4 March 2022	4 March 2022 to 16 April 2023	10.60	-	8,537	-	-	8,537
19 April 2022	19 April 2022 to 19 April 2023	10.86	-	593,177	(49,866)	-	543,311
19 April 2022	19 April 2022 to 19 April 2024	10.86	-	592,158	(49,760)	-	542,398
15 August 2022	15 August 2022 to 19 April 2023	11.00	-	2,347	-	-	2,347
15 August 2022	15 August 2022 to 19 April 2024	11.00	-	2,346	_	-	2,346
Total			1,645,923	1,205,367	(252,147)	(1,039,078)	1,560,065
Weighted average fair	value on the date of award (HK\$)		11.30	10.86	11.06	11.41	10.92

31 December 2023

- c. Equity compensation benefits (continued)
- ii. Share award schemes (continued)
- (2) Movements in the number of unvested PCCW Shares and Share Stapled Units and their related weighted average fair value on the date of award (continued)

2023 Number of PCCW Shares

				INUIII	per of PCCW 5	liares	
Date of award	Vesting period	Fair value on the date of award HK\$	As at 1 January 2023	Awarded	Forfeited	Vested	As at 31 December 2023
PCCW Purchase Sche	eme (PCCW Shares)						
16 April 2021	16 April 2021 to 16 April 2023	4.53	518,786	_	(1,087)	(517,699)	_
19 April 2022	19 April 2022 to 19 April 2023	4.52	517,681	_	(1,093)	(516,588)	_
19 April 2022	19 April 2022 to 19 April 2024	4.52	517,674	_	(25,149)	_	492,525
19 April 2023	19 April 2023 to 19 April 2024	4.01	_	13,422	_	_	13,422
19 April 2023	19 April 2023 to 19 April 2025	4.01	_	13,417	_	_	13,417
30 May 2023	30 May 2023 to 30 May 2024	4.02	_	129,129	_	_	129,129
30 May 2023	30 May 2023 to 30 May 2025	4.02	_	129,127	_	_	129,127
1 June 2023	1 June 2023 to 1 June 2024	3.97	_	4,301	_	_	4,301
1 June 2023	1 June 2023 to 1 June 2025	3.97	_	4,298	_	_	4,298
4 August 2023	4 August 2023 to 4 August 2024	3.92	_	437,373	_	_	437,373
4 August 2023	4 August 2023 to 4 August 2025	3.92	-	437,372	-	-	437,372
Total			1,554,141	1,168,439	(27,329)	(1,034,287)	1,660,964
Weighted average fair	value on the date of award (HK\$)		4.52	3.94	4.52	4.53	4.12
DCCW Subscription S	cheme (PCCW Shares)						
11 May 2020	11 May 2020 to 16 April 2023	4.77	20,448			(20,448)	
16 April 2021	16 April 2021 to 16 April 2023	4.77	1,095,247	_	(22 597)	(1,072,650)	
2 July 2021	2 July 2021 to 16 April 2023	4.09	31,320	_	(22,337)	(31,320)	
4 March 2022	4 March 2022 to 16 April 2023	4.34	21,114	_	_	(21,114)	_
19 April 2022	19 April 2022 to 19 April 2023	4.52	1,235,893	_		(1,199,956)	_
19 April 2022	19 April 2022 to 19 April 2024	4.52	1,234,981	_	(132,455)	(1,133,330)	1,102,526
15 August 2022	15 August 2022 to 19 April 2023	4.15	5,710	_	-	(5,710)	-,,
15 August 2022	15 August 2022 to 19 April 2024	4.15	5,710	_	_	-	5,710
19 April 2023	19 April 2023 to 19 April 2024	4.01	-	1,181,458	(103,314)	_	1,078,144
19 April 2023	19 April 2023 to 19 April 2025	4.01	_	1,180,673	(103,230)	_	1,077,443
30 May 2023	30 May 2023 to 30 May 2024	4.02	_	205,368	(3,268)	_	202,100
30 May 2023	30 May 2023 to 30 May 2025	4.02	_	205,360	(3,267)	_	202,093
23 June 2023	23 June 2023 to 23 June 2024	3.85	_	72,391	(6,706)	_	65,685
23 June 2023	23 June 2023 to 23 June 2025	3.85	-	72,329	(6,695)	-	65,634
Total			3,650,423	2,917,579	(417,469)	(2,351,198)	3,799,33
Weighted average fair	value on the date of award (HK\$)		4.52	4.00	4.24	4.52	4.15

- c. Equity compensation benefits (continued)
- ii. Share award schemes (continued)
- (2) Movements in the number of unvested PCCW Shares and Share Stapled Units and their related weighted average fair value on the date of award *(continued)*

2023 Number of Share Stapled Units

				Nullibei	of Snare Staple	u Ollits	
Date of award	Vesting period	Fair value on the date of award HK\$	As at 1 January 2023	Awarded	Forfeited	Vested	As at 31 December 2023
HKT Share Stapled U	nits Purchase Scheme (Share Stapled Units)						
16 April 2021	16 April 2021 to 16 April 2023	11.06	208,728	_	(437)	(208,291)	_
19 April 2022	19 April 2022 to 19 April 2023	10.86	212,717	-	(449)	(212,268)	_
19 April 2022	19 April 2022 to 19 April 2024	10.86	212,711	_	(10,334)	_	202,377
19 April 2023	19 April 2023 to 19 April 2024	10.18	_	5,135	-	_	5,135
19 April 2023	19 April 2023 to 19 April 2025	10.18	_	5,132	-	-	5,132
30 May 2023	30 May 2023 to 30 May 2024	9.98	-	49,393	-	_	49,393
30 May 2023	30 May 2023 to 30 May 2025	9.98	_	49,390	_	_	49,390
1 June 2023	1 June 2023 to 1 June 2024	9.96	_	1,646	-	-	1,646
1 June 2023	1 June 2023 to 1 June 2025	9.96	-	1,645	-	_	1,645
4 August 2023	4 August 2023 to 4 August 2024	9.10	_	167,292	_	_	167,292
4 August 2023	4 August 2023 to 4 August 2025	9.10	-	167,292	-	-	167,292
Total			634,156	446,925	(11,220)	(420,559)	649,302
Weighted average fair	value on the date of award (HK\$)		10.93	9.33	10.87	10.96	9.80
LIVT Chara Ctanlad II	nita Cubaggintian Cabagga (Chara Ctanlad Illaita)					,	
11 May 2020	nits Subscription Scheme (Share Stapled Units) 11 May 2020 to 16 April 2023	12.86	7 050	_		(7,858)	
16 April 2021	16 April 2021 to 16 April 2023	11.06	7,858 440,667	_	(9,090)	(431,577)	-
2 July 2021	2 July 2021 to 16 April 2023	10.56	12,601	_	(9,090)	(12,601)	-
4 March 2022	4 March 2022 to 16 April 2023	10.50	8,537	_	_	(8,537)	-
19 April 2022	19 April 2022 to 19 April 2023	10.86	543,311	_	(14,790)	(528,521)	-
19 April 2022	19 April 2022 to 19 April 2024	10.86	542,398	_	(54,428)	(320,321)	487,970
15 August 2022	15 August 2022 to 19 April 2023	11.00	2,347	_	(34,420)	(2,347)	407,370
15 August 2022	15 August 2022 to 19 April 2024	11.00	2,346	_	_	(2,547)	2,346
19 April 2023	19 April 2023 to 19 April 2024	10.18	2,340	452,085	(39,279)	_	412,806
19 April 2023	19 April 2023 to 19 April 2025	10.18	_	451,298	(39,198)	_	412,100
30 May 2023	30 May 2023 to 30 May 2024	9.98	_	78,560	(1,250)	_	77,310
30 May 2023	30 May 2023 to 30 May 2025	9.98	_	78,548	(1,250)	_	77,310
23 June 2023	23 June 2023 to 23 June 2024	9.05	_	27,726	(2,570)	_	25,156
23 June 2023	23 June 2023 to 23 June 2025	9.05	-	27,666	(2,561)	_	25,105
Total			1,560,065	1,115,883	(164,416)	(991,441)	1,520,091
	value on the date of award (HK\$)		10.92	10.10		10.96	10.34

NOTES TO THE HKT TRUST AND HKT LIMITED CONSOLIDATED FINANCIAL STATEMENTS (CONTINUED)

31 December 2023

29 EMPLOYEE BENEFITS (CONTINUED)

- c. Equity compensation benefits (continued)
- ii. Share award schemes (continued)
- (2) Movements in the number of unvested PCCW Shares and Share Stapled Units and their related weighted average fair value on the date of award (continued)

The fair values of the PCCW Shares and the Share Stapled Units awarded during the year on the dates of award are measured by the respective quoted market prices of the PCCW Shares and the Share Stapled Units at the respective award dates.

The PCCW Shares and the Share Stapled Units unvested had a weighted average remaining vesting period at the end of the reporting period as follows:

2	2022 2023
PCCW Purchase Scheme (PCCW Shares) 0.64	year 0.83 year
PCCW Subscription Scheme (PCCW Shares) 0.64	year 0.67 year
HKT Share Stapled Units Purchase Scheme (Share Stapled Units) 0.64	year 0.81 year
HKT Share Stapled Units Subscription Scheme (Share Stapled Units) 0.65	year 0.66 year

30 EQUITY OF HKT LIMITED

a. Share capital of HKT Limited

Number of shares	Nominal value HK\$	Number of shares	Nominal value HK\$
20,000,000,000	10,000,000	20,000,000,000	10,000,000
20,000,000,000	10,000,000	20,000,000,000	10,000,000
7,575,742,334	3,787,871	7,579,742,334	3,789,871
4,000,000	2,000	-	-
7,579,742,334	3,789,871	7,579,742,334	3,789,871
	, ,		
7,575,742,334	3,787,871	7,579,742,334	3,789,871
4,000,000	2,000	-	-
7,579,742,334	3,789,871	7,579,742,334	3,789,871
	20,000,000,000 7,575,742,334 4,000,000 7,579,742,334 7,575,742,334 4,000,000	20,000,000,000 10,000,000 7,575,742,334 3,787,871 4,000,000 2,000 7,579,742,334 3,787,871 4,000,000 2,000	20,000,000,000 10,000,000 20,000,000,000 7,575,742,334 3,787,871 7,579,742,334 4,000,000 2,000 - 7,579,742,334 3,787,871 7,579,742,334 4,000,000 2,000 -

⁽i) During the year ended 31 December 2022, the Company issued and allotted 4,000,000 new fully paid ordinary shares with nominal value of HK\$0.0005 per share and 4,000,000 new fully paid preference shares with nominal value of HK\$0.0005 per share respectively under general mandate for grant of awards pursuant to the HKT Share Stapled Units Subscription Scheme with a consideration of approximately HK\$43 million in total.

30 EQUITY OF HKT LIMITED (CONTINUED)

b. Movements in reserves of the Company are as follows:

In HK\$ million	Share premium	2022 Retained profits	Total
As at 1 January 2022	35,161	13	35,174
Total comprehensive income for the year	_	5,595	5,595
Issue of shares (note 30(a)(i))	43	_	43
Dividend paid in respect of the previous year	_	(3,189)	(3,189)
Interim dividend declared and paid in respect of the current year	-	(2,377)	(2,377)
As at 31 December 2022	35,204	42	35,246
		2023	
In HK\$ million	Share premium	Retained profits	Total
As at 1 January 2023	35,204	42	35,246
Total comprehensive income for the year	_	5,759	5,759
Dividend paid in respect of the previous year	_	(3,271)	(3,271)
Interim dividend declared and paid in respect of the current year	-	(2,429)	(2,429)
As at 31 December 2023	35,204	101	35,305

31 RESERVES

						2022					
In HK\$ million	Share premium	Capital contribution reserve	Merger reserve	Treasury stock	Employee share-based compensation reserve	Currency translation reserve	Hedging reserve	Costs of hedging reserve	Other reserves	Retained profits	Total
As at 1 January 2022	7,817	26,250	(347)	(33)	14	162	75	(13)	88	3,120	37,133
Total comprehensive income/(loss) for the year Profit for the year Other comprehensive income/(loss) Items that have been reclassified or may be	-	-	-	-	-	-	-	-	-	4,901	4,901
reclassified subsequently to consolidated income statement: Translation exchange differences: – exchange differences on translating foreign											
operations of subsidiaries – exchange differences on translating foreign	-	-	-	-	-	(74)	-	-	-	-	(74
operations of joint ventures Cash flow hedges:	-	-	-	-	-	(24)	-	-	-	-	(24
- effective portion of changes in fair value - transfer from equity to consolidated	-	-	-	-	-	-	(46)	-	-	-	(46
income statement	_	_	_	_	_	_	90	11	_	_	10
Costs of hedging	-	-	-	-	-	-	-	(114)	-	-	(114
Total comprehensive income/(loss) for the year	-	-	-	-	-	(98)	44	(103)	-	4,901	4,744
Transactions with equity holders Issue of Share Stapled Units/shares of the Company under the HKT Share Stapled Units											
Subscription Scheme (note 30(a)(i)) Purchase/Subscription of Share Stapled Units under	43	-	-	-	-	-	-	-	-	-	43
the Share Stapled Units Award Schemes Receipt of PCCW Shares under the	-	-	-	(48)	-	-	-	-	-	-	(48
PCCW Subscription Scheme	_	_	_	_	_	_	_	_	36	_	3
Employee share-based compensation Vesting of Share Stapled Units under	-	-	-	-	16	-	-	-	-	-	1
the Share Stapled Units Award Schemes Distribution/Dividend for Share Stapled Units/ shares of the Company granted under the	-	-	-	17	(15)	-	-	-	-	(2)	
Share Stapled Units Award Schemes Distribution/Dividend paid in respect of the	-	-	-	-	(2)	-	-	-	-	-	(2
previous year Interim distribution/dividend declared and paid	-	-	-	-	-	-	-	-	-	(3,186)	(3,18
in respect of the current year	-	-	-	-	-	-	-	-	-	(2,375)	(2,37
Total transactions with equity holders	43	-	-	(31)	(1)	-	-	-	36	(5,563)	(5,516
As at 31 December 2022	7,860	26,250	(347)	(64)	13	64	119	(116)	124	2,458	36,36

31 RESERVES (CONTINUED)

In HK\$ million	Share premium	Capital contribution reserve	Merger reserve	Treasury stock	Employee share-based compensation reserve	Currency translation reserve	Hedging reserve	Costs of hedging reserve	Financial assets at FVOCI reserve	Other reserves	Retained profits	Total
As at 1 January 2023	7,860	26,250	(347)	(64)	13	64	119	(116)	-	124	2,458	36,361
Total comprehensive income/(loss) for the year Profit for the year Other comprehensive income/(loss) Item that will not be reclassified subsequently to consolidated income statement:	-	-	-	-	-	-	-	-	-	-	4,991	4,991
Change in the fair value of a financial asset at fair value through other comprehensive income Items that have been reclassified or may be reclassified subsequently to consolidated income statement:	-	-	-	-	-	-	-	-	(17)	-	-	(17)
Exchange differences on translating foreign operations of subsidiaries	-	-	-	-	-	24	-	-	-	-	-	24
Cash flow hedges: – effective portion of changes in fair value – transfer from equity to consolidated	-	-	-	-	-	-	(179)	-	-	-	-	(179)
income statement Costs of hedging	-	-	-	-	-	-	(159) -	12 (41)	-	-	-	(147) (41)
Total comprehensive income/(loss)for the year	-	-	-	-	-	24	(338)	(29)	(17)	-	4,991	4,631
Transactions with equity holders Purchase of Share Stapled Units under the												
Share Stapled Units Award Schemes Employee share-based compensation Vesting of Share Stapled Units under	-	-	-	(4) -	14	-	-	-	-	-	-	(4) 14
the Share Stapled Units Award Schemes Distribution/Dividend for Share Stapled Units/ shares of the Company granted under the	-	-	-	16	(14)	-	-	-	-	-	(2)	-
Share Stapled Units Award Schemes Distribution/Dividend paid in respect of the	-	-	-	-	(2)	-	-	-	-	-	-	(2)
previous year Interim distribution/dividend declared and paid	-	-	-	-	-	-	-	-	-	-	(3,269)	(3,269)
in respect of the current year Total transactions with equity holders	_	-		12	(2)					-	(2,427)	(5,688)
As at 31 December 2023	7,860	26,250	(347)	(52)	11	88	(219)	(145)	(17)	124	1,751	35,304

31 December 2023

32 DEFERRED INCOME TAX

As at 31 December 2023, deferred income tax liabilities/(assets) represent:

In HK\$ million	2022	2023
Deferred income tax assets Deferred income tax liabilities	(968) 5,048	(895) 5,498
	4,080	4,603

a. Movements in deferred income tax liabilities/(assets) were as follows:

	Accelerated tax depreciation and	2022		
In HK\$ million	amortisation	Tax losses	Others	Total
Beginning of year Charged/(Credited) to the consolidated income	4,790	(871)	(3)	3,916
statement (note 12(a))	461	(299)	1	163
Exchange differences	1	_	-	1
End of year	5,252	(1,170)	(2)	4,080

		2023		
In HK\$ million	Accelerated tax depreciation and amortisation	Tax losses	Others	Total
Beginning of year Charged to the consolidated income statement	5,252	(1,170)	(2)	4,080
(note 12(a))	457	67	_	524
Exchange differences	(1)	_	_	(1)
End of year	5,708	(1,103)	(2)	4,603

b. Deferred income tax assets are recognised for tax losses carry-forward to the extent that realisation of the related tax benefit through utilisation against future taxable profits is probable. As at 31 December 2023, the Groups had unutilised estimated tax losses for which no deferred income tax assets have been recognised of HK\$3,433 million (2022: HK\$3,003 million) to carry forward for deduction against future taxable income. Estimated tax losses of HK\$268 million (2022: HK\$246 million) and HK\$2 million (2022: HK\$5 million) will expire within 1 to 5 years and after 5 years from 31 December 2023 respectively. The remaining portion of the tax losses, mainly relating to Hong Kong companies, can be carried forward indefinitely.

33 CARRIER LICENCE FEE LIABILITIES

As at 31 December 2023, the Groups had carrier licence fee liabilities payable as follows:

		2022			2023	
		Interest			Interest	
	Present	expense		Present	expense	
	value of the	relating to	Total	value of the	relating to	Total
	minimum	future	minimum	minimum	future	minimum
In HK\$ million	annual fees	periods	annual fees	annual fees	periods	annual fees
Payable within a period						
 not exceeding one year 	331	5	336	338	5	343
- over one year, but not exceeding						
two years	329	14	343	286	11	297
- over two years, but not exceeding						
five years	836	76	912	857	77	934
– over five years	2,175	537	2,712	1,943	449	2,392
	3,671	632	4,303	3,424	542	3,966
Less: amounts payable within	•		·			,
one year classified as						
current liabilities	(331)	(5)	(336)	(338)	(5)	(343)
Non-current portion	3,340	627	3,967	3,086	537	3,623

34 NOTES TO THE CONSOLIDATED STATEMENT OF CASH FLOWS

a. Reconciliation of profit before income tax to net cash generated from operating activities

In HK\$ million	2022	2023
Profit before income tax	5,560	5,508
Adjustments for:		
Other losses/(gains), net	8	(10
Finance costs, net	1,589	2,134
Losses on disposal of property, plant and equipment and right-of-use assets, net	3	2
Provision for/(Write-back of provision for) inventory obsolescence, net	23	(3
Impairment loss for trade receivables	130	188
Depreciation of property, plant and equipment	1,240	1,30
Depreciation of right-of-use assets	1,380	1,33
Amortisation of land lease premium – interests in leasehold land	12	1
Amortisation of intangible assets	1,652	1,41
Amortisation of fulfilment costs	421	38
Amortisation of customer acquisition costs	1,102	1,20
Share of results of associates	106	10
Share of results of joint ventures	(9)	
Share-based compensation expenses	30	3
Increase in PCCW Shares and Share Stapled Units under share award schemes	(52)	(
(Increase)/Decrease in operating assets		
- inventories	(412)	43
- trade receivables, prepayments, deposits and other current assets	(298)	13
- contract assets	26	6
- amounts due from related companies	(12)	
- restricted cash	(188)	16
- fulfilment costs	(567)	(65
- customer acquisition costs	(1,057)	(1,22
- other non-current assets	251	1
Increase/(Decrease) in operating liabilities		
- trade payables	250	28
- accruals and other payables	1,040	72
– amount due to a fellow subsidiary	(1,243)	(2,01
- amount due to a related company	-	ν=,
- advances from customers	16	(
- contract liabilities	(231)	(1
- other long-term liabilities	(13)	(
	(10)	
CASH GENERATED FROM OPERATIONS	10,757	11,52
nterest received	18	4
ncome tax paid, net of tax refund		
- Hong Kong profits tax paid*	(66)	(28
- overseas profits tax paid	(18)	(1
NET CASH GENERATED FROM OPERATING ACTIVITIES	10,691	11,26

^{*} As at 31 December 2022 and 2023, the Hong Kong profits tax assessments and/or the current income tax liabilities of certain subsidiaries of the Groups had not been received or not yet due, such that any corresponding tax charge settlement would be deferred to upcoming financial years.

34 NOTES TO THE CONSOLIDATED STATEMENT OF CASH FLOWS (CONTINUED)

b. Movements of financial (assets)/liabilities arising from financing activities

Movements of financial (assets)/liabilities arising from financing activities are as follows:

Zυ	22	

	ZVZZ								
	Prepaid finance costs (included								
	in prepayments,	Interest payable		Derivative	Amount	Amount			
	deposits and	(included in		financial	due to a	due to a			
	other current	accruals and		instruments,	fellow	related	Lease		
In HK\$ million	assets)	other payables)	Borrowings	net	subsidiary	company	liabilities	Total	
As at 1 January 2022	(9)	211	43,689	(3)	1,962	65	2,185	48,100	
Cash flows in financing activities									
New borrowings raised	(27)	7	22,823	-	-	-	-	22,803	
Finance costs (paid)/received	-	(1,087)	-	188	-	-	-	(899)	
Repayments of borrowings	-	-	(22,502)	-	-	-	-	(22,502)	
Payment for lease liabilities									
(including interest)	-	-	-	-	-	-	(1,389)	(1,389)	
Movement in amount due to									
a fellow subsidiary	-	-	-	-	1,306	-	-	1,306	
Movement in amount due to									
a related company	-	-	-	-	-	(7)	-	(7)	
Cash flows in investing activities									
Loan repayment in relation to									
licence fee (note 36(b)(i))	-	-	(130)	-	-	-	-	(130)	
Other changes (including non-cash									
movements)	19	1,899	(42)	51	(1,219)	(4)	1,178	1,882	
As at 31 December 2022	(17)	1,030	43,838	236	2,049	54	1,974	49,164	

31 December 2023

34 NOTES TO THE CONSOLIDATED STATEMENT OF CASH FLOWS (CONTINUED)

b. Movements of financial (assets)/liabilities arising from financing activities (continued)

Movements of financial (assets)/liabilities arising from financing activities are as follows: (continued)

2023

In HK\$ million	Prepaid finance costs (included in prepayments, deposits and other current assets)	Interest payable (included in accruals and other payables)	Borrowings	Derivative financial instruments, net	Amount due to a fellow subsidiary	Amounts due to related companies	Lease liabilities	Total
As at 1 January 2023	(17)	1,030	43,838	236	2,049	54	1,974	49,164
Cash flows in financing activities								
New borrowings raised	(14)	5	22,992	_	-	-	-	22,983
Finance costs (paid)/received	-	(1,885)	-	288	-	(2)	-	(1,599)
Repayments of borrowings	-	-	(23,040)	46	-	-	-	(22,994)
Payment for lease liabilities								
(including interest)	-	_	-	-	-	-	(1,430)	(1,430)
Movement in amount due to								
a fellow subsidiary	-	-	-	-	2,312	-	-	2,312
Movement in amount due to								
a related company	-	-	-	-	-	29	-	29
Cash flows in investing activities								
Loan repayment in relation to								
licence fee (note 36(b)(i))	-	-	(130)	-	-	-	-	(130)
Other changes (including non-cash								
movements)	6	1,208	907	154	(2,012)	3	1,505	1,771
As at 31 December 2023	(25)	358	44,567	724	2,349	84	2,049	50,106

34 NOTES TO THE CONSOLIDATED STATEMENT OF CASH FLOWS (CONTINUED)

c. Analysis of cash and cash equivalents

In HK\$ million	2022	2023
Total cash and bank balances Less: restricted cash	2,488 (375)	1,920 (211)
Less: short-term deposits	(116)	(79)
Cash and cash equivalents as at 31 December	1,997	1,630

35 CAPITAL MANAGEMENT

The Groups' primary objectives when managing capital are to safeguard the Groups' ability to continue as a going concern, so that they can continue to provide returns for equity holders of the Groups and benefits for other stakeholders to support the Groups' stability and growth; and to earn a margin commensurate with the level of business and market risks in the Groups' operation.

The Groups monitor capital by reviewing the level of capital that is at the disposal of the Groups ("Adjusted Capital"), taking into consideration the future capital requirements of the Groups, prevailing and projected profitability, projected operating cash flows, projected capital expenditures and projected strategic investment opportunities. Adjusted Capital comprises all components of equity.

The Groups are not subject to externally imposed capital requirements, except for the debt covenant requirement of loan agreements with external parties and the minimum capital requirement of a subsidiary regulated by the Bermuda Monetary Authority. A subsidiary of the Groups also has a minimum capital requirement as a condition for a stored value facilities licence granted by the Hong Kong Monetary Authority.

NOTES TO THE HKT TRUST AND HKT LIMITED CONSOLIDATED FINANCIAL STATEMENTS (CONTINUED)

31 December 2023

36 FINANCIAL INSTRUMENTS

The tables below analyse financial instruments by category:

			2022		
	Financial			Derivatives	
	assets at	Financial	Financial	used for	
In HK\$ million	amortised cost	assets at FVOCI	assets at FVPL	hedging	Total
Non-current assets					
Financial assets at FVOCI	_	147	_	_	147
Financial assets at FVPL	_	_	34	_	34
Derivative financial instruments	_	_	_	27	27
Other non-current assets					
(excluding prepayments)	120	-	_	_	120
	120	147	34	27	328
Current assets					
Prepayments, deposits and					
other current assets					
(excluding prepayments)	2,090	_	_	_	2,090
Trade receivables, net	3,254	_	_	_	3,254
Amounts due from related					
companies	25	_	_	_	25
Financial assets at FVPL	_	_	12	_	12
Derivative financial instruments	_	_	_	58	58
Restricted cash	375	_	_	_	375
Short-term deposits	116	_	_	_	116
Cash and cash equivalents	1,997	-	_	-	1,997
	7,857	-	12	58	7,927
Total	7,977	147	46	85	8,255

36 FINANCIAL INSTRUMENTS (CONTINUED)

The tables below analyse financial instruments by category: (continued)

	2022				
	Derivatives	Other financial			
	used for	liabilities at			
In HK\$ million	hedging	amortised cost	Total		
Current liabilities					
Short-term borrowings	_	(3,950)	(3,950)		
Trade payables	_	(5,500)	(5,500)		
Accruals and other payables	_	(5,960)	(5,960)		
Derivative financial instrument	(98)	-	(98)		
Carrier licence fee liabilities	_	(331)	(331)		
Amount due to a fellow subsidiary	_	(2,049)	(2,049)		
Amount due to a related company	_	(54)	(54)		
Advances from customers	_	(286)	(286)		
Lease liabilities	_	(1,049)	(1,049)		
	(98)	(19,179)	(19,277)		
Non-current liabilities					
Long-term borrowings	_	(39,888)	(39,888)		
Derivative financial instruments*	(223)	-	(223)		
Carrier licence fee liabilities	_	(3,340)	(3,340)		
Lease liabilities	_	(925)	(925)		
Other long-term liabilities	_	(1,692)	(1,692)		
	(223)	(45,845)	(46,068)		
Total	(321)	(65,024)	(65,345)		

NOTES TO THE HKT TRUST AND HKT LIMITED CONSOLIDATED FINANCIAL STATEMENTS (CONTINUED)

31 December 2023

36 FINANCIAL INSTRUMENTS (CONTINUED)

The tables below analyse financial instruments by category: (continued)

			2023		
	Financial			Derivatives	
	assets at	Financial	Financial	used for	
In HK\$ million	amortised cost	assets at FVOCI	assets at FVPL	hedging	Total
Non-current assets					
Financial assets at FVOCI	_	130	_	_	130
Financial assets at FVPL	_	_	28	_	28
Derivative financial instruments	_	_	_	29	29
Other non-current assets					
(excluding prepayments)	120	_	-	-	120
	120	130	28	29	307
0 1					
Current assets					
Prepayments, deposits and					
other current assets					
(excluding prepayments)	2,380	-	-	-	2,380
Trade receivables, net	2,838	_	_	_	2,838
Amounts due from related					
companies	22	-	_	-	22
Financial assets at FVPL	_	-	15	-	15
Restricted cash	211	_	_	_	211
Short-term deposits	79	_	_	_	79
Cash and cash equivalents	1,630			_	1,630
	7,160		15		7,175
Total	7,280	130	43	29	7,482

36 FINANCIAL INSTRUMENTS (CONTINUED)

The tables below analyse financial instruments by category: (continued)

In HK\$ million	Derivatives used for hedging	2023 Other financial liabilities at amortised cost	Total
Current liabilities			
Short-term borrowings	_	(1,049)	(1,049)
Trade payables	_	(5,781)	(5,781)
Accruals and other payables	_	(5,988)	(5,988)
Derivative financial instrument	(151)	_	(151)
Carrier licence fee liabilities	_	(338)	(338)
Amount due to a fellow subsidiary	_	(2,349)	(2,349)
Amounts due to related companies	_	(84)	(84)
Advances from customers	_	(279)	(279)
Lease liabilities	_	(1,070)	(1,070)
	(151)	(16,938)	(17,089)
Non-current liabilities			
Long-term borrowings	_	(43,518)	(43,518)
Derivative financial instruments*	(602)	_	(602)
Carrier licence fee liabilities	_	(3,086)	(3,086)
Lease liabilities	_	(979)	(979)
Other long-term liabilities	_	(1,935)	(1,935)
	(602)	(49,518)	(50,120)
Total	(753)	(66,456)	(67,209)

^{*} As at 31 December 2023, derivative financial instruments classified as non-current liabilities of HK\$34 million (2022: HK\$29 million) related to foreign exchange forward contracts with an aggregate notional contract amount of US\$470 million (approximately HK\$3,686 million) (2022: US\$470 million (approximately HK\$3,686 million)) were designated as cash flow hedges of US\$300 million zero coupon guaranteed notes due 2030. The US\$300 million guaranteed notes may be redeemed at the option of the Groups on 15 January 2025 at an early redemption amount of US\$470 million (2022: US\$470 million). Refer to notes 27(a) and 28(a) for details of the guaranteed notes and the foreign exchange forward contracts respectively.

NOTES TO THE HKT TRUST AND HKT LIMITED CONSOLIDATED FINANCIAL STATEMENTS (CONTINUED)

31 December 2023

36 FINANCIAL INSTRUMENTS (CONTINUED)

Exposure to credit, liquidity and market risk (including foreign currency risk and interest rate risk) arises in the normal course of the Groups' business. The Groups are also exposed to equity price risk arising from their equity investments in other entities. Exposure to these risks is controlled by the Groups' financial management policies and practices described below.

a. Credit risk

The Groups' credit risk is primarily attributable to cash and cash equivalents, short-term deposits, restricted cash, trade receivables, contract assets, amounts due from related companies, investments in debt instruments, derivative financial instruments, deposits and other receivables. Management has policies in place and exposure to these credit risks is monitored on an ongoing basis.

The Groups' normal credit period for customers is ranging up to 30 days from the date of invoice unless there is a separate mutual agreement on extension of the credit period. The Groups maintain a well-defined credit policy and individual credit evaluations are performed on all customers requiring credit over a certain amount. These evaluations focus on the customer's past history of making payments when due and current ability to pay, and take into account information specific to the customer as well as pertaining to the economic environment in which the customer operates. Debtors who have overdue balances are requested to settle all outstanding balances before any further credit is granted. Normally, the Groups do not obtain collateral from customers. As at 31 December 2022 and 2023, the Groups did not have a significant exposure to any individual debtors or counterparties.

Further quantitative disclosures in respect of the Groups' exposure to credit risk arising from trade receivables are set out in note 26(c).

The overall impact of impairment of the contract assets on the HKT Trust and HKT Limited consolidated financial statements is considered by management. Management considered the lifetime expected losses with respect to these contract assets were minimal as at 31 December 2022 and 2023 and the Groups made no write-off or provision for these contract assets during the years ended 31 December 2022 and 2023.

Investments in debt instruments, amounts due from related companies, deposits and other receivables are considered to have low credit risk. These assets are continuously monitored by assessing the credit quality of the counterparty, taking into account its financial position, past experience and other factors. Where necessary, provision for impairment loss is made for estimated irrecoverable amounts. As at 31 December 2022 and 2023, investments in debt instruments, amounts due from related companies, deposits and other receivables were fully performing.

Derivative financial instruments, restricted cash, short-term deposits and cash and cash equivalents are considered to have low credit risk. These assets are executed with creditworthy financial institutions or investment counterparties and the Groups do not expect any significant counterparty risk. Moreover, credit limits are set for individual counterparties and periodic reviews are conducted to ensure that the limits are strictly followed.

The maximum exposure to credit risk is represented by the carrying amount of each financial asset, including derivative financial instruments, in the consolidated statement of financial position. Except for the guarantees given by the Groups as disclosed in note 38, the Groups do not provide any other guarantees which would expose the Groups to credit risk.

36 FINANCIAL INSTRUMENTS (CONTINUED)

b. Liquidity risk

The Groups' policy is to regularly monitor current and expected liquidity requirements and their compliance with debt covenants, to ensure that they maintain sufficient reserves of cash and adequate lines of funding from major financial institutions to meet their liquidity requirements in the short and longer term. Management believes there is no significant liquidity risk as the Groups have sufficient cash and banking facilities to fund their operations and debt servicing requirements.

The Groups are subject to certain corporate guarantee obligations to guarantee performance of their subsidiaries in the normal course of their businesses. Refer to note 38 for details.

The following tables detail the remaining contractual maturities at the end of the reporting periods of the Groups' non-derivative financial liabilities and derivative financial liabilities, which are based on contractual undiscounted cash flows (including interest payments computed using contractual rates or, if floating, based on rates current at the end of the reporting period) and the earliest date the Groups can be required to pay:

2022

			20	022		
					Total	
	Within	More than	More than		contractual	
	1 year or	1 year but	2 years but	More than	undiscounted	Carrying
In HK\$ million	on demand	within 2 years	within 5 years	5 years	cash outflow	amount
Current liabilities						
Short-term borrowings	(3,956)	_	_	_	(3,956)	(3,950)
Trade payables	(5,500)	_	_	_	(5,500)	(5,500)
Accruals and other payables						
(note (iv))	(6,000)	_	_	_	(6,000)	(5,960)
Derivative financial instrument						
(note (ii))	(100)	_	_	_	(100)	(98)
Carrier licence fee liabilities	(336)	_	_	_	(336)	(331)
Amount due to a fellow subsidiary	(2,049)	_	_	_	(2,049)	(2,049)
Amount due to a related company	(54)	_	_	_	(54)	(54)
Advances from customers	(286)	_	_	_	(286)	(286)
Lease liabilities	(1,106)	-	-	-	(1,106)	(1,049)
	(19,387)	-	-	-	(19,387)	(19,277)
Non-current liabilities						
Long-term borrowings (note (i))	(1,531)	(4,786)	(27,826)	(12,146)	(46,289)	(39,888)
Derivative financial instruments	36	(37)	(105)	(140)	(246)	(223)
Carrier licence fee liabilities	_	(343)	(912)	(2,712)	(3,967)	(3,340)
Lease liabilities	_	(603)	(340)	(3)	(946)	(925)
Other long-term liabilities (note (iii))	-	(35)	(1,000)	(2,332)	(3,367)	(1,692)
	(1,495)	(5,804)	(30,183)	(17,333)	(54,815)	(46,068)
Fotal	(20,882)	(5,804)	(30,183)	(17,333)	(74,202)	(65,345)

31 December 2023

36 FINANCIAL INSTRUMENTS (CONTINUED)

b. Liquidity risk (continued)

2023

In HK\$ million	Within 1 year or on demand	More than 1 year but within 2 years	More than 2 years but within 5 years	More than 5 years	Total contractual undiscounted cash outflow	Carrying amount
Current liabilities						
Short-term borrowings	(1,071)	_	_	_	(1,071)	(1,049)
Trade payables	(5,781)	_	_	_	(5,781)	(5,781)
Accruals and other payables	(5,988)	_	_	_	(5,988)	(5,988)
Derivative financial instrument						
(note (ii))	(153)	_	_	_	(153)	(151)
Carrier licence fee liabilities	(343)	_	_	_	(343)	(338)
Amount due to a fellow subsidiary	(2,349)	_	_	_	(2,349)	(2,349)
Amounts due to related companies	(84)	-	_	-	(84)	(84)
Advances from customers	(279)	_	_	_	(279)	(279)
Lease liabilities	(1,145)	_	_	_	(1,145)	(1,070)
	(17,193)	-	_	-	(17,193)	(17,089)
Non-current liabilities						
Long-term borrowings (note (i))	(1,904)	(8,717)	(28,018)	(11,884)	(50,523)	(43,518)
Derivative financial instruments	63	(84)	(209)	(470)	(700)	(602)
Carrier licence fee liabilities	_	(297)	(934)	(2,392)	(3,623)	(3,086)
Lease liabilities	_	(636)	(349)	(60)	(1,045)	(979)
Other long-term liabilities (note (iii))	-	(89)	(950)	(2,335)	(3,374)	(1,935)
	(1,841)	(9,823)	(30,460)	(17,141)	(59,265)	(50,120)
Total	(19,034)	(9,823)	(30,460)	(17,141)	(76,458)	(67,209)

Notes:

- (i) As at 31 December 2023, bank borrowings of HK\$1,040 million (2022: HK\$1,170 million) included in long-term borrowings were outstanding for financing a 15-year 3G spectrum utilisation fee paid upfront by the Groups.
- (ii) As at 31 December 2023, derivative financial instrument included HK\$153 million (2022: HK\$107 million) of short-term interest payable, which related to interest drawn under an arrangement with a bank to receive agreed amounts by instalments to settle interest payments of a floating-to-fixed interest rate swap contract with a notional contract amount of HK\$1,000 million (2022: HK\$1,000 million).
- (iii) As at 31 December 2023, other long-term liabilities included HK\$618 million (2022: HK\$535 million) of long-term interest payable, which related to interest drawn under an arrangement with a bank to receive agreed amounts by instalments to settle interest payments of a fixed-to-fixed cross currency swap contract with a notional contract amount of EUR200 million (approximately HK\$1,665 million) (2022: EUR200 million (approximately HK\$1,665 million)). Refer to notes 27(c) and 28(a) for details of the guaranteed notes and the derivative financial instruments respectively.
- (iv) As at 31 December 2022, accruals and other payables included HK\$715 million of short-term interest payable, which related to interest drawn under the arrangements with banks to receive agreed amounts by instalments to settle interest payments of fixed-to-fixed cross currency swap contracts with an aggregate notional contract amount of US\$500 million (approximately HK\$3,879 million). Refer to notes 26(e)(i) and 28(a) for details of the guaranteed notes and the derivative financial instruments respectively.

36 FINANCIAL INSTRUMENTS (CONTINUED)

c. Market risk

Market risk comprises foreign currency, interest rate and equity price exposure deriving from the Groups' operation, investment and funding activities. As a matter of policy, the Groups enter into cross currency swap contracts, interest rate swap contracts, foreign exchange forward contracts and other financial instruments to manage their exposure to market risk directly related to their operations and financing. The Groups do not undertake any speculative trading activities in connection with these financial instruments or enter into or acquire high market risk instruments for trading purposes.

The Finance and Management Committee, a sub-committee of the Executive Committee of the board of directors of the Company, determines the appropriate risk management activities with the aim of prudently managing the market risk associated with transactions undertaken in the normal course of the Groups' business.

All treasury risk management activities are carried out in accordance with policies and guidelines approved by the Finance and Management Committee, which are reviewed on a regular basis. Early termination and amendments to the terms of the transaction would typically occur when there are changes in the underlying assets or liabilities or in the risk management strategy of the Groups.

In the normal course of business, the Groups use the above-mentioned financial instruments to limit their exposure to adverse fluctuations in foreign exchange rates and interest rates. These instruments are executed with creditworthy financial institutions and all contracts are denominated in major currencies.

i. Foreign currency risk

The Groups operate internationally and are exposed to foreign currency risk arising from various currency exposure. Foreign currency risk arises when the Groups' recognised assets and liabilities are denominated in a currency that is not the functional currency of the relevant group entity.

The Groups' borrowings are substantially denominated in Hong Kong dollars, United States dollars and Euro. As at 31 December 2022 and 2023, all of the Groups' borrowings denominated in United States dollars/Euro were swapped into Hong Kong dollars by cross currency swap contracts and foreign exchange forward contracts. Given this, management does not expect that there will be any significant foreign currency risk associated with the Groups' borrowings. The cross currency swap contracts and foreign exchange forward contracts outstanding as at 31 December 2023 with an aggregate notional contract amount of US\$2,870 million (approximately HK\$22,400 million) (2022: US\$3,370 million (approximately HK\$26,279 million)) and EUR200 million (approximately HK\$1,665 million) (2022: EUR200 million (approximately HK\$1,665 million)) were designated or redesignated as cash flow hedges against foreign currency risk.

In respect of trade receivables and payables held in currencies other than the functional currency of the operations to which they relate, the Groups ensure that the net exposure is kept to an acceptable level by buying or selling foreign currencies at spot or forward rates where necessary to address short-term imbalances.

31 December 2023

36 FINANCIAL INSTRUMENTS (CONTINUED)

c. Market risk (continued)

i. Foreign currency risk (continued)

The following table details the Groups' exposure at the end of the reporting period to currency risk arising from significant monetary assets or liabilities denominated in foreign currencies:

	2022		2023	
	United States		United States	
In HK\$ million	Dollars	Euro	Dollars	Euro
Trade receivables	1,242	36	1,168	40
Short-term deposits	_	_	70	_
Cash and cash equivalents	410	63	289	39
Short-term borrowings	(3,894)	_	_	_
Trade payables	(3,029)	(36)	(2,529)	(53)
Advances from customers	(16)	(1)	(16)	(1)
Lease liabilities	(57)	(9)	(52)	(8)
Long-term borrowings	(20,899)	(1,646)	(20,923)	(1,718)
Gross exposure arising from net monetary liabilities Net monetary (assets)/liabilities denominated in	(26,243)	(1,593)	(21,993)	(1,701)
respective entities' functional currencies	(81)	(2)	(69)	3
Borrowings with hedging instruments	24,793	1,646	20,923	1,718
Overall net exposure	(1,531)	51	(1,139)	20

As at 31 December 2023, if the Hong Kong dollar had weakened/strengthened by 1% (2022: same) against the United States dollar, with all other variables held constant, the profit after tax of the Groups for the year would have decreased/increased by approximately HK\$10 million (2022: HK\$13 million), mainly as a result of foreign exchange losses/gains on translation of United States dollar denominated monetary assets and liabilities which are not hedged by hedging instruments. Meanwhile, the hedging reserve and costs of hedging reserve of the Groups as at 31 December 2023 would have collectively debited/credited by approximately HK\$209 million (2022: HK\$248 million), mainly as a result of foreign exchange losses/gains on the borrowings being hedged by cross currency swap contracts and foreign exchange forward contracts.

As at 31 December 2023, if the Hong Kong dollar had weakened/strengthened by 5% (2022: same) against Euro, with all other variables held constant, the profit after tax of the Groups for the year would have increased/decreased by approximately HK\$1 million (2022: HK\$2 million), mainly as a result of foreign exchange gains/losses on translation of Euro denominated monetary assets and liabilities which are not hedged by hedging instruments. Meanwhile, the hedging reserve and costs of hedging reserve of the Groups as at 31 December 2023 would have collectively debited/credited by approximately HK\$86 million (2022: HK\$82 million), mainly as a result of foreign exchange losses/gains on the long-term borrowings being hedged by a cross currency swap contract.

The sensitivity analysis has been determined assuming that the change in foreign exchange rates occurred at the end of the reporting period and applied to the Groups' exposure to currency risk for monetary assets and liabilities in existence at those dates, and that all other variables, in particular interest rates, remained constant.

The stated changes represent management's assessment of reasonably possible changes in foreign exchange rates over the period until the end of the next annual reporting period. In this respect, it is assumed that the pegged rate between the Hong Kong dollar and the United States dollar would be materially unaffected by any change in the movement in value of the United States dollar against other currencies. The analysis was performed on the same methodology for the years ended 31 December 2022 and 2023.

36 FINANCIAL INSTRUMENTS (CONTINUED)

c. Market risk (continued)

ii. Interest rate risk

Given the relatively insignificant amount of interest-bearing assets, the Groups' income and operating cash flows are substantially independent of changes in market interest rates.

The Groups' interest rate risk arises primarily from borrowings. Borrowings at variable rates and fixed rates expose the Groups to cash flow interest rate risk and fair value interest rate risk respectively. In addition, from time to time, the Groups draw under their revolving credit facilities which are substantially denominated in Hong Kong dollars with floating rate interest.

The Groups have entered into floating-to-fixed interest rate swap contracts to hedge the cash flow interest rate risk arising from certain floating rate borrowings.

The following table details the interest rate profile of the Groups' borrowings at the end of the reporting period, after taking into account the effect of the cash flow hedging instruments:

	2022	2	2023	
	Effective		Effective	
	interest rate		interest rate	
	%	HK\$ million	%	HK\$ million
Net fixed rate borrowings:				
Short-term bank borrowing with hedging instrument	_	_	4.62	994
Short-term borrowing with hedging instruments	4.53	3,894	_	-
Long-term bank borrowings with hedging instruments	2.71	997	4.07	1,589
Long-term borrowings with hedging instruments	3.32	22,545	2.93	22,641
Variable rate borrowings:				
Short-term bank borrowing	5.27	56	5.07	55
Long-term bank borrowings	3.14	16,346	5.21	19,288
Total borrowings		43,838		44,567

As at 31 December 2023, if the interest rate on variable rate borrowings had increased/decreased by 75 basis points (2022: same), with all other variables held constant, the profit after tax of the Groups for the year would have decreased/increased by approximately HK\$122 million (2022: HK\$104 million), mainly as a result of higher/lower interest expense on floating rate borrowings in existence at the end of the reporting period.

The sensitivity analysis has been determined assuming that the change in interest rate occurred at the end of the reporting period and applied to the Groups' exposure to interest rate risk for floating rate borrowings in existence at those dates. The 75 basis points (2022: same) increase or decrease represents management's assessment of a reasonably possible change in interest rate over the period until the end of the next annual reporting period. The analysis was performed on the same methodology for the years ended 31 December 2022 and 2023.

NOTES TO THE HKT TRUST AND HKT LIMITED CONSOLIDATED FINANCIAL STATEMENTS (CONTINUED)

31 December 2023

36 FINANCIAL INSTRUMENTS (CONTINUED)

c. Market risk (continued)

iii. Equity price risk

The Groups are exposed to equity price changes arising from equity investments. Other than unlisted equity securities held for strategic purposes, all of these investments are listed on a recognised stock exchange market.

Given the insignificant portfolio of listed equity securities held by the Groups, management believes that the Groups' equity price risk is minimal.

Performance of the Groups' unlisted investments held for long-term strategic purposes is assessed at least semi-annually against the performance of the associated business as well as similar listed entities, based on the limited information available to the Groups, together with an assessment of their relevance to the Groups' long-term strategic plans.

d. Fair values of financial instruments measured at amortised cost

All financial instruments were carried at amounts not materially different from their fair values as at 31 December 2023 except as follows:

	2022		2023	
In HK\$ million	Carrying amount	Fair value	Carrying amount	Fair value
Short-term borrowings Long-term borrowings	3,950 39,888	3,945 37,741	1,049 43,518	1,049 42,128

The fair values of borrowings are the net present value of the estimated future cash flows discounted at the prevailing market rates. The fair values are within level 2 of the fair value hierarchy (as defined in note 36(e)).

e. Estimation of fair values

Financial instruments carried at fair value are analysed by valuation method and the different levels are defined as follows:

- Level 1: The fair value of financial instruments traded in active markets (such as publicly traded derivatives and equity securities) is based on quoted market prices at the end of the reporting period. The quoted market price used for the financial assets held by the Groups is the current bid price. These instruments are included in level 1.
- Level 2: The fair value of financial instruments that are not traded in an active market (for example, over-the-counter derivatives) is determined using valuation techniques which maximise the use of observable market data and rely as little as possible on entity-specific estimates. If all significant inputs required to fair value an instrument are observable, the instrument is included in level 2.
- Level 3: If one or more of the significant inputs is not based on observable market data, the instrument is included in level 3. This
 is the case for unlisted securities.

36 FINANCIAL INSTRUMENTS (CONTINUED)

e. Estimation of fair values (continued)

The following tables present the Groups' financial assets and liabilities that were measured at fair value:

		As at 31 Dece	ember 2022	
In HK\$ million	Level 1	Level 2	Level 3	Total
Assets				
Financial assets at FVOCI				
 Unlisted securities (non-current) 	_	_	147	147
Financial assets at FVPL				
 Unlisted securities (non-current) 	_	_	10	10
Listed securities (non-current)	24	_	_	24
Listed securities (current)	12	_	_	12
Derivative financial instruments				
Non-current	_	27	_	27
– Current	_	58	_	58
Total assets	36	85	157	278
Liabilities				
Derivative financial instruments				
– Current	_	(98)	_	(98
– Non-current	_	(223)	_	(223
Total liabilities	-	(321)	-	(321
		As at 31 Dece	ember 2023	
In HK\$ million	Level 1	Level 2	Level 3	Total
Assets				
Financial assets at FVOCI				
Unlisted securities (non-current)	_	_	130	130
Financial assets at FVPL				
 Unlisted securities (non-current) 	_	_	10	10
Listed securities (non-current)	18	_	_	18
Listed securities (current)	15	_	_	15
Derivative financial instruments				
– Non-current	_	29	_	29
Total assets	33	29	140	202
Liabilities				
Derivative financial instruments		/4 = 4 \		/4 = 4
– Current	_	(151)	_	(151
– Non-current	_	(602)	_	(602)

NOTES TO THE HKT TRUST AND HKT LIMITED CONSOLIDATED FINANCIAL STATEMENTS (CONTINUED)

31 December 2023

36 FINANCIAL INSTRUMENTS (CONTINUED)

e. Estimation of fair values (continued)

Instruments included in level 1 comprised PCCW Shares acquired or subscribed under PCCW Share Award Schemes and classified as financial assets at FVPL.

Instruments included in level 2 comprised cross currency swap contracts, interest rate swap contracts and foreign exchange forward contracts classified as derivative financial instruments. In measuring the swap transactions, the fair value is the net present value of the estimated future cash flows discounted at the market quoted swap foreign exchange rates and interest rates. The fair value of the foreign exchange forward contracts is calculated based on the prevailing market foreign exchange rates quoted for contracts with the same notional amounts adjusted for maturity differences.

Instruments included in level 3 comprised investments in unlisted instruments classified as financial assets at FVPL. During the year ended 31 December 2023, there was no movement in the unlisted instruments classified as financial assets at FVPL included in level 3 (2022: a disposal of HK\$23 million) and except for a change in fair value of HK\$17 million, there was no movement in the unlisted instruments classified as financial assets at FVOCI included in level 3 (2022: an addition of HK\$23 million).

For unlisted securities or financial assets without an active market, the Groups establish the fair value by using valuation techniques including the use of recent arm's length transactions, reference to other instruments that are substantially the same, and discounted cash flow analysis, making maximum use of market inputs and relying as little as possible on entity-specific inputs.

There were no transfers of financial assets and liabilities between fair value hierarchy classifications during the years ended 31 December 2022 and 2023.

There were no material changes in valuation techniques during the years ended 31 December 2022 and 2023.

f. Groups' valuation process

The Groups perform and monitor the valuations of financial instruments required for financial reporting purposes, including level 3 fair values. Material movements in valuations are reported to senior management immediately. Valuation results are reviewed by senior management at least on a semi-annual basis.

37 COMMITMENTS

a. Capital

As at 31 December 2023, capital commitments authorised and contracted for by nature were as follows:

In HK\$ million	2022	2023
Acquisition of property, plant and equipment	1,273	1,632

37 COMMITMENTS (CONTINUED)

b. Committed leases not yet commenced

As at 31 December 2023, the total future lease payments for leases committed but not yet commenced were payable as follows:

Land and buildings

In HK\$ million	2022	2023
Within 1 year After 1 year but within 5 years	13 14	8 10
	27	18
Network capacity and equipment		
In HK\$ million	2022	2023
Within 1 year After 1 year but within 5 years	9 48	7 16
	57	23
c. Others As at 31 December 2023, the Groups had other outstanding commitments as follows:		
In HK\$ million	2022	2023
Purchase of rights to broadcast certain TV content Operating expenditure commitments	1,275 507	833 506
	1,782	1,339

NOTES TO THE HKT TRUST AND HKT LIMITED CONSOLIDATED FINANCIAL STATEMENTS (CONTINUED)

31 December 2023

37 COMMITMENTS (CONTINUED)

d. Lease receivables

As at 31 December 2023, the maturity analysis of the total future minimum lease receipts under non-cancellable operating leases is as follows:

In HK\$ million	2022	2023
Within 1 year	39	36
After 1 year but within 2 years	29	22
After 2 years but within 3 years	17	15
After 3 years but within 4 years	12	7
After 4 years but within 5 years	7	-
	104	80

The Groups lease out properties under operating leases. The majority of the leases typically run for periods of 1 to 5 years (2022: 1 to 5 years). None of the leases include material contingent rentals.

38 CONTINGENT LIABILITIES

In HK\$ million	2022	2023
Performance guarantees Others	1,053 6	1,027 2
	1,059	1,029

The Groups are subject to certain corporate guarantee obligations to guarantee the performance of their subsidiaries in the normal course of their businesses. The amount of liabilities arising from such obligations, if any, cannot be ascertained but the directors are of the opinion that any resulting liability will not materially affect the financial position of the Groups.

39 BANKING FACILITIES

Aggregate banking facilities as at 31 December 2023 was HK\$34,812 million (2022: HK\$32,013 million) of which the undrawn facilities amounted to HK\$12,733 million (2022: HK\$14,459 million).

Majority of the Groups' banking facilities are subject to the fulfilment of covenants relating to certain of the Groups' consolidated statement of financial position ratios, as are commonly found in lending arrangements with financial institutions. If the Groups were to breach the covenants, the drawn down facilities would become payable on demand and the undrawn facilities would be cancelled. The Groups regularly monitor their compliance with these covenants. As at 31 December 2023, the Groups were in compliance with the covenants relating to the banking facilities. Further details of the Groups' management of liquidity risk are set out in note 36(b).

Summaries of short-term and long-term borrowings are set out in notes 26(e) and 27 respectively.

40 POSSIBLE IMPACT OF NEW AND AMENDED STANDARDS ISSUED BUT NOT YET EFFECTIVE FOR THE ANNUAL ACCOUNTING PERIOD ENDED 31 DECEMBER 2023

Up to the date of approval of these consolidated financial statements, the HKICPA has issued the following new and amended Hong Kong Financial Reporting Standards which are not yet effective for the accounting period ended 31 December 2023 and which have not been early adopted in these consolidated financial statements:

		Effective for accounting periods beginning on or after
HKAS 1 (Revised) (Amendments)	Presentation of Financial Statements	1 January 2024
HKAS 7 (Amendments)	Statement of Cash Flows	1 January 2024
HKAS 21 (Amendments)	The Effects of Changes in Foreign Exchange Rates	1 January 2025
HKAS 28 (2011) (Amendments)	Investments in Associates and Joint Ventures	To be announced
HKFRS 7 (Amendments)	Financial Instruments: Disclosures	1 January 2024
HKFRS 10 (Amendments)	Consolidated Financial Statements	To be announced
HKFRS 16 (Amendments)	Leases	1 January 2024
HK Interpretation 5 (Revised)	Presentation of Financial Statements – Classification by the Borrower of a Term Loan that Contains a Repayment on Demand Clause	1 January 2024

Apart from the above, a number of improvements and minor amendments to Hong Kong Financial Reporting Standards have also been issued by the HKICPA but they are not yet effective for the accounting period ended 31 December 2023 and have not been early adopted in these consolidated financial statements.

None of the above is expected to have a significant effect on the result of operation and financial position of the Groups.

FIVE YEAR FINANCIAL SUMMARY

For the year ended 31 December 2023

\mathbf{r}		 11.
	es	

In HK\$ million	2019*	2020# (Restated)	2021 (Restated)	2022	2023
Revenue by Principal Activity					
Telecommunications Services	21,265	21,608	22,259	22,705	22,867
Mobile	11,612	10,006	10,838	10,556	10,621
Pay TV	_	418	_	_	_
Other Businesses	226	357	864	864	842
	33,103	32,389	33,961	34,125	34,330
Cost of sales	(15,787)	(15,703)	(16,729)	(17,094)	(17,454)
General and administrative expenses	(9,622)	(9,498)	(10,127)	(9,777)	(9,130)
Other gains/(losses), net	3	361	(8)	(8)	10
Finance costs, net	(1,372)	(1,296)	(1,148)	(1,589)	(2,134)
Share of results of equity accounted entities	(51)	(79)	(130)	(97)	(114)
Profit before income tax	6,274	6,174	5,819	5,560	5,508
Income tax	(1,037)	(855)	(997)	(641)	(496)
Profit for the year	5,237	5,319	4,822	4,919	5,012
Profit attributable to:					
Holders of Share Stapled Units/shares of					
the Company	5,217	5,303	4,808	4,901	4,991
Non-controlling interests	20	16	14	18	21
Assets and Liabilities					
As at 31 December					
In HK\$ million	2019	2020	2021	2022	2023
Total non-current assets	89,848	93,434	98,477	100,035	102,675
Total current assets	9,921	9,737	11,135	11,160	9,443
Total current liabilities	(13,091)	(15,369)	(16,203)	(22,609)	(20,129)
Total non-current liabilities	(48,708)	(49,902)	(56,212)	(52,157)	(56,607)
Net assets	37,970	37,900	37,197	36,429	35,382

^{*} Comparative figures of the results for the year ended 31 December 2019 have not been restated to reflect the impacts of assessing the business of The Club separately from the reportable segments other than "Other Businesses" as stated in note 7 to the consolidated financial statements for the year ended 31 December 2021 as the directors are of the opinion that it is costs over benefits to do so.

^{*} Comparative figures of the results for the year ended 31 December 2020 have not been restated to reflect the impacts of assessing the Pay TV business together with the TSS reportable segment upon the consolidation of the consumer retail business and Pay TV business as stated in note 7 to the consolidated financial statements for the year ended 31 December 2022 as the directors are of the opinion that it is costs over benefits to do so.

INDEPENDENT AUDITOR'S REPORT



羅兵咸永道

TO THE SOLE SHAREHOLDER OF HKT MANAGEMENT LIMITED

(Incorporated in Hong Kong with limited liability)

Opinion

What we have audited

The financial statements of HKT Management Limited (the "Company"), which are set out on pages 193 to 202, comprise:

- the statement of financial position as at 31 December 2023;
- the income statement for the year then ended;
- the statement of comprehensive income for the year then ended;
- the statement of changes in equity for the year then ended;
- the statement of cash flows for the year then ended; and
- the notes to the financial statements, comprising material accounting policy information and other explanatory information.

Our opinion

In our opinion, the financial statements give a true and fair view of the financial position of the Company as at 31 December 2023, and of its financial performance and its cash flows for the year then ended in accordance with Hong Kong Financial Reporting Standards ("HKFRSs") issued by the Hong Kong Institute of Certified Public Accountants ("HKICPA") and have been properly prepared in compliance with the Hong Kong Companies Ordinance.

Basis for Opinion

We conducted our audit in accordance with Hong Kong Standards on Auditing ("HKSAs") issued by the HKICPA. Our responsibilities under those standards are further described in the Auditor's Responsibilities for the Audit of the Financial Statements section of our report.

We believe that the audit evidence we have obtained is sufficient and appropriate to provide a basis for our opinion.

Independence

We are independent of the Company in accordance with the HKICPA's Code of Ethics for Professional Accountants (the "Code"), and we have fulfilled our other ethical responsibilities in accordance with the Code.

Other Information

The directors are responsible for the other information. The other information comprises all of the information included in the HKT Trust and HKT Limited 2023 annual report other than the financial statements of the Company, the consolidated financial statements of HKT Trust and HKT Limited and our auditor's reports thereon.

Our opinion on the financial statements does not cover the other information and we do not express any form of assurance conclusion thereon.

In connection with our audit of the financial statements, our responsibility is to read the other information and, in doing so, consider whether the other information is materially inconsistent with the financial statements or our knowledge obtained in the audit, or otherwise appears to be materially misstated.

If, based on the work we have performed, we conclude that there is a material misstatement of this other information, we are required to report that fact. We have nothing to report in this regard.

Responsibilities of Directors and the Audit Committee for the Financial Statements

The directors are responsible for the preparation of financial statements that give a true and fair view in accordance with HKFRSs issued by the HKICPA and the Hong Kong Companies Ordinance, and for such internal control as the directors determine is necessary to enable the preparation of financial statements that are free from material misstatement, whether due to fraud or error.

In preparing the financial statements, the directors are responsible for assessing the Company's ability to continue as a going concern, disclosing, as applicable, matters related to going concern and using the going concern basis of accounting unless the directors either intend to liquidate the Company or to cease operations, or have no realistic alternative but to do so.

The Audit Committee assists the directors in discharging their responsibilities for overseeing the Company's financial reporting process.

Auditor's Responsibilities for the Audit of the Financial Statements

Our objectives are to obtain reasonable assurance about whether the financial statements as a whole are free from material misstatement, whether due to fraud or error, and to issue an auditor's report that includes our opinion. We report our opinion solely to you, as a body, in accordance with Section 405 of the Hong Kong Companies Ordinance and for no other purpose. We do not assume responsibility towards or accept liability to any other person for the contents of this report. Reasonable assurance is a high level of assurance, but is not a guarantee that an audit conducted in accordance with HKSAs will always detect a material misstatement when it exists. Misstatements can arise from fraud or error and are considered material if, individually or in the aggregate, they could reasonably be expected to influence the economic decisions of users taken on the basis of these financial statements.

As part of an audit in accordance with HKSAs, we exercise professional judgement and maintain professional scepticism throughout the audit. We also:

- Identify and assess the risks of material misstatement of the financial statements, whether due to fraud or error, design and perform
 audit procedures responsive to those risks, and obtain audit evidence that is sufficient and appropriate to provide a basis for our
 opinion. The risk of not detecting a material misstatement resulting from fraud is higher than for one resulting from error, as fraud may
 involve collusion, forgery, intentional omissions, misrepresentations, or the override of internal control.
- Obtain an understanding of internal control relevant to the audit in order to design audit procedures that are appropriate in the circumstances, but not for the purpose of expressing an opinion on the effectiveness of the Company's internal control.
- Evaluate the appropriateness of accounting policies used and the reasonableness of accounting estimates and related disclosures
 made by the directors.
- Conclude on the appropriateness of the directors' use of the going concern basis of accounting and, based on the audit evidence obtained, whether a material uncertainty exists related to events or conditions that may cast significant doubt on the Company's ability to continue as a going concern. If we conclude that a material uncertainty exists, we are required to draw attention in our auditor's report to the related disclosures in the financial statements or, if such disclosures are inadequate, to modify our opinion. Our conclusions are based on the audit evidence obtained up to the date of our auditor's report. However, future events or conditions may cause the Company to cease to continue as a going concern.
- Evaluate the overall presentation, structure and content of the financial statements, including the disclosures, and whether the financial statements represent the underlying transactions and events in a manner that achieves fair presentation.

We communicate with the Audit Committee regarding, among other matters, the planned scope and timing of the audit and significant audit findings, including any significant deficiencies in internal control that we identify during our audit.

PricewaterhouseCoopers

Certified Public Accountants

Hong Kong, 22 February 2024

INCOME STATEMENT OF HKT MANAGEMENT LIMITED For the year ended 31 December 2023

In HK\$'000	Note	2022	2023
Management fee income General and administrative expenses		55 (55)	59 (59)
Result before income tax	5	-	-
Income tax	6	-	-
Result for the year		-	-

STATEMENT OF COMPREHENSIVE INCOME OF HKT MANAGEMENT LIMITED For the year ended 31 December 2023

In HK\$'000	2022	2023
Result for the year	_	-
Other comprehensive income	-	-
Total comprehensive income for the year	-	-

The notes on pages 198 to 202 form part of these financial statements.

STATEMENT OF FINANCIAL POSITION OF HKT MANAGEMENT LIMITED

As at 31 December 2023

In HK\$'000	Note	2022	2023
ASSET AND LIABILITIES			
Current asset			
Amount due from a fellow subsidiary	4(c)	547	606
		547	606
Current liabilities			
Accruals and other payables		(54)	(55)
Amounts due to fellow subsidiaries	4(c)	(493)	(551)
		(547)	(606)
Net assets		-	-
CAPITAL AND RESERVES			
Share capital	7	_	_
Reserves		-	-
Total equity		-	-

Approved and authorised for issue by the board of directors (the "Board") on 22 February 2024 and signed on behalf of the Board by

Li Tzar Kai, Richard

Director

Hui Hon Hing, Susanna Director

STATEMENT OF CHANGES IN EQUITY OF HKT MANAGEMENT LIMITED For the year ended 31 December 2023

		2022	
In HK\$'000	Share capital	Retained profits	Total
As at 1 January 2022	-	-	-
Total comprehensive income for the year			
Result for the year	_	_	_
Other comprehensive income	-	_	_
Total comprehensive income for the year	-	_	-
Transactions with the equity holder of the Company	-	_	-
As at 31 December 2022	_	-	-
		2023	
		Retained	
In HK\$'000	Share capital	profits	Total
As at 1 January 2023	-	-	-
Total comprehensive income for the year			
Result for the year	_	_	_
Other comprehensive income	-	-	-
Total comprehensive income for the year	_	_	_

The notes on pages 198 to 202 form part of these financial statements.

Transactions with the equity holder of the Company

As at 31 December 2023

STATEMENT OF CASH FLOWS OF HKT MANAGEMENT LIMITED For the year ended 31 December 2023

In HK\$'000 2022	2023
OPERATING ACTIVITIES	
Result before income tax –	_
Adjustments for:	
Increase in amount due from a fellow subsidiary (55)	(59)
Increase in accruals and other payables 2	1
Increase in amounts due to fellow subsidiaries 53	58
NET CASH GENERATED FROM OPERATING ACTIVITIES –	-
INVESTING ACTIVITIES	
NET CASH GENERATED FROM INVESTING ACTIVITIES –	-
FINANCING ACTIVITIES	
NET CASH GENERATED FROM FINANCING ACTIVITIES –	-
NET CHANGE IN CASH AND CASH EQUIVALENTS –	-
CASH AND CASH EQUIVALENTS	
Beginning of year –	-
End of year –	-

NOTES TO THE FINANCIAL STATEMENTS OF HKT MANAGEMENT LIMITED

31 December 2023

1 GENERAL INFORMATION

HKT Management Limited (the "Company") was incorporated in the Hong Kong Special Administrative Region ("Hong Kong") under the Hong Kong Companies Ordinance on 14 June 2011. Its registered office is located at 39th Floor, PCCW Tower, Taikoo Place, 979 King's Road, Quarry Bay, Hong Kong. The Company is an indirect wholly-owned subsidiary of PCCW Limited, which is also the ultimate holding company of the Company incorporated in Hong Kong with its shares listed on the Main Board of The Stock Exchange of Hong Kong Limited and traded in the form of American Depositary Receipts on the OTC Markets Group Inc. in the United States.

The Company has a limited and specific role, which is to administer the HKT Trust.

The financial statements are presented in Hong Kong dollars, unless otherwise stated.

2 BASIS OF PREPARATION AND MATERIAL ACCOUNTING POLICIES

a. Statement of compliance

HKT Management Limited's financial statements have been prepared in accordance with all applicable Hong Kong Financial Reporting Standards, which is a collective term for all individual Hong Kong Financial Reporting Standards ("HKFRSs"), Hong Kong Accounting Standards ("HKASs") and Interpretations issued by the Hong Kong Institute of Certified Public Accountants ("HKICPA"), accounting principles generally accepted in Hong Kong and the requirements of the Hong Kong Companies Ordinance (Cap. 622). A summary of the material accounting policies adopted by the Company is set out below.

b. Basis of preparation of the financial statements

The following amended Hong Kong Financial Reporting Standards are adopted for the financial year beginning 1 January 2023, but have no material effect on the Company's reported results and financial position for the current and prior accounting periods.

- HKAS 1 (Revised) (Amendments), Presentation of Financial Statements
- HKAS 8 (Amendments), Accounting Policies, Changes in Accounting Estimates and Errors
- HKAS 12 (Amendments), Income Taxes
- HKFRS 17 and HKFRS 17 (Amendments), Insurance Contracts

The Company has not early adopted any new or amended Hong Kong Financial Reporting Standards that are not yet effective for the current accounting period, details of which are set out in note 10.

The measurement basis used in the preparation of the financial statements is the historical cost basis.

The preparation of financial statements in conformity with Hong Kong Financial Reporting Standards requires management to make judgements, estimates and assumptions that affect the application of accounting policies and reported amounts of assets, liabilities, income and expenses. The estimates and associated assumptions are based on historical experience and various other factors that are believed to be reasonable under the circumstances, the results of which form the basis of judgements about the carrying amounts of assets and liabilities that are not readily apparent from other sources. Actual results may differ from these estimates.

The estimates and underlying assumptions are reviewed on an ongoing basis. Revisions to accounting estimates are recognised in the period in which the estimate is revised if the revision affects only that period, or in the period of the revision and future periods if the revision affects both current and future periods.

Judgements made by management in the application of Hong Kong Financial Reporting Standards that have significant effect on the financial statements and estimates with a significant risk of material adjustment in the next year are discussed in note 3.

2 BASIS OF PREPARATION AND MATERIAL ACCOUNTING POLICIES (CONTINUED)

c. Impairment of assets

The Company assesses on forward-looking basis the expected credit losses associated with its financial assets carried at amortised cost.

For intercompany receivable, the Company considers the probability of default upon initial recognition of asset and whether there has been a significant increase in credit risk on an ongoing basis throughout each reporting period. To assess whether there is a significant increase in credit risk, the Company compares the risk of a default occurring on the asset as at the reporting date with the risk of default as at the date of initial recognition by considering available reasonable and supportive forward-looking information. Considerations may include:

- internal credit rating;
- external credit rating (as far as available);
- actual or expected significant adverse changes in business, financial or economic conditions that are expected to cause a significant change to the borrower's ability to meet its obligations;
- actual or expected significant changes in the operating results of the borrower;
- significant increases in credit risk on other financial instruments of the same borrower; and
- significant changes in the expected performance and behaviour of the borrower, including changes in the payment status of the borrower in the Company and changes in the operating results of the borrower.

Regardless of the analysis above, a significant increase in credit risk is presumed if a debtor is delinquent and in default status when there are unsettled amounts remaining on the account on the day after the invoice due date.

At each reporting date, the Company measures the loss allowance for the intercompany receivable at an amount equal to the lifetime expected credit losses if the credit risk on that intercompany receivable has increased significantly since initial recognition. If, at the reporting date, the credit risk on an intercompany receivable has not increased significantly since initial recognition, the Company measures the loss allowance for that intercompany receivable at an amount equal to 12-month expected credit losses.

Intercompany receivable is written off when there is no reasonable expectation of recovery. The Company categorises an intercompany receivable for write-off when the intercompany fails to make contractual payments for a period greater than predefined limit. Where the receivable has been written off, the Company continues to engage in enforcement activity to attempt to recover the receivable due. Where recoveries are made, these are recognised in the income statement.

2 BASIS OF PREPARATION AND MATERIAL ACCOUNTING POLICIES (CONTINUED)

d. Related parties

For the purposes of these financial statements, a party is considered to be related to the Company if:

- i. the party has the ability, directly or indirectly through one or more intermediaries, to control the Company or exercise significant influence over the Company in making financial and operating policy decisions, or has joint control over the Company;
- ii. the Company and the party are subject to common control;
- iii. the party is an associate of the Company or a joint venture in which the Company is a venturer;
- iv. the party is a member of key management personnel of the Company or the Company's parent, or a close family member of such an individual, or is an entity under the control, joint control or significant influence of such individual;
- v. the party is a close family member of a party referred to in note i above or is an entity under the control, joint control or significant influence of such party;
- vi. the party is a post-employment benefit plan which is for the benefit of employees of the Company or of any entity that is a related party of the Company; or
- vii. the entity, or any member of a group of which it is a part, provides key management personnel services to the Company or to the parent of the Company.

Close family members of an individual are those family members who may be expected to influence, or be influenced by, that individual in their dealings with the entity.

3 CRITICAL ACCOUNTING ESTIMATES AND JUDGEMENTS

Estimates and judgements are continually evaluated and are based on historical experience and other factors, including expectations of future events that are believed to be reasonable under the circumstances. The Company has no accounting estimates and judgements that would significantly affect its results and financial position.

4 RELATED PARTY TRANSACTION

During the year, the Company had the following significant transaction with a related party:

In HK\$'000	2022	2023
Management fee receivable from a fellow subsidiary	55	59

- **a.** This transaction was carried out after negotiations between the Company and the related party in the ordinary course of business and on the basis of estimated market value as determined by the directors.
- **b.** The directors' emoluments of the Company were borne by a fellow subsidiary of the Company for the years ended 31 December 2022 and 2023.
- c. The amounts due from/to fellow subsidiaries are unsecured, non-interest bearing, and have no fixed repayment terms.

5 RESULT BEFORE INCOME TAX

Result before income tax was stated after charging the following:

In HK\$'000	2022	2023
Auditor's remuneration	55	57

6 INCOME TAX

No Hong Kong profits tax has been provided as the Company did not have any assessable profit during the years ended 31 December 2022 and 2023.

No deferred income tax asset and liability was recognised as at 31 December 2022 and 2023.

7 SHARE CAPITAL

	2022		2023	
	Number of share	Share capital HK\$	Number of share	Share capital HK\$
Issued and fully paid: Ordinary share of no par value				
Beginning and end of year	1	1	1	1

8 CAPITAL MANAGEMENT

The Company has a specific and limited role to administer the HKT Trust. It is not actively engaged in running the businesses which are managed by HKT Limited, a fellow subsidiary of the Company, and the operating subsidiaries of HKT Limited. Therefore, the Company is not subject to externally imposed capital requirements.

9 FINANCIAL INSTRUMENTS

As the principal activity of the Company is to administer the HKT Trust, the Company is not exposed to credit, liquidity and market risk (including foreign currency risk and interest rate risk). Risk management is carried out under policies approved by the Board.

31 December 2023

10 POSSIBLE IMPACT OF NEW AND AMENDED STANDARDS ISSUED BUT NOT YET EFFECTIVE FOR THE ANNUAL ACCOUNTING PERIOD ENDED 31 DECEMBER 2023

Up to the date of approval of these financial statements, the HKICPA has issued the following new and amended Hong Kong Financial Reporting Standards which are not yet effective for the accounting period ended 31 December 2023 and which have not been early adopted in these financial statements:

		Effective for accounting periods beginning on or after
HKAS 1 (Revised) (Amendments)	Presentation of Financial Statements	1 January 2024
HKAS 7 (Amendments)	Statement of Cash Flows	1 January 2024
HKAS 21 (Amendments)	The Effects of Changes in Foreign Exchange Rates	1 January 2025
HKAS 28 (2011) (Amendments)	Investments in Associates and Joint Ventures	To be announced
HKFRS 7 (Amendments)	Financial Instruments: Disclosures	1 January 2024
HKFRS 10 (Amendments)	Consolidated Financial Statements	To be announced
HKFRS 16 (Amendments)	Leases	1 January 2024
HK Interpretation 5 (Revised)	Presentation of Financial Statements – Classification by the Borrower of a Term Loan that Contains a Repayment on Demand Clause	1 January 2024

Apart from the above, a number of improvements and minor amendments to Hong Kong Financial Reporting Standards have also been issued by the HKICPA but they are not yet effective for the accounting period ended 31 December 2023 and have not been early adopted in these financial statements.

None of the above is expected to have a significant effect on the result of operation and financial position of the Company.

CORPORATE INFORMATION

HKT LIMITED

(incorporated in the Cayman Islands with limited liability)

BOARD OF DIRECTORS

Executive Directors

Li Tzar Kai, Richard (Executive Chairman) Hui Hon Hing, Susanna (Group Managing Director)

Non-Executive Directors

Peter Anthony Allen Chung Cho Yee, Mico Tang Yongbo Wang Fang

Independent Non-Executive Directors

Chang Hsin Kang Sunil Varma Aman Mehta Frances Waikwun Wong Charlene Dawes

GROUP GENERAL COUNSEL AND COMPANY SECRETARY OF HKT LIMITED AND HKT MANAGEMENT LIMITED

Cheung Hok Chee, Vanessa

REGISTERED OFFICE

PO Box 309, Ugland House Grand Cayman, KY1-1104 Cayman Islands

HEAD OFFICE AND PRINCIPAL PLACE OF BUSINESS IN HONG KONG

39th Floor, PCCW Tower Taikoo Place, 979 King's Road Quarry Bay, Hong Kong

SHARE STAPLED UNITS INFORMATION

Board lot: 1,000 units Issued units as at 31 December 2023: 7,579,742,334 units

DISTRIBUTION

Distribution per share stapled unit for the year ended 31 December 2023:
Interim 32.05 HK cents
Final 44.44 HK cents*

FINANCIAL CALENDAR

Announcement of 2023 Annual Results	22 February 2024
2024 Annual General Meeting	30 May 2024
Closure of books	5-6 June 2024 (both days inclusive)
Record date for 2023 final distribution	6 June 2024
Payment of 2023 final distribution	on or around 20 June 2024

INVESTOR RELATIONS CONTACT

Email: ir@hkt.com

HKT MANAGEMENT LIMITED

(incorporated in Hong Kong with limited liability)
(THE TRUSTEE-MANAGER OF THE HKT TRUST)

BOARD OF DIRECTORS

Executive Directors

Li Tzar Kai, Richard (Executive Chairman) Hui Hon Hing, Susanna (Group Managing Director)

Non-Executive Directors

Peter Anthony Allen Chung Cho Yee, Mico Tang Yongbo Wang Fang

Independent Non-Executive Directors

Chang Hsin Kang Sunil Varma Aman Mehta Frances Waikwun Wong Charlene Dawes

REGISTERED OFFICE

39th Floor, PCCW Tower Taikoo Place, 979 King's Road Quarry Bay, Hong Kong

PRINCIPAL SHARE REGISTRAR

Maples Fund Services (Cayman) Limited PO Box 1093, Boundary Hall, Cricket Square Grand Cayman, KY1-1102 Cayman Islands

SHARE STAPLED UNITS REGISTRAR AND HONG KONG BRANCH SHARE REGISTRAR

Computershare Hong Kong Investor Services Limited Shops 1712-1716 17th Floor, Hopewell Centre 183 Queen's Road East Wan Chai, Hong Kong Telephone: +852 2862 8555 Fax: +852 2865 0990

Website: www.computershare.com/hk/contact

LISTINGS

The share stapled units of HKT Trust and HKT Limited are listed on The Stock Exchange of Hong Kong Limited. Certain guaranteed notes issued by subsidiaries of HKT Limited are listed on the Singapore Exchange Securities Trading Limited and the Taipei Exchange (as the case may be).

STOCK CODES

The Stock Exchange of Hong Kong Limited 6823
Reuters 6823.HK
Bloomberg 6823 HK

WEBSITE OF HKT LIMITED

www.hkt.com

^{*} Subject to the approval of holders of share stapled units at the 2024 Annual General Meeting

CORPORATE INFORMATION (CONTINUED)

ANNUAL REPORT 2023

This Annual Report 2023 in both English and Chinese is now available in printed form from HKT Limited, HKT Management Limited and the Share Stapled Units Registrar, and in accessible format on the websites of HKT Limited (www.hkt.com/ir) and Hong Kong Exchanges and Clearing Limited (www.hkexnews.hk).

Holders of share stapled units who:

- A) received the Annual Report 2023 using electronic means through the website of HKT Limited may request a printed copy, or
- B) received the Annual Report 2023 in either English or Chinese may request a printed copy of the other language version

by writing or sending email to HKT Limited and/or HKT Management Limited c/o the Share Stapled Units Registrar at:

Computershare Hong Kong Investor Services Limited Investor Communications Centre 17M Floor, Hopewell Centre 183 Queen's Road East Wan Chai, Hong Kong Telephone: +852 2862 8688

Fax: +852 2865 0990

Email: hkt@computershare.com.hk

Holders of share stapled units who have chosen (or are deemed to have agreed) to receive the corporate communications of the HKT Trust, HKT Limited and HKT Management Limited (including but not limited to the Annual Report 2023) using electronic means through the website of HKT Limited and who, for any reason, have difficulty in receiving or gaining access to the Annual Report 2023 will promptly, upon request in writing or by email to the Share Stapled Units Registrar, be sent the Annual Report 2023 in printed form, free of charge.

Holders of share stapled units may change their choice of language and/or means of receipt of future corporate communications of the HKT Trust, HKT Limited and HKT Management Limited at any time, free of charge, by reasonable prior notice in writing or by email to the Share Stapled Units Registrar.

Forward-Looking Statements

This annual report contains forward-looking statements. These forward-looking statements include, without limitation, statements relating to revenues, earnings and prospects. The words "believe", "intend", "expect", "anticipate", "project", "estimate", "predict", "is confident", "has confidence" and similar expressions are also intended to identify forward-looking statements. These forward-looking statements are not historical facts. Rather, the forward-looking statements are based on the current beliefs, assumptions, expectations, estimates and projections of the directors and management of HKT relating to the business, industry and markets in which HKT operates.

These forward-looking statements are not guarantees of future performance and are subject to risks, uncertainties and other factors, some of which are beyond our control and are difficult to predict. Consequently, actual results could differ materially from those expressed, implied or forecasted in the forward-looking statements. Factors that could cause actual results to differ materially from those reflected in the forward-looking statements include:

• increased competition in the Hong Kong telecommunications market, the pay television market and other markets in which HKT operates;

• possible pegative effects of potentially new legislation, regulations, guidelines, decisions or directives.

- possible negative effects of potentially new legislation, regulations, guidelines, decisions or directives;
 possible negative effects of potentially new regulatory developments;

- our ability to execute our business strategy, including our ability to enter into business combinations and restructuring, strategic investments and acquisitions and challenges in growing business organically; and
- possible negative market disruptions to the performance and prospects of our businesses resulting from macro-economic, public health and geopolitical uncertainties and other risks and factors beyond our control.

Reliance should not be placed on these forward-looking statements, which reflect the views of the directors and management of HKT as at the date of this annual report only. We undertake no obligation to publicly revise these forward-looking statements to reflect events or circumstances that arise after publication of this annual report.

HKT Trust (A trust constituted on 7 November 2011 under the laws of Hong Kong and managed by HKT Management Limited) and

HKT Limited (Incorporated in the Cayman Islands with limited liability)

Principal Place of Business in Hong Kong: 39/F, PCCW Tower, Taikoo Place, 979 King's Road, Quarry Bay, Hong Kong T: +852 2888 E: +852 2877 8877 www.hkt.com

The Share Stapled Units are listed on The Stock Exchange of Hong Kong Limited (SEHK: 6823)

Copyright © HKT Limited 2024. All Rights Reserved



