

H Share Stock Code: 1055 • A Share Stock Code: 600029





About Us Operating Corporate Financial Results Governance Report

CONTENTS

About Us

- 2 Definitions
- 4 Corporate Profile
- 5 Corporate Information

Operating Results

- 8 Principal Accounting Information and Financial Indicators
- 16 Highlights of the Year
- 20 Management Discussion and Analysis

Corporate Governance

- 52 Report of Directors
- 71 Changes in the Share Capital, Shareholders' Profile and Disclosure of Interests
- 78 Directors, Supervisors, Senior Management and Employees
- 93 Corporate Governance Report
- 108 Environmental and Social Responsibility
- 120 Important Matters
- 127 Risk Management and Internal Control

Financial Report

Financial Statements Prepared under International Financial Reporting Standards

- 131 Independent Auditor's Report
- 135 Consolidated Income Statement
- 136 Consolidated Statement of Comprehensive Income
- 137 Consolidated Statement of Financial Position
- 139 Consolidated Statement of Changes in Equity
- 140 Consolidated Cash Flow Statement
- 141 Notes to the Financial Statements
- 240 Supplementary Financial Information
- 244 Five Year Summary



DEFINITIONS

Unless the context otherwise requires, the following terms should have the following meanings in this report:

Company, CSA, China Southern Airlines	China Southern Airlines Company Limited
Group	China Southern Airlines Company Limited and its controlling subsidiaries
CSAH	China Southern Air Holding Company Limited
Xiamen Airlines	Xiamen Airlines Company Limited
Guizhou Airlines	Guizhou Airlines Company Limited
Zhuhai Airlines	Zhuhai Airlines Company Limited
Shantou Airlines	Shantou Airlines Company Limited
Chongqing Airlines	Chongqing Airlines Company Limited
Henan Airlines	China Southern Airlines Henan Airlines Company Limited
Hebei Airlines	Hebei Airlines Company Limited
Jiangxi Airlines	Jiangxi Airlines Company Limited
Finance Company	China Southern Airlines Group Finance Company Limited
CSA Logistics	China Southern Air Logistics Company Limited
Cargo Company	China Southern Airlines Cargo Co., Ltd.
CSA Leasing	China Southern Air Leasing Company Limited
Nan Lung	Nan Lung Holding Limited
SACC	Shenzhen Air Catering Co., Ltd.
SACM	Southern Airlines Culture and Media Co., Ltd.
American Airlines	American Airlines, Inc.
PRC	the People's Republic of China
CSRC	China Securities Regulatory Commission
NDRC	National Development and Reform Commission
SASAC	State-owned Assets Supervision and Administration Commission of the State Council
CAAC	Civil Aviation Administration of China
ΙΑΤΑ	International Air Transport Association
Daxing Airport	Beijing Daxing International Airport

About Us Operating Corporate Financial Results Governance Report

SSE	Shanghai Stock Exchange
Stock Exchange	The Stock Exchange of Hong Kong Limited
Articles of Association	Articles of Association of China Southern Airlines Company Limited
Listing Rules	The Rules Governing the Listing of Securities on The Stock Exchange of Hong Kong Limited
Model Code	The Model Code for Securities Transactions by Directors of Listed Issuers as set out in Appendix C3 to the Rules Governing the Listing of Securities on The Stock Exchange of Hong Kong Limited
Corporate Governance Code	Corporate Governance Code as set out in Part 2 of Appendix C1 to the Rules Governing the Listing of Securities on The Stock Exchange of Hong Kong Limited
SFO	Securities and Futures Ordinance (Chapter 571 of the Laws of Hong Kong)
Available Seat Kilometres or "ASK"	the number of seats made available for sale multiplied by the kilometres flown
Available Tonne Kilometres or "ATK"	the tonnes of capacity available for the transportation multiplied by the kilometres flown
Available Tonne Kilometres – passenger	the tonnes of capacity available for passenger multiplied by the kilometres flown
Available Tonne Kilometres – cargo	the tonnes of capacity available for cargo and mails multiplied by the kilometres flown
Revenue Passenger Kilometres or "RPK"	i.e. passenger traffic volume, the number of passengers carried multiplied by the kilometres flown
Revenue Tonne Kilometres or "RTK"	i.e. total traffic volume, the load (passenger and cargo) in tonnes multiplied by the kilometres flown
Revenue Tonne Kilometres – cargo or "RFTK"	i.e. cargo and mail traffic volume, the load for cargo and mail in tonnes multiplied by the kilometres flown
Revenue Tonne Kilometres – passenger	the load for passenger in tonnes multiplied by the kilometres flown
Aircraft Utilisation Rate	Flight hours that aircraft can serve during specified time
Passenger Load Factor	RPK expressed as a percentage of ASK
Overall Load Factor	RTK expressed as a percentage of ATK
Yield per RPK	revenue from passenger operations divided by RPK
Yield per RTK	revenue divided by RTK
Yield per RFTK	revenue from cargo and mail operations divided by RFTK

CORPORATE PROFILE



The Group is the biggest airline in China with the most developed route network and the largest annual passenger traffic.

The Group is the airline with the most developed route network, and the largest passenger traffic in China. By the end of the reporting period, China Southern Airlines operated a fleet of 908 passenger and cargo transport aircraft including Boeing 787, 777 and 737 series, Airbus 350, 330 and 320 series, and COMAC ARJ21, formed a developed route network covering China, and the rest of Asia, and effectively connecting Europe, America, Australia and Africa, and had 20 branches, 7 controlling civil aviation subsidiaries, 5 bases, 21 domestic offices and 52 overseas offices across the world. In January 2024, the Company was awarded the "Three-Star Diamond Award for Flight Safety", the top award for flight safety from the CAAC.

In recent years, by focusing on the construction of route network structure with hubs as the core, strategic markets as the key and market development as support, the Company has striven to build two comprehensive international hubs in Guangzhou and Beijing, and a network-based airline has taken shape gradually. In 2023, the Company continued to further invest in the Guangdong-Hong Kong-Macao Greater Bay Area. At the same time, the Company was dedicated to improving the quality of the Beijing hub, and has become the largest main base airline in Beijing Daxing Airport. CSA has formed a new development layout with "Guangzhou Hub in the south and Beijing Hub in the north".

-

About Us

·····•

Operating Corporate Results Governance

.

Financial Report

005

Annual Report 2023

CORPORATE INFORMATION

Chinese Name:	中國南方航空股份有限公司
Chinese Short Name:	南方航空
English Name:	China Southern Airlines Company Limited
English Short Name:	CSN
Legal Representative:	Ma Xu Lun
Registered Address:	Unit 301, 3/F, Office Tower Guanhao Science Park Phase I, 12 Yuyan Street, Huangpu District, Guangzhou, Guangdong Province, PRC
Address:	China Southern Air Building, 68 Qixin Road, Baiyun District, Guangzhou, Guangdong Province, PRC
Place of Business in Hong Kong:	Unit B1, 9th Floor, United Centre, 95 Queensway, Hong Kong
Website of the Company:	www.csair.com
Telephone:	+86-20-86112480
Fax:	+86-20-86659040
E-mail:	ir@csair.com
Sina Weibo:	http://weibo.com/csair
Service Hotline	+86 95539
Mobile APP:	China Southern Airlines
WeChat Mini Program	China Southern Airlines
WeChat Official Account:	China Southern Airlines
WeChat QR Code:	
WeChat ID:	CS95539

Place of Listing of A Shares:

SSE

CORPORATE INFORMATION

Short Name of A Shares:	南方航空
Stock Code of A Shares:	600029
A Share Registrar:	China Securities Depository and Clearing Corporation Limited Shanghai Branch 188 South Yanggao Road, Pudong New Area, Shanghai
Place of Listing of H Shares:	The Stock Exchange
Short Name of H Shares:	CHINA SOUTH AIR
Stock Code of H Shares:	01055
H Share Registrar:	Computershare Hong Kong Investor Services Limited 17M Floor, Hopewell Centre, 183 Queen's Road East, Hong Kong
Domestic Legal Adviser:	Beijing Dentons Law Offices, LLP (Guangzhou)
Overseas Legal Adviser:	Jingtian & Gongcheng LLP
Domestic Auditors:	KPMG Huazhen LLP
Overseas Auditors:	KPMG (Registered PIE Auditor under the Accounting and Financial Reporting Council Ordinance)
Controlling Shareholder:	China Southern Air Holding Company Limited
Principal Bankers:	China Development Bank The Export-Import Bank of China Industrial and Commercial Bank of China China Construction Bank Agricultural Bank of China
Designated Website for Information Disclosure (H Shares):	www.hkexnews.hk
Place Where Annual Report is Made Available for Inspection:	The Board Office of China Southern Airlines Company Limited of China Southern Air Building, 68 Qixin Road, Baiyun District, Guangzhou, Guangdong Province, PRC

About Us Operating Corporate Financial Results Governance Report

As at 27 March 2024	Directors	Supervisors
	Ma Xu Lun	Ren Ji Dong
	Han Wen Sheng	Lin Xiao Chun
	Luo Lai Jun	Yang Bin
	Pansy Catilina Chiu King Ho	
	Gu Hui Zhong	
	Guo Wei	
	Cai Hong Ping	
Secretary to the Board:	Chen Wei Hua	
Joint Company Secretaries:	Chen Wei Hua	
	Liu Wei	
• ··· · •		
Securities Affairs Representative:	Xu Yang	
Authorized Depresentatives under the Listing Dules.		
Authorised Representatives under the Listing Rules:	Ma Xu Lun	
	Chen Wei Hua	

PRINCIPAL ACCOUNTING INFORMATION AND FINANCIAL INDICATORS

I. PRINCIPAL ACCOUNTING INFORMATION AND FINANCIAL INDICATORS OF THE GROUP AS AT THE END OF THE REPORTING PERIOD

(I) Principal Accounting Information

		Unit: RMB millior
2023	2022	Increase/ (decrease) %
159,929	87,059	83.70
(4,140)	(32,699)	(87.34)
		159,929 87,059

	As of 31 December		
	2023	2022	Increase/ (decrease) %
Equity attributable to equity shareholders of the Company Total assets	37,071 309,596	41,275 312,246	(10.19) (0.85)

(II) Principal Financial Indicators

	2023	2022 lr	ncrease/(decrease) %
Basic loss per share (RMB/share)	(0.23)	(1.90)	(87.89)
Diluted loss per share (RMB/share)	(0.23)	(1.90)	(87.89)



II. SUMMARY OF OPERATING DATA

		For the year ended 31 December	
	2023	2022	%
Traffic			
Revenue passenger kilometres (RPK) (million)			
Domestic	207,816.73	96,986.98	114.27
Hong Kong, Macau and Taiwan	1,809.23	175.05	933.54
International	37,321.27	4,916.03	659.17
Total:	246,947.23	102,078.06	141.92
Revenue tonne kilometres (RTK) (million)			
Domestic	19,654.63	9,593.44	104.88
Hong Kong, Macau and Taiwan	183.60	22.86	703.14
International	9,952.88	6,767.36	47.07
Total:	29,791.11	16,383.66	81.83
RTK – passenger (million)			
Domestic	18,229.18	8,546.25	113.30
Hong Kong, Macau and Taiwan	157.48	15.50	916.05
International	3,277.65	435.37	652.85
Total:	21,664.31	8,997.12	140.79
RTK – cargo (million)			
Domestic	1,425.45	1,047.19	36.12
Hong Kong, Macau and Taiwan	26.12	7.36	254.83
International	6,675.24	6,331.99	5.42
Total:	8,126.80	7,386.54	10.02

PRINCIPAL ACCOUNTING INFORMATION AND FINANCIAL INDICATORS

	For the year end	For the year ended 31 December	
	2023	2022	%
Passengers carried (thousand)			
Domestic	131,571.96	61,666.94	113.36
Hong Kong, Macau and Taiwan	1,535.76	157.23	876.75
International	9,093.37	812.95	1,018.57
Total:	142,201.09	62,637.12	127.02
Cargo and mail carried (thousand tonnes)			
Domestic	840.80	633.62	32.70
Hong Kong, Macau and Taiwan	23.03	6.87	235.38
International	721.09	686.17	5.09
Total:	1,584.92	1,326.66	19.47
Capacity			
Available seat kilometres (ASK) (million)			
Domestic	266,515.67	145,654.49	82.98
Hong Kong, Macau and Taiwan	2,441.55	410.36	494.97
International	47,260.23	7,775.72	507.79
Total:	316,217.46	153,840.57	105.55
Available tonne kilometres (ATK) (million)			
Domestic	30,348.36	16,139.85	88.03
Hong Kong, Macau and Taiwan	316.95	55.49	471.21
International	14,233.28	10,026.28	41.96
Total:	44,898.59	26,221.62	71.23

	For the year end	For the year ended 31 December	
	2023	2022	%
Available tonne kilometres (ATK) – passenger (million)			
Domestic	23,986.41	13,108.90	82.98
Hong Kong, Macau and Taiwan	219.74	36.93	494.97
International	4,253.42	699.81	507.79
Total:	28,459.57	13,845.65	105.55
Available tonne kilometres (ATK) – cargo (million)			
Domestic	6,361.95	3,030.95	109.90
Hong Kong, Macau and Taiwan	97.21	18.55	423.90
International	9,979.86	9,326.47	7.01
Total:	16,439.02	12,375.97	32.83
	For the year ended 31 December		Increase/(decrease)
	2023	2022	percentage point
Load Factor			
Passenger load factor (RPK/ASK) (%)			
Domestic	77.98	66.59	11.39
Hong Kong, Macau and Taiwan	74.10	42.66	31.44
International	78.97	63.22	15.75
Average:	78.09	66.35	11.74
Overall load factor (RTK/ATK) (%)			
Domestic	64.76	59.44	5.32
Hong Kong, Macau and Taiwan	57.93	41.20	16.73
International	69.93	67.50	2.43
Average:	66.35	62.48	3.87

PRINCIPAL ACCOUNTING INFORMATION AND FINANCIAL INDICATORS

	For the year ended 31 December		Increase/(decrease)	
	2023	2022	%	
Yield				
Yield per RPK (RMB)				
Domestic	0.54	0.51	5.88	
Hong Kong, Macau and Taiwan	0.89	2.66	(66.54)	
International	0.58	2.00	(71.00	
Average:	0.55	0.59	(6.78	
Yield per RFTK (RMB)				
Domestic	1.05	1.31	(19.85	
Hong Kong, Macau and Taiwan	6.31	11.96	(47.24	
International	2.04	3.07	(33.55	
Average:	1.88	2.83	(33.57	
Yield per RTK (RMB)				
Domestic	5.82	5.33	9.19	
Hong Kong, Macau and Taiwan	9.66	24.23	(60.13	
International	3.54	4.32	(18.06	
Average:	5.08	4.94	2.83	
Cost				
Main business cost per ATK (RMB)	3.20	3.93	(18.58	
Flight Volume				
Kilometres flown (million)	1,772.78	994.39	78.28	
Hours flown (thousand)				
Domestic	2,465.30	1,373.92	79.44	
Hong Kong, Macau and Taiwan	20.52	3.17	547.93	
International	356.29	179.62	98.36	
Total:	2,842.11	1,556.70	82.57	
Number of flights (thousand)				
Domestic	1,000.31	578.26	72.99	
Hong Kong, Macau and Taiwan	10.42	1.84	466.81	
International	65.22	21.44	204.26	
Total:	1,075.95	601.54	78.87	

Note:

Operating data is rounded to two decimal places. Discrepancies between the column sum and the total sum or between the increase/ decrease and the total sum are due to rounding of percentage numbers.



III. SUMMARY OF FLEET DATA

As at 31 December 2023, the scale and structure of fleet and the delivery and disposal of aircraft of the Group were as follows:

		Unit: ı	Unit: number of aircraf			
Aircraft Models	Number of aircraft purchased	Number of aircraft under finance lease	Number of aircraft under operating lease	Delivery during the reporting period	Disposal during the reporting period	Total number of aircraft at the end of the reporting period
Passenger Aircraft						
A380 Series	0	0	0	0	2	0
A350 Series	6	14	0	4	0	20
A330 Series	8	21	7	0	4	36
A320 Series	147	74	139	22	6	360
B787 Series	6	23	10	0	0	39
B777 Series	1	14	0	0	0	15
B737 Series	137	60	189	0	11	386
EMB190	6	0	0	0	0	6
ARJ21	6	23	0	9	0	29
Freighter						
B777 Series	10	7	0	2	0	17
Total	327	236	345	37	23	908

Note:

As at 31 December 2023, the aggregate net book value of the aircraft and engines of the Group was RMB187,995 million.



Love It Share It

CHINA .



HIGHLIGHTS OF THE YEAR



JANUARY

China Southern Airlines CZ312 from Toronto to Guangzhou successfully landed at Guangzhou Baiyun International Airport, marking the first international flight landing after the implementation of the new entry policy of China. China Southern Airlines' Beijing Daxing-Istanbul route was officially launched, being not only the first international long-haul route launched by China Southern Airlines at Beijing Daxing Hub, but also the first intercontinental route launched by a domestic airline at Beijing Daxing Airport. In recent years, China Southern Airlines has been continuously building a high-quality Beijing Daxing aviation hub, and continuously expanding its international route network covered by Beijing Daxing hub.

FEBRUARY

Ο



AUGUST

A domestically-produced ARJ21 aircraft with the registration number B-91AG was officially put into operation, marking China Southern Airlines' fleet reaching 900 aircraft. "Rural Revitalisation in Hotan, Xinjiang" themed aircraft of China Southern Airlines completed its first flight. The Company fulfilled its corporate social responsibilities by deepening the unique aviation assistance model and practically promoting the implementation of its paired-up assistance projects in Xinjiang.



SEPTEMBER

During the summer season, China Southern Airlines carried more than 26 million passengers, with passenger traffic exceeding the level in the same period of 2019.



OCTOBER

China Southern Airlines participated in the first "CATA Aviation Conference" organised by the China Air Transport Association, where the Company showcased its achievements in scientific and technological innovation, safety management, and green development.

About Us

Operating

Results

Corporate Financial Governance Report





MARCH

Ο

China Southern Airlines held the brand launch event of "China Southern Air Shuttle". The Company launched its upgraded new service brand, "China Southern Air Shuttle", aiming to create a new travel experience of "Free Flying, Happy Journey" for its customers.







JUNE -

The Company and New Zealand government jointly announced the resumption of Guangzhou-Christchurch direct flights. In the future, China Southern Airlines will increase its capacity input to build an "air bridge" for business and cultural exchanges between China and New Zealand. China Southern Airlines launched the first domestic premium reception for baggage service at Guangzhou Baiyun International Airport, which provides services such as passenger enquiries, baggage enquiries, and abnormal baggage handling, providing passengers with more attentive and refined services.

MAY



O NOVEMBER =

Ο

China Southern Airlines was awarded the "Best Practice Case of Board of Directors of Listed Company". The awards for board of directors received by the Company for these years in a row indicate that the governance and development of board of directors of China Southern Airlines are among the best of listed companies in China.



DECEMBER

Love It Share It

RILASSIGNE STATUS CARE STATUS

REEM DESIGNES

绿色发展 >>>

中

玉

0

南

中国南方航空

万



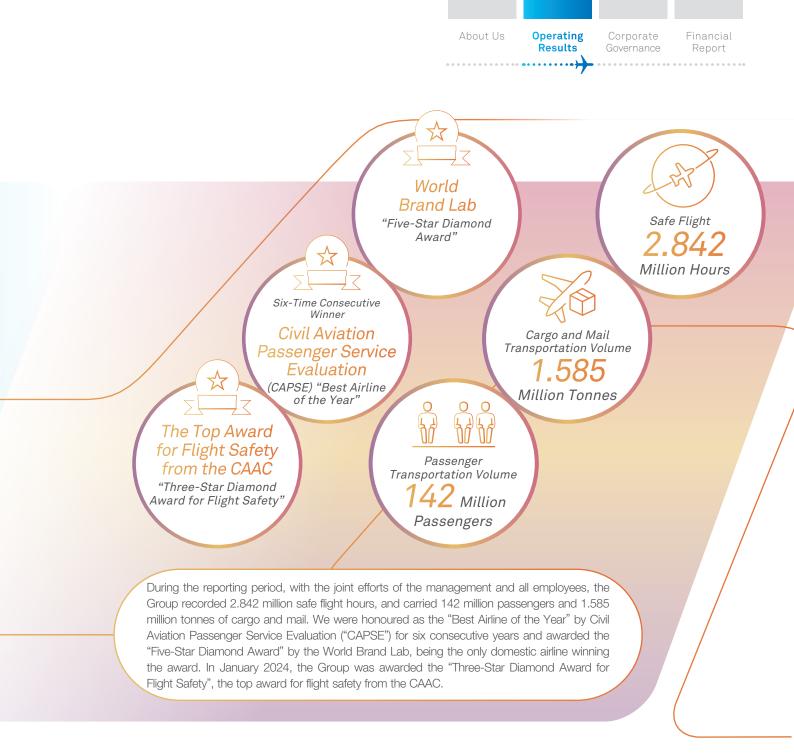


I. BUSINESS REVIEW

(I) Discussion and Analysis of Operations

In 2023, the global economic growth was still slow due to factors such as tightening monetary policies and sluggish trade. The World Economic Outlook report published by the International Monetary Fund shows that the global economic growth in 2023 is 3.1%. China adhered to the general tone of seeking progress while maintaining stability and achieved sound economic recovery. The GDP of China for the year reached RMB126 trillion, representing a year-on-year increase of 5.2%.





In 2023, despite the complex environment and severe challenges, China's civil aviation industry witnessed orderly resumption of transportation and production. The Total Transport Turnover, Passenger Volume, and Cargo and Mail Volume for the whole year were 118.83 billion tonne-kilometres, 620 million passengers and 7.354 million tonnes, respectively, representing a year-on-year increase of 98.3%, 146.1% and 21% and back to 91.9%, 93.9% and 97.6% of 2019 levels, respectively. The Group coordinated safety production and operation and actively promoted the implementation of reform and development strategies.

1. Safety Management

During the reporting period, the Group gave top priority to aviation safety and developed sustainable and high-quality safety with continuous improvement in safety and quality. We implemented the outlook on overall national security, coordinated development and security in a scientific manner, deepened the construction of seven safety systems and consolidated the responsibility system on safety production among all employees. We established and implemented the mechanism on significant safety decisions and plans and improved the mechanism on special studies on regular safety production. We refined the responsibility system, specified the safety responsibilities of all business management functions and developed a unified regulatory mechanism on regional and local safety. We carried out special investigation and remediation of significant hidden safety hazards and implemented classification-based management for the skill recovery of professionals. During the reporting period, the Group achieved 2.842 million hours of safe flight with a leading position in the industry in terms of safety.



2. Operation management

During the reporting period, the Group focused on enhancing the core market competitiveness to facilitate quality and efficiency improvement in operation. We improved the operation of Guangzhou and Beijing as core hubs, implemented the strategy of maximising marginal contribution of flights and actively facilitated the increase and resumption of international flights. We vigorously promoted the establishment of the customer management system, continuously improved online and offline reach scenarios of passengers with digital and ecosystem-based concepts and prepared tailored aviation product portfolios to build an open and comprehensive aviation platform. We seized the new normal of the freight market, implemented the new development concept and planed and invested in the construction of freight hubs to achieve the linkage of domestic aviation and ground networks. We expanded the transportation of live animals, high-end precision instruments and other goods with high value. During the reporting period, the Company's group customers and frequent flyers reached 29,000 and 99.06 million, respectively. The Cargo and Mail Volume recorded a year-on-year increase of 19.47%.

3. Operation Service

During the reporting period, the Group steadily improved its operation quality with continuous improvement in brand image. We focused on improving flight punctuality and frontal bay rate of flights at contact berths, established working mechanisms on operation under extreme weather and guarantee of shuttle operation and constantly reduced the transit time at hubs with the focus on improving the travelling convenience and sense of fulfilment of passengers. We refined the service quality management system, optimised the entire-chain business process and structure of services, developed the global service support centre and introduced "kapok" and "cloud" featured air services. We deepened the brand management strategy and built the Guangzhou-Beijing core hub brand, the "affinity and refinement" service brand and the "Green Flight" responsibility brand. During the reporting period, the Company was awarded the "Five-Star Diamond Award" by the World Brand Lab and has been honoured as the "Best Airline of the Year" by CAPSE for six consecutive years.





4. Implementation of Strategies

During the reporting period, the Group actively served national strategies and solidly promoted high-quality development. We continued to build Beijing hub with high quality, fully seized opportunities in the accelerated recovery of the industry and continuously carried out the planning of domestic and overseas networks. We continued to focus on the Guangdong-Hong Kong-Macao Greater Bay Area, sped up in restoring the network of domestic and overseas airlines at Guangzhou hub and coordinated policies on integrated sales channels in the Guangdong-Hong Kong-Macao Greater Bay Area. We preliminarily set up the operation model of ecosystem-based platforms, continuously perfected the establishment of supply chains, constantly implemented fine management of the fleet and improved resources allocation and operational efficiency. We steadily advanced the digital transformation, developed the new-generation IT architecture of "cloud platform & dual middle-platform" and facilitated the system construction on the IT R&D ecology, achieving automatic flight dispatching. During the reporting period, the proportion of the Group's transits at Daxing Airport increased to 11.8% while domestic market share in Guangzhou, Shenzhen, Zhuhai and Huizhou reached 37%. The Company was awarded the Silver Prize in Benchmark Competition at the "Blooming Cup" 5G Application Contest by the Ministry of Industry and Information Technology.

5. Reform and Development

During the reporting period, the Group further fulfilled reform tasks and continuously consolidated the development foundation. We improved the modern corporate governance systems of state-owned enterprises with Chinese characteristics, focused on enhancing the standard operation of the board of directors, implemented the powers and functions of the board of directors of subsidiaries based on different levels and categories and perfected rules on authorisation and delegation of power. We promoted the downward penetration of the tenure system and contractual management and deepened the linkage mechanism of salary and performance. We established and improved the system and mechanism of scientific and technological innovation and boosted efforts in achieving breakthroughs in significant aviation-related technological innovation with focus on digital technology, advanced manufacturing, green and low-carbon and other sectors. We revised the overarching approach for high-quality development, resolved title defects of assets and optimised the manual management platform and the compliance risk management system. During the reporting period, the Group obtained 115 new state-authorised patents, established 24 business platforms, and developed 1,249 sharing capabilities. The Company was awarded the "Best Practice of the Board of Directors" by the China Association for Public Companies.

6. Social Responsibility

During the reporting period, the Group proactively fulfilled its social responsibilities and boosted assistance efforts in industrial revitalisation. We systematically advanced work on "carbon peak and carbon neutrality", introduced high-efficiency and energysaving aircraft, carried out aircraft weight reduction programs, continuously promoted the "petroleum-to-electricity" transformation for ground vehicles, and adopted refined jet fuel management and other measures on energy saving and emission reduction. We completed the platform of "Employees' Voices" and put it into use, carried out pilot programs on improving employees' life quality and organised activities to improve crew health through sports. We boosted efforts in industrial, talent, cultural, ecological and organisational revitalisation in rural areas, innovated assistance measures and deepened the characteristic assistance model of CSA. During the reporting period, the fuel consumption per tonne-kilometre of the Company was reduced to 2.732 tonnes/10,000-tonne-kilometres.







(II) Industrial Position of the Company

A CON

1. Information of Development of International and Domestic Aviation Industry

(1) Development of International Aviation Industry

Global air travel demand constantly recovered in 2023. According to IATA, in 2023, the global air passenger traffic in terms of RPK increased by 36.9% year on year, back to 94.1% of the level in 2019. In particular, the international air passenger transport increased by 41.6% year on year, nearing 90% of the level in 2019; the domestic air passenger transport increased by 30.4% year on year, surpassing the level in 2019. In terms of market, the performance in the Asia-Pacific, North American and European markets was

Han Wen Sheng Vice chairman and president

outstanding. Due to the rapid recovery of China's domestic market, the international passenger transport of airlines in the Asia-Pacific region increased by 126.1% year on year, becoming the main driver for the growth of the global air passenger transport business.

Cargo transport demand was recovering to its normal level. According to IATA, the global air cargo demand was 58 million tonnes in 2023, representing a decrease of 3.6% as compared to 2019. In the second half of 2023, the global air cargo demand recovered steadily, with the performance being particularly strong in the fourth quarter, and the air cargo demand for the whole year was substantially at the same level as 2022.

With the gradual recovery of the air transport capacity, the total revenue of global airlines was estimated to reach USD896 billion in 2023, representing a year-on-year increase of 21.7% and reaching 107% of the level in 2019. The total net profit was USD23.3 billion and airlines across different regions saw significant improvement in their financial position.

(2) Development of China Aviation Industry

According to the data released by CAAC:

In 2023, China's total civil aviation industry achieved a total traffic volume of 118.83 billion tonne-kilometres, a passenger traffic volume of 620 million and a cargo and mail throughput of 7.354 million tonnes, representing a year-on-year increase of 98.3%, 146.1% and 21%, respectively. In 2023, China's civil aviation invested more than RMB115 billion in fixed assets, exceeding RMB100 billion for four consecutive years; the total number of transportation airports reached 259, with a total capacity of 1.56 billion passengers. The Provisional Regulations on the Administration of the Flight of Unmanned Aircraft were promulgated and put into effect; the Beijing Convention and the Beijing Protocol were ratified and entered into force. The C919 aircraft was formally put into commercial operation; the BeiDou system formally joined the standards of the International Civil Aviation Organisation (ICAO).





About Us

Operating

Corporate

Financial

2. Features of Aviation Industry

(1) The development level of civil aviation industry is an important display of the comprehensive national strength

The development of the civil aviation industry provides vast room for the technological innovation of related fields. Especially, the upstream aviation manufacturing industry may drive the development and innovation of material, metallurgy, chemical, mechanical manufacturing, special processing, electronics, information and many other industries. It is a strategic industry and forerunner high-tech industry for a country's economic development and an important symbol of a country's modernisation, industrialisation, science and technology, and comprehensive national strength.

(2) Civil aviation industry is featured with commonality

Civil aviation industry plays a role that other transport methods cannot replace in promotion of international communication, providing service for public travel, emergency rescue and disaster relief, and many other social and public services. Aviation passenger transport is the basis for the development of the tourism industry and a safeguard for international political, economic and cultural communications. Aviation transport is routinely used for international transpoceanic passenger transport. Aviation cargo transport is a must for the development of trade, logistics, high-tech and many other industries and the basis for the development of courier and postal industry.

(3) Civil aviation industry is featured with "five high and one low"

The civil aviation industry is featured with "five high and one low", being high risk, high technology, high investment, high volatility, high demand and low profitability. Specifically, the risk sources are very complex and diverse, and there are many uncontrollable factors, and the air transport is affected by political and economic situations, natural disasters and pandemic. The civil aviation industry is featured with high degree of technology content, long industry chains and advanced technology-integration. The investments in fixed assets are high, especially, the cost of introducing aircraft, operation cost, and maintenance cost. The demand for air transportation is either induced demand or derived demand, which fluctuates with the fluctuations of the economic cycle. The public have a high level of concern and demand for the safe operation of civil aviation. The average annual return on net assets of global air transportation industry is less than 2% over the past 40 years, which is much lower than the average rate of return on social capital.

3. Industrial Position

The Group is the biggest airline in China with the most extensive route network and the largest annual passenger traffic. As at the end of reporting period, the Group has operated a fleet of 908 passenger and cargo transport aircraft including Boeing 787, 777, 737 series, Airbus 350, 330, 320 series, etc. The Group has the densest network by forming a developed route network covering China, and the rest of Asia, and effectively connecting Europe, America, Australia and Africa. The Group has 20 branches, 7 controlling aviation subsidiaries, 5 bases, 21 domestic offices and 52 overseas offices. In January 2024, the Company was awarded the "Three-Star Diamond Award for Flight Safety", the top award for flight safety from the CAAC.

In recent years, by focusing on the construction of route network structure with hubs as the core, strategic markets as the key and market development as support, the Company has striven to build two comprehensive international hubs in Guangzhou and Beijing, and a network-based airline has taken shape gradually. In 2023, the Company continued to further invest in the Guangdong-Hong Kong-Macao Greater Bay Area. At the same time, the Company was dedicated to improving the quality of the Beijing hub, and has become the largest main base airline in Beijing Daxing Airport. CSA has formed a new development layout with "Guangzhou Hub in the south and Beijing Hub in the north".

(III) The Business of the Company


(I) Principal Business

The scope of business of the Company covers: provision of scheduled and non-scheduled domestic, regional and international air transportation services for passengers, cargo, mail and luggage; provision of aircraft repair and maintenance services; acting as agent for other domestic and international airlines; provision of air catering services (operated by branch office only); provision of airline ground services; civil aircraft training (operated by branch office with proper licence); asset leasing; project management and technical consultancy; sales of aviation equipment; travel agency business services; merchandise retail and wholesale; health and medical examination services; Internet sales (except for sale of commodities subject to licensing); insurance and insurance agency business; domestic trade agents; professional design services; Type 1 value-added telecommunication services; Type 2 value-added telecommunication services; advertisement preparation; advertisement publication; advertisement design and agency; Internet data service; Internet information service; information system integration service; IoT technical services; social and economic consulting services; information technology consulting services; information consulting services (except information consulting services subject to licensing). (For all projects subject to approval in accordance with laws, the business activities can only be carried out after obtaining approval from relevant authorities in accordance with the laws.)

(II) Operating Model

With building a world-class enterprise as the goal, the Company has determined the overarching approach for quality development featuring "adhering to five concepts of development, implementing five strategies, promoting six campaigns and achieving six transformations", and the development vision of "14th Five-Year Plan", which closely focuses on the "building a world-class air transportation enterprise with global competitiveness". It is clear that by 2025, a synergistic development pattern will be initially established with the main industry of air transportation as the core and the supporting industries as the backbone. The Company has developed an implementation plan for accelerating the construction of a world-class enterprise, launched a special operation entitles "mending shortcomings, improving quality and creating a First-class enterprise", and clarified the objectives and measures for building a world-class enterprise.

The Company adheres to the "five development" concepts of safety, high quality, innovation, cooperation and sharing; focuses on the "five strategies" in relation to hub network, ecosystem, innovation-driven, lean management and control, and brand management; carries out "six campaigns" on launching a special operation entitles "mending shortcomings, improving quality and creating a First-class enterprise", accelerating the construction of Beijing Daxing Hub, implementing reforms to deepen and enhance the action, pushing forward the digital transformation with all-out efforts, pushing forward the adjustment and optimisation of the five major structures, and comprehensively creating services that are "optimised in five aspects"; and strives for "six transformations" from speed-oriented to quality-oriented, from comprehensive market expansion to exploring key areas, from a relatively single industry to high relevance and diversified industries, from planning management and control to market operation, from the traditional business model to digitalisation and ecological circle, and from extensive management to refined management.



(IV) Analysis on the Core Competitiveness

The Company's five core competitive strengths have begun to take shape, including its powerful and well-rounded scale and network advantages, its network development pattern with Guangzhou-Beijing as its dual core hubs, its resource synergy capabilities combined with integrated operation and matrix management, its influential, high quality brand service and comprehensive leading information technology standards.

- 1. Powerful and well-rounded scale and network advantages. The Group had a fleet size of over 900 transport aircraft and advanced fleet performance. The Group has the densest network by forming a developed route network covering China, and the rest of Asia, and effectively connecting Europe, America, Australia and Africa. With the largest volume of passenger traffic and the most frequent flyer scale, the Company is the first airline in China with its amount of passenger traffic exceeding 100 million. At present, the Company has 20 branches in Xinjiang, Beijing, Shenzhen, northern cities of China and other cities and 7 controlling aviation subsidiaries, including Xiamen Airlines. Establishment of branches and subsidiaries could better coordinate resources including local market, airports, large customers, channels and media, and supply transiting customers to the hubs. Meanwhile, the Company has set up 5 regional bases, 21 domestic offices and 52 overseas offices in all continents. The Company has formed a comprehensive sales network with branches, holding subsidiaries, regional marketing centres and offices.
- 2. Constantly enhanced the network strategy with Guangzhou and Beijing as core hubs. By focusing on the construction of developed route wide and accessible network with hubs as the core, strategic markets as the key and market development as support, CSA has provided sustainable, safe and fast travel options for your freight and passenger customers, and has striven to build two comprehensive international hubs in Guangzhou and Beijing to achieve two-wheel drive, thereby establishing a new profit model and development mode, and gradually develop a network-based airline. CSA deeply cultivated in the Guangdong-Hong Kong-Macao Greater Bay Area, endeavored to build the Guangzhou hub into a model of an international aviation hub co-constructed with provinces and cities. Presently, CSA has expedited the restoration of the domestic and international route network of the Guangzhou Hub, making positive contribution to the construction of a world-class city cluster and international technology innovation centre for Guangdong-Hong Kong-Macao Greater Bay Area and the construction of "Belt and Road Initiative". At the same time, CSA insisted to build Beijing hub with high quality. As the largest main base company of Beijing Daxing Airport, CSA fully grasped the new opportunities for development during the period of accelerated recovery of the industry, the Company's efforts to accelerate the construction of the Daxing hub, continued to do a good job in the domestic and international network planning and layout, and forming the "four in, four out" flight wave as soon as possible.

- 3. Constantly improved control and resources interoperability of integrated operation. With its scale of having multiple bases, hubs, models and fleet, the Company has formed an initial control pattern of "headquarters for overall management, branches and subsidiaries, regional marketing centre, offices for execution, matrix unit for construction", enabled more concentrated core resource, powerful coordinated command and timely dynamic responses, so as to enhance efficiency of resources distribution. CSA has strengthened the platform construction and consolidated the support system through a sound management mechanism, and basically formed an integrated operation management framework of "centralised management and control, efficient decision-making, smooth communication, and coordinated system", which has significantly improved flight operation efficiency. CSA continued to formulate the strategy to improve flight regularity from the customer's perspective and optimise the flight capacity adjustment process. CSA continued to deepen its marketing reforms, strengthened capacity matching with the market, and enhanced marketing service quality management and control layout.
- 4. Striving for the world's first-class brand service. CSA has always taken high-quality safety, products, services, technology, operations, etc. as an important support for the brand, to create the "Guangzhou-Beijing" core hub brand, "affinity and refinement" service brand, "green flight" responsibility brand, and continuously improved service quality, committed to building an international first-class service brand. Its brand influence has continued to increase at home and abroad. With the goal of providing "humanised, digitalised, refined, personalised and convenient" air travel quality service, CSA realised "people enjoying traveling, goods delivered smoothly". The flight on-time performance rate of the Company has maintained leading position in the industry for eight consecutive years. CSA comprehensively performed political and social responsibilities including revitalising rural areas and energy conservation and emission reduction, which strongly demonstrated the positive images of "Sunshine CSA" and "responsible state-owned enterprise". In 2023, CSA was awarded the "Five-Star Diamond Award for Airline Company" by the World Brand Lab.
- 5. All-rounded leading position of information system. CSA has always adhered to innovative development, with the main focus on promoting the deep integration of digital technology and production and operation. It focuses on the digital construction of five major business areas, namely, core business, industrial sectors, management functions, frontline collaboration, and business decision-making, and constructs a new model of digital operation and management with ubiquitous perception, precise insight, intelligent collaboration, and agile response. Based on the new-generation IT architecture of "cloud platform & dual middle-platform", CSA continued to optimise its information systems in the areas of passenger marketing, operation control, ground services, aviation safety, cargo transport, corporate management and public platforms, which greatly improved operational efficiency, safety quality and service standards. The digitalisation construction focusing on digitalised customer, digitalised employee, digitalised process and digitalised company proceeded steadily. CSA comprehensively promoted the implementation of the "ecosphere strategy", preliminarily set up the operation model of ecosystem-based platforms, and continuously perfected the establishment of supply chains. CSA provided fast travel and ecosystem-based products tailored to the needs of passengers and cargo customers, and continued to build China Southern e-Travel, realising the full coverage of the "a hassle-free journey with one mobile device" function, and leading the industry in key indicators such as the number of social media fans, cumulative downloads and monthly active users.

(V) Safety Assurance Input

During the reporting period, the Group firmly implemented the important statements of President Xi Jinping on work safety and his important instructions on civil aviation safety, and focused on cultivating and practicing the core values of "life first, safety first, performing responsibilities in compliance with rules, and rigorousness and pragmatism". We adhered to the overall strategy of safety management of "focusing on the long-term, focusing on implementation, and preventing risks", deeply promoted the construction of the seven major safety systems, solidly carried out investigation and rectification of hidden hazards, effectively prevented and controlled significant safety risks, and played a greater role in winning a hard battle of "enhancing management, improving capabilities, and preventing risks" to break new ground for safety work.

Firstly, in terms of "enhancing management", the Company established and implemented five mechanisms for major safety decision-making, promoted the coverage of primary responsibilities and job responsibilities lists across all secondary entities. The Company strengthened the construction of key officer teams, selected and equipped the safety management and professional teams at all levels with sufficient and appropriate officers. The Company released standards and review lists for the seven major safety systems, gradually promoted the review and maturity evaluation for the seven systems. The Company carried out special rectification of major safety hazards and improved the integrated on-site supervision mechanism for operations.

Secondly, in terms of "improving capabilities", the Company tracked personnel with slow recovery progress and lacking qualifications, strengthened technical assistance, improved the training responsibility tracing mechanism, and strictly enforced competency standards for critical teams and positions such as flight, maintenance, and operation control. The Company comprehensively implemented EBT on wide-body aircraft, established a safety management capability and quality model, and relevant courses.

Thirdly, in terms of "preventing risks", the Company promoted the integration of the dual prevention mechanism with the Company's safety management system, specifically controlled prominent risks such as engine flameout, the resumption of operation of B737-8, and non-stop construction at airports, and cracked down on "air rage" behaviours according to law. The Company promoted the application of the joint risk prevention and control work mechanism in areas such as security and fire safety, established a mechanism for sharing and promoting advanced safety management practices, advanced the voluntary reporting sharing "community" and mobile App projects, and enhanced the organisational resilience to respond to risks.

II. Financial Performance

Part of the financial information presented in this section below is derived from the Group's audited consolidated financial statements that have been prepared in accordance with IFRS Accounting Standards.

The net loss attributable to equity shareholders of the Company of RMB4,140 million was recorded in 2023 as compared to the net loss attributable to equity shareholders of the Company of RMB32,699 million in 2022. The Group's total operating revenue increased by RMB72,870 million or 83.70% from RMB87,059 million in 2022 to RMB159,929 million in 2023. Passenger load factor increased by 11.74 percentage points from 66.35% in 2022 to 78.09% in 2023. Yield per RPK decreased by 6.78% from RMB0.59 in 2022 to RMB0.55 in 2023. Yield per RTK increased by 2.83% from RMB4.94 in 2022 to RMB5.08 in 2023. Operating expenses increased by RMB43,790 million or 37.99% from RMB115,262 million in 2022 to RMB159,052 million in 2023. Operating profit of RMB5,557 million was recorded in 2023 as compared to operating loss of RMB22,542 million in 2022.

III. Operating Revenue

	2023		2022		
	Operating revenue RMB million	Percentage %	Operating revenue RMB million	Percentage %	Changes in revenue %
Traffic revenue Including: Passenger revenue	151,445 136,170	94.70	80,901 60,017	92.93	87.20 126.89
– Domestic – Hong Kong, Macau and Taiwan – International	112,946 1,608 21,616		49,723 466 9,828		127.15 245.06 119.94
Cargo and mail revenue Other operating revenue Mainly including:	15,275 8,484	5.30	20,884 6,158	7.07	(26.86) 37.77
Commission income Cargo handling income Hotel and tour operation income	3,164 820 750		2,073 1,123 497		52.63 (26.98) 50.91
Ground services income General aviation income	473		282 431		67.73 Not Applicable
Total operating revenue	159,929	100.00	87,059	100.00	83.70
Less: fuel surcharge income	(12,143)		(6,054)		100.58
Total operating revenue excluding fuel surcharge	147,786		81,005		82.44

Substantially all of the Group's operating revenue is attributable to airlines transport operations. Traffic revenue accounted for 92.93% and 94.70% of the total operating revenue in 2022 and 2023, respectively. Passenger revenue and cargo and mail revenue accounted for 89.91% and 10.09%, respectively, of the total traffic revenue in 2023. During the reporting period, the Group's total traffic revenue was RMB151,445 million, representing an increase of RMB70,544 million or 87.20% from prior year, mainly because of the increase in passenger revenue. The other operating revenue of the Group is mainly derived from commission income, cargo handling income, hotel and tour operation income and ground services income.

The increase in operating revenue was primarily due to an increase in passenger revenue by 126.89% from RMB60,017 million in 2022 to RMB136,170 million in 2023. The total number of passengers carried increased by 127.02% to 142.20 million passengers in 2023. RPKs increased by 141.92% from 102,078 million in 2022 to 246,947 million in 2023, mainly due to an increase of traffic volume with recovery of industry.

Domestic passenger revenue, which accounted for 82.94% of the total passenger revenue in 2023, increased by 127.15% from RMB49,723 million in 2022 to RMB112,946 million in 2023. Domestic passenger traffic in RPKs increased by 114.27%, while passenger capacity in ASKs increased by 82.98%, resulting in an increase in passenger load factor by 11.39 percentage points from 66.59% in 2022 to 77.98% in 2023. Yield per RPK increased by 5.88% from RMB0.51 in 2022 to RMB0.54 in 2023.

Hong Kong, Macau and Taiwan passenger revenue, which accounted for 1.18% of total passenger revenue, increased by 245.06% from RMB466 million in 2022 to RMB1,608 million in 2023. For Hong Kong, Macau and Taiwan flights, passenger traffic in RPKs increased by 933.54%, while passenger capacity in ASKs increased by 494.97%, resulting in an increase in passenger load factor by 31.44 percentage points from 42.66% in 2022 to 74.10% in 2023. Passenger yield per RPK decreased from RMB2.66 in 2022 to RMB0.89 in 2023.

International passenger revenue, which accounted for 15.87% of total passenger revenue, increased by 119.94% from RMB9,828 million in 2022 to RMB21,616 million in 2023. For international flights, passenger traffic in RPKs increased by 659.17%, while passenger capacity in ASKs increased by 507.79%, resulting in an increase in passenger load factor by 15.75 percentage points from 63.22% in 2022 to 78.97% in 2023. Passenger yield per RPK decreased from RMB2.00 in 2022 to RMB0.58 in 2023.

Cargo and mail revenue, which accounted for 10.09% of the Group's total traffic revenue and 9.55% of total operating revenue, decreased by 26.86% from RMB20,884 million in 2022 to RMB15,275 million in 2023 mainly due to the decrease of freight unit price.

Other operating revenue increased by 37.77% from RMB6,158 million in 2022 to RMB8,484 million in 2023 mainly due to the increase in commission income, hotel and tour operation income and ground services income.

IV. Operating Expenses

Total operating expenses in 2023 amounted to RMB159,052 million, representing an increase of RMB43,790 million or 37.99% comparing to that of 2022. Total operating expenses as a percentage of total operating revenue decreased from 132.40% in 2022 to 99.45% in 2023.

Operating expenses	2	023	2022		
	RMB million	Percentage (%)	RMB million	Percentage (%)	
Flight operation expenses Mainly including:	76,799	48.29	51,241	44.46	
Jet fuel costs	52,050		32,669		
Aircraft operating lease charges Flight personnel payroll and welfare	1,110 12,428		791 10,602		
Maintenance expenses	14,390	9.05	11,224	9.74	
Aircraft and transportation service expenses	26,487	16.65	17,506	15.19	
Promotion and selling expenses	6,349	3.99	4,355	3.78	
General and administrative expenses	4,150	2.61	3,511	3.05	
Depreciation and amortisation (Reversal of)/provision for impairment losses on property, plant and equipment	27,165	17.08	24,266	21.05	
and right-of-use assets	(123)	(0.08)	449	0.39	
Hotel and tour operation expense	656	0.41	418	0.36	
External air catering service expense	432	0.27	343	0.30	
Financial institution charges	139	0.09	72	0.06	
Cargo handling expense	552	0.35	537	0.46	
Others	2,056	1.29	1,340	1.16	
Total operating expenses	159,052	100.00	115,262	100.00	

Flight operation expenses, which accounted for 48.29% of total operating expenses, increased by 49.88% from RMB51,241 million in 2022 to RMB76,799 million in 2023, mainly due to the increase of jet fuel costs as a result of the increased flight volume.

Maintenance expenses, which accounted for 9.05% of total operating expenses, increased by 28.21% from RMB11,224 million in 2022 to RMB14,390 million in 2023 due to the increase in aircraft utilisation rate with the recovery of the industry.

Aircraft and transportation service expenses, which accounted for 16.65% of total operating expenses, increased by 51.30% from RMB17,506 million in 2022 to RMB26,487 million in 2023. The increase was primarily due to the increase in landing and navigation fee as a result of the increase in the amounts of take-off and landing.

Promotion and selling expenses, which accounted for 3.99% of total operating expenses, increased by 45.79% from RMB4,355 million in 2022 to RMB6,349 million in 2023, mainly due to the increase in sales commissions and computer reservation services expenses as a result of the increased flight volume.

General and administrative expenses, which accounted for 2.61% of the total operating expenses, increased by 18.20% from RMB3,511 million in 2022 to RMB4,150 million in 2023, mainly due to increase in general corporate expenses.

Depreciation and amortisation, which accounted for 17.08% of the total operating expenses, increased by 11.95% from RMB24,266 million in 2022 to RMB27,165 million in 2023 mainly due to the increase in depreciation and amortisation of aircraft and engines as a result of the increased number of aircraft and flight hours, respectively.

Reversal of impairment losses on property, plant and equipment and right-of-use assets of RMB123 million was recorded in 2023. (2022: Provision for impairment losses on property, plant and equipment and right-of-use assets of RMB449 million).

V. Operating Profit

Operating profit of RMB5,557 million was recorded in 2023 (2022: Operating loss of RMB22,542 million). The increase of the operating profit is mainly due to an increase of traffic volume with recovery of industry.

VI. Other Net Income

Other net income decreased by RMB981 million from RMB5,661 million in 2022 to RMB4,680 million in 2023, mainly due to a decrease of government grants received in the year.

VII. Income Tax

Income tax expense decreased by RMB730 million from RMB2,166 million in 2022 to RMB1,436 million in 2023, mainly due to a decreased profit in profit making subsidiaries.

VIII. Liquidity, Financial Resources and Capital Structure

As at 31 December 2023, the Group's current liabilities exceeded its current assets by RMB101,497 million. For the year ended 31 December 2023, the Group recorded a net cash inflow from operating activities of RMB34,107 million, a net cash outflow from investing activities of RMB17,898 million and a net cash outflow from financing activities of RMB26,592 million, which in total resulted in a net decrease in cash and cash equivalents of RMB10,383 million.

The Group is dependent on its ability to maintain adequate cash inflow from operations, its ability to maintain existing external financing, and its ability to obtain new external financing to meet its debt obligations as they fall due and to meet its committed future capital expenditures. The Group's policy is to regularly monitor its liquidity requirements and its compliance with lending covenants, to ensure that it maintains sufficient reserves of cash and adequate committed lines of funding from major financial institutions to meet its liquidity requirements in the short and longer term. As at 31 December 2023, the Group has obtained credit facilities of RMB396,794 million in aggregate granted by several banks and other financial institute, among which approximately RMB266,766 million was unutilised. The Directors of the Company believe that sufficient financing will be available to the Group when and where needed.



The analyses of the Group's total interest-bearing liabilities are as follows:

Composition of interest-bearing liabilities

	31 December 2023 RMB million	31 December 2022 RMB million
Lease liabilities	88,493	94,762
Borrowings	116,216	119,780
Long-term payables	289	531
Fixed rate interest-bearing liabilities	148,417	158,809
Floating rate interest-bearing liabilities	56,581	56,264

Analysis of interest-bearing liabilities by currency

	31 December 2023 RMB million	31 December 2022 RMB million
USD	43,742	41,271
RMB	159,084	171,176
Others	2,172	2,626
Total	204,998	215,073

Maturity analysis of interest-bearing liabilities

	31 December 2023 RMB million	31 December 2022 RMB million
Within 1 year	85,144	107,377
1 year but within 2 years	32,421	31,768
2 years but within 5 years	66,436	53,924
5 years and afterwards	20,997	22,004
Total	204,998	215,073

Interest expense and net exchange loss

Interest expense decreased slightly by RMB78 million from RMB6,006 million in 2022 to RMB5,928 million in 2023.

Net exchange loss decreased by RMB2,932 million from RMB3,619 million in 2022 to RMB687 million in 2023, mainly due to a lower degree of depreciation of Renminbi against the US dollar in 2023.

MANAGEMENT DISCUSSION AND ANALYSIS

The Group's capital structure at the end of the year is as follows:

	31 December 2023 RMB million	31 December 2022 RMB million	Change
Total liabilities Total assets	257,229 309,596	256,887 312,246	0.13% (0.85%) Increased by
Debt ratio	83.09%	82.27%	0.82 percentage point

The Group monitors capital on the basis of debt ratio, which is calculated as total liabilities divided by total assets. The debt ratio as of the end of 2023 remained stable as compared to that as of the end of 2022.

IX. Major Charge on Assets

As at 31 December 2023, no property, plant and equipment of the Group were mortgaged for bank borrowings (31 December 2022: nil).

X. Commitments and Contingencies

Commitments

As at 31 December 2023, the Group had capital commitments (excluding investment commitment) of RMB112,358 million (31 December 2022: RMB106,644 million). Of which, RMB102,883 million was related to the acquisition of aircraft, engines and related flight equipment (31 December 2022: RMB97,329 million) and RMB9,475 million was related to other projects of the Group (31 December 2022: RMB9,315 million).

The Group had investment commitments as follows:

	31 December 2023 RMB million	31 December 2022 RMB million
Authorised and contracted for:		
Share of capital commitments of a joint venture	19	52
Capital contributions for acquisition of interest in an associate	2,431	171
	2,450	223
Authorised but not contracted for:		
Share of capital commitments of a joint venture	46	14
	2,496	237

Contingent liabilities

- (a) The Group leased certain properties and buildings from CSAH which were located in Guangzhou, Wuhan, Haikou, etc. Although such properties and buildings were used by CSAH before being leased to the Group, as known to the Group, such properties and buildings lack adequate documentation evidencing CSAH's rights thereto. Pursuant to the indemnification agreement dated 22 May 1997 entered into between the Group and CSAH, CSAH has agreed to indemnify the Group against any loss or damage arising from any challenge of the Group's right to use the aforementioned properties and buildings.
- (b) The Group entered into certain agreements with CSAH in prior years to acquire certain land use right and buildings from CSAH. The change of business registration of such land use right and buildings are still in progress. CSAH issued letters of commitment to the Company, committing to indemnify the Group against any claims from third parties to the Group, or any loss or damage in the Group's operation activities due to lack adequate documentation of the certain properties and buildings, without recourse to the Group.
- (c) The Company issued an undertaking to China Southern Airlines General Aviation Limited ("General Aviation Limited") in prior years that the Company has injected the relevant assets and liabilities into General Aviation Limited on 1 July 2016 and General Aviation Limited has received all the assets and actually owned, controlled and used. In the event that any third party claims rights against General Aviation Limited due to defective land use rights and property rights or General Aviation Limited suffers losses due to defective land use rights and property rights affecting the normal business operations of General Aviation Limited, such losses shall be borne by the Company and the contributed assets may be replaced in an appropriate manner if necessary.
- (d) The Company and its subsidiary, Xiamen Airlines, entered into agreements with certain pilot trainees and certain banks to provide guarantees on personal bank loans amounting to RMB696 million (31 December 2022: RMB696 million) that can be drawn by the pilot trainees to finance their respective flight training expenses. As at 31 December 2023, total personal bank loans of RMB102 million (31 December 2022: RMB143 million), under these guarantees, were drawn down from the banks. During the year, RMB0.1 million has been made by the Group due to the default of payments of certain pilot trainees (2022: RMB0.2 million).

XI. Reconciliation of Differences in Financial Statements Prepared under PRC GAAP and IFRS Accounting Standards

(I) Difference in net loss and equity attributable to equity shareholders of the Company in financial reports disclosed under IFRS Accounting Standards and PRC GAAP

Unit: RMB million Net loss attributable to Equity attributable to equity shareholders of the Company shareholders of the Company **31 December 31 December** 2023 2022 2023 2022 Amounts under PRC GAAP (4,209) (32,682) 36,784 41,057 Adjustments under IFRS Accounting Standards: Capitalisation of exchange difference of specific loans (1) (3) (25) 14 11 Government grants (2) 1 1 (3) (4) Adjustment arising from the Company's business 237 237 combination under common control (3) _ Reversal of impairment losses on property, plant 126 126 and equipment (4) Income tax effect of the above adjustments 1 6 (1) (2) Effect of the above adjustments on non-controlling interests (56)1 (83) (27) Amounts under IFRS Accounting Standards (4, 140)(32,699) 37,071 41,275

(II) Explanation of differences between PRC GAAP and IFRS Accounting Standards

- 1. In accordance with the PRC GAAP, exchange difference arising on translation of specific loans and related interest denominated in a foreign currency is capitalised as part of the cost of qualifying assets. Under IFRS Accounting Standards, such exchange difference is recognised in income statement unless the exchange difference represents an adjustment to interest.
- 2. In accordance with the PRC GAAP, assets related government grants (other than special funds) are deducted from the cost of the related assets. Special funds granted by the government and clearly defined in the approval documents as part of "capital reserve" are accounted for as increase in capital reserve. Under IFRS Accounting Standards, assets related government grants are deducted to the cost of the related assets. The difference is resulted from government grants received in previous years and are recognised in capital reserve under PRC GAAP.
- 3. In accordance with the PRC GAAP, the Company accounts for the business combination under common control by applying the pooling-of-interest method. Under the pooling-of-interest method, the difference between the historical carrying amount of the acquiree and the consideration paid is accounted for as an equity transaction. Business combinations under common control are accounted for as if the acquisition had occurred at the beginning of the earliest comparative year presented or, if later, at the date that common control was established; for this purpose, relevant comparative figures are restated under PRC GAAP. Under IFRS Accounting Standards, the Company adopts the purchase accounting method for acquisition of business under common control.
- 4. In accordance with the PRC GAAP, impairment loss of non-current assets cannot be reversed. Under IFRS Accounting Standards, an impairment loss is reversed if there is indication that an impairment loss recognised in prior periods for an asset other than goodwill may no longer exist or may have decreased.

XII. Capital Needs for Maintaining the Existing Business Operation and Completing the Investment Projects under Construction

Commitments	Contractual arrangement	Time schedule	Financing methods
Commitments in respect of aircraft, engines and flight equipment of RMB102,883 million	Authorised and contracted	RMB21,059 million within 1 year (inclusive of 1 year); RMB25,591 million after 1 year but within 2 years (inclusive of 2 years);	Own funds or debt financing
		RMB22,708 million after 2 years but within 3 years (inclusive of 3 years);	
		RMB33,525 million after 3 years	
Investment commitments of RMB2,450 million	Authorised and contracted	RMB1,514 million within 1 year (inclusive of 1 year);	Own funds
		RMB936 million after 1 year but within 2 years (inclusive of 2 years);	
Other commitments of RMB3,597 million	Authorised and contracted	Not applicable	Own funds or debt financing

The Group's ability to pay off the payable due liabilities mainly depends on the Group's net inflow of working capital and the ability to obtain external financing. As for future capital commitment and other financing demand, as of 31 December 2023, the Group has obtained a maximum credit line of RMB396,794 million for 2023 and subsequent years from several PRC banks, of which, the unused bank credit lines reached approximately RMB266,766 million. The Group believes that it will be able to obtain such financing.

XIII. Analysis of Operational Information from Industrial Perspective

1. Major information of operations

Models	Average age (years)	Daily utilisation rate (hours)	Passenger load factor (%)	Total load factor (%)
Passenger aircraft				
A350 series	2.3	9.8	76.7	53.4
A330 series	9.8	7.0	74.4	51.0
A320 series	9.3	8.9	76.0	67.8
B787 series	7.0	9.7	79.0	55.2
B777 series	7.2	6.0	77.5	47.1
B737 series	10.2	9.2	80.5	70.7
EMB190	10.9	4.4	84.6	61.0
ARJ21	1.7	3.5	78.6	76.5
Freighter				
B777 series	8.5	15.2	/	76.4
Average	9.2	8.9	78.1	66.4

2. Capital arrangement for introducing aircraft and related equipment during the reporting period

Unit: number of aircraft

		Capital arrangement								
Models introduced during the reporting period	Operating lease	Finance lease	Purchased	Number of aircraft introduced during the reporting period						
A350 series	0	4	0	4						
A320 series	21	0	1	22						
B777 series	0	0	2	2						
ARJ21	0	9	0	9						
Total	21	13	3	37						

3. Capital expenditure plan and relevant financing plan for aircraft and related equipment

Capital expenditure commitments of aircraft and related equipment	Contractual arrangement	Time schedule	Financing methods
Commitments in respect of aircraft, engines and flight equipment of RMB102,883 million	Authorised and contracted	 RMB21,059 million within 1 year (inclusive of 1 year); RMB25,591 million after 1 year but within 2 years (inclusive of 2 years); RMB22,708 million after 2 years but within 3 years (inclusive of 3 years); RMB33,525 million after 3 years. 	Own funds or debt financing

4. New flight routes during the reporting period and future launching plan

During the reporting period, the Company launched new flight routes or destinations: Yinchuan-Shenyang, Shenzhen-Xishuangbanna, Harbin-Changsha-Kunming, Dalian-Qingdao-Chengdu Tianfu, Changsha-Yuncheng-Changchun, Chongqing-Zhengzhou-Dalian, Wuhan-Hohhot, Zhengzhou-Yining, Chongqing-Kuala Lumpur, Hangzhou-Hailar, Chongqing-Yuncheng-Dalian, Fuzhou-Wuhan-Hailar, Urumqi-Kunming, Guangzhou-Kashgar, Shenzhen-Kashgar, Beijing Daxing-Doha, Chongqing-Wuhan-Shenyang, Tianjin-Chengdu Tianfu, Chongqing-Wuhan-Changchun, Huizhou-Kunming, Guangzhou/Shenzhen-Hanoi; Beijing Daxing/Dalian/Guangzhou/Harbin/Shanghai Pudong/Shenyang-Osaka.

In 2024, the Company will aim to maximise total marginal contribution, increase capacity investment in the domestic market and improve the quality of revenue on international routes. Domestic routes are planned to increase Guangzhou-Zhengzhou-Bayannur, Shenzhen-Wuhan-Lvliang and other routes. International and regional routes are planned to increase Guangzhou-Doha, Beijing Daxing-Riyadh, Shenzhen-Riyadh, Urumqi-Yerevan, Shenzhen-Mexico City-Tijuana-Shenzhen, Beijing Daxing-Macau and other routes.

XIV. Analysis on Investments

1. Major equity investment

Name of the investee	Principal business	Whether the subject is principally engaged in investment business		Investment	Shareholding	Whether to consolidate	ltem in financial statements (if applicable)	Source of funds	Partners (if applicable)	period	Progress as at the balance sheet date	•	Effects on current profit or loss	Whether involved in lawsuits	Date of disclosure	Index of disclosure
IIIVESICE	DUSINESS	Dubiliebb	Inculou	anoun	proportion	Consolidate	appiloabiej	101105	applicable	(ii ai iy)	Sileet uate	(ii aiiy)	01 1035	idwoulto	0130103016	
Sichuan Airlines Company Limited	Air passenger and cargo transportation	No	Capital injection	4,680	39%	No	Interests in associates	Own funds	/	/	RMB2.34 bilion have been fully paid-up	/	Investment loss of RMB2.34 bilion	No	30 December 2023	http://www.sse.com.cn/

2. Major non-equity investment

Nil.

Linit. BMR million

3. Financial assets carried at fair value

Unit: RMB million

Asset class	Opening balance	Changes in fair value for the current period	Total fair value change recorded in equity	Impairment for the current period	Amount of purchase for the current period	Amount of disposal/ redemption for the current period	Other changes	Ending balance
Shares	680	(107)	399	/	/	/	/	573
Derivative instruments	29	(11)	/	/	/	(14)	/	4
Others	28	79	21	/	6,146	/	/	6,253
Total	737	(39)	420	/	6,146	(14)	/	6,830

(1) Securities investment

Gains or losses from Profit and changes in Accumulated Amount Amount loss from fair value fair value purchased sold investment Initial Beginning during the changes during the during the during the Security included in Security investment Sources of book reporting reporting reporting reporting Closing type Security code abbreviation cost funds value period equity period period period book value Accounting item Shares 000099 Citic Offshore 9 / 21 5 13 / / / 26 Other non-current Helicopter Co., Ltd. financial assets 2 Other N/A China Air Service Ltd. / 1 / (1) / / / 1 Other non-current financial assets 30 Other non-current N/A Aviation Data 27 3 22 / Other 1 / / / Communication financial assets Corporation 00696 Travelsky Technology 547 Other investments in Shares 33 / 659 (112) 386 / / 4 Limited equity securities Total / 45 420 604 / / / 708 (104) / / 4

(2) Private equity investment

Nil.

Unit: RMB million

(3) Derivative investment

Unit: RMB million

Type of derivative investment	Initial investment amount	Beginning book value	Gains or losses from changes in fair value during the reporting period	Accumulated fair value changes included in equity	Amount purchased during the reporting period	Amount sold during the reporting period	Closing book value	Proportion of closing book value in the Company's closing net assets (%)				
Jet fuel forward contracts	0	0	4	3	/	5	4	0.008				
Total Remarks on whether there have been material changes in the accounting policy and accounting measurement principles for the hedging business during the reporting period as compared with the previous reporting	value throu characteris	gh profit or loss tics of the finan	4 up recognises jet s based on the bu cial instruments. financial instrume	isiness model for	managing finar	cial instruments a	and the contract	ual cash flow				
period	After initial recognition, such financial instruments were subsequently measured at fair value, with gains or losses included in profit or loss.											
	There were n	o material char	nges as comparec	to the previous i	reporting period							
Remarks on actual profit or loss during the reporting period	loss of RMI	During the reporting period, a fair value gain of RMB4 million was recognised for aviation fuel hedging contracts, and a fair value loss of RMB15 million was recognised for interest rate hedging contracts. As of 31 December 2023, all interest rate hedging positions held by the Company had been closed.										
Remarks on the effects of hedging	Based on the	e comparison o	n major terms, the	e target on hedgir	ng has been ac	nieved.						
Source of fund for derivative investment	Credit facilitie	s from financial	institutions and its	s own funds.								
Remarks on risk analysis and management of derivative positions during the reporting period (including but not limited to market risk, liquidity risk, credit risk, operational risk and legal risk)	the hedging and improv	g principles, the red the derivativ	derivative position Company select ve business mana v manage and cor	ed derivatives wit gement system, s	h simple structu	ire, high liquidity a	and recognisable	e risks, establishe				
Changes in market price or product fair value of invested derivatives during the reporting period, where specific methods and relevant assumptions and parameters used shall be disclosed in the analysis of derivatives' fair value	and interes for interest lock up per	t rate hedging (rate hedging co iod of jet fuel fu	air value of jet fuel contracts. During ontracts. The fair v utures prices, while and risk-free inter	the reporting peri value of jet fuel fo e the fair value of	od, a fair value rward contracts	change loss of RI is mainly calcula	VB15 million wa ted based on th	s recognised e corresponding				
Lawsuits involved (if applicable)	N/A											
Disclosure date of announcement of the board on approving derivative investment (if any)			company held the and proposal of t	-		n of the Board of	the Company to	o consider and				
Disclosure date of announcement of the general meeting on approving derivative investment (if any)	N/A											

MANAGEMENT DISCUSSION AND ANALYSIS

XV. Major Assets and Shareholding Disposal

During the reporting period, there was no disposal of any major assets or equity investments by the Company.

XVI. Analysis on Major Subsidiaries and Joint Ventures and Associates

1. Fleet and operational data of major holding companies of the Company:

Name of subsidiary	Number of aircraft	Proportion (%)	Number of passengers carried (thousand)	Proportion (%)	Cargo and mail carried (tonne)	Proportion (%)	RTK (million)	Proportion (%)	RPK (million)	Proportion (%)
Xiamen Airlines	211	23.24	36,385.61	25.59	190,433.6	12.02	5,740.80	19.27	59,986.22	24.29
Shantou Airlines	21	2.31	3,301.12	2.32	13,218.0	0.83	408.80	1.37	4,446.68	1.80
Zhuhai Airlines	16	1.76	2,688.33	1.89	9,663.6	0.61	395.00	1.33	4,353.45	1.76
Guizhou Airlines	20	2.20	3,814.27	2.68	20,840.8	1.31	517.49	1.74	5,534.69	2.24
Chongqing Airlines	30	3.30	5,228.66	3.68	18,465.9	1.17	693.70	2.33	7,556.38	3.06
Henan Airlines	30	3.30	5,168.05	3.63	33,915.6	2.14	694.31	2.33	7,358.84	2.98

Note: The operational information of Xiamen Airlines includes operational information of its subsidiaries, Hebei Airlines and Jiangxi Airlines.

2. Analysis on operations of major controlling companies of the Company

	Shantou			Guizhou	Chongqing			
	Xiamen Airlines	Airlines	Zhuhai Airlines	Airlines	Airlines	Henan Airlines	CSA Logistics	
Establishment date	August 1984	July 1993	May 1995	June 1998	May 2007	September 2013	June 2018	
Legal representative	Xie Bing	Cui Huajie	Wang Changjiang	Yi Honglei	Zhao Zaikui	Lu Zhongjian	Liu Zubin	
Registered capital (RMB100 million)	140	2.8	2.5	12.81	12	60	18.18	
Shareholding	55%	60%	60%	60%	60%	60%	55%	

In 2023, Xiamen Airlines earned operating revenue of RMB33,562 million, representing a year-on-year increase of 67.15%; and net profit of RMB603 million as compared to a net loss of RMB2,122 million for the same period of last year. As of 31 December 2023, Xiamen Airlines' total assets amounted to RMB56,352 million, and its net assets amounted to RMB20,229 million.

In 2023, CSA Logistics earned operating revenue of RMB16,605 million, representing a year-on-year decrease of 22.90%, and a net profit of RMB2,429 million, representing a year-on-year decrease of 47.81%. As of 31 December 2023, CSA Logistics's total assets amounted to RMB17,392 million and its net assets amounted to RMB13,688 million.

3. Information of other major joint ventures and associates

Name of investee companies	Major business	Registered capital	Proportion of sh the investee cor Direct	
1. Joint ventures				
Guangzhou Aircraft Maintenance Engineering Co., Ltd.	Aircraft repair and maintenance services	USD65,000,000	50	0
MTU Maintenance Zhuhai Co., Ltd.	Aircraft repair and maintenance services	USD163,100,000	50	0
2. Associates				
Finance Company SACM	Financial services Advertising agency services	RMB2,000,000,000 RMB200,000,000	41.81 40	6.78 0

XVII. Industry Landscape and Trend

(1) Development trend of international civil aviation industry

In 2023, the global passenger traffic maintained a strong recovery momentum and the air cargo demand gradually resumed normal. IATA expects the global air transport industry is likely to maintain the continuous growth trend in 2024. It is expected that the annual revenue of the air transport industry will reach US\$964 billion, representing a year-on-year increase of 7.6%. The number of global travelers is expected to exceed 4.7 billion, hitting a new high since 2019. Meanwhile, IATA also pointed out that the recovery of the air transport industry is relative fragile, which is likely to be affected by the global economic satiation, geopolitical conflicts, tight supply chains and other external factors.

(2) Development trend of China's civil aviation industry

Looking ahead to 2024, China's civil aviation industry improved generally. In 2024, China's transportation and production will resume natural increase and domestic passengers will maintain steady increase. It is expected that the number of domestic routes will reach 630 million. The international passenger market will speed up in recovery. It is expected that the number of flights will reach about 6,000 each week by the end of 2024, resuming to about 80% of that of 2019. China's civil aviation industry has entered the stage of quality and efficiency improvement. The supply-side structural reform of the civil aviation industry will be further deepened; the allocation of resources and elements will continue to be optimised; and the application of scientific and technological innovation results will speed up. It is expected that by the end of the "14th Five-year Plan" period, aviation services will cover 93.2% of prefectural-level administrative district, 91.6% of the population and 94.5% of total economy across China. The proportion of the passenger traffic volume in comprehensive traffic systems will be increased to 35%, which will vigorously serve the new development paradigm featuring dual circulation, in which domestic and overseas markets reinforce each other, with the domestic market as the mainstay.

XVIII. Development Strategy of the Company

With building a world-class enterprise as the goal, the Company has determined the overarching approach for quality development featuring "adhering to five concepts of development, implementing five strategies, promoting six campaigns and achieving six transformations", and the development vision of "14th Five-Year Plan", which closely focuses on the "building a world-class air transportation enterprise with global competitiveness". It is clear that by 2025, a synergistic development pattern will be initially established with the main industry of air transportation as the core and the supporting industries as the backbone. The Company has developed an implementation plan for accelerating the construction of a world-class enterprise, launched a special operation entitles "mending shortcomings, improving quality and creating a First-class enterprise", and clarified the objectives and measures for building a world-class enterprise.

The Company adheres to the "five development" concepts of safety, high quality, innovation, cooperation and sharing; focuses on the "five strategies" in relation to hub network, ecosystem, innovation-driven, lean management and control, and brand management; carries out "six campaigns" on launching a special operation entitles "mending shortcomings, improving quality and creating a First-class enterprise", accelerating the construction of Beijing Daxing Hub, implementing reforms to deepen and enhance the action, pushing forward the digital transformation with all-out efforts, pushing forward the adjustment and optimisation of the five major structures, and comprehensively creating services that are "optimised in five aspects"; and strives for "six transformations" from speed-oriented to quality-oriented, from comprehensive market expansion to exploring key areas, from a relatively single industry to high relevance and diversified industries, from planning management and control to market operation, from the traditional business model to digitalisation and ecological circle, and from extensive management to refined management.

XIX. Business Plan for 2024

Looking ahead into 2024, with global inflation steadily declining and China's economic recovery accelerating, the global economy will confront various challenges due to the impacts of tightening monetary policies and geopolitical conflicts. According to the International Monetary Fund's projection, global economic growth is expected to be 3.1% in 2024.

In 2024, as the fundamentals of China's economy, which is resilience, promising, dynamic and long-term positive, remain unchanged, China is expected to consolidate and boost the momentum of economic recovery and continuously promote the effective improvement in quality and reasonable expansion in quantity of its economy.

Facing the complex and severe domestic and international situation, the Group will be prepared to respond to various risks and challenges, comprehensively advance the implementation of the overarching approach for high-quality development to ensure sustainable and high-quality safety. It will enhance and improve operational standards, fully strengthen service control, accelerate the implementation of significant strategies, practically facilitate the deepening and improvement of reform and constantly stride forward towards the goal of building the Group into a world-class aviation transportation enterprise.

1. Firmly guarding the safety bottom line and continuously improving safety quality

The Group will coordinate development and safety, establish the concept of "big safety" and utilise the seven safety systems to improve the safety governance capability. We will promote the deep integration of system functions and digital technology with safety production and operation and achieve the comprehensive optimisation of safety management procedures; we will conduct strict management on safety officer team and enhance the members' capabilities on safe duty performance; we will carry out strict management on the qualifications of flight teams and regularly organise performance appraisal in a scientific manner; we will strictly respond to flight safety, adverse weather and other traditional risks and attach great importance to non-traditional safety factors and risks; we will facilitate the digital transformation of safety work and enhance the risk prevention capabilities through technological means. In 2024, the Group will continue to maintain the stable trend of safety operation.

2. Reinforcing core market competitiveness and improving operation

The Group will comprehensively improve the core market competitiveness, solve key constraints and focus on quality and efficiency improvement. We will strengthen the connection and coordination of core hubs and network and vigorously advance complete access to the network; we will facilitate the implementation of the customer management system and develop customer operation capabilities covering all the online and offline touchpoints; we will refine the establishment of product systems and diversify product portfolios for personalised demands; we will deepen the building of ecosystems and expand the cooperation with industrial segments; we will reinforce the core competitiveness in cargo transport and transform the Company towards a provider of logistic services covering the whole value chain. We will boost support to the digital transformation and focus on the development in digital marketing, intelligent logistics and digital operation; we will improve the efficiency of cost management and refined management.

3. Continuously improving the operation quality to create a top service brand

The Group will continue to improve operational efficiency, comprehensively enhance service quality and further advance brand building. We will further promote the integrated operation, optimise the business structure of operation control and improve the appraisal model on the value of management work; we will enhance the aircraft utilisation rate, further explore the potential of fuel saving and improve the level of refined operation and management; we will deepen the integration of services with marketing and operation and perfect the closed-loop management mechanism covering the full lifecycle of services and products; we will establish the characteristic brand management system of CSA and continuously build the core hub brand, the "affinity and refinement" service brand and the "Green Flight" responsibility brand.

4. Accelerating the implementation of strategies and continuously expanding the development space

The Group will maintain strategic focus, implement strategic targets on high-quality development and explore and invest in strategic and emerging industries. We will build the Beijing hub with high quality, make every effort to secure the release of time slots at Daxing Airport and improve the transit capability; we will enhance the market control in the Guangdong-Hong Kong-Macao Greater Bay Area and expand the remote coverage of networks; we will further promote the optimisation of the five major structures, intensify the lean management of the fleet and facilitate the adjustment of the industrial structure; we will further promote the digital transformation, speed up the construction of IT R&D ecology and platform, establish the route operation management system and realise whole-process resource management and efficient collaboration from scheduling to execution of flight plans.

5. Promoting the deepening and improvement of reform and stimulating impetus and vitality

The Group will deepen and improve reform and vigorously promote the reform of systems and mechanisms. We will continue to improve the modern corporate governance of state-owned enterprises with Chinese characteristics and optimise relevant systems of the board of directors and management; we will improve the market-oriented operation mechanism, promote the downward penetration of the tenure system and contractual management and facilitate the refined management of total salary and labour costs; we will step up efforts in achieving breakthroughs in significant technological innovation, speed up the transformation of technological achievements and advance the professional integration of businesses; we will establish high-quality supply chain management systems and accelerate the standardisation of aircraft maintenance covering all fields such as production operation and engineering technology.

MANAGEMENT DISCUSSION AND ANALYSIS

From 2024 to 2026, the delivery and disposal plan of aircraft of the Group will be as follows:

Unit: number of aircraft

	2023		2024			2025			2026	
Aircraft Models	Number of aircraft at the end of the period	Delivery	Disposal	Estimated number at the end of the period	Delivery	Disposal	Estimated number at the end of the period	Delivery	Disposal	Estimated number at the end of the period
Passenger Aircraft										
Airbus										
A350 Series	20	0	0	20	0	0	20	1	0	21
A330 Series	36	0	7	29	0	3	26	0	0	26
A320 Series	360	30	12	378	46	16	408	30	14	424
Boeing										
B787 Series	39	4	0	43	6	0	49	0	0	49
B777 Series	15	0	0	15	0	0	15	0	0	15
B737 Series	386	36	17	405	0	18	387	23	30	380
Other										
EMB190	6	0	6	0	0	0	0	0	0	0
ARJ21	29	9	0	38	2	0	40	0	0	40
Passenger Aircraft										
Sub-total	891	79	42	928	54	37	945	54	44	955
Freighter										
B777 Series	17	2	0	19	0	0	19	0	0	19
B737 Series	0	1	0	1	0	0	1	0	0	1
Freighter Sub-total	17	3	0	20	0	0	20	0	0	20
Total	908	82	42	948	54	37	965	54	44	975

Note: The introduction and disposal plan of the fleet of the Company may be subject to adjustment based on future agreements and delivery of aircraft.



XX. RISK FACTORS ANALYSIS

(I) Macro Environment Risks

(1) Risks of Fluctuation in Macro Economy

The degree of prosperity of the civil aviation industry is closely linked to the status of the development of the domestic and international macro economy. Macro economy has a direct impact on the economic activities, the disposable income of the residents and the import and export trade volume, which in turn affects the demand of the air passenger and air cargo, and further affects the business and operating results of the Group.

(2) Risks of Macro Policies

Macroeconomic policies made by the government, in particular the adjustment in the cyclical macro policies, such as credit, interest rate, exchange rate and fiscal expenditure, have a direct or indirect impact on the air transportation industry. In addition, the establishment of the new airlines, the opening of aviation rights, routes, air ticket fares and other aspects are regulated by the government, and the fuel surcharges pricing mechanism is also formulated by the government. The changes in the relevant policies will have a potential impact on the operating results and the future development of the business of the Company.

(II) Force Majeure Risks such as Serious Pandemics and Natural Disasters

The aviation industry is subject to a significant impact from the external environment, abrupt public health emergencies, such as serious pandemics, natural disasters such as floods, typhoons and volcanic eruptions, terrorist attacks, international political turmoil and other factors. These risks will affect the normal operation of the airlines, and thus bringing unfavourable effect to the results and long-term development of the Company.

(III) Industry Risks

(1) Risks of Intensifying Competition in the Industry

Faced with ever-changing markets, if the Company fails to effectively enhance its ability to predict and adopt flexible sales strategies and pricing mechanisms, this may have an impact on the Company's goal of achieving expected returns. With regard to the introduction of transportation capacity, if the Company fails to establish a corresponding capacity introduction and exit mechanism, it may have a material adverse effect on the Company's operating efficiency. In terms of exploring the international market, if the Company fails to further improve the operational quality of international routes, it may affect the Company's operating income and profit levels.

(2) Risks of Competition from Other Modes of Transportation

There is certain substitutability in short to medium range routes transportation among air transport, railway transportation and road transportation. With the improving high speed rails network, if the Company fails to develop an effective marketing strategy to deal with high-speed rail competition, it may affect the Company's operating efficiency.

MANAGEMENT DISCUSSION AND ANALYSIS

(IV) Risks of the Company Management

(1) Safety Risks

Flight safety is the prerequisite and foundation for the normal operation of the airlines. Adverse weather, mechanical failure, human error, aircraft defects as well as other force majeure incidents may have effect on the flight safety. With big size of aircraft fleet and large amount of cross-location, overnight or international operations, the Company was confronted with certain challenges in its safety operation. In case of any flight accident, it will have an adverse effect on the normal production and operation and reputation of the Company.

(2) Information Safety Risks

The information safety situation is becoming more and more severe. If the Company fails to manage the information safety affairs at company level or a higher level, increase input of information safety resources, and strengthen the information safety management, the Company's safety, production, operation, marketing, service, etc. may be affected, as a result of which the Company may be affected and suffer losses.

(3) Risks of High Capital Expenditure

The major capital expenditure of the Company is to purchase aircraft. In recent years, the Company has been optimising the fleet structure and reducing the operational cost through introducing more advanced models, disposing obsolete models and streamlining the number of models. Due to the high fixed costs for the operation of aircraft, if the operation condition of the Company suffered from a severe downturn, it may lead to the significant drop in the operating profit, facing financial distress and other problems.

(V) Financial Risks of the Company

(1) Risks of Fluctuation in Foreign Currency

Renminbi is not freely convertible into foreign currencies. All foreign exchange transactions involving Renminbi must take place either through the People's Bank of China ("PBOC") or other institutions authorised to buy and sell foreign exchange or at a swap centre. Substantially all of the Group's lease liabilities are denominated in foreign currencies, principally US dollars, Euro and Japanese Yen. Depreciation or appreciation of Renminbi against foreign currencies therefore affects the Group's results significantly. In particular, fluctuations in exchange rate of US dollar against Renminbi will have a material impact on the Group's finance expense. Assuming risks other than exchange rate remain unchanged, the shareholders' equity of the Group will increase (or decrease) by RMB320 million and the net loss of the Group will decrease (or increase) by RMB320 million during the reporting period in the case of each and every 1% increase (or decrease) of the exchange rate of RMB to US dollar at 31 December 2023.

(2) Risks of Fluctuation in Jet Fuel Price

The jet fuel cost is the most major expenditure for the Group. Both the fluctuation in the international crude oil prices and the adjustment of domestic fuel prices by the NDRC has big impact on the cost of the Group. Although the Group has adopted various fuel saving measures to decrease the fuel consumption volume, provided there is significant fluctuation in the international oil prices, the operating results of the Group may be significantly affected. Assuming that the fuel oil consumption remains unchanged, in the case of each and every 10% increase or decrease on average in fuel price during the reporting period, the Group's operating expenses would increase or decrease by RMB5,205 million for the reporting period.

In addition, the Group is required to procure a majority of its jet fuel domestically at PRC spot market prices. There is currently no effective means available to manage the Group's exposure to the fluctuations of domestic jet fuel prices. However, according to a "Notice on Questions about Establishing Linked Pricing Mechanism for Fuel Surcharges of Domestic Routes and Jet Fuel" jointly published by the NDRC and the CAAC in 2009, airlines may, within a prescribed scope, determine the standard of fuel surcharges for domestic routes. The linked pricing mechanism, to a certain extent, reduces the Group's exposure to fluctuation in jet fuel price.

(3) Risks of Fluctuation in Interest Rate

Since the civil aviation industry is featured with high investments, the gearing ratio of the airlines is generally high. Therefore, the interest rate fluctuation resulting from the change of capital in the market has a relatively greater influence on the Group's financial expense, so as to further affect the Group's operating results. During the reporting period, assuming all other risk variables other than interest rate remained constant, 100 basis point increase (or decrease) of the Group's comprehensive capital cost would decrease (or increase) shareholders' equity of the Group by the amount of RMB331 million and increase (or decrease) net loss of the Group by the amount of RMB331 million during the reporting period. As at 31 December 2023, the gearing ratio (defined as total borrowings divided by total equity) of the Company was 222%.

The Board of the Company hereby presents this annual report and the audited financial statements for the year ended 31 December 2023 of the Group to the shareholders of the Company.

Business Review

The Group is principally engaged in airlines operations. The Group also operates certain airlines related businesses, including provision of aircraft maintenance and air catering services. The Group is the airline with the most developed route network and the largest annual passenger traffic volume in China. For the business conditions of the Group in 2023 and major risks faced by the Group as well as the business plan of the Group in 2024, please refer to the section headed "Management Discussion and Analysis" in this annual report. The Group has prepared the financial statements for the year ended 31 December 2023 in accordance with IFRS Accounting Standards. Please refer to pages 135 to 239 of this annual report for details. For the key financial indicators of the Group, please refer to the sections headed "Principal Accounting Information and Financial Indicators" and "Summary of Operating Data" in this annual report.

Dividends

Considering that the Company suffered a net loss for year of 2023, which does not meet the conditions for profit distribution as required under the Articles of Association, the Board did not recommend any payment of cash dividend or conversion of capital reserve into share capital or other profit distribution of the Company for the year of 2023. The abovementioned proposal is still subject to the approval of the 2023 annual general meeting of the Company.

Five-Year Financial Summary

A summary of the results and of the assets and liabilities of the Group for the five-year period ended 31 December 2023 (prepared under IFRS Accounting Standards) are set out on page 244 of this annual report.

Bank Loans and Other Borrowings

Details of the bank loans and other borrowings of the Group are set out in note 36 to the financial statements prepared under IFRS Accounting Standards.

Interest Capitalisation

For the year ended 31 December 2023, interest expense of RMB672 million (2022: RMB690 million) was capitalised as the cost of construction in progress and property, plant and equipment in the financial statements prepared under IFRS Accounting Standards.

Property, Plant and Equipment

Property, plant and equipment of the Group and movements of property, plant and equipment during the year ended 31 December 2023 are set out in note 19 to the financial statements prepared under IFRS Accounting Standards.



Major Customers and Suppliers

The Group's aggregate revenue from the top five customers did not exceed 2.73% of the Group's total revenue in 2023. No sales to the top five customers were made to related parties.

The Group's purchases from the largest supplier were RMB14,613 million, representing 17.22% of the Group's total purchases in 2023. The purchases from the top five suppliers were RMB35,275 million in total, representing 41.57% of the total purchases in 2023, of which purchases from related parties were RMB2,867 million, representing 3.38% of the total purchases in 2023. During the year, none of the directors, their closed associates or any shareholder of the Company (which, to the knowledge of the Directors, owns more than 5% of the total issued shares of the Company) had any interest in these top five suppliers.

Relationships with Customers and Suppliers

The Group understands that it is important to maintain good relationship with its suppliers and customers to fulfil its long-term goals and maintain the leading position in the market.

During the reporting period, the Group steadily improved its operation quality with continuous improvement in brand image. We focused on improving flight punctuality and frontal bay rate of flights at contact berths, established working mechanisms on operation under extreme weather and guarantee of shuttle operation and constantly reduced the transit time at hubs with the focus on improving the travelling convenience and sense of fulfilment of passengers. We refined the service quality management system, optimised the entire-chain business process and structure of services, developed the global service support centre and introduced "kapok" and "cloud" featured air services. We deepened the brand management strategy and built the Guangzhou-Beijing core hub brand, the "affinity and refinement" service brand and the "Green Flight" responsibility brand. During the reporting period, the Company was awarded the "Five-Star Diamond Award" by the World Brand Lab and has been honoured as the "Best Airline of the Year" by CAPSE for six consecutive years.

The Group continued to explore how to improve its supplier management mechanisms. Since 2018, the Group has issued the Measures for Supplier Management to promote classification and hierarchical management of suppliers, established and improved the supplier assessment system, strengthened the contract performance management and standardised procurement documents including the Notice on the Restricted Supplier List System, the Letter of Commitment to Integrity for Bidders, and the Engagement Letter on Clean Cooperation, so as to standardise cooperation with suppliers from the aspects of operation, society and environment and encourage suppliers to actively assume social responsibilities. Meanwhile, through the communication with suppliers, the Group took the advice and suggestion of suppliers to better improve its work.

During the reporting period, there had been no material or significant dispute between the Group and its suppliers and/or customers.

For the year ended 31 December 2023, the Group had following major customers and suppliers:

Unit: RMB million

Name of customers	Operating revenue	Percentage as total operating revenue (%)
Customer 1	2,408	1.51
Customer 2	527	0.33
Customer 3	523	0.33
Customer 4	462	0.29
Customer 5	442	0.27
Total	4,362	2.73

Unit: RMB million

Name of suppliers	Purchase	Percentage as total purchase (%)
China National Aviation Fuel Group	14,613	17.22
South China Blue Sky Aviation Fuel Co., Ltd	11,589	13.66
China Aviation Fuel (Beijing) Airport Aviation Oil Co., Ltd	3,494	4.12
MTU Maintenance Zhuhai Co., Ltd	2,867	3.38
AVIC Xinjiang Aviation Oil Co., Ltd	2,712	3.19
Total	35,275	41.57

Based on the nature of the Group's business, the Group has not relied on major suppliers or customers. For details of the customer services of the Group, please refer to the analysis on market and service under "Management Discussion and Analysis" section in this annual report.

Taxation

Details of taxation of the Group are set out in notes 16 and 29 to the financial statements prepared under IFRS Accounting Standards.

Enterprise Income Tax of Overseas Non-Resident Enterprises

In accordance with the relevant tax laws and regulations in the PRC, the Company is obliged to withhold and pay PRC enterprise income tax on behalf of non-resident enterprise shareholders at a tax rate of 10% when the Company distributes any dividends to non-resident enterprise shareholders. As such, any H Shares of the Company which are not registered in the name(s) of individual(s) (which, for this purpose, includes shares registered in the name of HKSCC Nominees Limited, other nominees, trustees, or other organisations or groups) shall be deemed to be H Shares held by non-resident enterprise shareholders may wish to apply for a tax refund (if any) in accordance with the relevant requirements, such as tax agreements (arrangements), upon receipt of any dividends.

Individual Income Tax of Overseas Individual Shareholders

In accordance with the relevant tax laws and regulations in the PRC, when non-foreign investment companies of the mainland which are listed in Hong Kong distribute dividends to their shareholders, the individual shareholders in general will be subject to a withholding tax rate of 10% without making any application for the entitlement for the above-mentioned tax rate. However, the Company is a foreign investment company and, as confirmed by the relevant tax authorities, according to the Circular on Certain Issues Concerning the Policies of Individual Income Tax (Cai Shui Zi [1994] No. 020) 《關於個人所得税若干政策問題的通知》(財税字[1994]020 號)) promulgated by the Ministry of Finance and the State Administration of Taxation on 13 May 1994, overseas individuals are, as an interim measure, exempted from the PRC individual income tax for dividends or bonuses received from foreign investment enterprises.

Investors of Northbound Trading

For investors of the Stock Exchange (including enterprises and individuals) investing in the A shares of the Company listed on the SSE (the "Northbound Trading"), the Company will withhold and pay income taxes at the rate of 10% on behalf of those investors and will report to the tax authorities for the withholding. For investors of Northbound Trading who are tax residents of other countries and whose country of domicile is a country which has entered into a tax treaty with the PRC stipulating a dividend tax rate of lower than 10%, those enterprises and individuals may, or may entrust a withholding agent to, apply to the competent tax authorities of the Company for the entitlement of the rate under such tax treaty. Upon approval by the tax authorities, the paid amount in excess of the tax payable based on the tax rate according to such tax treaty will be refunded.

Investors of Southbound Trading

Pursuant to the relevant requirements under the "Notice on the Tax Policies Related to the Pilot Program of the Shanghai Hong Kong Stock Connect (Cai Shui [2014] No. 81)" 《關於滬港股票市場交易互聯互通機制試點有關税收政策的通知(財税[2014]81 號)》, for dividends received by domestic individual investors from investing in H shares listed on the Hong Kong Stock Exchange through Shanghai-Hong Kong Stock Connect, the company of such H shares shall withhold and pay individual income tax at the rate of 20% on behalf of the investors. For dividends received by domestic securities investment funds from investing in shares listed on the Hong Kong Stock Exchange through Shanghai-Hong Kong Stock Exchange through Shanghai-Hong Kong Stock Exchange through Shanghai-Hong Kong Stock Connect, the tax payable shall be the same as that for individual investors. The company of such H shares will not withhold and pay the income tax of dividends for domestic enterprise investors and those domestic enterprise investors shall report and pay the relevant tax themselves.

Reserves

Movements in the reserves of the Group during the year are set out in the consolidated statement of changes in equity in the financial statements prepared under IFRS Accounting Standards.

Subsidiaries

Details of the major subsidiaries of the Company are set out in note 23 to the financial statements prepared under IFRS Accounting Standards.

Purchase, Sale and Redemption of Shares

Neither the Company nor any of its subsidiaries purchased, sold or redeemed any shares during the year ended 31 December 2023.

Pre-emptive Rights

There is no specific provision under the PRC laws or the Articles of Association regarding preemptive rights, which requires the Company to offer new shares to existing shareholders in proportion to their existing shareholdings when there is issuance of shares.

Permitted Indemnity Provision

The Company did not have any arrangement with a term providing for indemnity against liability incurred by the Directors or the Supervisors during their tenure.

The Company has purchased insurance to protect Directors and senior management against legal actions arising from corporate activities.

Audit and Risk Management Committee

The Audit and Risk Management Committee of the Company has reviewed and confirmed the audited financial statements of the Group for the year ended 31 December 2023.

Compliance with Laws and Regulations

Laws and regulations that have a significant impact on the operations of the Group include: Civil Aviation Law of the People's Republic of China, Opinions of the State Council on Promoting the Development of the Civil Aviation Industry, Regulation on the Civil Airport Administration, Regulation of the People's Republic of China on Civil Aviation Security, Provisions on the Administration of Flight Procedures and Minimum Operation Standards for Civil Airports, Provisions of the CAAC on the Administration of the Transport of Dangerous Goods by Air, Provisions of China's Civil Aviation Business Permits for Domestic Routes and Provisions on the Business Licence for Public Air Transport Enterprises.

For the year ended 31 December 2023, the Company strictly followed the laws and regulations mentioned above to ensure safe operation of the Company, and to secure its slots execution rate and flight punctuality rate to reach the standard. The Company applied new routes and slots according to laws and returned back in a timely manner any unused traffic rights. No punishment was imposed on the Group by any regulatory authorities which caused material impact on the operation of the Group.

For the year ended 31 December 2023, the Group had complied with laws and regulations that had material effect on the operation of the Group.

Management Contracts

For the year ended 31 December 2023, no contracts concerning the management or administration of the whole or any substantial part of business of the Company were entered into or existed.

Contract of Significance

Save as disclosed in the section headed "Connected Transactions" below, during the year ended 31 December 2023, none of the Company or any of its subsidiaries entered into any contract of significance with the controlling shareholder or any of its subsidiaries other than the Group, and there was no contract of significance for the provision of services between the Group and its controlling shareholder or any of its subsidiaries other than the Group.

Directors' and Supervisors' Interests in Transaction, Arrangement or Contract of Significance

Save as disclosed in the section headed "Connected Transactions" below, none of the Directors, Supervisors or entities connected with the Directors or Supervisors had a material interest, either directly or indirectly, in any transaction, arrangement or contract of significance to the business of the Group subsisting at any time during the year ended 31 December 2023 or at the end of the year to which the Company, its holding company, or any of its subsidiaries was a party.

Directors' and Supervisors' Rights to Acquire Shares or Debentures

During the year ended 31 December 2023, neither the Company nor any of its subsidiaries was a party to any arrangement that would enable the Directors or Supervisors to acquire benefits through acquiring shares or debentures of the Company or any other body corporate, and none of the Directors or Supervisors or any of their spouses or children under the age of 18 were granted any right to subscribe for the equity or debt securities of the Company or any other body corporate or had exercised any such right.

Directors' and Supervisors' Interest in Competing Business

As at 31 December 2023, none of the Directors, Supervisors or any of their respective associates had engaged in or had any interest in any business which competes or is likely to compete, either directly or indirectly, with the business of the Group.

Sufficiency of Public Float

According to the information publicly available to the Company, and within the knowledge of the Directors as at the latest practicable date prior to the publication of this annual report, the Company had maintained sufficient public float as required by the Listing Rules throughout the year ended 31 December 2023.

Connected Transactions

The Company entered into certain connected transactions with CSAH (the controlling shareholder of the Company) and other connected persons from time to time. Details of the connected transactions of the Company subsisted or conducted in 2023 which are required to be disclosed herein under the Listing Rules, are as follows:

(1) De-merger Agreement

The De-merger Agreement dated 25 March 1995 (such agreement was amended by the Amendment Agreement No.1 dated 22 May 1997) was entered into between CSAH and the Company for the purpose of defining and allocating the assets and liabilities between CSAH and the Company. Under the De-merger Agreement, CSAH and the Company have agreed to indemnify the other party against claims, liabilities and expenses incurred by such other party relating to the businesses, assets and liabilities held or assumed by CSAH or the Company pursuant to the De-merger Agreement.

Neither the Company nor CSAH has made any payments in respect of such indemnification obligations from the date of the Demerger Agreement up to the date of this annual report.

(2) Continuing Connected Transactions between the Group and CSAH (or their subsidiaries)

A. SACM, which is 60% owned by CSAH

The Company entered into the Media Services Framework Agreement on 28 December 2021 with SACM (the "**Media Services Framework Agreement**"), to renew the media services provided by SACM to the Group under the original Media Services Framework Agreement entered into by the Company and SACM with a term of three years on 27 December 2018, for a further term of three years from 1 January 2022 to 31 December 2024.

Pursuant to the Media Services Framework Agreement, SACM agrees to continue to provide the Group with (i) agency services for collecting, editing and distribution for the Group's internal publicity media and platforms; (ii) exclusive advertising agency services for the Company's wholly-owned or controlled subsidiaries; (iii) agency services for the planning, procurement and production of entertainment content in the application software of the Group's in-flight entertainment system; (iv) supply services for CSA Mall; (v) recruitment public relations services; (vi) newspaper placement services; and (vii) other media services. The service fees for media services provided by the SACM and its subsidiaries to members of the Group are determined by reference to market prices after arms-length negotiations between the parties. The market prices are determined in the following order: (a) the prices then charged by independent third parties providing similar services under normal trading conditions in or in the vicinity of the place where such services are provided; or (b) the prices then charged by independent third parties providing similar services under normal trading conditions within the PRC. The Company will assign staff to check prices and terms offered by independent third parties for similar products or services (usually through online price comparison tools).

Pursuant to the Media Services Framework Agreement, the annual caps for each of the financial years ending 31 December 2022, 2023 and 2024 are RMB240 million, RMB261 million and RMB282 million (excluding tax), respectively. For details, please refer to the announcement of the Company dated 28 December 2021 in relation to the Media Services Framework Agreement.

For the year ended 31 December 2023, the transaction amount of the Group for media services was RMB105 million.

B. Finance Company, which is 51.416% owned by CSAH

On 28 October 2022, the Company entered into a Financial Services Framework Agreement (the "**Financial Services Framework Agreement**") with the Finance Company, in order to renew the financial services provided by the Finance Company to the Group under original financial services framework agreement entered into by the Company and the Finance Company on 27 August 2019 for a term of three years. The term of the Financial Services Framework Agreement is three years, starting from 1 January 2023 to 31 December 2025.

According to the Financial Services Framework Agreement, the financial services provided by the Finance Company to the Group include deposit services, loan services and other financial services. The parties agreed that (1) the Finance Company would accept deposits from the Group at rates no less favorable than those prescribed by the People's Bank of China from time to time for deposits of the same maturity. In order to control the risk, the Finance Company will then deposit the entire amount with certain state-owned commercial banks and listed commercial banks. The Finance Company will ensure that the Group can access the funds at any time; (2) the Finance Company agrees that upon application by the Company within the term of the Financial Services Framework Agreement, the Finance Company shall provide loans or credit facilities to the Group and enter into individual loan agreements, and the interest rate levied by the Finance Company shall not be higher than the interest rate stipulated by the People's Bank of China for similar loans, and the total amount of loans from the Finance Company to CSAH and its subsidiaries other than the Group shall not exceed the sum of the Finance Company's share capital, provident fund and deposits of other companies other than the Group; (3) upon the request of the Group, including guarantee business, financial and financing advisory, credit authentication and other related advisory and agency services, as well as other business that the Finance Company may operate with the approval of the China Banking and Insurance Regulatory Commission. If the Company

is approved to issue bonds, the Finance Company may accept the Company's engagement to provide bond issuance or underwriting services, subject to individual agreements. The handling fees charged by the Finance Company for the provision of other financial services shall be determined in accordance with the amount of fees that should be charged by regulatory authorities such as People's Bank of China or the China Banking and Insurance Regulatory Commission. According to the above principles, the fees charged will be equal to or lower than the fees charged by the Finance Company to independent third parties for similar financial services.

Pursuant to the Financial Services Framework Agreement, the maximum daily deposit balance (including the relevant accrued interest) deposited by the Group and the maximum outstanding loan amount (including the relevant accrued interest payable) provided by the Finance Company to the Group at any particular date shall not exceed RMB20 billion, RMB21 billion, and RMB22 billion for each of the three years ending 31 December 2023, 2024 and 2025 respectively. As at 31 December 2023, the deposits placed by the Group with Finance Company were RMB8,940 million and did not exceed RMB20 billion at any date during the year ended 31 December 2023.

The provision of loan facilities to the Group by the Finance Company constitutes financial assistance by a connected person for the benefit of the Group on normal commercial terms or better commercial terms and such loans are not secured by the assets of the Group and therefore the provision of loan facilities to the Group by the Finance Company is exempted from all reporting, annual review, announcement and shareholders' approval requirements under Rule 14A.90 of the Listing Rules.

For other financial services provided by the Finance Company to the Group, the Company expects that the total fees payable by the Group to the Finance Company for each of the three years ending 31 December 2025 will not exceed RMB7.5 million, which is less than the minimum exemption limit set out in Rule 14A.76 of the Listing Rules. Therefore, the provision of other financial services by the Finance Company to the Group is also exempted from the requirements of the Listing Rules Regarding reporting, annual review, announcement and shareholder approval.

C. SACC, which is 50.1% owned by CSAH

The Company entered into the new Catering Services Framework Agreement (the "**Catering Services Framework Agreement**") on 28 December 2021 with SACC to renew the catering services provided by SACC to the Group under the original Catering Services Framework Agreement entered into by the Company and SACC with a term of three years on 27 December 2018, for a term of three years, commencing from 1 January 2022 to 31 December 2024.

The service fees for the continuing connected transactions contemplated under the Catering Services Framework Agreement mainly comprise four parts, i.e. meal fees, service fees, in-flight supply service fees and storage management fees. The meal fees, being the main part, are determined with reference to raw material costs, labour costs, management fees, tax and reasonable profit rate in the corresponding proportions of 38%, 38%, 12% and 12%, respectively. The reasonable profit rate will be determined based on the recovery of business from the pandemic and the industry environment. Other parts of the service fees are determined based on, where applicable, rental costs, labour costs, facilities depreciation costs and management fees. The labour costs will be determined with reference to the average wage of the preceding year published by the Shenzhen Municipal Government. The relevant departments of the Company will set upper price limit for meals according to the local price level and the consumer price index in Shenzhen, and with reference to the catering standards of similar routes and the catering prices of similar routes of other airlines. The final meal fees shall not exceed the upper price limit set by the Company.

Pursuant to the Catering Services Framework Agreement, the annual caps for each of the three financial years ending 31 December 2022, 2023 and 2024 are RMB200 million, RMB230 million and RMB265 million, respectively. For details, please refer to the announcement of the Company dated 28 December 2021 in relation to the Catering Services Framework Agreement.

For the year ended 31 December 2023, the service fee paid by the Group pursuant to the Catering Services Framework Agreement was RMB128 million.

(3) Trademark Licence Agreement

The Company and CSAH entered into a ten year trademark licence agreement dated 22 September 1997. Pursuant to which CSAH acknowledges that the Company has the right to use the name "南方航空(China Southern)" and "中國南方航空(China Southern)" in both Chinese and English, and grants the Company a renewable and royalty free licence to use the kapok logo on a worldwide basis in connection with the Company's airlines and airlines-related businesses. Unless CSAH gives a written notice of termination three months before the expiration of the agreement, the agreement will be automatically renewed for another ten-year term. In May 2017, the trademark licence agreement entered into by the Company and CSAH was automatically renewed for ten years.

(4) Leases

The Group (as lessee) and CSAH or its associates (as lessor) entered into lease agreements as follows:

- A. The Company and CSAH entered into an indemnification agreement dated 22 May 1997 in which CSAH had agreed to indemnify the Company against any loss or damage caused by or arising from any challenge of, or interference with, the Company's right to use certain lands and buildings.
- B. (a) The Company and CSAH entered into the Asset Lease Framework Agreement (the "Asset Lease Framework Agreement") on 21 December 2020 to continue (i) the asset lease transactions contemplated under the original Asset Lease Framework Agreement entered into by the Company and CSAH as at 26 January 2018 for a term of three years; and (ii) the asset lease transactions contemplated under the CSA Building Asset Lease Agreement entered into by the Company and CSAH as at 19 January 2018 for a lease term commencing from 1 January 2021 to 31 December 2023.

Pursuant to the Asset Lease Framework Agreement, CSAH agreed to (i) lease certain properties, parking lots and equipment assets such as machinery equipment, transportation equipment and electronic equipment located in various cities such as Nanyang, Wuhan, Changsha, Beijing, Urumqi, Guangzhou and Zhanjiang held by CSAH or its subsidiaries to the Company for the purposes of civil aviation and related businesses of the Company; and (ii) lease certain lands located in Nanyang, Wuhan, Guangzhou and Zhanjiang by leasing the land use rights of such lands to the Company for the purposes of civil aviation and related businesses of the Company.

The annual aggregate amount of rent payable by the Company to CSAH under the Asset Lease Framework Agreement for each of the three years ended 31 December 2021, 2022 and 2023 is RMB346.2905 million, which was determined with reference to the Rental Assessment Results. For the year ended 31 December 2023, the rent incurred by the Group amounted to RMB312 million pursuant to the Asset Lease Framework Agreement.

According to IFRS 16 – *Leases*, the Group, as the lessee, shall recognise a lease as a right-of-use asset and a lease liability in the consolidated statement of financial position of the Group. As such, the proposed lease transactions contemplated under the Asset Lease Framework Agreement shall be regarded as an acquisition of asset under the definition of transaction set out in Rule 14.04(1)(a) of the Listing Rules. The aggregate value of the right-of-use asset recognised under the proposed lease transactions contemplated under the Asset Lease Framework Agreement and the Asset Lease Framework Agreement is RMB934,921,570.17.

(b) On 27 December 2023, the Company and CSAH entered into the new asset lease framework agreement (the "New Asset Lease Framework Agreement") to renew the transactions contemplated under the existing asset leasing framework agreement for a term of two years from 1 January 2024 to 31 December 2025.

Under the New Asset Lease Framework Agreement, CSAH agreed to: (i) lease to the Company certain properties, parking lots, and equipment assets such as machinery, transportation equipment, and electronic equipment held by CSAH or its subsidiaries in cities including Nanyang, Wuhan, Changsha, Urumqi, Guangzhou, Hengyang and Haikou for the purposes of the Company's civil aviation and related business activities; and (ii) lease to the Company certain parcels of land located in Nanyang, Wuhan, and Guangzhou by leasing the land use rights of such parcels of land to the Company for the purposes of the Company's civil aviation and related business activities.

For each of the two years ending 31 December 2024 and 2025, the total annual rental payable by the Company to CSAH under the New Asset Lease Framework Agreement is RMB334.9348 million, which was determined based on the results of the rental evaluation.

According to IFRS 16 – *Leases*, the Group, as the lessee, shall recognise a lease as a right-of-use asset and a lease liability in the consolidated statement of financial position of the Group. As such, the proposed lease transactions contemplated under the New Asset Lease Framework Agreement shall be regarded as an acquisition of asset under the definition of transaction set out in Rule 14.04(1)(a) of the Listing Rules. The aggregate value of the right-of-use asset recognised under the proposed lease transactions contemplated under the New Asset Lease Framework Agreement is RMB617,075,500.

C. On 28 December 2022, the Company entered into a new Property and Land Lease Framework Agreement (the "Property and Land Lease Framework Agreement") with CSAH to renew the property and land lease transactions under the original Property and Land Lease Framework Agreement entered into by the Company and CSAH with a term of three years on 30 December 2019 for a term commencing from 1 January 2023 to 31 December 2025. Pursuant to the Property and Land Lease Framework Agreement, CSAH agreed to (i) lease certain properties, facilities and other infrastructure located in various cities such as Beijing, Shenyang, Chaoyang, Dalian, Changchun, Harbin, Jilin, Urumqi and overseas locations held by CSAH or its subsidiaries to the Company for office use related to the civil aviation business development; and (ii) lease certain lands located in Shenyang, Chaoyang, Dalian, Changchun, Harbin and Urumqi by leasing the land use rights of such lands to the Company for the purposes of civil aviation and related businesses of the Company. The annual rental is determined after arm's length negotiation between the parties, based on the fair market rental of the relevant properties, facilities, infrastructure and lands. In addition, CSAH agreed that the annual rental shall not be higher than the prevailing market rental for properties, facilities, infrastructure and lands located at similar locations. The annual aggregate amount of rent payable by the Company to CSAH under the Property and Land Lease Framework Agreement for each of the three years ending 31 December 2023, 2024 and 2025 is RMB105.40 million, which was determined with reference to the Rental Assessment Results. For the year ended 31 December 2023, the rental incurred by the Group amounted to RMB105 million pursuant to the Property and Land Lease Framework Agreement.

According to IFRS 16 – *Leases*, the Group, as the lessee, shall recognise a lease as a right-of-use asset and a lease liability in the consolidated statement of financial position of the Group. As such, the proposed lease transactions contemplated under the Property and Land Lease Framework Agreement should be regarded as an acquisition of asset under the definition of transaction set out in Rule 14.04(1)(a) of the Listing Rules. The aggregate value of the right-of-use asset recognised under the proposed lease transactions contemplated under the Property and Land Lease Framework Agreement is RMB281,086,012.70.

D. On 28 October 2022, the Company entered into the 2023-2025 Financing and Leasing Services Framework Agreement with CSA Leasing, an associate of CSAH, to renew the transactions under the 2020-2022 Financing and Leasing Services Framework Agreement for a period of three years from 1 January 2023 to 31 December 2025.

CSA Leasing agreed to continue to provide financial leasing services to the Company for leasing aircraft, leasing aircraft, related assets and leasing aviation-related equipment, and operating leasing services to the Company for certain aircraft, helicopters and engines, as the Company deems appropriate and in the interests of the Company and its shareholders as a whole, in accordance with the terms and conditions of the 2023-2025 Financial and Leasing Services Framework Agreement and the related implementation agreements formulated thereunder.

(a) The subject matter of the financial leasing transactions under the 2023-2025 Financial and Leasing Services Framework Agreement includes the lease of aircraft, the lease of simulators and the lease of aviation related equipment (including some of the aircraft, simulators and aviation-related equipment that the Company plans to introduce from 1 January 2023 to 31 December 2025, which is subject to adjustment from time to time). The total principal amount of the finance leasing transaction shall not exceed 100% of the consideration for the purchase of the subject matter (including aircraft, simulators and aviation-related equipment). The applicable interest rate will be further determined and negotiated by the Company and CSA Leasing, with reference to the results of the invitation bidding or inquiry of the Company for financing of aircraft, simulators and aviation-related equipment, and certain preconditions shall be met. The rent is the repayment of the principal and interest of the subject matter under the finance lease transaction.

The lease terms of the subject matter under the 2023-2025 Financial and Leasing Services Framework Agreement will be agreed upon when the separate finance lease agreements are entered into. Based on similar transactions in the past, the lease terms of the leased aircraft under the different finance lease agreements will be ten years. According to the practice of the aviation industry, the lease term of the simulator will be ten years. The respective handling fees for each of the leased aircraft, the leased simulators and the leased aviation related equipment which is not more than 1% of the principal of each leased aircraft, leased simulators and leased aircraft related equipment, respectively will be paid by the Company to CSA Leasing before the commencement of their respective delivery dates or on the agreed dates after each the respective delivery date.

On the assumption that (i) the maximum aggregate transaction amount (including the principal, interest payable and handling fee) of the aircraft finance lease transactions shall not exceed 60% of the aggregate amount (including the principal, interest payable and handling fee) of all the aircraft planned to be introduced under the Company's introduction plan from 2023 to 2025; and (ii) the maximum aggregate transaction amount of the finance lease of the simulators and the aviation related equipment shall not exceed total amount of the simulators and the aviation related equipment to be introduced under the Company's introduction plan from 2023 to 2025, the proposed total rental amount (including principal and interest) and handling fee under the finance lease transactions for the three years ending 31 December 2023, 2024 and 2025 are US\$4,133.27 million (or the equivalent amount in RMB), US\$4,132.98 million (or equivalent amount in RMB) and US\$3,628.68 million (or equivalent amount in RMB). Under IFRS 16, the Company (including wholly-owned or controlled subsidiaries of the Company or its wholly-owned or controlled subsidiaries) as lessee under the 2023-2025 Financing and Leasing Services Framework Agreement, whose finance lease transactions will be recognised as right-of-use assets. For the years ending 31 December 2023, 2024 and 2025, the proposed finance lease caps under the 2023-2025 Financing and Leasing Services Framework Agreement are US\$3,361 million (or equivalent amount in RMB), US\$3,331 million (or equivalent amount in RMB) and US\$2,896 million (or equivalent amount in RMB).

For the year ended 31 December 2023, the total rental amount (including principal and interest) and handling fee for the finance lease transactions in relation to leasing aircraft and other flight equipment under the 2023-2025 Financing and Leasing Services Framework Agreement amounted to RMB7,494 million. The right-of-use assets calculated by discounting the above total rental amount (including principal and interest) and handling fee were RMB6,561 million.

(b) The subject matter of the operating leasing transactions under the 2023-2025 Financing and Leasing Services Framework Agreement includes aircraft (including brand new aircraft and middle-aged and old aircraft disposed of by the Company by way of sale and leaseback), engines and aviation related equipment under the introduction program borrowed by the Company under operating leases from 1 January 2023 to 31 December 2025. The rental rates will be further determined and negotiated between the Company and CSA Leasing, subject to the results of the Company's invitation to bid or request for quotations for the leasing of aircraft, engines and aviation related equipment, and subject to the satisfaction of certain conditions.

During the lease period, CSA Leasing owns the aircraft, engines and aviation-related equipment and the Company has the right to use the aircraft, engines and aviation-related equipment. Upon the expiration of the lease term, the Company shall return the aircraft, engines and aviation-related equipment to CSA Leasing.

On the assumption (i) that the total transaction cap (including principal, interest and handling fee) for aircraft operating lease transactions will not exceed 50% of the total amount of all aircraft planned to be introduced under the introduction plan; and (ii) the total transaction cap for operating leases of engines and aviationrelated equipment will not exceed the total amount of engines and aviation-related equipment planned to be introduced under the Company's introduction plan from 2023 to 2025, the proposed maximum annual rental expense under operating lease transactions for the three years ending 31 December 2023, 2024 and 2025 are US\$197 million (or equivalent amount in RMB), US\$356 million (or equivalent amount in RMB) and US\$486 million (or equivalent amount in RMB), respectively. The total proposed maximum rental under operating lease transactions for the three years ending 31 December 2023, 2024 and 2025 are US\$1,524 million (or equivalent amount in RMB), US\$1,436 million (or equivalent amount in RMB) and US\$1,119 million (or equivalent amount in RMB), respectively. Pursuant to IFRS 16, the operating lease transactions by the Company as lessee under the 2023-2025 Finance and Lease Service Framework Agreement will be recognised as right-of-use assets, the proposed caps for the Operating Lease for the years ending 31 December 2023, 2024 and 2025 under the 2023-2025 Finance and Lease Service Framework Agreement are US\$1,262 million (or the equivalent amount in RMB), US\$1,174 million (or the equivalent amount in RMB) and US\$916 million (or the equivalent amount in RMB), respectively.

For the year ended 31 December 2023, the Company paid the rental fees (namely actual amount of rental fees payable to CSA Leasing by the Company each year, including twelve-month rental fees for current aircraft, helicopters and engines as well as newly added aircraft, helicopters and engines during the year) of RMB574 million in the operating lease transactions under the 2023-2025 Financing and Leasing Services Framework Agreement. For the year ended 31 December 2023, the total rental amount for new aircraft and helicopters (leased by the Company from CSA Leasing on an annual basis under operating leases for a period of two to twelve years) and the right-of-use assets calculated by discounting the aforementioned rental amount were RMB 0 million.

(6) Share Issuance in 2020

On 27 December 2019, the Company's 2019 second extraordinary general meeting, the 2019 first class meeting for holders of A shares, and the 2019 first class meeting for holders of H shares considered and approved the resolution to issue to CSAH not more than 2,453,434,457 A shares (including 2,453,434,457 A shares) ("**2020 A Share Issuance**") and to enter into the A shares subscription agreement with CSAH and the resolution to issue not more than 613,358,614 H shares (including 613,358,614 H shares) to Nan Lung (a wholly-owned subsidiary of CSAH) ("**2020 H Share Issuance**") and to enter into the H shares subscription agreement with Nan Lung. The proceeds from the 2020 A Share Issuance shall be utilised in the procurement of aircraft and the repayment of the Company's borrowings, and the proceeds from the 2020 H Share Issuance shall be utilised to supplement the general working capital of the Company.

On 15 April 2020, the Company issued 608,695,652 H shares in total to Nan Lung at the issue price of HK\$5.75 per H share pursuant to the subscription agreement dated 30 October 2019 entered into between Nan Lung and the Company. The net price of each new H share issued under the 2020 H Share Issuance was HK\$5.74 per H share. The gross proceeds and the net proceeds raised from the 2020 H Share Issuance was HKD3,499,999,999 and RMB3,175,094,454.53 respectively. As at 31 December 2022, all proceeds raised from the 2020 H Share Issuance has been utilised. The use of proceeds utilised was consistent with the intended use of proceeds as previously disclosed.

On 18 June 2020, the Company issued 2,453,434,457 A Shares in total to CSAH at the issue price of RMB5.21 per A Share pursuant to the subscription agreement dated 30 October 2019 entered into between the Company and CSAH. The net price of each new A Share issued under the 2020 A Share Issuance was RMB5.21 per A Share. The use of proceeds utilised was consistent with the intended use of proceeds as previously disclosed.

Gross proceeds and the use of proceeds from 2020 A Shares Issuance are as follows:

Gross proceeds from the 2020 A Share Issuance (RMB)	Intended use of the proceeds as previously disclosed	Utilised proceeds as of 31 December 2023 (RMB)	Unutilised proceeds as of 31 December 2023 (RMB)	Expected timeline for the use of unutilised proceeds
12,782,393,520.97	Procurement of aircraft	8,070,415,000.31	1,205,670,313.11	On or before 31 December 2024
	Repayment of the Company's borrowings	3,500,000,000.00	0	N/A

Note: The total amounts of funds raised from 2020 Non-public Issuance of A Shares was RMB12,782,393,520.97. After deducting the underwriting expenses of RMB2,000,000.00 (including VAT), the net cash subscription amount actually received was RMB12,780,393,520.97. After deducting other issuance expenses of RMB4,308,207.55 (including VAT) paid by the Company from the net cash subscription amounts, the actual net proceeds raised was RMB12,776,085,313.42.

(7) A Share Convertible Bonds Issuance

On 14 May 2020, the thirteenth meeting of the eighth session of the Board of the Company considered and approved, among others, the relevant resolutions on the issuance plan of the convertible corporate bonds in the total amount of not more than RMB16 billion (including RMB16 billion) which are convertible into new A shares and proposed to be issued by the Company within the PRC (the "**A Share Convertible Bonds**") and the possible subscription for the A Share Convertible Bonds by CSAH.

On 15 October 2020, the Company has completed the public issuance of 160 million A Share Convertible Bonds in the total amount of RMB16 billion with a nominal value of RMB100 each and the initial conversion price of RMB6.24 per share, out of which CSAH subscribed for 101,027,580 A Share Convertible Bonds. The A Share Convertible Bonds were listed on the SSE on 3 November 2020.

On 21 April 2021, the conversion of the A Share Convertible Bonds was commenced, with the initial conversion price being RMB6.24 per share and the conversion period being from 21 April 2021 to 14 October 2026. With effect from 28 November 2022, the conversion price was adjusted to RMB6.17 per share.

The use of proceeds utilised was consistent with the intended use of proceeds as previously disclosed.

Gross proceeds from the A Shares Convertible Bonds issuance (RMB)	Intended use of the proceeds as previously disclosed	Utilised proceeds as of 31 December 2023 (RMB)	Unutilised proceeds as of 31 December 2023 (RMB)	Expected timeline for the use of unutilised proceeds
16,000,000,000.00	Purchasing aircraft and aviation material, aviation equipment and maintenance projects	9,355,821,287.97	1,187,554,120.03	On or before 30 September 2025 ^(Note 1)
	Introduction of spare engines	636,228,511.72	0	Not applicable
	Supplementing working capital	4,800,000,000.00	0	Not applicable

Gross proceeds and the use of proceeds from the issuance of the A Share Convertible Bonds are as follows:

Notes: 1. The expected timeline for the use of un-utilised proceeds is determined based on the expected time for the Group's purchasing of aviation material and aircraft maintenance as at the date of this report.

2. The total amount of funds raised from 2020 Public Issuance of A Share Convertible Bonds was RMB16,000,000,000.00. After deducting the underwriting expenses of RMB17,691,726.00 (including VAT), the net cash subscription amount actually received was RMB15,982,308,274.00. After deducting other issuance expenses of RMB2,704,354.28 (including VAT) paid by the Company from the net cash subscription amount, the actual net proceeds raised was RMB15,979,603,919.72.

As of 31 December 2023, the A Share Convertible Bonds with a nominal value of RMB5,896,314,000 were outstanding. If the outstanding A Share Convertible Bonds were fully converted during the reporting period based on the conversion price of RMB6.17 per share, the Company would have issued approximately 955,642,463 A shares and the total issued shares of the Company would have increased to approximately 19,076,549,269 shares, while the shares held by the controlling shareholder of the Company, CSAH, would have decreased to approximately 63.18% of the total issued shares of the Company. The A Share Convertible Bonds may be conditionally redeemed by the Company during the conversion period. It is expected that the full redemption of the outstanding A Share Convertible Bonds during the reporting period would not have material adverse impact on the financial and liquidity position of the Company. Please refer to note 18 and note 27 to the financial statements for the dilution impact on loss per share may be brought by the full conversion of the outstanding A Share Convertible Bonds.

(8) Proposed Share Issuance

On 31 May 2023, the Board of the Company resolved to put forward to the extraordinary general meeting and class meetings to approve and authorise the Board of the Company to issue not more than 5,436,269,319 new A Shares (including 5,436,269,319 A Shares) to not more than 35 specific investors (including CSAH) at the A Share subscription price (the "A Share Issuance"), and as part of the A Share Issuance, to enter into the A Share subscription agreement (the "A Share Subscription Agreement") with CSAH, pursuant to which CSAH will subscribe for new A Shares at the A Share subscription price in the amount of not less than RMB5,000 million and not more than RMB10,000 million. The total funds to be raised from the A Share Issuance will be not more than RMB17,500 million (including RMB17,500 million), which will be utilised to purchase new aircraft and supplement the general working capital of the Company. On the same day, the Board of the Company also resolved to put forward to the extraordinary general meeting to approve the issuance of not more than 855,028,969 new H Shares (including 855,028,969 H Shares) to Nan Lung (a wholly-owned subsidiary of CSAH) at the H Share subscription price (the "H Share Issuance", together with the "A Share Issuance" referred to as the "Proposed Share Issuance") and to enter into the H Share subscription agreement (the "H Share Subscription Agreement") with Nan Lung, and the total funds to be raised from the Issuance will be utilised to supplement the general working capital of the Company. The total funds to be raised from the H Share Issuance will be not more than HK\$2,900 million (including HK\$2,900 million). The aggregate nominal value of the new A Shares and new H Shares to be issued under the Proposed Share Issuance is not more than RMB6,291,298,288. The net price of each new A Share and new H Share to be issued under the Proposed Share Issuance will be determined and disclosed upon completion of the A Share Issuance and the H Share Issuance, respectively, as well as the determination of the relevant expenses incurred or to be incurred in relation to the Proposed Share Issuance in accordance with the requirements of the Listing Rules. The A Share Issuance and the H Share Issuance are not inter-conditional upon each other. The new A Shares to be issued pursuant to the A Share Issuance will be allotted and issued under the specific mandate sought from the independent shareholders at the extraordinary general meeting and class meetings. The new H Shares to be issued pursuant to the H Share Issuance will be allotted and issued under the general mandate, and are subject to independent shareholders' approval at the extraordinary general meeting.

The other specific investors for the A Share Issuance shall include securities investment and fund management companies, securities companies, trust companies, financial companies, insurance institutional investors, qualified foreign institutional investors, and other domestic legal entity investors, natural persons or other qualified investors that satisfy the requirements of CSRC. Securities investment and fund management company, securities company, qualified foreign institutional investor and Renminbi qualified foreign institutional investor subscribing for the Shares through more than two products under their management shall be regarded as one subscriber under the A Share Issuance. Trust companies, as subscribers under the A Share Issuance, are limited to use their own funds to subscribe for the Shares.

The A Share subscription price shall be not less than the higher of (i) 80% of the average trading price of the A Shares as quoted on the Shanghai Stock Exchange in the 20 trading days immediately prior to the first day of the A Share Issuance period (the "Price Benchmark Date"), and (ii) the latest audited net asset value per Share attributable to equity shareholders of the Company prior to the issuance (rounded up to the nearest two decimal places). The average trading price of the A Shares in the 20 trading days preceding the Price Benchmark Date of new A Shares equals to the total trading amount of A Shares traded in the 20 trading days preceding the Price Benchmark Date divided by the total volume of A Shares traded in the 20 trading days preceding the Price Benchmark Date divided by the total volume of A Shares traded in the 20 trading days preceding the Price Benchmark Date divided by the total volume of A Shares traded in the 20 trading days preceding the Price Benchmark Date divided by the total volume of A Shares traded in the 20 trading days preceding the Price Benchmark Date divided by the total volume of A Shares traded in the 20 trading days preceding the Price Benchmark Date divided by the total volume of A Shares traded in the 20 trading days preceding the Price Benchmark Date divided by the total volume of A Shares traded in the 20 trading the Price Benchmark Date divided by the total volume of A Shares traded in the 20 trading trade of the A Share Issuance, the abovementioned audited net asset value per Share will be adjusted accordingly. Where there are ex-right or ex-dividend events including distribution of cash dividend, bonus issue and transfer to share capital reserve during the period from the balance sheet value per Share will be adjusted accordingly. Where there are ex-right or ex-dividend events including distribution of cash dividend, bonus issue and transfer to share capital from capital reserve during the period from the Price Benchmark Date to the date of the A Share Issuance, th

- 1. When distributing cash dividends only, the adjustment formula will be: $P_1 = P_0 D$
- 2. When issuing bonus shares or capitalising capital reserve, the adjustment formula will be: $P_1 = P_0/(1 + N)$
- 3. When distributing cash dividends, issuing bonus shares or capitalising capital reserve were performed simultaneously, the adjustment formula will be: $P_1 = (P_0 D)/(1 + N)$

where P_1 represents the adjusted issue price, P_0 represents the issue price before adjustment, D represents cash dividends per Share and N represents the number of bonus shares per Share or number of Shares resulting from capitalisation of capital reserve to be issued for each Share. Based on the above pricing mechanism, the final A Share subscription price will be determined by the Board or its authorised person(s) within the authorisation of the extraordinary general meeting upon discussions with the sponsor (the lead underwriter) based on the subscription quotations in accordance with the relevant laws and regulations and the requirements of regulatory authorities after the A Share Issuance has been reviewed and approved by the SSE and approved by the CSRC for registration.

The H Share subscription price shall be the higher of (i) the average trading price of the H Shares as quoted on the Stock Exchange in the 20 Hong Kong trading days immediately prior to the date of the Board meeting approving the H Share Issuance (i.e., 31 May 2023, the "Board Meeting Date"), and (ii) the latest audited net asset value per Share attributable to equity shareholders of the Company in HK\$ calculated based on the median exchange rate announced by the People's Bank of China on the Board Meeting Date (HK\$1=RMB0.90372) (rounded up to the nearest two decimal places) prior to the H Share Issuance. The average trading price of the H Shares in the 20 Hong Kong trading days preceding the Board Meeting Date equals to the total trading amount of H Shares traded in the 20 Hong Kong trading days preceding the Board Meeting Date divided by the total volume of H Shares traded in the 20 Hong Kong trading days preceding the Board Meeting Date. Where there are any ex-right or ex-dividend events, including distribution of dividend, bonus issue, rights issue, and transfer to share capital from capital reserve, during the period from the balance sheet date of the Company's latest audited financial report to the date of issuance of such new H Shares, the abovementioned audited net asset value per Share attributable to equity shareholders of the Company will be adjusted accordingly. The average trading price of the H Shares in the 20 Hong Kong trading days preceding the Board Meeting Date is HK\$4.98 per Share. Where there are ex-right or ex-dividend events including distribution of dividend, bonus issue, rights issue, and transfer to share capital from capital reserve during the period from the Board Meeting Date to the date of issue of the new H Shares, the H Share subscription price shall be adjusted in view of the ex-right or ex-dividend events. The adjustment methods are set out as follows:

- 1. When distributing cash dividends only, the adjustment formula will be: $P_1 = P_0 D$
- 2. When issuing bonus shares or capitalising capital reserve, the adjustment formula will be: $P_1 = P_0/(1 + N)$
- 3. When conducting rights issue, the adjustment formula will be: $P_1 = (P_0 + A \times K)/(1 + K)$
- 4. When distributing cash dividends, issuing bonus shares or capitalising capital reserve, and conducting rights issue were performed simultaneously, the adjustment formula will be: $P_1 = (P_0 D + A \times K)/(1 + K + N)$

where P_0 represents the issue price before adjustment, P_1 represents the adjusted issue price, D represents cash dividends per Share, N represents the number of bonus shares per Share or number of Shares resulting from capitalisation of capital reserve to be issued for each Share, K represents the number of rights shares to be issued for each Share, and A represents the subscription price of the rights shares.

In addition, pursuant to Rule 13.36(5) of the Listing Rules, the H Share subscription price shall not represent a discount of 20% or more to the higher of (i) the closing price of the H Shares on the date of the H Share Issuance being approved by the Board (i.e. 31 May 2023), and (ii) the average closing price of the H Shares in the five trading days immediately prior to the date of such Board's approval. Accordingly, the H Share subscription price in any event shall be higher than HK\$3.744, which represents a discount of 20% of the higher of:

- (a) the closing price of HK\$4.51 per H Share quoted on the Stock Exchange on the date of the H Share Subscription Agreement; and
- (b) the average closing price of HK\$4.68 per H Share as quoted on the Stock Exchange for the five trading days immediately prior to the date of the H Share Subscription Agreement.

The proceeds from the Proposed Share Insurance, after deduction of expenses for issuance, will be used to purchase new aircraft and supplement the general working capital, which will be able to expand the scale of the Company's fleet, optimise the age structure of the aircraft, enhance the level of aviation capacity, and lay the foundation for increasing the frequency density of existing flight routes and opening new flight routes, as well as to enhance the capital strength and asset volume of the Company and alleviate the pressure brought by the capital demand from the daily operation of the Company. At the same time, the availability of the raised funds will help consolidate the Company's foundation of business development, strengthen the Company's core competitiveness and profitability, promote the sustained and rapid growth of the Company's principal business, provide capital guarantee for the Company's further expansion and growth, which has important strategic significance for the realisation of the Company's long-term sustainable development. As CSAH and Nan Lung are willing to inject further funding to the Company, the Directors consider that it is in the interests of the Company to raise capital directly from CSAH and Nan Lung by way of issuance to specific investors.

The A Shares Subscription Agreement shall take effect after the satisfaction of the following conditions:

- the approval of the Board, the approval at the extraordinary general meeting and Shareholders class meetings of the A Share Issuance under the A Shares Subscription Agreement have been obtained;
- (2) the approval by the board of directors of CSAH or the regulatory authority stipulated in the articles of association of CSAH of the subscription of the new A Shares under the A Shares Subscription Agreement by CSAH has been obtained;
- (3) all necessary licences, authorisations, permits, consents and other forms of approvals from the relevant approval authorities, including but not limited to the competent authorities performing the duties of supervision and administration of state-owned assets, for the A Share Issuance contemplated under the A Shares Subscription Agreement have been obtained; and
- (4) the A Share Issuance has been approved by the Shanghai Stock Exchange and approved by the CSRC for registration.

The H Shares Subscription Agreement shall take effect after the satisfaction of the following conditions:

- the approval of the Board and the approval of the shareholders of the Company at the extraordinary general meeting of the H Share Issuance under the H Share Subscription Agreement have been obtained;
- the approvals by the respective boards of directors of Nan Lung and CSAH of the subscription of new H Shares under the H Share Subscription Agreement by Nan Lung have been obtained;
- (3) all necessary licences, authorisations, permits, approval, filing and other related pre-approval or registration processes from the relevant approval authorities, including but not limited to the competent authorities performing the duties of supervision and administration of state-owned assets, CSRC and the Stock Exchange, for the H Share Issuance contemplated under the H Shares Subscription Agreement have been obtained; and
- (4) the Listing Committee of the Stock Exchange granting approval for the listing of, and permission to deal in, the new H Shares.

On 3 August 2023, the aforesaid A Share Issuance and H Share Issuance were considered and approved at the Company's 2023 second extraordinary general meeting, the 2023 first class meeting for holders of A shares, and the 2023 first class meeting for holders of H shares. As at the date of this report, no A Shares or H Shares have been issued pursuant to the Proposed Share Issuance. For details of the Proposed Share Issuance, please refer to the announcement of the Company dated 31 May 2023 and the circular of the Company dated 19 June 2023.

Annual Confirmations

The Company has confirmed that the execution and enforcement of the implementation agreements under the continuing connected transactions above for the year ended 31 December 2023 has followed the pricing principles of such continuing connected transactions.

The independent non-executive Directors of the Company have confirmed to the Board that they have reviewed all non-exempt continuing connected transactions and are of the view that:

- (a) those transactions were conducted in the ordinary and usual course of business of the Group;
- (b) those transactions were entered into on normal commercial terms or better; and
- (c) those transactions were conducted in accordance with the relevant agreement governing them on terms that were fair and reasonable and in the interests of the shareholders of the Company as a whole.

The Company's auditor was engaged to report on the Group's continuing connected transactions in accordance with Hong Kong Standard on Assurance Engagements 3000 (Revised) "Assurance Engagements Other Than Audits or Reviews of Historical Financial Information" and with reference to Practice Note 740 "Auditor's Letter on Continuing Connected Transactions under the Hong Kong Listing Rules" issued by the Hong Kong Institute of Certified Public Accountants. The auditor has issued their unmodified letter containing the auditor's findings and conclusions in respect of the continuing connected transactions disclosed by the Group in the Annual Report in accordance with Rule 14A.56 of the Listing Rules. The Company's auditor has indicated that:

- (a) nothing has come to their attention that causes them to believe that the disclosed continuing connected transactions have not been approved by the Company's board of directors.
- (b) for transactions involving the provision of goods or services by the Group, nothing has come to their attention that causes them to believe that the disclosed continuing connected transactions were not, in all material respects, in accordance with the pricing policies of the Group.
- (c) nothing has come to their attention that causes them to believe that the disclosed continuing connected transactions were not entered into, in all material respects, in accordance with the relevant agreements governing such transactions.
- (d) with respect to the aggregate amount of each of the aforementioned continuing connected transactions, nothing has come to their attention that causes them to believe that the disclosed continuing connected transactions have exceeded the annual cap as set by the Company.

Save as disclosed above, none of the other related party transactions as disclosed in note 50 to the financial statements prepared under IFRS Accounting Standards constituted connected transactions or continuing connected transactions which are required to be disclosed in accordance with the Listing Rules. The Company has complied with the disclosure requirements of Chapter 14A of Listing Rules in respect of the connected transactions and continuing connected transactions.

Donations

For the year ended 31 December 2023, the Group made donations for charitable purposes with an amount of RMB2.3 million.

Designated Deposits and Overdue Time Deposits

As of 31 December 2023, the Group's deposits placed with financial institutions or other parties did not include any designated deposits, or overdue time deposits for which the Group failed to receive repayments.

Material Litigation

As at 31 December 2023, the Group was not involved in any material litigation.

Subsequent Events

From the end of the reporting period to the issue date of this report, there are no subsequent events that have significant impact on the Group.

Auditors

A resolution is to be proposed at the forthcoming annual general meeting of the Company for the appointment of KPMG Huazhen LLP to provide professional services to the Company for its domestic financial reporting and internal control reporting, U.S. financial reporting and internal control reporting for the year 2024 and the appointment of KPMG to provide professional services to the Company for its Hong Kong financial reporting for the year 2024. There has been no change in the Company's auditors in the past three years.

By order of the Board Ma Xu Lun Chairman

Guangzhou, the PRC 27 March 2024

CHANGES IN THE SHARE CAPITAL, SHAREHOLDERS' PROFILE AND DISCLOSURE OF INTERESTS

I. CHANGE IN SHARE CAPITAL

(I) Changes in Shareholdings

1. Changes in Shareholdings

Unit: Share

		31 December	Increase/decr the year 2	0	31 Decembe	er 2023		
		Percentage				Percenta		
		Number	(%)	Number	Subtotal	Number	(%)	
I.	Shares subject to restrictions on sales	3,257,005,885	17.97	-2,453,434,457	-2,453,434,457	803,571,428	4.43	
1.	Shares held by state- owned legal persons	3,257,005,885	17.97	-2,453,434,457	-2,453,434,457	803,571,428	4.43	
Π.	Shares not subject to restrictions on sales	14,863,886,825	82.03	2,453,448,553	2,453,448,553	17,317,335,378	95.57	
1.	RMB ordinary shares	10,219,889,517	56.40	2,453,448,553	2,453,448,553	12,673,338,070	69.94	
2.	Overseas listed foreign shares	4,643,997,308	25.63	0	0	4,643,997,308	25.63	
Ⅲ.	Total number of shares	18,120,892,710	100.00	14,096	14,096	18,120,906,806	100.00	

2. Description of Change in Shares

The Company publicly issued RMB16 billion Convertible Bonds with the bond abbreviation of "Nanhang Convertible Bonds (南航 轉債)" on 15 October 2020. During the reporting period, the total number of shares being converted by the holders of "Nanhang Convertible Bonds (南航轉債)" was 14,096 shares.

During the reporting period, the 2,453,434,457 A shares issued by the Company to CSAH in a non-public issuance on 17 June 2020 were released due to the expiration of the lock-up period.

3. Other Information Considered to be Disclosable by the Company or Required to be Disclosed by the Securities Regulatory Authorities

Nil.

CHANGES IN THE SHARE CAPITAL, SHAREHOLDERS' PROFILE AND DISCLOSURE OF INTERESTS

(II) Changes in Shares Subject to Trading Restrictions

Unit: Share

Name of shareholders (in full)	Number of shares subject to lock-up at the beginning of the year	Number of shares unlocked during the year	Increase in number of shares subject to lock-up during the year	Number of shares subject to lock-up at the end of the year	Reasons for lock-up	Date of unlocking
China Southern Air Holding Company Limited	2,453,434,457	2,453,434,457	0	0	Non-public Issuance of shares subject to trading restrictions	19 June 2023
China Southern Air Holding Company Limited	803,571,428	0	0	803,571,428	Non-public Issuance of shares subject to trading restrictions	24 November 2025
Total	3,257,005,885	2,453,434,457	0	803,571,428	/	/



II. Particulars of Shareholders and De Facto Controller

(I) Total Number of Shareholders

As at the end of the reporting period, total number of ordinary shareholders of the Company was 168,806. As of 29 February 2024, total number of ordinary shareholders of the Company was 161,769.

(II) Particulars of Shareholdings

1. Particulars of the top ten shareholders

Unit: Share

Particulars of the top ten shareholders							
					Status of plect or frozer	•	
Name of the shareholders (in full)	Increase/ (decrease) during the reporting period	Total number of shares held at the end of reporting period	Shareholding percentage (%)	Number of shares subject to trading restrictions	Status of shares	Number	Capacity of shareholders
China Southern Air Holding Company Limited	0	9,404,468,936	51.90	803,571,428	Nil	0	Stated-owned legal entity
Nan Lung Holding Limited	0	2,612,124,036	14.41	0	Nil	0	Stated-owned legal entity
HKSCC Nominees Limited	561,890	1,750,923,727	9.66	0	Unknown	-	Overseas legal entity
Hong Kong Securities Clearing Company Limited	18,724,218	616,953,529	3.40	0	Nil	0	Overseas legal entity
China Securities Finance Corporation Limited	0	320,484,148	1.77	0	Nil	0	Stated-owned legal entity
American Airlines, Inc.	0	270,606,272	1.49	0	Nil	0	Overseas legal entity
China National Aviation Fuel Group Corporation	(176,000)	261,685,354	1.44	0	Nil	0	Stated-owned legal entity
Spring Airlines Co., Ltd.	(115,200)	140,296,361	0.77	0	Nil	0	Domestic non-stated-owned legal entity
China Structural Reform Fund Co., Ltd.	(107,039,558)	72,077,475	0.40	0	Nil	0	Stated-owned legal entity
Industrial Bank Co., Ltd. – Guangfa Ruiyi Leading Hybrid Securities Investment Fund	945,300	70,644,579	0.39	0	Nil	0	Domestic non-stated-owned legal entity

CHANGES IN THE SHARE CAPITAL, SHAREHOLDERS' PROFILE AND DISCLOSURE OF INTERESTS

2. Particulars of the top ten shareholders not subject to trading restrictions

Unit: Share

	Number of	Type and numbe	r of shares
Name of the shareholders	tradable shares not subject to trading restrictions	Type of shares	Number
China Southern Air Holding Company Limited	8,600,897,508	RMB ordinary shares	8,600,897,508
Nan Lung Holding Limited	2,612,124,036	Overseas listed foreign shares	2,612,124,036
HKSCC Nominees Limited	1,750,923,727	Overseas listed foreign shares	1,750,923,727
Hong Kong Securities Clearing Company Limited	616,953,529	RMB ordinary shares	616,953,529
China Securities Finance Corporation Limited	320,484,148	RMB ordinary shares	320,484,148
American Airlines, Inc.	270,606,272	Overseas listed foreign shares	270,606,272
China National Aviation Fuel Group Corporation	261,685,354	RMB ordinary shares	261,685,354
Spring Airlines Co., Ltd.	140,296,361	RMB ordinary shares	140,296,361
China Structural Reform Fund Co., Ltd.	72,077,475	RMB ordinary shares	72,077,475
Industrial Bank Co., Ltd. – Guangfa Ruiyi Leading Hybrid Securities Investment Fund	70,644,579	RMB ordinary shares	70,644,579
Description of special repurchase account among the top ten shareholders	N/A		
Description of the voting rights entrusted by the above shareholders, the voting rights the above shareholders are entrusted with, the voting rights the above shareholders abstained from	N/A		
Explanation of the related party relationship or concert party relationship of the above shareholders	through its wholly-ov Lung and Perfect Li	2,648,836,036 H shares of wned subsidiaries in Hong I nes (Hong Kong) Limited. T her related party relationship	Kong, namely Nan he Company is
Description of holders of preference shares with voting rights restored and the number of shares held	N/A		

Particulars of the top ten shareholders not subject to trading restrictions



3. Particulars of the top ten shareholders subject to trading restrictions and the conditions of trading restrictions

Unit: Share

		Number of	Listing status of sha	res which are subje	ect to trading restrictions
No.	Name of the shareholders	shares held subject to trading restrictions	Eligible listing time	Number of new listed shares	Conditions for trading restrictions
1	China Southern Air Holding Company Limited	803,571,428	24 November 2025	803,571,428	Non-public Issuance of shares subject to trading restrictions
or c	nation of the related party relationship concert party relationship of the above reholders		gate 2,648,836,036 H s ong Kong, namely Nan Lu		any through its wholly-owned (Hong Kong) Limited.

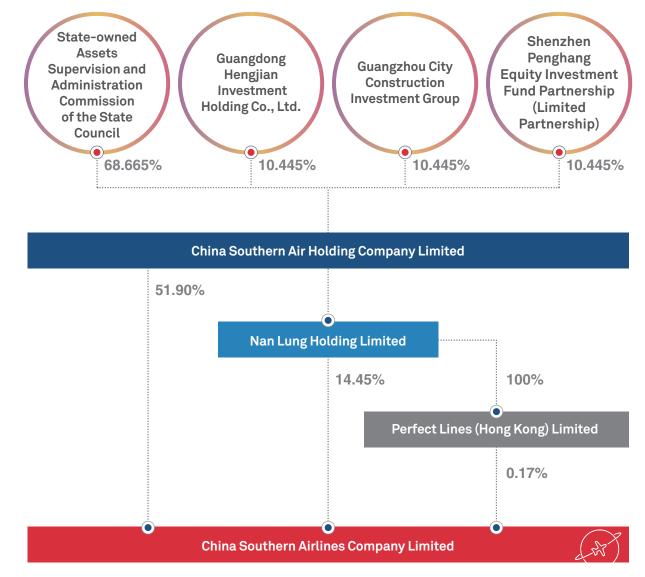
4. Strategic investors or general legal entities becoming one of the top ten shareholders of the Company as a result of placing of new shares

Nil.

CHANGES IN THE SHARE CAPITAL, SHAREHOLDERS' PROFILE AND DISCLOSURE OF INTERESTS

III. The Controlling Shareholders or De Facto Controllers

The chart below indicates the ownership and controlling relationship between the Company and de facto controllers:



IV. Disclosure of Interests

As at 31 December 2023, to the best knowledge of the Directors, chief executive and Supervisors of the Company, the following persons (other than the Directors, chief executive or Supervisors of the Company) had interests or short positions in the shares (the "Shares") or underlying shares of the Company which are required to be recorded in the register of the Company required to be kept under section 336 of the SFO:

Name of shareholders	Capacity	Types of Shares	Number of Shares held	Approximate % of the total issued A Shares (Note 5)	Approximate % of the total issued H Shares (Note 5)	Approximate % of the total issued share capital of the Company (Note 5)
CSAH	Beneficial owner	A Shares	14,840,738,255 (L) (note 1)	110.12%	-	81.90%
	Interest of controlled corporations	H Shares	3,503,865,005 (L) (note 2)	-	75.45%	19.34%
		Subtotal	18,344,603,260 (L)	-	-	101.23%
Nan Lung	Beneficial owner and interest of controlled corporations	H Shares	3,503,865,005 (L) (note 3)	-	75.45%	19.34%
American Airlines Group Inc. (note 4)	Interest of controlled corporations	H Shares	270,606,272 (L)	-	5.83%	1.49%

Notes:

- As at 31 December 2023, CSAH was directly interested in 14,840,738,255 A Shares of the Company, which included 5,436,269,319 A Shares subscribed under the A Shares Subscription Agreement. As at 31 December 2023 and up to the date of this report, those A Shares have not been issued.
- 2. As at 31 December 2023, CSAH was indirectly interested in 3,503,865,005 H Shares of the Company through its controlled corporations Nan Lung and Perfect Lines (Hong Kong) Limited, a wholly-owned subsidiary of Nan Lung, which included 855,028,969 H Shares subscribed under the H Shares Subscription Agreement by Nan Lung. As at 31 December 2023 and up to the date of this report, those H Shares have not been issued.
- 3. As at 31 December 2023, Nan Lung was interested in 3,503,865,005 H Shares of the Company, which included the indirect interests in the 31,150,000 H Shares held through Perfect Lines (Hong Kong) Limited, its wholly-owned subsidiary, and the direct interests in the 3,472,715,005 H Shares (which included not more than 855,028,969 H Shares subscribed under the H Shares Subscription Agreement). As at 31 December 2023 and up to the date of this report, those H Shares have not been issued.
- 4. American Airlines Group Inc. was deemed to be interested in 270,606,272 H Shares by virtue of its 100% control over American Airlines.
- 5. The percentage was calculated according to the relevant total issued A Shares of 13,476,909,498 A Shares, total issued H Shares of 4,643,997,308 H Shares and the total issued Shares of 18,120,906,806 Shares of the Company as at 31 December 2023.

Save as disclosed above, as at 31 December 2023, so far as was known to the Directors, chief executive and Supervisors of the Company, no other person (other than the Directors, chief executive or Supervisors of the Company) had an interest or a short position in the shares or underlying shares of the Company recorded in the register of the Company required to be kept under section 336 of the SFO.

I. Directors, Supervisors, Senior Management

(I) Changes in the Number of Shares held by Directors, Supervisors and Senior Management and their Remuneration

As at the end of the reporting period, the Directors, Supervisors and senior management of the Company were as follows:

Name	Position (note)	Gender	Age	Appointment date for the term of office	Expiry date for the term of office	Number of shares held as at the beginning of the year	Number of shares held as at the end of the year	Increase or decrease of shares during the year	The total remuneration before tax received from the Company during the reporting period (RMB0'000)	Had received remuneration from related party of the Company
Ma Xu Lun	Chairman Executive Director	Male	59	21 December 2020 8 May 2019	up to date up to date	0	0	0	0	Yes
Han Wen Sheng	Executive Director Vice Chairman President	Male	57	8 May 2019 22 June 2021 22 June 2021	up to date up to date up to date	0	0	0	0	Yes
Luo Lai Jun	Executive Director	Male	52	28 December 2022	up to date	0	0	0	0	Yes
Pansy Catilina Chiu King Ho	Independent Director	Female	61	3 August 2023	up to date	0	0	0	8.33	No
Gu Hui Zhong	Independent Director	Male	67	20 December 2017	up to date	0	0	0	20	No
Guo Wei	Independent Director	Male	61	30 April 2021	up to date	0	0	0	20	No
Cai Hong Ping	Independent Director	Male	69	28 December 2022	up to date	0	0	0	20	No
*Liu Chang Le	Independent Director	Male	72	30 April 2021	13 July 2023	0	0	0	11.67	No
Ren Ji Dong	Chairman of Supervisory Committee	Male	59	28 December 2021	up to date	0	0	0	0	Yes
	Supervisor			28 December 2021	up to date					
Lin Xiao Chun	Supervisor	Male	52	8 May 2019	up to date	0	0	0	49.95	Yes
Yang Bin	Supervisor	Male	55	24 November 2021	up to date	0	0	0	100.93	No
*Zhang Zheng Rong	Executive Vice President	Male	61	10 August 2018	28 February 2023	0	0	0	0	Yes
Wu Ying Xiang	Executive Vice President	Female	50	29 June 2020	up to date	0	0	0	0	Yes
Yao Yong	Executive Vice President Chief Accountant Chief Financial Officer	Male	54	20 April 2021	up to date	0	0	0	0	Yes
Gao Fei	Executive Vice President	Male	47	28 February 2023	up to date	0	0	0	0	Yes
Qu Guang Ji	Executive Vice President	Male	54	29 August 2023	up to date	0	0	0	0	Yes
Wu Rong Xin	Executive Vice President	Male	52	30 August 2022	up to date	0	0	0	0	Yes
Chen Wei Hua	Chief Legal Adviser Secretary to the Board	Male	57	16 June 2004 22 September 2022	up to date up to date	0	0	0	9.30	Yes
Li Shao Bin	Chief Training Officer	Male	59	21 June 2019	up to date	0	0	0	113.04	No
Xie Bing	Chief Economist	Male	50	22 September 2022	up to date	0	0	0	0	No
*Feng Hua Nan	COO Flight Safety	Male	61	15 August 2014	28 February 2023	0	0	0	0	No
Wang Ren Jie	Chief Pilot	Male	59	28 February 2023	up to date	0	0	0	211.73	No
*Zhu Hai Long	Chief Operation Officer	Male	60	30 December 2020	27 December 2023		0	0	208.36	No
Li Mian Song	Chief Service Officer	Male	55	26 June 2023	up to date	0	0	0	74.60	No
Li Zhi Gang	Chief Engineer	Male	55	30 August 2022	up to date	0	0	0	113.14	No
Li Ye	COO Flight Safety	Male	51	28 February 2023	up to date	0	0	0	196.57	No
Total	/	/	/	/	/	0	0	0	1,157.62	/

Notes:

- 1. According to performance appraisal plans of the Company, partial remuneration of some Directors, Supervisors and senior management of the Company shall be delayed based on evaluation results, total remuneration set out above includes such delayed remuneration;
- 2. Mr. Wang Ren Jie, Mr. Zhu Hai Long and Mr. Li Ye serve as pilots, so their remunerations are inclusive of crew allowance;
- 3. Ms. Pansy Catilina Chiu King Ho's remuneration has been paid as an independent director of the Company since August 2023, and Mr. Liu Chang Le ceased to be an independent director of the Company since July 2023;
- 4. Mr. Gao Fei's remuneration has been paid by CSAH since March 2023, Mr. Qu Guang Ji's remuneration has been paid by CSAH since September 2023, Mr. Chen Wei Hua's remuneration has been paid by CSAH since February 2023, Mr. Xie Bing's remuneration has been paid by Xiamen Airlines since September 2022, Mr. Wang Ren Jie's remuneration has been paid as chief pilot of the Company since March 2023, Mr. Li Mian Song's remuneration has been paid as the Chief Service Officer of the Company since June 2023, Mr. Li Ye's remuneration has been paid as COO Flight Safety since March 2023, and Mr. Lin Xiao Chun's remuneration has been paid by CSAH since July 2023;
- 5. Mr. Zhang Zheng Rong retired in February 2023, Mr. Feng Hua Nan retired in February 2023, and Mr. Zhu Hai Long retired in December 2023;
- 6. *represents personnel who have already resigned as of the date of this report.

As of 31 December 2023, none of the Directors, Chief Executive or Supervisors of the Company had interests or short positions in the shares, underlying shares and/or debentures (as the case may be) of the Company or any of its associated corporations (within the meaning of Part XV of the SFO) which were required to be notified to the Company and the Stock Exchange pursuant to the SFO (including interests or short positions which are taken or deemed to have under such provisions of the SFO), or which were required to be recorded in the register maintained by the Company pursuant to Section 352 of the SFO, or which were required to be notified to the Company and the Stock Exchange pursuant to be notified to the Company and the Stock Exchange pursuant to the Model Code as set out in Appendix C3 to the Listing Rules.

(II) Changes of Information of Directors or Supervisors and Chief Executive Officer under Rule 13.51B(1) of the Listing Rules

Below is other information required to be disclosed pursuant to Rule 13.51B(1) of the Listing Rules.

Luo Lai Jun ceased to act as Vice Chairman of the seventh Council of China Communications and Transportation Association.

Luo Lai Jun ceased to act as Vice President of the fifth Council of China Air Transport Association.

Luo Lai Jun ceased to act as a non-executive director of TravelSky Technology Limited (a company listed on the Stock Exchange, stock code: 0696).

Ren Ji Dong was appointed as a member of the 14th session of Guangdong Federation of Trade Unions.

Save as disclosed above, to the best of the knowledge, information and belief of the Company after making all reasonable enquiries, there is no other information required to be disclosed pursuant to Rule 13.51B(1) of the Listing Rules.

(III) Remuneration of Directors, Supervisors and Senior Management

The Directors, Supervisors and Senior Management of the Company received remuneration annually. Remuneration of Directors and Supervisors are adjusted and paid pursuant to Administrative Measures on Remuneration of Directors of China Southern Airlines Company Limited and Administrative Measures on Remuneration of Supervisors of China Southern Airlines Company Limited approved at the general meeting. Remuneration of Senior Management are adjusted and paid pursuant to Administrative Measures on Remuneration annually.

During the reporting period, the total remuneration before tax received from the Company by Directors, Supervisors and senior management amounted to RMB11.5762 million (2022: RMB12.0902 million).

The emolument policy of the Directors and senior management of the Company are recommended by the Remuneration and Assessment Committee to the Board, having regard to the Group's operating results, individual performance and comparable market statistics in accordance with the Administrative Measures on Remuneration of Directors and Administrative Measures on Remuneration of Senior Management of the Group.

Details of the remuneration of the Directors, Supervisors and senior management of the Company are set out in notes 50 and 58 to the financial statements prepared under IFRS Accounting Standards.

Details of other employees' pension scheme and housing benefits are set out in notes 13 and 51 to the financial statements prepared under IFRS Accounting Standards.

Remuneration Band HK\$	Number of Senior Ma 2023	anagement 2022
0.500.000		
0-500,000	9	9
500,001-1,000,000	1	1
1,000,001-1,500,000	2	3
1,500,001-2,000,000	0	0
2,000,001-2,500,000	3	3
Total	15	16

(IV) Service Contracts of the Directors and Supervisors

None of the Directors or Supervisors has entered or proposed to enter into any service contracts with the Company or its subsidiaries which are not determinable by the Company or its subsidiaries within one year without payment of compensation, other than statutory compensation.

During the year ended 31 December 2023, none of the Directors or Supervisors has any material interests in any significant contract to which the Company or its subsidiaries was a party.

(V) Profiles of Current Directors, Supervisors and Senior Management

Directors

Ma Xu Lun, male, born in July 1964 (aged 59), graduated from the School of Mechanical Science & Engineering of Huazhong University of Science & Technology, majoring in industrial engineering. He has a master's degree of engineering and is a certified public accountant and a member of the Chinese Communist Party. He started his career in August 1984. He has been the Vice President of China National Materials Storage and Transportation Corporation, the Deputy Director General of the Finance Department of the CAAC, the Vice President and a member of the Standing Committee of the CPC of Air China Corporation Limited. He was appointed as the Vice President of general affairs and Deputy Secretary of the Party Committee of Air China Corporation Limited in October 2002; and served as a director, the President and Deputy Secretary of the Party Committee of Air China Limited in September 2004. He served as a member of the Party Leadership Group of China National Aviation Holding Company from December 2004, and the Vice President and a member of the Party Leadership Group of China National Aviation Holding Company from February 2007. In December 2008, he was appointed as Deputy Secretary of the Party Leadership Group of China Eastern Air Holding Company and the President and Deputy Secretary of the Party Leadership Group of China Eastern Airlines Corporation Limited. He served as the Secretary of the Party Leadership Group of and the Vice President of China Eastern Air Holding Company and the President of China Eastern Airlines Corporation Limited in October 2011. In November 2016, he served as a Director, the President and Deputy Secretary of the Party Leadership Group of China Eastern Air Holding Company, and the Vice Chairman, the President and Deputy Secretary of the Party Committee of China Eastern Airlines Corporation Limited in December 2016. In January 2019, he served as a Director and Deputy Secretary of the Party Leadership Group of China Southern Air Holding Company Limited. In February 2019, he served as the President of China Southern Air Holding Company Limited. In March 2019, he acted as the President of China Southern Airlines Company Limited. In May 2019, he acted as the Vice Chairman of China Southern Airlines Company Limited. Since December 2020, he has served as the Chairman and Secretary of the Party Leadership Group of China Southern Air Holding Company Limited and Chairman and President of China Southern Airlines Company Limited. In June 2021, he was appointed as the Chairman and Secretary of the Party Leadership Group of China Southern Air Holding Company Limited and the Chairman of of China Southern Airlines Company Limited. Currently, he also acts as the vice chairman of China Chamber of International Commerce, member of China Council for the Promotion of International Trade and director of the board of International Air Transport Association.

Han Wen Sheng, male, born in January 1967 (aged 57), graduated from the Management Department of Tianjin University, majoring in engineering management, with qualification of a master's degree, a member of the Chinese Communist Party. He obtained a master's degree of Engineering and is an economist. He began his career in August 1987. He served as the Deputy Director General of Cadre Training centre of China Southern Airlines Company Limited, the Director of the Research Bureau of the Company, the General Manager of the Labour Department and the Secretary of the CPC General Committee of the Company, the Deputy Director General and a member of Party Committee of the Commercial Steering Committee, the General Manager as well as Deputy Secretary of the Party Committee of the Sales and Marketing Department of the Company, and the General Manager and Deputy Secretary of the Party Committee of Shanghai base. He acted as Deputy Secretary of the Party Committee and the Deputy Director General of the Commercial Steering Committee of China Southern Airlines Company Limited since December 2009 and the Secretary of the Party Committee and the Deputy Director General of the Commercial Steering Committee of China Southern Airlines Company Limited since October 2011. He served as the Vice President and a member of the Party Leadership Group of China Southern Air Holding Company Limited from October 2016. From November 2017, he served as the Vice President and a member of the Party Committee of China Southern Airlines Company Limited. He was appointed as a Director and Deputy Secretary of the Party Leadership Group of China Southern Air Holding Company Limited and the Vice President of China Southern Airlines Company Limited in November 2018. From December 2018, he served as Deputy Secretary of the Party Committee of China Southern Airlines Company Limited. Since January 2019, he has served as a Director and Deputy Secretary of the Party Leadership Group of China Southern Air Holding Company Limited. Since May 2019, he has served as a Director of China Southern Airlines Company Limited. Since June 2021, he has served as the President and Vice Chairman of China Southern Airlines Company Limited. Since July 2021, he has served as the President of China Southern Air Holding Company Limited. Currently, he also acts as the deputy to the 14th National People's Congress.

Luo Lai Jun, male, born in October 1971 (aged 52), graduated from Nanjing University of Aeronautics and Astronautics, majoring in Accounting and also obtained an Executive Master of Business Administration (EMBA) degree from Tsinghua University School of Economics and Management and is a member of the Chinese Communist Party. He began his career in July 1993. He served as the Manager of Finance Department in Shanghai Branch of China Southern Airlines Company Limited, Deputy Director of the Purchasing Office in Finance Department of the Company, and Deputy Manager and Manager of Finance Department of Guizhou Airlines Company Limited. He has acted as a member of the Party Committee, Chief Financial Officer and manager of Finance Department of Guizhou Airlines Company Limited in June 2003; Director of Business Assessment Office of China Southern Airlines Company Limited in June 2005; Deputy Director of Commercial Steering Committee and General Manager and a member of the Party Committee of Financing Plan Department of China Southern Airlines Company Limited in November 2005; General Manager and Deputy Secretary of the Party Committee of Freight Department of China Southern Airlines Company Limited in February 2009; the General Manager and Deputy Secretary of the Party Committee of Dalian Branch of China Southern Airlines Company Limited in July 2012; Executive Deputy Director General and Deputy Secretary of the Party Committee of Commercial Steering Committee of China Southern Airlines Company Limited in November 2016; Director General and the Deputy Secretary of the Party Committee of Commercial Steering Committee of China Southern Airlines Company Limited in August 2017; Executive Vice President and a member of the Party Leadership Group of China Southern Air Holding Company Limited and Executive Vice President of China Southern Airlines Company Limited in March 2019; Deputy Secretary of the Party Leadership Group of China Southern Air Holding Company Limited, and Executive Vice President of China Southern Airlines Company Limited in September 2022; Deputy Secretary of the Party Leadership Group of China Southern Air Holding Company Limited in November 2022; and a Director and Deputy Secretary of the Party Leadership Group of China Southern Air Holding Company Limited and the Executive Director of China Southern Airlines Company Limited since December 2022. Currently, he also serves as the President of the Party School of China Southern Air Holding Company Limited, and the standing committee member of the 13th session of Guangdong Provincial Committee of Chinese People's Political Consultative Conference.

Pansy Catilina Chiu King Ho, female, born in August 1962 (aged 61), graduated from the Santa Clara University in California, the United States with a Bachelor's degree in Marketing and International Business Management. Ms. Ho served as an Independent Non-Executive Director of Sing Tao News Corporation Limited. Ms. Ho is a standing committee member of the Chinese People's Political Consultative Conference and the Vice Chairman of All-China Federation of Industry and Commerce. Currently, Ms. Ho serves as the Chairman and Executive Director of MGM China Holdings Limited; the Executive Chairman and Managing Director of Shun Tak Holdings Limited; the Chairman of Occasions Asia Pacific Holdings Company Limited; the Chairman of Macau Tower Convention & Entertainment Centre; the Non-Executive Director and Vice Chairman of the board of Phoenix Media Investment (Holdings) Limited; a Director of Artyzen Hospitality Group Limited; and an Executive Director of Air Macau Company Limited and etc. Ms. Ho was bestowed the Commander Medal of Solidarity Star by the Government of Macau in 2019; and the Grand Bauhinia Medal by the Government of the Hong Kong Special Administrative Region in 2020. Ms. Ho is the Bearer of Red Flag March 8 and was awarded the Bearer of Red Flag March 8 Medal by Beijing Government. Ms. Ho was bestowed the Legion of Honour Officer Medal by the Government of France in 2022. Ms. Ho has been serving as an Independent Non-executive Director of China Southern Airlines Company Limited since August 2023.

Gu Hui Zhong, male, born in November 1956 (aged 67), graduated from Zhengzhou University of Aeronautics and holds a Master's degree. He graduated with a Master's degree from Beihang University majoring in International Finance and is a senior accountant at a professor level. Mr. Gu is a member of the Chinese Communist Party and began his career in 1974. He served as the Deputy Chief and Chief of the General Office of Financial Division of Aviation Industry Department, the Director of International Affairs Financial Division of Aviation Industry Corporation of China, the General Manager of Zhongzhen Accounting Consultative Corporation, the Vice Director-General of Financial Department of Aviation Industry Corporation of China and the Deputy Director-General of Financial Department of Aviation Industry Corporation of China and the Deputy Director-General of Financial Department of Aviation Industry Corporation of China and the Deputy Director-General of Financial Department of Aviation Industry Corporation of China. The February 2005, he acted as a member of the Party Leadership Group and the Vice President of NO.1 Aviation Industry Corporation of China. From February 2005 to August 2008, he acted as a member of the Party Leadership Group, the Vice President and the Chief Accountant of No.1 Aviation Industry Corporation of China. From August 2008 to January 2017, he acted as a member of Party Leadership Group, the Vice President and the Chief Accountant of AVIC I International Leasing Co., Ltd. and the Chairman of AVIC I Financial Co., Ltd., the Chairman of CATIC International Holdings Limited, the Chairman of AVIC Capital Co., Ltd. and the Chairman of AVIC International Vanke Company Limited. Currently, he is serving as an external director of Ansteel Group. He has been serving as an Independent Non-executive Director of China Southern Airlines Company Limited since December 2017.

Guo Wei, male, born in February 1963 (aged 61), holds a Master's degree. He graduated from the University of Science and Technology of China. Mr. Guo is a senior engineer and a member of the Chinese Communist Party. He began his career in 1988. Mr. Guo served as Executive Director and the Senior Vice President of the Lenovo Group. Currently, he is the Chairman of the Board of Directors, Chief Executive Officer and Executive Director of Digital China Holdings Limited, the Chairman and Chief Executive Officer of Digital China Group Co., Ltd and the Chairman of Digital China Information Service Co., Ltd. In addition, Mr. Guo also served in a number of positions, such as a member of the Eleventh and Twelfth National Committee of the Chinese People's Political Consultative Conference, a member of the Fourth Committee of the Advisory Committee for State Informatisation, the first President of China Strategic Alliance of Smart City Industrial and Technology Innovation, the Vice President of Digital China Industry Alliance and the Vice President of the Society of Management Science of China. Mr. Guo was an Independent Non-executive Director of China Southern Airlines Company Limited from June 2015 to December 2017. He has been serving as an Independent Non-executive Director of China Southern Airlines Company Limited since April 2021.

Cai Hong Ping, male, born in December 1954 (aged 69), graduated from Fudan University with a bachelor's degree in journalism. He served as the Office Director of Sinopec Shanghai Petrochemical Company Limited, an office member of the Steering Group for Overseas Listing of Chinese Enterprises under the State Commission for Restructuring the Economic System of the State Council and Chairman of the Joint Meeting of Secretaries of the Boards of Directors of Chinese H-share Companies, Managing Director of Peregrine Investment Bank (百富勤投資銀行), the Chairman of BNP Paribas Capital (Asia Pacific) Limited (China), Chairman of SBC (Asia), and Chairman of Deutsche Bank (Asia). He is currently the Chairman of Asia-Germany Industrial Promotion Capital (漢德產業促進資本), and the independent Director of China Eastern Airlines Corporation Limited, Shanghai Pudong Development Bank Co., LTD., and BYD Company Limited, as well as a supervisor of China Merchants Bank Company Limited. Mr. Cai served as an Independent Non-Executive Director of China Southern Airlines Company Limited since 28 December 2022.

Supervisors

Ren Ji Dong, male, born in January 1965 (aged 59), Bachelor of Engineering, graduated from Power Engineering Department of Nanjing University of Aeronautics and Astronautics with a bachelor's degree, majoring in Aircraft Engine Design and obtained an Executive Master of Business Administration (EMBA) degree from Tsinghua University School of Economics and Management, and he is a senior engineer and a member of the Chinese Communist Party. Mr. Ren began his career in August 1986. He served as the Deputy Director (deputy general manager) and a member of the Standing Committee of the CPC of Urumqi Civil Aviation Administration (Xinjiang Airlines) and the Deputy General Manager and a member of the Party Committee of the CPC of Xinjiang Airlines. He acted as the Secretary of the Party Committee and Deputy General Manager of CSAH Xinjiang Company from June 2004, the Secretary of the Party Committee and Deputy General Manager of Xinjiang Branch of China Southern Airlines Company Limited from January 2005, a member of the Standing Committee of the CPC of China Southern Airlines Company Limited from February 2005, Deputy General Manager and a member of the Standing Committee of the CPC of China Southern Airlines Company Limited from March 2005, a member of the Standing Committee of the CPC of China Southern Airlines Company Limited and the General Manager and Deputy Secretary of the Party Committee of Xinjiang Branch from January 2007, a member of the Standing Committee of the CPC of China Southern Airlines Company Limited from April 2009, Deputy General Manager and a member of the Standing Committee of the CPC of China Southern Airlines Company Limited from May 2009, the Executive Vice President of China Southern Airlines Company Limited from July 2018, and the Chairman of the Labour Union of China Southern Air Holding Company Limited and China Southern Airlines Company Limited since August 2021; He served as the employees' representative director of China Southern Air Holding Company Limited since November 2021 and Chairman of the Supervisory Committee of China Southern Airlines Company Limited since December 2021. Currently, he also acts as Vice Director General of Guangdong Lingnan Fund (廣東省嶺南基金會) and a member of Guangdong Federation of Trade Union.

Lin Xiao Chun, male, born in May 1971 (aged 52), graduated from the Peking University Law School with a Bachelor's degree of laws, majoring in international law. He obtained his Master of Business Administration from the Beijing University of Technology and the City University of the United States and his Executive Master of Business Administration (EMBA) from Tsinghua University School of Economics and Management, He obtained qualifications as an Enterprise Legal Adviser and a corporate lawyer, and is a member of the Chinese Communist Party. He began his career in July 1995. He served as the Deputy Director of the legal department of China Southern Airlines Company Limited in October 2006, the Deputy General Manager of the legal department of China Southern Airlines Company Limited in January 2009, the Deputy Director of the legal department of CSAH and the Deputy General Manager of the legal department of CSAH in May 2013, and the General Manager of the Laws & Standards Division of China Southern Air Holding Company Limited and the General Manager of the Laws & Standards Division of China Southern Air Holding 2017. He has served the head of the special inspection group of China Southern Air Holding Company Limited since April 2023 and a Supervisor of China Southern Airlines Company Limited since May 2019.

Yang Bin, male, born in September 1968 (aged 55), Master of Business Administration. He is a qualified senior accountant and a member of the Chinese Communist Party. He began his career in November 1991. He had been the Deputy General Manager and the General Manager of the Finance Department of China Southern Airlines Company Limited, the General Manager of the Finance Department in China Southern Air Holding Company Limited, the General Manager of Hunan Branch of China Southern Airlines Company Limited. He served as the General Manager of Audit Department in China Southern Air Holding Company Limited from August 2021. He served as a Supervisor of China Southern Airlines Company Limited since November 2021. Currently he also serves as a Supervisor of Xiamen Airlines Company Limited, the Deputy Director of the Financial Audit Committee of China Air Transport Association, a member of China Association of Internal Audit, and the Vice Chairman of Guangzhou Internal Audit Association.

Senior management

Wu Ying Xiang, female, born in November 1973 (aged 50), graduated from Business Administration Department of Central South University of Technology (中南工業大學) with a bachelor's degree in engineering, majoring in International Accounting and obtained an Executive Master of Business Administration (EMBA) degree from Tsinghua University School of Economics and Management, and she is a qualified senior accountant, a certified public accountant, a Chartered Global Management Accountant and a member of the Chinese Communist Party. Ms. Wu began her career in July 1994. She served as Assistant Director of Finance Department of China Southern Airlines (Group) Company in March 2001; Vice Director of Finance Department of CSAH in September 2005; Director of Finance Department of CSAH in September 2012; the head of Performance Appraisal Management Department of CSAH in February 2017; the General Manager of Comprehensive Performance Appraisal Department of CSAH and China Southern Airlines Company Limited in April 2017; the General Manager and Deputy Secretary of the Party Committee of Shantou Airlines Company Limited of China Southern Airlines Company Limited in October 2019; a member of the Party Leadership Group of China Southern Air Holding Company Limited since May 2020; the Executive Vice President and a member of the Party Leadership Group of China Southern Air Holding Company Limited as well as the Executive Vice President of China Southern Airlines Company Limited in June 2020.

Yao Yong, male, born in November 1969 (aged 54), graduated from National Economics and Management College of Sichuan University with a bachelor's degree in economics, majoring in National Economic Management. He holds a Master of Business Administration degree from University of Electronic Science and Technology of China - Webster University. He is a qualified senior accountant, senior auditor, Chartered Certified Accountant of ACCA and a member of the Chinese Communist Party. He began his career in July 1991. He acted as a member of the Capital Construction Audit Department of Sichuan Provincial Audit Department, a deputy chief member and chief member of the Fixed Assets Investment Audit Department of Sichuan Provincial Audit Department. He acted as the Director of Financial Management Department of Ertan Hydropower Development Co Ltd. in March 2003. He served as the Deputy Chief Accountant and Director of the Finance Department of Ertan Hydropower Development Co Ltd. in July 2007, and the Chief Accountant and Director of the Finance Department of Ertan Hydropower Development Co Ltd. in October 2010. He served as the chief accountant of Yalong Hydro (雅礱江流域水電開發有限公司) in November 2012, the Director of Finance Department of State Development and Investment Corporation (renamed as State Development & Investment Corp., Ltd. in December 2017) in June 2017. He has served as a member of the Party Leadership Group of China Southern Air Holding Company Limited since March 2021, the Executive Vice President, chief accountant and Chief Financial Officer of China Southern Airlines Company Limited since April 2021, and the Chief Accountant and a member of the Party Leadership Group of China Southern Air Holding Company Limited since May 2021. Currently, he also serves as a member of the financial planning consultancy group of the International Air Transport Association, Director of China Southern Airlines Overseas (Hong Kong) Co. Ltd. and Chairman of China Southern Airlines Group Finance Company Limited.

Gao Fei, male, born in August 1976 (aged 47), graduated from Flying College of Beihang University majoring in Wingmanship and obtained a Master of Business Administration degree from Lingnan College Sun Yat-Sen University. He subsequently obtained a Master of Science degree from Massachusetts Institute of Technology in the United States and is a member of the Chinese Communist Party. Mr. Gao began his career in July 1998 and successively served as Deputy General Manager of Flight Management Division of the Company; Deputy General Manager and a member of the Party Committee of Shenzhen branch of the Company; Deputy General Manager of Safety Supervision Division of China Southern Air Holding Company Limited and of the Company. From October 2018, he has been General Manager of Safety Supervision Division of China Southern Air Holding Company Limited and of the Company. In December 2020, he was appointed as Head and Deputy Secretary of the Party Committee of Fleets Division of the Company. Since January 2023, he has served as Executive Vice President and a member of the Party Leadership Group of China Southern Air Holding Company Limited, and Head and Deputy Secretary of the Party Committee of Fleets Division of the Company. From February 2023, he served as a Deputy General Manager and a member of the Party Leadership Group of China Southern Air Holding Company Limited, and Head and Deputy Secretary of the Party Committee of Fleets Division of the Company. From February 2023, he served as a Deputy General Manager and a member of the Party Leadership Group of China Southern Air Holding Company Limited and a Deputy General Manager of the Company.

Qu Guang Ji, male, born in February 1970 (aged 54), graduated from the Department of Economics and Statistics of Xi'an Institute of Statistics with a bachelor's degree in Statistics, obtained a master's degree in Economics from Dongbei University of Finance and Economics, and achieved an Executive Master of Business Administration (EMBA) degree from Tsinghua University, French National School of Bridges and Roads and National School of Civil Aviation when he was on the job. He is an economist and a member the Chinese Communist Party. Mr. Qu started his career in July 1993. Mr. Qu once served as the General Manager and Deputy Secretary of the CPC General Committee of the Transportation Network Department of the Marketing Committee, the General Manager and Deputy Secretary of the CPC General Committee of the Network Revenue Department of the Marketing Committee, the Deputy Director General and a member of the Party Committee of the Marketing Committee, etc. Mr. Qu acted as the President and Deputy Secretary of the Party Committee of Hubei Branch of the Company in April 2017, the Standing Vice President and Deputy Secretary of the Party Committee of Xinjiang Branch of the Company in March 2019, the President and Deputy Secretary of the Party Committee of Xinjiang Branch of the Company in July 2019, the President and Deputy Secretary of the Party Committee of Shenzhen Branch of the Company in August 2021, and a member of the Party Leadership Group of China Southern Air Holding Company Limited in July 2023. Since August 2023, Mr. Qu has been serving as the Executive Vice President and a member of the Party Leadership Group of China Southern Air Holding Company Limited, and the Deputy General Manager of China Southern Airlines Company Limited. Currently, He is also a Vice Chairman of the seventh Council of the China Communications and Transportation of Association, a Vice Chairman of the fifth Council of the China Air Transport Association, and a Non-executive Director of TravelSky Technology Limited.

Wu Rong Xin, male, born in January 1972 (aged 52), graduated from the China Civil Aviation Institute with a bachelor's degree, majoring in thermal power machinery and equipment. He also obtained an Executive Master of Business Administration (EMBA) degree from Tsinghua University School of Economics and Management and is a member of the Chinese Communist Party. He began his career in July 1994. He served as Manager of Finance Department of Aircraft Engineering Department of China Southern Airlines Company Limited. In June 2008, he served as the Chief Financial Officer and a member of the Party Committee of Guangzhou Aircraft Maintenance Engineering Co., Ltd., and Executive Vice President and Deputy Secretary of the Party Committee of Guangzhou Aircraft Maintenance Engineering Co., Ltd. in April 2011. He served as Director of Planning and Investment Department of China Southern Air Holding Company Limited in November 2016, General Manager of Strategic Planning & Investment Division of China Southern Air Holding Company Limited and China Southern Airlines Company Limited in April 2017, General Manager and Deputy Secretary of the Party Committee of Aircraft Engineering Department of China Southern Airlines Company Limited in March 2021, and General Manager and Deputy Secretary of the Party Committee of Engineering Technology Branch (Aircraft Engineering Department) of China Southern Airlines Company Limited in September 2021. He has also been serving as Chief Engineer of China Southern Airlines Company Limited in January 2022, and an Assistant to the General Manager of China Southern Air Holding Company Limited in June 2022. From August 2022, he served as Assistant to the General Manager of China Southern Air Holding Company Limited, and Deputy General Manager of China Southern Airlines Company Limited, the General Manager and Deputy Secretary of the Party Committee of the Engineering and Technology Branch (Aircraft Engineering Department). He served a member of the Party Leadership Group of China Southern Air Holding Company Limited, a Deputy General Manager of China Southern Airlines Company Limited and the General Manager and a Deputy Secretary of the Party Committee of the Engineering and Technology Branch (Aircraft Engineering Department) in January 2024. He also served as a Deputy General Manager of China Southern Air Holding Company Limited in February 2024. He has been serving as a Deputy General Manager and a member of the Party Leadership Group of China Southern Air Holding Company Limited, and a Deputy General Manager of China Southern Airlines Company Limited since March 2024. Currently, he also acts as a Director of China Aviation Supplies Co., Ltd., the Chairman of Guangzhou Aircraft Maintenance Engineering Co., Ltd., the Chairman of MTU Maintenance Zhuhai Co., Ltd., the Vice Chairman of Civil Aviation Maintenance Association of China, and a Vice Chairman of the Council of the Aircraft Competitiveness Innovation Centre.

Chen Wei Hua, male, born in October 1966 (aged 57), graduated from Peking University Law School with a bachelor's degree, majoring in Law and obtained an Executive Master of Business Administration (EMBA) degree from Tsinghua University School of Economics and Management. He is an economist, a qualified lawyer in the PRC, a qualified corporate legal counselor and a member of the Chinese Communist Party. Mr. Chen began his career in July 1988. He successively served as Deputy Director of Legal Department of China Southern Airlines (Group) Corporation, Deputy Director of the Office (Director of the Legal Division) of China Southern Airlines Company Limited and China Southern Airlines (Group) Corporation. Mr. Chen was the Chief Legal Adviser of China Southern Airlines Company Limited and Director of the Legal Division of China Southern Airlines Company Limited from June 2004. Mr. Chen has been the Chief Legal Adviser and General Manager of the Legal Division of China Southern Airlines Company Limited since October 2008. He has served as Chief Legal Adviser of China Southern Airlines Company Limited since April 2017. Mr. Chen has been the Chief Legal Adviser and Secretary to the Board of China Southern Airlines Company Limited since September 2022; He has served as Chief Compliance Officer of China Southern Air Holding Company Limited, Chief Legal Adviser and Secretary to the Board of China Southern Airlines Company Limited since December 2022. From March 2023, he served as Chief Compliance Officer and Secretary of the Board of Directors of China Southern Air Holding Company Limited, Chief Legal Adviser and Secretary of the Board of directors of China Southern Airlines Company Limited. From May 2023, he served as Chief Compliance Officer, Chief Legal Adviser and Secretary of the Board of Directors of China Southern Air Holding Company Limited, and Chief Legal Adviser and Secretary of the Board of Directors of China Southern Airlines Company Limited. Currently, he also acts as a Director of Xiamen Airlines Company Limited, a Member Representative of the Standing Board of the China Association for Public Companies, a member of the IATA Legal Advisory Council, and Vice Chairman of the Sixth Session of the Council of the Listed Companies Association of Guangdong.

Li Shao Bin, male, born in April 1964 (aged 59), graduated with a college degree from Chinese Language and Literature of Xiangtan Teachers' College, and obtained a university degree from the Party School of the Central Committee of Communist Party of China majoring in economics and management. He is an expert of political science and a member of the Chinese Communist Party. He began his career in July 1984. He was an officer of Public Relationship Section of Political Department of the Hunan Bureau of Civil Aviation Administration, the Senior Staff Member of Publicity Division of Political Department of the Guangzhou Bureau of Civil Aviation Administration and the Principal Staff Member of Publicity Department of the Company. He served as the Deputy Director of Publicity Department of the China Southern Airlines (Group) Company in September 1994. He had been the Director of Political Division of Flight Department of China Southern Airlines Company Limited from December 1999. Mr. Li was the Deputy Secretary of the Party Committee of Flight Department and Director of Political Division of China Southern Airlines Company Limited from May 2002. Subsequently, he was appointed as the Secretary of the Party Committee of Guangzhou Flight Operations Division of China Southern Airlines Company Limited from May 2004. Mr. Li served as the Secretary of the Party Committee and Vice President of Guangzhou Flight Operations Division of China Southern Airlines Company Limited from March 2006. Mr. Li has been the Chairman of the Labour Union of China Southern Airlines Company Limited since August 2012 and the Executive Director of China Southern Airlines Company Limited since January 2013. Mr. Li served as the President and Deputy Secretary of the Party Committee of the Training Centre of China Southern Airlines Company Limited since April 2017. Mr. Li also has been the Chief Training Officer of China Southern Airlines Company Limited since June 2019.

Xie Bing, male, born in September 1973 (aged 50), graduated from Nanjing University of Aeronautics and Astronautics, majoring in Civil Aviation Management. He subsequently received a master's degree of business administration from the Management School of Jinan University, a master's degree of business administration (international banking and finance) from the University of Birmingham, Britain and a MBA, an Executive Master of Business Administration (EMBA) degree from Tsinghua University, respectively. Mr. Xie is a Senior Economist. Mr. Xie has the qualification for the Secretary to the Board of companies listed on the Shanghai Stock Exchange and also has the qualification for Company Secretary of companies listed on the Stock Exchange. Mr. Xie is a fellow member and FCS of The Hong Kong Chartered Governance Institute and a member of the Chinese Communist Party. Mr. Xie began his career in July 1995. He served as the Assistant of the Secretary to the Board of China Southern Airlines Company Limited. Mr. Xie has been the Secretary to the Board and Deputy Director of the Secretary Office of China Southern Airlines Company Limited from November 2007. From December 2009, Mr. Xie has been the Secretary to the Board and Director of the Secretary Office of China Southern Airlines Company Limited. From April 2017, he has been the Secretary to the Board of China Southern Airlines Company Limited, and Director of the Board Office of China Southern Airlines Company Limited. From September 2022, he has been the Chief Economist of China Southern Airlines Company Limited. For now, he also acts as the Vice Chairman, Deputy Secretary of the Party Committee and General Manager of Xiamen Airlines Co. Ltd., a Deputy to the 14th People's Congress of Fujian Province, Deputy President of Central Enterprises Overseas Students Sodality (中央企業留學人員聯 誼會), and Vice President's representative of China Group Companies Association.

Wang Ren Jie, male, born in October 1964 (aged 59), has bachelor's degree from People's Liberation Army Air Force No.1 Flight Academy (中國人民解放軍空軍第一飛行學院) majoring in Aircraft Piloting and Aviation Theory and obtained an Executive Master of Business Administration (EMBA) degree from Tsinghua University School of Economics and Management. He is a First Class Pilot and a member of the Chinese Communist Party. He began his career in June 1983. He served as General Manager and Deputy Secretary of the Party Committee of Xi'an branch of the Company, and General Manager of the Flight Management Division of China Southern Air Holding Company Limited and of the Company. He served as Deputy Chief Flight Operations Officer of the Company in May 2018; Secretary of CPC General Branch of Laws & Standards Division of China Southern Air Holding Company Limited and of the Company Limited and of the Company and Secretary of CPC General Branch of Laws & Standards Division of China Southern Air Holding Company Limited and of the Company Limited and of the Company and Secretary of CPC General Branch of Laws & Standards Division of China Southern Air Holding Company Limited and of the Company in November 2018; General Manager and Deputy Secretary of the Party Committee of Northern branch of the Company since October 2019. He has been appointed as Chief Pilot of China Southern Airlines Company Limited since February 2023. For now, he also serves as Chairman of Zhuhai Xiang Yi Aviation Technology Company Limited.

Li Mian Song, male, born in November 1968 (aged 55), graduated from the Department of Chinese Language and Literature of Sun Yat-Sen University majoring in Chinese Language and Literature, and obtained a university degree. He holds a Master of Public Administration (MPA) degree from Peking University School of Government and an Executive Master of Business Administration (EMBA) degree from Tsinghua University School of Economics and Management. He is a senior expert of political science and a member of the Chinese Communist Party. He began his career in July 1990. He served as Secretary of the discipline inspection committee and a member of the Party Committee of Beijing branch of the Company, Secretary of the Party Committee and Deputy General Manager of the Cabin Service Department of the Company in July 2014, Director of the Human Resources Department of China Southern Air Holding Company Limited in February 2017, Director of the Organisation and Personnel Department (Office of the Party Group) of China Southern Air Holding Company Limited in June 2019, and Director of the Party Committee of headquarter offices of China Southern Air Holding Company Limited in June 2019. Since June 2023, he has been serving as the Chief Service Officer of China Southern Airlines Company Limited.

Li Zhi Gang, male, born in May 1968 (aged 55), graduated from the China Civil Aviation Institute with a master's degree, majoring in thermal power machinery and equipment. He also obtained a master's degree of Business Administration from Northeastern University and an Executive Master of Business Administration (EMBA) degree from Tsinghua University and is a member of the Chinese Communist Party. Mr. Li began his career in July 1990. He has been the Director of Aircraft Maintenance Base (Aircraft Engineering Department) in Northern Branch of China Southern Air Holding Company Limited. From June 2006, he has been the Deputy General Manager and a member of the Party Committee of Aircraft Engineering Department and the Director of Shenyang Maintenance Base of China Southern Airlines Company Limited. From February 2007, he has been the Deputy General Manager of Aircraft Engineering Department, Director and Deputy Secretary of the Party Committee of Shenyang Aircraft Maintenance Base of China Southern Airlines Company Limited. From April 2009, he has been the Deputy General Manager and a member of the Party Committee in Shenzhen Branch of China Southern Airlines Company Limited. From December 2016, he has been the General Manager and Deputy Secretary of the Party Committee of Aircraft Engineering Department of China Southern Airlines Company Limited. From March 2021, he has been the Secretary of the Party Committee and Deputy General Manager of the Northern Branch of China Southern Airlines Company Limited. From August 2022, he has served as Chief Engineer of China Southern Airlines Company Limited. For now, he is also a member of the board of directors of the Aircraft Competitiveness Innovation Centre and a member of the National Academy for Outstanding Engineers of Nanjing University of Aeronautics and Astronautics.

Li Ye, male, born in March 1973 (aged 51), graduated from the School of Economics and Management of Beihang University majoring in business administration with postgraduate qualifications and a master's degree of business administration. He is a First Class Pilot and a member of the Chinese Communist Party. He began his career in August 1995. He served as the Deputy General Manager and a member of the Party Committee of Guangzhou Flight Division of the Company. He was appointed as the Deputy General Manager and a member of the Party Committee of Beijing branch of the Company in December 2017. Since March 2021, He has been the General Manager of Safety Supervision Division of China Southern Air Holding Company Limited and of the Company. From February 2023, he has been the General Manager of Safety Supervision Division of China Southern Air Holding Company Limited, and the Chief Flight Safety Officer and General Manager of Safety Supervision Division of the Company. For now, he is also a member of the Security Advisory Committee of International Aviation Association, a member of the fifth Council of the CATA, a member of the CATA Safety Work Committee, and a member of the fourth Council of China Airline Pilots Association.

Liu Wei, male, aged 66, graduated from the Northwest University of China, the China University of Political Science and Law and the University of Cambridge with a bachelor's degree in Chinese literature, a master's degree in law and a Ph.D. in Law, respectively. Dr. Liu Wei also completed his Common Professional Examination (CPE) with the Manchester University in England, as well as the Postgraduate Certificate in Laws (PCLL) with the University of Hong Kong. Dr. Liu Wei has PRC lawyer qualification and is a solicitor qualified to practice law in Hong Kong and in England. Dr. Liu Wei is currently a partner of Jingtian & Gongcheng LLP and has extensive experience in providing effective and commercially-valuable legal services for large-scale market-leading enterprises relating to corporate finance, listing, regulatory and compliance matters. During the period from 26 November 2007 to 20 July 2015 and since 22 September 2022, Dr. Liu Wei acted as a Joint Company Secretary.

Save as disclosed above, none of the above Directors, Supervisors or senior management of the Company has any relationship with any Directors, Supervisors, senior management or substantial shareholders of the Company.



II. Staff of the Company and Major Subsidiaries

As of 31 December 2023, the Group had an aggregate of 99,468 employees (31 December 2022: 97,899).

Number of current staff in the Company (by person)	Number of current staff in major subsidiaries (by person)	Total number of current staff (by person)
64,393	35,075	99,468

1. Professions Composition

Categories by profession	Number of professionals (by person)
Flight	11,590
Service	40,314
Administration	6,809
Navigation matter	1,414
Maintenance	12,080
Information	1,640
Marketing	4,620
Comprehensive	14,853
Function	6,148
Total	99,468

2. Educational Level

Categories by education levels	Number (by person)
Postgraduates	4,795
Undergraduates	55,102
Junior college	26,304
Technical School or below	13,267
Total	99,468

3. Emolument Policy of Employees

During the reporting period, in order to achieve high-quality development, the Company continued to deepen the management of total salary, adhered to the coordinated business performance, and improved the control mechanism, and continued to promote the downward penetration of total salary. At the same time, the Company increased incentives for key positions and key groups, pursued the more accurate deployment of remuneration resources, and encouraged employees to strive for excellence; adhered to the principle that remuneration distribution and salary adjustment mechanism is closely linked to organisational performance, individual performance and labour efficiency, so that the remuneration can be increased or decreased. The Company established and improved a market-oriented selection and employment mechanism as well as an incentive and restraint mechanism to continuously promote the contractual management of the tenure system. It completed the signing of tenure contracts in subsidiaries, branches, business operation units, etc. and achieved the strong linkage between remuneration and performance appraisal. The Company actively explored medium and long-term incentive plans, built a multi-dimensional incentive mechanism system to stimulate the vitality of the enterprise.

During the reporting period, details of the remuneration of the staff of the Group are set out in note 13 to the financial statements prepared under IFRS Accounting Standards.

4. Training Plan

In 2024, the Company will effectively carry out various training programs for its officers and employees, promote the implementation of training operation reform, issue measures on the management of teachers and courses, and complete the construction of the training management system. It will provide a convenient platform for the professional skill training of employees, and will continue to deepen the integration between industry and education, gradually improve the quality of training, and provide sufficient talent support for the Company to accelerate the progress of building itself into a world-class air transport enterprise. The Company will focus on promoting specialised training programs including: "Pearl Talent" management trainee training, training for new employees of various systems, annual refresher training for pilots, basic licence training for maintenance personnel, professional technical training for maintenance personnel, refresher training for dispatchers, familiarisation training for international operations, air-ground service integration training, regular refresher training for flight attendants, emergency drill, conversion training, and regular training for aviation safety officers.

5. Information on Labour Outsourcing

Total hours of outsourced labour	Total pay for outsourced labour (RMB)
33.4978 million hours	2.125 million

The Company, according to the requirements of relevant laws and regulations, such as the Company Law, the Securities Law, and the Articles of Association, has set up its corporate governance systems consisting of general meeting, the Board, Supervisory Committee and operational management. This forms the Company's operation mechanism based on which the Company's organ of authority, decision-making body, supervisory body and executive body cooperate, coordinate and interact mutually. There was no material difference between the Company's actual governance conditions and the requirements of normative documents, such as the Code of Corporate Governance for Listed Companies released by the CSRC. The Company, according to domestic and international regulatory requirements, constantly modified and improved the Articles of Association and related rules to standardise its operation.

Corporate Governance Code

The Board has reviewed the corporate governance practices of the Company, and considers that the Company has applied the principles of the corporate governance practices and adopted sound governance and disclosure practices accordingly. The Group has complied with the code provisions of the Corporate Governance Code as set out in Part 2 of Appendix C1 to the Listing Rules for the year ended 31 December 2023.

The corporate governance practices adopted by the Company are summarised below.

System Construction

The Company strictly follows the regulatory requirements of the place where it is listed to constantly improve the Articles of Association and related governing rules. During the reporting period, the Company revised the Articles of Association of China Southern Airlines Company Limited, and revised the Working Rules for the General Manager of China Southern Airlines Company Limited in accordance with the latest regulatory rules.

Controlling Shareholder

The controlling shareholder of the Company is CSAH, one of the central enterprises supervised by the SASAC, and there is no competition between CSAH and the Company. The controlling shareholder of the Company has regulated itself and has not directly or indirectly interfered with the decision making and business activities of the Company beyond the general meeting.

During the reporting period, Mr. Han Wen Sheng, President of the Company, served as the president of CSAH, Ms. Wu Ying Xiang, Mr. Gao Fei and Mr. Qu Guang Ji, Executive Vice Presidents of the Company, served as executive vice presidents of CSAH, and Mr. Yao Yong, Executive Vice President, chief accountant and Chief Financial Officer of the Company, served as chief accountant of CSAH, and Mr. Chen Wei Hua, Secretary to the Board and Chief Legal Adviser of the Company, served as secretary to the board and chief legal adviser of CSAH. From January 2023 to February 2023, Mr. Zhang Zheng Rong served as Executive Vice President of the Company and executive vice president of CSAH. The Regulatory Department of Listed Companies of the CSRC has agreed to exempt the restrictions on concurrent positions for aforementioned senior management. The independent Directors of the Company unanimously believed that the Company and CSAH were able to strictly require and regulate the performance of duties of the senior management of the Company, namely Mr. Han Wen Sheng, Ms. Wu Ying Xiang, Mr. Yao Yong, Mr. Gao Fei, Mr. Qu Guang Ji, Mr. Chen Wei Hua and Mr. Zhang Zheng Rong in accordance with relevant regulatory regulations in 2023, and ensured that they executed due care and diligence, gave priority to fulfilling their duties as the Company's senior management, and earnestly safeguarded the legitimate rights and interests of the Company and minority shareholders. These senior management of the Company, namely Mr. Han Wen Sheng, Ms. Wu Ying Xiang, Mr. Yao Yong, Mr. Gao Fei, Mr. Qu Guang Ji, Mr. Chen Wei Hua and Mr. Zhang Zheng Rong, strictly followed the Company Law, the Securities Law and relevant laws and regulations of the place of listing, diligently discharged their responsibilities, and earnestly fulfilled their commitments. They did not damage the legitimate rights and interests of the Company and minority shareholders due to holding the abovementioned concurrent positions.

The General Meeting

The general meeting of the Company is the top organ of authority and exercise all of its powers and functions legally. The Company strictly followed the requirements of laws, regulations, the Articles of Association, and the Rules of Procedures for General Meeting, and etc. to conduct all work of the general meeting and fully secure shareholders to legally exercise their rights of shareholders. During the reporting period, the Company held 3 general meetings and 2 shareholders' class meetings and engaged lawyers to witness the convening and holding procedures of the general meetings. Such procedures were legal and effective and ensured all shareholders, especially minority shareholders, to participate in decision to fairly exercise their rights by online voting at the general meeting, without causing damage to the benefits of the minority shareholders.

The Board

The Board is the decision-making body of the Company and accountable to the General Meeting of Shareholders. Within the scope of its functions and powers stipulated in the Articles of Association, it shall formulate the Company's development strategies in accordance with the procedures stipulated in the Rules of Procedure of the Board. In addition, it shall supervise the implementation of the operation and management and the financial performance, and provide recommendations on appointment of directors and senior management. It shall also make decisions on major contracts, transactions, financial matters as well as other major policies. The Board reasonably authorised the executive directors and the senior management of the Company's production and operation.

At present, the Company has 7 Directors, including 3 executive Directors and 4 independent non-executive Directors. The number of independent non-executive Directors accounts for more than half of the Board. In 2023, the Board of the Company operated in accordance with the law and held 10 Board meetings, including 7 on-site meetings and 3 extraordinary meetings. The decision-making procedures and contents of the proposals of the Board meetings complied with the requirements of the Listing Rules, the Articles of Association and relevant laws and regulations. Resolutions approved at such meetings were legal and effective.

The major issues which were brought before the Board for their decisions included:

- 1. Direction of the operational strategies of the Group;
- 2. Setting the policies relating to key business and financial objectives of the Company;
- 3. Monitoring the performance of the management;
- 4. Approval of material acquisitions, investments, sales, disposal of assets or any significant capital expenditure of the Group;
- 5. Ensuring a prudent and effective internal control system; and
- 6. Review of the financial performance and results of the Company.

As of 31 December 2023, the members of the 10th session of the Board comprise three executive Directors and four independent non-executive Directors. All of the Directors have a term of three years. The brief biographical details of the Directors are set out on pages 81 to 90 of this annual report.

The Board held 10 meetings in 2023, all of which were convened in accordance with the Articles of Association. The Company held 3 general meetings and 2 shareholders' class meetings in 2023, and the Directors actively participated general meeting in person and have been doing their best to develop a balanced understanding of the views of shareholders of the Company.

The attendance of each Director is as follows:

Whether indepen non-exe Name of Directors Director Ma Xu Lun No Han Wen Sheng No	ndent meetings ecutive that required	Number of meetings attended in person	Number of meetings participated by way of conference communication	Number of meetings attended by	Number of	Absence in two	Number of general meetings and
Han Wen Sheng No	10		communication	proxy	meetings absent	consecutive meetings	class meetings attended
•	10	10	3	0	0	No	5
	10	8	3	2	0	No	4
Luo Lai Jun No	10	8	3	2	0	No	1
Pansy Catilina Chiu							
King Ho Yes	3	1	0	2	0	No	C
Gu Hui Zhong Yes	10	10	3	0	0	No	5
Guo Wei Yes	10	9	3	1	0	No	1
Cai Hong Ping Yes	10	9	3	1	0	No	5
Liu Chang Le Yes	7	7	3	0	0	No	1

The experience and views of our independent non-executive Directors are held in high regard and serve as an effective guidance for the operation of the Group. The independent non-executive Directors provide the Group with a wide range of expertise and experience and bring in independent judgment on issues relating to the Group's strategy, performance and management process, taking into account the interests of all shareholders. The independent non-executive Directors represent more than one-third of the Board. Independent non-executive Directors, Gu Hui Zhong, has the appropriate professional qualifications of accounting or related financial management expertise under Rule 3.10 of the Listing Rules. In addition, pursuant to the guidelines on independent non-executive Director and considers that all the independent non-executive Directors are independent during the reporting period. In addition, their extensive experiences in business and finance are very important to the Company's successful development. In 2023, the independent non-executive Directors expressed their views and opinions about certain matters relevant to the shareholders and the Company as a whole at the Board meetings.

Board diversity policy

The Board has adopted a board diversity policy setting out the approach to diversity of members of the Board. The summary of the board diversity policy are as follows: The Company recognises and embraces the benefits of diversity of Board members. It endeavours to ensure that the Board has a balance of skills, experience and diversity of perspectives appropriate to the requirements of the Company's business. All Board appointments will continue to be made on a merit basis with due regard for the benefits of diversity of the Board members. Selection of candidates will be based on a range of diversity perspectives, including but not limited to gender, age, cultural and educational background, experience (professional or otherwise), skills and knowledge. The ultimate decision will be made upon the merits and contribution that the selected candidates will bring to the Board.

As at 31 December 2023, the Board of Directors comprised seven members (including one female member), who possess extensive experience in areas such as airline management, financial management, financial investment, culture and media, and information technology.

Measurable objectives

The Board has the following measurable objectives for implementing a board diversity policy and for building a pipeline of potential director succession that can achieve gender diversity:

- 1. at least one-third of the directors must be independent non-executive directors;
- 2. at least one director shall be a woman; and
- 3. at least one director has obtained accounting or other professional qualifications.

For the year ended 31 December 2023, all measurable objectives have been achieved.

The Board will monitor the implementation of the system and review the system when appropriate to ensure that it is working effectively. The Board will discuss and adopt any changes that may be necessary.

Gender diversity for all employees

The Company values the gender diversity for all employees. As at 31 December 2023, the number of all employees of the Company, including senior management, was 99,468, of which 60.89% were male and 39.11% were female.

Directors

The members of the Board come from different industrial backgrounds, with rich experiences and professional knowledge as to financial accounting, investment strategies, corporate cultures, corporate governance, and etc. Each Director serves a threeyear term of office and may be re-elected to a consecutive second term, but by principle only up to 6 consecutive years in the case of independent non-executive Director. There is no major related relations among all Directors, including in terms of finance, business, relatives or others. All Directors may obtain from the Secretary to the Board the related information on the regulations a listed company's Directors must observes and their regulatory and other consistent responsibilities and the latest developments in such aspects, so as to ensure Directors understand their duties and secure the procedures of the Board are executed and applicable laws and regulations are properly observed. The Company's independent non-executive Directors work diligently and conscientiously, and actively attend meetings of the Board and its committees, express independent opinions about connected transactions, external guarantees, cash dividends, internal control, appointment and removal of senior management and many other affairs, and give constructive advice and suggestions on the Company's strategic development, production and operation. During the reporting period, at the 2023 second extraordinary general meeting of the Sompany held on 3 August 2023, Ms. Pansy Catilina Chiu King Ho was elected as an independent non-executive Director of the 9th session of the Board.

Continuous Professional Development of Directors

All Directors of the Company receive comprehensive, formal and tailored induction on appointment, so as to ensure understanding of the business and operations of the Group and Directors' responsibilities and obligations under the Listing Rules and relevant regulatory requirements.

Directors of the Company are continually updated on developments in the statutory and regulatory regime, and the business and market changes to facilitate the discharge of their responsibilities and obligations under the Listing Rules and relevant statutory requirements. In addition, continuing briefings and professional development for Directors will be arranged as necessary.

During the year of 2023, the Company has provided updates and coordinated training on the Listing Rules and relevant regulatory requirements to all Directors. All Directors have provided to the Company records indicating that they have received required training.

All Directors of the Company as at 31 December 2023 actively participated in continuous professional training, by attending external seminars, attending in-house training or reading materials, with the topics covering regulations, corporate governance, finance and business, to develop their knowledge and skills.

Chairman and President

The Chairman is the leader of the Board and he oversees the Board to ensure that it acts in the best interests of the Group. The Chairman is responsible for deciding the agenda for each Board meeting, taking into account, where appropriate, matters proposed by other Directors for inclusion in the agenda. In addition, the Chairman is also responsible for guiding and setting the overall development goals and direction of the business of the Company. The President, assisted by the Executive Vice President, is responsible for the day-to-day management of the business of the Group, attends to the formulation and successful implementation of policies, and assumes full accountability to the Board for all operations of the Group. Working with the Executive Vice President and the executive management team of each core business division, the President ensures the effective operations and sustained development of the Group. The president maintains a continuing dialogue with the Chairman and all Directors to keep them fully informed of all major business development issues. He is also responsible for building and maintaining an effective executive team to support him in his role.

Supervisory Committee

The Company's Supervisory Committee is consisted of the shareholder representative supervisors who are elected and removed by the general meeting, and staff representatives' supervisors who are elected by the Company's employee representatives. Currently, the Supervisory Committee consists of 3 supervisors, of which, 2 are shareholder representative supervisors, and 1 is employee representative supervisor. The Supervisory Committee has 1 chairman. None of the Company's Directors, President, Vice President or the responsible financial persons serve concurrently as supervisors. The Supervisory Committee of the Company strictly follows the requirements of laws and regulations, Articles of Association, and Rules of Procedures of the Supervisory Committee to standardise its operation. The supervisors of the Company work diligently, honestly, actively attend meetings of the Supervisory Committee, sit in on the general meetings and the Board meeting, legally supervise the decision-making mechanism of the Company's financial management, connected transactions, cash dividends, external guarantees, and many other major affairs, as well as the performance of duties of the Company's Directors and senior management. In addition, they also receive the report on the preparation and audit work of the financial reports, and actively understand the construction and execution of the Company's internal control systems. During the reporting period, the Supervisory Committee convened a total of 7 onsite meetings and 1 extraordinary meeting. Meanwhile, it audited, as per the requirements of the Company Law, Articles of Association, Rules of Procedures of the Supervisory Committee, the Company's major affairs, such as, the Company's lawful operation, financial management, regular reports, cash dividends, connected transactions, external guarantees, establishment and implementation of internal control systems, and cash management of raised funds, and gave audit opinions.

Board Committees

The Board of the Company has put in place a Strategic and Investment Committee, an Audit and Risk Management Committee, a Remuneration and Assessment Committee, a Nomination Committee and an Aviation Safety Committee. The number of independent non-executive directors accounted for more than a half in each committee, of which three members of Audit and Risk Management Committee are all independent non-executive directors and chairman is a senior accountant. The chairman of each of Remuneration and Assessment Committee and Nomination Committee shall be an independent non-executive director. Each committee under the Board of the Company has set up the working rules and strictly carried out the work according to the working rules. Each committee will conduct in-depth studies on professional issues, and make recommendations for the Board. Further details of the roles and functions and the composition of each of the committees are set out below:

Strategic and Investment Committee

As at 31 December 2023, the Strategic and Investment Committee comprises three members and chaired by Mr. Han Wen Sheng (executive Director) together with Mr. Gu Hui Zhong (independent non-executive Director) and Mr. Cai Hong Ping (independent non-executive Director) as members.

Strategic and Investment Committee held 3 meetings in 2023, which was held according to its rules and procedures, and considered a report on the implementation of the major strategic investment matters of the Company. The attendance of each member is as follows.

Members of Strategic and Investment Committee	(No. of meetings) Attended/required to attend
Han Wen Sheng (Chairman)	3/3
Gu Hui Zhong	3/3
Cai Hong Ping	3/3

Audit and Risk Management Committee

The Audit and Risk Management Committee comprises three independent non-executive Directors. As at 31 December 2023, the Audit and Risk Management Committee was chaired by Mr. Gu Hui Zhong (independent non-executive Director) together with Mr. Guo Wei (independent non-executive Director) and Mr. Cai Hong Ping (independent non-executive Director) as the members of the Audit and Risk Management Committee. Among them, Mr. Gu Hui Zhong possesses the appropriate professional qualifications or accounting or financial management expertise to understand financial statements. The Audit and Risk Management Committee has been provided with sufficient resources to discharge its duties and has access to independent professional advice if necessary.

The terms of reference of the Audit and Risk Management Committee of the Company are in compliance with the provision of D.3.3 of the Corporate Governance Code, and applicable policies, rules and regulations that the Company is subject to. The details of the roles and functions of the Audit and Risk Management Committee are set out in the Terms of Reference of Audit and Risk Management Committee of the Company which has been published on the websites of the Stock Exchange at www.hkexnews.hk and the Company at www.csair.com. In 2023, the Audit and Risk Management Committee carried out the work, among other things, considering the appointment of auditors, reviewing the Company's regular report, hedging plan, debt financing plan, non-public issuance of shares, reviewing the efficiency of risk management and internal control system of the Company and reviewing the internal audit plan, etc.

The Audit and Risk Management Committee held 7 meetings in 2023. The Audit and Risk Management Committee has performed all its obligations under its terms of reference. The attendance of each member of the Audit and Risk Management Committee is as follows:

Members of the Audit and Risk Management Committee	(No. of meetings) Attended/required to attend
Gu Hui Zhong (Chairman)	7/7
Guo Wei	7/7
Cai Hong Ping	7/7

The Audit and Risk Management Committee reviewed the performance, independence and objectivity of the Company's auditors and was satisfied with the results.

The Audit and Risk Management Committee concludes that the independence of the auditors of the Company has not been compromised by non-audit services provided for the Group.

At 2022 annual general meeting of the Company, the Company has considered and approved the appointment of KPMG Huazhen LLP to provide professional services to the Company for its domestic financial reporting and internal control reporting, U.S. financial reporting and internal control for the year 2023 and appointment of KPMG to provide professional services to the Company for its Hong Kong financial reporting for the year 2023.

The following table sets forth the type of, and fees (VAT tax inclusive) for, the principal audit services and non-audit services provided by the Company's external auditor to the Group in 2022 and 2023:

	2023 RMB Million	2022 RMB Million
Audit fees	15	14
Non-audit fees	1	1
Total	16	15

Note 1: The total audit fees included the audit fees of RMB1 million (VAT tax inclusive) regarding the statutory audit services for certain subsidiaries of the Group for the year ended 31 December 2023.

Note 2: Non-audit fees are mainly derived from tax advisory and circular services to the Group.

Remuneration and Assessment Committee

As at 31 December 2023, the Remuneration and Assessment Committee comprises three members and chaired by Mr. Guo Wei (independent non-executive Director) together with Mr. Han Wen Sheng (executive Director) and Mr. Gu Hui Zhong (independent non-executive Director) as members.

The main responsibilities of the Remuneration and Assessment Committee are to make recommendations to the Board on the remuneration policy, structure and packages for Directors and senior management of the Company, and to establish regular and transparent procedures on remuneration policy development and improvement. In particular, the Remuneration and Assessment Committee has the duty to ensure that the Directors or any of their associates shall not be involved in the determination of their own remuneration packages. The details of the roles and functions of the Remuneration and Assessment Committee are set out in the Terms of Reference of Remuneration and Assessment Committee of the Company which has been published on the websites of the Stock Exchange at www.hkexnews.hk and the Company at www.csair.com.

Remuneration and Assessment Committee held 2 meetings in 2023, which were held according to its rules and procedures. The meetings reviewed the resolutions including the performance contract for senior management and remuneration realisation, realisation of annual remuneration of senior management. The attendance of each member is as follows.

Members of Remuneration and Assessment Committee	(No. of meetings) Attended/required to attend
Guo Wei (Chairman)	2/2
Han Wen Sheng	2/2
Gu Hui Zhong	2/2

The Remuneration and Assessment Committee consulted, when appropriate, the Chairman and/or the President about its proposals relating to the remuneration of other executive Directors. The Remuneration and Assessment Committee is provided with sufficient resources to discharge its duties and professional advice is available if necessary. The Remuneration and Assessment Committee is also responsible for assessing performance of executive Directors and approving the terms of executive Directors' service contracts. The Remuneration and Assessment Committee has performed all its responsibilities under its terms of reference in 2023.

Nomination Committee

As at 31 December 2023, the Nomination Committee comprises three members and with Mr. Gu Hui Zhong (independent nonexecutive Director) as the chairman and Mr. Ma Xu Lun (executive Director) and Ms. Pansy Catilina Chiu King Ho (independent non-executive Director) as members.

The responsibilities of the Nomination Committee are to make recommendations to the Board in respect of the size and composition of the Board based on the operational activities, assets and shareholding structure of the Company; study the selection criteria and procedures of Directors and senior management and give advice to the Board by consideration of the board diversity policy; identify qualified candidates for Directors and senior management; investigate and propose candidates for Directors and senior management members to the Board.

In accordance with relevant laws and regulations as well as the provisions of the Articles of Association, the Nomination Committee shall study on the selection criteria, procedures and terms of office for Directors and managers with reference to the Company's actual situation and the board diversity policy. Any resolution made in this regard shall be filed and proposed to the Board for approval and shall be implemented accordingly. The selection procedures of Directors and senior management are (1) the Nomination Committee shall actively communicate with the relevant departments of the Company to research on the demand of the Company for new Directors and senior management and report the same in writing; (2) the Nomination Committee may extensively look for the candidates of Directors and senior management within the Company and its controlled (associated) companies as well as in the market; (3) to obtain information regarding the occupation, academic qualification, job title, detailed working experience and all the part-time positions of the initially proposed candidates and to report the same in writing; (4) to seek the nominees' acceptance on nomination, otherwise he or she shall not be put on the list of candidates of Directors and senior management; (5) to convene meetings of the Nomination Committee and to inspect the qualification of initially proposed candidates according to the job gualifications of Directors and senior management; (6) to make recommendations and submit relevant materials about the candidates of Directors and senior management to the Board one to two months prior to the election of new Directors and the appointment of new senior management; and (7) to conduct other follow-up work according to the decision and feedback of the Board. The criteria to be considered as reference by the Nomination Committee in assessing a proposed candidate include the required skills, knowledge and quality to perform the duties. Details of the criteria are set out in the Procedural Rules of the Board of Directors which has been published by the Company on the website of the Stock Exchange at www.hkexnews.hk on 8 November 2017. The Nomination Committee is provided with sufficient resources to discharge its duties and independently engage intermediate agencies to provide professional advice on its proposals if necessary. The details of the roles and functions of the Nomination Committee are set out in the Terms of Reference of Nomination Committee of the Company which has been published on the websites of the Stock Exchange at www.hkexnews.hk and the Company at www.csair.com.

The Nomination Committee held 4 meetings in 2023, to nominate Mr. Gao Fei as the Executive Vice President of the Company, Mr. Wang Ren Jie as the Chief Pilot of the Company, Mr. Li Ye as the Chief Flight Safety Officer of the Company, Mr. Li Mian Song as the Chief Service Officer of the Company, and Ms. Pansy Catilina Chiu King Ho as an independent non-executive Director candidate and a member of the Nomination Committee of the 9th session of the Board of the Company, and Mr. Qu Guang Ji as the Executive Vice President of the Company. The Nomination Committee has performed all its obligations under their terms of reference in 2023. The attendance of each member of the Nomination Committee is as follows.

Members of the Nomination Committee	(No. of meetings) Attended/required to attend
Gu Hui Zhong (Chairman)	4/4
Ma Xu Lun	4/4
Liu Chang Le (Resigned on 13 July 2023)	3/3
Pansy Catilina Chiu King Ho (Appointed on 29 August 2023)	0/0

Aviation Safety Committee

As at 31 December 2023, the Aviation Safety Committee comprises three members and chaired by Mr. Ma Xu Lun (executive Director), together with Mr. Han Wen Sheng (executive Director) and Mr. Guo Wei (independent non-executive Director) as members.

The Aviation Safety Committee held 2 meetings in 2023, which were held according to its rules and procedures, and heard the 2022 work safety report, the 2023 work safety plan and the 2023 interim work safety report of the Company. The attendance of each member is as follows.

Members of Aviation Safety Committee	(No. of meetings) Attended/required to attend
Ma Xu Lun (Chairman)	2/2
Han Wen Sheng	2/2
Guo Wei	2/2

Management

Responsibilities of the Management

The management of the Company is responsible for the daily production, operation and management of the Company according to the resolutions of the general meeting of shareholders and the Board. In strict accordance with the authorisation of the general meeting of shareholders and the Board, it is diligent and responsible, and leads all employees to carry out specific operations. During the reporting period, the management effectively enhanced the organisation and leadership of safety work and the overall safety situation was generally stable. The Company seized the opportunities brought by market recovery and deepened the development of "big-operation", as a result of which the quality of operation was steadily improved, the core functions were strengthened, and the hub construction was further advanced.

Corporate Governance Functions

The Board is responsible for performing the corporate governance duties set out in the code provision A.2.1 of the Corporate Governance Code.

Model Code for Securities Transactions by Directors and Supervisors of Listed Issuers

Having made specific enquiries with all the Directors and Supervisors, they confirmed that they have complied with the Model Code for the year ended 31 December 2023. The code of conduct adopted by the Company regarding securities transactions by Directors and Supervisors is no less stringent than the Model Code.

Responsibility for the Financial Statements

The following statement, which sets out the responsibilities of the Directors in relation to the financial statements, should be read in conjunction with, but distinguished from, the reports prepared by the auditor of the Group in this annual report, which acknowledges the reporting responsibilities of the Group's auditor.

The Directors are responsible for the preparation of periodic accounts for each financial year which should give a true and fair view of the state of affairs, results and cash flows of the Group during that period.

The responsibilities of the Company's external auditor, KPMG, are set out on pages 131 to 134 to auditor's report. The Directors consider that in preparing the financial statements, the Group uses appropriate accounting policies that are consistently applied, and that all applicable accounting standards are followed.

The Directors are responsible for ensuring that the Group keeps accounting records which disclose with reasonable accuracy of the financial position of the Group and which enables the preparation of financial statements in accordance with PRC laws and regulations and disclosure requirements of the Hong Kong Companies Ordinance and the applicable accounting standards.

Communications with Shareholders and Investors and Investor Relations

During the reporting period, the Company adhered to the working principles of compliance, equality, initiative and honesty, continuously carried out investor relations management in an efficient and professional manner, fully safeguarded the interest of investors and further strengthened effective communication and improved service quality.

The Company has adopted a "Shareholder Communications Policy" to encourage and maintain timely and effective communications with the Shareholders through the following means:

- 1. The Directors shall host the annual general meeting or extraordinary general meeting each year to meet with the Shareholders and answer their enquiries. The chairmen of the Board, Strategic and Investment Committee, Audit and Risk Management Committee, Remuneration and Assessment Committee, Nomination Committee and Aviation Safety Committee and the Company's auditors shall attend the annual general meeting or extraordinary general meeting to answer questions from the Shareholders. A separate resolution shall be proposed to be considered by the attending Shareholders in respect of each substantially separate issue, and voting on each resolution shall be conducted by way of a poll. The results of the poll which include the number of votes cast for and against each resolution shall be posted on the Stock Exchange's and the Company's websites on the same day of the meeting, respectively.
- 2. The Company shall update its Shareholders and the investors on the Company's with latest business developments and financial performance through announcements, circulars as well as annual, interim and quarterly reports to be issued by the Company from time to time.
- 3. The Company responded to the new regulatory policies by efficiently and effectively holding performance briefings. It actively innovated communication methods by participating in the civil aviation industry's collective performance briefing for the first time and pioneering a combination of cloud video live streaming and on-site interaction. This achieved a comprehensive linkage with investors both online and offline.
- 4. The Company ensured smooth communication channels such as investor hotline, investor email, and investor website, welcomed investor visits for research, actively responded to questions on "SSE E-interaction", and built a comprehensive investor relations service system. Throughout the year, the Company held and participated in over 150 all types of press conferences, strategy meetings, and teleconferences, covering nearly 1,000 investors and analysts.

- 5. Investors were invited to experience the Company's production and operation frontline, deepening the capital market's recognition of the Company's core competitiveness and high-quality development achievements. At the same time, the Company listened to the capital market's opinions and suggestions on its business development and promptly conveyed them internally, promoting continuous improvement in the Company's governance level and intrinsic value.
- 6. Investors and the public may visit the Company's website (www.csair.com) to understand and obtain details relating to the Company's governance structure, organisational structure, stock information, production statistics, announcements and circulars, etc. The detailed procedures are as follows:
 - (1) Open the Home page of the Company's website and click "Investor Relations"
 - (2) Click the content you want to read

For enquiries about shareholders' general meetings and Board meetings, investors may contact the Secretary to the Board by phone at (8620)8611-2480, by fax to (8620)865-9040 or by e-mail to ir@csair.com. Investors may also raise questions directly at the annual general meetings or extraordinary general meetings. Enquiries about attending annual general meetings or extraordinary general meetings at such meetings may also be made to the Secretary to the Board by the above means.

The Board reviews the implementation and effectiveness of the above shareholder communication policy on an annual basis. For the year under review, the Board considers that the policy is adequate and effective for the following reasons: (a) the policy provides multiple channels of communication to meet the different preferences of shareholders or stakeholders, including the publication of updates on the Company's official website (such as financial results and reports, announcements and circulars), correspondence and email addresses for them to communicate in writing, and telephone number for them to communicate directly with each other in conversation and physical general meetings; (b) the Directors and the chairmen of Board Committee, the Company Secretary and/or other professional advisers (if any) attending the annual general meetings or extraordinary general meetings will be available to answer questions from Shareholders; and (c) according to the changes in the regulatory rules for the year, the Company reviewed various system documents in a timely manner and actively enhanced voluntary disclosure, and designated officers of the Company will be responsible for responding promptly to enquiries or comments from Shareholders or stakeholders to respond to the market concerns in a timely manner, improved information transparency and promote more effective communication with the capital market.

During the reporting period, the Company's relentless efforts in investor relations management have won widespread recognition from investors. The Company was honoured with the China Securities Golden Bauhinia Award – Listed Company with Outstanding Investor Relations Management (中國證券金紫荊獎"卓越投資者關係管理上市公司") and the Panorama Investor Relations Gold Award – 2022 Award for Interactions with Small and Medium Investors (全景投資者關係金獎"2022 年度最佳中小投資者互動獎"). As the only company selected in the civil aviation industry, the Company also won the fifth New Fortune – Best Listed Company (新財富"最佳上市公司"), further consolidating the Company's good image in the capital market.

In 2024, the Company will continue to strengthen investor relations management, pay attention to capital market performance, and strive to align the Company's market value with its intrinsic value. We are committed to maximising shareholder returns and look forward to gaining more trust and support from investors.

Information Disclosure

The Company has strictly complied with the relevant listing rules of all the listing places to perform its information disclosure obligations in accordance with the standards of "truth, accuracy, completeness, timeliness, fairness and effectiveness".

During the reporting period, the Company actively implemented the new securities regulatory rules by striving to improve the quality of listed company, focusing on the development of information disclosure system, formulating and issuing the management rules for regular reporting, and continuously improving the listing compliance system; the Company strengthened the foresight of listing compliance management, established a listing collaborative management mechanism, and adjusted the listing compliance control methods; the Company continued to strengthen the regulated operation management, and strengthened the process control of key listing compliance matters such as financial data quality, connected transactions, external guarantees, management of raised funds, commitments and performance.

During the reporting period, the Company received a level-A information disclosure rating for the year 2022-2023 from the SSE. So far, the Company has obtained level-A information disclosure rating from the Shanghai Exchange Stock for ten consecutive years.

Amendments to the Articles of Association

A special resolution was passed by the Company on 19 May 2023 to adopt the amended Articles of Association for modification of the provisions on the number of the members of the Board of Directors and change of the scope of operations, which became effective on the same date. For details, please refer to the circular of the Company dated 4 April 2023.

Save as disclosed above, there were no material changes to the Articles of Association for the year ended 31 December 2023.

Company Secretary

During the reporting period, Mr. Chen Wei Hua and Dr. Liu Wei were the joint company secretaries of the Company. Please refer to the section headed "Profiles of Current Directors, Supervisors and Senior Management" in this report for the biographical details of Mr. Chen Wei Hua and Dr. Liu Wei. Mr. Chen Wei Hua and Dr. Liu Wei confirmed that they have received not less than 15 hours of relevant career training during the reporting period.

Dividend Policy

The Company's dividend distribution policy is as follows:

Principles of dividend distribution by the Company: Provided that the long-term and sustainable development of the Company are ensured, the dividend distribution policy of the Company should pay close attention to ensuring a reasonable return of investment to investors and establishing a firm intention of rewarding the shareholders, and such dividend distribution policy should maintain its continuity and stability.

Ways of dividend distribution by the Company: The Company may distribute dividends by way of cash, shares, a combination of cash and shares or in other reasonable manners in compliance with laws and administrative regulations.

Conditions and proportion of distribution of dividends by the Company: Conditional upon the Company being profitable for the year and after allocation to the statutory common reserve fund and discretionary common reserve fund as required, and there are no exceptional matters including material investment plans or material cash outflows (material investment plans or material cash outflows refer to proposed external investments, acquisition of assets or purchase of equipment in the coming 12 months that in aggregate constitute expenditure exceeding 30% of the net assets of the Company as shown in the latest audited consolidated statements) and there has not incurred any material losses (losses in the amount exceeding 10% of the net assets of the Company shall distribute cash dividends out of profit in an amount not less than 10% of the distributable profit for the year (i.e. profit realised for the year after making up for losses and allocation to reserve fund). The accumulated distribution of dividend by way of cash for the last three years may not be less than 30% of the Company's average distributable profit for the last three years. The accumulated distribution of dividend by way of cash for the coming three years may not be less than 30% of the Company's average distributable profit for such three years.

Intervals for dividend distribution by the Company: Provided that the conditions of profit distribution are met and the Company's normal operation and sustainable development are ensured, the Company shall in principle distribute dividend on an annual basis, and interim dividend may also be distributed based on the profitability and capital requirement conditions of the Company.

Conditions of profit distribution by way of share dividends: Provided that the minimum proportion of distribution of cash dividends is met and reasonable scale of share capital and shareholding structure of the Company are ensured, and with particular attention paid on keeping the steps of capital expansion in pace with the growth in operation results, if there are special circumstances which prevent distribution by way of cash, the Company may consider distributing profit by way of share dividends as a return to investors after consideration of its profitability and cash flow position and performance of the procedures required by the Articles of Association. Where the Company made a payment of dividend satisfied by an allotment of new shares or completed conversion of capital common reserve fund into capital, the Company may elect not to distribute dividend by way of cash in the same year, and that year is not counted in the three years as stated above in this Articles of Association.

Shareholders' Rights

As one of the measures to safeguard shareholders' interests and rights, separate resolutions are proposed at shareholders' meetings on each substantial issue, including the election of individual Directors, for shareholders' consideration and voting. All resolutions put forward at shareholders' meetings will be voted by poll pursuant to the Listing Rules and the poll results will be published on the website of the Stock Exchange at "www.hkexnews.hk" and the website of the Company at "www.csair.com" after the relevant shareholders' meetings.

Extraordinary general meetings may be convened by the Board on written requisition of shareholder(s) individually or jointly holding 10% or more of the Company's issued and outstanding shares carrying voting rights pursuant to Article 80(3) of the Articles of Association. Such requisition must be stated in the agenda to be addressed in general meeting and signed by the applicant and then reported to the Board and Company Secretary of the Company in written form. Shareholders should follow the requirements and procedures as set out in the Articles of Association for convening an extraordinary general meeting.

For putting forward any enquiry to the Board, shareholders may send written enquiries to the Company. Shareholders may send their enquiries or requests in respect of their rights as mentioned above to the Board Office of the Company or via email as set out in the above section headed "Communications with Shareholders and Investors and Investors Relations".

Training for Directors, Supervisors and Senior Management

During the reporting period, the Company organised directors, supervisors, and senior management to actively study the laws and regulations of listed companies and the changes in the regulatory system of overseas listed companies, and continued to pay attention to the latest regulatory provisions and other key content. The Company arranged for Beijing Dacheng Law Offices, LLP to provide in-depth explanations to directors, supervisors, and senior management on the Management Measures for Independent Directors of Listed Companies, with a focus on interpreting the changes in the operation of the board of directors and the independence and performance of independent directors; Jingtian & Gongcheng LLP interpreted the revision of the the Rules Governing the Listing of Securities on The Stock Exchange of Hong Kong Limited, focusing on analysing changes in the issuance and repurchase of shares, and promoting directors, supervisors, and senior management to continuously update their business knowledge and enhance their ability to perform their duties.

I. INFORMATION ON ENVIRONMENTAL PROTECTION

Whether an environmental protection-related mechanism is established or not Funds invested in environmental protection during the reporting period (unit: RMB in ten thousands) Yes 8,852

(I) Information on Environmental Protection of Enterprises and Its Key Subsidiaries which were classified as Major Pollution Discharge Units Published by the Environmental Protection Authorities

1. Information on Pollution Discharge

The Group always adheres to the concept of green development, earnestly fulfils responsibilities for environmental protection, and continuously improves the pollution prevention and control as well as the management of environmental protection. The Shenyang Base of the Engineering Technology Branch of the Company is classified as a major pollution discharge unit for soil environment of Shenyang, and Guangzhou Aircraft Maintenance Engineering Co., Ltd., a joint venture of the Company, is classified as a major pollution discharge unit for atmospheric environment of Guangzhou. The main pollutants are waste water, exhaust gas and hazardous waste. The details are as follows:

Name of the Company or its subsidiaries	Names of major pollutants and featured pollutants	Method of discharge	Distribution of discharge outlets	Concentration of pollutant discharged	Implemented pollutant discharge standards	Total discharge	Total discharge approved	Excessive discharge
Shenyang Base of the Engineering Technology Branch of China Southern Aifines Company Limited	Waste water: PH value, suspended solids, COD, total nitrogen, armonia nitrogen, total phosphorus, petroleum, arimal fats and vegetable oils	Internitient discharge	Waste water: 1 main outlet	Waste water: PH value: 7.2 (dimensionless) Suspended solids: 21 mg/L OOD: 33mg/l Total introgen: 4.84mg/l Ammonia nitrogen: 3.15mg/l Total phospus: 0.05mg/l Petroleum: 0.21 mg/L Animal fata and vecetable oils: 2.42mg/l	Waste water discharge standard is in accordance with the Integrated Sewage Discharge Standard of Liaoning Province (DB21/1627- 2008) and the Integrated Sewage Discharge Standard (SB8978-1996)	1	1	No
	Exhaust gas: non-methane hydrocarbon, berzene series, methyberzene, xylene, PM, nitrogen oxides, suftur dioxide, blackness of flue gas	Intermittent discharge	Exhaust gas: 16 exhaust gas outlets	Vogualado dal Ericango PM: 20.5 mg/m ³ Vocs: 0.084 mg/m ³ Non-methane hydrocarbon: 5.36 mg/m ³ Berzene series: 0.084 mg/m ³	The Emission Standard of Volatile Organic Compounds for Industrial Surface Coating (DB21/3160- 2019) and the Integrated Emission Standards for Air Polutants (GB16297-1996)	1	1	No
				D4002: PM: 4.6 mg/m ³ Vocs: 1.65 mg/m ³ Non-methane hydrocarbor: 3.73 mg/m ³ Berzene series: 1.65 mg/m ³		1	/	
				DA003; Nitrogen axides: 15 mg/m ³ Non-methane hydrocarbon: 2.8 mg/m ³ PW: 5.9 mg/m ³		1	I	
				DAOO4: Nitrogen oxides: 21 mg/m ³ Non-methane hydrocarbon: 2.55 mg/m ³ PM: 4.4 mg/m ³		1		

Name of the Company or its subsidiaries	Names of major pollutants and featured pollutants	Method of discharge	Distribution of discharge outlets	Concentration of pollutant discharged	Implemented pollutant discharge standards	Total discharge	Total discharge approved	Excessive discharge
				DA005:		1	/	
				PM: 4.6 mg/m ³ DA006:		I	1	
				PM: 5.2 mg/m ³		1	I	
				DA007:		1	1	
				PM: 9.4 mg/m ³		,	1	
				DA008: vocs: 0.479 mg/m ³		1	/	
				Non-methane hydrocarbon: 3.64 mg/m ³				
				Benzene series: 0.229 mg/m ³				
				PM: 4.8 mg/m ³				
				DA009: Mathulhannana: 0.000 ma/m3		/	/	
				Methylbenzene: 0.063 mg/m ³ Xylene: Not detected				
				Non-methane hydrocarbon: 1.39 mg/m ³				
				PM: 4.1 mg/m ³				
				vocs: 0.052 mg/m ³				
				Benzene series: 0.052 mg/m ³ DA0010:		1	1	
				Methylbenzene: 0.082 mg/m ³		T	1	
				Xylene: Not detected				
				Non-methane hydrocarbon: 6.29 mg/m ³				
				PM: 3.3 mg/m ³				
				vocs: 0.038 mg/m³ Benzene series: 0.038 mg/m³				
				DA0011:		1	/	
				Methylbenzene: 0.21 mg/m ³				
				Xylene: Not detected				
				Non-methane hydrocarbon: 2.32 mg/m ³ PM: 3.4 mg/m ³				
				vocs: Not detected				
				Benzene series: Not detected				

Name of the Company or its subsidiaries	Names of major pollutants and featured pollutants	Method of discharge	Distribution of discharge outlets	Concentration of pollutant discharged	Implemented pollutant discharge standards	Total discharge	Total discharge approved	Excessive discharge
				D40012: Methylbenzene: 0.079 mg/m ³ Xylene: Not detected Non-methane hydrocarbon: 2.68 mg/m ³ PM: 5.4 mg/m ³ vocs: Not detected Benzene series: Not detected		1	I	
				Dareste Sales, Not Gelected DA0013; Non-methane hydrocarbon; 7.5 mg/m ³ PM: 5.9 mg/m ³ vocs: Not detected Berezere series; Not detected			/	
				D40014: Methylberzene: 0.09 mg/m ⁹ Xylene: Not detected Non-methane hydrocarbon: 2.69 mg/m ⁹		1	1	
				DA0016: PM: 4.8 mg/m ³		1	1	
				Boler exhaust vent (DA015); Sulfur dioxide < 4 mg/m³ Nitrogen oxides: 99 mg/m³ PM:5.5 mg/m³ Blackness of fue gas < 1	Boiler evhaust gas implements the Boiler Air Pollutant Emission Standard (GB13271-2014)	1	1	

Name of the Company or its subsidiaries	Names of major pollutants and featured pollutants	Method of discharge	Distribution of discharge outlets	Concentration of pollutant discharged	Implemented pollutant discharge standards	Total discharge	Total discharge approved	Excessive discharge
	Hazardous waste	Intermittent discharge	5 temporary storage rooms for hazardous waste, 5 underground liquid storage tanks and 2 collectic tanks for flushing waste water	/ m	The Standard for Pollution Control on the Storage and Disposal Site for General Industrial Solid Wastes (GB18599-2001) and its 2013 Revisions (Notice No. 36 of 2013) were executed to handle solid waste; The relevant provisions of the Pollution Control Standards for Hazardous Waste Storage (GB18597-2001) and its Revisions (Notice No. 36 of the Ministry of Environmental Protection in 2013) were executed to handle hazardous waste; The relevant provisions of the Directory of National Hazardous Wastes were executed for the classification of industrial solid wastes.	Waste organic solvent 900-404-06 236.8t Used mineral oil 900-249-08 15.45t Other wastes (activated charcoal) 900-038-49 0.356t Used aviation chemicals 900-939-49 0.35t Used lubricating oil 900-214-08 15.46t Paint contaminated materials 900-222-12 12.15t Other wastes 900-041-49 85t	Waste organic solvent 900-404-06 2801 Used mineral oil 900-249-08 30t (activated charccel) 900-209-409 10t Used aviation chemicals 900-999-49 31 Used aviation chemicals 900-999-49 31 Used buhrcating oil 900-214-08 20t Paint contaminated materials 900-252-12 30t Other wastes 900-041-49 85t	No

Name of the Company or its subsidiaries	Names of major pollutants and featured pollutants	Method of discharge	Distribution of discharge outlets	Concentration of pollutant discharged	Implemented pollutant discharge standards	Total discharge	Total discharge approved	Excessive discharge
Guangzhou Airoratt Maintenance Engineering Co., Ltd.	Evhaustigas	Intermittent discharge	6 evhaust verts in paint hangar	D4001: Berzene: ND mg/m ³ (below the detection limit) Methylberzene + Xylene: 0.11 mg/m ³ (below the detection limit) VOCs: 7.58mg/m ³ PM: 5.3mg/m ³	Emission Standard of Volatile Organic Compounds for Surface Coating (Motor Industry) DB44/816-2010	1	I	No
				D4002: Berzene: ND mg/m ⁹ (below the detection limit) Methylberzene + Xylene: 0.11 mg/m ⁹ (below the detection limit) VOCs: 7 mg/m ⁹ PM: 7.9 mg/m ³	Emission Standard of Volatile Organic Compounds for Surface Coating (Motor Industry) DB44/816-2010	1	Ι	No
				D4003: Berzere: ND mg/m ⁹ (below the detection limit) Methylberzere + Xylene: 0.15 mg/m ⁹ (below the detection limit) VOCs: 8.49 mg/m ⁹ PM: 6.8 mg/m ³	Emission Standard of Volatle Organic Compounds for Surface Coating (Motor Industry) DB44/816-2010	1	I	No
				D4004: Berzene: ND mg/m ⁹ (below the detection limit) Methylberzene + Xylene: 0.1 mg/m ⁹ (below the detection limit) VOCs: 5.91 mg/m ⁹ PM: 5.1 mg/m ³	Errission Standard of Volatile Organic Compounds for Surface Coating (Motor Industry) DB44/816-2010	1	I	No
				D4005; Berzere: ND mg/m ⁹ (below the detection limit) Methylberzere + Xylene: 0.05 mg/m ⁹ (below the detection limit) VOCs: 6.57 mg/m ⁹ PM: 7.2 mg/m ³	Emission Standard of Volatile Organic Compounds for Surface Coating (Motor Industry) DB44/816-2010	1	Ι	No
				D4006: Berzene: ND mg/m ⁹ (below the detection limit) Methylberzene + Xylene: 0.1 mg/m ⁹ (below the detection limit) VOCs: 5.95 mg/m ⁹ PM: 4.3 mg/m ³	Emission Standard of Volatile Organic Compounds for Surface Coaling (Motor Industry) DB44/816-2010	1	1	No

Name of the Company or its subsidiaries	Names of major pollutants and featured pollutants	Method of discharge	Distribution of discharge outlets	Concentration of pollutant discharged	Implemented pollutant discharge standards	Total discharge	Total discharge approved	Excessive discharge
			1 exhaust vert in surface treatment workshop	Lantharum sulfate: ND mg/m² (below the detection limit) Mist of chromic acid: ND mg/m² (below the detection limit) Nitrogen oxides: ND mg/m² (below the detection limit)	Electroplating Pollutant Discharge Standard GB 21900-2008	/	1	No
	Waste water	Intermittent discharge	1 pretreatment outlet in sewage treatment station	Hexavalent chromium: 0.01 mg/L T-Cr: 0.099 mg/L	Emission Limits of Water Pollutants DB44/26-2001	1	/	No
			1 main cullet in sewage treatment station	COD: 182 mg/L Fixe-day BOD: 61.4 mg/L Suspended solids: 52 mg/L Petroleum: 0.56 mg/L Ammonia nitrogen: 0.508 mg/L Anionic surfactant: 0.109 mg/L Phosphate: 0.06 mg/L	Errission Limits of Water Polutarts DB44/26-2001		1	No
			1 pretreatment outlet in surface treatment workshop	Hexavalent chromium: 0.032 mg/L T-Cr: 0.195 mg/L	Electroplating Water Pollutant Discharge Standard DB44/1597-2015	1		No
			1 main cutlet in surface treatment workshop	COD: 36 mg/L Suspended solds: 18 mg/L Petroleum: ND mg/L (pelow the detection limit) Ammonia nitrogen: 0.298 mg/L Total phosphorus: 0.02 mg/L Total nitrogen: 4.07 mg/L	Electroplating Water Polutant Discharge Standard DB44/1597-2015	1	1	No

During the reporting period, the discharge of pollutants of the Company was in compliance with the relevant national discharge standards, and there were no violations of laws and regulations in respect of environmental protection, no major environmental pollution accidents, or any severe or major damages to the ecological environment, nor was there any general environmental pollution accidents or ecological damage events.

2. Construction and Operation of Facilities to Prevent Pollution

The construction and operation of the Group's "three wastes" pollution control facilities were strictly implemented in accordance with the regulatory requirements of the competent ecological environment department and the "three simultaneous" of environmental protection. The pollution control facilities and production facilities operated simultaneously. Domestic waste water was discharged to a sewage treatment plant for treatment. Production waste gas was discharged in strict accordance with the emission permit. Hazardous waste was collected and temporarily stored in hazardous waste temporary storage storerooms and organic waste liquid storage tanks, and entrusted qualified enterprises/institutions to transfer and disposal on a regular basis. The Group strictly followed various standards and complied with relevant environmental protection requirements.

3. Environmental Impact Assessment and Other Administrative Permission for Environmental Protection

The construction projects of Shenyang Base of the Engineering Technology Branch of the Company and Guangzhou Aircraft Maintenance Engineering Co., Ltd. conducted environmental impact appraisal and inspection according to requirements of environment protection laws and regulations, and obtained and strictly complied with the content of the pollutant discharge permit.

4. Emergency Plans for Environmental Contingencies

The Group actively established and improved emergency plans for environmental contingencies, and promoted to establish special management plans for environmental impact assessment reports, environmental contingencies, fires, hazardous aviation chemicals, and hazardous wastes, and emergency plans of each secondary unit, so as to establish a complete emergency management system for environmental contingencies gradually. The Shenyang Base of the Engineering Technology Branch of the Company has revised the emergency plans for environmental contingencies according to the requirements of competent ecological environment authority in 2021, and completed the filing on 22 June 2021. Guangzhou Aircraft Maintenance Engineering Co., Ltd. has revised the emergency plans for environmental contingencies according to the requirements of competent ecological environment authority in 2022, and completed the filing on 14 September 2022. On 30 September 2022, the Group released Special Emergency Plans for Environmental Contingencies.

5. Environment Self-monitoring Solutions

In accordance with relevant requirements of the measures for self-monitoring and information disclosure by enterprises subject to intensive monitoring and control of the state, the Group established and improved a pollution source monitoring and information disclosure system, formulated annual pollutant self-monitoring plans, and entrusted third-party companies with environmental monitoring qualifications to regularly monitor pollutants. During the reporting period, as monitored by the third-party company, the Company's discharge of major pollutants achieved up-to-standard. The Shenyang Base of the Engineering Technology Branch of the Company and Guangzhou Aircraft Maintenance Engineering Co., Ltd. have formulated the pollutant self-monitoring plans in accordance with relevant technology standards and requirements of pollutant discharge permits, and regularly conducted on-site monitoring according to the plans.

6. Administrative Penalties for Environmental Issues during the Reporting Period

Nil.

7. Other Environmental Information that shall be Disclosed

Nil.

(II) Information on Environmental Protection of Companies Other Than Major Pollution Discharge Units

Nil.

(III) Information that is Conducive to Protecting Ecology, Preventing Pollution, and Fulfilling Environmental Responsibilities

During the reporting period, the Company continued to push forward the Green Flight, advocated the concept of low-carbon travel, and reduced environmental pollution by use of market mechanism.

1. Green Flight

During the reporting period, the Company continued to promote fuel saving, with focus on improving single-engine sliding and fuelefficient launching, retracting flap height, and replacing Auxiliary Power Units (APU) with bridge-mounted equipment, and made progress in fuel saving. The Company pressed ahead meal-saving activities themed by "Green Flight" to encourage passengers to dine according to needs and cancel meals on voluntary basis.

2. Took Forward the Implementation of the "Carbon Peak and Carbon Neutrality" Program

During the reporting period, the Company formulated the "carbon peak and carbon neutrality" action plan and implementation plan to systematically promote carbon peak and carbon neutrality through seven major actions, including optimisation of flight efficiency, ground energy saving and carbon reduction, energy green transformation, environmental pollution prevention and control, resource recycling, professional system construction, and coordination of innovation and exploration.

3. Reduced Impact of Carbon Emission on Climate Change by Market Mechanism

The Company has been supporting and actively participating in Chinese government's various work regarding the market mechanism of carbon trading. During the reporting period, according to the requirements of CAAC, the Company fully fulfilled its performance for 2022 under the European Union carbon trading scheme in April 2023, and completed the carbon dioxide emission reporting and verification for 2022 of the Guangdong carbon trading scheme in May 2023. We fully completed the carbon dioxide emission report and verification of civil aviation flight activities in 2022 by using the self-developed flight carbon emission data monitoring, reporting and verification system (MRV system).

4. Established and Improved Information System of Environmental Protection and Management

During the reporting period, the Company continued the optimisation of an information management system of environmental protection to realise online reporting and processing of data and information regarding energy consumption and pollutant discharge, and online monitoring of environmental pollution sources, risk points, and prevention and control measures, and continued to improving the quality and accuracy of the data.

5. Established and Improved the Emergency Management System for Environmental Contingencies

During the reporting period, the Company focused on emergency plans for environmental contingencies, which were supplemented by special management and plans for environmental impact assessment reports, environmental contingencies, fires, hazardous aviation chemicals, and hazardous wastes, and supported by emergency plans of each secondary unit, so as to establish a complete emergency management system for environmental contingencies, and carried out internal publicity and implement training.

6. Developed Passenger Carbon Account, Improved the Passenger Flight Carbon Calculator and Launched Online Carbon Offset Service for Passengers

During the reporting period, the Company opened carbon accounts for passengers, which will record the reduced carbon emission behaviours such as cancelling meals, use of electronic check-in and use of E-ticket, and upgraded the passenger flight carbon calculator. The online passenger carbon offset service on the Company's APP has had a cumulative total of 1,419 participants by the end of 2023, offsetting 250 tonnes of carbon dioxide.

7. Fully Promoted the Work of Plastic Pollution Control

During the reporting period, the Company implemented the overall plan for the treatment of plastic pollution, improved the replacement standards for disposable non-degradable plastic products, continuously updated of standards for managing plastic product bans and restrictions, strictly implemented the standards of management and control in the production and procurement links, and carried out separate recycling and disposal. The Company has worked on promoting the development of industry standards, innovation and research to build the CSA Building headquarters as a model.

8. Carried Out Noise Pollution Prevention and Control

During the reporting period, in accordance with the Law of the People's Republic of China on the Prevention and Control of Noise Pollution, which came into effect in June 2022, the Company formulated a plan for noise reduction of aircraft take-off and landing.

(IV) Measures Taken to Reduce Carbon Emissions during the Reporting Period and Results

Whether to take carbon reduction measures Reduction of carbon dioxide equivalent emissions (unit: tonne)

Type of carbon reduction measures (such as using clean energy to generate electricity, using carbon reduction technologies in the production process, developing and producing new products that contribute to carbon reduction, etc.) Yes 330,662

During the reporting period, the Company formulated and implemented its "Carbon Peak and Carbon Neutrality" action plan and the relevant implementation plan, and systematically promoted the "Carbon Peak and Carbon Neutrality" related work. Through continuous introduction of new generation highly energy-efficient aircraft, phasing out high-emission aged aircraft, carrying out aircraft weight reduction projects, installing aircraft sharklet, and promoting refined management of jet fuel as well as other aviation carbon emissions reduction measures, the fuel consumption per tonne-kilometre decreased to 2.732 tonnes/10,000-tonne-kilometres. The Company continued to promote the "oil-to-electricity" transformation of ground vehicles, and introduced new energy field vehicles at the proportion set by regulatory requirements. We ensured that aircraft used bridge-mounted air conditioners and bridge-mounted power supplies instead of Auxiliary Power Units (APU) when they were docked, reducing carbon emissions caused by the consumption of aviation kerosene, gasoline and diesel. We promoted energy-saving renovation of existing buildings and upgraded the environmental protection and energy management system.

II. COMPANY'S WORK AS TO SOCIAL RESPONSIBILITY

External donations and public welfare projects	Quantity/content	Details
Total investment (RMB in ten thousands)	230	External donations by "Ten-Cent" Caring Foundation of CSA
Including: Funds (RMB in ten thousands)	230	Donations to targeted places assisted by Guangdong Provincial Charity Federation, Xinjiang Public Security Heroes Foundation, and Guangzhou Special Office of the State Administration of Taxation.
Number of people benefited (person)	/	/

We actively fulfilled corporate social responsibility, actively implemented national strategies, built a high-quality Beijing hub, enhanced the market control in the Greater Bay Area, and further enhanced the CSA ecosystem. We made continuous efforts to deepen the poverty alleviation model with CSA's characteristics, improved the management mechanism of assistance, and enhanced the abilities of the cadres who undertook the assistance work. CSA undertook the assistance task of assisting 2 designated assistance counties in Xinjiang and 1 county, 1 town and 20 targeted poverty alleviation villages in other regions. CSA selected 51 temporary assistance cadres to be responsible for the assistance work, investing and introducing RMB105 million of assistance funds, demonstrating that "rural revitalisation is the responsibility of CSA". In order to serve the national "Carbon Peak and Carbon Neutrality" goal, the Company formulated a carbon peaking action plan, advanced full-process digital fuel saving, promoted electronic air waybills, implemented on-demand catering services, and launched "Green Flight – Passenger Carbon Offsetting Service". A total of over 4.8635 million passengers participated in our "Green Flight" on-demand catering service. In 2023, the Company saved a total of 175,100 tonnes of fuel and reduced carbon emissions by 551,600 tonnes, and was awarded the "Environmental Airline of the Year (年度環保航空公司)" by CAAC Inflight Magazine.

We continuously carried out flight punctuality improvement actions and established a flight punctuality system from the passenger's perspective. We promoted the provision of more people-oriented, digitalised, refined, personalised, and convenient services for customers, improved the service quality management system, optimised the customer service full-chain business processes and structure, and implemented the catering quality improvement plan. We were awarded the "Five-Star Diamond Award" by the World Brand Lab and won the "Best Airline Award" by CAPSE for six consecutive years.

III. CONSOLIDATE AND EXPAND THE PROGRESS IN POVERTY ALLEVIATION AND FURTHER REVITALISE THE COUNTRYSIDE

Poverty alleviation and rural revitalisation projects	Quantity/content	Details
Total investment (RMB in ten thousands)	10,507.47	Funds for assistance
Including: Funds (RMB in ten thousands)	9,212.07	Funds for assistance
Cash converted from materials (RMB in ten thousands)	1,295.4	We donated 13 medical equipment
Number of people benefited (person)	168,685	People in townships and demonstration villages covered by village based poverty alleviation, people covered by various trainings, peop benefited from medical equipment and students benefited fror campus improvement in total.
Forms of poverty alleviation (industrial poverty alleviation, employment poverty alleviation, educational poverty alleviation, etc.)	Industrial poverty alleviation	We entered into three-year supply and sale contracts with enterprise in the poverty alleviation park of China Southern Airlines in Pixin Township, Pishan County, Xinjiang; purchased various workin uniforms from the poverty alleviation park of China Southern Airlines i Muyu County, Xinjiang; and promoted the plantation of "Kapok Rec sweet potatoes of China Southern Airlines.
	Talent poverty alleviation	It organised 3 sessions of trainings for cadres on rural revitalisation by China Southern Airlines and Zhejiang University; the program on quality improvement of leaders in rural revitalisation by China Southern Airlines Pearl; held training sessions for cadres of civil affair and association of disabled in Pishan County, Xinjiang; and 3 grou learning activities themed the "Path of Sunshine" with the participation of villagers.
	Cultural poverty alleviation	We carried out the improvement of China Southern Airlines Pearl Ne 2 Primary School in Pishan County, Xinjiang; the Mandarin recitation competition themed "My Country and I" for children; the donation of books for the dream library; and the "publicity of civil aviation knowledge on campus".
	Ecological poverty alleviation	We carried out the China Southern Airlines Pearl demonstration village program; the program on the improvement of harmonious an beautiful families of China Southern Airlines Pearl; and cultural an food plaza activities of China Southern Airlines Pearl.
	Organisational poverty alleviation	We advanced the construction of the "Home of Party Members in the demonstration village of China Southern Airlines; and th construction of cultural stage and corridor with the theme of ethi- unity.
	Consumption poverty alleviation	Consumption poverty alleviation totaled RMB26.08 million.
	Aviation poverty alleviation	We newly painted the flight of "Rural Revitalisation in Hotan, Xinjiang"
	Medical poverty alleviation	We purchased 13 imported medical equipment with a total value of RMB12,954,000 and donated to the healthcare station for wome and children in Pishan County, Xinjiang.

In 2023, the Group intensified the innovation and implementation of projects on rural revitalisation and poverty alleviation, and implemented the building of highlights and the deepening of brands, achieving new results and influence in fixed-point poverty alleviation and rural revitalisation.

During the reporting period, the Group boosted assistance efforts in industrial revitalisation and assistance, entered into contracts with enterprises in the poverty alleviation park and purchased 234,700 uniforms of various categories. We stepped up assistance efforts in talent revitalisation and assistance and organised training sessions for cadres of civil affairs and association of disabled in Pishan County, Xinjiang; and 3 group learning activities themed the "Path of Sunshine" with the participation of villagers. We intensified assistance efforts in cultural revitalisation and assistance, completed the improvement of China Southern Airlines Pearl Primary School in Pishan County, Xinjiang and improved the hardware environment; and we organised donation of books for the dream library and the "publicity of civil aviation knowledge on campus" as well as other voluntary activities. We increased consumption poverty alleviation and participated in special activities such as "central enterprises' consumption poverty alleviation for the new year" and the "week of enriching rural areas". We enhanced ecological and organisational revitalisation and assistance, promoted the construction of demonstration villages of China Southern Airlines Pearl, built cultural and food plaza activities of China Southern Airlines Pearl and completed the construction of the road lighting project in Pixina Township, Pishan County, Xinjiang. We boosted aviation assistance, deepened the "assistance path in the air" and newly painted the flight of "Rural Revitalisation in Hotan, Xinjiang". We built the air bridge and input 7 aircraft with 5 routes in Hotan, Xinjiang.

I. PERFORMANCE OF UNDERTAKING

Background of undertaking	Type of undertaking	Undertaking party	Content of undertaking	Time of undertaking	Fulfilment time limit, if any	Term of undertaking	Strict fulfilment in time, if any	Reason for not fulfilled in a timely manner	Followup actions, in case of undertakings not fulfilled in a timely manner
Undertaking related to share reform	Other	CSAH	Upon completion of the share reform plan, and subject to compliance with the relevant laws and regulations of the PRC, CSAH will support the Company in respect of the formulation and implementation of a management equity incentive system.	April 2007	Yes	Long-term	Yes	Ni	NI
Other undertaking	Other	CSAH	CSAH and the Company entered into a Separation Agreement with regard to the definition and allocation of the assets and labilities between CSAH and the Company on 25 March 1995 (amended on 22 May 1997). According to the Separation Agreement, CSAH and the Company agreed to compensate the other party for the claims, labilities and costs borne by such party as a result of the business, assets and labilities held or inherited by CSAH and the Company pursuant to the Separation Agreement.	March 1995	Yes	Long-term	Yes	NI	Ni
Other undertaking	Other	CSAH	The relevant undertakings under the Financial Services Framework Agreement entered into between the Company and Finance Company include: A. Finance Company is an enterprise group finance company duly incorporated under the "Administrative Measures for Enterprise Group Finance Companies" and other relevant laws and regulations, whose principal business is to provide finance management services, such as deposit and financing for the members of the Group and the relevant capital flows are kept within the Group; B. the operations of Finance Company are in compliance with the requirements of the relevant laws and regulations and well-performed, therefore the deposits placed with and borrowings from Finance Company by the Company are secured. In future, Finance Company will continue to operate in strict compliance with the requirements of the relevant laws and regulations; C. In respect of the Company's deposits with and borrowings from Finance Company, the Company will continue to implement its internal procedures and make decision on its own in accordance with relevant laws and regulations; and the Aricles of Association, and CSAH will not intervene in the relevant decision making process of the Company, and D. CSAH will continue to fully respect the rights of the Company to manage its own operations, and will not intervene in the daily business operations of the Company.	March 2009	Yes	Long-term	Yes	N	Ni

Background of undertaking	Type of undertaking	Undertaking party	Content of undertaking	Time of undertaking	Fulfilment time limit, if any	Term of undertaking	Strict fulfilment in time, if any	Reason for not fulfilled in a timely manner	Followup actions, in case of undertakings not fulfilled in a timely manner
Other undertaking	Resolving defects in land and other properties	CSAH	In respect of the connected transaction entered into between the Company and CS4H on 14 August 2007 in relation to the sale and purchase of various assets, the application for building title certificates for eight properties of Air Catering (with a total gross floor area of 8,013.99 square meters) and 11 properties of the Training Centre (with a total gross floor area of 13,948.25 square meters) have not been made for various objective reasons. On 19 December 2019, the Company received the Undertaking Letter on Building Title Certificates Application Work of Air Catering and Training Centre (獵於南 前食品公司及培训中心质童謙潛工作的英語涵) from CS4H, the controlling stareholder of the Company. So far, the application for building title certificates for 12 properties adversemtioned has been completed with a total gross floor area of 14,1782.5 s.q.m. The main reason for the incomplete application of the remaining property title certificates is that the land where the property is boated is leased land. Due to the change of relevant laws, regulations and poloies, the application for the property title certificates cannot be made. CSAH undertook with the Company that: (1) in the case that the application of the title certificate for related property is allowed due to subsequent policy changes, all the costs and expenses arising from the application of the title certificates and paperies advising from the application of the cost and expenses arising from the application of the company as a result of the properties not having the title certificates, or the title defect of the properties having an effect on the daily operation of the Company and giving rise to loss, such loss shall be bome by CSAH and CSAH shall have no right to seek recovery from the Company.	December 2019	Yes	Long-term	Yes	NI	N
Other undertaking	Other	CSAH	On 7 February 2018, the Company received an undertaking letter from CSAH, the controlling shareholder of the Company, in respect of certain land and properties without having ownership certificates by the Company, details of which are set out as follows: as at 30 September 2017, the Company and its branches, offices held 3 parcels of land (with a total area of 181,550.42 square meters) and 342 properties (with a total area of 244,228.08 square meters), being land and properties allocated to the Company from CSAH on different occasions. The registration of the abovementioned land and properties has not been completed to change the title to the applicant. These land and properties were transferred under the Separation Agreement, Agreement regarding the Reorganisation of China Northern Airlines Company and Xinjang Airlines Company and CSAH in 1997, 2004 and 2007, respectively. CSAH undertook that it any third party claimed against the Company as a result of the land and properties having an effect on the daily operation of the land and properties having an effect on the daily operation of the Company and giving rise to loss, such loss shall be borne by CSAH and CSAH shall have no right to seek recovery from the Company.	February 2018	Yes	Long-term	Yes	N	N

Background of undertaking	Type of undertaking	Undertaking party	Content of undertaking	Time of undertaking	Fulfilment time limit, if any	Term of undertaking	Strict fulfilment in time, if any	Reason for not fulfilled in a timely manner	Followup actions, in case of undertakings not fulfilled in a timely manner
Other undertaking	Resolving defects in land and other properties	The Company	The Company issued an undertaking to General Aviation Limited in August 2022 that the Company has injected the relevant assets and liabilities into General Aviation Limited on 1 July 2016 and General Aviation Limited has received all the assets and actually owned, controlled and used. In the event that any third party claims rights against General Aviation Limited due to defective property rights or General Aviation Limited suffers losses due to defective property rights or General Aviation Limited suffers losses due to defective property losses shall be bome by the Company and the contributed assets may be replaced in an appropriate manner if necessary.	August 2022	Yes	Long-term	Yes	N	Ni
Other undertaking	Other	The Company	The Company makes the following undertakings in connection with the proposed application of CSA Logistics for an initial public offering of RMB ordinary stares [A stares] and listing on the main locard of the Shanghai Stock Exchange. Within 36 months from the date of listing of CSA Logistics' strates on the Shanghai Stock Exchange, the Company shall not transfer or entrust others to manage the strates directly and/or indirectly held by the Company in CSA Logistics issued prior to the offering and listing, nor shall CSA Logistics regurchase such strates. Within 6 months from the date of listing of CSA Logistics' strates on the Shanghai Stock Exchange, if the closing price of CSA Logistics' strates on the Shanghai Stock Exchange, if the closing price of CSA Logistics' strates on the Shanghai Stock Exchange, if the closing price of CSA Logistics' strates on the Shanghai Stock Exchange, if the closing price of CSA Logistics' strates on the Shanghai Stock Exchange, if the closing price of CSA Logistics' strates on the Shanghai Stock Exchange, if the closing price of CSA Logistics' strates in bore than the issue price for 20 consecutive trading day, or the closing price of CSA Logistics' strates is lower than the issue price at the end of 6 months upon listing if the day is not a trading day, it is the first trading day after that day), the lock-up period for the Company to hold CSA Logistics strates will be automatically extended for six months. If CSA Logistics performs any exright or ex-dividend event, including dividend distrbution, issuance of borus strates, capitalisation of capital reserves after listing, the above issue price is the price after ex-dividend and exright. If the strates held by the Company are reduced within two years after the explation of the lockup period (excluding the strates of CSA Logistics newly purchased by the Company from the open market upon the listing of CSA Logistics, the price of the strates reduced shall not be lower than the issue price is the exclivide	June 2023	Yes	Shares of CSA Logistics held by the Company within two years after the expiration of the lock-up period	Yes	N	N

Background of undertaking	Type of undertaking	Undertaking party	Content of undertaking	Time of undertaking	Fulfilment time limit, if any	Term of undertaking	Strict fulfilment in time, if any	Reason for not fulfilled in a timely manner	Followup actions, in case of undertakings not fulfilled in a timely manner
Other undertaking	Oter	The Company	The Company makes the following undertakings in connection with the proposed application of CSA Logistics for an initial public offering of RMB ordinary stares (A shares) and listing on the main board of the Shanghai Stock Euchange. To fully ensure the independence of the assets and operations of CSA Logistics, for the aforementioned freighters, the Company will effectively operate the relevant freighters during the transition period when Cargo Company does not have the capacity to operate the relevant freighters. The Company will only use the relevant freighters to provide air cargo transportation services for CSA Logistics, and will promptly transfer the relevant freighters. In particular: (1) In 2024, on the premise that Cargo Company has obtained the approval of the Cvil Aviation Administration of China and other regulatory authorities, the Company will terminate the lease and operation relationship of the four heighters with the registration numbers B-2010, B-2072, B-2080 and B-2081 with CSA Logistics, and support CSA Logistics to transfer the ownership and operation rights of the four heighters required for the routes to Germany and the Netherlands (subject to the restrictions of obtaining the air rights and flight schedules to Germany and the Netherlands), all the freighters introduced by the Company under the finance lease arrangement will be promptly transferred to Cargo Company for operation within two years from the end of the lease term, after meeting all external regulatory requirements and after all parties have completed the relevant approval procedures; (3) All the remaining freighters introduced by the Company under the finance lease arrangement that cannot be transferred according to the advernentioned Article (2) will be promptly transferred to Cargo Company for operation within two years after the end of the lease term, after Cargo Company and the Netherlands, and the freighters introduced by the Company under the finance lease arrangement that cannot be transferred according to the advernen	October 2023	Yes	Until the relevant freighters are delivered to Cargo Company for operation	Yes	N	NI

II. UTILISATION OF THE NON-OPERATING FUNDS BY THE CONTROLLING SHAREHOLDER AND ITS CONNECTED PERSONS DURING THE REPORTING PERIOD

During the reporting period, neither the controlling shareholder of the Company, nor any of its connected persons has utilised the non-operating funds of the Company.

III. GUARANTEES IN VIOLATION

During the reporting period, the Company did not provide external guarantees in violation of any specified decision-making procedures.

IV. APPOINTMENT AND DISMISSAL OF AUDITORS

At the 2022 Annual General Meeting held on 27 June 2023, the Company has considered and approved the appointment of KPMG Huazhen LLP to provide professional services to the Company for its domestic financial reporting and internal control for the year 2023 and appointment of KPMG to provide professional services to the Company for its Hong Kong financial reporting for the year 2023, and authorised the Board of Directors of the company to determine the remuneration according to the specific work conditions.

V. BANKRUPTCY OR RESTRUCTURING EVENTS

During the reporting period, the Company was not involved in any bankruptcy or restructuring events.

VI. MATERIAL LITIGATIONS AND ARBITRATIONS

During the reporting period, the Company was not involved in any material litigation or arbitration.

VII. SUSPECTED VIOLATION OF LAWS AND REGULATIONS OF, PENALTY ON AND RECTIFICATION ON THE LISTED COMPANIES, ITS DIRECTORS, SUPERVISORS, SENIOR MANAGEMENT, CONTROLLING SHAREHOLDER AND THEIR DE FACTO CONTROLLERS

During the reporting period, the Company did not have the above situation.



VIII. Financial Business Between the Company and Its Related Financial Company, and Between Financial Company Controlled by the Company and Related Parties

1. Deposits Business

					incurred	t: RMB millio	
Related party	Related party relationship	The maximum daily deposit limit	Deposit interest rate range	Balance at the beginning of the period	Total amount deposited during the current period	he period Total amount withdrawn during the current period	Balance at the end of the period
Finance Company	Under the same controlling shareholder	20,000	0.3%-2.1%	14,118	478,610	483,788	8,940
Total	/	/	/	14,118	478,610	483,788	8,940

Note: The deposit interest rate range does not include small foreign currency deposits.

2. Loan Business

						Unit	t: RMB million
						Amount during tl	
Related party	Related party Loan interest beginning		Balance at the beginning of the period	Total loans during the current period	Total repayment during the current period	Balance at the end of the period	
Finance Company	Under the same controlling shareholder	20,000	2.8%-3.3%	6,363	13,768	12,689	7,442
Total	/	/	/	6,363	13,768	12,689	7,442

3. Credit Business and Other Financial Business

Unit: RMB million

Related party	Related party relationship	Type of business	Total amount	Amount incurred
Finance Company	Under the same controlling shareholder	Commission charges	7.5	1
Finance Company	Under the same controlling shareholder	Comprehensive credit facilities	30,000	9,843

IX. MAJOR CONTRACTS AND THEIR PERFORMANCE

Trust, Sub-contracting and Lease

During the reporting period, the Company did not enter into any trust or sub-contracting arrangement.

Please refer to the sections headed "Summary of Fleet Data" in "Principal Accounting Information and Financial Indicators" and "Connected Transactions" in "Report of Directors" for matters related to the Company's lease transactions during the reporting period.

RISK MANAGEMENT AND INTERNAL CONTROLS

The Board is responsible for maintaining a robust and effective risk management and internal monitoring system, evaluating its effectiveness, and safeguarding the shareholders' investment and the Company's assets. The risk management and internal monitoring systems established by the Company are designed to manage rather than eliminate the risk of failure to achieve business objectives and can only provide reasonable but not absolute assurance.

The Board has established procedures to identify, assess and manage significant risks to the Company, including updating risk management and internal monitoring systems when the business environments or regulatory guidelines are changed. The Board has reviewed the Company's risk management and internal monitoring systems for the fiscal year ended 31 December 2023 and is satisfied with their effectiveness.

I. Internal control responsibility statement and internal control system construction

The Board shall be responsible for the establishment and implementation of a sound and effective internal control system and the evaluation of its effectiveness, and truthfully disclosing the internal control evaluation report. The objectives of the internal control of the Company are to reasonably ensure its operation and management are in compliance with laws and regulations, assets safety, the truthfulness and completeness of financial reports and relevant information, to improve operation efficiency and effects, and to facilitate the Company to achieve its development strategic targets. Due to its inherent limitations, internal control can only provide reasonable assurance regarding the achievement of the above objectives.

The Board has made a self-evaluation of the effectiveness of the Company's internal control in accordance with the Basic Norms for Enterprise Internal Control and its accompanying guidelines, and believes that as at 31 December 2023 (the benchmark date of the assessment report on internal control), the Company had effective internal control, there were no significant and important defects in internal control related to financial reporting, and no significant and important defects in non-financial reporting related internal control were found.

II. DESCRIPTION OF AUDIT REPORT ON INTERNAL CONTROL

KPMG Huazhen LLP has issued relevant audit opinions in accordance with the Guidelines for the Evaluation of Internal Control of Enterprises and the Practice Standards of Chinese Certified Public Accountants. For details, please refer to the website of the Shanghai Stock Exchange.

RISK MANAGEMENT AND INTERNAL CONTROLS

III. Exercise of internal control evaluation

1. Internal control organisation structure

The Company adopts the decentralised management of internal control, and has set out the linear management structure composed of the Board of Directors, Audit and Risk Management Committee, Managers, Internal Control Team, and business units and functional departments, which is shown as follows:



The Board of Directors is responsible for reviewing and approving the final achievements, and submitting annual statement on risk management and internal control systems. Audit and Risk Management Committee is responsible for reviewing the internal control of the Company, supervising the effective implementation of internal control and self-evaluation of internal control, evaluating the effectiveness of internal control, urging the rectification of internal control defects, coordinating internal control audit and other related matters, etc. Managers are responsible for organising and leading the daily operation of internal control of the Company. The Internal Control Team is responsible for the specific organisation and implementation of the items. All business units and departments are responsible for maintaining their respective internal control measures on-going and effective, describing and updating their respective business processes and control points, identifying the record documents, recognising the significant control measures, and organising the rectification of defects.

2. Evaluation procedures of internal control

Based on the internal control framework issued by the Committee of Sponsoring Organisations of the U.S. Treadway Commission ("COSO"), the evaluation of internal control of the Company is designed on five components of internal control, and fully complies with relevant requirement of U.S. Sarbanes – Oxley Act, PRC Standard Regulations on Corporate Internal Control and its supporting guidelines and the Hong Kong Listing Rules. In order to further enhance the quality of internal control, the Company engaged a professional independent third-party institution for guidance.

The Company has determined the content involved in the evaluation of internal control in the qualitative and quantitative principles, mainly including the Company-level internal control framework and the internal control at the level of business process. The Company-level internal control framework is based on the five components set down by the COSO, namely control environment, risk assessment, control activities, information and communication, and monitoring. The level of business process fully reflects the industrial characteristics of aviation transport enterprises. The evaluation content covers the information related to both financial reports and non-financial reports, and the evaluated units include the Company itself and all of its subsidiaries.

The Company performs the annual evaluation of internal control in the flow of plan, record, test, rectification and report stages.

Firstly, the internal control at the level of the Company and the business process is recorded and updated by means of interview, questionnaire, etc. in order to identify and analyse the risks. The walk-through test is performed to evaluate the effectiveness of the design of internal control. Secondly, the risks are marked and ranked to determine areas with high, moderate and low risks and screen out key risk control points by combing the risk control points. These key risk control points are tested by means of observation, interview, re-calculation, inspection, confirmation, knowledge evaluation, system inquiry, etc. so as to evaluate the effectiveness of the implementation of internal control.

In case of any defects of the internal control, the Company will analyse the cause of such defects, put forward rectification opinions and management suggestions and urge the process principal concerned to develop effective rectification measures and implement the same for rectification purposes to eventually achieve effective risk control. Once great or major defects of internal control are found, they will be reported to Managers and the Audit and Risk Management Committee without delay.

3. Key features of the evaluation of internal control

With years of accumulation, the evaluation of internal control of the Company has gradually developed the working method and characteristics adapted to the management pattern of the Company. Firstly, the management structure has defined responsibility, clear division of work and clear path of reporting complying with the listing regulatory requirements in the SSE and the Stock Exchange. Secondly, the evaluation covers most organisation, relates to full processes and has a complete set of basic data.

IV. Summary of Risk Management and Internal Control

The Board recognises its responsibility for supervising the risk management and internal control system of the Group and reviews the effectiveness of the same at least once a year by the Audit and Risk Management Committee. The Audit and Risk Management Committee assists the Board in performing its role in supervising finance, operation, compliance, risk management and internal monitoring as well as financial and internal audit function resources of the Group and in corporate governance. The Group has the internal audit function.

Based on the disclosure above, appropriate policies and monitoring have been established and formulated to ensure that the encumbered assets will not be used or disposed of without approval and comply with and abide by relevant laws, regulations and rules. Reliable financial and accounting records are kept in accordance with the relevant accounting standards and regulatory requirements. Major risks with potential effect on the performance of the Group are properly identified and managed. The system and the internal control can only make a reasonable but not absolute guarantee to prevent major misrepresentations or losses, which are designed to manage rather than eliminate the risk of failing to meet business objectives.

The Company regulates the processing and issuance of inside information in accordance with a number of inside information disclosure procedures to ensure the proper maintenance of confidentiality prior to the disclosure of such information and to publish such information in an efficient and consistent manner.

As disclosed above, the Audit and Risk Management Committee held 7 meetings in 2023, where the risk management and internal control systems of the Company were reviewed. For the year ended 31 December 2023, the Board has conducted through the Audit and Risk Management Committee an annual review of the effectiveness of the risk management and internal control systems of the Company covering all significant financial, operating and compliance controls, and considers the risk management and internal control of the Company is effective and adequate.

INDEPENDENT AUDITOR'S REPORT



Independent auditor's report to the shareholders of China Southern Airlines Company Limited (incorporated in the People's Republic of China with limited liability)

Opinion

We have audited the consolidated financial statements of China Southern Airlines Company Limited ("the Company") and its subsidiaries ("the Group") set out on pages 135 to 239, which comprise the consolidated statement of financial position as at 31 December 2023, the consolidated income statement, the consolidated statement of comprehensive income, the consolidated statement of changes in equity and the consolidated cash flow statement for the year then ended and notes, comprising material accounting policy information and other explanatory information.

In our opinion, the consolidated financial statements give a true and fair view of the consolidated financial position of the Group as at 31 December 2023 and of its consolidated financial performance and its consolidated cash flows for the year then ended in accordance with International Financial Reporting Standards ("IFRS Accounting Standards") issued by the International Accounting Standards Board ("IASB") and have been properly prepared in compliance with the disclosure requirements of the Hong Kong Companies Ordinance.

Basis for opinion

We conducted our audit in accordance with International Standards on Auditing ("ISAs") issued by the International Auditing and Assurance Standards Board. Our responsibilities under those standards are further described in the Auditor's responsibilities for the audit of the consolidated financial statements section of our report. We are independent of the Group in accordance with International Ethics Standards Board for Accountants' International Code of Ethics for Professional Accountants (including International Independence Standards) ("IESBA Code") together with any ethical requirements that are relevant to our audit of the consolidated financial statements in the People's Republic of China, and we have fulfilled our other ethical responsibilities in accordance with these requirements and the IESBA Code. We believe that the audit evidence we have obtained is sufficient and appropriate to provide a basis for our opinion.

INDEPENDENT AUDITOR'S REPORT

Key audit matters

Key audit matters are those matters that, in our professional judgement, were of most significance in our audit of the consolidated financial statements of the current period. These matters were addressed in the context of our audit of the consolidated financial statements as a whole, and in forming our opinion thereon, and we do not provide a separate opinion on these matters.

Assessment of recognition of deferred tax assets associated with tax losses

Refer to note 2(y), note 3(c), note 16 and note 29 to the cons The Key Audit Matter	olidated financial statements. How the matter was addressed in our audit
The Group reported deferred tax assets associated with tax losses in the amount of RMB7,743 million as of 31 December 2023. Deferred tax assets are recognised to	The primary procedures we performed to address this key audit matter included the following.
the extent that it is probable that future taxable profits will be available against which the asset can be utilised. The Group's forecast of future taxable profits used in the recognition of deferred tax assets associated with tax losses includes assumptions on traffic revenue growth rates and related operating costs growth rates ("forecasted growth rates").	• We evaluated the design and tested the operating effectiveness of certain internal controls over the Group's process in assessing the recognition of deferred tax assets. This included controls related to the development of forecasted growth rates used in the forecast of future taxable profits;
We identified the assessment of recognition of deferred tax assets associated with tax losses as a key audit matter. The forecast of future taxable profits involved a high degree of subjectivity and auditor judgment to evaluate the assumptions on the forecasted growth rates. The forecasted	• We assessed the reasonableness of forecasted growth rates adopted in the Group's forecast of future taxable profits by comparing them with internally and externally derived data including the Group's future operation plans and industry data;
growth rates are challenging to test as minor changes to those assumptions would have a significant effect on the Group's assessment of recognition of deferred tax assets.	• We evaluated the Group's ability to accurately forecast by comparing the Group's historical forecasted growth rates to the actual results; and
	• We performed sensitivity analysis over the forecasted growth rates assumptions to assess their impact on

the assessment of recognition of deferred tax assets

associated with tax losses.

Information other than the consolidated financial statements and auditor's report thereon

The directors are responsible for the other information. The other information comprises all the information included in the annual report, other than the consolidated financial statements and our auditor's report thereon.

Our opinion on the consolidated financial statements does not cover the other information and we do not express any form of assurance conclusion thereon.

In connection with our audit of the consolidated financial statements, our responsibility is to read the other information and, in doing so, consider whether the other information is materially inconsistent with the consolidated financial statements or our knowledge obtained in the audit or otherwise appears to be materially misstated.

If, based on the work we have performed, we conclude that there is a material misstatement of this other information, we are required to report that fact. We have nothing to report in this regard.

Responsibilities of the directors for the consolidated financial statements

The directors are responsible for the preparation of the consolidated financial statements that give a true and fair view in accordance with IFRS Accounting Standards issued by the IASB and the disclosure requirements of the Hong Kong Companies Ordinance and for such internal control as the directors determine is necessary to enable the preparation of consolidated financial statements that are free from material misstatement, whether due to fraud or error.

In preparing the consolidated financial statements, the directors are responsible for assessing the Group's ability to continue as a going concern, disclosing, as applicable, matters related to going concern and using the going concern basis of accounting unless the directors either intend to liquidate the Group or to cease operations, or have no realistic alternative but to do so.

The directors are assisted by the Audit Committee in discharging their responsibilities for overseeing the Group's financial reporting process.

Auditor's responsibilities for the audit of the consolidated financial statements

Our objectives are to obtain reasonable assurance about whether the consolidated financial statements as a whole are free from material misstatement, whether due to fraud or error, and to issue an auditor's report that includes our opinion. This report is made solely to you, as a body, and for no other purpose. We do not assume responsibility towards or accept liability to any other person for the contents of this report.

Reasonable assurance is a high level of assurance but is not a guarantee that an audit conducted in accordance with ISAs will always detect a material misstatement when it exists. Misstatements can arise from fraud or error and are considered material if, individually or in the aggregate, they could reasonably be expected to influence the economic decisions of users taken on the basis of these consolidated financial statements.

As part of an audit in accordance with ISAs, we exercise professional judgement and maintain professional scepticism throughout the audit. We also:

 Identify and assess the risks of material misstatement of the consolidated financial statements, whether due to fraud or error, design and perform audit procedures responsive to those risks, and obtain audit evidence that is sufficient and appropriate to provide a basis for our opinion. The risk of not detecting a material misstatement resulting from fraud is higher than for one resulting from error, as fraud may involve collusion, forgery, intentional omissions, misrepresentations or the override of internal control.

INDEPENDENT AUDITOR'S REPORT

Auditor's responsibilities for the audit of the consolidated financial statements (Continued)

- Obtain an understanding of internal control relevant to the audit in order to design audit procedures that are appropriate in the circumstances but not for the purpose of expressing an opinion on the effectiveness of the Group's internal control.
- Evaluate the appropriateness of accounting policies used and the reasonableness of accounting estimates and related disclosures made by the directors.
- Conclude on the appropriateness of the directors' use of the going concern basis of accounting and, based on the audit evidence obtained, whether a material uncertainty exists related to events or conditions that may cast significant doubt on the Group's ability to continue as a going concern. If we conclude that a material uncertainty exists, we are required to draw attention in our auditor's report to the related disclosures in the consolidated financial statements or, if such disclosures are inadequate, to modify our opinion. Our conclusions are based on the audit evidence obtained up to the date of our auditor's report. However, future events or conditions may cause the Group to cease to continue as a going concern.
- Evaluate the overall presentation, structure and content of the consolidated financial statements, including the disclosures, and whether the consolidated financial statements represent the underlying transactions and events in a manner that achieves fair presentation.
- Obtain sufficient appropriate audit evidence regarding the financial information of the entities or business activities within the Group to express an opinion on the consolidated financial statements. We are responsible for the direction, supervision and performance of the group audit. We remain solely responsible for our audit opinion.

We communicate with the Audit Committee regarding, among other matters, the planned scope and timing of the audit and significant audit findings, including any significant deficiencies in internal control that we identify during our audit.

We also provide the Audit Committee with a statement that we have complied with relevant ethical requirements regarding independence and communicate with them all relationships and other matters that may reasonably be thought to bear on our independence and, where applicable, actions taken to eliminate threats or safeguards applied.

From the matters communicated with the Audit Committee, we determine those matters that were of most significance in the audit of the consolidated financial statements of the current period and are therefore the key audit matters. We describe these matters in our auditor's report unless law or regulation precludes public disclosure about the matter or when, in extremely rare circumstances, we determine that a matter should not be communicated in our report because the adverse consequences of doing so would reasonably be expected to outweigh the public interest benefits of such communication.

The engagement partner on the audit resulting in this independent auditor's report is Ng Yu Hei.

KPMG Certified Public Accountants

8th Floor, Prince's Building 10 Chater Road Central, Hong Kong

27 March 2024

About Us Operating Corporate Financial Results Governance Report

CONSOLIDATED INCOME STATEMENT

For the year ended 31 December 2023

	Neto	2023 RMB million	2022 RMB million
0	Note		RIVID MIIIION
Operating revenue	5	151 445	00.001
Traffic revenue		151,445 8,484	80,901
Other operating revenue		· · · · · · · · · · · · · · · · · · ·	6,158
Total operating revenue		159,929	87,059
Operating expenses			
Flight operation expenses	7	76,799	51,241
Maintenance expenses	8	14,390	11,224
Aircraft and transportation service expenses	9	26,487	17,506
Promotion and selling expenses	10	6,349	4,355
General and administrative expenses	11	4,150	3,511
Depreciation and amortisation	12	27,165	24,266
(Reversal of)/provision for impairment losses on property, plant	and		
equipment and right-of-use assets	19/21	(123)	449
Others		3,835	2,710
Total operating expenses		159,052	115,262
Other net income	14	4,680	5,661
Operating profit/(losses)		5,557	(22,542
Interest income		361	457
Interest expense	15	(5,928)	(6,006
Exchange loss, net	37	(687)	(3,619
Share of associates' results	24	(2,244)	(13
Share of joint ventures' results	25	546	304
Changes in fair value of financial assets/liabilities	28	874	(388
Gain on disposal of subsidiaries		-	215
Gain on disposal of associates		-	42
Loss before income tax		(1,521)	(31,550
Income tax	16	(1,436)	(2,166
Loss for the year		(2,957)	(33,716
Loss attributable to:			
Equity shareholders of the Company	18	(4,140)	(32,699
Non-controlling interests		1,183	(1,017
Loss for the year		(2,957)	(33,716
Loss per share			
Basic and diluted (expressed in RMB per share)	18	(0.23)	(1.90

CONSOLIDATED STATEMENT OF COMPREHENSIVE INCOME

For the year ended 31 December 2023

	Note	2023 RMB million	2022 RMB million
Loss for the year		(2,957)	(33,716)
Other comprehensive income:	17		
Items that will not be reclassified to profit or loss			
 Equity investments at fair value through other comprehensive 			
income – net movement in fair value reserve (non-recycling)		(112)	142
 Income tax effect of the above items 		28	(35)
Items that are or may be reclassified subsequently to profit or loss			
- Differences resulting from the translation of foreign currency			
financial statements		1	1
 Income tax effect of the above items 		-	-
Other comprehensive income for the year		(83)	108
Total comprehensive income for the year		(3,040)	(33,608)
Total comprehensive income attributable to:			
Equity shareholders of the Company		(4,185)	(32,637)
Non-controlling interests		1,145	(971)
Total comprehensive income for the year		(3,040)	(33,608)

CONSOLIDATED STATEMENT OF FINANCIAL POSITION

At 31 December 2023

		31 December 2023	31 December 2022
	Note	RMB million	RMB million
Non-current assets			
Property, plant and equipment, net	19	93,575	90,517
Construction in progress	20	34,177	33,300
Right-of-use assets	21	127,634	131,954
Goodwill	22	237	237
Interests in associates	24	2,714	2,588
Interests in joint ventures	25	4,005	3,618
Aircraft lease deposits		386	354
Other equity instrument investments	26	547	659
Other non-current financial assets	26	3,419	436
Derivative financial assets	27	-	27
Amounts due from related companies	42	262	357
Deferred tax assets	29(b)	12,279	12,471
Other assets	30	2,422	2,274
		281,657	278,792
Current assets			
Inventories	31	1,565	1,387
Trade receivables	32	3,161	2,619
Other receivables	33	9,167	7,939
Cash and cash equivalents	34	9,531	19,889
Assets held for sale	35	198	709
Restricted bank deposits	00	137	174
Prepaid expenses and other current assets		695	619
Other financial assets	26	3,157	
Derivative financial assets	20	4	2
Amounts due from related companies	42	324	116
		27,939	33,454
Current liabilities			
Derivative financial liabilities	27	907	1,708
Borrowings	36	65,694	85,336
Lease liabilities	37	19,261	21,799
Trade and bills payables	38	2,004	1,537
Contract liabilities	39	1,509	1,496
Sales in advance of carriage	40	7,179	3,383
Current income tax		346	312
Amounts due to related companies	42	594	435
Accrued expenses	43	23,142	17,636
Other liabilities	44	8,800	7,816
		129,436	141,458
Net current liabilities		(101,497)	(108,004
		180,160	170,788

CONSOLIDATED STATEMENT OF FINANCIAL POSITION

At 31 December 2023

		31 December	31 December
		2023	2022
	Note	RMB million	RMB million
Non-current liabilities			
Borrowings	36	50,522	34,444
Lease liabilities	37	69,232	72,963
Other non-current liabilities	41	1,497	1,954
Amounts due to related companies	42	36	85
Provision for major overhauls	45	5,731	5,199
Deferred benefits and gains	46	752	760
Deferred tax liabilities	29(b)	23	24
		127,793	115,429
Net assets		52,367	55,359
Capital and reserves			
Share capital	47	18,121	18,121
Reserves		18,950	23,154
Total equity attributable to equity			
shareholders of the Company		37,071	41,275
Non-controlling interests		15,296	14,084
Total equity		52,367	55,359

Approved and authorised for issue by the Board of Directors on 27 March 2024.

Ma Xu Lun Director Han Wen Sheng Director

Results

Operating Corporate Results Governance Financial Report

CONSOLIDATED STATEMENT OF CHANGES IN EQUITY

For the year ended 31 December 2023

		Attribu	table to equity shar	eholders of the C	Company			
	Share capital (Note 47) RMB million	Share premium (Note 48(b)) RMB million	Fair value reserve (non-recycling) (Note 48(c)) RMB million	Other reserves (Note 48(d)) RMB million	Accumulated losses RMB million	Total RMB million	Non- controlling interests RMB million	Total equity
Balance at 1 January 2022	16,948	47,378	156	3,390	(21)	67,851	16,657	84,508
Changes in equity for 2022:								
Loss for the year	-	-	-	-	(32,699)	(32,699)	(1,017)	(33,71
Other comprehensive income	-	-	61	1	-	62	46	108
Total comprehensive income	-	-	61	1	(32,699)	(32,637)	(971)	(33,608
Distributions to non-controlling interests	-	-	-	-	-	-	(912)	(91
Issuance of shares	1,173	4,873	-	-	-	6,046	-	6,04
Capital injection from non-controlling interests	-	_	-	15	_	15	12	2
Decrease in non-controlling interests as a result of disposal of subsidiaries	-	-	-	-	-	-	(702)	(70
Disposal of an equity instrument					(
investment	-	-	40	-	(40)		-	
Balance at 31 December 2022	18,121	52,251	257	3,406	(32,760)	41,275	14,084	55,35
Changes in equity for 2023:								
Loss for the year	-	-	-	-	(4,140)	(4,140)	1,183	(2,95
Other comprehensive income	-	-	(46)	1	-	(45)	(38)	(8
Total comprehensive income	-	-	(46)	1	(4,140)	(4,185)	1,145	(3,04
Distributions to non-controlling interests	-	-	-	-	-	-	(909)	(90
Acquisition of non-controlling interests								
in a subsidiary	-	-	-	(19)	-	(19)	(11)	(3
Capital injection from non-controlling							1.047	4.04
interests	-	-	-	-	-	-	1,017	1,01
Decrease in non-controlling interests as a result of liquidation of subsidiaries	-	-	-	-	-	-	(30)	(3
Balance at 31 December 2023	18,121	52,251	211	3,388	(36,900)	37,071	15,296	52,36

CONSOLIDATED CASH FLOW STATEMENT

For the year ended 31 December 2023

		2023	2022
	Note	RMB million	RMB million
Operating activities			
Cash generated from operating activities	34(b)	41,370	5,807
Interest received		387	444
Interest paid		(6,414)	(6,359
Income tax paid		(1,236)	(2,342
Net cash generated from/(used in) operating activities		34,107	(2,450
Investing activities			
Proceeds from disposal of property, plant and equipment and			
right-of-use assets		1,736	4,799
Dividends received from associates		56	34
Dividends received from joint ventures		240	97
Dividends received from other equity instrument investments and			
other non-current financial assets		5	8
Acquisition of certificates of deposits		(6,146)	-
Acquisition of term deposits		(339)	(648
Proceeds from disposal of derivative financial instruments		5	-
Proceeds from maturity of term deposits		260	698
Acquisition of property, plant and equipment and other assets		(11,369)	(11,696
Capital injection for an associate		(2,340)	-
Acquisition of associates		(6)	-
Proceeds from disposal of subsidiaries		-	724
Proceeds from disposal of associates		-	43
Proceeds from disposal of other equity instrument investments and			
other non-current financial assets		-	90
Net cash used in investing activities		(17,898)	(5,851
Financing activities			
Proceeds from bank borrowings	34(c)	70,978	75,429
Proceeds from ultra-short-term financing bills	34(c)	10,700	27,500
Proceeds from corporate bonds	34(c)	2,000	3,900
Repayment of bank borrowings	34(c)	(56,050)	(36,359
Repayment of ultra-short-term financing bills	34(c)	(23,200)	(39,600
Repayment of corporate bonds	34(c)	(8,000)	(7,500
Capital element of lease rentals paid	34(c)	(23,058)	(21,960
Capital injections from non-controlling interests		1,017	116
Refund of aircraft lease deposits		26	13
Proceeds from disposal of derivative financial instruments		21	-
Payments for aircraft lease deposits		(52)	(18
Dividends paid to non-controlling interests		(914)	(909
Payments to non-controlling interests for liquidation of a subsidiary		(30)	-
Payment for purchase of non-controlling interest		(30)	-
Proceeds from issuance of shares		-	6,046
Net cash (used in)/generated from financing activities		(26,592)	6,658
Net decrease in cash and cash equivalents		(10,383)	(1,643
Cash and cash equivalents at 1 January		19,889	21,456
Exchange gain on cash and cash equivalents		25	76
Cash and cash equivalents at 31 December	34(a)	9,531	19,889

NOTES TO THE FINANCIAL STATEMENTS

(Expressed in Renminbi unless otherwise indicated)

1 Corporate information

China Southern Airlines Company Limited (the "Company"), a joint stock limited company, was incorporated in the People's Republic of China (the "PRC") on 25 March 1995. The address of the Company's registered office is Unit 301, 3/F, Office Tower, Guanhao Science Park Phase I, 12 Yuyan Street, Huangpu District, Guangzhou, Guangdong Province, Chinese Mainland. The Company and its subsidiaries (the "Group") are principally engaged in the operation of civil aviation, including the provision of passenger, cargo, mail delivery and other extended transportation services.

The Company's majority interest is owned by China Southern Air Holding Company Limited ("CSAH"), a state-owned enterprise incorporated in Chinese Mainland.

The Company's shares are traded on the Shanghai Stock Exchange and The Stock Exchange of Hong Kong Limited.

2 Material accounting policies

The consolidated financial statements have been prepared in accordance with all applicable IFRS Accounting Standards, which collective term includes all applicable individual IFRS Accounting Standards, International Accounting Standards ("IASs") and Interpretations issued by the International Accounting Standards Board (the "IASB"). The consolidated financial statements also comply with the applicable disclosure requirements of the Hong Kong Companies Ordinance and the applicable disclosure provisions of the Rules Governing the Listing of Securities on The Stock Exchange of Hong Kong Limited. Material accounting policies adopted by the Group are disclosed below.

The IASB has issued certain amendments to IFRS Accounting Standards that are first effective or available for early adoption for the current accounting period of the Group. Note 2(b) provides information on any changes in accounting policies resulting from initial application of these developments to the extent that they are relevant to the Group for the current accounting period reflected in these consolidated financial statements.

(a) Basis of preparation

The consolidated financial statements for the year ended 31 December 2023 comprise the Group and the Group's interests in associates and joint ventures.

The measurement basis used in the preparation of the consolidated financial statements is the historical cost basis except that the following assets and liabilities are stated at their fair value as explained in the accounting policies set out below:

- other equity instrument investments (see Note 2(f));
- other financial assets and other non-current financial assets (fair value through profit or loss ("FVPL")) (see Note 2(f)); and
- derivative financial assets/liabilities (see Note 2(g)).

Non-current assets (or disposal groups) held for sale are stated at the lower of carrying amount and fair value less costs to sell (see Note 2(r)).

The preparation of financial statements in conformity with IFRS Accounting Standards requires management to make judgements, estimates and assumptions that affect the application of policies and reported amounts of assets, liabilities, income and expenses. The estimates and associated assumptions are based on historical experience and various other factors that are believed to be reasonable under the circumstances, the results of which form the basis of making the judgements about carrying values of assets and liabilities that are not readily apparent from other sources. Actual results may differ from these estimates.

NOTES TO THE FINANCIAL STATEMENTS

(Expressed in Renminbi unless otherwise indicated)

2 Material accounting policies (continued)

(a) Basis of preparation (continued)

The estimates and underlying assumptions are reviewed on an ongoing basis. Revisions to accounting estimates are recognised in the period in which the estimate is revised if the revision affects only that period, or in the period of the revision and future periods if the revision affects both current and future periods.

Judgements made by management in the application of IFRS Accounting Standards that have significant effect on the financial statements and major sources of estimation uncertainty are discussed in Note 3.

(b) Changes in accounting policies

(i) New and amended IFRS Accounting Standards

The Group has applied the following new and amended IFRS Accounting Standards issued by the IASB to these financial statements for the current accounting period:

- IFRS 17, Insurance contracts
- Amendments to IAS 8, Accounting policies, changes in accounting estimates and errors: Definition of accounting estimates
- Amendments to IAS 1, Presentation of financial statements and IFRS Practice Statement 2, Making materiality judgements: Disclosure of accounting policies
- Amendments to IAS 12, Income taxes: Deferred tax related to assets and liabilities arising from a single transaction
- Amendments to IAS 12, Income taxes: International tax reform Pillar Two model rules

The Group has not applied any new standard or interpretation that is not yet effective for the current accounting period. Impacts of the adoption of the new and amended IFRS Accounting Standards are discussed below:

IFRS 17, *Insurance contracts*

IFRS 17, which replaces IFRS 4, sets out the recognition, measurement, presentation and disclosure requirements applicable to issuers of insurance contracts. The standard does not have a material impact on these financial statements as the Group does not have contracts within the scope of IFRS 17.

Amendments to IAS 8, Accounting policies, changes in accounting estimates and errors:

Definition of accounting estimates

The amendments provide further guidance on the distinction between changes in accounting policies and changes in accounting estimates. The amendments do not have a material impact on these financial statements as the Group's approach in distinguishing changes in accounting policies and changes in accounting estimates is consistent with the amendments.

(b) Changes in accounting policies (continued)

(i) New and amended IFRS Accounting Standards (continued)

Amendments to IAS 1, *Presentation of financial statements* and IFRS Practice Statement 2, *Making materiality judgements: Disclosure of accounting policies*

The amendments require entities to disclose material accounting policy information and provide guidance on applying the concept of materiality to accounting policy disclosure. The Group has revisited the accounting policy information it has been disclosing and considered it is consistent with the amendments.

Amendments to IAS 12, Income taxes: Deferred tax related to assets and liabilities arising

from a single transaction

The amendments narrow the scope of the initial recognition exemption such that it does not apply to transactions that give rise to equal and offsetting temporary differences on initial recognition such as leases and decommissioning liabilities. For leases and decommissioning liabilities, the associated deferred tax assets and liabilities are required to be recognised from the beginning of the earliest comparative period presented, with any cumulative effect recognised as an adjustment to retained earnings or other components of equity at that date. For all other transactions, the amendments are applied to those transactions that occur after the beginning of the earliest period presented.

Prior to the amendments, the Group did not apply the initial recognition exemption to lease transactions and had recognised the related deferred tax, except that the Group previously determined the temporary difference arising from a right-of-use asset and the related lease liability on a net basis on the basis they arise from a single transaction. Following the amendments, the Group has determined the temporary differences in relation to right-of-use assets and lease liabilities separately. The change primarily impacts disclosures of components of deferred tax assets and liabilities in the annual financial statements, but does not impact the overall deferred tax balances presented in the consolidated statement of financial position as the related deferred tax balances qualify for offsetting under IAS 12.

Amendments to IAS 12, Income taxes: International tax reform - Pillar Two model rules

The amendments introduce a temporary mandatory exception from deferred tax accounting for the income tax arising from tax laws enacted or substantively enacted to implement the Pillar Two model rules published by the Organisation for Economic Co-operation and Development ("OECD") (income tax arising from such tax laws is hereafter referred to as "Pillar Two income taxes"), including tax laws that implement qualified domestic minimum top-up taxes described in those rules. The amendments also introduce disclosure requirements about such tax. The amendments are immediately effective upon issuance and require retrospective application.

The Group operates regional routes and international flights, and has overseas offices across all continents, which has recently enacted new tax laws to implement the Pillar Two model rules published by the OECD. The new tax laws take effect no early than 1 January 2024. As the new tax laws are not yet effective, the Group does not expect any current tax impact for the year ended 31 December 2023.

(Expressed in Renminbi unless otherwise indicated)

2 Material accounting policies (continued)

(b) Changes in accounting policies (continued)

(ii) New HKICPA guidance on the accounting implications of the abolition of the MPF-LSP offsetting mechanism

In June 2022 the Hong Kong SAR Government (the "Government") gazetted the Hong Kong Employment and Retirement Schemes Legislation (Offsetting Arrangement) (Amendment) Ordinance 2022 (the "Amendment Ordinance"), which will come into effect from 1 May 2025 (the "Transition Date"). Once the Amendment Ordinance takes effect, an employer can no longer use any of the accrued benefits derived from its mandatory contributions to mandatory provident fund ("MPF") scheme to reduce the long service payment ("LSP") in respect of an employee's service from the Transition Date (the abolition of the "offsetting mechanism"). In addition, the LSP in respect of the service before the Transition Date will be calculated based on the employee's monthly salary immediately before the Transition Date and the years of service up to that date.

In July 2023, the HKICPA published "Accounting implications of the abolition of the MPF-LSP offsetting mechanism in Hong Kong" that provides accounting guidance relating to the offsetting mechanism and the abolition of the mechanism. In particular, the guidance indicates that entities may account for the accrued benefits derived from mandatory MPF contributions that are expected to be used to reduce the LSP payable to an employee as deemed contributions by that employee towards the LSP.

However, applying this approach, upon the enactment of the Amendment Ordinance in June 2022, it is no longer permissible to apply the practical expedient in paragraph 93(b) of HKAS 19 that previously allowed such deemed contributions to be recognised as reduction of service cost (negative service cost) in the period the contributions were made; instead these deemed contributions should be attributed to periods of service in the same manner as the gross LSP benefit.

To better reflect the substance of the abolition of the offsetting mechanism, the Group has changed its accounting policy in connection with its LSP liability and has applied the above HKICPA guidance retrospectively. The cessation of applying the practical expedient in paragraph 93(b) of HKAS 19 in conjunction with the enactment of the Amendment Ordinance resulted in a catch-up profit or loss adjustment in June 2022 for the service cost up to that date and consequential impacts on current service cost, interest expense and remeasurement effects from changes in actuarial assumptions for the rest of 2022, with the corresponding adjustment to the comparative carrying amount of the LSP liability. This change in accounting policy did not have any material impact on the financial position and the financial result of the Group.

(c) Subsidiaries and non-controlling interests

Subsidiaries are all entities over which the Group has control. The Group controls an entity when it is exposed to, or has rights to, variable returns from its involvement with the entity and has the ability to affect those returns through its power over the entity. When assessing whether the Group has power, only substantive rights (held by the Group and other parties) are considered. The financial statements of subsidiaries are included in the consolidated financial statements from the date on which control commences until the date on which control ceases.

Intra-group transactions and balances and any unrealised income and expenses (except for foreign currency transaction gains or losses) arising from intra-group transactions are eliminated. Unrealised losses resulting from intra-group transactions are eliminated in the same way as unrealised gains, but only to the extent that there is no evidence of impairment. Amounts reported by subsidiaries have been adjusted to conform with the Group's accounting policies.

(c) Subsidiaries and non-controlling interests (continued)

For each business combination, the Group recognised non-controlling interests ("NCI") based on the NCI's proportionate share of the subsidiary's net identifiable assets.

NCI are presented in the consolidated statement of financial position within equity, separately from equity attributable to the equity shareholders of the Company. NCI in the results of the Group are presented on the face of the consolidated income statement and the consolidated statement of comprehensive income as an allocation of the total profit or loss and total comprehensive income for the year between NCI and the equity shareholders of the Company. Loans from holders of NCI and other contractual obligations towards these holders are presented as financial liabilities in the consolidated statement of financial position in accordance with Note 2(p), Note 2(q) or Note 2(x) depending on the nature of the liability.

Changes in the Group's interests in a subsidiary that do not result in a loss of control are accounted for as equity transactions, whereby adjustments are made to the amounts of controlling and non-controlling interests within consolidated equity to reflect the change in relative interests, but no adjustments are made to goodwill and no gain or loss is recognised.

When the Group loses control of a subsidiary, it derecognises the assets and liabilities of the subsidiary, and any related NCI and other components of equity. Any resulting gain or loss is recognised in profit or loss. Any interest retained in that former subsidiary is measured at fair value when control is lost.

In the Company's statement of financial position, an investment in a subsidiary is stated at cost less impairment losses (see Note 2(I)(iii)), unless it is classified as held for sale (or included in a disposal group classified as held for sale) (see Note 2(r)).

The Group applies the acquisition method to account for business combinations. The consideration transferred in the acquisition is generally measured at fair value, as are the identifiable net assets acquired. Transaction costs are expensed as incurred.

The consideration transferred does not include amounts related to the settlement of pre-existing relationships. Such amounts are generally recognised in profit or loss.

Any contingent consideration is measured at fair value at the date of acquisition. If an obligation to pay contingent consideration that meets the definition of a financial instrument is classified as equity, then it is not remeasured and settlement is accounted for within equity. Otherwise, other contingent consideration is remeasured at fair value at each reporting date and subsequent changes in the fair value of the contingent consideration are recognised in profit or loss.

(d) Associates and joint arrangements

An associate is an entity in which the Group or the Company has significant influence, but not control or joint control, over the financial and operating policies.

The Group has applied IFRS 11, *Joint Arrangements* ("IFRS 11") to all joint arrangements. Under IFRS 11, investments in joint arrangements are classified as either joint operations or joint ventures depending on the contractual rights and obligations of each investor. The Group has assessed the nature of its joint arrangements and determined them to be joint ventures.

(Expressed in Renminbi unless otherwise indicated)

2 Material accounting policies (continued)

(d) Associates and joint arrangements (continued)

An interest in an associate or a joint venture is accounted for using the equity method and is initially recognised at cost, which includes transaction costs. Subsequently, the consolidated financial statements include the Group's share of the profit or loss and other comprehensive income ("OCI") of those investees, until the date on which significant influence or joint control ceases.

When the Group's share of losses exceeds its interests in the associate or the joint venture, the Group's interest is reduced to nil and recognition of further losses is discontinued except to the extent that the Group has incurred legal or constructive obligations or made payments on behalf of the investee. For this purpose, the Group's interest is the carrying amount of the investment under the equity method together with the Group's long-term interests that in substance form part of the Group's net investment in the associate or the joint venture.

Unrealised gains arising from transactions with equity-accounted investees are eliminated against the investment to the extent of the Group's interests in the investee. Unrealised losses are eliminated in the same way as unrealised gains, but only to the extent there is no evidence of impairment.

In the Company's statement of financial position, an investment in an associate or a joint venture is stated at cost less impairment losses (see Note 2(I)(iii)).

(e) Goodwill

Goodwill arising on acquisition of businesses is measured at cost less accumulated impairment losses and is tested annually for impairment (see Note 2(I)(iii)).

(f) Other investments in securities

The Group's policies for investments in securities, other than investments in subsidiaries, associates and joint ventures, are set out below.

Investments in securities are recognised/derecognised on the date the Group commits to purchase/sell the investment. The investments are initially stated at fair value plus directly attributable transaction costs, except for those investments measured at FVPL for which transaction costs are recognised directly in profit or loss. For an explanation of how the Group determines fair value of financial instruments, see Note 4(g)(i). These investments are subsequently accounted for as follows, depending on their classification.

(i) Non-equity investments

Non-equity investments are classified into one of the following measurement categories:

– amortised cost, if the investment is held for the collection of contractual cash flows which represent solely payments of principal and interest. Expected credit losses, interest income calculated using the effective interest method (see Note 2(z)(ii)(c)), foreign exchange gains and losses are recognised in profit or loss. Any gain or loss on derecognition is recognised in profit or loss.

(f) Other investments in securities (continued)

(i) Non-equity investments (continued)

- fair value through other comprehensive income ("FVOCI") recycling, if the contractual cash flows of the investment comprise solely payments of principal and interest and the investment is held within a business model whose objective is achieved by both the collection of contractual cash flows and sale. Expected credit losses, interest income (calculated using the effective interest method) and foreign exchange gains and losses are recognised in profit or loss and computed in the same manner as if the financial asset was measured at amortised cost. The difference between the fair value and the amortised cost is recognised in OCI. When the investment is derecognised, the amount accumulated in OCI is recycled from equity to profit or loss.
- FVPL, if the investment does not meet the criteria for being measured at amortised cost or FVOCI (recycling).
 Changes in the fair value of the investment (including interest) are recognised in profit or loss.

(ii) Equity investments

An investment in equity securities is classified as FVPL unless the investment is not held for trading purposes and on initial recognition the Group makes an irrevocable election to designate the investment at FVOCI (non-recycling) such that subsequent changes in fair value are recognised in OCI. Such elections are made on an instrument-by-instrument basis, but may only be made if the investment meets the definition of equity from the issuer's perspective. If such election is made for a particular investment, at the time of disposal, the amount accumulated in the fair value reserve (non-recycling) is transferred to retained earnings and not recycled through profit or loss. Dividends from an investment in equity securities, irrespective of whether classified as at FVPL or FVOCI, are recognised in profit or loss as other income (see Note 2(z)(ii)(b)).

(g) Derivative financial instruments

Derivatives are initially recognised at fair value on the date a derivative contract is entered into and are subsequently remeasured at their fair value. The method of recognising the resulting gain or loss depends on whether the derivative is designated as a hedging instrument, and if so, the nature of the item being hedged.

Derivative financial instruments that do not qualify for hedge accounting are accounted for as trading instruments and any unrealised gains or losses, being changes in fair value of the derivatives, are recognised in the profit or loss immediately.

(h) Investment properties

Investment properties are land held under a lease and/or buildings which are owned to earn rental income and/or for capital appreciation.

Investment properties are stated at cost, less accumulated depreciation and impairment losses (see Note 2(l)(iii)). Depreciation is calculated to write off the cost of items of investment properties, less their estimated residual value, if any, using the straight-line method over their estimated useful lives or lease term. Rental income from investment properties is recognised in accordance with Note 2(z)(ii)(a).

(Expressed in Renminbi unless otherwise indicated)

2 Material accounting policies (continued)

(i) Other property, plant and equipment

Other property, plant and equipment are stated at cost less accumulated depreciation and impairment losses (see Note 2(I)(iii)).

The cost of self-constructed items of property, plant and equipment includes the cost of materials, direct labour, the initial estimate, where relevant, of the costs of dismantling and removing the items and restoring the site on which they are located, and an appropriate proportion of production overheads and borrowing costs (see Note 2(ab)).

Subsequent costs are included in the asset's carrying amount or recognised as a separate asset, as appropriate, only when it is probable that future economic benefits associated with the item will flow to the Group and the cost of the item can be measured reliably. The carrying amount of the replaced part is derecognised. All other repairs and maintenance are charged to the consolidated income statement during the financial period in which they are incurred.

When each major aircraft overhaul is performed, its cost is recognised in the carrying amount of the component of aircraft and is depreciated over the appropriate maintenance cycles. Components related to airframe overhaul cost, are depreciated on a straight-line basis over 6 to 12 years. Components related to engine overhaul cost, are depreciated on the units of production method over the expected flying hours of 9-42 thousand hours. Upon completion of an overhaul, any remaining carrying amount of the cost of the previous overhaul is derecognised and charged to the consolidated income statement.

Except for components related to overhaul costs, the depreciation of other property, plant and equipment is calculated to write off the cost of items, less their estimated residual value, if any, using the straight-line method over their estimated useful lives as follows:

Buildings	5 to 35 years
Owned aircraft	15 to 20 years
Other flight equipment	
– Jet engines	15 to 20 years
 Others, including rotables 	3 to 15 years

Where parts of an item of property, plant and equipment have different useful lives, the cost of the item is allocated on a reasonable basis between the parts and each part is depreciated separately. Both the useful life of an asset and its residual value, if any, are reviewed annually.

Gains or losses arising from the retirement or disposal of an item of property, plant and equipment are determined as the difference between the net disposal proceeds and the carrying amount of the item and are recognised in consolidated income statement on the date of retirement or disposal.

(j) Construction in progress

Construction in progress represents advance payments for the acquisition of aircraft and flight equipment, office buildings, various infrastructure projects under construction and equipment pending for installation, and is stated at cost less impairment losses (see Note 2(I)(iii)). Capitalisation of these costs ceases and the construction in progress is transferred to property, plant and equipment when the asset is substantially ready for its intended use, notwithstanding any delay in the issue of the relevant commissioning certificates by the relevant PRC authorities.

No depreciation is provided in respect of construction in progress.



(k) Leased assets

At inception of a contract, the Group assesses whether the contract is, or contains, a lease. This is the case if the contract conveys the right to control the use of an identified asset for a period of time in exchange for consideration. Control is conveyed where the customer has both the right to direct the use of the identified asset and to obtain substantially all of the economic benefits from that use.

(i) As a lessee

For a contract that contains more than a lease, a lessee and lessor shall separate the contract and account for each lease component respectively. For a contract that contains lease and non-lease components, a lessee and lessor shall separate lease components from non-lease components. However, when the Group is a lessee of land use right and buildings, the Group has elected not to separate non-lease components from lease components, and instead, account for each lease component and any associated non-lease components as a single lease component. When separate lease components from non-lease components, a lessee shall allocate the consideration in the contract to each lease component on the basis of the relative stand-alone price of the lease component and the aggregate stand-alone price of the non-lease components.

At the lease commencement date, the Group recognises a right-of-use assets and a lease liability, except for leases that have a short lease term of 12 months or less, and leases of low-value items. When the Group enters into a lease in respect of a low-value item, the Group decides whether to capitalise the lease on a lease-by-lease basis. If not capitalised, the associated lease payments are recognised in profit or loss on a systematic basis over the lease term.

Where the lease is capitalised, the lease liability is initially recognised at the present value of the lease payments payable over the lease term, discounted using the interest rate implicit in the lease or, if that rate cannot be readily determined, using a relevant incremental borrowing rate. After initial recognition, the lease liability is measured at amortised cost and interest expense is recognised using the effective interest method. Variable lease payments that do not depend on an index or rate are not included in the measurement of the lease liability, and are charged to profit or loss as incurred.

The right-of-use assets recognised when a lease is capitalised is initially measured at cost, which comprises the initial amount of the lease liability adjusted for any lease payments made at or before the commencement date, plus any initial direct costs incurred and an estimate of costs to dismantle and remove the underlying asset or to restore the underlying asset or the site on which it is located, less any lease incentives received. The right-of-use assets is subsequently stated at cost less accumulated depreciation and impairment losses (see Note 2(i) and Note 2(l)(iii)).

For the measurement of component accounting for right-of-use assets and subsequent major overhaul performed, see Note 2(i).

The cost of acquiring land held under a lease is amortised on a straight-line basis over the respective periods of lease terms which range from 30 to 70 years.

The lease liability is remeasured when there is a change in future lease payments arising from a change in an index or rate, if there is a change in the Group's estimate of the amount expected to be payable under a residual value guarantee, or if the Group changes its assessment of whether it will exercise a purchase, extension or termination option. When the lease liability is remeasured in this way, a corresponding adjustment is made to the carrying amount of the right-of-use assets or is recorded in profit or loss if the carrying amount of the right-of-use assets has been reduced to zero.

(Expressed in Renminbi unless otherwise indicated)

2 Material accounting policies (continued)

(k) Leased assets (continued)

(i) As a lessee (continued)

The lease liability is also remeasured when there is a lease modification, which means a change in the scope of a lease or the consideration for a lease that is not originally provided for in the lease contract, if such modification is not accounted for as a separate lease. In this case the lease liability is remeasured based on the revised lease payments and lease term using a revised discount rate at the effective date of the modification.

In the consolidated statement of financial position, the current portion of long-term lease liabilities is determined as the present value of contractual payments that are due to be settled within twelve months after the reporting period.

The Group presents right-of-use assets that do not meet the definition of investment property in right-of-use assets and presents lease liabilities separately in the consolidated statement of financial position.

(ii) As a lessor

The Group determines at lease inception whether each lease is a finance lease or an operating lease. A lease is classified as a finance lease if it transfers substantially all the risks and rewards incidental to the ownership of an underlying assets to the lessee. Otherwise, the lease is classified as an operating lease.

When a contract contains lease and non-lease components, the Group allocates the consideration in the contract to each component on a relative stand-alone selling price basis. The rental income from operating leases is recognised in accordance with Note 2(z)(ii)(a).

When the Group is an intermediate lessor, the sub-leases are classified as a finance lease or as an operating lease with reference to the right-of-use assets arising from the head lease. If the head lease is a short-term lease to which the Group applies the exemption described in Note 2(k)(i), then the Group classifies the sub-lease as an operating lease.

Under a finance lease, at the commencement date, the Group recognises the finance lease receivable and derecognises the finance lease asset. The finance lease receivable is initially measured at an amount equal to the net investment in the lease. The net investment in the lease is measured at the aggregate of the unguaranteed residual value and the present value of the lease receivable that are not received at the commencement date, discounted using the interest rate implicit in the lease.

The Group recognises finance income over the lease term, based on a pattern reflecting a constant periodic rate of return. The derecognition and impairment of the finance lease receivable are recognised in accordance with the accounting policy in Note 2(I). Variable lease payments not included in the measurement of net investment in the lease are recognised as income as they are earned.



(l) Credit losses and impairment of assets

(i) Credit losses from financial instruments and lease receivables

The Group recognises a loss allowance for expected credit losses ("ECL"s) on:

- financial assets measured at amortised cost (including cash and cash equivalents and trade and other receivables); and
- lease receivables.

Financial assets measured at fair value, including equity securities measured at FVPL, equity securities designated at FVOCI (non-recycling) and derivative financial assets, are not subject to the ECL assessment.

Measurement of ECLs

ECLs are a probability-weighted estimate of credit losses. Generally, credit losses are measured as the present value of all expected cash shortfalls between the contractual and expected amounts.

The expected cash shortfalls are discounted using the following rates if the effect is material:

- fixed-rate financial assets, and trade and other receivables: effective interest rate determined at initial recognition or an approximation thereof;
- variable-rate financial assets: current effective interest rate;
- lease receivables: discount rate used in the measurement of the lease receivable.

The maximum period considered when estimating ECLs is the maximum contractual period over which the Group is exposed to credit risk.

In measuring ECLs, the Group takes into account reasonable and supportable information that is available without undue cost or effort. This includes information about past events, current conditions and forecasts of future economic conditions.

ECLs are measured on either of the following bases:

- 12-month ECLs: these are the portion of ECLs that result from default events that are possible within the 12 months after the reporting date; (or a shorter period if the expected life of the instrument is less than 12 months); and
- lifetime ECLs: these are the ECLs that result from all possible default events over the expected lives of the items to which the ECL model applies.

(Expressed in Renminbi unless otherwise indicated)

2 Material accounting policies (continued)

- (l) Credit losses and impairment of assets (continued)
 - (i) Credit losses from financial instruments and lease receivables (continued)

Measurement of ECLs (continued)

The Group measures loss allowances at an amount equal to lifetime ECLs, except for the following, which are measured at 12-months ECLs:

- financial instruments that are determined to have low credit risk at the reporting date; and
- other financial instruments for which credit risk has not increased significantly since initial recognition.

Loss allowances for trade receivables are always measured at an amount equal to lifetime ECLs. ECLs on these financial assets are estimated using a provision matrix based on the Group's historical credit loss experience, adjusted for factors that are specific to the debtors and an assessment of both the current and forecast general economic conditions at the reporting date.

Significant increases in credit risk

In assessing whether the credit risk of a financial instrument has increased significantly since initial recognition, the Group compares the risk of default occurring on the financial instrument assessed at the reporting date with that assessed at the date of initial recognition. The Group considers both quantitative and qualitative information that is reasonable and supportable, including historical experience and forward-looking information that is available without undue cost or effort.

In particular, the following information is taken into account when assessing whether credit risk has increased significantly since initial recognition:

- failure to make payments of principal or interest on their contractually due dates;
- an actual or expected significant deterioration in a financial instrument's external or internal credit rating (if available);
- an actual or expected significant deterioration in the operating results of the debtor; and
- existing or forecast changes in the technological, market, economic or legal environment that have a significant adverse effect on the debtor's ability to meet its obligation to the Group.

Depending on the nature of the financial instruments, the assessment of a significant increase in credit risk is performed on either an individual basis or a collective basis. When the assessment is performed on a collective basis, the financial instruments are grouped based on shared credit risk characteristics, such as past due status and credit risk ratings.



(l) Credit losses and impairment of assets (continued)

(i) Credit losses from financial instruments and lease receivables (continued)

Significant increases in credit risk (continued)

The Group considers a financial asset to be in default when the debtor is unlikely to pay its credit obligations to the Group in full, without recourse by the Group to actions such as realising security (if any is held).

The Group assumes that the credit risk on a financial asset has increased significantly if it is more than 30 days past due, unless the Group has reasonable and supportable information that is available without undue cost or effort, that demonstrates that the credit risk has not increased significantly since initial recognition even though the contractual payments are more than 30 days past due.

ECLs are remeasured at each reporting date to reflect changes in the financial instrument's credit risk since initial recognition. Any change in the ECL amount is recognised as an impairment gain or loss in profit or loss. The Group recognises an impairment gain or loss for all financial instruments with a corresponding adjustment to their carrying amount through a loss allowance account.

Basis of calculation of interest income

Interest income recognised in accordance with Note 2(z)(ii)(c) is calculated based on the gross carrying amount of the financial asset unless the financial asset is credit-impaired, in which case interest income is calculated based on the amortised cost (i.e. the gross carrying amount less loss allowance) of the financial asset.

Credit-impaired financial assets

At each reporting date, the Group assesses whether a financial asset is credit-impaired. A financial asset is credit-impaired when one or more events that have a detrimental impact on the estimated future cash flows of the financial asset have occurred.

Evidence that a financial asset is credit-impaired includes the following observable events:

- significant financial difficulties of the debtor;
- a breach of contract, such as a default or delinquency in interest or principal payments;
- the restructuring of a loan or advance by the group on terms that the group would not consider otherwise;
- it is probable that the debtor will enter bankruptcy or other financial reorganisation; or
- the disappearance of an active market for a security because of financial difficulties of the issuer.

(Expressed in Renminbi unless otherwise indicated)

2 Material accounting policies (continued)

(l) Credit losses and impairment of assets (continued)

(i) Credit losses from financial instruments and lease receivables (continued)

Write-off policy

The gross carrying amount of a financial asset and lease receivable is written off to the extent that there is no realistic prospect of recovery. This is generally the case when the Group otherwise determines that the debtor does not have assets or sources of income that could generate sufficient cash flows to repay the amounts subject to the write-off.

Subsequent recoveries of an asset that was previously written off are recognised as a reversal of impairment in profit or loss in the period in which the recovery occurs.

(ii) Credit losses from financial guarantees issued

Financial guarantees are contracts that require the issuer (i.e. the guarantor) to make specified payments to reimburse the beneficiary of the guarantee (the "holder") for a loss the holder incurs because a specified debtor fails to make payment when due in accordance with the terms of a debt instrument.

After initial recognition at fair value, the Group, as an issuer of such a contract, subsequently measure it at the higher of: (i) the amount of the loss allowance and (ii) the amount initially recognised less, when appropriate, the cumulative amount of income recognised.

The Group monitors the risk that the specified debtor will default on the contract and remeasures the above liability at a higher amount when ECLs on the financial guarantees are determined to be higher than the carrying amount in respect of the guarantees.

A 12-month ECL is measured unless the risk that the specified debtor will default has increased significantly since the guarantee is issued, in which case a lifetime ECL is measured. The same definition of default and the same assessment of significant increase in credit risk as described in Note 2(()(i) apply.

As the Group is required to make payments only in the event of a default by the specified debtor in accordance with the terms of the instrument that is guaranteed, an ECL is estimated based on the expected payments to reimburse the holder for a credit loss that it incurs less any amount that the Group expects to receive from the holder of the guarantee, the specified debtor or any other party. The amount is then discounted using the current risk-free rate adjusted for risks specific to the cash flows.



(l) Credit losses and impairment of assets (continued)

(iii) Impairment of other non-current assets

Internal and external sources of information are reviewed at the end of each reporting period to identify indications that the following assets may be impaired or, except in the case of goodwill, an impairment loss previously recognised no longer exists or may have decreased:

- Investment properties;
- Other property, plant and equipment;
- Right-of-use assets;
- Construction in progress;
- Goodwill;
- Investments in subsidiaries, associates and joint ventures in the Company's statement of financial position.

If any such indication exists, the asset's recoverable amount is estimated. Goodwill is tested annually for impairment.

For impairment testing, assets are grouped together into the smallest group of assets that generates cash inflows from continuing use that are largely independent of the cash inflows of other assets or cash-generating units ("CGU"s). Goodwill arising from a business combination is allocated to CGUs or groups of CGUs that are expected to benefit from the synergies of the combination.

The recoverable amount of an asset or CGU is the greater of its value in use and its fair value less costs of disposal. Value in use is based on the estimated future cash flows, discounted to their present value using a pretax discount rate that reflects current market assessments of the time value of money and the risks specific to the asset or CGU.

An impairment loss is recognised if the carrying amount of an asset or CGU exceeds its recoverable amount.

Impairment losses are recognised in profit or loss. They are allocated first to reduce the carrying amount of any goodwill allocated to the CGU, and then to reduce the carrying amounts of the other assets in the CGU on a pro rata basis, except that the carrying value of an asset will not be reduced below its individual fair value less costs of disposal (if measurable), or value in use (if determinable).

An impairment loss in respect of goodwill is not reversed. For other assets, an impairment loss is reversed only to the extent that the resulting carrying amount does not exceed the carrying amount that would have been determined, net of depreciation or amortisation, if no impairment loss had been recognised.

(Expressed in Renminbi unless otherwise indicated)

2 Material accounting policies (continued)

(l) Credit losses and impairment of assets (continued)

(iv) Interim financial reporting and impairment

Under the Rules Governing the Listing of Securities on The Stock Exchange of Hong Kong Limited, the Group is required to prepare an interim financial report in compliance with IAS 34, *Interim financial reporting*, in respect of the first six months of the financial year. At the end of the interim period, the Group applies the same impairment testing, recognition, and reversal criteria as it would at the end of the financial year (see Note 2(l)(i) and 2(l)(ii)).

Impairment losses recognised in an interim period in respect of goodwill, if any, are not reversed in a subsequent period. This is the case even if no loss, or a smaller loss of any, would have been recognised had the impairment been assessed only at the end of the financial year to which the interim period relates.

(m) Inventories

Inventories, which consist primarily of consumable spare parts and supplies, are stated at cost less any applicable provision for obsolescence, and are charged to profit or loss when used in operations. Cost represents the average unit cost.

Inventories held for sale or disposal are carried at the lower of cost and net realisable value. Net realisable value is the estimated selling price in the ordinary course of business less the estimated costs of completion and the estimated costs necessary to make the sale.

When inventories are sold, the carrying amount of those inventories is recognised as an expense in the period in which the related revenue is recognised. The amount of any write-down of inventories to net realisable value and all losses of inventories are recognised as an expense in the period the write-down or loss occurs. The amount of any reversal of any write-down of inventories is recognised as a reduction in the amount of inventories recognised as an expense in the period in which the reversal occurs.

(n) Contract liabilities

A contract liability is recognised when the customer pays non-refundable consideration before the Group recognises the related revenue (see Note 2(z)). A contract liability is also recognised if the Group has an unconditional right to receive non-refundable consideration before the Group recognises the related revenue. In such latter cases, a corresponding receivable is also recognised (see Note 2(o)).

(o) Trade and other receivables

A receivable is recognised when the Group has an unconditional right to receive consideration and only the passage of time is required before payment of that consideration is due.

Trade receivables that do not contain a significant financing component are initially measured at their transaction price. Trade receivables that contain a significant financing component and other receivables are initially measured at fair value plus transaction costs. All receivables are subsequently stated at amortised cost (see Note 2(I)(i)).



(p) Interest-bearing borrowings

Interest-bearing borrowings are recognised initially at fair value less transaction costs. Subsequently, these borrowings are stated at amortised cost using the effective interest method. Interest expense is recognised in accordance with Note 2(ab).

(q) Trade and other payables

Trade and other payables are initially recognised at fair value. Subsequent to initial recognition, trade and other payables are stated at amortised cost unless the effect of discounting would be immaterial, in which case they are stated at invoice amounts.

(r) Non-current assets held for sale

Non-current assets, or disposal group comprising assets and liabilities, are classified as held for sale if it is highly probable that they will be recovered primarily through sale rather than through continuing use.

Such assets or disposal groups, are generally measured at the lower of their carrying amount and fair value less costs to sell. Any impairment loss on a disposal group is allocated first to goodwill, and then to the remaining assets and liabilities on a pro-rata basis, except that no loss is allocated to deferred tax assets, employee benefits assets, financial assets (other than investments in subsidiaries, associates and joint ventures) and investment properties, which continue to be measured in accordance with the Group's other accounting policies.

Impairment losses on initial classification as held for sale, and on subsequent remeasurement while held for sale, are recognised in profit or loss. As long as a non-current asset is classified as held for sale, or is included in a disposal group that is classified as held for sale, the non-current asset is not depreciated or amortised.

(s) Cash and cash equivalents

Cash and cash equivalents comprise cash at bank and on hand, demand deposits with banks and other financial institutions, and other short-term, highly liquid investments that are readily convertible into known amounts of cash and which are subject to an insignificant risk of changes in value, having been generally within three months of maturity at acquisition. Bank overdrafts that are repayable on demand and form an integral part of the Group's cash management are also included as a component of cash and cash equivalents for the purpose of the consolidated cash flow statement. Cash and cash equivalents are assessed for ECL (see Note 2())(i).

(t) Provisions and contingent liabilities

Provisions are recognised for liabilities of uncertain timing or amount when the Group has a legal or constructive obligation arising as a result of a past event, it is probable that an outflow of economic benefits will be required to settle the obligation and a reliable estimate can be made. Where the time value of money is material, provisions are stated at the present value of the expenditures expected to settle the obligation.

Where it is not probable that an outflow of economic benefits will be required, or the amount cannot be estimated reliably, the obligation is disclosed as a contingent liability, unless the probability of outflow of economic benefits is remote. Possible obligations, whose existence will only be confirmed by the occurrence or non-occurrence of one or more future events are also disclosed as contingent liabilities unless the probability of outflow of economic benefits is remote.

(Expressed in Renminbi unless otherwise indicated)

2 Material accounting policies (continued)

(u) Dividend distribution

Dividend distribution to the Company's shareholders is recognised as a liability in the Group's consolidated financial statements in the period in which the dividends are approved by the Company's shareholders.

(v) Share capital

Ordinary shares are classified as equity. Incremental costs directly attributable to the issue of new shares are shown in equity as a deduction, net of tax, from the proceeds.

(w) Deferred benefits and gains

In connection with the acquisitions of certain aircraft and engines, the Group receives various credits. Such credits are deferred until the aircraft and engines are delivered, at which time they are applied as a reduction of the cost of acquiring the aircraft and engines, resulting in a reduction of future depreciation.

(x) Convertible bonds

(i) Convertible bonds that contain an equity component

Convertible bonds that contain an equity component are compound financial instruments that can be converted to ordinary shares at the option of the holder, when the number of shares to be issued is fixed and does not vary with changes in fair value.

The liability component of compound financial instruments is initially recognised at the fair value of a similar liability that does not have an equity conversion option. The equity component is initially recognised at the difference between the fair value of the compound financial instrument as a whole and the fair value of the liability component. Any directly attributable transaction costs are allocated to the liability and equity components in proportion to their initial carrying amounts.

Subsequent to initial recognition, the liability component is measured at amortised cost using the effective interest method. Interest is recognised in profit or loss. The equity component is not remeasured and is recognised in the other reserve until either the bonds are converted or redeemed.

If the bonds are converted, the other reserve, together with the carrying amount of the liability component at the time of conversion, is transferred to share capital and share premium as consideration for the shares issued. If the bonds are redeemed, the other reserve is released directly to retained earnings.

About Us Operating Corporate **Financial** Results Governance **Report**

2 Material accounting policies (continued)

(x) Convertible bonds (continued)

(ii) Other convertible bonds

For convertible bonds which do not contain an equity component, at initial recognition, the derivative component is measured at fair value and presented as part of derivative financial instruments (see Note 2(g)). Any excess of proceeds over the amount initially recognised as the derivative component is recognised as the host liability component. Any directly attributable transaction costs are allocated to the host liability and derivative components in proportion to their initial carrying amounts. The portion of the transaction costs relating to the host liability component is recognised initially as part of the liability.

The derivative component is subsequently remeasured in accordance with Note 2(g). The host liability component is subsequently carried at amortised cost using effective interest method. Interest related to the host liability component is recognised in profit or loss.

If the bonds are converted, the derivative financial instruments, together with the carrying amount of the liability component at the time of conversion, is transferred to share capital and share premium as consideration for the shares issued. If the bonds are redeemed, any difference between the amount paid and the carrying amounts of both components is recognised in profit or loss.

(y) Income tax

Income tax expenses comprises current tax and deferred tax. It is recognised in profit or loss except to the extent that it relates to a business combination, or items recognised directly in equity or in OCI.

Current tax comprises the estimated tax payable or receivable on the taxable income or loss for the year and any adjustments to the tax payable or receivable in respect of previous years. The amount of current tax payable or receivable is the best estimate of the tax amount expected to be paid or received that reflects any uncertainty related to income taxes. It is measured using tax rates enacted or substantively enacted at the reporting date. Current tax also includes any tax arising from dividends.

Current tax assets and liabilities are offset only if certain criteria are met.

Deferred tax is recognised in respect of temporary differences between the carrying amounts of assets and liabilities for financial reporting purposes and the amounts used for taxation purposes. Deferred tax is not recognised for:

- temporary differences on the initial recognition of assets or liabilities in a transaction that is not a business combination and that affects neither accounting nor taxable profit or loss and does not give rise to equal taxable and deductible temporary differences;
- temporary differences related to investment in subsidiaries, associates and joint ventures to the extent that the Group is able to control the timing of the reversal of the temporary differences and it is probable that they will not reverse in the foreseeable future;
- taxable temporary differences arising on the initial recognition of goodwill; and
- those related to the income taxes arising from tax laws enacted or substantively enacted to implement the Pillar Two model rules published by the Organisation for Economic Co-operation and Development.

(Expressed in Renminbi unless otherwise indicated)

2 Material accounting policies (continued)

(y) Income tax (continued)

The Group recognised deferred tax assets and deferred tax liabilities separately in relation to its lease liabilities and rightof-use assets.

Deferred tax assets are recognised for unused tax losses, unused tax credits and deductible temporary differences to the extent that it is probable that future taxable profits will be available against which they can be used. Future taxable profits are determined based on the reversal of relevant taxable temporary differences. If the amount of taxable temporary differences is insufficient to recognise a deferred tax asset in full, then future taxable profits, adjusted for reversals of existing temporary differences, are considered, based on the business plans for individual subsidiaries in the Group. Deferred tax assets are reviewed at each reporting date and are reduced to the extent that it is no longer probable that the related tax benefit will be realised; such reductions are reversed when the probability of future taxable profits improves.

The measurement of deferred tax reflects the tax consequences that would follow from the manner in which the Group expects, at the reporting date, to recover or settle the carrying amount of its assets and liabilities.

Current tax balances and deferred tax balances, and movements therein, are presented separately from each other and are not offset. Current tax assets are offset against current tax liabilities, and deferred tax assets against deferred tax liabilities, if the Company or the Group has the legally enforceable right to set off current tax assets against current tax liabilities and the following additional conditions are met:

- in the case of current tax assets and liabilities, the Company or the Group intends either to settle on a net basis, or to realise the asset and settle the liability simultaneously; or
- in the case of deferred tax assets and liabilities, if they relate to income taxes levied by the same taxation authority on either:
 - the same taxable entity; or
 - different taxable entities, which, in each future period in which significant amounts of deferred tax liabilities or assets are expected to be settled or recovered, intend to realise the current tax assets and settle the current tax liabilities on a net basis or realise and settle simultaneously.

(z) Revenue and other income

Income is classified by the Group as revenue when it arises from the sale of goods, the provision of services or the use by others of the Group's assets under leases in the ordinary course of the Group's business.

Further details of the Group's revenue and other income recognition policies are as follows:

(i) Revenue from contracts with customers

The Group is the principal for substantially all of its revenue transactions and recognises revenue on a gross basis. In determining whether the Group acts as a principal or as an agent, it considers whether it obtains control of the goods or service before they are transferred to the customers. Control refers to the Group's ability to direct the use of and obtain substantially all of the remaining benefits from the goods or service. In limited revenue transactions, the Group acts as an agent and recognises revenue on a net basis.

(z) Revenue and other income (continued)

(i) Revenue from contracts with customers (continued)

Revenue is recognised when control over a product or service is transferred to the customer, at the amount of promised consideration to which the Group is expected to be entitled, excluding those amounts collected on behalf of third parties such as value added tax or other sales taxes.

(a) Passenger, cargo and mail revenue

Revenue is recognised when passenger, cargo and mail transportation services are provided. Unearned passenger revenue at the reporting date is included within "sales in advance of carriage" in the consolidated statement of financial position.

Ticket breakage relates to a portion of contractual rights that the Group does not expect to be exercised.

When the Group expects that the consideration received in advance of carriage is not refundable, and the customer is likely to give up a portion of the contractual rights, the Group recognises, in proportion to the pattern of rights exercised by the customer, the breakage amount to which the Group expects to be entitled as revenue. If the Group does not expect to be entitled to a breakage amount, the Group recognises the expected breakage amount as revenue when the likelihood of the customer exercising its remaining rights becomes remote.

Revenue from airline-related business is recognised when the customers obtain control of the relevant services.

The incremental costs of obtaining a contract are those costs that the Group incurs to obtain a contract with a customer that it would not have incurred if the contract had not been obtained (for example, a sales commission). As a practical expedient, the Group recognises sales commission (that are regarded as directly related incremental costs of obtaining transportation contracts) as an expense when incurred, as the amortisation period is one year or less.

(b) Frequent flyer revenue

The Group maintains two major frequent flyer award programmes, namely, the China Southern Airlines Sky Pearl Club and the Xiamen Airlines' Egret Card Frequent Flyer Programme, which provide travel and other awards to members based on accumulated mileages.

According to the frequent flyer award programmes, the Group allocates the transaction price received in relation to mileage earning flights to flight and mileage awarded on a relative stand-alone selling price basis, and recognised the portion allocated to mileage awarded as "contract liabilities". The mileage awarded to customers by third parties through means other than flights are initially recognised as "contract liabilities".

The Group estimates the stand-alone selling price of mileage awarded through mileage earning flights based on inputs and assumptions derived from historical data, including the estimates on the percentage of mileage awarded that are expected to be redeemed ("expected redemption rate"). Contract liabilities in relation to mileage awarded are subsequently recognised as revenue when the mileage is redeemed and the related benefits are received or used. Revenue on redeemed flights is recognised in accordance with the accounting policy set out in Note 2(z)(i)(a), and revenue on redeemed goods or services is recognised when the customers obtain control of the goods or services.

(Expressed in Renminbi unless otherwise indicated)

2 Material accounting policies (continued)

(z) Revenue and other income (continued)

(ii) Revenue from other sources and other income

(a) Rental income from operating leases

Rental income from operating leases is recognised in profit or loss on a straight-line basis over the term, of the lease. Lease incentives granted are recognised as an integral part of the total rental income, over the term of the lease. Contingent rentals are recognised as income in the accounting period in which they are earned.

(b) Dividends

- Dividend income from unlisted investments is recognised when the shareholder's right to receive payment is established.
- Dividend income from listed investments is recognised when the share price of the investment goes exdividend.

(c) Interest income

Interest income is recognised using the effective interest method. The "effective interest rate" is the rate that exactly discounts estimated future cash receipts through the expected life of the financial asset to the gross carrying amount of the financial asset. In calculating interest income, the effective interest rate is applied to the gross carrying amount of the asset (when the asset is not credit-impaired). However, for financial assets that have become credit-impaired subsequent to initial recognition, interest income is calculated by applying the effective interest rate to the amortised cost of the financial asset. If the asset is no longer credit-impaired, then the calculation of interest income reverts to the gross basis.

(d) Government grants

Government grants are recognised in the consolidated statement of financial position initially when there is reasonable assurance that they will be received and that the Group will comply with the conditions attaching to them. Grants that compensate the Group for expenses incurred are recognised as income in profit or loss on a systematic basis in the same periods in which the expenses are incurred. Grants that compensate the Group for the cost of an asset are deducted from the carrying amount of the asset and consequently are effectively recognised in profit or loss over the useful life of the asset by way of reduced depreciation expense.



(aa) Maintenance and overhaul costs

In respect of owned and leased aircraft, components within the aircraft subject to replacement during major overhauls are recognised as Note 2(i) and Note 2(k). Other routine maintenance, repairs and overhauls are charged to consolidated income statement as and when incurred.

In respect of certain leased aircraft, the Group has responsibility to fulfil certain return conditions under relevant lease agreements. In order to fulfil these return conditions, major overhauls are required to be conducted. Accordingly, except for the estimated costs of major overhauls recognised as right-of-use assets at the lease commencement date, see Note 2(k), other estimated costs of major overhauls are accrued and charged to the consolidated income statement over the estimated overhaul period. Differences between the estimated costs and the actual costs of overhauls are charged to consolidated income statement in the period when the overhaul is performed.

(ab) Borrowing costs

Borrowing costs that are directly attributable to the acquisition, construction or production of an asset which necessarily takes a substantial period of time to get ready for its intended use or sale are capitalised as part of the cost of that asset. Other borrowing costs are expensed in the period in which they are incurred.

The capitalisation of borrowing costs as part of the cost of a qualifying asset commences when expenditure for the asset is being incurred, borrowing costs are being incurred and activities that are necessary to prepare the asset for its intended use or sale are in progress. Capitalisation of borrowing costs is suspended or ceases when substantially all the activities necessary to prepare the qualifying asset for its intended use or sale are interrupted or complete.

Investment income earned on the temporary investment of specific borrowings pending their expenditure on qualifying assets is deducted from the borrowing costs eligible for capitalisation.

Borrowing costs include interest expense, finance charges in respect of lease liabilities and exchange differences arising from foreign currency borrowings to the extent that they are regarded as an adjustment to interest costs.

(ac) Employee benefits

(i) Short-term employee benefits and contributions to defined contribution retirement schemes

Short-term employee benefits are expensed as the related service is provided. A liability is recognised for the amount expected to be paid, if the Group has a present legal or constructive obligation to pay this amount as a result of past service provided by the employee and the obligation can be estimated reliably.

Obligations for contributions to defined contribution retirement schemes are expensed as the related service is provided.

(ii) Termination benefits

Termination benefits are recognised when, and only when, the Group demonstrably commits itself to terminate employment or to provide benefits as a result of voluntary redundancy by having a detailed formal plan which is without realistic possibility of withdrawal.

(Expressed in Renminbi unless otherwise indicated)

2 Material accounting policies (continued)

(ac) Employee benefits (continued)

(iii) Retirement benefits

According to IAS 19, *Employee Benefits*, an entity shall account not only for its legal obligation under the formal terms of a defined benefit plan, but also for any constructive obligation that arises from the entity's informal practices where the entity has no realistic alternative but to pay the employee benefits. The Group believes the payments of welfare subsidy to those retirees who retired before the establishment of Pension Scheme are discretionary and have not created a legal or constructive obligation. Such payments are made according to the Group's business performance, and can be suspended at any time.

(ad) Translation of foreign currencies

Items included in the financial statements of each of the Group's entities are measured using the currency of the primary economic environment in which the entity operates ("the functional currency"). The consolidated financial statements are presented in Renminbi, which is the Company's functional and the Group's presentation currency.

Transactions in foreign currencies are translated into Renminbi at the applicable rates of exchange quoted by the People's Bank of China ("PBOC") prevailing at the transaction dates. Monetary assets and liabilities denominated in foreign currencies are translated into Renminbi at the PBOC exchange rates prevailing at the end of the reporting period. Exchange gains and losses are recognised in profit or loss.

Non-monetary assets and liabilities that are measured in terms of historical cost in a foreign currency are translated into Renminbi at the PBOC exchange rates prevailing at the transaction dates. The transaction date is the date on which the Group initially recognises such non-monetary assets or liabilities. Non-monetary assets and liabilities denominated in foreign currencies that are stated at fair value are translated into Renminbi at the PBOC exchange rates prevailing at the dates the fair value was determined.

The income and expenses of foreign operations are translated into Renminbi at the PBOC exchange rates approximating the foreign exchange rates prevailing at the dates of the transactions. Statement of financial position items are translated into Renminbi at the PBOC exchange rates prevailing at the end of the reporting period. The resulting exchange differences are recognised in other comprehensive income and accumulated separately in equity in the exchange reserve.

(ae) Related parties

- (a) A person, or a close member of that person's family, is related to the Group if that person:
 - (i) has control or joint control over the Group;
 - (ii) has significant influence over the Group; or
 - (iii) is a member of the key management personnel of the Group or the Group's parent.

(ae) Related parties (continued)

- (b) An entity is related to the Group if any of the following conditions applies:
 - (i) The entity and the Group are members of the same group (which means that each parent, subsidiary and fellow subsidiary is related to the others).
 - (ii) One entity is an associate or joint venture of the other entity (or an associate or joint venture of a member of a group of which the other entity is a member).
 - (iii) Both entities are joint ventures of the same third party.
 - (iv) One entity is a joint venture of a third entity and the other entity is an associate of the third entity.
 - (v) The entity is a post-employment benefit plan for the benefit of employees of either the Group or an entity related to the Group.
 - (vi) The entity is controlled or jointly controlled by a person identified in (a).
 - (vii) A person identified in (a)(i) has significant influence over the entity or is a member of the key management personnel of the entity (or of a parent of the entity).
 - (viii) The entity, or any member of a group of which it is a part, provides key management personnel services to the Group or to the Group's parent.

Close members of the family of a person are those family members who may be expected to influence, or be influenced by, that person in their dealings with the entity.

(af) Segment reporting

Operating segments, and the amounts of each segment item reported in the financial statements, are identified from the financial information provided regularly to the Group's most senior executive management, who is the chief operating decision maker, for the purposes of allocating resources to, and assessing the performance of, the Group's various lines of business and geographical locations.

Individually material operating segments are not aggregated for financial reporting purposes unless the segments have similar economic characteristics and are similar in respect of the nature of products and services, the nature of production processes, the type or class of customers, the methods used to distribute the products or provide the services, and the nature of the regulatory environment. Operating segments which are not individually material may be aggregated if they share a majority of these criteria.

(Expressed in Renminbi unless otherwise indicated)

3 Accounting estimates and judgements

The Group's financial position and results of operations are sensitive to accounting methods, assumptions and estimates that underlie the preparation of the consolidated financial statements. The Group bases the assumptions and estimates on historical experience and on various other assumptions that the Group believes to be reasonable and which form the basis for making judgements about matters that are not readily apparent from other sources. On an ongoing basis, management evaluates its estimates. Actual results may differ from those estimates as facts, circumstances and conditions change.

The selection of critical accounting policies, the judgements and other uncertainties affecting application of those policies and the sensitivity of reported results to changes in condition and assumptions are factors to be considered when reviewing the financial statements. In addition to the assumptions and estimates regarding fair value measurements of financial instruments disclosed in Note 4(g), the Group believes the following also involve key accounting estimates and judgements used in the preparation of the financial statements.

(a) Impairment of long-lived assets (other than goodwill)

As discussed in Note 2(I)(iii), at the end of each reporting period, the Group tests for impairment for long-lived assets or cash-generating units ("CGUs") (a portion of which related to aircraft and other flight equipment including rotables in property, plant and equipment, aircraft and engines in right-of-use assets ("aircraft and related equipment")) to determine whether the recoverable amounts have declined below the carrying amounts. If circumstances indicate that the carrying amount of long-lived assets or CGUs may not be recoverable, the assets or CGUs may be considered "impaired", and an impairment loss may be recognised.

The recoverable amount of assets or CGUs are the higher of the fair value less costs of disposal and value in use. As the fair value of certain assets or CGUs may not be publicly available, the Group uses all readily available information in determining an amount that is a reasonable approximation of recoverable amount, including estimates based on reasonable and supportable assumptions for projections of traffic revenue and operating costs and discount rates. In particular, in determining the value in use of the Group's aircraft and related equipment, significant judgements are required on the accounting estimates which are based on the assumptions relating to traffic revenue growth rates, operating costs growth rates and discount rates applied, among which, operating costs consist of jet fuel costs, landing and navigation fees, maintenance expenses, payroll and welfare.

(b) Frequent flyer revenue

According to the frequent flyer award programmes, the allocation of stand-alone selling price of the mileage awarded involves the estimation of the expected redemption rate.

The expected redemption rate is estimated based on historical experience of mileage redemption, taking into consideration expected future mileage redemption patterns, which are associated with changes in the terms of mileage programs and customer behaviour. Different estimates could significantly affect the estimated contract liabilities and the results of operations.

3 Accounting estimates and judgements (continued)

(c) Income tax

Deferred tax assets associated with tax losses are recognised to the extent that it is probable that future taxable profits will be available against which the asset can be utilised. In determining the forecast of future taxable profits, significant judgements are required on the accounting estimates which are based on the assumptions relating to traffic revenue growth rates and related operating costs growth rates, among which, operating costs consist of jet fuel costs, landing and navigation fees, maintenance expenses, payroll and welfare. Different estimates could significantly affect the recognition of deferred tax assets associated with tax losses.

(d) Depreciation and amortisation

As disclosed in Note 2(i) and Note 2(k), components related to engine overhaul costs under property, plant and equipment and right-of-use assets were depreciated on the units of production method based on flying hours. The expected flying hours of engines are based on the Group's historical overhaul experience with similar engine models. Except for components related to engine overhaul costs, other property, plant and equipment and right-of-use assets are depreciated or amortised on a straight-line basis over the estimated useful lives or lease term, which is shorter, after taking into account the estimated residual value. The useful lives are based on the Group's historical experience with similar assets and take into account anticipated technological changes. The Group reviews the estimated useful lives of assets annually in order to determine the amount of depreciation and amortisation expense to be recorded during any financial year. The depreciation and amortisation expense for future periods is adjusted if there are significant changes from previous estimates.

(e) Provision for major overhauls

As disclosed in Note 2(k) and Note 2(aa), provision for the cost of major overhauls to fulfil the lease return conditions involves estimation of the expected overhaul cycles and overhaul costs, which are based on the historical experience of actual costs incurred for overhauls of airframes and engines of the same or similar types and current economic and airline-related developments. Different estimates could significantly affect the estimated provision and the results of operations.

(f) Ticket breakage revenue

The Group recognises, in proportion to the pattern of rights exercised by the customer, the breakage amount to which the Group expects to be entitled as ticket breakage revenue. Such portion is estimated based on the Group's historical experiences, and the estimated revenue is recognised only to the extent that it is highly probable that a significant reversal in cumulative revenue recognised will not occur when the uncertainty is resolved. Different estimates could significantly affect the ticket breakage revenue recognised in the current financial year.

(Expressed in Renminbi unless otherwise indicated)

4 Financial risk management and fair values of financial instruments

The Group is exposed to liquidity, interest rate, currency, credit risks and commodity jet fuel price risk in the normal course of business. The Group's overall risk management programme focuses on the unpredictability of financial market and seeks to minimise the adverse effects on the Group's financial performance. The Group's exposure to these risks and the financial risk management policies and practices used by the Group to manage these risks are described below.

(a) Liquidity risk

As at 31 December 2023, the Group's current liabilities exceeded its current assets by RMB101,497 million (31 December 2022: RMB108,004 million). For the year ended 31 December 2023, the Group recorded a net cash inflow from operating activities of RMB34,107 million (31 December 2022: net cash outflow RMB2,450 million), a net cash outflow from investing activities of RMB17,898 million (31 December 2022: RMB5,851 million) and a net cash outflow from financing activities of RMB26,592 million (31 December 2022: net cash inflow RMB6,658 million), which in total resulted in a net decrease in cash and cash equivalents of RMB10,383 million (31 December 2022: RMB10,43 million).

The Group is dependent on its ability to maintain adequate cash inflow from operations, its ability to maintain existing external financing, and its ability to obtain new external financing to meet its debt obligations as they fall due and to meet its committed future capital expenditures. The Group's policy is to regularly monitor its liquidity requirements and its compliance with lending covenants, to ensure that it maintains sufficient reserves of cash and adequate committed lines of funding from major financial institutions to meet its liquidity requirements in the short and longer term. As at 31 December 2023, the Group has obtained credit facilities of RMB396,794 million in aggregate granted by several banks and other financial institute (31 December 2022: RMB320,530 million), among which approximately RMB266,766 million was unutilised (31 December 2022: RMB223,729 million). The Directors of the Company believe that sufficient financing will be available to the Group when and where needed.

The following tables show the remaining contractual maturities at the end of the reporting period of the Group's nonderivative financial liabilities, which are based on contractual undiscounted cash flows (including interest payments computed using contractual rates or, if floating, based on rates current at the end of the reporting period) and the earliest date the Group can be required to pay:

		2023 Contractual undiscounted cash outflow					
		More than	More than			-	
	Within	1 year but	2 years but			Carrying	
	1 year or	less than	less than	More than		amount at	
	on demand	2 years	5 years	5 years	Total	31 December	
	RMB million	RMB million	RMB million	RMB million	RMB million	RMB million	
Borrowings	67,699	17,105	33,627	2,683	121,114	116,216	
Lease liabilities	22,804	19,216	39,808	20,041	101,869	88,493	
Trade, bills and other payables							
and accrued charges	28,927	-	-	-	28,927	28,927	
Long-term payables	198	97	7	-	302	289	
	119,628	36,418	73,442	22,724	252,212	233,925	

4 Financial risk management and fair values of financial instruments (continued)

(a) Liquidity risk (continued)

		2022 Contractual undiscounted cash outflow				
		More than	More than			
	Within	1 year but	2 years but			Carrying
	1 year or	less than	less than	More than		amount at
	on demand	2 years	5 years	5 years	Total	31 December
	RMB million	RMB million	RMB million	RMB million	RMB million	RMB million
Borrowings	87,336	14,978	18,850	3,072	124,236	119,780
Lease liabilities	25,641	20,584	42,010	21,023	109,258	94,762
Trade and other payables and						
accrued charges	22,290	-	-	-	22,290	22,290
Long-term payables	256	198	104		558	531
	135,523	35,760	60,964	24,095	256,342	237,363

(b) Interest rate risk

Interest rate risk is the risk that the fair value or future cash flows of a financial instrument will fluctuate because of changes in market interest rates. The Group's borrowings and lease liabilities issued at floating and fixed interest rates expose the Group to cash flow interest rate risk and fair value interest rate risk, respectively. The Group determines the ratio of fixed-rate and floating-rate instruments according to the market environment and maintains an appropriate combination of fixed-rate and floating-rate instruments by reviewing and monitoring it on a regular basis.

Interest rate swaps, denominated in United States Dollars ("USD"), have been entered into to mitigate its cash flow interest rate risk. Under the interest rate swaps, the Group agrees with other third parties to exchange, at specified intervals (primarily quarterly), the difference between fixed contract rates and floating-rate interest amounts calculated by reference to the agreed notional amounts (Note 27(i)).

As at 31 December 2023, it is estimated that a general increase/decrease of 100 basis points in interest rates, with all other variables held constant, would have increased/decreased the Group's loss after tax and decreased/increased the Group's retained earnings by approximately RMB331 million (31 December 2022: RMB340 million).

In respect of the exposure to cash flow interest rate risk arising from floating-rate non-derivative instruments held by the Group at the end of the reporting period, the impact on the Group's loss after tax (and retained earnings) and other components of consolidated equity is estimated as an annualised impact on interest expense or income of such a change in interest rates. This analysis is performed on the same basis as that for 2022.

The sensitivity analysis above indicates the instantaneous change in the Group's loss after tax (and retained earnings) and other components of consolidated equity that would arise assuming that the change in interest rates had occurred at the end of the reporting period and had been applied to re-measure those floating rate financial instruments held by the Group which expose the Group to fair value interest rate risk at the end of the reporting period.

(Expressed in Renminbi unless otherwise indicated)

4 Financial risk management and fair values of financial instruments (continued)

(c) Foreign currency risk

Renminbi is not freely convertible into foreign currencies. All foreign exchange transactions involving Renminbi must take place either through the PBOC or other institutions authorised to buy and sell foreign exchange or at a swap centre.

The Group has significant exposure to foreign currency risk as majority of the Group's lease liabilities (Note 37) are denominated in foreign currencies, principally USD, Euro and Japanese Yen. Depreciation or appreciation of Renminbi against foreign currencies affects the Group's results significantly because the Group's foreign currency liabilities generally exceed its foreign currency assets.

The following table indicates the instantaneous change in the Group's loss after tax and retained earnings that would arise if foreign exchange rates to which the Group has significant exposure at the end of the reporting period had changed at that date, assuming all other risk variables remained constant. The range of such sensitivity was considered to be reasonably possible at the end of the reporting date.

	2023		
		Decrease/(increase)	
	Appreciation/	on loss after tax	
	(depreciation) of	and increase/	
	Renminbi against	(decrease) on	
	foreign currency	retained earnings	
		RMB million	
USD	1%	320	
	(1%)	(320)	
Euro	1%	14	
	(1%)	(14)	
Japanese Yen	10%	13	
	(10%)	(13)	

	2022		
		Decrease/(increase)	
	Appreciation/	on loss after tax	
	(depreciation) of	and increase/	
	Renminbi against	(decrease) on	
	foreign currency	retained earnings	
		RMB million	
USD	1%	293	
	(1%)	(293)	
Euro	1%	15	
	(1%)	(15)	
Japanese Yen	10%	24	
	(10%)	(24)	



4 Financial risk management and fair values of financial instruments (continued)

(c) Foreign currency risk (continued)

Results of the analysis as presented in the above table represent an aggregation of the instantaneous effects on each of the Group entities' loss after tax and retained earnings measured in the respective functional currencies, translated into Renminbi at the exchange rate ruling at the end of the reporting period for presentation purposes.

The sensitivity analysis assumes that the change in foreign exchange rates had been applied to re-measure those financial instruments, borrowings, and lease liabilities held by the Group which expose the Group to foreign currency risk at the end of the reporting period, including inter-company payables and receivables within the Group which are denominated in a currency other than the functional currencies of the lender or the borrower. The analysis excludes differences that would result from the translation of the financial statements of foreign operations into the Group's presentation currency. The analysis is performed on the same basis for 2022.

(d) Credit risk

Credit risk refers to the risk that a counterparty will default on its contractual obligations resulting in a financial loss to the Group. The Group's credit risk is primarily attributable to cash and cash equivalents, trade receivables, other receivables, other non-current financial assets (amortised cost) and derivative financial instruments.

Cash and cash equivalents

Substantially all of the Group's cash and cash equivalents are deposited with major reputable financial institutions in Chinese Mainland, which management believes are of high credit quality. As the counterparties have favourable credit ratings, the Group does not expect there to be a risk of default.

Trade receivables

A significant portion of the Group's air tickets are sold by agents participating in the Billing and Settlement Plan ("BSP"), a clearing scheme between airlines and sales agents organised by International Air Transportation Association. The use of the BSP reduces credit risk to the Group. As at 31 December 2023, the balance due from BSP agents amounted to RMB632 million (31 December 2022: RMB287 million). The credit risk exposure to BSP and the remaining trade receivables balance are monitored by the Group on an ongoing basis and the relevant credit risk is within management's expectations.

The Group measures loss allowances for trade receivables at an amount equal to lifetime ECLs, which is calculated using a provision matrix. As the Group's historical credit loss experience indicates significantly different loss patterns for different customer segments, the loss allowance based on past due status is further distinguished between air ticket receivables, mileage credits sales receivables, receivables on cooperation flights and other trade receivables.

(Expressed in Renminbi unless otherwise indicated)

4 Financial risk management and fair values of financial instruments (continued)

(d) Credit risk (continued)

Trade receivables (continued)

The following table provides information about the Group's exposure to credit risk and ECLs for air ticket receivables as at 31 December 2023:

	31 December 2023			
	Expected Gross carrying loss rates amount		Loss allowance	
	%	RMB million	RMB million	
Within 3 months	0.01%	2,155	-	
More than 3 months but less than 1 year	50.00 %	16	8	
More than 1 year but less than 2 years	100.00%	28	28	
More than 2 years but less than 3 years	100.00%	1	1	
More than 3 years	100.00%	12	12	
		2,212	49	

	31 December 2022			
	Expected loss rates %	Gross carrying amount RMB million	Loss allowance RMB million	
Within 3 months	0.01%	1,791	_	
More than 3 months but less than 1 year	50.00%	43	21	
More than 1 year but less than 2 years	100.00%	2	2	
More than 2 years but less than 3 years	100.00%	_	_	
More than 3 years	100.00%	13	13	
		1,849	36	

Expected loss rates are estimated with reference to actual loss experience over the past years. These rates are adjusted to reflect differences between economic conditions during the period over which the historical data has been collected, current conditions and the Group's view of economic conditions over the expected lives of the receivables.

The credit risk of mileage credits sales receivables and receivables on cooperation flights are considered to be low. The Group does not make credit loss allowance for these receivables.

The Group measures loss allowance for other trade receivables amounted to RMB15 million (31 December 2022: RMB17 million) based on ECLs.

4 Financial risk management and fair values of financial instruments (continued)

(d) Credit risk (continued)

Trade receivables (continued)

Movement in the loss allowance account in respect of trade receivables during the year is as follows:

	2023	2022
	RMB million	RMB million
Balance at 1 January	53	39
Amounts written off	-	(5)
Impairment losses reversed	(4)	(4)
Impairment losses recognised	15	23
Balance at 31 December	64	53

Other receivables

The Group measures loss allowance for other receivables equal to 12-month ECLs, unless when there has been a significant increase in credit risk since initial recognition, the Group recognises lifetime ECLs.

Set out below are the movements of loss allowances measured at 12-month and lifetime expected credit losses for the financial assets included in other receivables.

	2023					20	22	
	Stage 1	Stage 2	Stage 3		Stage 1	Stage 2	Stage 3	
		Lifetime ECLs	Lifetime ECLs			Lifetime ECLs	Lifetime ECLs	
	12-month	(not credit –	(credit –		12-month	(not credit –	(credit –	
	ECLs	impaired)	impaired)	Total	ECLs	impaired)	impaired)	Total
	RMB million	RMB million	RMB million	RMB million	RMB million	RMB million	RMB million	RMB million
As at 1 January	3	14	119	136	1	9	148	158
Accrual	-	-	-	-	2	5	-	7
Reversal	(2)	-	-	(2)		-	(29)	(29)
As at								
31 December	1	14	119	134	3	14	119	136

Derivative financial instruments

The Group entered into derivative financial instruments arrangements with counterparties such as banks. Such arrangements are settled in net. As the counterparties have favourable credit ratings, the Group does not expect there to be a risk of default.

(Expressed in Renminbi unless otherwise indicated)

4 Financial risk management and fair values of financial instruments (continued)

(e) Jet fuel price risk

The Group's results of operations may be significantly affected by fluctuations in fuel prices since the jet fuel expenses are a significant cost for the Group. The Group may hedge a portion of the future fuel requirements through various financial derivative instruments linked to certain fuel commodities to lock in fuel costs within a hedged price range. In 2023, the Group entered into certain crude oil forward contracts to mitigate jet fuel price risk. As at 31 December 2023, the fair value of such financial derivative instruments is RMB4 million (31 December 2022: Nil) (Note 27).

A reasonable possible increase/decrease of 10% (2022:10%) in jet fuel price, with volume of fuel consumed and all other variables held constant, would have increased/decreased the fuel costs by approximately RMB5,205 million (2022: RMB3,267 million). The sensitivity analysis indicates the instantaneous change in the Group's jet fuel costs that would arise assuming that the change in fuel price had occurred at the beginning of the financial year.

(f) Capital management

The Group's primary objectives in managing capital are to safeguard the Group's ability to continue as a going concern, and to generate sufficient profit to maintain growth and provide returns to its shareholders, by securing access to finance at a reasonable cost.

The Group manages the amount of capital in proportion to risk and manages its debt portfolio in conjunction with projected financing requirements. The Group monitors capital on the basis of the debt ratio, which is calculated as total liabilities divided by total assets. During 2023, the Group's strategy, which was unchanged from 2022, was to maintain a debt ratio at a range of levels to support the operations and development of the Group's business in the long run. In order to maintain or adjust the debt ratio, the Group may adjust the amount of dividends paid to shareholders, issue new shares, return capital to shareholders, raise new debt financing or sell assets to reduce debt.

Except for the compliance of certain financial covenants for maintaining the Group's banking facilities and borrowings, the Group is not subject to any externally imposed capital requirements.

(g) Fair value

(i) Financial instruments carried at fair value

FAIR VALUE HIERARCHY

The following table presents the carrying value of financial instruments measured at the end of the reporting period on a recurring basis, categorised into the three-level fair value hierarchy as defined in IFRS 13, *Fair value measurement*. The level into which a fair value measurement is classified is determined with reference to the observability and significance of the inputs used in the valuation technique as follows:

- Level 1 valuations: Fair value measured using only Level 1 inputs i.e. unadjusted quoted prices in active markets for identical assets or liabilities at the measurement date
- Level 2 valuations: Fair value measured using Level 2 inputs i.e. observable inputs which fail to meet Level 1, and not using significant unobservable inputs. Unobservable inputs are inputs for which market data are not available
- Level 3 valuations: Fair value measured using significant unobservable inputs

4 Financial risk management and fair values of financial instruments (continued)

(g) Fair value (continued)

(i) Financial instruments carried at fair value (continued)

FAIR VALUE HIERARCHY (continued)

Fair value at		Fair value measurements as at 31 December 2023 categorised into		
31 December				
			Level 3	
e RMB million	RMB million	RMB million	RMB million	
547	-	-	547	
26	26	-	-	
31	-	-	31	
3,065	-	3,065	-	
3,157	-	3,157	-	
4	-	4	-	
(907)	-	(907)	-	
	e 2023 RMB million 547 26 31 3,065 3,157 4	e 2023 Level 1 RMB million RMB million 547 - 26 26 31 - 3,065 - 3,157 - 4 -	e 2023 Level 1 Level 2 RMB million 7 547 26 26 - 31 3,065 - 3,065 3,157 - 3,157 4 - 4	

Fair value measurements as at

31 December 2022 categorised into

Recurring fair value measurement	Note	Fair value at 31 December 2022 RMB million	Level 1 RMB million	Level 2 RMB million	Level 3 RMB million
Financial assets/(liabilities):					
Other equity instrument investments:					
 Non-tradable listed shares 	26	659	-	-	659
Other non-current financial assets:					
 Listed shares 	26	21	21	-	-
 Non-listed shares 	26	28	-	-	28
Derivative financial assets:					
 Interest rate swaps 	27	29	_	29	-
Derivative financial liabilities:					
 Derivative component of 					
convertible bonds	27	(1,708)		(1,708)	

(Expressed in Renminbi unless otherwise indicated)

4 Financial risk management and fair values of financial instruments (continued)

(g) Fair value (continued)

(i) Financial instruments carried at fair value (continued)

FAIR VALUE HIERARCHY (continued)

During the years ended 31 December 2023 and 2022, there were no transfers among level 1, level 2 and level 3. The Group's policy is to recognise transfers between levels of fair value hierarchy as at the end of the reporting period in which they occur.

Valuation techniques and inputs used in Level 2 fair value measurements

Fair value of certificates of deposit is measured by the expected recoverable amounts that would receive assuming that these certificates of deposit had been sold at the end of the reporting period.

Fair value of interest rate swaps in derivative financial assets is measured by discounting the expected receivable or payable amounts under the assumption that these swaps had been terminated at the end of the reporting period. The discount rates used are the US Treasury bond yield curve as at the end of the reporting period.

Fair value of derivative component of convertible bonds is measured by using the Binomial Model. The major inputs used in the Binomial Model are:

	At 31 December 2023	At 31 December 2022
Conversion price	RMB6.17	RMB6.17
Stock price of A shares	RMB5.88	RMB7.65
Stock market volatility	31.39 %	33.29%
Risk-free interest rate	2.27%	2.46%

Information about Level 3 fair value measurements

	Valuation technique	Significant unobservable inputs	Range
Other equity instruments investments			
 Non-tradable listed shares (1)&(3) 	Market approach- valuation multiples	Discount for lack of marketability	32%
Other non-current financial assets			
– Non-listed shares (2)	Income approach- discounted cash flow	Expected profit growth rates during the projection period	8.95%-10.00%
		Perpetual growth rates	1.66%-2.72%
		Expected dividend payout rates during the projection period	27%-33%
		Perpetual dividend payout rates	80%
		Discount rates	8.65%-11.77%



4 Financial risk management and fair values of financial instruments (continued)

(g) Fair value (continued)

(i) Financial instruments carried at fair value (continued)

FAIR VALUE HIERARCHY (continued)

Information about Level 3 fair value measurements (continued)

- (1) The fair value of non-tradable listed shares are determined by market value adjusted for lack of marketability discount. The fair value measurement is negatively correlated to the discount for lack of marketability.
- (2) The fair value of these non-listed shares is determined by discounting projected cash flow series associated with respective investments. The valuation takes into account the expected profit growth rates and expected dividend payout rate of the investees. The discount rates used have been adjusted to reflect specific risks relating to respective investees. The fair value measurement is positively correlated to the expected profit growth rates during the projection period, perpetual growth rate, expected dividend payout rates during the projection period and perpetual dividend payout rate of respective investees, and negatively correlated to the discount rates.
- (3) Any gain or loss arising from the remeasurement of the Group's non-tradable equity securities held for strategic purposes are recognised in the fair value reserve (non-recycling) in other comprehensive income. Upon disposal of the equity securities, the amount accumulated in other comprehensive income is transferred directly to retained earnings.

(ii) Financial instruments not carried at fair value

All other financial instruments, including cash and cash equivalents, amounts due from/to related companies, trade and other receivables, other non-current financial assets (amortised cost), trade and other payables, borrowings and lease liabilities are carried at amounts not materially different from their fair values as at 31 December 2023 and 2022.

(Expressed in Renminbi unless otherwise indicated)

5 Operating revenue

The Group is principally engaged in the operation of civil aviation, including the provision of passenger, cargo, mail delivery, and other extended transportation services.

(i) Disaggregation of revenue

Disaggregation of revenue from contracts with customers by major service lines is as follows:

		2023	2022
N	ote	RMB million	RMB million
Revenue from contracts with customers within			
the scope of IFRS 15:			
Disaggregated by service lines			
- Traffic revenue			
– Passenger		136,170	60,017
– Cargo and mail		15,275	20,884
– Commission income		3,164	2,073
– Cargo handling income		820	1,123
- Hotel and tour operation income		750	497
- Ground services income		473	282
- Air catering service income		458	203
– General aviation income		-	431
– Others		2,456	1,351
		159,566	86,861
Revenue from other sources:			
– Rental income			
- Lease payments that are fixed or depend on an index			
or a rate		303	159
- Variable lease payments that do not depend on an index			
or a rate		60	39
15	9(e)	363	198
		159,929	87,059

Disaggregation of revenue from contracts with customers by geographic markets is disclosed in Notes 6(b).



5 Operating revenue (continued)

(ii) Revenue expected to be recognised in the future arising from contracts with customers in existence at the reporting date

As at 31 December 2023, the aggregated amount of the transaction price allocated to the remaining performance obligation, which is the unredeemed credits under the frequent flyer award programmes, amounted to RMB2,893 million (31 December 2022: RMB3,173 million) (Note 39). This amount represents revenue expected to be recognised in the future when the customers obtain control of the goods or services.

6 Segment reporting

(a) Business segments

The Group has two reportable operating segments "airline transportation operations" and "other segments", according to internal organisation structure, managerial needs and internal reporting system. "Airline transportation operations" comprises the Group's passenger and cargo and mail operations. "Other segments" includes cargo handling, hotel and tour operation, ground services, air catering services and other miscellaneous services.

For the purposes of assessing segment performance and allocating resources between segments, the Group's chief operating decision maker ("CODM") monitors the results, assets and liabilities attributable to each reportable segment based on financial results prepared under the People's Republic of China Accounting Standards for Business Enterprises ("PRC GAAP"). As such, the amount of each material reconciling item from the Group's reportable segment loss before taxation, assets and liabilities, which arises from different accounting policies, are set out in Note 6(c).

Inter-segment sales and transfers are transacted with reference to the selling prices used for sales made to third parties at the then prevailing market prices.

(Expressed in Renminbi unless otherwise indicated)

6 Segment reporting (continued)

(a) Business segments (continued)

Information regarding the Group's reportable segments as provided to the Group's CODM for the purposes of resource allocation and assessment of segment performance is set out below.

The segment results of the Group for the year ended 31 December 2023 are as follows:

	Airline				
	transportation	Other			
	operations	segments	Elimination	Unallocated*	Total
	RMB million	RMB million	RMB million	RMB million	RMB million
Revenue from external customers	157,542	2,387	-	-	159,929
Inter-segment sales	573	5,098	(5,671)	-	-
Reportable segment revenue	158,115	7,485	(5,671)	-	159,929
Reportable segment (loss)/profit before					·
taxation	(1,410)	613	(34)	(814)	(1,645)
Reportable segment (loss)/profit after					
taxation	(2,496)	474	(28)	(1,032)	(3,082)
Other segment information					
Income tax	1,086	139	(6)	218	1,437
Interest income	352	20	(11)	-	361
Interest expense	5,926	71	(69)	-	5,928
Depreciation and amortisation	26,947	233	-	-	27,180
Impairment losses	10	1	-	-	11
Credit losses	10	(1)	-	-	9
Share of associates and joint ventures'					
results	-	-	-	(1,698)	(1,698)
Changes in fair value of financial assets/					
liabilities	-	-	-	874	874
Non-current assets additions during					
the year#	27,981	745	(627)	-	28,099

6 Segment reporting (continued)

(a) Business segments (continued)

The segment results of the Group for the year ended 31 December 2022 are as follows:

	Airline				
	transportation	Other			
	operations	segments	Elimination	Unallocated*	Total
	RMB million	RMB million	RMB million	RMB million	RMB million
Revenue from external customers	85,935	1,124	_	-	87,059
Inter-segment sales	410	3,161	(3,571)	-	-
Reportable segment revenue	86,345	4,285	(3,571)		87,059
Reportable segment loss before					
taxation	(31,233)	(452)	(8)	167	(31,526)
Reportable segment loss after					
taxation	(33,339)	(549)	(8)	198	(33,698)
Other segment information					
Income tax	2,106	97	-	(31)	2,172
Interest income	549	20	(112)	-	457
Interest expense	6,096	41	(131)	-	6,006
Depreciation and amortisation	23,830	430	-	-	24,260
Impairment losses	582	-	-	-	582
Credit losses	(4)	1	-	-	(3)
Share of associates and joint ventures'					
results	-	-	-	291	291
Gain on disposal of subsidiaries and					
associates	-	-	-	257	257
Changes in fair value of financial assets/					
liabilities	-	-	-	(388)	(388)
Non-current assets additions during					
the year#	23,739	385	(312)		23,812

(Expressed in Renminbi unless otherwise indicated)

6 Segment reporting (continued)

(a) Business segments (continued)

The segment assets and liabilities of the Group as at 31 December 2023 and 31 December 2022 are as follows:

	Airline transportation operations RMB million	Other segments RMB million	Elimination RMB million	Unallocated* RMB million	Total RMB million
As at 31 December 2023 Reportable segment assets Reportable segment liabilities	291,170 255,347	7,654 4,090	(3,146) (3,115)	13,548 907	309,226 257,229
As at 31 December 2022 Reportable segment assets Reportable segment liabilities	301,356 254,087	5,677 3,089	(1,974) (1,997)	6,942 1,708	312,001 256,887

* Unallocated assets primarily include interests in associates and joint ventures, other equity instrument investments, other financial assets, other non-current financial assets (FVPL) and derivative financial assets. Unallocated liabilities primarily include derivative financial liabilities. Unallocated results primarily include the share of results of associates and joint ventures, the fair value movement of financial instruments recognised through profit or loss, dividend income from equity securities, and gain on disposal of subsidiaries and associates.

The additions of non-current assets do not include interests in associates and joint ventures, other equity instrument investments, other non-current financial assets (FVPL), long-term receivables (including amounts due from related companies), derivative financial assets and deferred tax assets.

(b) Geographical information

The Group's business segments operate in three main geographical areas, even though they are managed on a worldwide basis.

The Group's revenue by geographical segment are analysed based on the following criteria:

(1) Traffic revenue from services of both origin and destination within Chinese Mainland (excluding Hong Kong Special Administrative Region, Macau Special Administrative Region and Taiwan ("Hong Kong, Macau and Taiwan")), is classified as domestic revenue. Traffic revenue with origin and destination among Chinese Mainland, Hong Kong, Macau and Taiwan is classified as Hong Kong, Macau and Taiwan revenue; while that with origin from or destination to other overseas markets is classified as international revenue.



6 Segment reporting (continued)

(b) Geographical information (continued)

(2) Revenue from commission income, cargo handling, hotel and tour operation, ground services, air catering services and other miscellaneous services are classified on the basis of where the services are performed.

	2023 RMB million	2022 RMB million
Domestic International Hong Kong, Macau and Taiwan	122,933 35,223 1,773	57,256 29,249 554
	159,929	87,059

The major revenue earning assets of the Group are its aircraft fleet which is registered in Chinese Mainland and is deployed across its worldwide route network. Majority of the Group's other assets are located in Chinese Mainland. CODM considers that there is no suitable basis for allocating such assets and related liabilities to geographical locations. Accordingly, geographical segment assets and liabilities are not disclosed.

(c) Reconciliation of reportable segment loss before income tax, assets and liabilities to the consolidated figures as reported in the consolidated financial statements

	Note	2023 RMB million	2022 RMB million
Loss before income tax			
Reportable segment loss before taxation	6(a)	(1,645)	(31,526)
Capitalisation of exchange difference of specific loans	(i)	(3)	(25)
Government grants	(ii)	1	1
Reversal of impairment losses on property, plant and			
equipment	(i∨)	126	-
Consolidated loss before income tax		(1,521)	(31,550)

	Note	31 December 2023 RMB million	31 December 2022 RMB million
Assets			
Reportable segment assets	6(a)	309,226	312,001
Capitalisation of exchange difference of specific loans	(i)	11	14
Government grants	(ii)	(3)	(4)
Adjustments arising from business combinations under			
common control	(iii)	237	237
Reversal of impairment losses on property, plant and			
equipment	(i∨)	126	-
Others		(1)	(2)
Consolidated total assets		309,596	312,246

(Expressed in Renminbi unless otherwise indicated)

6 Segment reporting (continued)

(c) Reconciliation of reportable segment loss before income tax, assets and liabilities to the consolidated figures as reported in the consolidated financial statements (continued)

Liabilities

As at 31 December 2023 and 2022, the amount of reportable segment liabilities is the same as the amount of consolidated total liabilities.

Notes:

- (i) In accordance with the PRC GAAP, exchange difference arising on translation of specific loans and related interest denominated in a foreign currency is capitalised as part of the cost of qualifying assets. Under IFRS Accounting Standards, such exchange difference is recognised in income statement unless the exchange difference represents an adjustment to interest.
- (ii) In accordance with the PRC GAAP, assets related government grants (other than special funds) are deducted from the cost of the related assets. Special funds granted by the government and clearly defined in the approval documents as part of "capital reserve" are accounted for as increase in capital reserve. Under IFRS Accounting Standards, assets related government grants are deducted to the cost of the related assets. The difference is resulted from government grants received in previous years and recognised in capital reserve under PRC GAAP.
- (iii) In accordance with the PRC GAAP, the Company accounts for the business combination under common control by applying the pooling-of-interest method. Under the pooling-of-interest method, the difference between the historical carrying amount of the acquiree and the consideration paid is accounted for as an equity transaction. Business combinations under common control are accounted for as if the acquisition had occurred at the beginning of the earliest comparative year presented or, if later, at the date that common control was established; for this purpose, relevant comparative figures are restated under PRC GAAP. Under IFRS Accounting Standards, the Company adopts the purchase accounting method for acquisition of business under common control.
- (iv) In accordance with the PRC GAAP, impairment loss of non-current assets cannot be reversed. Under IFRS Accounting Standards, an impairment loss is reversed if there is indication that an impairment loss recognised in prior periods for an asset other than goodwill may no longer exist or may have decreased.



7 Flight operation expenses

	2023 RMB million	2022 RMB million
Jet fuel costs	52,050	32,669
Flight personnel payroll and welfare	12,428	10,602
Air catering expenses	2,563	1,332
Civil Aviation Development Fund	1,305	704
Aircraft operating lease charges	1,110	791
Training expenses	885	898
Others	6,458	4,245
	76,799	51,241

8 Maintenance expenses

	2023	2022
	RMB million	RMB million
Aviation repair and maintenance charges	9,424	6,729
Staff payroll and welfare	3,581	3,162
Maintenance materials	1,385	1,333
	14,390	11,224

9 Aircraft and transportation service expenses

	2023 RMB million	2022 RMB million
Landing and navigation fees Ground service and other charges	16,381 10,106	8,473 9,033
	26,487	17,506

10 Promotion and selling expenses

	2023	2022
	RMB million	RMB million
Ticket office expenses	2,907	2,589
Sales commissions	1,406	442
Computer reservation services	810	289
Advertising and promotion	120	80
Others	1,106	955
	6,349	4,355

(Expressed in Renminbi unless otherwise indicated)

11 General and administrative expenses

	2023 RMB million	2022 RMB million
General corporate expenses	3,594	3,255
Auditors' remuneration	16	15
– Audit services	15	14
– Non-audit services	1	1
Credit losses	9	(3)
Other taxes and levies	531	244
	4,150	3,511

12 Depreciation and amortisation

	2023	2022
	RMB million	RMB million
Depreciation of property, plant and equipment	10,124	8,659
Depreciation of right-of-use assets	16,506	15,067
Other amortisation	535	540
	27,165	24,266

13 Staff costs


	2023 RMB million	2022 RMB million
Salaries, wages and welfare	26,197	23,269
Defined contribution retirement scheme	3,210	2,798
Termination benefits	45	107
	29,452	26,174

Staff costs relating to flight operations and maintenance are also included in the respective total amounts disclosed separately in Note 7 to Note 8 above.

Five highest paid individuals

None of the directors (2022: none), whose emoluments are reflected in Note 58, is among the five highest paid individuals in the Group for 2023. The aggregate emoluments in respect of the five (2022: five) individuals during the year are as follows:

	2023 RMB '000	2022 RMB '000
Salaries, wages and welfare Retirement scheme contributions	11,798 821	9,918 749
	12,619	10,667



13 Staff costs (continued)

Five highest paid individuals (continued)

The emoluments of the five (2022: five) individuals with the highest emoluments are within the following bands:

	2023	2022
	Number of	Number of
	individuals	individuals
HK\$2,500,001 to HK\$3,000,000	3	2
HK\$2,000,001 to HK\$2,500,000	2	3

14 Other net income

	2023 RMB million	2022 RMB million
Government grants (Note)	3,785	4,688
Gains on disposal of property, plant and equipment, right-of-use assets and assets held for sale		
 Aircraft and spare engines 	220	275
 Other property, plant and equipment and right-of-use assets 	140	25
Others	535	673
	4,680	5,661

Note: Government grants mainly include subsidies granted by various local governments to encourage the Group to operate certain routes to cities where these governments are located.

There are no unfulfilled conditions and other contingencies related to subsidies that have been recognised during the year ended 31 December 2023.

15 Interest expense

	2023 RMB million	2022 RMB million
Interest on borrowings Interest relating to lease liabilities (Note 21)	3,000 3,600	2,797 3,899
Total interest expense on financial liabilities not at fair value through profit or loss Less: interest expense capitalised (Note)	6,600 (672)	6,696 (690)
	5,928	6,006

Note: The weighted average interest rate used for interest capitalisation was 2.56% per annum in 2023 (2022: 2.54%).

(Expressed in Renminbi unless otherwise indicated)

16 Income tax

(a) Income tax expense in the consolidated income statement


	2023 RMB million	2022 RMB million
Current tax		
– Provision for the year	1,203	1,854
 – Under/(over)-provision in prior year 	14	(2)
	1,217	1,852
Deferred tax (Note 29)		
Origination and reversal of temporary differences	219	314
Income tax expense	1,436	2,166

In respect of a majority of the Group's airlines operation outside Chinese Mainland, the Group has either obtained exemptions from overseas taxation pursuant to the bilateral aviation agreements between the overseas governments and Chinese government, or has sustained tax losses in those overseas jurisdictions. Accordingly, no provision for overseas income tax has been accrued for overseas airlines operation in the current and prior years.

For the year of 2023, the Company and its branches and subsidiaries in Chinese Mainland are subject to income tax rates ranging from 15% to 25% (2022: 15% to 25%), and certain subsidiaries of the Company in Hong Kong are subject to income tax at 16.5% (2022: 16.5%).

(b) Reconciliation between actual income tax expense and calculated tax based on accounting loss at applicable income tax rates

	2023 RMB million	2022 RMB million
Loss before income tax	(1,521)	(31,550)
Notional tax on loss before taxation, calculated at the rates applicable to loss in the tax jurisdictions concerned (Note 16(a))	(362)	(7,678)
Adjustments for tax effect of:		
Non-deductible expenses	109	90
Share of results of associates and joint ventures and		
other non-taxable income	427	(76)
Unused tax losses and deductible temporary differences for which no		
deferred tax assets were recognised	1,345	6,956
Reversal of tax losses recognised as deferred tax assets in prior years	33	2,916
Utilisation of unused tax losses and deductible temporary differences for		
which no deferred tax assets were recognised in prior years	(96)	(1)
Under/(over)-provision in prior year	14	(2)
Super deduction of research and development expenses	(34)	(39)
Income tax expense	1,436	2,166



17 Other comprehensive income

	2023 RMB million	2022 RMB million
Equity investments measured at FVOCI:		
Changes in fair value recognised during the year	(112)	142
Net deferred tax credited/(debited) to other comprehensive income	28	(35)
	(84)	107
Differences resulting from the translation of foreign currency		
financial statements	1	1
Other comprehensive income for the year	(83)	108

18 Loss per share

The calculation of basic loss per share for the year ended 31 December 2023 is based on the loss attributable to equity shareholders of the Company of RMB4,140 million (2022: RMB32,699 million) and the weighted average of 18,120,900,578 shares in issue during the year (2022: 17,205,242,710 shares).

	2023 million	2022 million
Issued ordinary shares at 1 January	18,121	16,948
Effect of issuance of shares	-	257
Weighted average number of ordinary shares at 31 December	18,121	17,205

The amount of diluted loss per share is the same as basic loss per share as the effect of convertible bonds is anti-dilutive for the year ended 31 December 2023 and for the year ended 31 December 2022.

(Expressed in Renminbi unless otherwise indicated)

19 Property, plant and equipment, net

	Investment properties RMB million	Buildings RMB million	Aircraft RMB million	Other flight equipment including rotables RMB million	Machinery, equipment and vehicles RMB million	Total RMB million
Cost:						
At 1 January 2022	541	23,505	116,090	25,353	10,534	176,023
Additions	-	30	2,356	554	430	3,370
Transferred from construction in progress						
(Note 20)	-	788	4,360	65	141	5,354
Transferred from other assets (Note 30)	-	1,012	88	-	-	1,100
Reclassification on change of holding intention						
 transferred to other property, plant and 						
equipment	(122)	122	-	-	-	-
- transferred from other property, plant and		(
equipment	146	(146)	-	-	-	-
Transferred from right-of-use assets on						
exercise of purchase option (Note 21)	-	-	7,032	246	-	7,278
Transferred from right-of-use assets to	10					10
investment properties (Note 21)	19	-	-	-	-	19
Transferred to assets held for sale	-	-	(2,861)	-	-	(2,861)
Disposals	(7)	(GE)	(10 550)	(100)	(001)	(11.007)
– disposals – disposal of subsidiaries	(7)	(65) (62)	(10,558)	(186) (2,114)	(221) (39)	(11,037) (2,215)
At 31 December 2022	577		110 507			·
		25,184	116,507	23,918	10,845	177,031
At 1 January 2023	577	25,184	116,507	23,918	10,845	177,031
Additions	-	12	2,601	1,064	681	4,358
Transferred from construction in progress		610	0.005	670	100	4.016
(Note 20)	-	618	2,625	673	100	4,016
Reclassification on change of holding intention						
- transferred to other property, plant and	(28)	28	_	_	_	_
equipment - transferred from other property, plant and	(20)	20	_	_	_	_
equipment	342	(342)	_	_	_	_
Transferred from right-of-use assets on exercise		(012)				
of purchase option (Note 21)	_	_	12,943	_	_	12,943
Transferred from investment properties to			,			,
right-of-use assets (Note 21)	(12)	-	-	-	-	(12)
Transferred from right-of-use assets to						
investment properties (Note 21)	21	-	-	-	-	21
Transferred to assets held for sale (a)	-	-	(1,125)	(55)	-	(1,180)
Disposals						
– disposals (c)	-	(412)	(4,973)	(860)	(358)	(6,603)
		(00)				(00)
 liquidation of subsidiaries 		(23)		-		(23)

19 Property, plant and equipment, net (continued)

	Investment properties RMB million	Buildings RMB million	Aircraft RMB million	Other flight equipment including rotables RMB million	Machinery, equipment and vehicles RMB million	Total RMB million
Accumulated depreciation and						
impairment losses:			=			
At 1 January 2022	236	6,108	56,900	15,250	6,343	84,837
Depreciation charge for the year	19	758	5,601	1,215	1,066	8,659
Reclassification on change of holding intention						
- transferred to other property, plant and	(00)	00				
equipment	(38)	38	-	-	-	-
 transferred from other property, plant and equipment 	25	(25)				
Transferred from right-of-use assets on	20	(20)	_	_	-	-
exercise of purchase option (Note 21)			3,680	58		3,738
Transferred from right-of-use assets to	-	-	3,000	50	-	5,750
investment properties (Note 21)	1	_	_	_	_	1
Transferred to assets held for sale	-		(2,178)			(2,178)
Disposals	_	_	(2,170)	_	_	(2,170)
- disposals	(7)	(29)	(7,239)	(137)	(185)	(7,597)
– disposal of subsidiaries	(1)	(39)	(1,200)	(1,279)	(100)	(1,347)
Provision for impairment losses	_	(00)	348	68	(20)	416
Impairment losses transferred from right-of-use			010	00		110
assets (Note 21)	_	_	429	_	_	429
Impairment losses written off on disposals	_	_	(444)	_	_	(444)
At 31 December 2022	236	6,811	57,097	15,175	7,195	86,514
	236	6,811	57,097	15,175	7,195	86,514
At 1 January 2023 Depreciation charge for the year Reclassification on change of holding intention – transferred to other property, plant and	24	752	6,913	1,368	1,067	10,124
equipment	(19)	19	-	-	-	-
 transferred from other property, plant and equipment 	134	(134)	-	-	-	-
Transferred from right-of-use assets on exercise of purchase option (Note 21)	-	-	6,114	-	-	6,114
Transferred from investment properties to right-of-use assets (Note 21)	(3)	_	_	_	_	(3)
Transferred from right-of-use assets to						(-)
investment properties (Note 21)	1	-	-	-	-	1
Transferred to assets held for sale (a)		-	(430)	(15)	-	(445)
Disposals						
– disposals (c)	-	(49)	(3,660)	(557)	(309)	(4,575)
 liquidation of subsidiaries 	-	(21)	-	-	-	(21)
Provision for impairment losses	3	-	-	-	-	3
Impairment losses transferred from right-of-use						
assets (Note 21)	-	-	940	-	-	940
Reversal of impairment losses (a)		-	(126)	-	-	(126)
Impairment losses transferred to assets held			100.00			
for sale (a)	-	-	(502)	(35)	-	(537)
Impairment losses written off on disposals			(000)			4.04.0
– disposals (c)		-	(929)	(82)	-	(1,011)
 liquidation of subsidiaries 					(2)	(2)
At 31 December 2023	376	7,378	65,417	15,854	7,951	96,976
Net book value:						·
At 31 December 2023	524	17,687	63,161	8,886	3,317	93,575
At 31 December 2022	341	18,373	59,410	8,743	3,650	90,517

(Expressed in Renminbi unless otherwise indicated)

19 Property, plant and equipment, net (continued)

- (a) For the year ended 31 December 2023, impairment losses of RMB126 million in relation to certain aircraft and related equipment were reversed as the assets' values have increased significantly during the year. The estimated recoverable amounts of above assets were based on the fair value less cost to sell, which was determined by reference to observable market prices. As at 31 December 2023, the carrying amount of the above assets were RMB198 million, and the amounts were classified as held for sale as the carrying amount will be recovered principally through a sale transaction rather than through continuing use.
- (b) As at 31 December 2023, no property, plant and equipment of the Group were mortgaged for bank borrowings (31 December 2022: nil).
- (c) During the year, the Group disposed certain aircraft and related equipment directly, against which cost, accumulated depreciation and impairment losses of the aircraft had been reduced with an aggregate amount of RMB3,290 million, RMB1,787 million and RMB1,006 million respectively (2022: RMB8,662 million, RMB5,620 million and RMB444 million respectively).

In previous year, the Group derecognised certain aircraft under finance lease agreements as a lessor, against which cost and accumulated depreciation of the aircraft, and a long-term receivable was recognised accordingly. As at 31 December 2023, the balance of long-term receivable was RMB739 million (including the balance due within one year) (31 December 2022: RMB896 million) (Note 26).

- (d) As at 31 December 2023 and up to the date of approval of these financial statements, the Group is in the process of applying for the property title certificates in respect of the certain properties located in Chinese Mainland, in which the Group has interests and for which such certificates have not been granted. As at 31 December 2023, carrying value of such properties of the Group amounted to RMB10,709 million (31 December 2022: RMB11,085 million). The Directors of the Company are of the opinion that the use of and the conduct of operating activities at the properties referred to above are not affected by the fact that the Group has not yet obtained the relevant property title certificates.
- (e) The Group leased out investment properties and facilities under operating leases. The leases typically run for an initial period of one to twenty years, with an option to renew the leases after that date at which time all contract terms are renegotiated. In this connection, rental income totalling RMB363 million (2022: RMB198 million) was recognised by the Group during the year in respect of the leases. Directors estimated the fair value of these investment properties approximate the carrying amount.

The properties are reclassified between investment properties and other property, plant and equipment, upon the intention of commencement or cessation of lease.

The Group's total future minimum lease income under non-cancellable operating leases are as follows:

	2023 RMB million	2022 RMB million
Within 1 year	39	32
After 1 year but within 5 years	126	89
After 5 years	124	33
	289	154

20 Construction in progress

	Advance payment for aircraft and flight equipment RMB million	Others RMB million	Total RMB million
At 1 January 2022 Additions	30,122 11,918	1,725 957	31,847 12,875
Transferred to property, plant and equipment (Note 19) Transferred to right-of-use assets (Note 21) Transferred to others (Note 30)	(4,425) (5,777)	(929) _ (291)	(5,354) (5,777) (291)
At 31 December 2022	31,838	1,462	33,300
At 1 January 2023 Additions Transferred to property, plant and equipment	31,838 10,392	1,462 1,618	33,300 12,010
(Note 19) Transferred to right-of-use assets (Note 21) Transferred to others (Note 30)	(3,298) (6,662) –	(718) (118) (337)	(4,016) (6,780) (337)
At 31 December 2023	32,270	1,907	34,177

21 Right-of-use assets

	Aircraft and engines RMB million	Land use rights RMB million	Buildings RMB million	Others RMB million	Total RMB million
Cost:					
At 1 January 2022	214,194	6,810	3,285	1,134	225,423
Additions	5,500	12	579	11	6,102
Transferred from construction in progress					
(Note 20)	5,706	-	-	71	5,777
Transferred to investment properties					
(Note 19)	-	(19)	-	-	(19)
Transferred to property, plant and equipment	(=			(2.4.2)	
on exercise of purchase option (Note 19)	(7,032)	-	-	(246)	(7,278)
Disposals	(1.007)	(50)	(500)		(0,007)
- disposals	(1,607)	(53)	(582)	(145)	(2,387)
- disposal of subsidiaries		(47)	(13)	(64)	(124)
At 31 December 2022	216,761	6,703	3,269	761	227,494
At 1 January 2023	216,761	6,703	3,269	761	227,494
Additions	9,597	106	1,528	101	11,332
Transferred from construction in progress					
(Note 20)	6,575	118	-	87	6,780
Transferred from investment properties					
(Note 19)	-	12	-	-	12
Transferred to investment properties		(04)			(04)
(Note 19)	-	(21)	-	-	(21)
Transferred to property, plant and equipment	(12,943)				(12,943)
on exercise of purchase option (Note 19) Disposals	(12,943)	(18)	(1,634)	(233)	(12,943)
At 31 December 2023	216,090	6,900	3,163	716	226,869

(Expressed in Renminbi unless otherwise indicated)

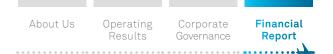
21 Right-of-use assets (continued)

	Aircraft and engines RMB million	Land use rights RMB million	Buildings RMB million	Others RMB million	Total RMB million
Accumulated amortisation and					
impairment losses:					
At 1 January 2022	84,080	1,087	1,543	274	86,984
Amortisation charge for the year	13,767	173	937	190	15,067
Transferred to property, plant and equipment					
on exercise of purchase option (Note 19)	(3,680)	-	-	(58)	(3,738)
Transferred to investment properties					
(Note 19)	-	(1)	-	-	(1)
Disposals					
– disposals	(1,594)	(25)	(563)	(145)	(2,327)
 disposal of subsidiaries 	-	(12)	(6)	(31)	(49)
Impairment losses transferred to					
property, plant and equipment (Note 19)	(429)	-	-	-	(429)
Provision for impairment losses	33				33
At 31 December 2022	92,177	1,222	1,911	230	95,540
At 1 January 2023	92,177	1,222	1,911	230	95,540
Amortisation charge for the year	15,321	166	883	136	16,506
Transferred to property, plant and equipment					
on exercise of purchase option (Note 19)	(6,114)	-	-	-	(6,114)
Transferred from investment properties					
(Note 19)	-	3	-	-	3
Transferred to investment properties					
(Note 19)	-	(1)	-	-	(1)
Disposals	(3,900)	(11)	(1,615)	(233)	(5,759)
Impairment losses transferred to					
property, plant and equipment (Note 19)	(940)	-	-	-	(940)
At 31 December 2023	96,544	1,379	1,179	133	99,235
Net book value:					
At 31 December 2023	119,546	5,521	1,984	583	127,634
At 31 December 2022	124,584	5,481	1,358	531	131,954

The Group was formally granted the rights to use certain parcels of land by the relevant PRC authorities for periods of 30 to 70 years, which expire before 2073.

As at 31 December 2023 and up to the date of approval of these financial statements, the Group is in the process of applying for land use right certificates in respect of certain parcels of land used by the Group. As at 31 December 2023, carrying value of such land use rights of the Group amounted to RMB2,882 million (31 December 2022: RMB2,903 million). The Directors of the Company are of the opinion that the use of and the conduct of operating activities at the land referred to above are not affected by the fact that the Group has not yet obtained the relevant land use right certificates.

As at 31 December 2023, no land use right of the Group was mortgaged for bank borrowings (31 December 2022: nil).



21 Right-of-use assets (continued)

In addition to the amortisation charged, the analysis of expense items in relation to leases recognised in profit or loss is as follows:

	2023	2022
	RMB million	RMB million
Interest on lease liabilities (Note 15)	3,600	3,899
Expense relating to short-term leases	1,566	1,067
Expense relating to leases of variable lease payments not included		
in the measurement of lease liabilities	69	88

During the year, additions to right-of-use assets were primarily related to the capitalised lease payments payable under new tenancy agreements and newly acquired leasehold aircraft.

Details of total cash outflow for leases and the maturity analysis of lease liabilities are set out in Note 34(d) and Note 37 respectively.

The Group applied the practical expedient in paragraph 46A of IFRS 16 to all leases except for aircraft and engine leases with eligible rent concessions received by the Group in 2022. There is no rent concession received for the year ended 31 December 2023 (31 December 2022: nil).

22 Goodwill

	2023	2022
	RMB million	RMB million
Cost and carrying amount:	237	237

Impairment tests for cash-generating units containing goodwill

	2023 RMB million	2022 RMB million
Southern Airlines Group Import and Export Trading Company ("SAIETC")	182	182
Xiamen Airlines Culture and Media Co., Ltd.	55	55
Total	237	237

The recoverable amount of the CGU is determined based on value-in-use calculation. The calculation uses cash flow projections based on financial budgets approved by management covering a five-year period. Cash flows beyond the five-year period are extrapolated using an estimated weighted average growth rate which does not exceed the long-term average growth rates for the business in which the CGU operates.

The cash flows of the above entities are discounted using pre-tax discount rates ranging from 10% to 13% (2022: 10.5% to 13.5%).

(Expressed in Renminbi unless otherwise indicated)

23 Subsidiaries

All the subsidiaries of the Company are unlisted. The following list contains only the particulars of subsidiaries which principally affect the results, assets or liabilities of the Group.

Name of company	Place of establishment/ operation	Registered capital	Proportion of ownership interest held by the Company	Principal activity
Xiamen Airlines Company Limited ("Xiamen Airlines") (i)	Chinese Mainland	RMB14,000,000,000	55%	Airline transportation
China Southern Airlines Henan Airlines Company Limited (i)	Chinese Mainland	RMB6,000,000,000	60%	Airline transportation
Chongqing Airlines Company Limited (i)	Chinese Mainland	RMB1,200,000,000	60%	Airline transportation
Shantou Airlines Company Limited (i)	Chinese Mainland	RMB280,000,000	60%	Airline transportation
Zhuhai Airlines Company Limited (i)	Chinese Mainland	RMB250,000,000	60%	Airline transportation
Guizhou Airlines Company Limited (i)	Chinese Mainland	RMB1,281,000,000	60%	Airline transportation
China Southern Air Logistics Co., Ltd. ("CSA Logistics") (i)	Chinese Mainland	RMB1,818,181,820	55%	Logistics operations
Guangzhou Nanland Air Catering Company Limited (ii)	Chinese Mainland	RMB240,000,000	70.50%	Air catering
Beijing Southern Airlines Ground Services Company Limited (i)	Chinese Mainland	RMB881,350,100	100%	Airport ground services



23 Subsidiaries (continued)

Name of company	Place of establishment/ operation	Registered capital	Proportion of ownership interest held by the Company	Principal activity
SAIETC (i)	Chinese Mainland	RMB30,000,000	100%	Import and export agent services
Zhuhai Xiang Yi Aviation Technology Company Limited (i)	Chinese Mainland	RMB469,848,400	100%	Flight simulation services
China Southern Airlines Xiongan Airlines Company Limited (i)	Chinese Mainland	RMB10,000,000,000	100%	Airline transportation
Shenyang Northern Aircraft Maintenance Co., Ltd. (i)	Chinese Mainland	RMB31,520,545	100%	Aircraft repair and maintenance services
Guangdong Southern Airline Pearl Aviation Services Company Limited (i)	Chinese Mainland	RMB5,000,000	100%	Hotel management services
Southern Airlines Nansha Finance Leasing (Guangzhou) Co., Ltd. (i)	Chinese Mainland	RMB2,000,000,000	100%	Leasing services

(i) These subsidiaries are PRC limited liability companies.

(ii) This subsidiary is a sino-foreign equity joint venture company established in Chinese Mainland.

(iii) Nan Lung International Freight Limited ("Nan Lung Freight")

The Company previously held 51% of equity interests in Nan Lung Freight. In July 2023, the Company disposed its equity interests in Nan Lung Freight to its subsidiary, CSA Logistics, and at the same time, CSA Logistics acquired 49% of equity interests in Nan Lung Freight from a third party. Since then, Nan Lung Freight became a wholly owned subsidiary of CSA Logistics.

The above transactions had the following effect on the Group's non-controlling interests and total equity attributable to equity shareholders of the Company:

	RMB million
Cash consideration paid	30
Less: Portion of net assets of Nan Lung Freight acquired	11
Other reserves in equity	19

(Expressed in Renminbi unless otherwise indicated)

23 Subsidiaries (continued)

(iv) Material non-controlling interests

As at 31 December 2023, the balance of total non-controlling interests is RMB15,296 million (31 December 2022: RMB14,084 million), of which RMB9,335 million (31 December 2022: RMB8,100 million) is for Xiamen Airlines and RMB6,260 million (31 December 2022: RMB6,058 million) is for CSA Logistics. The rest of non-controlling interests are not individually material.

- Set out below are the summarised financial information for Xiamen Airlines.

	2023	2022
	RMB million	RMB million
Non-controlling interests percentage	45%	45%
Current assets	3,661	4,016
Non-current assets	52,691	47,173
Current liabilities	(18,220)	(18,235)
Non-current liabilities	(17,903)	(15,442)
Net assets	20,229	17,512
Carrying amount of non-controlling interests	9,335	8,100
Revenue	33,562	20,079
Profit/(loss) for the year	603	(2,122)
Total comprehensive income	520	(2,018)
Profit/(loss) allocated to non-controlling interests	286	(1,049)
Net cash generated from operating activities	9,813	3,423
Net cash used in investing activities	(5,365)	(1,999)
Net cash used in financing activities	(4,618)	(1,489)



23 Subsidiaries (continued)

(iv) Material non-controlling interests (continued)

- Set out below are the summarised financial information for CSA Logistics.

	2023	2022
	RMB million	RMB million
Non-controlling interests percentage	45%	45%
	5.005	
Current assets	5,865	10,330
Non-current assets	11,527	6,543
Current liabilities	(3,652)	(3,535)
Non-current liabilities	(52)	(50)
Net assets	13,688	13,288
Carrying amount of non-controlling interests	6,260	6,058
Carrying arround of non-controlling interests	0,200	0,000
Revenue	16,605	21,538
	2,429	4,654
Profit for the year		,
Total comprehensive income	2,429	4,654
	1 100	0.110
Profit allocated to non-controlling interests	1,102	2,113
Dividend paid to non-controlling interests	909	881
Net cash generated from operating activities	3,620	4,069
Net cash (used in)/generated from investing activities	(6,168)	1,659
Net cash used in financing activities	(2,117)	(3,306)

(Expressed in Renminbi unless otherwise indicated)

24 Interests in associates

	2023 RMB million	2022 RMB million
Share of net assets	2,714	2,588

All the Group's associates are unlisted without quoted market price. The particulars of the Group's principal associates as at 31 December 2023 are as follows:

				of ownership st held by			
	Place of establishment/ operation	Group's effective interest	The Company	Subsidiaries	Proportion of voting rights held by the Group	Principal activity	
Southern Airlines Group Finance Co., Ltd. ("Finance Company")	Chinese Mainland	48.59%	41.81%	6.78%	48.59%	Provision of financial services	
Sichuan Airlines Co., Ltd. ("Sichuan Airlines")	Chinese Mainland	39%	39%	-	39%	Airline transportation	
Southern Airlines Culture and Media Co., Ltd. ("SACM")	Chinese Mainland	40%	40%	-	40%	Advertising services	
Beijing Xingming Lake Jinyan Hotel Co., Ltd.	Chinese Mainland	49%	-	49%	49%	Catering and accommodation services	
Xiamen Aviation Industry Company Limited	Chinese Mainland	10%	-	10%	11.11%	Aircraft repair and maintenance services	
Hong Kong Business Aviation Centre Limited	Hong Kong	20%	20%	-	20%	Airport services	
Shangzhou Aviation Logistics Co., Ltd.	Chinese Mainland	37.90%	-	37.90%	37.90%	Logistics operations	
Beijing Airport Inflight Kitchen Co., Ltd.	Chinese Mainland	30%	30%	-	30%	Air catering services	
Xinjiang Civil Aviation Property Management Limited	Chinese Mainland	42.80%	42.80%	-	42.80%	Property management	
Civil Aviation Cares of Xiamen Co., Ltd.	Chinese Mainland	28.5%	-	28.5%	33.33%	Software and information technology services	

There is no associate that is individually material to the Group.



24 Interests in associates (continued)

The Group has interests in a number of individually immaterial associates that are accounted for using the equity method. The aggregate financial information of these associates is summarised as following:

	2023 RMB million	2022 RMB million
Aggregate carrying amount of individually immaterial associates	2,714	2,588
Aggregate amounts of the Group's share of:		
Loss from continuing operations and total comprehensive income (Note)	(2,244)	(13)

Note: In 2023, each shareholder of Sichuan Airlines agreed for a capital contribution to Sichuan Airlines on a pro rata basis to their existing shareholdings in Sichuan Airlines, after which, the shareholding of each shareholder will remain unchanged. In 2023, the Group made a capital contribution of RMB2,340 million to Sichuan Airlines. Given the fact that the carrying amount of the Group's interest in Sichuan Airlines was reduced to zero in previous year and there was share of losses not recognised, the Group recognised investment losses of RMB2,340 million which was lower than the accumulated unrecognised losses.

25 Interests in joint ventures

	2023 RMB million	2022 RMB million
Share of net assets	4,005	3,618

All the Group's joint ventures are unlisted without quoted market price. The particulars of the Group's principal joint ventures as at 31 December 2023 are as follows:

			•	n of ownership est held by		
	Place of establishment/ operation	Group's effective interest	The Company	Subsidiaries	Proportion of voting rights held by the Group	Principal activity
Guangzhou Aircraft Maintenance Engineering Co., Ltd. ("GAMECO")	Chinese Mainland	50%	50%	-	50%	Aircraft repair and maintenance services
MTU Maintenance Zhuhai Co., Ltd. ("MTU")	Chinese Mainland	50%	50%	-	50%	Engines repair and maintenance services

There is no joint venture that is individually material to the Group.

(Expressed in Renminbi unless otherwise indicated)

25 Interests in joint ventures (continued)

The Group has interests in a number of individually immaterial joint ventures that are accounted for using the equity method. The aggregate financial information of these joint ventures is summarised as follows:

	2023 RMB million	2022 RMB million
Aggregate carrying amount of individually immaterial joint ventures Aggregate amounts of the Group's share of:	4,005	3,618
Profit from continuing operations and total comprehensive income	546	304

26 Financial assets

Note	2023 RMB million	2022 RMB million
(i)		
()	547	659
	547	659
(i)		
	26	21
	31	28
(iii)	3,065	-
(ii)		
	297	387
	3,419	436
(iii)	3,157	
	3,157	
	(i) (i) (iii) (ii)	Note RMB million (i) 547 547 547 (i) 26 (ii) 26 (iii) 3,065 (iii) 297 (iii) 3,157

Notes:

- (i) Dividend income generated from the investments amounted to RMB5 million for the year of 2023 in total (2022: RMB7 million).
- (ii) In previous year, the Group derecognised certain aircraft under finance lease agreements as a lessor and recognised long-term receivables. As at 31 December 2023, long-term receivables (including the portion due within one year) was RMB739 million (31 December 2022: RMB896 million), among which RMB354 million was recorded in the amounts due from related companies (31 December 2022: RMB404 million) (Note 42(a)).
- (iii) As at 31 December 2023, the fair value of the negotiable certificates of deposit was RMB6,222 million. The Group expected to sell the certificates of deposit rather than held-to-maturity, and based on the Group's working capital forecast, RMB3,157 million was expected to be sold within one year and was then recorded in other financial assets (FVPL), while RMB3,065 million was expected to be sold over one year and was then recorded in other non-current financial assets (FVPL).

27 Derivative financial assets/(liabilities)

	Note	2023 RMB million	2022 RMB million
Derivative financial assets:			
Jet fuel forward contracts			
– Current	4(e)	4	-
Interest rate swaps	(i)		
– Non-current		-	27
– Current		-	2
Derivative financial liabilities:			
Derivative component of convertible bonds			
– Current	(ii)	(907)	(1,708)

Notes:

- (i) In 2015, the Group entered into interest rate swaps to mitigate its cash flow interest rate risk. The interest rate swaps allow the Group to pay at fixed rate from 1.64% to 1.72% per annum to receive LIBOR. As at 31 December 2023, all interest rate swaps had been settled prior to the due dates.
- (ii) In October 2020, the Group issued a total of 160,000,000 A share convertible bonds with par value of RMB100 each at par. The convertible bonds have a term of six years from the date of the issuance and the convertible bonds bear interest at the annual rate of 0.2% in the first year, 0.4% in the second year, 0.6% in the third year, 0.8% in the fourth year, 1.5% in the fifth year and 2.0% in the sixth year. Interest is paid once a year. Conversion rights are exercisable from 21 April 2021 to 14 October 2026 at an initial conversion price of RMB6.24 per share, subject to clauses of adjustment and downward revision of conversion price, redemption and sell-back. Convertible bonds, which conversion rights have not been exercised in five transaction days after maturity, will be redeemed at 106.5% of par value (including the interest for the sixth year).

Any excess of proceeds over the fair value amount initially recognised as the derivative component is recognised as the host liability component. Transaction costs related to the issuance of the convertible bonds are allocated to the host liability and are recognised initially as part of the liability. The derivative component is subsequently remeasured at fair value while the host liability component is subsequently carried at amortised cost using the effective interest method.

For the year ended 31 December 2023, 870 convertible bonds were converted to A shares at the conversion price of RMB6.17 per share (for the year ended 31 December 2022, 1,920 convertible bonds were converted to A shares at the conversion price from RMB6.17 to RMB6.24 per share). As at 31 December 2023, the carrying amount of liability component of the remaining 58,963,140 A share convertible bonds was RMB5,510 million (31 December 2022: 58,964,010 A share convertible bonds with a carrying amount of RMB5,250 million) (Note 36(a)), and the fair value of the derivative component of the remaining 58,963,140 A share convertible bonds was RMB907 million (31 December 2022: 58,964,010 A share convertible bonds was RMB907 million (31 December 2022: 58,964,010 A share convertible bonds was RMB907 million (31 December 2022: 58,964,010 A share convertible bonds was RMB907 million (31 December 2022: 58,964,010 A share convertible bonds was RMB907 million (31 December 2022: 58,964,010 A share convertible bonds was RMB907 million (31 December 2022: 58,964,010 A share convertible bonds was RMB907 million (31 December 2022: 58,964,010 A share convertible bonds was RMB907 million (31 December 2022: 58,964,010 A share convertible bonds was RMB907 million (31 December 2022: 58,964,010 A share convertible bonds with fair value of RMB1,708 million). For the year ended 31 December 2023, the gain on the changes in fair value of the derivative component amounted to RMB801 million was recognised (31 December 2022: loss on the changes in fair value amounted to RMB486 million) (Note 28).

(Expressed in Renminbi unless otherwise indicated)

28 Changes in fair value of financial assets/liabilities

	2023 RMB million	2022 RMB million
Other financial assets	32	-
Other non-current financial assets	52	(3)
Interest rate swaps	(15)	49
Jet fuel forward contracts	4	-
Derivative component of convertible bonds (Note 27(ii))	801	(486)
Forward foreign exchange and foreign exchange options contracts	-	52
	874	(388)

29 Deferred tax assets/(liabilities)

(a) Movements of net deferred tax assets are as follows:

	At 31 December 2022 RMB million	(Charged)/ credited to consolidated income statement RMB million	Credited to other comprehensive income RMB million	At 31 December 2023 RMB million
For the year ended 31 December 2023				
Deferred tax assets:				
Lease liabilities	9,925	90	-	10,015
Accrued expenses	2,330	276	-	2,606
Provision for major overhauls	586	52	-	638
Contract liabilities/other non-current				
liabilities	35	(3)	-	32
Provision for impairment losses	618	(281)	-	337
Provision for tax losses	7,960	(217)	-	7,743
Change in fair value of derivative financial	131	(101)		
instruments Others	190	(131) 80		270
Others				
	21,775	(134)		21,641
Deferred tax liabilities:				
Right-of-use assets	(8,452)	(37)	-	(8,489)
Depreciation allowances under tax in				
excess of the related depreciation under accounting	(685)	38	_	(647)
Change in fair value of derivative financial	(000)	00	_	(0+7)
instruments	_	(67)	_	(67)
Change in fair value of other equity		(/		(/
instrument investments	(155)	-	28	(127)
Change in fair value of other non-current				
financial assets	(9)	(13)	-	(22)
Change in fair value of other		(0)		(0)
financial assets	-	(8)	-	(8)
Fair value re-measurement of identifiable assets in business combination	(23)	1	_	(22)
Others	(23)	1	_	(22)
	(9,328)	(85)	28	(9,385)
		. ,		
Net deferred tax assets	12,447	(219)	28	12,256



29 Deferred tax assets/(liabilities) (continued)

(a) Movements of net deferred tax assets are as follows: (continued)

	At 31 December 2021 RMB million	(Charged)/ credited to consolidated income statement RMB million	Charged to other comprehensive income RMB million	(Charged)/ credited to retain earnings RMB million	Disposal of subsidiaries RMB million	At 31 December 2022 RMB million
For the year ended						
31 December 2022						
Deferred tax assets:		(100)				4 470
Net effect on right-of-use assets	1,575	(102)	-	-	-	1,473
Accrued expenses	1,542	788	-	-	-	2,330
Provision for major overhauls	483	103	-	-	-	586
Contract liabilities/other non-current		(= .)				
liabilities	56	(21)	-	-	-	35
Provision for impairment losses	1,493	(875)	-	-	-	618
Provision for tax losses	8,093	(147)	-	14	-	7,960
Change in fair value of derivative financial						
instruments	22	109	-	-	-	131
Change in fair value of other equity						
instrument investments	15	-	(1)	(14)	-	-
Depreciation allowances under tax in						
excess of the related depreciation						
under accounting	74	(74)	-	-	-	-
Others	142	49	-		(1)	190
	13,495	(170)	(1)	-	(1)	13,323
Deferred tax liabilities:						
Accrued expenses	(6)	6	-	-	-	-
Depreciation allowances under tax in						
excess of the related depreciation						
under accounting	(519)	(166)	-	-	-	(685)
Change in fair value of other equity						
instrument investments	(121)	-	(34)	-	-	(155)
Change in fair value of other non-current						
financial assets	(17)	8	-	-	-	(9)
Fair value re-measurement of identifiable						
assets in business combination	(25)	2	-	-	-	(23)
Others	(10)	6	-	-	-	(4)
	(698)	(144)	(34)	_	_	(876)
Net deferred tax assets	12,797	(314)	(35)		(1)	12,447
		. /				

Deferred tax assets arise from deductible temporary differences and unused tax losses are recognised to the extent that it is probable that future taxable profits will be available against which the related tax benefit can be utilised. The Group's tax losses in Chinese Mainland are available for carrying forward to set off future assessable income for a maximum period of five or eight years (According to the *Notice of the Ministry of Finance on the Taxation Policy for supporting the prevention of pandemic of Covid-19 (No. 8, 2020)*, the carry over period for tax losses of enterprises in certain difficult industries suffering from the epidemic in 2020 will be extended from 5 years to 8 years). Therefore, the Group's tax losses occurred in 2020 can be carried forward for 5-8 years, and the Group's tax losses occurred in other years can be carried forward for 5 years.

(Expressed in Renminbi unless otherwise indicated)

29 Deferred tax assets/(liabilities) (continued)

(b) Reconciliation to the consolidated statement of financial position:

	2023 RMB million	2022 RMB million
Net deferred tax assets in the statement of financial position Net deferred tax liabilities in the statement of financial position	12,279 (23)	12,471 (24)
	12,256	12,447

(c) Deferred tax assets not recognised

The Group's unused tax losses of RMB48,452 million (2022: RMB43,348 million) have not been recognised as deferred tax assets, as it was determined by management that it is not probable that future taxable profits against which the losses can be utilised will be available before they expire. The expiry dates of unrecognised unused tax losses are analysed as follows:

	2023	2022
	RMB million	RMB million
Expiring in:		
2023	-	109
2024	336	336
2025	100	157
2026	6,285	11,715
2027	27,502	27,317
2028	14,229	3,714
	48,452	43,348

As at 31 December 2023, the Group's other deductible temporary differences amounting to RMB1,704 million (31 December 2022: RMB1,610 million) have not been recognised as deferred tax assets as it was determined by management that it is not probable that future taxable profits will be available for these deductible temporary differences to reverse in the foreseeable future.

30 Other assets

	Software RMB million	Leasehold improvements RMB million	Others RMB million (Note)	Total RMB million
At 1 January 2022	835	225	2,151	3,211
Additions	297	12	123	432
Transferred from construction in				
progress (Note 20)	272	19	-	291
Transferred to property, plant and				
equipment (Note 19)	-	-	(1,100)	(1,100)
Transferred to others	-	-	(18)	(18)
Disposal	(1)	-	-	(1)
Disposal of subsidiaries	(1)	-	-	(1)
Amortisation for the year	(336)	(91)	(113)	(540)
At 31 December 2022	1,066	165	1,043	2,274
At 1 January 2023	1,066	165	1,043	2,274
Additions	91	29	227	347
Transferred from construction in				
progress (Note 20)	317	20	-	337
Disposal	(1)	-	-	(1)
Amortisation for the year	(365)	(89)	(81)	(535)
At 31 December 2023	1,108	125	1,189	2,422

Note: As at 31 December 2023, the amounts include prepayments of RMB429 million made to related parties for acquisition of long-term assets (31 December 2022: RMB495 million) (Note 42(b) & 50(c)).

31 Inventories

	2023 RMB million	2022 RMB million
Consumable spare parts and maintenance materials Other supplies	1,558 217	1,444 153
Less: provision	1,775 (210)	1,597 (210)
	1,565	1,387

Provision for inventories is shown as below:

	2023	2022
	RMB million	RMB million
At 1 January	210	80
Provision for inventories	8	133
Written off upon disposal	(8)	(2)
Disposal of subsidiaries	-	(1)
At 31 December	210	210

(Expressed in Renminbi unless otherwise indicated)

32 Trade receivables

	2023	2022
	RMB million	RMB million
Trade receivables	3,225	2,672
Less: loss allowance	(64)	(53)
	3,161	2,619

(a) Ageing analysis

Credit terms granted by the Group to sales agents and other customers generally range from one to three months. Ageing analysis of trade receivables based on transaction date is set out below:

	2023 RMB million	2022 RMB million
Within 1 month	2,259	1,942
More than 1 month but less than 3 months	517	425
More than 3 months but less than 12 months	315	231
More than 1 year	134	74
	3,225	2,672
Less: loss allowance	(64)	(53)
	3,161	2,619

All of the trade receivables are expected to be recovered within one year. Further details on the Group's credit policy and credit risk arising from trade receivables are set out in note 4(d).

(b) Trade receivables by currencies

The carrying amounts of the Group's trade receivables are denominated in the following currencies:

	2023 RMB million	2022 RMB million
RMB	2,952	2,399
USD	110	189
EURO	54	8
HKD	11	5
AUD	22	17
BDT	3	7
Others	73	47
	3,225	2,672

33 Other receivables

	Note	2023 RMB million	2022 RMB million
VAT recoverable		7,062	5,609
Government grants receivables	(i)	826	985
Rebate receivables on aircraft acquisitions		329	493
Other deposits		186	166
Others	(ii)	898	822
		9,301	8,075
Less: loss allowance	(iii)	(134)	(136)
		9,167	7,939

Notes:

- (i) Government grants receivables are recognised as there is reasonable assurance that they will be received and the Group has complied with the conditions attaching to them.
- (ii) The amounts include term deposits of RMB256 million (31 December 2022: RMB177 million), which have a maturity over 3 months at acquisition. The weighted average annualised interest rate of term deposits as at 31 December 2023 was 1.89% (31 December 2022: 1.91%).
- (iii) The Group lost control of China Southern West Australian Flying College Pty Ltd. ("Flying College") in December 2020. As at 31 December 2021 and 2020, prepayment of training expenses made to Flying College amounting to RMB148 million was fully impaired. In 2022, as the unsecured creditor, the Group received an interim amount of the liquidation distribution from Flying College in the amount of RMB29 million, and thus reversed loss allowance of RMB29 million accordingly. In 2023, the Group did not receive further liquidation distribution and as at 31 December 2023, the loss allowance was RMB119 million (31 December 2022: RMB119 million).

34 Cash and cash equivalents

(a) Cash and cash equivalents comprise:

	2023 RMB million	2022 RMB million
Deposits in banks and other financial institution Cash at bank and other financial institution and on hand	– 9,531	1,173 18,716
Cash and cash equivalents in the consolidated statement of financial position	9,531	19,889

(Expressed in Renminbi unless otherwise indicated)

34 Cash and cash equivalents (continued)

(a) Cash and cash equivalents comprise: (continued)

The carrying amounts of the Group's cash and cash equivalents are denominated in the following currencies:

	2023 RMB million	2022 RMB million
RMB	8,049	17,864
USD	1,203	1,645
EURO	57	180
AUD	16	23
JPY	10	27
HKD	28	45
Others	168	105
	9,531	19,889

(b) Reconciliation of loss before income tax to cash generated from operating activities:

		2023	2022
	Note	RMB million	RMB millior
Loss before income tax		(1,521)	(31,550
Adjustments for:			
Depreciation and amortisation	12	27,165	24,266
(Reversal of)/provision for impairment losses on			
property, plant and equipment	19	(123)	41
Impairment losses on right-of-use assets	21	-	3
Disposal of subsidiaries		-	(21
Credit losses	11	9	(
Share of associates' results	24	2,244	1
Share of joint ventures' results	25	(546)	(30
Gains on disposal of property, plant and equipment,			
right-of-use assets and assets held for sale	14	(360)	(30
Changes in fair value of financial assets/liabilities	28	(874)	38
Interest income		(361)	(45
Interest expense	15	5,928	6,00
Dividends income from other non-current financial assets	26	(5)	
Exchange loss, net		609	3,49
Disposal of associates		-	(4
Changes in working capital:			
(Increase)/decrease in inventories		(178)	18
(Decrease)/increase in contract liabilities and			
other non-current liabilities		(304)	7
Increase/(decrease) in sales in advance of carriage		3,796	(33
(Decrease)/increase in deferred benefits and gains	46	(8)	3
(Increase)/decrease in operating receivables		(2,064)	1,36
Increase in operating payables		7,963	2,74
Cash generated from operating activities		41,370	5,80



34 Cash and cash equivalents (continued)

(c) Reconciliation of liabilities arising from financing activities:

			Interest	Derivative	
	Bank loans		rate swaps	component of	
	and other	Lease	(liabilities/	convertible	
	borrowings	liabilities	(assets))	bonds	Total
	RMB million	RMB million	RMB million	RMB million	RMB million
	(Note 36)	(Note 37)	(Note 27)	(Note 27)	
At 1 January 2023	119,780	94,762	(29)	1,708	216,221
Changes from financing cash flows:					
Proceeds from bank borrowings	70,978	-	-	-	70,978
Proceeds from ultra-short-term					
financing bills	10,700	-	-	-	10,700
Proceeds from corporate bonds	2,000	-	-	-	2,000
Repayment of bank borrowings	(56,050)	-	-	-	(56,050)
Repayment of ultra-short-term financing bills	(23,200)	-	-	-	(23,200)
Repayment of corporate bonds	(8,000)	-	-	-	(8,000)
Proceeds from disposal of derivative					
financial instruments	-	-	21	-	21
Capital element of lease rentals paid		(00.070)			(00.050)
(Note 34(d))	-	(23,058)		-	(23,058)
Total changes from financing cash flows	(3,572)	(23,058)	21	-	(26,609)
Exchange adjustments	(49)	612	-	-	563
Changes in fair value	-	-	15	(801)	(786)
Other changes:					
Increase in lease liabilities from entering into					
new leases during the year (Note 52)	-	16,177	-	-	16,177
Amortisation amount of convertible bonds	262	-	-	-	262
Impact of accrued interest expense	(205)	-	-	-	(205)
Others	-	-	(7)	-	(7)
Total other changes	57	16,177	(7)	-	16,227
At 31 December 2023	116,216	88,493	-	907	205,616

(Expressed in Renminbi unless otherwise indicated)

34 Cash and cash equivalents (continued)

(c) Reconciliation of liabilities arising from financing activities: (continued)

			Interest	Derivative	
	Bank loans		rate swaps	component	
	and other	Lease	(liabilities/	of convertible	
	borrowings	liabilities	(assets))	bonds	Total
	RMB million	RMB million	RMB million	RMB million	RMB million
	(Note 36)	(Note 37)	(Note 27)	(Note 27)	
At 1 January 2022	96,267	102,749	20	1,222	200,258
Changes from financing cash flows:					
Proceeds from bank borrowings	75,429	-	-	-	75,429
Proceeds from ultra-short-term					
financing bills	27,500	-	-	-	27,500
Proceeds from corporate bonds	3,900	-	-	-	3,900
Repayment of bank borrowings	(36,359)	-	-	-	(36,359)
Repayment of ultra-short-term financing bills	(39,600)	-	-	-	(39,600)
Repayment of corporate bonds	(7,500)	-	-	-	(7,500)
Capital element of lease rentals paid					
(Note 34(d))	-	(21,960)	-		(21,960)
Total changes from financing cash flows	23,370	(21,960)	-	_	1,410
Exchange adjustments	(42)	3,497	-	-	3,455
Changes in fair value	-	-	(49)	486	437
Other changes:					
Increase in lease liabilities from entering into					
new leases during the year (Note 52)	-	10,476	-	-	10,476
Amortisation amount of convertible bonds	275	-	-	-	275
Impact of accrued interest expense	(90)	-	-	-	(90)
Total other changes	185	10,476			10,661
At 31 December 2022	119,780	94,762	(29)	1,708	216,221



34 Cash and cash equivalents (continued)

(d) Total cash outflow for leases

Amounts included in the cash flow statement for leases comprise the following:

	2023	2022
	RMB million	RMB million
Within operating cash flows	(5,236)	(5,054)
Within investing cash flows	(106)	(12)
Within financing cash flows	(23,058)	(21,960)
	(28,400)	(27,026)

These amounts relate to the following:

	2023 RMB million	2022 RMB million
Lease rentals paid Acquisition of land use rights	(28,294) (106)	(27,014) (12)
	(28,400)	(27,026)

35 Assets held for sale

	2023 RMB million	2022 RMB million
Aircraft and other flight equipment	198	709

As at 31 December 2023, assets held for sale represents certain aircraft and other flight equipment to be delivered. The carrying amount of aircraft and other flight equipment is RMB198 million (2022: RMB709 million). As at 31 December 2023, the transaction price with third party is no less than the carrying amount of the assets, and the sale is expected to be completed in 2024.

(Expressed in Renminbi unless otherwise indicated)

36 Borrowings

(a) Borrowings are analysed as follows:

	2023 RMB million	2022 RMB million
Non-current		
Long-term borrowings	38,130	15,316
Convertible bonds (Note 27(ii))	5,498	5,240
Medium-term notes (Note (iii))	6,894	13,888
	50,522	34,444
Current		
Current portion of long-term borrowings	5,153	10,773
Short-term borrowings	51,362	53,674
Ultra-short-term financing bills	-	12,536
Current portion of corporate bonds and medium-term notes		
(Notes (ii) & (iii))	9,167	8,343
Current portion of convertible bonds (Note 27(ii))	12	10
	65,694	85,336
Total borrowings	116,216	119,780
The borrowings are repayable:		
Within one year	65,694	85,336
In the second year	16,334	14,167
In the third to fifth year	31,806	17,599
After the fifth year	2,382	2,678
Total borrowings	116,216	119,780

Notes:

- (i) As at 31 December 2023, the Group did not have any secured bank borrowings (31 December 2022: nil).
- (ii) Xiamen Airlines issued corporate bonds with aggregate nominal value of RMB1,000 million on 16 March 2020 at a bond rate of 2.95% per annum with a term of 3 years. The bonds were redeemed by Xiamen Airlines in 2023 upon maturity.
- (iii) The Company issued medium-term notes with aggregate nominal value of RMB8,000 million in 2020 at annual interest rates ranging from 2.44% to 3.28% with terms of 3 to 5 years. The medium-term notes with aggregate nominal value of RMB7,000 were redeemed by the Company in 2023 upon maturity. As at 31 December 2023, the medium-term notes with aggregate nominal value of RMB1,000 million will mature over 1 year.

The Company issued medium-term notes with aggregate nominal value of RMB9,000 million in 2021 at annual interest rates ranging from 2.90% to 3.20% with terms of 3 years. As at 31 December 2023, the medium-term notes will mature within 1 year.

The Company issued medium-term notes with aggregate nominal value of RMB3,800 million in 2022 at annual interest rates ranging from 2.69% to 2.95% with terms of 3 years. As at 31 December 2023, the medium-term notes will mature over 1 year.

The Company issued medium-term notes with aggregate nominal value of RMB2,000 million in 2023 at annual interest rate of 2.98% with terms of 3 years. As at 31 December 2023, the medium-term notes will mature over 1 year.

Xiamen Airlines issued medium-term notes with aggregate nominal value of RMB100 million in 2022 at annual interest rate of 3.00% per annum with a term of 3 years. As at 31 December 2023, the medium-term notes will mature over 1 year.



36 Borrowings (continued)

- (b) As at 31 December 2023, the Group's weighted average interest rates on short-term borrowings were 2.99% per annum (31 December 2022: 2.16% per annum).
- (c) Details of borrowings with original maturity over one year are as follows:

	2023 RMB million	2022 RMB million
Renminbi denominated borrowings		
Fixed interest rates at 1.20%~3.43% per annum as at		
31 December 2023	40,278	22,667
Medium-term notes – Fixed interest rates at 2.69%~3.28%	16,061	21,207
Convertible bond – Fixed interest rate (Note 27(ii))	5,510	5,250
Floating interest rates at 57%~71% of benchmark interest rate		
(stipulated by PBOC) as at 31 December 2023	3,005	3,422
Corporate bond – Fixed interest rate at 2.95%	-	1,024
	64,854	53,570
Less: borrowings due within one year classified as current liabilities	(14,332)	(19,126)
	50,522	34,444

(d) The carrying amounts of the borrowings are denominated in the following currencies:

	2023 RMB million	2022 RMB million
Renminbi	109,153	118,386
US Dollars	7,063	1,394
	116,216	119,780

- (e) The balance of short-term and long-term borrowings as at 31 December 2023 included entrusted loans from CSAH via Finance Company to the Group amounted to RMB15,008 million (31 December 2022: RMB13,007 million), among which RMB8 million were repayable within one year (31 December 2022: RMB10,005 million), and RMB15,000 million were repayable over one year (31 December 2022: RMB3,002 million) (Note 50(d)(ii)).
- (f) Certain of the Group's banking facilities are subject to the fulfilment of covenants relating to the Group's certain financial ratios, as are commonly found in lending arrangements with financial institutions. If the Group were to breach the covenants, the drawn down facilities would become payable on demand. The Group regularly monitors its compliance with these covenants. Further details of the Group's management of liquidity risk are set out in Note 4(a). As at 31 December 2023, none of the covenants relating to drawn down facilities had been breached.

(Expressed in Renminbi unless otherwise indicated)

37 Lease liabilities

At 31 December 2023, the lease liabilities were payable as follows:

	2023 RMB million	2022 RMB million
Within 1 year	19,261	21,799
After 1 year but within 2 years	15,994	17,412
After 2 years but within 5 years	34,623	36,225
After 5 years	18,615	19,326
	88,493	94,762

		Obligations by denominated currencies					
						Other	
For the year ended	Effective	USD	Japanese Yen	Renminbi	Euro	currencies	Total
31 December 2023	interest rate	RMB million	RMB million	RMB million	RMB million	RMB million	RMB million
Fixed interest rates	1.76%~4.90%	35,964	4	5,980	8	24	41,980
Floating interest rates	0.83%~8.09%	715	176	43,662	1,960	-	46,513
		36,679	180	49,642	1,968	24	88,493
			_				

		Obligations by denominated currencies					
						Other	
For the year ended	Effective	USD	Japanese Yen	Renminbi	Euro	currencies	Total
31 December 2022	interest rate	RMB million	RMB million	RMB million	RMB million	RMB million	RMB million
Fixed interest rates	1.76%~4.90%	35,913	25	7,338	9	29	43,314
Floating interest rates	0.73%~7.72%	3,964	322	44,921	2,241		51,448
		39,877	347	52,259	2,250	29	94,762

The Group has significant lease liabilities which are denominated in USD as at 31 December 2023. The net exchange loss of RMB687 million for the year ended 31 December 2023 (2022: net exchange loss of RMB3,619 million) was mainly attributable to the translation of balances of lease liabilities which are denominated in USD.



38 Trade and bills payables

Ageing analysis of trade and bills payables based on transaction date is set out below:

	2023 RMB million	2022 RMB million
Within 1 month	756	420
More than 1 month but less than 3 months	674	437
More than 3 months but less than 6 months	271	265
More than 6 months but less than 1 year	109	129
More than 1 year	194	286
	2,004	1,537

The carrying amounts of the Group's trade and bills payables are denominated in the following currencies:

	2023 RMB million	2022 RMB million
Renminbi	1,436	1,149
USD	554	382
Others	14	6
	2,004	1,537

39 Contract liabilities

	2023 RMB million	2022 RMB million
Unredeemed credits under the frequent flyer award programmes (Note) Others	1,460 49	1,423 73
	1,509	1,496

Note: As at 31 December 2023, unredeemed credits under the frequent flyer award programmes represent the aggregated amounts of the transaction price allocated to the remaining performance obligation, which is expected to be recognised as revenue in the future when the customers obtain control of the goods or services. Movement of unredeemed credits under the frequent flyer award programmes is set out below:

(Expressed in Renminbi unless otherwise indicated)

39 Contract liabilities (continued)

	2023 RMB million	2022 RMB million
Balance at 1 January	3,173	3,061
– Current	1,423	1,459
– Non-current	1,750	1,602
Addition as a result of increase of the unredeemed		
credits under the frequent flyer award programmes	2,191	1,564
Reduction as a result of revenue recognised during the year	(2,471)	(1,452)
- Recognised as revenue from opening balance of contract liabilities	(1,892)	(1,084)
 Recognised as revenue from current year addition 		
of contract liabilities	(579)	(368)
Balance at 31 December	2,893	3,173
Representing:		
– Current	1,460	1,423
– Non-current (Note 41)	1,433	1,750

40 Sales in advance of carriage

As at 31 December 2023, the amount of sales in advance of carriage represents revenue expected to be recognised in the future when the customers obtain control of and accept the passenger transportation services to be provided by the Group. During the year, RMB2,349 million which was included in the opening balance of the sales in advance of carriage (2022: RMB2,408 million) was recognised as revenue.

41 Other non-current liabilities

	Note	2023 RMB million	2022 RMB million
Unredeemed credits under the frequent			
flyer award programmes	39	1,433	1,750
Long-term payables (Note)		64	204
		1,497	1,954

Note: In 2020 and 2022, the Group disposed certain aircraft through sale and leaseback agreement, and the long-term payables were additional financing provided by buyer-lessor to the Group in aircraft sale and leaseback transactions. As at 31 December 2023, long-term payables (including the portion due within one year) was RMB289 million (31 December 2022: RMB531 million), among which, RMB85 million was recorded in the amounts due to related companies (31 December 2022: RMB143 million) (Note 42(c)).



42 Balances with related companies

(a) Amounts due from related companies

Note	2023 RMB million	2022 RMB million
Current		
CSAH and its affiliates	27	10
Associates	268	76
Joint ventures	29	30
50(c)	324	116
	2023	2022
	RMB million	RMB million
Non-current		
Associates 50(c)	262	357

As at 31 December 2023, the amounts due from associates include long-term receivables of RMB354 million (including the portion due within one year) relating to finance lease arrangements (31 December 2022: RMB404 million) (Note (26)(ii)). Other than that, the remaining amounts due from related companies are unsecured, interest-free and have no fixed terms of repayment. They are expected to be recovered within one year.

(b) Prepayments to related companies for acquisition of long-term assets

Note	2023 RMB million	2022 RMB million
Non-current		
CSAH and its affiliates	429	429
Associates	-	66
30&50(c)	429	495

(c) Amounts due to related companies

Note	2023 RMB million	2022 RMB million
Current		
CSAH and its affiliates	308	262
Associates	4	14
Joint ventures	282	159
50(c)	594	435

(Expressed in Renminbi unless otherwise indicated)

42 Balances with related companies (continued)

(c) Amounts due to related companies (continued)

RMB million	RMB million
36	85
	36

As at 31 December 2023, the amounts due to CSAH and its affiliates include long-term payables of RMB85 million (including the portion due within one year) relating to finance lease arrangements (31 December 2022: RMB143 million) (Note 41). Other than that, the remaining amounts due to related companies are unsecured, interest-free and have no fixed terms of repayment. They are expected to be settled within one year.

43 Accrued expenses

	2023 RMB million	2022 RMB million
Repairs and maintenance	7,649	6,713
Salaries and welfare	4,968	4,564
Landing and navigation fees	2,413	1,327
Jet fuel costs	2,708	1,665
Computer reservation services	1,889	712
Provision for major overhauls (Note 45)	879	596
Others	2,636	2,059
	23,142	17,636

44 Other liabilities

	2023 RMB million	2022 RMB million
Payable for purchase of property, plant and equipment	3,217	3,507
Civil Aviation Development Fund and airport tax payable	1,638	554
Sales agent deposits	463	574
Other taxes payable	757	460
Deposit received for chartered flights	216	207
Others	2,509	2,514
	8,800	7,816



45 Provision for major overhauls

Details of provision for major overhauls in respect of aircraft held under leases are as follows:

	2023 RMB million	2022 RMB million
At 1 January	5,795	4,944
Additional provision	1,105	922
Utilisation	(290)	(71)
At 31 December	6,610	5,795
Less: current portion (Note 43)	(879)	(596)
	5,731	5,199

46 Deferred benefits and gains

	2023 RMB million	2022 RMB million
Maintenance rebates	430	467
Government grants	318	288
Others	4	5
	752	760

47 Share capital

	2023 RMB million	2022 RMB million
Registered, issued and paid-up capital:		
Trade-restricted:		
803,571,428 A shares of RMB1.00 each owned by CSAH		
(2022: 3,257,005,885 shares of RMB1.00 each) (Note (ii))	804	3,257
	804	3,257
Tradable:		
8,600,897,508 A shares of RMB1.00 each owned by CSAH (2022:		
6,147,463,051 shares of RMB1.00 each) (Note (ii))	8,600	6,147
4,072,440,562 A shares of RMB1.00 each (2022: 4,072,426,466		
shares of RMB1.00 each)	4,073	4,073
4,643,997,308 H shares of RMB1.00 each (2022: 4,643,997,308		
shares of RMB1.00 each)	4,644	4,644
	17,317	14,864
	18,121	18,121

(Expressed in Renminbi unless otherwise indicated)

47 Share capital (continued)

Notes:

- (i) All the A and H shares rank pari passu in all material respects. The holders of ordinary shares are entitled to receive dividends as declared from time to time and are entitled to one vote per share at meetings of the Company. All ordinary shares rank equally with regard to the Company's residual assets.
- (ii) In June 2020, the Company issued 2,453,434,457 A shares ("2020 A shares") to CSAH, and the 2020 A shares issued to CSAH are restricted for trading within 36 months upon completion of the issuance. During the year ended 31 December 2023, the trading restriction on 2,453,434,457 A shares issued to CSAH was released.

In November 2022, the Company issued 803,571,428 A shares ("2022 A shares") to CSAH at the price of RMB5.60 per share. The 2022 A shares issued to CSAH are restricted for trading within 36 months upon completion of the issuance.

48 Reserves

(a) Dividends

The directors did not propose any final dividend in respect of the years ended 31 December 2023 and 2022.

(b) Share premium

The share premium represents the difference between the par value of the shares of the Company and consideration for the shares issued.

(c) Fair value reserve (non-recycling)

The fair value reserve (non-recycling) mainly comprises the Group's and share of an associate's cumulative net change in the fair value of equity investments designated at FVOCI under IFRS 9 that are held at the end of the reporting period (see Note 2(f)).

(d) Other reserves

Other reserves mainly comprise statutory surplus reserve. According to the PRC Company Law and the Articles of Association of the Company and its certain subsidiaries, the Company and the relevant subsidiaries are required to transfer 10% of their annual net profits after taxation, as determined under the PRC accounting rules and regulations, to a statutory surplus reserve until the reserve balance reaches 50% of the registered capital. The transfer to this reserve must be made before distribution of dividend to shareholders and when there are retained earnings at the end of the financial year.

Statutory surplus reserve can be used to offset prior years' losses, if any, and may be converted into share capital by the issue of new shares to shareholders in proportion to their existing shareholding or by increasing the par value of the shares currently held by them, provided that the balance after such issue is not less than 25% of the registered capital.

For the year ended 31 December 2023, the Company did not make any appropriation of statutory surplus reserve as the Company recorded a net loss in 2023 (2022: nil).



49 Commitments

(a) Capital commitments

Capital commitments outstanding as at 31 December 2023 not provided for in the financial statements were as follows:

	2023 RMB million	2022 RMB million
Commitments in respect of aircraft, engines and flight equipment – authorised and contracted for	102,883	97,329
Investment commitments – authorised and contracted for 		
 share of capital commitments of a joint venture capital contributions for acquisition of interests in an associate 	19 2,431	52 171
 authorised but not contracted for share of capital commitments of a joint venture 	46	14
	2,496	237
Commitments for other property, plant and equipment		
 authorised and contracted for 	3,597	3,865
 authorised but not contracted for 	5,878	5,450
	9,475	9,315
	114,854	106,881

As at 31 December 2023, the approximate total future payments, including estimated amounts for price escalation through anticipated delivery dates for aircraft, engines and flight equipment are as follows:

	2023 RMB million	2022 RMB million
2023	-	33,968
2024	21,059	23,795
2025	25,591	21,306
2026	22,708	18,260
2027 and the years after 2027	33,525	-
	102,883	97,329

(Expressed in Renminbi unless otherwise indicated)

50 Material related party transactions

(a) Key management personnel remuneration

Remuneration for key management personnel of the Group, including amounts paid to the Company's directors (excluding independent non-executive directors) as disclosed in Note 58, is as follows:

	2023 RMB '000	2022 RMB '000
Salaries, wages and welfare Retirement scheme contributions	9,473 1,304	9,796 1,528
	10,777	11,324
	2023 RMB '000	2022 RMB '000
Directors and supervisors (Note 58) Senior management	1,508 9,269	1,691 9,633
	10,777	11,324

Total remuneration is included in "staff costs" (Note 13).



50 Material related party transactions (continued)

(b) Transactions with CSAH and its affiliates, associates, joint ventures and other related companies of the Group

The Group provided various operational services to CSAH and its affiliates, associates, joint ventures and other related companies of the Group during the normal course of its business. The Group also received operational services provided by these entities.

Details of the significant transactions carried out by the Group are as follows:

	Note	2023 RMB million	2022 RMB million
Income from CSAH and its affiliates			
Rental income*	(i)	-	7
Aviation material sales income*	(ii)/(i∨)	36	24
Entrusted management income*	(iii)	39	39
Pilot training income*	(i∨)	10	3
Air catering supplies income*	(i)	4	3
Others*		15	7
Purchase of goods and services from CSAH and its affiliates			
Commission expenses and service fee*	(V)	41	24
Maintenance material purchase expense and			
lease charges for maintenance materials	(ii)	58	68
Air catering supplies expenses*	(i)	128	57
Lease charges for land and buildings*	(vi)	417	406
Property management fee*	(∨ii)	177	165
Construction fee*	(xix)	31	37
Pilot training fee*	(i∨)	18	-
Others*		3	5
Purchase of goods and services from			
joint ventures and associates			
Repairing charges	(∨iii)	2,867	1,928
Repairing charges and maintenance material			
purchase expenses	(ix)	2,571	1,905
Ground service expenses	(X)	15	14
Advertising expenses*	(×i)	105	103
Property management fee	(×ii)	-	6
Lease charges for land and buildings	(×iii)	173	13
Cargo handling expenses	(XX)	154	-
Commission expenses	(xiv)	10	2
Others		27	30

(Expressed in Renminbi unless otherwise indicated)

50 Material related party transactions (continued)

(b) Transactions with CSAH and its affiliates, associates, joint ventures and other related companies of the Group (continued)

		2023	2022
	Note	RMB million	RMB million
Income received from joint ventures and associates			
Cargo and mail revenue	(xx)	566	-
Maintenance material sales and handling income	(XV)	78	40
Entrustment income for advertising media business*	(×i)	2	2
Repairing income	(xiv)	3	10
Air catering supplies income	(xiv)	24	4
Pilot training income	(xiv)	8	7
Commission income	(xiv)	14	6
Ground service income	(xiv)/(xx)	57	13
Transfer of pilots income	(xiv)	2	8
Aircraft leasing income	(xvi)	7	6
Building and equipment leasing income	(xx)	11	_
Others*		24	8
Purchase of goods and services from			
other related companies	(so iii)	964	265
Computer reservation services	(×∨ii)	12	200
Others		12	_
Aircraft related transactions with CSAH and its affiliates			
Payment of lease charges on aircraft*	(×viii)	6,306	5,727

(i) Shenzhen Air Catering Co., Ltd. ("SACC") is an associate of CSAH.

Air catering supplies expenses are payable by the Group in respect of certain in-flight meals and related services with SACC.

In addition, the Group leases certain land and buildings, equipment to SACC under operating lease agreements. The Group also provides air catering supplies service to SACC.

(ii) China Aviation Supplies Holding Company ("CASC") is an associate of CSAH.

The Group purchases software service, as well as purchases and leases maintenance materials from CASC, and CASC also purchases maintenance materials from the Group.



50 Material related party transactions (continued)

(b) Transactions with CSAH and its affiliates, associates, joint ventures and other related companies of the Group (continued)

(iii) China Northern Airlines Co., Ltd. ("CNAC") is a wholly-owned subsidiary of CSAH.

The Group provides entrusted management service to CSAH and CNAC.

- (iv) China Southern Airlines General Aviation Limited ("General Aviation Limited"), which became a subsidiary of CSAH in 2022, provides pilot training service to the Group and purchases maintenance materials from the Group. In addition, the Group provides pilot training service to General Aviation Limited.
- (v) Commission is earned by Shenzhen Baiyun Air Service Co., Ltd., a wholly-owned subsidiary of CSAH, in connection with the air tickets sold by them on behalf of the Group. Commission is calculated based on the rates stipulated by the Civil Aviation Administration of China and International Air Transportation Association.

Service fee is earned by Shenzhen Baiyun Air Service Co., Ltd., a wholly-owned subsidiary of CSAH, for providing transportation and accommodation services to the Group. Service fee is calculated based on the rates stipulated by the Civil Aviation Administration of China and International Air Transportation Association.

- (vi) The Group leases certain land and buildings in Chinese Mainland from CSAH and its affiliates. The amount represents rental expenses for land and buildings paid or payable to CSAH and its affiliates.
- (vii) China Merchants Property Operation & Service Co., Ltd (previous name: China Southern Airlines Group Property Management Co., Ltd.), became an associate of CSAH in 2022, provides property management services to the Group.
- (viii) MTU, a joint venture of the Group, provides comprehensive maintenance services to the Group.
- (ix) GAMECO, a joint venture of the Group, provides comprehensive maintenance services to the Group.

The Group also purchases maintenance material from GAMECO.

- (x) Beijing Aviation Ground Services Co., Ltd. and Shenyang Konggang Logistic Co., Ltd., associates of the Group, provide ground services to the Group.
- (xi) SACM, an associate of the Group, provides advertising services to the Group. The Group provides certain media resources to SACM.
- (xii) Xinjiang Civil Aviation Property Management Ltd., an associate of the Group, provides property management services to the Group.

(Expressed in Renminbi unless otherwise indicated)

50 Material related party transactions (continued)

(b) Transactions with CSAH and its affiliates, associates, joint ventures and other related companies of the Group (continued)

- (xiii) Sichuan Airlines, Beijing Xingming Lake Jinyan Hotel Co., Ltd. and Xinjiang Civil Aviation Property Management Ltd., associates of the Group, provide land and buildings lease services to the Group.
- (xiv) The Group provides repairing service and air catering supplies service to Sichuan Airlines.

Commission is earned by Sichuan Airlines in connection with the air tickets sold on behalf of the Group.

In addition, the Group provides pilot training service, commission service, ground services and transferred pilots to Sichuan Airlines.

- (xv) The Group imports and sells maintenance materials to GAMECO and MTU, and earns maintenance materials sales and handling income.
- (xvi) The Group provides aircraft lease service to Sichuan Airlines and earns aircraft leasing income.
- (xvii) China Travel Sky Holding Company is a related party of the Group as a key management personnel of the Group was appointed as the director of China Travel Sky Holding Company. It provides computer reservation services to the Group.
- (xviii) China Southern Airlines International Finance Leasing Co., Ltd. ("CSA International"), a joint venture of CSAH, provides aircraft and engines lease services to the Group.
- (xix) Guangzhou Southern Airlines Construction Co., Ltd., a wholly-owned subsidiary of CSAH, provides construction services, to the Group.
- (xx) Shangzhou Aviation Logistics Co., Ltd., an associate of the Group, provides cargo handling services to the Group. The Group also provides cargo and mail service, building and equipment lease services and ground services to Shangzhou Aviation Logistics Co., Ltd..
- * These related party transactions also constitute connected transactions or continuing connected transactions as defined in Chapter 14A of the Listing Rules. The disclosures required by Chapter 14A of the Listing Rules are provided in section "CONNECTED TRANSACTION" of the Report of Director.



50 Material related party transactions (continued)

(c) Balances with CSAH and its affiliates, associates, joint ventures and other related companies of the Group

Details of amounts due from/to CSAH and its affiliates, associates, joint ventures and other related companies of the Group:

	Note	2023 RMB million	2022 RMB million
Current receivables:			
CSAH and its affiliates		27	10
Associates		268	76
Joint ventures		29	30
	42(a)	324	116
		0000	
	Note	2023 RMB million	2022 RMB million
Long-term receivables:			
Associates	42(a)	262	357
		0000	
	Note	2023 RMB million	2022 RMB million
Prepayments of acquisition of long-term assets:			
CSAH and its affiliates		429	429
Associates		_	66
	30&42(b)	429	495
		2023	2022
	Note	RMB million	RMB million
Payables:			
CSAH and its affiliates		308	262
Associates		4	14
Joint ventures		282	159
	42(c)	594	435
		2023	2022
	Note	RMB million	RMB million
Long-term payables:			
CSAH and its affiliates	42(c)	36	85

(Expressed in Renminbi unless otherwise indicated)

50 Material related party transactions (continued)

(c) Balances with CSAH and its affiliates, associates, joint ventures and other related companies of the Group (continued)

	2023 RMB million	2022 RMB million
Accrued expenses:		
CSAH and its affiliates	144	57
Associates	76	57
Joint ventures	1,471	1,505
Other related companies	1,819	770
	3,510	2,389
Lease liabilities:		
CSAH and its affiliates	25,854	24,755
Associates	48	3
	25,902	24,758

Except the long-term receivables, long-term payables and lease liabilities, the amounts due from/to CSAH and its affiliates, associates, joint ventures and other related companies of the Group are unsecured, interest-free and have no fixed terms of repayment.

(d) Loans from and deposits placed with related parties

(i) Loans from Finance Company*

At 31 December 2023, loans from Finance Company to the Group amounted to RMB7,442 million (31 December 2022: RMB6,363 million).

The unsecured loans are repayable as follows:

	2023 RMB million	2022 RMB million
Within 1 year	7,442	6,325
After 1 year but within 2 years	-	38
	7,442	6,363

Interest expense charged on such loans amounted to RMB220 million (2022: RMB197 million) and the interest rates range from 2.80% to 3.30% per annum during the year ended 31 December 2023 (2022: 3.00% to 3.30%).



50 Material related party transactions (continued)

(d) Loans from and deposits placed with related parties (continued)

(ii) Entrusted loans from CSAH*

In 2022, CSAH, Finance Company and the Group entered into entrusted loan agreements, pursuant to which, CSAH, as the lender, entrusted Finance Company to lend RMB13,000 million to the Group. RMB10,000 million was repaid in 2023.

In 2023, CSAH, Finance Company and the Group entered into entrusted loan agreements, pursuant to which, CSAH, as the lender, entrusted Finance Company to lend RMB12,000 million to the Group.

As at 31 December 2023, the unsecured entrusted loans of RMB8 million (including accrued interest expense of RMB8 million) were repayable within one year (31 December 2022: RMB10,005 million) and RMB15,000 million were repayable over one year (31 December 2022: RMB3,002 million) (Note 36(e)).

Interest expense charged on such loans amounted to RMB227 million (2022: RMB90 million) and the interest rate was 2.00% to 3.43% per annum during the year ended 31 December 2023 (2022: 2.00% to 3.85% per annum).

(iii) Medium-term notes subscribed by Finance Company*

In March 2020, the Group issued a tranche of medium-term notes in the amount of RMB1,000,000,000 with a term of 5 years from the issuance date at an annual interest rate of 3.28%, and Finance Company subscribed for RMB300,000,000 of the medium-term notes. In 2023, Finance Company has sold all the medium-term notes. As at 31 December 2023, Finance Company did not hold any medium-term notes issued by the Group.

(iv) Deposits placed with Finance Company*

As at 31 December 2023, the Group's deposits with Finance Company are presented in the table below. The applicable interest rates are determined in accordance with the rates published by the PBOC.

	2023 RMB million	2022 RMB million
Deposits placed with Finance Company	8,940	14,118

Interest income from such deposits amounted to RMB185 million during the year ended 31 December 2023 (2022: RMB202 million).

* These related party transactions also constitute connected transactions or continuing connected transactions as defined in Chapter 14A of the Listing Rules. The disclosures required by Chapter 14A of the Listing Rules are provided in section "CONNECTED TRANSACTION" of the Report of Director.

(Expressed in Renminbi unless otherwise indicated)

50 Material related party transactions (continued)

(e) Other assets related transactions with CSAH and its affiliates

	2023 RMB million	2022 RMB million
Other flight equipment	58	_
Disposal of equity interest in General Aviation Limited	-	1,177

The Company entered into an agreement with CSAH on 22 September 2022 whereby the Company agreed to sell and CSAH agreed to purchase approximately 57.88% of the equity interest in General Aviation Limited for a consideration of RMB1,177 million. The disposal was completed in December 2022, and General Aviation Limited became a subsidiary of CSAH.

51 Employee benefits plan

(a) Retirement benefits

Employees of the Group participate in several defined contribution retirement schemes organised separately by the PRC municipal and provincial governments in regions where the major operations of the Group are located. The Group is required to contribute to these schemes at rates ranging from 14% to 16% (2022: 14% to 16%) of salary costs including certain allowances. A member of the retirement schemes is entitled to pension benefits from the Local Labour and Social Security Bureau upon his/her retirement. The retirement benefit obligations of all retired staff of the Group are assumed by these schemes. The Group, at its sole discretion, had made certain welfare subsidy payments to these retirees.

In 2014, the Company and its major subsidiaries joined a new defined contribution retirement scheme ("Pension Scheme") that was implemented by CSAH. The annual contribution to the Pension Scheme is based on a fixed specified percentage of prior year's annual wage. There will be no further obligation beyond the annual contribution according to the Pension Scheme. The total contribution into the Pension Scheme in 2023 was approximately RMB1,080 million (2022: RMB884 million).

For the year ended 31 December 2023, there is no forfeited contribution under the retirement schemes and Pension Scheme which may be used by the Group to reduce the contribution payable in future years.

(b) Housing benefits

The Group contributes on a monthly basis to housing funds organised by municipal and provincial governments based on certain percentages of the salaries of employees. The Group's liability in respect of these funds is limited to the contributions payable in each year.

The Group also pays cash housing subsidies on a monthly basis to eligible employees. The monthly cash housing subsidies are charged to income statement.

52 Supplementary information to the consolidated cash flow statement

Non-cash transactions

	2023 RMB million	2022 RMB million
Lease of aircraft	16,177	10,476

53 Contingent liabilities

- (a) The Group leased certain properties and buildings from CSAH which were located in Guangzhou, Wuhan, Haikou, etc. Although such properties and buildings were used by CSAH before being leased to the Group, as known to the Group, such properties and buildings lack adequate documentation evidencing CSAH's rights thereto. Pursuant to the indemnification agreement dated 22 May 1997 entered into between the Group and CSAH, CSAH has agreed to indemnify the Group against any loss or damage arising from any challenge of the Group's right to use the aforementioned properties and buildings.
- (b) The Group entered into certain agreements with CSAH in prior years to acquire certain land use right and buildings from CSAH. The change of business registration of such land use right and buildings are still in progress. CSAH issued letters of commitment to the Company, committing to indemnify the Group against any claims from third parties to the Group, or any loss or damage in the Group's operation activities due to lack adequate documentation of the certain properties and buildings, without recourse to the Group.
- (c) The Company issued an undertaking to General Aviation Limited in prior years that the Company has injected the relevant assets and liabilities into General Aviation Limited on 1 July 2016 and General Aviation Limited has received all the assets and actually owned, controlled and used. In the event that any third party claims rights against General Aviation Limited due to defective land use rights and property rights or General Aviation Limited suffers losses due to defective land use rights and property rights affecting the normal business operations of General Aviation Limited, such losses shall be borne by the Company and the contributed assets may be replaced in an appropriate manner if necessary.
- (d) The Company and its subsidiary, Xiamen Airlines, entered into agreements with certain pilot trainees and certain banks to provide guarantees on personal bank loans amounting to RMB696 million (31 December 2022: RMB696 million) that can be drawn by the pilot trainees to finance their respective flight training expenses. As at 31 December 2023, total personal bank loans of RMB102 million (31 December 2022: RMB143 million), under these guarantees, were drawn down from the banks. During the year, RMB0.1 million has been made by the Group due to the default of payments of certain pilot trainees (2022: RMB0.2 million).

54 Immediate and ultimate controlling party

As at 31 December 2023, the Directors of the Company consider the immediate parent and ultimate controlling party of the Group to be CSAH, a state-owned enterprise established in Chinese Mainland.

55 Non-adjusting events after the financial year end

After the financial year end, there were no non-adjusting events occurred up to the date of issue of these financial statements.

(Expressed in Renminbi unless otherwise indicated)

56 Company-level statement of financial position

	31 December	31 December
	2023	2022
	RMB million	RMB million
New comment encode		
Non-current assets	47 407	40 500
Property, plant and equipment, net	47,487	48,508
Construction in progress	23,243	24,168
Right-of-use assets	121,342	126,081
Investments in subsidiaries	13,164	11,213
Interests in associates	3,658	1,318
Interests in joint ventures	1,832	1,832
Aircraft lease deposits	346	344
Other non-current financial assets	397	21
Deferred tax assets	10,801	11,007
Amounts due from subsidiaries and other related companies	2,939	4,987
Derivative financial assets	-	27
Other assets	1,508	1,577
	226,717	231,083
Current assets		
Inventories	1,014	936
Trade receivables	789	480
Other receivables	6,093	5,439
Cash and cash equivalents	2,307	8,386
Assets held for sale	-	26
Restricted bank deposits	97	92
Prepaid expenses and other current assets	411	489
Other financial assets	3,157	-
Derivative financial assets	4	2
Amounts due from subsidiaries and other related companies	10,727	10,188
	24,599	26,038
Current liabilities		
Derivative financial liabilities	907	1,708
Borrowings	57,781	75,025
Lease liabilities	17,991	20,097
Trade payables	447	105
Contract liabilities	1,405	1,370
Sales in advance of carriage	5,782	2,544
Amounts due to subsidiaries and other related companies	2,563	1,804
Accrued expenses	17,851	14,061
Other liabilities	6,208	5,128
	110,935	121,842

56 Company-level statement of financial position (continued)

Note	31 December 2023 RMB million	31 December 2022 RMB million
Non-current liabilities		
Borrowings	45,072	30,201
Lease liabilities	64,240	70,786
Other non-current liabilities	1,429	1,864
Amounts due to related companies	36	85
Provision for major overhauls	2,864	2,762
Deferred benefits and gains	297	298
	113,938	105,996
Net assets	26,443	29,283
Capital and reserves		
Share capital	18,121	18,121
Reserves 57	8,322	11,162
Total equity	26,443	29,283

57 Reserves movement of the Company

	Share premium RMB million	Fair value reserve (non- recycling) RMB million	Other reserves RMB million	Retained Earnings/ (accumulated losses) RMB million	Total RMB million
Balance at 1 January 2022	47,125	(45)	2,725	(13,661)	36,144
Changes in equity for 2022:					
Total comprehensive income for the year Issuance of shares	- 4,873	5 -	- -	(29,860)	(29,855) 4,873
Disposal of an equity instrument investment Balance at 31 December 2022 and 1 January 2023	51,998	40	2,725	(40) (43,561)	
Changes in equity for 2023:					
Total comprehensive income for the year				(2,840)	(2,840)
Balance at 31 December 2023	51,998		2,725	(46,401)	8,322

(Expressed in Renminbi unless otherwise indicated)

58 Benefits and interests of directors and supervisors

(a) Directors' and supervisors' emoluments

The remuneration of every director and supervisor for the year ended 31 December 2023 is set out below:

Name	Directors' fees RMB'000	Salaries, wages and welfare RMB'000	Housing allowance RMB'000	Employer's contribution to a retirement benefit scheme RMB'000	Total RMB'000
Executive directors					
Ma Xu Lun (Note (i))	-	-	-	-	-
Han Wen Sheng (Note (i))	-	-	-	-	-
Luo Lai Jun (Note (i) & (ii))	-	-	-	-	-
Supervisors					
Ren Ji Dong (Note (i))	-	-	-	-	-
Lin Xiao Chun (Note (vi))	-	418	-	81	499
Yang Bin	-	840	-	169	1,009
Independent non-executive directors					
Liu Chang Le (Note (v))	117	-	-	-	117
Guo Wei	200	-	-	-	200
Pansy Catilina					
Chiu King Ho (Note (iv))	83	-	-	-	83
Gu Hui Zhong	200	-	-	-	200
Cai Hong Ping (Note (ii))	200				200



58 Benefits and interests of directors and supervisors (continued)

(a) Directors' and supervisors' emoluments (continued)

The remuneration of every director and supervisor for the year ended 31 December 2022 is set out below:

Name	Directors' fees RMB'000	Salaries, wages and welfare RMB'000	Housing allowance RMB'000	Employer's contribution to a retirement benefit scheme RMB'000	Total RMB'000
Executive directors					
Ma Xu Lun (Note (i))	-	-	-	-	_
Han Wen Sheng (Note (i))	_	-	_	_	_
Luo Lai Jun (Note (i) & (ii))	-	-	-	-	-
Supervisors					
Ren Ji Dong (Note (i))	_	_	_	_	-
Lin Xiao Chun (Note (vi))	_	687	_	157	844
Yang Bin	-	687	-	160	847
Independent non-executive					
directors					
Liu Chang Le (Note (v))	200	-	_	-	200
Guo Wei	200	-	-	-	200
Yan Yan (Note (iii))	167	-	-	-	167
Gu Hui Zhong	200	-	-	-	200
Cai Hong Ping (Note (ii))	-				

Notes:

- (i) These directors did not receive any remuneration for their services in the capacity of the directors of the Company. They also held management positions in CSAH and their salaries were borne by CSAH.
- (ii) Appointed on 28 December 2022.
- (iii) Resigned on 28 October 2022.
- (iv) Appointed on 3 August 2023.
- (v) Resigned on 13 July 2023.
- (vi) Mr Lin Xiao Chun did not receive any remuneration for his service in the capacity of the supervisor of the Company since 1 July 2023. He also held management position in CSAH and his salary was borne by CSAH.

(Expressed in Renminbi unless otherwise indicated)

58 Benefits and interests of directors and supervisors (continued)

(b) Directors' and supervisors' termination benefits

None of the directors and supervisors received or will receive any termination benefits for the year ended 31 December 2023 (2022: nil).

(c) Consideration provided to third parties for making available directors' and supervisors' services

For the year ended 31 December 2023, the Group did not pay consideration to any third parties for making available directors' and supervisors' services (2022: nil).

(d) Information about loans, quasi-loans and other dealings in favour of directors and supervisors, controlled bodies corporate by and connected entities with such directors and supervisors

As at 31 December 2023, there is no loans, quasi-loans and other dealing arrangements in favour of directors and supervisors, controlled bodies corporate by and connected entities with such directors and supervisors (2022: nil).

(e) Directors' and supervisors' material interests in transactions, arrangements or contracts

No significant transactions, arrangements and contracts in relation to the Group's business to which the Company was a party and in which a director or supervisor of the Company had a material interest, whether directly or indirectly, subsisted at the end of the year or at any time during the year (2022: nil).

59 Possible impact of amendments, new standards and interpretations issued but not yet effective for the year ended 31 December 2023

Up to the date of issue of these financial statements, the IASB has issued a number of new or amended standards, which are not yet effective for the year ended 31 December 2023 and which have not been adopted in these financial statements. These developments include the following which may be relevant to the Group.

	Effective for accounting periods beginning on or after
Amendments to IAS 1, Presentation of financial statements: Classification of liabilities as current or non-current ("2020 amendments")	1 January 2024
Amendments to IAS 1, Presentation of financial statements: Non-current liabilities with covenants ("2022 amendments")	1 January 2024
Amendments to IFRS 16, Leases: Lease liability in a sale and leaseback	1 January 2024
Amendments to IAS 7, Statement of cash flows and IFRS 7, Financial Instruments: Disclosures: Supplier finance arrangements	1 January 2024
Amendments to IAS 21, The effects of changes in foreign exchange rates: Lack of exchangeability	1 January 2025

The Group is in the process of making an assessment of what the impact of these developments is expected to be in the period of initial application.

So far it has concluded that except for the adoption of "Amendments to IAS 1, Presentation of financial statements ("2020 and 2022 amendments")", the adoption of the developments above is unlikely to have a significant impact on the consolidated financial statements.

As at 31 December 2023, if the 2020 and 2022 amendments is adopted by the Group, the convertible bonds recorded in non-current liabilities amounted to RMB5,498 million would be reclassified to current liabilities.

SUPPLEMENTARY FINANCIAL INFORMATION

For the year ended 31 December 2023 (Prepared in accordance with PRC Accounting Standards)

CONDENSED CONSOLIDATED INCOME STATEMENT

The following consolidated financial information is extracted from the consolidated financial statements of the Group, prepared under the PRC Accounting Standards.

	2023 RMB million	2022 RMB million
Revenue	159,929	87,059
Less: Operating costs	147,582	105,862
Taxes and surcharges	531	240
Selling and distribution expenses	6,629	4,555
General and administrative expenses	3,779	3,560
Research and development expenses	511	389
Finance expenses	6,393	9,240
Including: interest expense	5,928	6,006
interest income	361	457
Add: Other income	3,779	4,670
Investment (loss)/income	(1,688)	555
Including: (loss)/income from investment in associates and joint ventures	(1,698)	291
Changes in fair value of financial assets/liabilities	874	(388)
(Provision)/reversal of credit losses	(9)	3
Impairment losses	(11)	(582)
Gain on assets disposals	409	330
Operating loss	(2,142)	(32,199)
Add: Non-operating income	581	710
Less: Non-operating expenses	84	37
Loss before income tax	(1,645)	(31,526)
Less: Income tax	1,437	2,172
	(3,082)	·
Net loss for the year	(0,002)	(33,698)
(1) Net loss classified by continuity of operations:	(2.2.2.)	
1. Net loss from continuing operations	(3,082)	(33,698)
2. Net loss from discontinued operations	-	-
(2) Net loss classified by ownership:		
1. Shareholders of the Company	(4,209)	(32,682)
2. Non-controlling interests	1,127	(32,082)
	1,121	(1,010)



CONDENSED CONSOLIDATED STATEMENT OF FINANCIAL POSITION

	31 December 2023 RMB million	31 December 2022 RMB million
Assets Total current assets Long-term equity investments Fixed assets and construction in progress Intangible assets and other non-current assets Deferred tax assets	27,741 6,718 127,275 135,212 12,280	32,771 6,205 124,132 136,420 12,473
Total assets	309,226	312,001
Liabilities and equity Current liabilities Deferred tax liabilities Other non-current liabilities	129,436 23 127,770 257,229	141,458 24 115,405
Total liabilities Total equity attributable to equity shareholders of the Company Non-controlling interests Total equity attributable to equity shareholders of the Company	36,784 15,213	256,887 41,057 14,057
Total equity Total liabilities and equity	51,997 309,226	55,114 312,001

SUPPLEMENTARY FINANCIAL INFORMATION

RECONCILIATION OF DIFFERENCES IN FINANCIAL STATEMENTS PREPARED UNDER DIFFERENT GAAPS

(1) The effect of the differences between PRC GAAP and IFRS Accounting Standards on loss attributable to equity shareholders of the Company is analysed as follows:

	Note	2023 RMB million	2022 RMB million
Amounts under PRC GAAP		(4,209)	(32,682)
Adjustments:			
Capitalisation of exchange difference of specific loans	(a)	(3)	(25)
Government grants	(b)	1	1
Reversal of impairment losses on property, plant and			
equipment	(d)	126	-
Income tax effect of the above adjustments		1	6
Effect of the above adjustments on non-controlling interests		(56)	1
Amounts under IFRS Accounting Standards		(4,140)	(32,699)

(2) The effect of the differences between PRC GAAP and IFRS Accounting Standards on equity attributable to equity shareholders of the Company is analysed as follows:

	Note	2023 RMB million	2022 RMB million
Amounts under PRC GAAP		36,784	41,057
Adjustments:			
Capitalisation of exchange difference of specific loans	(a)	11	14
Government grants	(b)	(3)	(4)
Adjustment arising from the Company's business combination under common control	(C)	237	237
Reversal of impairment losses on property, plant and equipment	(d)	126	-
Income tax effect of the above adjustments		(1)	(2)
Effect of the above adjustments on non-controlling interests		(83)	(27)
Amounts under IFRS Accounting Standards		37,071	41,275



RECONCILIATION OF DIFFERENCES IN FINANCIAL STATEMENTS PREPARED UNDER DIFFERENT GAAPS (continued)

(2) The effect of the differences between PRC GAAP and IFRS Accounting Standards on equity attributable to equity shareholders of the Company is analysed as follows: (continued)

Notes:

- (a) In accordance with the PRC GAAP, exchange difference arising on translation of specific loans and related interest denominated in a foreign currency is capitalised as part of the cost of qualifying assets. Under IFRS Accounting Standards, such exchange difference is recognised in income statement unless the exchange difference represents an adjustment to interest.
- (b) In accordance with the PRC GAAP, assets related government grants (other than special funds) are deducted from the cost of the related assets. Special funds granted by the government and clearly defined in the approval documents as part of "capital reserve" are accounted for as increase in capital reserve. Under IFRS Accounting Standards, assets related government grants are deducted to the cost of the related assets. The difference is resulted from government grants received in previous years and recognised in capital reserve under PRC GAAP.
- (c) In accordance with the PRC GAAP, the Company accounts for the business combination under common control by applying the pooling-of-interest method. Under the pooling-of-interest method, the difference between the historical carrying amount of the acquiree and the consideration paid is accounted for as an equity transaction. Business combinations under common control are accounted for as if the acquisition had occurred at the beginning of the earliest comparative year presented or, if later, at the date that common control was established; for this purpose, relevant comparative figures are restated under PRC GAAP. Under IFRS Accounting Standards, the Company adopts the purchase accounting method for acquisition of business under common control.
- (d) In accordance with the PRC GAAP, impairment loss of non-current assets cannot be reversed. Under IFRS Accounting Standards, an impairment loss is reversed if there is indication that an impairment loss recognised in prior periods for an asset other than goodwill may no longer exist or may have decreased.

FIVE YEAR SUMMARY

The following consolidated financial information is extracted from the consolidated financial statements of the Group, prepared under International Financial Reporting Standards.

CONSOLIDATED INCOME STATEMENT SUMMARY

	Year ended 31 December				
	2023	2022	2021	2020	2019
	RMB million	RMB million	RMB million	RMB million	RMB million
Operating revenue	159,929	87,059	101,644	92,561	154,322
Operating expenses	(159,052)	(115,262)	(116,340)	(109,111)	(148,608)
Other net income	4,680	5,661	4,767	4,686	5,124
Operating profit/(losses)	5,557	(22,542)	(9,929)	(11,864)	10,838
Interest income	361	457	675	322	74
Interest expense	(5,928)	(6,006)	(6,202)	(6,716)	(5,845)
Share of associates' results	(2,244)	(13)	9	(776)	(178)
Share of joint ventures' results	546	304	271	309	365
Exchange (loss)/gain, net	(687)	(3,619)	1,575	3,485	(1,477)
Other non-operating income/					
(expenses)	874	(131)	(309)	45	278
(Loss)/profit before income tax	(1,521)	(31,550)	(13,910)	(15,195)	4,055
Income tax	(1,436)	(2,166)	2,894	3,368	(971)
(Loss)/profit for the year	(2,957)	(33,716)	(11,016)	(11,827)	3,084
(Loss)/profit attributable to:					
Equity shareholders of the					
Company	(4,140)	(32,699)	(12,106)	(10,847)	2,640
Non-controlling interests	1,183	(1,017)	1,090	(980)	444
(Loss)/profit for the year	(2,957)	(33,716)	(11,016)	(11,827)	3,084
(Loss)/earnings per share					
Basic and diluted					
(expressed in RMB per share)	(0.23)	(1.90)	(0.75)	(0.77)	0.22

CONSOLIDATED STATEMENT OF FINANCIAL POSITION SUMMARY

	As at 31 December				
	2023	2019			
	RMB million	2022 RMB million	2021 RMB million	2020 RMB million	RMB million
Non-current assets	281,657	278,792	285,345	287,398	290,190
Net current (liabilities)/assets	(101,497)	(108,004)	73,124	56,696	78,752
Non-current liabilities	127,793	115,429	127,713	145,571	134,109
Total equity attributable to equity					
shareholders of the Company	37,071	41,275	67,851	69,584	64,106
Non-controlling interests	15,296	14,084	16,657	15,547	13,223



www.csair.com







Mobile App



WeChat App