



# 南方錳業投資有限公司

SOUTH MANGANESE INVESTMENT LIMITED

(incorporated in Bermuda with limited liability)

Stock Code: 1091









2023 Annual Report

# **Contents**

2	Corporate Information
4	Five Year Financial Summary
5	Chairman's Statement
8	Report of the Directors
17	Management Discussion and Analysis
33	Mineral and Mining Report
44	Directors and Senior Management Profiles
48	Corporate Governance Report
73	Human Resources Report
78	Environmental, Social and Governance Report
95	Shareholding Analysis and Information for Shareholders
97	Independent Auditor's Report
104	Consolidated Statement of Profit or Loss and Other Comprehensive Income
106	Consolidated Statement of Financial Position
108	Consolidated Statement of Changes in Equity
110	Consolidated Statement of Cash Flows
112	Notes to Financial Statements
183	Past Performance and Forward Looking Statements
184	Glossary of Terms

# **Corporate Information**

#### **Board of Directors**

#### **Executive Directors**

Mr. Li Weijian (Chairman and Chief Executive Officer)

Mr. Zhang He Mr. Xu Xiang

Mr. Li Junji

#### Non-executive Directors

Ms. Cui Ling

Mr. Pan Shenghai

## Independent Non-executive Directors

Mr. Zhang Yupeng Mr. Yuan Mingliang Mr. Lo Sze Hung

#### **Audit Committee**

Mr. Lo Sze Hung (Chairman)

Mr. Zhang Yupeng

Ms. Cui Ling

Mr. Yuan Mingliang

#### **Remuneration Committee**

Mr. Yuan Mingliang (Chairman)

Mr. Li Weijian Mr. Zhang He Mr. Zhang Yupeng Mr. Lo Sze Hung

#### **Nomination Committee**

Mr. Zhang Yupeng (Chairman)

Mr. Li Weijian Mr. Zhang He

Mr. Yuan Mingliang

Mr. Lo Sze Hung

## **Company Secretary**

Mr. Leung Chit Yu

## **Registered Office**

Clarendon House, 2 Church Street, Hamilton HM 11, Bermuda

# Headquarters and Principal Place of Business in Hong Kong

Room A02, 35th Floor, United Centre, 95 Queensway, Admiralty, Hong Kong

Telephone : (852) 2179 1310
Facsimile : (852) 2537 0168
E-mail : ir@southmn.com

#### **Principal Place of Business in the PRC**

South Manganese Group Tower, Building 8, Greenland Center,

15 Kaixuan Road, Nanning, Guangxi, PRC

# **Bermuda Principal Share Registrar and Transfer Office**

Codan Services Limited Clarendon House, 2 Church Street, Hamilton HM 11, Bermuda

# Hong Kong Branch Share Registrar and Transfer Office

Computershare Hong Kong Investor Services Limited Shops 1712-1716, 17th Floor, Hopewell Centre, 183 Queen's Road East, Wanchai, Hong Kong

# **Corporate Information**

## **Auditor**

RSM Hong Kong Certified Public Accountants 29th Floor, Lee Garden Two, 28 Yun Ping Road, Causeway Bay, Hong Kong

## **Authorised Representatives**

Mr. Li Weijian Mr. Leung Chit Yu

# **Principal Bankers**

Agricultural Bank of China
Bank of China
Bank of Communications
China Bohai Bank Co., Ltd
China CITIC Bank
China Construction Bank
China Everbright Bank
China Guangfa Bank
DBS Bank
Guangxi Beibu Gulf Bank
Industrial and Commercial Bank of China
Industrial Bank Co., Ltd
Postal Savings Bank of China
Shanghai Pudong Development Bank

## **Stock Code**

1091 (Mainboard of the Stock Exchange)

# **Company Website**

www.southmn.com

# **Five Year Financial Summary**

A summary of the results and of the assets, liabilities and non-controlling interests of the Group for the latest five financial years, as extracted from the published audited financial statements, is set out below.

#### **Results**

		Year ended 31 December						
	2023 HK\$'000	2022 HK\$'000	<b>2021 HK\$'000</b> (restated)	2020 HK\$'000	2019 HK\$'000			
Revenue	17,133,960	16,031,885	12,830,762	4,367,563	5,802,457			
Profit/(loss) before tax Income tax (expense)/credit	109,930 (37,544)	394,879 (52,565)	546,344 (190,049)	(503,810) 45,956	(217,166) (16,832)			
Profit/(loss) for the year	72,386	342,314	356,295	(457,854)	(233,998)			
Profit/(loss) attributable to: Owners of the Company Non-controlling interests	64,144 8,242	336,091 6,223	454,583 (98,288)	(437,929) (19,925)	(202,338) (31,660)			
	72,386	342,314	356,295	(457,854)	(233,998)			

# Assets, Liabilities, Non-controlling interests and Equity attributable to owners of the Company

	31 December						
	2023 HK\$'000	2022 HK\$'000	<b>2021 HK\$'000</b> (restated)	2020 HK\$'000	2019 HK\$'000		
Non-current assets Current assets	5,025,589 6,340,431	5,123,159 6,327,465	5,118,358 5,865,985	5,086,600 3,972,103	4,950,793 3,816,612		
Total assets	11,366,020	11,450,624	10,984,343	9,058,703	8,767,405		
Current liabilities Non-current liabilities	7,231,694 1,305,964	7,073,730 1,544,608	7,450,916 797,594	4,287,611 2,220,019	4,989,809 939,170		
Total liabilities	8,537,658	8,618,338	8,248,510	6,507,630	5,928,979		
Net Assets	2,828,362	2,832,286	2,735,833	2,551,073	2,838,426		
Equity attributable to: Owners of the Company Non-controlling interests	3,142,150 (313,788)	3,168,078 (335,792)	3,108,201 (372,368)	2,517,834 33,239	2,803,739 34,687		
	2,828,362	2,832,286	2,735,833	2,551,073	2,838,426		

In preparing the consolidated financial statements of the Group for the year ended 31 December 2022, the management had identified some prior year adjustments to the prior year consolidated financial statements. The management had restated these prior year adjustments to the consolidated financial statements as at 31 December 2021 and for the year then ended (including the opening balances for the year ended 31 December 2021 which affected the figures as at 1 January 2021 accordingly).



# **Chairman's Statement**

Dear Valued Shareholders:

Looking back on 2023, although the global economy experienced several negative shocks and increased geopolitical risks, the global economy still grew steadily. The China's economy is gradually moving towards a critical stage of recovery, transformation and upgrading.

In recent years, China's manganese industry has shown a trend of gradual optimization and steady improvement. China has increased its efforts to protect manganese ore resources and strengthened the supervision and management of the manganese smelting industry. At the same time, China's manganese smelting industry is also constantly optimizing to improve the quality and added value of manganese products. The Chinese government has issued a series of policies related to the manganese industry, which have played a positive role in promoting the development of China's manganese industry, strengthened the control of electrolytic manganese slag solid waste, and promoted the transformation, upgrading and cleaner production of the industry.

The year 2023 that has just passed was the first year for comprehensively implementing the spirit of the 20th National Congress of the Communist Party of China. Guided by President Xi's Thought on Socialism with Chinese Characteristics for a New Era, the Group consolidates and expands the results of thematic education, deepens the strategic deployment of the "five major business sectors", and implements the work deployment of "five grasps and one reduction", unites the employees, and overcomes various difficulties. Despite the difficulties, it has been very difficult to maintain the continued stability of production and operations. Revenue has reached a record high. Each business segment has more confidence and stamina to "withstand the cold winter and gradually develop".

## **Hard Work and Steady Progress**

The year of 2023 was also the 60th anniversary of the founding of the South Manganese Mine and the 13th anniversary of its listing in Hong Kong. On 21 December 2023, we held a simple but warm celebration at Daxin Manganese Mine, the birthplace of South Manganese. Guests and employee representatives from all walks of life gathered at the mine to review the unforgettable journey of the Company's hard work, innovation and entrepreneurship, and also look forward to the bright future of the Group. We have systematically summarized the "four major development achievements" achieved in the past sixty years, drawn up the development blueprint of the "five major business sectors", and refined the unique "six major spiritual pedigrees" of South Manganese. All walks of life have given positive praise. The morale of the majority of employees is high, and we are more confident and determined to inherit South Manganese's business and start again.

# **Substantial Contribution and Industry Responsibility**

During the year, the Group was identified as the "first batch of leading chain-owner enterprises in Guangxi" and the leading unit of the "Autonomous Region Manganese Industry Innovation Consortium"; the jointly applied "Guangxi Key Laboratory of High-Value Utilization of Manganese Resources" was approved to become a key laboratory in the autonomous region laboratory; the "South Manganese" brand ranked 435th on the list of "China's 500 Most Valuable Brands" in 2023, leading the national manganese industry; ranked among the top 50 metallurgical and mining enterprises in China Ranked 10th and 42nd among the top 100 enterprises in Guangxi, the Group has made contributions to the high-quality development of the manganese industry and local economy.

During the year, the Group as the leading unit in the industry, organized the defense against the EU's electrolytic manganese dioxide anti-dumping case, and extended the establishment of the Guangxi Manganese Industry Trade Friction Workstation to safeguard the rights and interests of the industry and reflect the industry's responsibility. We insist on maintaining the work of the Electrolytic Manganese Metal and Electrolytic Manganese Dioxide Innovation Committee, take the initiative to assume the responsibility of maintaining the safety and stability of the national manganese resource supply chain and industrial chain, and successfully hold the International Manganese Institute EPD Nanning Conference and the Manganese-based New Materials Summit Forum Shenzhen Conference, leading the promotion of sustainable and healthy development of the industry.

## Strive Actively, Take Root and Work Hard

During the year, we used the spirit of "fighting" to overcome difficulties and expand the market, and the market share of EMD further increased; we used the spirit of "enterprising" to build a strategic platform for the development of new energy materials, and established Wuxiang Lake Research Institute and Guangxi South Manganese International New Energy Technology Co., Ltd. Using a "pragmatic" style to steadily promote the improvement of environmental protection governance, the foundation of green development is more solid; using "work hard" tenacity to promote the development of Zunyi Company out of difficulties, leasing the production of electrolytic manganese metal, achieving zero breakthroughs in resuming work and production.

During the year, Huiyuan Manganese was awarded the title of "National Green Factory" and "National Intellectual Property Demonstration Enterprise", Daxing Dameng Co., Ltd and Guangxi South Manganese International New Energy Technology Co., Ltd. were awarded the title of "Autonomous Region Safety Culture Construction Demonstration Enterprise", and Dameng Investment Co., Ltd is the first pure trading enterprise in Nanning to pass the AEO advanced certification. Several members of the group have been awarded the Guangxi Zhuang Autonomous Region May 1st Labor Medal, May 1st Labor Certificate, and Worker Pioneer Award collectively.

# Looking Forward to The Future, The Mission is Far from Completion

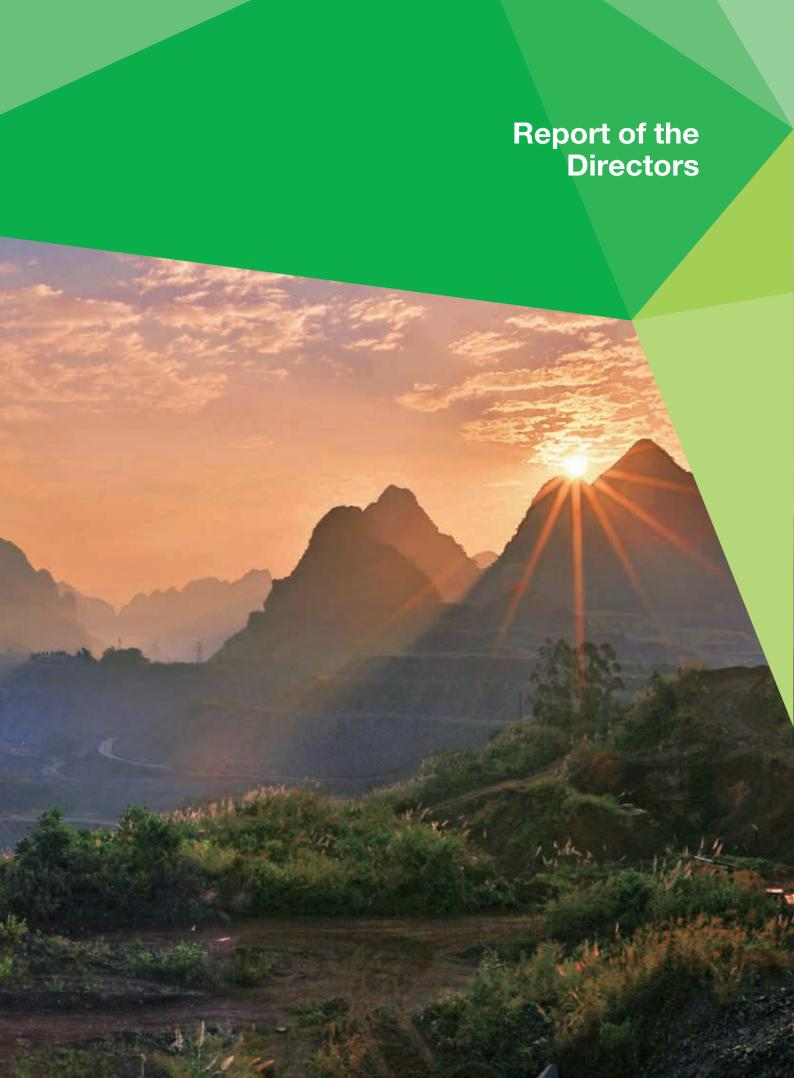
At the moment of harvest, we should not forget the hard work and sweat. These achievements are the result of the hard work and united hard work of all employees. On behalf of the Board of Directors, I would like to express my sincere gratitude to all directors, management and all employees for their united efforts, concerted efforts and hard work. I would also like to express my sincere gratitude to all shareholders, customers and business partners for their continued trust and support of the Group this year!

The year 2024 marks the 75th anniversary of the founding of China and is a critical year for achieving the goals and tasks of the 14th Five-Year Plan. We will continue to thoroughly implement President Xi's major strategic requirements for Guangxi, "emancipate the mind, innovate and seek change, strive for strength and open development towards the sea", and seize the major development opportunities of "becoming the largest manganese-based new energy material base in the country", with a confident attitude of starting again after 60 years of innovation and entrepreneurship, overcoming difficulties, seizing every day, putting the Group's major decisions and deployments into action and seeing results. I believe that with the joint efforts of everyone, we will be able to leap forward and move forward bravely!

#### Li Weijian

Chairman

19 March 2024



The Directors are pleased to present their report and the audited financial statements for the year ended 31 December 2023.

## **Principal Activities**

The principal activity of the Company is investment holding. The principal activities of the Group are manganese mining and ore processing in the PRC and Gabon and downstream processing operations in the PRC, as well as trading of manganese ores, manganese alloy and related raw materials, details of which are set out in notes 1 and 5 to the financial statements. There were no significant changes in the nature of the Group's principal activities during the year.

#### **Business Review**

Business review comprising a fair review of the Group's business, description of our principal risks and uncertainties, important events subsequent to the year end and our likely future business developments have been set out in the section headed "Management Discussion and Analysis" of this annual report, inclusive of an analysis of the Group's performance during the year using financial key performance indicators set out in the box headed "Financial Highlights" therein.

As with other natural resources and mineral processing companies, the Group's operations create hazardous and non-hazardous waste, effluent emissions into the atmosphere, as well as water, soil and safety concerns for its workforce. Consequently, the Group is required to comply with a range of health, safety and environmental laws and regulations. The Group believes that its operations are in compliance with all material respects with the applicable health, safety and environmental legislations of the People's Republic of China and Gabon. The Group regularly reviews and updates its health, safety and environmental management practices and procedures to ensure where feasible that they comply, or continue to comply, with best international standards. Our goal is to facilitate the gradual improvement of environmental indicators, while taking into account practical possibilities and social and economic factors.

Compliance procedures are in place to ensure adherence to the relevant laws and regulations in particular, those having a significant impact on the Group. The Board keeps reviewing and monitoring the Group's policies and practices on compliance with legal and regulatory requirements. Any new enactment of or changes in the relevant laws and regulations would be communicated to the relevant departments and staff to ensure compliance. Reminders on the compliance would also be sent out regularly where necessary.

Further discussions on the Company's environmental policies and performance and its compliance with the relevant laws and regulations can be found in the Environmental, Social and Governance Report and our relationship with employees can be found in the Human Resources Report. Discussions and information therein forms part of this Report of the Directors.

#### **Results and Dividends**

The Group's profit for the year ended 31 December 2023 and the Group's financial position at that date are set out in the financial statements on pages 104 to 182.

The Board does not recommend the payment of any dividend for the year.

# Property, Plant and Equipment and Investment Properties

Details of movements in the property, plant and equipment, and investment properties of the Group during the year are set out in notes 14 and 15 to the financial statements respectively.

# **Share Capital and Share Options**

The Share option scheme of the Company has been ended on 25 October 2020 and all the share options have been lapsed with affect from 10 January 2021.

## **Pre-emptive Rights**

There are no provisions for pre-emptive rights under the Bye-laws or the laws of Bermuda which would oblige the Company to offer new shares on a pro rata basis to existing shareholders.

# Purchase, Redemption or Sale of Listed Securities of the Company

Neither the Company, nor any of its subsidiaries purchased, redeemed or sold any of the Company's listed securities during the year.

#### **Reserves**

Details of movements in the reserves of the Group during the year are set out in the consolidated statement of changes in equity and note 30 to the financial statements.

#### **Borrowings**

Details of borrowings (inclusive of interest-bearing bank and other borrowings) of the Group as at 31 December 2023 are set out in note 26 to the financial statements.

#### **Management Contracts**

No contracts concerning the management and administration of the whole or any substantial part of the business of the Company were entered into or existed during the year ended 31 December 2023.

#### **Distributable Reserves**

The Company's reserves available for distribution is its contributed surplus amounting to HK\$2,618,617,000 as at 31 December 2023 and such sum is available to be applied by the Company including but not limited to, elimination of accumulated losses of the Company which amounted to HK\$476,337,000 as at 31 December 2023 and payment of dividends to Shareholders.

#### **Charitable Donations**

During the year, the Group made charitable and other donations totalling HK\$2,539,000 (2022: HK\$2,536,000).

## **Major Customers and Suppliers**

During the year, sales to the Group's five largest customers accounted for 17.4% of the total sales for the year and sales to the largest customer included therein amounted to 4.1%. Purchases from the Group's five largest suppliers, amounted to 18.3% of the total purchases for the year and purchase from the largest supplier included therein amounted to 4.2%.

As far as the Directors are aware, none of the Directors of the Company or any of their associates or any shareholders (which, to the best knowledge of the Directors, own more than 5% of the Company's issued share capital) had any beneficial interest in the Group's five largest customers and suppliers.

#### **Directors**

The Directors of the Company during the year ended 31 December 2023 and up to the date of this annual report are:

#### **Executive Directors**

Mr. Li Weijian (Chairman and Chief Executive Officer)

Mr. Zhang He Mr. Xu Xiang

Mr. Li Junji

#### Non-executive Directors

Ms. Cui Ling

Mr. Pan Shenghai

#### Independent non-executive Directors

Mr. Zhang Yupeng

Mr. Yuan Mingliang

Mr. Lo Sze Hung

# **Directors' and Senior Management's Biographies**

The biographical details of the Directors of the Company and the senior management of the Company are set out on pages 44 to 47 of this annual report.

#### **Directors' Service Contracts**

None of the Directors has a service contract with the Company which is not determinable by the Company within one year without payment of compensation, other than statutory compensation.

#### **Directors' Remuneration**

Directors' remuneration is determined by the Board with reference to the recommendations made by the Remuneration Committee. The Group's remuneration policy seeks to provide fair market remuneration in a form and value to attract, retain and motivate high quality staff. Remuneration packages are set at levels to ensure comparability and competitiveness with other companies in the industry and market competing for a similar talent pool. Emoluments are also based on an individual's knowledge, skill, time commitment, responsibilities and performance and by reference to the Group's profits and performance.

Details of the remuneration of the Directors are set out in note 9 to the financial statements.

#### **Directors' Interests in Contracts**

Save as disclosed in this annual report and hereinbelow and so far as is known to the Directors, (i) none of the Directors was directly or indirectly interested in any business that constitutes or may constitute a competing business of the Company during the year and (ii) none of the Directors or their respective associates was materially interested in any contract or arrangement which is significant in relation to the businesses of the Group taken as a whole during the year.

Ms. Cui Ling is a dispatch director and Chief Financial Officer of Guangxi Dameng and Mr. Pan Shenghai is the vice general manager of Guangxi Dameng. Guangxi Dameng is a state-owned company with manganese ore mining and processing, battery producing, machinery engineering, accessories manufacturing, investment operation and export and import trade. Pursuant to the right of first refusal agreement dated 3 November 2010, Guangxi Dameng granted the right of first refusal to the Company to acquire all the equity interest it holds in Rainbow Minerals Pte. Limited which in turn holds certain manganese and iron mines in South Africa.

Each of the above directors had abstained from voting on the transactions entered into between the Group and Guangxi Dameng and/or their respective subsidiaries (as the case may be) (if any) during the year.

## **Permitted Indemnity Provision**

Pursuant to the Bye-laws of the Company, the Directors, auditors and other officers of the Company shall be entitled to be indemnified and secured harmless out of the assets of the Company from and against all actions, costs, charges, losses, damages and expenses which they or any of them shall or may incur or sustain by reason of any act done, concurred in or omitted in or about the execution of their duty or supposed duty in their respective offices. Such provisions were in force throughout the year ended 31 December 2023 and are currently in force.

The Company has arranged for appropriate insurance cover for Directors' liabilities in respect of legal actions that may be brought against the Directors during the year ended 31 December 2023.

# Directors' and Chief Executive's Interests in Shares and Underlying Shares and Debentures

As at 31 December 2023, so far as is known to any Directors, none of the Directors or chief executives of the Company had any interests or short positions in shares, underlying shares and debentures of the Company or its associated corporations (within the meaning of Part XV of the SFO, which were required (a) to be notified to the Company and the Hong Kong Stock Exchange pursuant to Divisions 7 and 8 of Part XV of the SFO (including interests and short positions which they were taken or deemed to have under such provisions of the SFO), or (b) to be entered into the register required to be kept by the Company pursuant to section 352 of the SFO, or (c) to be notified to the Company and the Hong Kong Stock Exchange pursuant to the Model Code.

#### **Directors' Rights to Acquire Interests or Debentures**

Save as disclosed in this annual report, at no time during the year ended 31 December 2023 was the Company or any of its subsidiaries or its holding company or any of the subsidiaries of the Company's holding company a party to any arrangement to enable the Directors or their associates (as defined in the Listing Rules) to acquire benefits by means of the acquisition of shares in, or debentures of, the Company or any other body corporate.

#### **Share Option Scheme**

On 26 October 2010, the Company adopted a Share Option Scheme under which the Board was entitled, during the ten years ended 25 October 2020, to allot share options to eligible persons. The purpose of the scheme is to provide incentive or reward to eligible persons (including full time or part time employees, executive Directors, non-executive Directors and independent non-executive Directors of our Group) for their contribution to, and continuing efforts to promote the interests of, our Company and to enable our Company and its subsidiaries to recruit and retain high-caliber employees.

The subscription price for Shares under the Share Option Scheme shall be determined by the Board in its absolute discretion but in any event shall not be less than the highest of:

- the closing price of the Shares as stated in the daily quotations sheet issued by the Stock Exchange on the date of grant which must be a business day;
- (2) the average closing price of the Shares as stated in the daily quotations sheets issued by the Stock Exchange for the five business days immediately preceding the date of grant; and
- (3) the nominal value of the Shares.

The maximum number of Shares which may be issued upon exercise of all options to be granted under the Share Option Scheme and options under any other share option schemes of the Company shall not, in the absence of Shareholders' approval, in aggregate exceed 10% in nominal amount of the aggregate of Shares in issue on the listing date.

The maximum number of Shares issued and to be issued upon exercise of the Options granted to each Grantee under the Share Option Scheme (including both exercised and outstanding Options) in any 12 month period shall not (when aggregated with any Shares subject to options granted during such period under any other share option schemes of the Company other than those options granted pursuant to specific approval by the Shareholders in general meeting) exceed 1% of the Shares in issue for the time being. There is no requirement that an option must be held for any minimum period before it can be exercised.

All the share options have been lapsed with effect from 10 January 2021.

Save as disclosed herein and in the section headed "Substantial Shareholders and Other Person's Interests in Shares and Underlying Shares" below and so far as is known to the Directors, as at 31 December 2023:

- (i) none of the Directors or chief executive of the Company had an interest or a short position in the shares, underlying shares or debentures of the Company or any of its associated corporations (within the meaning of Part XV of the SFO) which are required to be notified to the Company and the Stock Exchange pursuant to Divisions 7 and 8 of Part XV of the SFO (including interests and short positions which they are deemed or taken to have under such provisions of the SFO) or which are required, pursuant to Section 352 of the SFO, to be entered in the register referred to therein or which are required, pursuant to the Model Code, to be notified to the Company and the Stock Exchange; and
- (ii) none of the Directors was a director or employee of a company which had an interest or a short position in Shares or underlying Shares which would fall to be disclosed to the Company under the provisions of Divisions 2 and 3 of Part XV of the SFO.

## Substantial Shareholders' and Other Persons' Interests in Shares and Underlying Shares

As at 31 December 2023, according to the register kept by the Company pursuant to Section 336 of the SFO and, so far as is known to the Directors, the persons or entities who had an interest or a short position in the shares or underlying shares of the Company which would fall to be disclosed to the Company under the provisions of Divisions 2 and 3 of Part XV of the SFO or who were, directly or indirectly, interested in 5% or more of the nominal value of any class of share capital carrying rights to vote in all circumstances at general meetings of the Company, or of any other company which is a member of the Group, or in any options in respect of such share capital are as follows:

Name	Notes	Capacity and nature of interest	Number of ordinary shares held (a)	Approximate percentage of the Company's issued share capital	Number of share options held
Sun Mingwen	(b)	Through a controlled corporation	994,260,000 (L)	29.00	_
Youfu Investment Co., Ltd	(b)	Directly beneficially interested	994,260,000 (L)	29.00	-
Guangxi Dameng Manganese Industrial Co., Ltd	(c)	Through a controlled corporation	776,250,000 (L)	22.64	-
Huanan Dameng Investments Limited	(c)	Through a controlled corporation	776,250,000 (L)	22.64	_
Guinan Dameng International Resources Limited	(c)	Directly beneficially interested	776,250,000 (L)	22.64	_
Ma Xuedong	(d)	Through a controlled corporation	184,740,000 (L)	5.39	_
Feng Xiang Investment Co., Ltd.	(d)	Directly beneficially interested	184,740,000 (L)	5.39	-

#### Notes:

- (a) The letter "L" denotes the long position in such Shares.
- (b) Youfu Investment Co., Ltd. is wholly owned by Mr. Sun Mingwen.
- (c) Guinan Dameng International Resources Limited is wholly owned by Huanan Dameng Investments Limited, which is in turn wholly owned by Guangxi Dameng.
- (d) Feng Xiang Investment Co., Ltd is wholly owned by Mr. Ma Xuedong.

Save as disclosed above, as at 31 December 2023, the Company has not been notified by any persons who had interests or short positions in the shares or underlying shares of the Company which would fall to be disclosed to the Company under the provisions of Divisions 2 and 3 of Part XV of the SFO, or which were recorded in the register required to be kept by the Company under Section 336 of the SFO.

# Connected Transaction and Continuing Connected Transactions

 Continuing Connected Transactions and Revision of Annual Caps with Guangxi Dameng and its Subsidiaries

On 31 December 2020, the Company entered into the 2021 Guangxi Dameng Ore Agreement with Guangxi Dameng pursuant to which the Company (and/or its subsidiaries) agreed to purchase and Guangxi Dameng (and/or its subsidiaries) agreed to sell the High Grade Manganese Ore for the three years ending 31 December 2023. Details of the 2021 Guangxi Dameng Ore Agreement were disclosed in the announcement of the Company dated 31 December 2020.

On 21 January 2022, the Company (for itself and on behalf of its subsidiaries) entered into 2022 Guangxi Dameng Ore Agreement with Guangxi Dameng to revise the annual caps under the 2021 Guangxi Dameng Ore Agreement. Pursuant to 2022 Guangxi Dameng Ore Agreement, the Company (for itself and on behalf of its subsidiaries) agreed to purchase

and Guangxi Dameng (for itself and on behalf of its subsidiaries) agreed to sell High Grade Manganese Ore for the period from 21 January 2022 to 31 December 2024. Details of 2022 Guangxi Dameng Ore Agreement were disclosed in the announcement of the Company dated 21 January 2022.

On 21 January 2022, the Company entered into the 2022 Guangxi Dameng EMM Agreement with Guangxi Dameng. Pursuant to the 2022 Guangxi Dameng EMM Agreement, the Company (for itself and on behalf of its subsidiaries) agreed to purchase and Guangxi Dameng (for itself and on behalf of its subsidiaries) agreed to sell EMM for the period from 21 January 2022 to 31 December 2024. Details of 2022 Guangxi Dameng EMM Agreement were disclosed in the announcement of the Company dated 21 January 2022.

(2) Continuing Connected Transactions with Guangxi Liuzhou Gremi Intelligent Equipment Manufacturing Co., Ltd. ("Guangxi Gremi") and its Subsidiaries

On 21 January 2022, the Company entered into the 2022 Guangxi Gremi Negative Plates Agreement with Guangxi Gremi. Pursuant to the 2022 Guangxi Gremi Negative Plates Agreement, the Company (for itself and on behalf of its subsidiaries) agreed to purchase and Guangxi Gremi (for itself and on behalf of its subsidiaries) agreed to sell negative plates for the period from 21 January 2022 to 31 December 2024. Details of the 2022 Guangxi Negative Plates Agreement were disclosed in the announcement of the Company dated 21 January 2022.

During the year 2023, the amounts of transactions under the 2022 Guangxi Dameng EMM Agreement and the 2022 Guangxi Dameng Ore Agreement are as follows:

	HK\$'000
Purchase of ores from Guangxi Dameng	23,997
Purchase of raw materials from subsidiaries of Guangxi Dameng	_

During the year 2023, the amounts of transactions under the 2022 Guangxi Gremi Agreement are as follows:

HK\$'000

• Purchase of negative plates from Guangxi Gremi

The Group has followed the policies and guidelines regarding the continuing connected transactions in accordance with the Listing Rules when determining the price and terms of the transactions conducted during the year.

The independent non-executive Directors of the Company have reviewed the continuing connected transactions set out above and have confirmed that these continuing connected transactions were entered into (i) in the ordinary and usual course of business of the Group; (ii) on normal commercial terms or better; and (iii) in accordance with the relevant agreements governing them on terms that are fair and reasonable and in the interests of the shareholders of the Company as a whole.

RSM Hong Kong, the Company's auditor, was engaged to report on the Group's continuing connected transactions in accordance with Hong Kong Standard on Assurance Engagements 3000 (Revised) Assurance Engagements Other Than Audits or Reviews of Historical Financial Information and with reference to Practice Note 740 (Revised) Auditor's Letter on Continuing Connected Transactions under the Hong Kong Listing Rules issued by the Hong Kong Institute of Certified Public Accountants. RSM Hong Kong have issued their unqualified letter containing their findings and conclusions in respect of the continuing connected transactions disclosed above by the Group in accordance with Rule 14A.56 of the Listing Rules.

The Company has complied with the applicable requirements under the Listing Rules in respect of connected transactions and continuing connected transactions engaged in by the Group during the year 2023.

## **Sufficiency of Public Float**

As at the date of this annual report, based on information that is publicly available to the Company and within the knowledge of the Directors, at least 25% of the Company's total issued share capital are held by the public.

#### **Auditor**

RSM Hong Kong shall retire and a resolution for their reappointment as auditor of the Company will be proposed at the forthcoming 2024 AGM.

ON BEHALF OF THE BOARD

#### Li Weijian

Chairman and Chief Executive Officer

Hong Kong 19 March 2024





# **Financial Review**

	2023	2022	Increase/(de	ecrease)
	HK\$'000	HK\$'000	HK\$'000	%
Revenue	17,133,960	16,031,885	1,102,075	6.9
Gross profit Gross profit margin	934,147 5.5%	1,372,332 8.6%	(438,185) N/A	(31.9) (3.1)
Operating profit Impairment losses on property, plant and equipment	123,668	514,169	(390,501)	(75.9)
and intangible assets Impairment losses on financial assets, net Share of profits and losses of associates	(8,931) (4,807)	(119,737) (164) 611	(119,737) 8,767 (5,418)	(100.0) 5,345.7 (886.7)
Profit before tax Income tax expense	109,930 (37,544)	394,879 (52,565)	(284,949) (15,021)	(72.2) (28.6)
Profit for the year	72,386	342,314	(269,928)	(78.9)
Profit for the year attributable to owners of the Company Profit for the year attributable to	64,144	336,091	(271,947)	(80.9)
non-controlling interests	8,242	6,223	2,019	32.4
	72,386	342,314	(269,928)	(78.9)

## **Financial Highlights**

- Revenue amounted to HK\$17,134.0 million in 2023, representing an increase of 6.9% from HK\$16,031.9 million in 2022.
- Gross profit amounted to HK\$934.1 million in 2023, representing a decrease of 31.9% from HK\$1,372.3 million in 2022. Gross profit margin was 5.5% in 2023, representing a decrease of 3.1 percentage points from 8.6% in 2022.
- Profit attributable to owners of the Company was HK\$64.1 million in 2023 (2022: HK\$336.1 million).
- As at 31 December 2023, net gearing ratio increased to 121.9% (2022: 90.1%).

#### Overview

In 2023, the global economy remained relatively stagnant. Western countries and enterprises were adapting to new norms from post-pandemic era with high borrowing costs, rising costs of productions and expecting more cautious consumptions from people. To contain inflation, the prolonged and higher-than-expected interest rate increase in Western countries delayed the economic recovery. The regional outbreak of Israel-Hamas war and the Red Sea crisis by the end of the year 2023 added further uncertainties in political and economic aspects globally. All these factors increased the burdens of corporations and the pace of economic recovery becomes more uncertain.

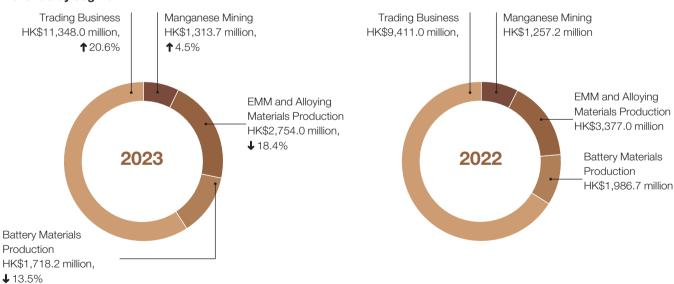
Steel sector is our major downstream industry, its demand for our EMM Products largely arising from consumptions within China. In 2023, owing to the credit crisis of certain property developers in China, the property development sector remained stagnant and the demand for steels was at low level amid the PRC government has added stimulus to the economy by easing the interest rate, removing purchase restrictions on properties in certain areas and encouraging consumptions. Therefore, the average selling price of our EMM Products for 2023 decreased by 33.3% to HK\$13,556 per tonne (2022: HK\$20,322 per tonne). The gross profit ratio of EMM Products decreased by 3.6 percentage points to 12.4% in 2023 (2022: 16.0%) and the gross profit contribution of EMM Products decreased by 32.8% to HK\$259.4 million in 2023 (2022: HK\$385.8 million).

In 2023, our production of major battery materials, EMD had achieved an encouraging result. After years of development, the supply chain for battery materials especially for electric vehicles in China became well established, complete and irreplaceable. The Group began investing in battery materials since more than a decade ago, now being the largest EMD manufacturer in China, was benefitting from the boost of demands for electric vehicles in recent years. Also, as supported by our self-owned ore resources, the Group continued to enjoy the costs advantage from our internal supply of manganese ores from our Gabon Bembélé Manganese Mine. In the long term, the Group remains optimistic about this business segment and will continue to focus on seizing market share, securing raw materials supplies, strengthening product research and development, further upgrading our EMD production plants and expanding our production to other battery material products. In 2023, the average selling price of EMD decreased by 5.5% to HK\$15,725 per tonne (2022: HK\$16,644 per tonne), the gross profit ratio decreased by 2.6 percentage points to 44.4% (2022: 47.0%) and the gross profit contribution of EMD recorded a decrease of 11.0% to HK\$549.7 million (2022: HK\$617.4 million). On the other hand, our production of lithium manganese oxide recorded a gross loss of HK\$80.7 million in 2023 (2022: gross profit of HK\$82.3 million) because of decrease of the selling price in 2023 which in line with sharp decrease in price of its major raw material lithium carbonate.

In summary, mainly due to decrease in gross profit contribution from EMM Products, EMD and lithium manganese oxide, the Group's operating profit for 2023 decreased by 75.9% to HK\$123.7 million (2022: HK\$514.2 million). All in all, the earnings before interest, taxes, depreciation and amortisation ("EBITDA") for 2023 decreased by 25.6% to HK\$780.2 million (2022: HK\$1,048.0 million) and the profit attributable to owners of the Company in 2023 was HK\$64.1 million (2022: HK\$336.1 million).

# Comparison with 2022

#### Revenue by segment



In 2023, the Group's revenue was HK\$17,134.0 million (2022: HK\$16,031.9 million), representing an increase of 6.9% as compared with 2022. The increase was mainly due to (a) increase in sales volume from Gabon ore; and (b) increase in sales revenue from trading business.

In 2023, the revenue of our EMM Products accounted for 12.3% (2022: 15.0%) of our total revenue.

# Manganese mining segment

	Sales Volume (tonnes)	Average Selling Price (HK\$/tonne)	Revenue (HK\$'000)	Unit Cost of Sales (HK\$/tonne)	Cost of Sales (HK\$'000)	Gross Profit (HK\$'000)	Gross Profit Margin (%)
Year 2023							
Gabon ore Manganese concentrate Natural discharging	1,379,676 288,739	857 379	1,182,462 109,375	743 316	1,025,556 91,347	156,906 18,028	13.3 16.5
manganese powder and sand	8,374	2,607	21,828	609	5,103	16,725	76.6
Total	1,676,789	783	1,313,665	669	1,122,006	191,659	14.6
Year 2022							
Gabon ore Manganese concentrate Natural discharging manganese powder	1,077,246 240,023	1,061 422	1,143,053 101,400	865 317	932,349 76,058	210,704 25,342	18.4 25.0
and sand	3,795	3,364	12,767	642	2,438	10,329	80.9
Total	1,321,064	952	1,257,220	765	1,010,845	246,375	19.6

In 2023, revenue of manganese mining segment increased by 4.5% to HK\$1,313.7 million (2022: HK\$1,257.2 million) mainly attributable to increase in sales volume of Gabon ore as the Group has ramped up the mining operations of Bembélé Manganese Mine. The gross profit of manganese mining segment amounted to HK\$191.7 million in 2023 (2022: HK\$246.4 million).

During the year 2023, manganese mining segment recorded a profit of HK\$160.0 million (2022: HK\$73.4 million). The increase was mainly because impairment losses on mining rights of HK\$119.7 million was recognised in 2022 while nil was recorded in 2023.

## EMM and alloying materials production segment

							Gross
	Sales	Average		<b>Unit Cost</b>	Cost of	Gross	Profit/(Loss)
	Volume	Selling Price	Revenue	of Sales	Sales	Profit/(Loss)	Margin
	(tonnes)	(HK\$/tonne)	(HK\$'000)	(HK\$/tonne)	(HK\$'000)	(HK\$'000)	(%)
Year 2023							
EMM	141,577	13,495	1,910,649	11,840	1,676,225	234,424	12.3
Manganese briquette	13,323	14,196	189,129	12,318	164,117	25,012	13.2
	154,900	13,556	2,099,778	11,881	1,840,342	259,436	12.4
Alloy Products	80,782	7,820	631,676	8,136	657,238	(25,562)	(4.0)
Others	65,000	347	22,575	345	22,426	149	0.7
Total	300,682	9,159	2,754,029	8,381	2,520,006	234,023	8.5
Year 2022							
EMM	105,835	19,588	2,073,148	16,968	1,795,843	277,305	13.4
Manganese briquette	12,665	26,453	335,028	17,885	226,511	108,517	32.4
	118,500	20,322	2,408,176	17,066	2,022,354	385,822	16.0
Alloy Products	106,612	8,491	905,260	8,456	901,469	3,791	0.4
Others	9,574	6,644	63,611	5,949	56,956	6,655	10.5
Total	234,686	14,390	3,377,047	12,701	2,980,779	396,268	11.7

Revenue of EMM and alloying materials production segment decreased by 18.4% to HK\$2,754.0 million in 2023 (2022: HK\$3,377.0 million) mainly attributable to the followings:

- (a) EMM Products continued to be our major products in terms of revenue and its average selling price recorded a decrease of 33.3% to HK\$13,556 per tonne (2022: HK\$20,322 per tonne). The sales volume of EMM Products increased by 30.7% to 154,900 tonnes in 2023 (2022: 118,500 tonnes). Both the sales volume and average selling price were restoring to a more reasonable level as the logistics and productions resumed to normal from pandemic in 2022.
- (b) The revenue of Alloy Products decreased by 30.2% to HK\$631.7 million (2022: HK\$905.3 million) mainly attributable to decrease in sales volume by 24.2% to 80,782 tonnes in 2023 (2022: 106,612 tonnes). A gross loss was incurred in 2023 mainly because the Group transformed certain of its production lines of silicomanganese alloy to manufacture ferromanganese in 2023, which increased the unit cost of production in the initial setup period.

As a result of decrease in average selling prices of EMM Products and Alloy Products, the gross profit contribution of EMM and alloying materials production segment decreased by 40.9% to HK\$234.0 million (2022: HK\$396.3 million) and the EMM and alloying materials production segment recorded a profit of HK\$45.8 million (2022: HK\$180.2 million), representing a decrease of 74.6%.

# **Battery materials production segment**

	Sales Volume (tonnes)	Average Selling Price (HK\$/Tonne)	Revenue (HK\$'000)	Unit Cost of Sales (HK\$/Tonne)	Cost of Sales (HK\$'000)	Gross Profit/ (Loss) (HK\$'000)	Gross Profit/ (Loss) Margin (%)
Year 2023							
EMD	78,779	15,725	1,238,795	8,747	689,084	549,711	44.4
Manganese sulfate	30,054	3,119	93,728	2,391	71,847	21,881	23.3
Lithium manganese oxide	5,618	68,654	385,700	83,018	466,396	(80,696)	(20.9)
NCM	-	-	-	-	-	-	-
Total	114,451	15,013	1,718,223	10,724	1,227,327	490,896	28.6
Year 2022							
EMD	78,981	16,644	1,314,574	8,828	697,208	617,366	47.0
Manganese sulfate	17,967	3,999	71,855	4,417	79,365	(7,510)	(10.5)
Lithium manganese oxide	6,020	99,597	599,574	85,933	517,314	82,260	13.7
NCM	3	219,667	659	101,667	305	354	53.7
Total	102,971	19,293	1,986,662	12,569	1,294,192	692,470	34.9

Revenue of battery materials production segment decreased by 13.5% to HK\$1,718.2 million (2022: HK\$1,986.7 million) and gross profit of this segment decreased by 29.1% to HK\$490.9 million (2022: HK\$692.5 million) mainly attributable to the followings:

- (a) EMD continued to be our major battery materials product and the average selling price of EMD decreased by 5.5% to HK\$15,725 per tonne (2022: HK\$16,644 per tonne). The sales volume of EMD remained relatively constant at 78,779 tonnes (2022: 78,981 tonnes).
- (b) In 2023, the average selling price of lithium manganese oxide decreased by 31.1% to HK\$68,654 per tonne (2022: HK\$99,597 per tonne) in line with sharp decrease in price of its major raw material lithium carbonate. This leads to a gross loss of lithium manganese oxide in 2023.

As a result, the battery materials production segment recorded a profit of HK\$334.2 million (2022: HK\$575.4 million), representing a decrease of 41.9%.

## Other business segment

	Revenue (HK\$'000)	Cost of Sales (HK\$'000)	Gross Profit (HK\$'000)	Gross Profit Margin (%)
Year 2023				
Trading	11,348,043	11,330,474	17,569	0.2
Year 2022				
Trading	9,410,956	9,373,737	37,219	0.4

Revenue of other business segment increased to HK\$11,348.0 million (2022: HK\$9,411.0 million), representing an increase of 20.6%.

#### **Cost of Sales**

Total cost of sales increased by 10.5% to HK\$16,199.8 million in 2023 (2022: HK\$14,659.6 million) in line with the increase of revenue.

#### **Gross Profit**

In 2023, the Group recorded a gross profit of HK\$934.1 million (2022: HK\$1,372.3 million), which represented a decrease of HK\$438.2 million from 2022, or 31.9%. The Group's overall gross profit margin was 5.5%, representing a decrease of 3.1 percentage points from 8.6% in 2022. Decreased overall gross profit margin was mainly attributable to decrease in gross profit margin of EMM Products, EMD and lithium manganese oxide.

#### **Other Income and Gains**

Other income and gains increased by 27.0% to HK\$232.7 million in 2023 (2022: HK\$183.2 million) mainly due to (a) increase in subsidy income; and (b) compensation income from our downstream customers of lithium manganese oxide for cancelling their purchase orders in 2023.

#### **Selling and Distribution Expenses**

Selling and distribution expenses decreased by 24.5% to HK\$135.5 million in 2023 (2022: HK\$179.4 million) mainly attributable to decrease in storage charges.

#### **Administrative Expenses**

Administrative expenses increased by 3.3% to HK\$644.8 million in 2023 (2022: HK\$623.9 million) mainly attributable to increase in research and development expenses on battery materials products and Alloy Products.

## Impairment Losses on Property, Plant and Equipment and Intangible Assets

Impairment losses on property, plant and equipment and intangible assets decreased in 2023 because in 2022 there were alternations of investment and expansion plans of Changgou Manganese Mine and Waifu Manganese Mine, impairment losses on mining rights of HK\$119.7 million were recognised while nil was recorded in 2023.

# Impairment Losses on Financial Assets, Net

Impairment losses on financial assets amounted to HK\$8.9 million in 2023 (2022: HK\$0.2 million) mainly arising from our long-aged battery materials products customers.

#### **Finance Costs**

In 2023, the Group's finance costs increased by 9.9% to HK\$243.2 million (2022: HK\$221.3 million) mainly attributed to (a) increase in interest on notes receivable discounting; and (b) increase in overall borrowings.

#### Other Expenses, Net

Other expenses, net mainly represents foreign exchange loss and donations.

#### **Share of Profits and Losses of Associates**

In 2023, share of losses of associates of HK\$4.8 million (2022: profits of HK\$0.6 million) mainly represents share of losses of 16.00%-owned associate Qingdao Manganese.

#### **Income Tax Expense**

In 2023, the effective tax rate was 34.2% (2022: 13.3%), which is higher than the statutory preferential corporate income tax rate of China in which the Group mainly operates because certain subsidiaries recording losses in the year did not recognise deferred tax arising from such losses for prudence. A reconciliation of the income tax expense at the statutory rate to that at the effective tax rate has been set out in note 11 to the financial statements.

#### **Profit Attributable to Owners of the Company**

For 2023, the Group's profit attributable to owners of the Company was HK\$64.1 million (2022: HK\$336.1 million).

#### **Earnings per Share**

For 2023, earnings per share attributable to owners of the Company was HK\$0.0187 (2022: HK\$0.0980).

## **Final Dividend**

The Board does not recommend the payment of any dividend for the year ended 31 December 2023 (2022: Nil).

#### **Use of Proceeds from IPO**

Up to 31 December 2023, we utilised the net proceeds raised from the IPO in accordance with the designated uses set out in the Prospectus as follows:

De	scription	Amount designated in Prospectus (HK\$ Million)	Amount utilised up to 31.12.2023 (HK\$ Million)	% utilised	Amount utilised up to 31.12.2022 (HK\$ Million)	% utilised
1	Expansion project at Daxin EMD Plant	79	79	100.0%	79	100.0%
2	Expansion project of underground mining					
	and ore processing at Daxin Mine	278	278	100.0%	278	100.0%
3	Expansion and construction projects of					
	our EMM production facilities	516	516	100.0%	516	100.0%
4	Construction project at Chongzuo Base	59	59	100.0%	59	100.0%
5	Development of Bembélé Manganese Mine					
	and associated facilities	119	119	100.0%	119	100.0%
6	Technological improvement and renovation					
	projects at our production facilities	40	40	100.0%	40	100.0%
7	Acquisition of mines and mining rights	397	315	79.3%	308	77.6%
8	Repayment on a portion of our bank borrowings	297	297	100.0%	297	100.0%
9	Working capital and other corporate purposes	198	198	100.0%	198	100.0%
	Total	1,983	1,901	95.9%	1,894	95.5%

As at 31 December 2023, proceeds from IPO designated for acquisition of mines and mining rights to the extent of HK\$82.0 million was not yet utilised. According to the Prospectus, the proceeds shall be used for the acquisition of mines, mining rights in relation to mines with identified mining resources or related production facilities. During the year 2023, HK\$6.9 million was utilised and paid to the PRC government to extend the mining right of Changgou Manganese Mine. Annual progress payment of approximately RMB6.2 million from the year 2024 to 2032 are required to pay to the PRC government for the extension of Changgou Manganese Mine. Therefore, the unutilised proportion of IPO proceeds of HK\$82.0 million is expected to be fully utilised on or before the year ending 31 December 2032. The unutilised portion of IPO proceeds continues to be maintained in deposits with licensed banks.

## **Liquidity and Financial Resources**

#### Cash and bank balances

As at 31 December 2023, the currency denomination of the Group's cash and bank balances including pledged deposits and restricted deposits were as follows:

Currency Denomination	2023 HK\$ million	2022 HK\$ million
Denominated in:		
RMB	1,259.7	1,552.2
HKD	2.6	0.9
USD	25.9	49.4
XAF	2.9	3.7
EUR	0.1	0.1
	1,291.2	1,606.3

As at 31 December 2023, our cash and bank balances including pledged deposits and restricted deposits were HK\$1,291.2 million (2022: HK\$1,606.3 million) while the Group's borrowings amounted to HK\$5,120.6 million (2022: HK\$4,460.4 million). The Group's borrowings net of cash and bank balances amounted to HK\$3,829.4 million (2022: HK\$2,854.1 million).

To manage liquidity risk, the Group continues to monitor current and expected liquidity requirements to secure sufficient balance of cash in the short and long terms as well as facilities from banks and financial institutions.

#### Other major changes in working capital

- (a) At 31 December 2023, prepayments, other receivables and other assets classified under current assets increased by 32.7% to HK\$1,832.4 million (2022: HK\$1,380.9 million). It was mainly attributable to (i) increase in purchase deposits for manganese ores; and (ii) increase in value-added tax receivables in China.
- (b) At 31 December 2023, trade and notes payables decreased by 32.6% to HK\$1,448.9 million (2022: HK\$2,148.9 million) mainly attributable to settlement of trade and notes payables balance due by the end of the year 2023.

#### **Net current liabilities**

As at 31 December 2023, the Group's net current liabilities increased to HK\$891.3 million (2022: HK\$746.3 million). The increase in net current liabilities as more long-term loans became due within one year and classified as current liabilities.

## **Bank and other Borrowings**

As at 31 December 2023, the Group's borrowing structure and maturity profile were as follows:

Borrowing structure	2023	2022
	HK\$ million	HK\$ million
Secured borrowings (including lease liabilities)	813.1	841.3
Unsecured borrowings	4,307.5	3,619.1
	5,120.6	4,460.4
Maturity profile	2023	2022
Maturity profile	HK\$ million	HK\$ million
Repayable:		
On demand or within one year	4,162.8	3,266.9
After one year and within two years	260.4	735.7
After two years and within five years	697.4	457.8
	5,120.6	4,460.4
Currency denomination	2023	2022
ouncile, denominated	HK\$ million	HK\$ million
Denominated in:		
RMB	5,117.1	4,147.4
USD	0.4	312.0
HK\$	3.1	1.0
	5,120.6	4,460.4

As at 31 December 2023, borrowings as to the amounts of HK\$4,704.9 million (2022: HK\$3,534.7 million) and HK\$415.7 million (2022: HK\$925.7 million), carry fixed and floating rate interest respectively. The fixed rate borrowings carry interest at rates ranging from 0.8% to 6.3%. The floating rate borrowings comprise RMB denominated loans carrying interest at a premium up to 260 basis points above the China Loan Prime Rate.

Overall, aggregate borrowings increased to HK\$5,120.6 million (2022: HK\$4,460.4 million). The Group is continuing to explore various means including short-term or medium-term notes to improve borrowing structure in terms of interest rate level and repayment terms.

## Charge on group assets

As at 31 December 2023, (a) right-of-use assets of HK\$29.0 million (2022: HK\$40.7 million) related to property, plant and equipment were held under leases; (b) bank balances of HK\$289.2 million (2022: HK\$430.8 million) were pledged to secure certain of the Group's bank acceptance notes payable and bank borrowings; (c) property, plant and equipment and leasehold lands of HK\$579.9 million (2022: HK\$616.5 million) and trade receivables of HK\$45.8 million (2022: HK\$42.4 million) were pledged to secure certain of the Group's bank and other borrowings; and (d) bank balances of HK\$26.5 million (2022: Nil) were restricted to secure certain potential claims from disputes with customers.

#### **Major Guarantees**

As at 31 December 2023, the outstanding bank loan of an associate, in which the Group has a 33% equity interest, was secured by the associate's lands and property, plant and equipment and guaranteed by the Group and the associate's holding company, according to their respective shareholding percentage on a several basis.

As at 31 December 2023, the associate's banking facilities guaranteed by the Group and the associate's holding company amounted to RMB800.0 million (equivalent to HK\$882.8 million) (2022: RMB800.0 million, equivalent to HK\$904.4 million) and were utilised to the extent of RMB552.4 million (equivalent to HK\$609.6 million) as at 31 December 2023 (2022: RMB554.9 million, equivalent to HK\$627.3 million).

## **Key Financial Ratios of the Group**

			2023	2022
Current ratio			0.88	0.89
Quick ratio			0.64	0.63
Net gearing ratio			121.9%	90.1%
Current ratio	=	balance of current assets at the end of the year/balance of current liabilities at the end of the year		
Quick ratio	=	(balance of current assets at the end of the year – balance of inventories at the end of the year)/balance of current liabilities at the end of the year		
Net gearing ratio	=	Calculated as net debt divided by equity attributable to owners of the Company. Net debt is defined as the sum of interest-bearing bank and other borrowings less cash and cash equivalents, pledged deposits and restricted deposits		

At 31 December 2023, current ratio and quick ratio remained relatively constant as compared with 2022. Net gearing ratio increased as more cash was utilised to settle trade and notes payables due by the end of the year 2023.

## Liquidity risk and going concern basis

The Group monitors its risk to a shortage of funds on an on-going basis by closely monitoring the maturity of both its financial instruments and financial assets and projected cash flows from operations. The Group's objective is to maintain sufficient working capital to finance its operations and meet its financial obligation as and when they fall due. At the same time, the Group will strive a balance between continuity of funding and flexibility through the use of short-term and long-term bank loans, finance leases, other interest-bearing borrowings and short-term and medium-term notes, taking also into account of the different pricing of various financing for each alternatives. Due consideration will also be given to equity financing alternatives.

In preparing the consolidated financial statements, the directors of the Company have given careful consideration to the future liquidity of the Group in light of the fact that the Group's current liabilities exceeded its current assets by HK\$891.3 million as at 31 December 2023. Subsequent to the year end, the Group has successfully renewed and obtained new bank loans of HK\$982.1 million during the period from 1 January 2024 up to 18 March 2024. The directors of the Company, also after taking into account of internally generated funds from its operations and the successful renewals of bank loans during the year and after the reporting date, are of the opinion that the Group has sufficient working capital for its present requirements for the next twelve months from the end of the reporting period. Accordingly, the consolidated financial statements have been prepared on a going concern basis.

#### Credit risk

The Group endeavoured to maintain strict control over its outstanding receivables to minimise credit risk. The Group's trading terms with its customers are mainly on credit, except for new customers, where payment is required either in advance or upon delivery. Credit periods allowed are determined according to relevant business practice and the relevant type of goods and generally are in the range of one to three months from the invoice date and cash realisation may be further extended by three to six months for those customers paying by bank acceptance notes. Overdue balances are regularly reviewed by senior management. Since the Group's trade and notes receivables related to a large number of diversified customers, there was no significant concentration of credit risk save for a customer described below. The Group normally did not hold any collateral or other credit enhancements over its trade and notes receivable balances.

As at 31 December 2023, the customer with largest balance of trade and notes receivables of the Group was a customer together with its subsidiaries ("Customer A") which is principally engaged in manganese ferroalloy production and manganese ore trading in China. As at 31 December 2023, trade receivables from Customer A was HK\$232.0 million (2022: HK\$232.5 million) and represented 31.5% (2022: 21.8%) of the Group's total trade receivables. The balance was totally overdue and fully provided at 31 December 2023. In September 2023, the Group made a claim to Customer A in the High Court of Hong Kong to request the payment due from it and in January 2024, the High Court of Hong Kong issued the judgement in favour of the Group. The Group continues to negotiate with Customer A and take legal actions when necessary to speed up collections of the debts.

#### Interest rate risk

We are exposed to interest rate risk resulting from fluctuations in interest rates on our floating rate debt. Floating interest rates are subject to interest rate changes in the China Loan Prime Rate. If the China Loan Prime Rate increases, our finance costs will increase. In addition, to the extent that we may need to raise debt financing or roll over our short-term loans in the future, any upward fluctuations in interest rates will increase the costs of new debt obligations.

## Foreign exchange risk

The Group's operations are primarily in Hong Kong, the PRC and Gabon. Foreign exchange risks for operations in each location are set out below.

- (a) In respect of our trading operations in Hong Kong, our sales and purchases are both denominated in United States dollars. In addition, Hong Kong dollars is pegged to United States dollars and hence foreign exchange risk is minimal.
- (b) In respect of our mining and downstream operations in the PRC, our products are sold to local customers in RMB and to a less extent to overseas customers in United States dollars. Major expenses of our PRC operations are denominated in RMB. Our PRC operations face minimal foreign exchange risks except for the followings:
  - The Group imported manganese ores for self-use from oversea suppliers which are denominated in United States dollars to cope with its production of alloy materials and trading purpose. In addition, certain of our purchases was financed by bank borrowings denominated in United States dollars. In order to contain the foreign currency risk in association with such purchases, the Group may enter into forward currency contracts for selected major purchases at the time of entering into the relevant purchase contracts or loan contracts to secure against exchange rate movements.
- (c) In respect of our Gabon operation, our income is substantially denominated in RMB and United States dollars and all major local expenses are denominated in RMB and XAF, which is pegged to EURO; while the freight charges are dominated in United States dollars.

#### **Business Model and Strategy**

The Group strives to be the global leading one stop and vertical integrated manganese producer while maintaining the Group's long term profitability and assets growth with adoption of flexible business model and strategy and prudent risk and capital management framework. We intend to adopt and implement the following strategies to achieve our objective:

- (a) expand and upgrade our manganese resources and reserves through exploration and enhance our strategic control of manganese resources and reserves through mergers and acquisitions;
- (b) enhance our operational efficiency and profitability; and
- (c) establish and consolidate our strategic relationships with selected major customers and industry leading partners.

## **Future Development and Outlook**

In 2023, the global inflationary pressures carried from the year 2022 still existed. Western countries prolonged and strengthened the high interest policy to contain inflation, which on the other hand cooling down investing activities globally. In China, the PRC government aimed at stimulating demand to boost its economies in order to recover from the pandemic while the credit crisis from the property development sector in China hinders both the recovery of economies and capital markets. As such, the markets were shadowed from the above uncertainties and full of challenges ahead.

Despite the above, the Group's operating performance improved significantly and sustain its profitability since 2021. The Group will continue to focus on five business segment, i.e. ore and traditional manganese-related products, new energy materials, alloying materials, supply chain logistics and integrated solid waste recycling. The Group will also continue to improve internal efficiency and management skills to reduce costs and increase productivity and competitiveness, so as to carry on the good momentum in the following years.

As the second largest EMM manufacturer and supplier in China, we integrate the aims and requirements of the government to achieve "carbon peak and carbon neutrality", work with the initiatives and plans of working committee of Metallurgical Mines' Association of China EMM Innovation Alliance ("中國治金礦山企業協會電解金屬錳創新聯盟"), strengthen the synergies of the industry with common objectives to improve and upgrade our industry, accelerate ecofriendly development and achieving sustainable development, which are achieving notable progress. The sector outlook is expected to be challenging in the year 2024 as steel manufacturers continue to face challenges, such as oversupply and rising production costs which weaken their demand for our EMM Products. To weather the storm, major players in EMM sector jointly promote and launch out measures such as production restriction to cut EMM supply and technical upgrades. The Group, pursuing our business model and strategy, continues to enhance our strategic control over manganese resources by sourcing more high grade manganese ores from overseas suppliers.

As the largest EMD manufacturer in China, we are optimistic about the development of battery materials production segment and continue to strengthen our leading position and carry out technical research and development to upgrade the quality of our battery material products including EMD and lithium manganese oxide to enhance their value and further extend the applications in electric vehicles and other electric tools and equipment. The Group will actively respond to carbon reduction targets initiated by the PRC government for the 14th Five-Year Plan period and pave the way to seize opportunities brought by such targets, including the optimization of industry structure and energy structure as well as the upgrade and replacement in the industry and the improvement of energy efficiency. It announced the "Green stimulus package" with a scale close to US\$195 billion focusing on accelerating the development of industries with established development foundation, such as new energy and electric vehicles. The rapid development of green manufacturing industries, such as new materials and new energy vehicles, will provide a vastly broad market and opportunities for one of the Group's major businesses - cathode materials for batteries (including EMD, lithium manganese oxide and high purity manganese sulfate).

#### **Five Year Financial Summary**

A summary of the results and of the assets, liabilities and non-controlling interests of the Group for the latest five financial years has been set out in the section headed "Five Year Financial Summary" of this annual report.

# Mineral and Mining Report



# **Mineral and Mining Report**

## **Resources and Reserves**

Below is the information on our mineral resources and ore reserves in accordance with JORC Code as of 31 December 2023:

# Summary of our manganese mineral resources

Mines	Ownership Percentage	JORC Resource Category	Million tonnes	Average Manganese Grade (%)	Million tonnes	Average Manganese Grade (%)
			31.12.2023	31.12.2023	31.12.2022	31.12.2022
Daxin Mine	100%	Measured Indicated	3.32 55.42	26.05 22.02	3.32 55.81	26.05 22.01
		Subtotal Inferred	58.74 0.43	22.25 21.23	59.13 0.43	22.24 21.23
		Total	59.17	22.24	59.56	22.23
Tiandeng Mine	100%	Measured Indicated	0.53 2.23	18.43 17.62	0.53 2.42	18.43 17.36
		Subtotal Inferred	2.76 3.43	17.78 14.32	2.95	17.55 14.29
		Total	6.19	15.90	6.38	15.80
Waifu Manganese Mine	100%	Measured Indicated	- -	-	- -	_ _
		Subtotal Inferred	1.54	17.52	1.54	17.52
		Total	1.54	17.52	1.54	17.52
Changgou Manganese Mine	64%	Measured Indicated	3.06 14.65	20.45 20.32	3.06 14.86	20.45 20.32
		Subtotal Inferred	17.71 3.24	20.34	17.92 3.24	20.34
		Total	20.95	20.37	21.16	20.37
Bembélé Manganese Mine	51%	Measured Indicated	4.36	- 34.68	6.60	- 35.09
		Subtotal Inferred	4.36 12.37	34.68 32.74	6.60 12.37	35.09 32.74
		Total	16.73	33.25	18.97	33.59
Total			104.58		107.61	

## Summary of our manganese ore reserves

Mines	Ownership Percentage	JORC Resource Category	Million tonnes 31.12.2023	Average Manganese Grade (%) 31.12.2023	Million tonnes 31.12.2022	Average Manganese Grade (%) 31.12.2022
Daxin Mine	100%	Proved Probable	3.10 52.96	20.72 19.22	3.10 53.35	20.72
Tiandeng Mine	100%	Proved Probable Total	56.06 0.49 2.09 2.58	19.30 15.86 16.28 16.20	56.45 0.49 2.28 2.77	19.32 15.86 16.11 16.07
Waifu Manganese Mine	100%	Proved Probable Total		- - -		- - -
Changgou Manganese Mine	64%	Proved Probable Total	3.06 14.65 17.71	20.45 20.32 20.34	3.06 14.86 17.92	20.45 20.32 20.34
Bembélé Manganese Mine	51%	Proved Probable Total	4.35	27.77 27.77	6.59 6.59	30.12
Total			80.70		83.73	

Note: The figures of the aforesaid manganese resources and manganese ore reserves are rounded to two decimal place and these figures may show apparent addition errors.

#### **Assumptions:**

The figures of the aforesaid manganese resources and manganese ore reserves are based on the following assumptions:

- (1) (a) The manganese resources and manganese ore reserves for Daxin Mine, Tiandeng Mine and Bembélé Manganese Mine are based on the estimate as per the independent technical review report as shown in the Prospectus. The decreases of the manganese resources and manganese ore reserves in the aforesaid mines during the year were largely due to mining depletion. The year end amounts have been confirmed by our internal experts.
  - (b) The manganese resources and manganese ore reserves for Changgou Manganese Mine are based on the estimate in accordance with《錳礦礦產資源儲量核實報告》(Manganese Resources Verification Report) newly prepared in July 2020. The year end amounts have been confirmed by our internal experts.
  - (c) The manganese resources and manganese ore reserves for Waifu Manganese Mine are based on the estimate in accordance with《靖西縣湖潤外伏錳礦礦產資源量核實地質報告評審意見書》(Accreditation Opinion of the Verified Geographical Resources Report of Waifu Manganese Mine, Jingxi County) dated 17 July 2004 prepared by 南寧儲偉資源有限責任公司 (Nanning Chu Wei Resources Limited Company). The year end amounts have been confirmed by our internal experts.
- (2) All material assumptions and technical parameters underpinning the estimates as stated in the aforesaid independent technical reports continue to apply and have not been materially changed.

#### Exploration, Development, and Mining Activities

#### I) Exploration

#### **Overview**

There were no significant progress in respect of our exploration works and we have not conducted any exploration drilling works in the PRC. Our main focus was to continue to carry out geological exploration work at Bembele Manganese Mine in Gabon and we have achieved certain exploration results.

#### Daxin Mine

During the year, we have not entered into any contracts or commitments in respect of exploration work or conducted any exploration work at Daxin Mine.

#### **Tiandeng Mine**

During the year, we have not entered into any contracts or commitments in respect of exploration work or conducted any exploration work at Tiandeng Mine.

#### Waifu Manganese Mine

During the year, we have not entered into any contracts or commitments in respect of exploration work or conducted any exploration work at Waifu Manganese Mine.

#### Changgou Manganese Mine

During the year, we have not entered into any contracts or commitments in respect of exploration work or conducted any exploration work at Changgou Manganese Mine.

#### Bembélé Manganese Mine

During the year, we continued the following geological exploration work at Bembélé Manganese Mine:

- (1) further research on the metallogenetic geological characteristics and metallogenetic regularity in the underground of other parts of our 40 square kilometers mining rights areas and its surrounding region;
- (2) further exploration works focusing on the geological survey within 2,000 square kilometers exploration right areas, so as to provide geological data for the detailed survey in the next step.

Save as disclosed hereinabove, we have not entered into any contracts or commitments in respect of exploration work or conducted any exploration work at Bembélé Manganese Mine during the year.

#### II) Development

#### Daxin Mine

During the year, we continued the following infrastructure works or projects at the Daxin Mine:

- (1) Our outsourced contractor continued the 400,000 tonnes/year expansion project for the underground mining at southern mining zone of Daxin Mine. As at 31 December 2023, the tunnel construction works amounted to approximately 17,613 metres in length.
- (2) Our outsourced contractor also continued the 500,000 tonnes/year underground mining project at the north-central mine section of Daxin Mine. As at 31 December 2023, the tunnel construction works amounted to approximately 22,298 meters in length.

Save as disclosed hereinabove, during the year, we have not entered into any contracts or commitments in respect of the infrastructure development (including infrastructure construction, subcontracting arrangements or purchases of equipment) or conducted any infrastructure or development work at Daxin Mine.

#### **Tiandeng Mine**

During the year, we have purchased some mining machines and related facilities in order to replace the obsolete or damaged machines or facilities.

Save as disclosed hereinabove, we have not entered into any contracts or commitments in respect of the infrastructure development (including infrastructure construction, subcontracting arrangements or purchases of equipment) or conducted any infrastructure or development work at Tiandeng Mine during the year.

#### Waifu Manganese Mine

During the year, we have not entered into any contracts or commitments in respect of the infrastructure development (including infrastructure constructions, subcontracting arrangements or purchases of equipment) or conducted any infrastructure or development work at Waifu Manganese Mine.

#### Changgou Manganese Mine

During the year, we have purchased some mining machines and related facilities in order to replace the obsolete or damaged machines or facilities.

Save as disclosed hereinabove, we have not entered into any contracts or commitments in respect of the infrastructure development (including infrastructure constructions, subcontracting arrangements or purchases of equipment) or conducted any infrastructure or development work at Changgou Manganese Mine during the year.

#### Bembélé Manganese Mine

During the year, we continued the following infrastructure works or projects at the Bembélé Manganese Mine:

- line 3 expansion project of the processing plant so as to enhance the processing capacity of Bembélé Manganese Mine;
- (2) preliminary work for the railway track extension technical transformation project of the Ndjolé transit station, so as to improve the railway transportation capacity from the mine to the Owendo port:
- (3) the preliminary environmental impact assessment of the second-phase tailings expansion project so as to improve our tailings capacity.

Save as disclosed hereinabove, we have not entered into any contracts or commitments in respect of the infrastructure development (including infrastructure constructions, subcontracting arrangements or purchases of equipment) or conducted any infrastructure or development work at Bembélé Manganese Mine during the year.

## III) Mining activities

## (1) Mining operations

#### Daxin Mine

	2023	2022
Open pit mining		
Mining production volume (thousand tonnes)	18	33
Underground mining		
Mining production volume (thousand tonnes)	922	816
Total mining production (thousand tonnes)	940	849
Average manganese grade		
Manganese carbonate ore	12.5%	12.9%
Manganese oxide ore	-	26.0%

#### **Tiandeng Mine**

	2023	2022
Open pit mining		
Mining production volume (thousand tonnes)	666	607
Average manganese grade		
Manganese carbonate ore	11.8%	11.9%
Manganese oxide ore	13.5%	12.8%

#### Waifu Manganese Mine

During the year, there were no mining production.

#### Changgou Manganese Mine

	2023	2022
Underground mining		
Mining production volume (thousand tonnes)	213	260
Average manganese carbonate grade	15.3%	15.5%

#### Bembélé Manganese Mine

	2023	2022
Open pit mining		
Mining production volume (thousand tonnes)	2,240	2,186
Average manganese oxide grade	29.0%	28.8%

Note: Figures for mining production are rounded to nearest whole number and figures for manganese grade are rounded to one decimal place and these figures may show apparent addition errors.

#### (2) Ore processing operations

#### Concentrating

Production volume (thousand tonnes)	2023	2022
Daxin Concentration Plant		
Manganese carbonate concentrate	820	586
Manganese oxide concentrate	-	53
Total	820	639
Average manganese grade of concentrate		
Manganese carbonate concentrate	18.4%	19.3%
Manganese oxide concentrate	-	25.0%
Tiandeng Concentration Plant		
Manganese carbonate concentrate	500	336
Manganese oxide concentrate	70	34
Total	570	370
Average manganese grade of concentrate		
Manganese carbonate concentrate	11.0%	11.8%
Manganese oxide concentrate	20.2%	19.7%
Bembélé Concentration Plant		
Manganese oxide concentrate	1,380	1,279
Average manganese grade of concentrate	35.0%	33.7%

#### Grinding

Production volume (thousand tonnes)	2023	2022
Daxin Grinding Plant		
Powder produced	1,013	607
Tiandeng Grinding Plant		
Powder produced	504	277

Note: Figures for concentrating and grinding are rounded to nearest whole number and the figures for manganese grade are rounded to nearest one decimal place and these figures may show apparent addition errors.

## IV) Downstream processing operations

#### (1) EMM and alloying materials

#### EMM

Our existing EMM production facilities include Daxin EMM Plant, DXML EMM Plant, Tiandeng EMM Plant and Guangxi Start EMM Plant. Details of EMM production are set out below:

Production (thousand tonnes)	2023	2022
Daxin EMM Plant	88.8	47.5
DXML EMM Plant	13.7	12.4
Tiandeng EMM Plant	42.7	27.7
Guangxi Start EMM Plant	12.1	12.7
Total	157.3	100.3

#### Manganese briquette

Production (thousand tonnes)	2023	2022
Chongzuo Branch	-	2.8
Daxin Branch	14.3	8.9
Total	14.3	11.7

#### Silicomanganese alloy

Production (thousand tonnes)	2023	2022
Qinzhou Ferroalloy Plant	41.2	38.2
Xingyi Ferroalloy Plant	72.1	70.3
Total	113.3	108.5

#### (2) Battery materials

EMD

Production (thousand tonnes)	2023	2022
Daxin EMD Plant	20.1	18.2
Huiyuan Manganese	67.5	67.5
Total	87.6	85.7

• Lithium manganese oxide

Production (thousand tonnes)	2023	2022
Chongzuo Branch	5.4	6.1

Manganese sulfate

Production (thousand tonnes)	2023	2022
Daxin Manganese Sulfate Plant	13.4	7.1
Huiyuan Manganese	16.9	10.5
Total	30.3	17.6

Ultra high purity manganese sulfate

Production (thousand tonnes)	2023	2022
Daxin Manganese Sulfate Plant	0.4	0.6
Chongzuo Branch	-	0.7
Total	0.4	1.3

Notes: All our other manganese downstream processing products are rounded to nearest one decimal place and these figures may show apparent addition errors.

## V) Exploration, Development and Mining Cost of the Group

Expenses of exploration, development and mining activities of the Group for the year ended 31 December 2023 are set out below:

(HK\$'000)

	Daxin	Tiandeng	Waifu Manganese	Changgou Manganese	Bembélé Manganese	
	Mine	Mine	Mine	Mine	Mine	Total
Exploration activities						
Purchases of assets and equipment	_	_	_	_	1,019	1,019
Drilling and analysis	_	_	_	-	_	_
Staff cost	_	_	_	_	_	_
Transportation	_	_	_	-	_	-
Sub-contracting fee	_	_	_	_	_	_
Depreciation	_	_	_	_	_	_
Others	_	-	-	_	500	500
	_	-	_	-	1,519	1,519
Development activities						
(including mine construction)						
Purchases of assets and equipment	-	4,972	-	12,780	_	17,752
Construction of mines, tunnels and roads	_	-	_	_	_	_
Staff cost	-	-	-	-	_	-
Others	1,104	_	-	-	_	1,104
	1,104	4,972	_	12,780	_	18,856
Mining activities*						
Staff cost	3,819	11,170	_	5,405	_	20,394
Consumables	969	8,936	_	1,703	_	11,608
Fuel, electricity, water and other services	3,129	9,863	_	4,681	_	17,673
Transportation	6,307	_	_	_	_	6,307
Sub-contracting fee	162,108	16,706	_	46,913	144,310	370,037
Depreciation	44,801	5,520	_	161	5,400	55,882
Others	10,304	8,330	_	10,454	_	29,088
	231,437	60,525	_	69,317	149,710	510,989

<sup>(\*</sup> Concentrating not included)

Note: The above figures are rounded to nearest whole number and these figures may show apparent addition errors.





## **Directors and Senior Management Profiles**

#### **Executive Directors**

Mr. Li Weijian (李維健), aged 61, joined in 2010, and is the Chairman, Chief Executive Officer and Executive Director of the Company. He is also a member of Remuneration Committee and Nomination Committee. He is also the Chairman and general manager of South Manganese Group. He is also a director of several subsidiaries of the Group, He graduated from Shenyang Gold Vocational Training College (瀋陽黃金專科學校) with professional qualifications in mining mechanics in 1982. He obtained a Master of Business Administration degree for senior management from Huazhong University of Science and Technology (華中科技大學) in 2008 and was granted the title of the senior engineer at professor grade in mechanical engineering in 2013 by China Iron and Steel Association and received the special subsidy from the State Council. He was granted "the excellent specialist of Guangxi Zhuang Autonomous Region" by the Guangxi Government. He is a member of the International Manganese Institute, the Chairman of its electrolytic products division. He is also a tutor of the doctor degree and the master degree students and a part time professor of various universities. Mr. Li has rich experience in manganese mining and manganese related business, at both the management and operational level and has assumed a wide spectrum of roles in different mining companies. Mr. Li is the father of Mr. Li Junji (the executive director of the Company).

Mr. Zhang He (張賀), aged 37, joined in 2020 and is the Executive Director and vice president of the Company. He is also a member of Remuneration Committee and Nomination Committee. He is also a director of South Manganese Group. He is also a director of several subsidiaries of the Group, He obtained a master's degree in accounting from Jilin University in 2012. He has held various positions including assistant to the general manager of the

seventh business development department in Huarong Securities Co., Ltd. and China Huarong International Holdings Limited (both are subsidiaries of China Huarong Asset Management Co., Ltd. ("China Huarong")). From 2016 to 2018, he served as the general manager of the risk management department of Huarong International Financial Holdings Limited (Stock Code: 0993.HK) (a subsidiary of China Huarong). Mr. Zhang He is familiar with the rules of domestic and overseas securities markets and the standardized operations of listed companies and has extensive company management work experience.

Mr. Xu Xiang (徐翔), aged 29, joined in 2022 and is the Executive Director and vice president of the Company. He holds a double bachelor's degree in auditing from Nanjing Audit University. From 2017 to 2021, he worked in different audit firm and investment fund management company handling audit, investment and risk management works. Subsequently, he joined South Manganese Group in April 2021 as the general manager assistant.

Mr. Li Junji (李俊機), aged 31, joined in 2022 and is the Executive Director and vice president of the Company. He obtained a Bachelor of Engineering (Mechanical Engineering) (Honors) with first class honor in 2015 and a Master of Engineering (Mechanical Engineering) in 2017. From 2018 to 2021, he worked as a research and development engineer at Sichuan Tengdun Technology Co., Ltd (四川騰盾科技有限公司). In September 2021, he joined South Manganese Group (Shanghai) International Trading Co., Ltd (南方錳業集團 (上海)國際貿易有限公司) (an indirect non wholly-owned subsidiary of the Company) as a deputy general manager. Mr. Li is the son of Mr. Li Weijian (the chairman, executive director and chief executive officer of the Company).

#### **Directors and Senior Management Profiles**

#### **Non-Executive Directors**

Ms. Cui Ling (崔凌), aged 48, joined in 2019 as a nonexecutive Director of the Company. She is also a member of Audit Committee. She is currently a dispatch director and chief financial officer of Guangxi Dameng. Ms. Cui was the head of financial department of Linan Railway Co., Ltd. (an associate company of Guangxi Railway Investment Group Co., Ltd. ("Guangxi Railway") (the direct controlling shareholder of Guangxi Dameng)) from 2011 to 2012. She has held many positions in Guangxi Railway and certain of its subsidiaries since May 2012 including the deputy head of finance and planning department of Guangxi Railway from 2014 to 2018. She was re-designated as a dispatch director and chief financial officer of Guangxi Dameng in November 2021. Ms. Cui graduated from Beijing Jiaotong University with a bachelor degree in accounting and has the certified senior accountant qualification in the People's Republic of China.

Mr. Pan Shenghai (潘聲海), aged 54, joined in 2022 as a non-executive Director of the Company. He graduated from Zhongnan University of Economics and Law with a bachelor degree in accounting. He worked as the manager of investment and development department of Guangxi Communications Industry Co., Ltd. (a wholly owned subsidiary of Guangxi Communications Investment Group Co., Ltd. ("Guangxi Communications Investment", the indirect holding company of Guangxi Dameng)) from December 2009 to June 2015. He worked in Guangxi Communications Investment Trading Co., Ltd. (a wholly owned subsidiary of Guangxi Communications Investment) from July 2015 to October 2020, with his last position as the manager of the risk control department. Thereafter, he joined Guangxi Dameng in November 2020 as the head of the operation and management department and currently served as the vice general manager of Guangxi Dameng. Mr. Pan holds a PRC legal professional qualification certificate and a senior accountant qualification certificate. Mr. Pan has extensive experience in business management, risk control, investment development and other fields.

#### **Independent non-executive Directors**

Mr. Zhang Yupeng (張字鵬), aged 43, joined in 2020 as an independent non-executive Director of the Company. He is the Chairman of Nomination Committee and a member of Remuneration Committee and Audit Committee. He obtained a bachelor's degree in civil engineering from China University of Petroleum (East China) in 2003 and a master's degree in engineering from the International School of Software of Wuhan University in 2006. Mr. Zhang has held various positions in the General Office of the People's Government of Shandong Province, China. He is familiar with Chinese government operation procedures as well as the procedures and operations of capital operation projects. He is also conversant with the operation of investment and financing business, and is skillful at market analysis and modern enterprise management.

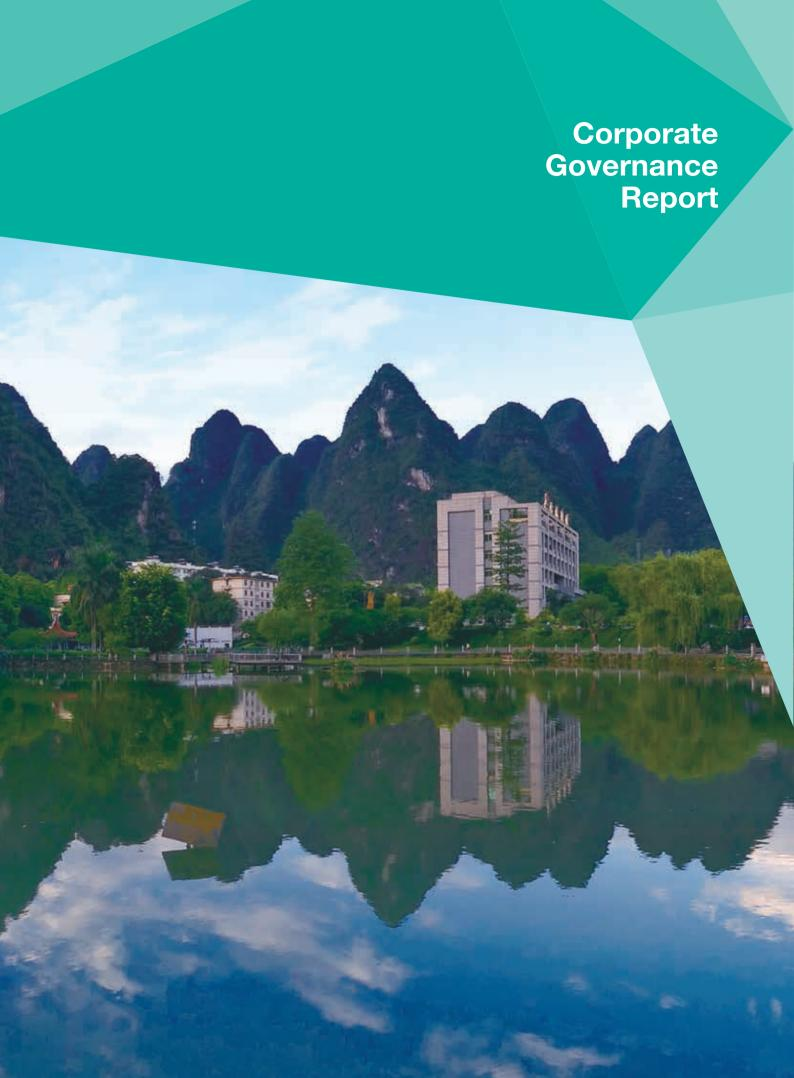
Mr. Yuan Mingliang (袁明亮), aged 56, joined in 2021 as an independent non-executive Director of the Company. He is the Chairman of Remuneration Committee and a member of Nomination Committee and Auditor Committee. He has been a professor of materials science and doctoral supervisor of Central South University since 2003. From 2004 to 2005, Mr. Yuan also worked as a senior visiting scholar at the University of Alberta in Canada for collaborative scientific research. From 2012 to 2017, he has served as a technical consultant successively for Nuokai Chemical Trading (Shanghai) Co., Ltd. (諾凱化工貿易(上海) 有限公司), Guangxi Yuanchen New Energy Materials Co., Ltd. (廣西遠辰新能源材料有限責任公司) and Lingshan Jiaofeng Chemical Co., Ltd. (靈山縣驕豐化工有限公司). He was also responsible for the new product development, technology service and technology management as a project leader in partnership with many large domestic manganese processing enterprises such as Chenzhou Jinyitai Manganese Industry Co., Ltd. (郴州金怡泰錳業有限 公司), Anhui Xinmengdu Technology Co., Ltd. (安徽新錳都 科技有限公司).

#### **Directors and Senior Management Profiles**

Mr. Lo Sze Hung (盧思鴻), aged 39, joined in 2022 as an independent non-executive Director of the Company. He obtained a degree of Bachelor of Business Administration (Professional Accountancy) from The Chinese University of Hong Kong in 2006. He has been a member of the Hong Kong Institute of Certified Public Accountants since January 2010. Mr. Lo worked for PricewaterhouseCoopers Hong Kong, from September 2006 to June 2015, with his last position as senior manager. He also worked at Hutchison Port Holdings Group from June 2015 to July 2017, as the group finance manager, and at Sino Vision Worldwide Holdings Limited (former stock code: 8086.HK), from July 2017 to February 2019, with his last position as the group chief financial officer and company secretary. Mr. Lo was the assistant general manager of the finance department of HKIA Services Holdings Limited (a subsidiary under Airport Authority Hong Kong) from February 2019 to February 2021. Mr. Lo joined Pine Care Group Limited (former stock code: 1989.HK) on 22 February 2021 as the chief financial officer and was appointed as company secretary on 13 April 2021.

#### **Senior Management**

Mr. Leung Chit Yu (梁捷瑜), aged 39, joined the Company in 2021. He is a certified public accountant of the Hong Kong Institute of Certified Public Accountants and has the Financial Risk Manager certification offered by Global Association of Risk Professionals.



The Company has always adhered to the core values of "relying on manganese as resources, people as base, to create wealth and life". We acquire high-quality manganese ore resources through exploration and acquisitions, accelerate technological improvement and product research and development, improve energy saving and environmental protection, strengthen management and scientific research team building, expand supply chain services, increase production capability and international manganese ore trade, in order to practice our strategy of "being a world-class manganese corporation with top-level development, modern technology and integrated whole industry chain", building South Manganese brand name, promoting manganese industry upgrade, and becoming the leader group in the industry.

The Company is committed to maintaining a good and sensible framework of corporate governance and to complying with applicable statutory and regulatory requirements with a view to assuring the conduct of the management of the Company as well as protecting the interests of all shareholders. We respect and are committed to comply with the laws, rules and regulations of each country and area in which we operate, and we strive to ensure for our people a healthy and safe working environment which is our paramount concern. The Board assumes responsibility for leadership and control of the Company and is collectively responsible for promoting the success of the Company.

# **Compliance with the Code on Corporate Governance Practices**

The Board is of the view that the Company has, for the year ended 31 December 2023, save for the deviation from the code provision C.2.1 applied the principles and complied with the applicable code provisions, and also complied with certain recommended best practices, of the Code on Corporate Governance Practices (the "CG Code") as set out in Appendix 14 to the Listing Rules.

#### Code Provision C.2.1

#### **Chairman and Chief Executive Officer**

As detailed in the Corporate Governance Report in our 2021 Annual Report, since 22 December 2020, the posts of Chairman and Chief Executive Officer were combined and Mr. Li Weijian, the Chairman of the Board assumed the role of the Chief Executive Officer. This arrangement deviates from the code provision C.2.1 of the CG Code. The Board believes that vesting the roles of both the Chairman and the Chief Executive Officer in the same person can facilitate the execution of the Group's business strategies and boost effectiveness of its operation. The Board further believes that the balance of power and authority for the arrangement will not be impaired and is adequately ensured by the Board which comprises experienced and high caliber individuals with sufficient number thereof being independent nonexecutive Directors, which can provide sufficient checks to protect the interests of the Company and the Shareholders. The Board is keeping this situation under review and will separate the role of Chairman and Chief Executive Officer when it is in the Company's best interest to do so.

#### **Board of Directors**

As at 31 December 2023, the Board comprises a total of nine members, with four executive Directors, two non-executive Directors and three independent non-executive Directors:

#### **Executive Directors:**

Mr. Li Weijian (Chairman and Chief Executive Officer)

Mr. Zhang He

Mr. Xu Xiang

Mr. Li Junji

#### **Non-executive Directors:**

Ms. Cui Ling

Mr. Pan Shenghai

#### **Independent non-executive Directors:**

Mr. Zhang Yupeng

Mr. Yuan Mingliang

Mr. Lo Sze Hung

The list of directors of the Company and their respective roles and functions are posted on the websites of the Company and the Stock Exchange.

The Board has a balanced composition of executive, nonexecutive and independent non-executive Directors so that it can effectively exercise independent judgement.

The Board possesses a balance of skills and experience appropriate for requirements of the business of the Company. All Directors take decisions objectively in the interests of the Company. The Directors, individually and collectively, are aware of their responsibilities and accountability to shareholders and for the manner in which the affairs of the Company are managed and operated.

The Group has management expertise in manganese exploration, mining and development as well as ore processing and downstream manganese processing operations. The Board has the required knowledge, experience and capabilities to operate and develop the Group's businesses and implement its business strategies.

The biographies of the Directors and senior management are set out on pages 44 to 47 of this annual report.

The Board determines which functions are reserved to the Board and which are delegated to the management. It delegates appropriate aspects of its management and administrative functions to management. It also gives clear directions as to the powers of management; in particular, with respect to the circumstances where management must report back and obtain prior approval from the Board before making decisions or entering into any commitments on behalf of the Company. These arrangements are reviewed on a periodic basis to ensure they remain appropriate to the needs of the Company.

Important matters are reserved to the Board for its decision, including long-term objectives and strategies, extension of the Group's activities into new business areas, appointments to the Board and the board committees, annual internal controls assessment, annual budgets, material acquisitions and disposals, material connected transactions, announcements of interim and final results and dividend proposal, etc.

# Appointment, Retirement and Re-election of Directors

All Directors are subject to re-election at regular intervals. The Bye-Laws provides that at each annual general meeting, one-third of the Directors shall retire from office by rotation and every Director is subject to retirement at least once every three years. In addition, any Director appointed by the Board to fill a causal vacancy shall hold office only until the next following annual general meeting of the Company and shall be eligible for re-election.

Accordingly, in accordance with the Bye-Laws, Mr. Li Weijian, Mr. Xu Xiang, Ms. Cui Ling and Mr. Yuan Mingliang will retire by rotation and, being eligible, offer themselves for re-election at the 2024 AGM.

#### **Board Diversity Policy**

The Board has adopted a board diversity policy which sets out the approach to achieve diversity on the Board. The Company recognises that diversity at both the Board and workforce (including senior management) level will support the attainment of the Company's strategic objectives and sustainable development. Further details of our workforce diversity is disclosed in our Human Resources Report.

It also sets out the Board's consideration to gender diversity and other diversity aspects, with the ultimate goal of achieving gender parity on the Board and workforce level (subject to nature of the job position). The Company currently has one female Director, and the Board will take opportunities and consider to increase the proportion of female members over time as and when suitable candidates are identified.

The Company seeks to achieve board diversity through the consideration of a number of factors, including but not limited to gender, age, cultural and educational background, ethnicity, professional experience, skills, knowledge and other factors. The Nomination Committee is responsible for reviewing the composition of the Board with reference to these factors and by taking into consideration the Company's business model and specific needs from time to time.

The Nomination Committee is also responsible for reviewing the board diversity policy, measurable objectives and progress achieved thereof to ensure the policy's continued effectiveness from time to time.

# Non-executive Directors and Independent Non-executive Directors

The non-executive Directors and the independent non-executive Directors are seasoned individuals from diversified backgrounds and industries and one of the independent non-executive Directors has an appropriate accounting qualification and related financial management expertise as required by the Listing Rules.

With their expertise and experience, they serve the relevant function of bringing independent judgement and advice on the overall management of the Company. They take the lead where potential conflicts of interests arise. Their responsibilities include maintaining a balance between the interests of minority shareholders and the Company as a whole. All independent non-executive Directors are invited to participate in board meetings so that they are able to provide at such meetings their experience and judgement on matters discussed in the meetings.

Our non-executive Directors, Ms. Cui Ling and Mr. Pan Shenghai have entered into service agreement with the Company respectively for a fixed term of three years commencing from 1 July 2022 and 28 October 2022.

Our independent non-executive Directors, Mr. Zhang Yupeng, Mr. Yuan Mingliang and Mr. Lo Sze Hung have entered into service agreement with the Company respectively for a fixed term of two years commencing from 22 December 2022, 31 March 2023 and 28 October 2022 respectively.

All independent non-executive Directors serve on the Nomination Committee, Remuneration Committee and Audit Committee. They are invited to participate in board meetings so that they are able to provide at such meetings their experience and judgement on matters discussed in the meetings.

# **Independence of Independent Non- executive Directors**

In determining the independence of the independent non-executive Directors, the Company makes reference to the criteria of independence as set out in Rule 3.13 of the Listing Rules. Assessments of the independent non-executive Directors' independence are carried out upon their appointment, annually and at any other time as appropriate. The Nomination Committee conducts annual review of the independence of independent non-executive Directors before confirming their independence status to the Board. The relevant independent non-executive Directors will abstain from participating in the assessments of their own independence.

The Company has received an annual confirmation of independence from each of the independent non-executive Directors. The Company is of the view that all the independent non-executive Directors meet the guidelines for assessing independence as set out in rule 3.13 of the Listing Rules and considers them to be independent.

#### **Directors' Commitments**

The Board regularly reviews the contributions required from Directors to perform their responsibilities to the Company, and whether they are spending sufficient time and attention in performing their responsibilities. It also considers whether Directors, who have multiple board representations, are able to and have been devoting sufficient time to discharge their responsibilities as Directors of the Company adequately.

The Company has received confirmation from each Director that he has spent sufficient time and attention to the affairs of the Company during the year.

All Directors have also disclosed to the Company the number and nature of offices held in Hong Kong or overseas listed public companies or organisations and other significant commitments, with the identity of the public companies or organisations. Directors are reminded to notify the Company Secretary in a timely manner any change of such information.

#### **Responsibilities of Directors**

Directors, both collectively and individually, are required to fulfill fiduciary duties and duties of skill, care and diligence to a standard commensurate with the standard established by the laws of Hong Kong. Every Director is required to know his responsibilities as a Director of the Company and of the conduct, business activities and development of the Company.

Independent non-executive Directors and non-executive Directors shall make positive contributions to the development of the Company's strategy and policies through independent, constructive and informed comments.

The Company provides Directors with a directors' and officers' liability insurance coverage to protect them from loss as a result of any legal proceedings against themselves.

#### **Directors' Interests**

To the best of the knowledge of the Company, there is no financial, business, family or other material or relevant relationship among members of the Board or between the Chairman and the Chief Executive Officer.

# **Model Code for Securities Transactions by Directors**

The Company has adopted the rules of no less stringent than the Model Code for Securities Transactions by Directors of Listed Issuers (the "Model Code") as set out in Appendix 10 to the Listing Rules (the "Securities Dealings Code") as its code of conduct for dealings in securities of the Company by the Directors.

All Directors confirmed, following specific enquiry by the Company, that they have complied with the required standards set out in the Securities Dealings Code throughout the year.

# Handling and Dissemination of Inside Information

The Company has in place a policy on handling and dissemination of inside information ("Policy"), which has taken into account the requirements of Part XIVA (Disclosure of Inside Information) of the Securities and Futures Ordinance and the Listing Rules in relation to the continuing disclosure obligation of inside information. The Policy sets out the procedures and internal controls for handling and dissemination of inside information in a timely manner in such a way so as not to place any person in a privileged dealing position and to allow time for the market to price the listed securities of the Company with the latest available information.

This Policy also provides guidelines to staff of the Company to ensure proper safeguards exist to prevent the Company from breaching the statutory disclosure requirements. It also includes appropriate internal control and reporting systems to identify and assess potential inside information. Dissemination of inside information of the Company shall be conducted by publication of the relevant information on the websites of the Company and the Stock Exchange, according to the requirements of the Listing Rules.

#### **Supply of and Access to Information**

All Directors are provided in a timely manner with appropriate information that enables them to make an informed decision and to discharge their duties and responsibilities as Directors of the Company. To ensure that the Board is well supported by accurate, complete and timely information, Directors have unrestricted access to Board papers, minutes and related materials.

Management is aware that it has an obligation to supply the Board and board committees with adequate information in a timely manner to enable them to make informed decisions. The information supplied must be complete and reliable.

The Board and each Director have separate and independent access to the Company's senior management. In respect of regular Board meetings and board committee meetings and so far as practicable in all other cases, an agenda and accompanying meeting papers are sent in full to the Directors or respective committee members in a timely manner and at least 3 days before the intended date of meeting.

#### **Continuous Professional Development**

All Directors, including non-executive Directors and Independent non-executive Directors, should keep abreast of their collective responsibilities as Directors and of the business and activities of the Group.

All Directors participate in continuous professional development to develop and refresh their knowledge and skills. The Company from time to time keep the Directors updated on areas, including directors' duties and responsibilities, corporate governance and changes in regulatory requirements, to enable them to properly discharge their duties. The Company is responsible for arranging and funding suitable training for Directors. Each of the Directors provides a record of the training he received to the Company on an annual basis.

A summary of trainings attended by the Directors during the year is set out below:

DIRECTORS	TYPES OF CONTINUOUS PROFESSIONAL DEVELOPMENT (NOTES)
Executive Directors	
Mr. Li Weijian	
(Chairman and Chief Executive Officer)	(1), (2)
Mr. Zhang He	(1), (2)
Mr. Xu Xiang	(1), (2)
Mr. Li Junji	(1), (2)
Non-executive Directors	
Ms. Cui Ling	(1), (2)
Mr. Pan Shenghai	(1), (2)
Independent Non-executive	
Directors	
Mr. Zhang Yupeng	(1), (2)
Mr. Yuan Minliang	(1), (2)
Mr. Lo Sze Hung	(1), (2)

#### Notes:

- Attending seminars and/or conferences and/or forums and/ or in-house trainings
- (2) Reading materials in relation to the roles, functions and duties of a listed company Director and the latest developments in the relevant rules and regulations

# 2023 Directors' Attendance Records at Board Meetings, Committee Meetings and 2023 AGM

Attendance records of the Directors at Board meetings, Nomination Committee meetings, Remuneration Committee meetings, Audit Committee meetings, chairman's meeting with independent and other non-executive directors held in 2023 and 2023 AGM are as follows:

			Number of r	neetings held du	ring the year		
	Attended / Eligible to attend						
		Chairman's meeting with independent	Independent non-executive				
	Board	non-executive	Directors'	Nomination	Remuneration	Audit	2023
	meeting	Directors	meeting	Committee	Committee	Committee	AGM
<b>Executive Directors</b>							
Mr. Li Weijian							
(Chairman and Chief Executive Officer)	9/10	1/1	N/A	1/1	1/1	N/A	1/1
Mr. Zhang He	9/10	N/A	N/A	1/1	1/1	N/A	1/1
Mr. Xu Xiang	10/10	N/A	N/A	N/A	N/A	N/A	1/1
Mr. Li Junji	10/10	N/A	N/A	N/A	N/A	N/A	1/1
Non-executive Directors							
Ms. Cui Ling	7/10	N/A	N/A	N/A	N/A	6/6	1/1
Mr. Pan Shenghai	9/10	N/A	N/A	N/A	N/A	N/A	1/1
Independent non-executive Directors							
Mr. Zhang Yupeng	10/10	1/1	2/2	1/1	1/1	5/6	1/1
Mr. Yuan Mingliang	10/10	1/1	2/2	1/1	1/1	6/6	1/1
Mr. Lo Sze Hung	10/10	1/1	2/2	1/1	1/1	6/6	1/1
Average attendance rate	93%	100%	100%	100%	100%	96%	100%

#### **Board Meetings**

Under code provision C5.1 of the CG Code, the Board shall meet regularly and at least four times a year at approximately quarterly intervals. The Board has scheduled to meet at least four times a year in approximately quarterly intervals, either in person or by electronic means of communication.

A total of ten board meetings were held in 2023 to discuss and review, inter alia, the following matters:

- the business development, acquisition and strategies of the Group;
- 2) the financing matters and capital structure of the Group;
- 3) the Group's financial and operational performance;
- 4) the annual and interim results of the Group;
- 5) the Group's cost reduction and efficiency increase measures;
- 6) the dividend proposals;
- 7) the auditor's fees;
- 8) the Group's internal control matters;
- 9) the Group's corporate governance matters including change of directors.

In addition to board meetings, the chairman also holds regular meetings with executive Directors and at least one meeting with independent non-executive Directors annually without the presence of other Directors. The independent non-executive Directors freely provide their independent opinion to the Board.

All Directors are invited to include matters in the agenda for regular board and committee meetings. The Company gives not less than fourteen days prior written notice of a regular board meeting and reasonable prior notice for all other board meetings. If any Director or his associates have any material interest in any proposed Board resolutions, such Director shall not vote (nor be counted in the quorum) at a meeting of the Directors on any resolutions approving any contract or arrangement or concerning a matter in which he or any of his associates has directly or indirectly a material interest.

All Board meetings involve the active participation, either in person or through other electronic means of communication, of a majority of Directors.

Directors with different views are encouraged to voice their concerns. They are allowed sufficient time for discussion of issues so as to ensure that Board decisions fairly reflect Board consensus. A culture of openness and debate is promoted to facilitate the effective contribution of Non-executive Directors and ensure constructive relations between Executive and non-executive Directors. During the year, the Chairman met with the Independent non-executive Directors and non-executive Directors.

Minutes of the meetings of the Board and board committees record in sufficient detail the matters considered by the Board and the board committees, the decisions reached, including any concerns raised by Directors or dissenting views expressed. Minutes of the meetings of the Board, the Nomination Committee, the Remuneration Committee and the Audit Committee are sent to all Directors or respective board committee members for their comment and record within a reasonable period after the meetings are held. Minutes of the meetings of the Board, the Nomination Committee, the Remuneration Committee and the Audit Committee are kept by the Company Secretary.

All Directors have access to the advice and services of the Company Secretary with a view to ensuring that board procedures and all applicable rules and regulations are followed. The Directors also have separate and independent access to the senior management of the Company to make further enquiries or to obtain more information where necessary. The Company provides an agreed procedure enabling the Directors to seek independent professional advice at the Company's expense.

#### **Delegation by the Board**

#### 1. Board Committees

The Board has delegated authority to Nomination Committee, Remuneration Committee and Audit Committee with specific roles and responsibilities. Their terms of reference and composition are posted on the websites of the Company and the Stock Exchange and reviewed and updated regularly to ensure that they remain appropriate and reflect changes in good practice and governance.

#### A. Nomination Committee

The Nomination Committee is responsible to the Board for leading the process for Board appointments, its succession planning and for identifying and nominating for the approval of the Board candidates for appointment to the Board and appointment of senior management.

The Nomination Committee is also responsible for reviewing the structure, size and composition (including age, gender, skills, knowledge and experience) of the Board at least annually and making recommendations to the Board regarding any proposed changes, identifying individuals suitably qualified to become board members and selecting or making recommendations to the Board on the selection of individuals nominated for directorships. The Nomination Committee is also responsible for assessing the independence of independent non-executive Directors and making recommendations to the Board on relevant matters relating to the appointment or re-appointment of Directors and plans for succession of Directors.

The Nomination Committee has adopted a board diversity policy which is posted on the website of the Company. The Board has conducted annual review on the policy and considered it sufficient and effective.

The Nomination Committee discusses and agrees annually the relevant measurable objectives that the Board has set for implementing the policy and makes recommendation to the Board for approval. It also monitors the implementation of the policy and reports to the Board on the achievement of the measurable objectives for achieving diversity under the policy.

The criteria for the Nomination Committee to select and recommend a candidate for directorship include the candidate's age, gender, skill, knowledge, experience, integrity and potential contributions to the Board and whether he/she can demonstrate a standard of competence commensurate with his/her position as a director of the Company.

The Nomination Committee is provided with sufficient resources, including the advice of professional firms, if necessary, to discharge its duties.

At the date of this annual report, the members of the Nomination Committee are as follows:

Mr. Zhang Yupeng
(Independent non-executive Director)
(Committee Chairman)

Mr. Yuan Mingliang (Independent non-executive Director)

Mr. Lo Sze Hung (Independent non-executive Director)

Mr. Li Weijian (Executive Director)

Mr. Zhang He (Executive Director)

The number of meetings held by the Nomination Committee and the attendance of individual members at such meetings in 2023 is recorded on page 54.

In the meetings, the Nomination Committee considered and approved, inter alia, the followings:

- the review of the structure, number, composition of the Board;
- 2. the review of the independence of our independent non-executive Directors;
- 3. the rotation of the directors at the 2023 AGM; and
- 4. combination of the posts of Chairman and Chief Executive Officer.

#### **B.** Remuneration Committee

The purpose of the Remuneration Committee is to make recommendations to the Board on the remuneration policy and structure for all Directors and senior management remuneration.

The Group's remuneration policy seeks to provide fair market remuneration in a form and value to attract, retain and motivate high quality staff. Remuneration packages are set at levels to ensure comparability and competitiveness with other companies in the industry and market competing for a similar talent pool.

Emoluments are also based on an individual's knowledge, skill, time commitment, responsibilities and performance, contribution to the Group and by reference to the Group's profits and performance.

The Remuneration Committee is provided with sufficient resources, including the advice of professional firms, if necessary, to discharge its duties.

At the date of this annual report, the members of the Remuneration Committee are as follows:

Mr. Yuan Mingliang
(Independent non-executive Director)
(Committee Chairman)

Mr. Zhang Yupeng (Independent non-executive Director)

Mr. Lo Sze Hung (Independent non-executive Director)

Mr. Li Weijian (Executive Director)
Mr. Zhang He (Executive Director)

The number of meetings held by the Remuneration Committee and the attendance of individual members at such meetings in 2023 was recorded on page 54.

In the meetings, the Remuneration Committee reviewed and approved, inter alia, the remuneration package of directors and senior management for the year.

No director was involved in deciding his own remuneration.

Details of emoluments of directors and the five highest paid individuals are set out in notes 9 and 10 to the financial statements.

The remuneration of senior management, by band, for the year ended 31 December 2023 is set out below.

Total	Number of
Remuneration Bands	Executives
HK\$2,500,001 - HK\$3,000,000	1

#### C. Audit Committee

The purpose of the Audit Committee is to establish formal and transparent arrangements for considering how the Board applies the financial reporting and internal control principles and for maintaining an appropriate relationship with the Company's external auditor.

The Audit Committee is also responsible for making recommendations to the Board on the appointment, re-appointment and removal of the external auditor, approving the remuneration and terms of engagement of the external auditor and considering any questions of resignation or dismissal of such auditor.

The Audit Committee reports to the Board any suspected fraud and irregularities, failure of internal control or suspected infringements of laws, rules and regulations which come to its attention and are of sufficient importance to warrant the attention of the Board. It is authorised by the Board to obtain outside legal or other independent professional advice and to invite the attendance of outsiders with relevant experience and expertise if it considers this necessary.

The Audit Committee is provided with sufficient resources, including the advice of professional firms, if necessary, to discharge its duties.

At the date of this annual report, the members of the Audit Committee are as follows:

Mr. Lo Sze Hung (Independent non-executive Director) (Committee Chairman)

Mr. Yuan Mingliang (Independent non-executive Director)

Mr. Zhang Yupeng (Independent non-executive Director)

Ms. Cui Ling (non-executive Director)

Mr. Lo Sze Hung and Ms. Cui Ling possess appropriate professional qualifications and experience in financial matters. None of the committee members is or was a partner of the external auditor.

The Audit Committee meets as and when required to discharge its responsibilities, and at least twice in each financial year. The number of meetings held by the Audit Committee and the attendance of individual members at Audit Committee meetings in 2023 is recorded on page 54.

In the meetings, the Audit Committee together with the senior management considered and reviewed (inter alia) the following matters:

- the financial statements for the year ended
   December 2022 and the six months ended 30 June 2023;
- 2. the Group's financial control, internal control and risk management systems;
- the major findings on review of internal control system and the management's response;
- the accounting principles and practices adopted by the Company, statutory compliance and other financial reporting matters.

5. the adequacy of resources, staff qualifications and experience, training programmes and budget of the Group's internal audit and financial reporting functions.

The Audit Committee reports to the Board of their findings and conclusions from the meeting referred to in the preceding paragraph.

In addition to the internal meetings, the Audit Committee members meet with the auditor at least twice a year and in addition, at least annually, in the absence of management, to discuss matters relating to audit fees, any issues arising from the audit and any other matters they and the auditor may raise.

#### 2. Management Functions

While the Board is responsible for formulating overall strategy to guide and monitor the performance of the Group, the management of day-to-day operation of the Group has been delegated to the management.

Important matters are reserved to the Board for its decision, which include long-term objectives and strategies, extension of the Group's activities into new business areas, appointments to the Board and the board committees, annual internal controls assessment, annual budgets, material acquisitions and disposals, material connected transactions, announcements of interim and final results and dividend proposal.

#### **Corporate Governance Functions**

The Board has the following responsibilities:

 (a) to develop and review the Company's policies and practices on corporate governance; and to review the compliance with the CG Code and disclosures in the corporate governance report;

- to review and monitor the Company's policies and practices on compliance with legal and regulatory requirements;
- to review and monitor the training and continuous professional development of the directors and senior management; and
- (d) to develop, review and monitor the code of conduct applicable to the directors and employees.

#### **Constitutional Documents**

During the year, there was no change to the Company's Memorandum of Association and Bye-laws. A copy of the latest consolidated version of the Memorandum of Association and Bye-laws is posted on the websites of the Company and the Stock Exchange.

#### **Shareholders' Rights**

# Procedures for shareholders to convene a special general meeting

Shareholders, holding at the date of the requisition not less than 10% of the paid-up capital of the Company carrying the right to vote at general meetings of the Company, shall at all times have the right, by written requisition to the Board or the company secretary, to require a general meeting (the "SGM") to be called by the Board for the transaction of any business specified in such requisition.

The requisitionists must state the purpose of the meeting and contact details in the requisition, sign and deposit the requisition at the principal place of business of the Company for the attention of the company secretary.

The SGM shall be held within two months from the deposit of the requisition. If the Board fails to proceed to convene the SGM within 21 days of such deposit, the requisitionists, or any of them representing more than 50% of the total voting rights of all of them, may convene the SGM by themselves in accordance with the provisions of Section 74(3) of the Companies Act 1981 of Bermuda (as amended), but any SGM so convened shall not be held after the expiration of three months from the deposit of the requisition.

# Procedures for putting forward proposals at general meetings

Shareholders holding not less than 5% of the total voting rights of all shareholders having a right to vote at the general meeting or not less than 100 shareholders can submit a written request stating a resolution to be moved at the annual general meeting or a statement of not more than 1,000 words with respect to a matter referred to in any proposed resolution or the business to be dealt with at a particular general meeting.

The requisitionists must sign and deposit the written request or statement at the registered office of the Company and the principal place of business of the Company for the attention of the company secretary, not less than six weeks before the annual general meeting in the case of a requisition requiring notice of a resolution and not less than one week before the general meeting in the case of any other requisition.

If the written request is in order, the company secretary will ask the Board to include the resolution in the agenda for the annual general meeting or, as the case may be, to circulate the statement for the general meeting, provided that the requisitionists have deposited a sum of money reasonably determined by the Board sufficient to meet the expenses in serving the notice of the resolution and/or circulating the statement submitted by the requisitionists in accordance with the statutory requirements to all the registered shareholders.

# Procedures for directing shareholders' enquiries to the Board

Shareholders may at any time send their enquiries and concerns with sufficient contact details to the Board at the principal place of business of the Company for the attention of company secretary or e-mail to "ir@southmn.com".

#### **Financial Reporting**

It is the responsibility of the Board to present a balanced, clear and comprehensible assessment of the Company's performance, position and prospects.

Management shall provide sufficient explanation and information to the Board as will enable the Board to make an informed assessment of the financial and other information presented before the Board for approval. It provides the Board with monthly updates giving a balanced and understandable assessment of the Company's performance, position and prospects to assist the Board as a whole and each Director to discharge their duties.

The Directors are responsible for keeping proper accounting records and preparing accounts of each financial period, which give a true and fair view of the state of affairs of the Group and of the results and cash flow for that period.

A statement by the auditor about their reporting responsibilities is included in the Independent Auditor's Report on pages 97 to 103.

#### Risk Management and Internal Controls

The Board has overall responsibility for evaluating and determining the nature and extent of the risks it is willing to take in achieving the Group's strategic objectives, and maintaining a sound and effective system of risk management and internal control and for reviewing its effectiveness, particularly in respect of the controls on financial, operational, compliance and risk management, to safeguard shareholders' investment and the Group's assets.

The risk management and internal control systems aim to manage, instead of eliminate, risks of failure in achieving the Company's objectives and to provide reasonable, but not absolute, assurance against material misstatement or loss.

The managers of the internal audit department, with the support and assistance from other divisions and departments, directly report to the Audit Committee in respect of risk management and internal control matters of the Group. For daily administration purpose, the internal audit managers report to the Chief Executive Officer and Chief Financial Officer. The Audit Committee, in turn, communicates any material issues to the Board.

The Board assesses and approves our overall risk appetite, monitors our risk exposure and sets the Group-wide limits, which are reviewed on an ongoing basis. Our current assessment of our risks is based on numerous different factors, which is primarily assessed according to exposure and impact.

To the extent that any of these risks are realised, they may affect, among other matters: our current and future business and prospects, financial position, liquidity, asset values, growth potential, sustainable development (whether as to adverse health, safety, environmental, community effects or otherwise) and reputation. Through our continuous optimisation of corporate governance and proactive management, we are endeavoured to mitigate, where possible, the impacts of the risks should they materialise.

The key procedures and processes that the Board established to oversee the Company's risk management and internal control systems on an ongoing basis and to provide effective risk management and internal controls are as follows:

- A distinct organisation structure exists with defined lines of authority and control responsibilities.
- A comprehensive management accounting system is in place to provide financial and operational performance indicators to the management and the relevant financial information for reporting and disclosure purpose.
- Policies and procedures are designed for safeguarding assets against unauthorised use or disposition; for maintaining proper accounting records; and for ensuring the reliability of financial information used within the business or for publication. The procedures provide reasonable but not absolute assurance against material errors, losses or fraud.
- Systems and procedures are also in place to identify, measure, manage, control and report risks including credit, market, operational, liquidity, interest rate, strategic, legal and reputation risks.

- An internal audit department that, amongst others, carries out the analysis and independent appraisal of the adequacy and effectiveness of the Company's risk management and internal control systems. The internal audit managers report to the Audit Committee of any findings revealed in the course of their daily work including material internal control defects, if any.
- The audit reports (including management letter) submitted by external auditor to the Group's management in connection with annual audit.
- A policy on handling and dissemination of inside information is in place, setting out the guiding principles, procedures and internal controls for the handling and dissemination of inside information in a timely manner.
- A whistle-blowing policy is in place, which encourages employees to raise concerns, in confidence, with the Audit Committee about possible improprieties in any matter related to the Company. The Company treats all information received in confidence and protects the identity and the interests of all whistle-blowers.

During the year, the Board conducted a review of the adequacy and effectiveness of the risk management and internal control systems of the Group by reviewing the work of the internal audit department, the Group's external auditor, and regular reports from management including those on risk management, regulatory compliance and legal matters.

During the year, SWRS Risk Services Limited (the "Independent Internal Control Consultant") has also completed the Independent Internal Control Review, the follow-up review on the remedial measures adopted by the Company, and has issued a report of its findings and follow up review result (the "Internal Control Review Report").

The key findings and remedial status of the Internal Control Review Report are summarized as follows:

# (i) Internal control review at entity level under the COSO framework

(a) Written policies

#### **Key findings**

The management had adopted internal control system to monitor each business process and established written policies. However, the following processes were not included in the correspondent written policies:

- (a) intragroup transactions;
- (b) procurement management process, supplier selection process and warehousing process (applicable to a subsidiary) and preparation and approval of purchase orders;
- (c) insurance
  evaluation
  and purchase,
  insurance policy
  renewal, third-party
  litigation handling,
  insurance claims
  handling process
  in relation to fixed
  assets: and
- (d) employee resignation management process and selection and management of outsourced labor companies (only applicable for mining business) under the human resources and payroll management.

## Rectification recommendations

The management should consider incorporating the above processes into the written policies and ensure that the descriptions in the written policies are consistent with actual operations. In addition, the management should also consider regularly reviewing and updating the written policies when necessary to reflect the actual situation. The management should sign on the written policies after review. When there are updates, the management should also notify employees immediately so that employees can understand the updates.

#### (b) Conflict of interest declaration mechanism

#### **Key findings** Rectification recommendations

The Group had not established a reporting mechanism and handling process for conflicts of interest. Further, the Group did not require senior management and directors to declare potential conflicts of interest when joining the interest, and require company, annually or when necessary.

The management should consider establishing a conflict of interest management mechanism including declaration procedure for conflict of interest. handling processes of conflict of directors and senior management to make declaration when joining the company, annually or when necessary.

(C) Succession planning for directors and senior management

#### **Key findings** Rectification recommendations

The Group did not have The management a succession plan for the senior management establishing a and executive directors of the subsidiaries and branch companies.

should consider succession plan for key positions and the succession plan should be updated based on the actual situation of the Group. Relevant departments should also consider retaining employees through career development and training, and make effective resource planning.

## Internal control review on business procedure

Financial reporting procedure (a)

## **Key findings** Rectification recommendations (1) The management

- did not properly allocate the access right of finance department personnel. The financial manager and financial personnel had the authority to close account and reverse closed account, while the financial personnel also had the authority to add and modify chart of accounts.
- (1) The management should consider re-examining whether the authority of each personnel in the accounting system are consistent with actual operations, and appropriately allocate the access right of financial personnel in the accounting system.
- (2) The finance department did not maintain the reverse closed account application and approval record and regularly provide account payable records for procurement department to check with suppliers according to the approved policies and procedures.
- (2) The management should consider requiring finance department to record the application and approval of reverse closed account and regularly provide account payable records for procurement department to check with suppliers.

(b) Revenue and accounts receivable procedure

#### **Key findings**

## Rectification recommendations

- (1)The sales department only filled out the sales orders, delivery orders and settlement orders after receiving the settlement orders stamped by the customer to confirm receipt of the goods, and subsequently for the finance department to recognize the revenue.
- The management should consider requiring the sales department to fill out the sales orders and settlement orders simultaneously when signing a contract with the customer.

- (2)Based on the samples obtained by the Independent Internal Control Consultant, it was noted that certain new customer acceptance approval date was later than the contract signing date, which was inconsistent with the relevant written policies.
- The management should consider requiring the sales department to evaluate new customers in a timely manner to ensure that the management is aware of relevant customer information. The sales department should sign contract with new customer only after the new customer acceptance approval has been obtained.

(c) Costs, purchases, expenditure and expenses procedure

#### **Key findings**

- (1) Based on the samples obtained by the Independent Internal Control Consultant, it was noted that the accounting entries were not prepared on the date of stock in since sales department had not timely updated the inventory movements record. (For details, please refer to inventory management procedures)
- (1) The management should consider requiring sales department to update inventory and notify the finance department for making accounting entries simultaneously.
- (2) Deviation was noted between the approval processes of updated qualified supplier list as mentioned in the approved policies and procedures and current practice.
- (2) The management should consider updating the description of the approval and release of the qualified supplier list in the written policies based on the actual situation, and provide the same to employees for implementation after approval.

## Key findings

Based on the

samples obtained

Internal Control

Consultant, it

there was no

management

approval record

on the supplier

report, and the

department did

management's

of the updated

list. A branch

approval records

qualified supplier

company did not

add the review

supplier review

checklist to the

supplier review

summary report.

results of the

investigation

procurement

not keep the

was noted that

by the Independent

## Rectification recommendations

## The management should also consider requiring the procurement department to keep records of the management's approval of the supplier investigation report and the updated qualified supplier list. The management should also consider asking

the procurement department to update the review results of the supplier review checklist to the supplier review summary report and submit it to the responsible management for approval and update the qualified supplier list in accordance with the requirements of the written policies.

#### **Key findings**

- (3) Based on the samples obtained by the Independent Internal Control Consultant, it was noted that a subsidiary had only collected the basic information of the suppliers but had not requested the suppliers to complete the supplier basic information due diligence checklist, which was inconsistent with the written policies.
- (4) Based on the samples obtained by the Independent Internal Control Consultant, it was noted that some subsidiaries had not recorded the site visit review of their suppliers, which was inconsistent with the written policies.
- The management should consider requiring the responsible department to request the suppliers to fill in the supplier basic information due diligence checklist and provide supporting documents when selecting suppliers in accordance with the procurement written policies.
- The management should consider requiring the relevant departments to complete the supplier recommendation form after the site visit review.

#### **Key findings**

(5) Based on the samples obtained by the Independent Internal Control Consultant, it was noted that the dates of certain supply contracts were substantially later than the approval date of the respective purchase

application.

(6) Based on the samples obtained by the Independent Internal Control Consultant, it was noted that the date of delivery note was earlier than the date of purchase order due to untimely preparation of purchase order. Besides, it was noted that some of the samples of purchase orders and arrival orders were prepared and approved by the same personnel. The management had not set up the authority of the personnel in the system according to their duties.

## Rectification recommendations

- The management should consider setting a time limit for the validity of the approval of purchase application. If the proposed signing date of the supply contract is after the validity period of the approval. the relevant department should be required to resubmit the purchase application.
  - The management should consider requiring procurement department to timely prepare the purchase order and appropriately dividing the preparation and approval functions of purchase orders and arrival orders and reset the authority of the personnel according to their duties.

(d) Inventory management procedure

#### Key findings

- (1) Based on the samples obtained by the Independent Internal Control Consultant, it was noted that the inventory of a subsidiary was not updated on time.
- (2) Based on the samples obtained by the Independent Internal Control Consultant, it was noted that the approval date of material collection was earlier than the date of stock out application form.
  - Besides, it was noted from the samples that certain production reports of a subsidiary were prepared and approved by the same personnel and the management had not set up appropriate user authority.

- (1) The management should consider requiring sales and procurement department personnel to record stock in and stock out in a timely manner.
- (2) The management should consider requiring the warehouse staff to arrange material collection according to the approved stock out application form and re-setting appropriate user authority in its internal system and assigning different personnel to perform preparation and approval functions.

(e) Bank and cash management procedure

# Rectification recommendations There was The management inconsistency on the reimbursement time limits in two written policies. Rectification recommendations The management to unify the reimbursement time limits in all written policies.

(f) Fixed assets management procedure

#### **Key findings**

## Rectification recommendations

- No management approval record was kept in relation to the price comparison on the purchase of fixed assets.
- (1) The management should consider requiring the logistics department to keep records of the management's approval in relation to the price comparison on the purchase of fixed assets.
- (2) According to the internal policy, payment application is required to be approved by different level of management based on the amount involved. Based on the samples obtained by the Independent Internal Control Consultant, it was noted that certain payments were approved by the senior management not according to the written policies.
- (2) The management should consider requiring relevant personnel to obtain approval from relevant management by level according to the amount involved.

(g) Human resource and payroll procedure

## Key findings

- (1) Certain standard forms and reports mentioned in the written policies were not yet prepared. Certain procedure in relation to recruitment and attendance and storage of human resources files were not implemented in accordance with written policies.
- (1) The management should consider re-examining the description of the human resource written policies to ensure that the description of the human resource written policies is consistent with actual operations. The approved written policies should be provided to the responsible departments for strict compliance.

#### **Key findings**

## Rectification recommendations

(2) Based on the samples obtained by the Independent Internal Control Consultant, it was noted that a branch company recruited staff not according to its annual recruitment plan. Its relevant written policies did not require re-approval for recruitment out of annual recruitment plan.

(2) The management should consider establishing a process for recruitment out of the annual recruitment plan to ensure that the recruitments are approved.

Besides, it was noted from the samples that the resigned staff was not required to sign on the handover checklist in accordance to the approved policies and procedures.

The management should also consider strictly requiring the human resources department to follow the approved policies and procedures during the staff resignation processes.

 Information system control management procedure

#### **Key findings**

- (1) The information technology department did not request other departments to back up documents and staff's computers.
- (1) The information technology department should require all departments to back up all documents and maintain separate storage for all backups.
- (2) There was no audit (2) trail for changes to information system.
  - All changes to the information system should keep proper record.
- (3) There was no separation of authority in the ERP system for the sales department personnel, procurement department personnel, logistics department personnel and manufacturing department personnel of a few subsidiaries.
- (3) There should be separate authority within the ERP system according to employee duties.

#### **Key findings**

#### Rectification recommendations

- (4) The system administrator of the accounting system did not regularly check the authority of system users and keep traces of the checking work.
  - It was noted that the user account of a resigned staff had not been frozen or deactivated.
- (5) The information technology department did not conduct vulnerability scanning, assessment and repair of the system, and did not generate a security operation report.

(4) The information technology department should regularly inspect the accounts in the accounting system and keep records of the

inspection work

to avoid the risk

of resigned

personnel are

not frozen or

deactivated in

time.

that the accounts

(5) The information technology department should regularly check the server security and produce security operation report.

## (iii) Internal control review on compliance procedure in relation to certain Listing Rules and other rules and regulations

#### **Key findings**

- (1) Though the Company (1) The management has established written policies to monitor its compliance with the Listing Rules and in practice comply with the Listing Rules with its established standard procedures, there was no written policies for standard procedures in relation to connected persons management and notifiable transaction management.
  - should include the established standard procedures into its written policies.

- (2) The list of connected persons of the Company was only circulated to the directors. shareholders and senior management at the end of each year.
- (2) The management should also consider to circulate the list of connected persons to all directors. shareholders and senior management on a regular basis (at least semiannually).

#### **Key findings**

## Rectification recommendations

- (3) The Company regularly reviewed its corporate culture, mechanism for directors to obtain independent opinions, anti-money laundering policy, nomination policy, and accounting functions, but did not keep review records.
- (3) The management should consider retaining all corporate governance-related documents.

Save for the key findings in note h(5) above, all rectification recommendations have been adopted and remedied.

# Matters in relation to the Audit Issues and the Manganese Ore Trading Business

The Independent Internal Control Consultant has reviewed the internal control procedures of the Group in relation to the audit issues raised by the former auditor of the Company, PricewaterhouseCoopers and the manganese ore trading business and noted the following deficiencies, details of which have been disclosed above:

- 1. written policies;
- 2. conflict of interest declaration mechanism;
- succession planning for directors and senior management;
- 4. access right of the accounting system;
- 5. preparation of sales orders, delivery orders and settlement orders; and
- 6. segregation of duties on the preparation and approval of purchases orders.

The Independent Internal Control Consultant has reviewed the remediate actions taken by the Group. No further material internal control deficiency has been identified. Other than the abovementioned findings, the Independent Internal Control Consultant has not identified any material internal control deficiency in relation to the Audit Issues and the Manganese Ore Trading Business.

For further details of the Internal Control Review Report, please refer to our announcements dated 26 September 2023 and 2 February 2024.

The Board considered the risk management and internal control systems of the Group effective and adequate and complied with the code provisions of the CG Code during the year.

#### **Independent Auditor**

The Company's independent auditor is RSM Hong Kong. For the year ended 31 December 2023, the remuneration payable by the Group to independent auditors is set out below:

# Services provided by the auditor for the year ended 31 December 2023

	HK\$
Payable to Auditor	
Audit services	5,831,000
Total	5,831,000

#### **Communications with Shareholders**

We adhere to the principle of good faith and strictly comply with and implement the Listing Rules to disclose discloseable information on a true, accurate, complete and timely basis and all other information that might have significant impact on the decisions of shareholders and other stakeholders in an active and timely manner. In addition, the Company takes efforts in ensuring all shareholders have equal access to information. As such, the Company has performed its statutory obligation in respect of information disclosure.

To enhance transparency, the Company endeavours to maintain on-going dialogues with shareholders through a wide array of channels such as annual general meetings and other general meetings. Shareholders are encouraged to participate in these meetings.

Separate resolution is proposed for each substantially separate issue at a general meeting by the chairman of that meeting, including the election of director as well as re-election of director. The chairman of the Board, the chairman or member of each of the board committees and external auditor attend and answer questions at the annual general meeting. The members of the independent board committee is available to answer questions at any general meeting to approve connected transaction(s) or any other transaction(s) that is subject to independent shareholders' approval.

The Company ensures compliance with the requirements about voting by poll contained in the Listing Rules and the Bye-laws. The share registrar of the Company is normally appointed as scrutineer of the votes cast by way of a poll. In relation to votes taken by way of a poll, results are subsequently published on the websites of the Company and the Stock Exchange.

The Board has adopted a shareholders communication policy which is posted on the website of the Company. The Board has conducted annual review on the policy and considered it sufficient and effective.

The Company is committed to providing clear and reliable information on the performance of the Group to shareholders through interim and annual reports. The website of the Company offers timely and updated information of the Group.

#### **2023 AGM**

All Directors (including the Chairman, all members of Nomination Committee, Remuneration Committee and Audit Committee) together with our auditor RSM Hong Kong and our senior managements attended the 2023 AGM.

The Company has provided detailed information on the Company's 2023 AGM in a circular to shareholders which included, inter-alia, a notice of the AGM and information on the retiring Directors who were eligible for re-election at the 2023 AGM. At the 2023 AGM, the Company continued its practice of proposing separate resolutions on each substantially separate issue. Matters resolved at the 2023 AGM are set out as follows:

#### Matters resolved at the 2023 AGM

- To receive and consider the audited financial statements and the report of the directors and the independent auditor's report for the year ended 31 December 2022.
- 2.(a) To re-elect Mr. Zhang He as an executive director of the Company
- 2.(b) To re-elect Mr. Li Junji as an executive director of the Company
- 2.(c) To re-elect Mr. Pan Shenghai as a non-executive director of the Company
- 2.(d) To re-elect Mr. Zhang Yupeng as an independent non-executive director of the Company
- 2.(e) To re-elect Mr. Lo Sze Hung as an independent non-executive director of the Company
- 3. To authorise the board of directors to fix the Directors' remuneration.
- 4. To re-appoint RSM Hong Kong as auditor of the Company and authorise the board of directors to fix the auditor's remuneration.

#### **Corporate Governance Report**

- 5A. To grant a general mandate to the Directors to issue new shares of the Company.
- 5B. To grant a general mandate to the Directors to repurchase shares of the Company.
- 5C. To increase the general mandate to be given to the Directors to issue new shares of the Company.
- 6. To approve and adopt the new bye-laws of the Company

All the resolutions proposed at the 2023 AGM were voted by poll, and except for item numbered 6, all were approved by the shareholders of the Company by way of ordinary resolutions. The Company has engaged its share registrar, Computershare Hong Kong Investor Services Limited to act as the scrutineer for the poll voting. The results of the poll voting were posted on the websites of the Stock Exchange and the Company on the respective dates of meetings.

#### **2024 AGM**

The Company's 2024 AGM is scheduled to be held on 21 June 2024, the notice of which will be sent to shareholders at least 21 clear business days before the meeting. The circular to shareholders for the 2024 AGM is scheduled to be despatched to the shareholders before 30 April 2024. Any changes to these dates will be published on the website of the Company and the Stock Exchange.

#### **Investor Relations**

Our senior management is dedicated to maintaining an open dialogue with the investment community to ensure thorough understanding of our Company and our business as well as strategies.

We have emphasised the importance of investor relations by establishing and developing a highly effective investor relations department (the "Investor Relations Department").

The main function of the Investor Relations Department is to make fair, consistent and transparent disclosures and maintain appropriate communications with global investors. The Company meets with investment analysts from time to time particularly following the announcement of financial results. Management also participates in investor conferences, one-on-one meetings, forums and conference calls which enable the Company and investors to better understand each other's concerns and expectations.

The Company maintains effective two-way communications with shareholders and potential investors whose feedback is valuable to the Company in enhancing corporate governance, management and competitiveness. Comments and suggestions are welcome and can be sent to the principal place of business of the Company for the attention of the Investor Relations Department or e-mailed to ir@southmn.com.

Human Resources Report



## **Human Resources Report**

The Group promotes a people-oriented corporate culture, provides competitive compensation and benefits for employees and continuously diversifies training and development opportunities. The Group also endeavors to achieve the growth and development of both employees and enterprises, and strives to establish the sense of responsibility and a sense of accomplishment for all of our employees in their work.

#### **Our Employees**

As of the end of December 2023, we have a total of 6,670 employees including management and administration staffs (2022: 6,993), which is mainly located in the Mainland China, representing 99% (2023: 99%). We have a total of 1,917 female employees, accounting for 28.7% (2022: 29.3%) of the total number of employees. 29.4% (2022: 31.2%) of employees are in the age below 40. Most of them are general employees. It is contemplated in the future number of years, our workforce composition will remain relatively the same.

Set out below is a summary of our employee structure and the turnover analysis.

Headcount by Location		2022		
	Male	Female	Total	Total
Hong Kong	7	3	10	14
Mainland China	4,728	1,901	6,629	6,951
Gabon	18	13	31	28
Total	4,753	1,917	6,670	6,993

Headcount by Age	Hong Kong		Mainlan	Mainland China		Gabon		Group	
	2023	2022	2023	2022	2023	2022	2023	2022	
60 and above	2	2	60	28	1	0	63	30	
51-59	2	2	1,769	1,701	3	4	1,774	1,707	
41-50	4	4	2,857	3,057	12	11	2,873	3,072	
31-40	2	5	1,541	1,674	7	9	1,550	1,688	
30 and below	0	1	402	491	8	4	410	496	
Total	10	14	6,629	6,951	31	28	6,670	6,993	

Headcount by								
<b>Employment Category</b>	Hong	Kong	Mainlan	d China	Gal	bon	Gro	oup
	2023	2022	2023	2022	2023	2022	2023	2022
Senior	1	3	19	10	6	5	26	18
Middle	4	3	111	130	8	4	123	137
Professional	3	2	790	609	7	2	800	613
General	2	6	5,709	6,202	10	17	5,721	6,225
Total	10	14	6,629	6,951	31	28	6,670	6,993

#### **Employees Remuneration**

Compliance with external competitiveness and internal equity principle, the Group regularly reviews its remuneration plan in accordance with the employees' experience, responsibilities and performance, etc to ensure that remuneration is in line with market competitiveness. The Group is committed to providing fair market remuneration in form and value to attract, retain and motivate high quality employees. We offer free dormitory and healthy meals to employees in Gabon.

The Group operates the following retirement schemes for its employees:

- (1) a "five social insurance and one housing fund" retirement pension scheme in accordance with the Retirement Policy of the Chinese Government for PRC employees;
- (2) a defined scheme under the Pension Provisioning Law in Gabon for those employees in Gabon who are eligible to participate; and;
- (3) a defined scheme under the Hong Kong Mandatory Provident Fund Schemes Ordinance for those employees in Hong Kong who are eligible to participate.

The assets of the above schemes are held separately from those of the Group in independently administered funds. The Group's contributions as an employer is implemented in accordance with the Retirement Policy of the Chinese Government, the Pension Provisioning Law of Gabon, the Hong Kong MPF Ordinance and the Company's employee handbook.

#### **Human Resources Report**

The employees of the Group in China and Gabon are members of the state-managed retirement benefit schemes operated by the relevant governments. The Group is required to contribute certain percentage of payroll costs to these schemes to fund the benefits. The only obligation of the Group with respect to these schemes is to make the specified contributions. For employees of the Group in Hong Kong which are members of the MPF scheme, the Group contributes 5% of the relevant payroll costs, up to HK\$18,000 per year for each employee to the MPF scheme, which contribution is matched by the employee. The amount charged to consolidated statement of profit or loss for the year ended 31 December 2023 which amounted to HK\$92,352,000 (2022: HK\$82,268,000) represents contributions payable to the plans by the Group at rates specified in the rules of the plans. At 31 December 2023, there were no forfeited contributions which arose upon employees leaving the retirement plans and which are available to reduce the contributions payable in the future years.

#### **Employee Turnover**

The Group attaches great importance to attracting, nurturing and retaining employees and actively promoting the corporate culture of caring for employees, building a harmonious labor relationship and enhancing staff cohesion. We develop a sound employee remuneration policy based on external competitiveness and internal equity principle to ensure the stability and healthy mobility of key employees. At the same time, we also provide a healthy and positive working environment and sound welfare for our employees. We are also committed to maintaining a balance between work and life to retain and motivate qualified employees. (The turnover number does not include normal retirement.)

	Hong Kong		Mainland China		Ga	bon	Group	
	2023	2022	2023	2022	2023	2022	2023	2022
	Male Female		Male Female		Male Female		Male Female	
Employee Turnover Number	0 2		134 63		2 4		136 69	
Total	2	1	197	463	6	1	205	465
Employee Turnover Rate	14.29%	7.14%	2.83%	6.66%	21.43%	3.57%	2.93%	6.65%

<b>Employee Turnover</b>								
Number by Age	Hong	Kong	Mainlar	nd China	Gal	bon	Gro	oup
	2023	2022	2023	2022	2023	2022	2023	2022
60 and above	0	0	9	81	0	0	9	81
51-59	0	0	40	137	1	0	41	137
41-50	0	0	43	146	2	0	45	146
31-40	2	1	54	70	2	0	58	71
30 and below	0	0	51	29	1	1	52	30
Total	2	1	197	463	6	1	205	465

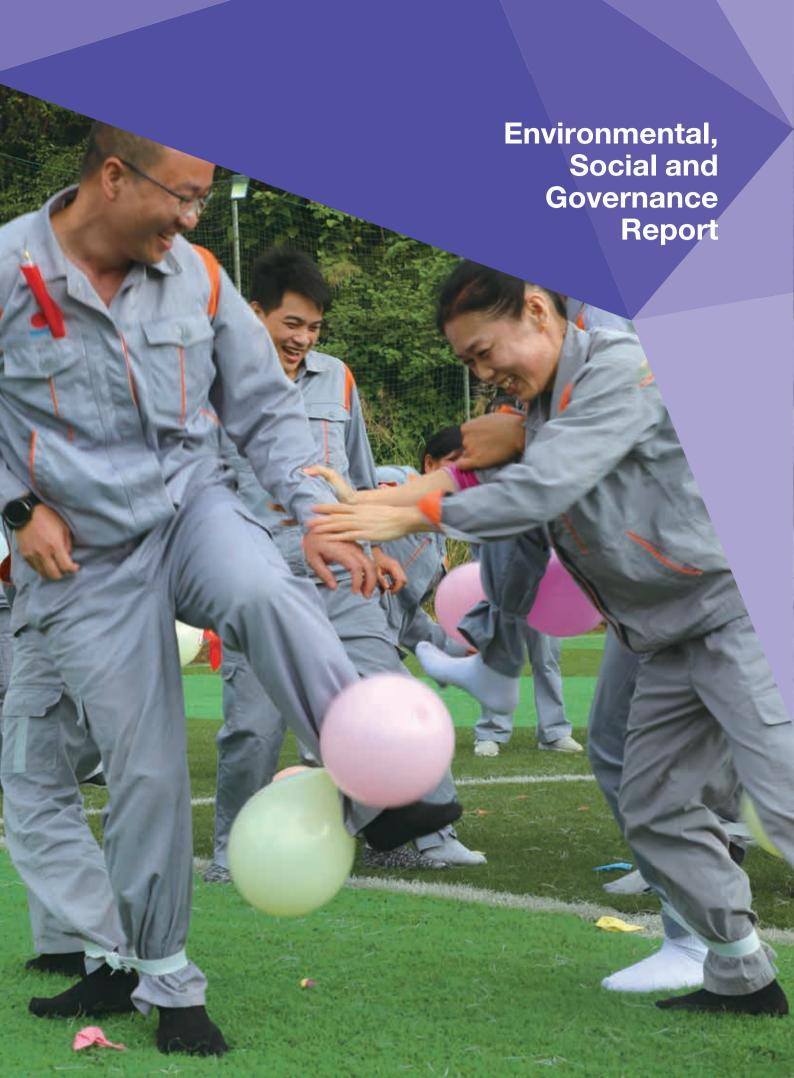
#### **Development and Training**

We adhere to the people-oriented policy and attach great importance to personnel training and development, and also pay close attention to invest and add value to human capital. Based on the nature of our employees positions and based on reality, we encourage and provide diversified training and development channels to protect employees' fair and adequate training opportunities so as to continuously enhance the professional competence and performance of our staff and provide a wide range of development opportunities. We offer good platform to add value to the Group's human capital and to obtain sustainable and healthy development.

Set out below is a summary of statistics for the training to our employees.

Percentage of Employees Trained by Employment Category	Hong	Kong	Mainlan	d China	Gal	oon	Gro	oup
	2023	2022	2023	2022	2023	2022	2023	2022
Senior	100	100	100	100	0	20	77	78
Middle	33	67	89	81	38	75	67	80
Professional	50	100	84	85	43	0	83	85
General	0	17	83	82	60	53	71	82

Average Training Hours per Employee by Employment Category	Hong	Kong	Mainlan	nd China	Gal	bon	Gro	oup
	2023	2022	2023	2022	2023	2022	2023	2022
Senior	73	73	47	47	0	72	37	64
Middle	23	24	40	35	11	72	38	44
Professional	16	17	35	27	12	0	35	39
General	0	12	28	28	17	72	28	37



We always adhere to the concept of sustainable development including using scientific design and taking advanced, reasonable and effective measures to exploit mine resources scientifically, orderly, and reasonably. As one of the leaders in the industry, we always maintain the harmony between people and nature, demonstrate a new image of a good and responsible mining company. Now we have about 6,600 employees in Hong Kong, Guangxi, Guizhou, China and Gabon, Africa. In addition to continue our long-term goal to provide quality products to our valuable clients in an environmental friendly manner, we are also keen to establish a quality operation system, to protect the safety and health of our employees and also to provide contribution to the surrounding community in which we have businesses.

#### **Materiality**

The Group keeps publishing the Environmental, Social and Governance (ESG) report in its interim report and annual report. This report has been approved by the Board and set out in the Company's annual report. As part of the preparation for compiling this report, we undertake periodic review of the material topics that have affected and continue to affect our business, and our actions to address them. This process focuses our reporting on the sustainability topics which we consider of interest to our key stakeholders, which include national and regional government, community members, our workforce and business partners.

A matter is considered to be material if, in the view of the Board and senior management, it is of such importance that it will, or potentially could, in the short, medium or long term:

- have a significant influence on, or is of particular attention to, our stakeholders; or
- substantively impact our ability to meet our strategic objectives.

Once identified, each material issue is given a priority level based on the level of concern shown by stakeholders, as well as its actual and/or potential impacts on the business. The issues which we identified as being material are in the following four aspects, in no order of priority:

- Safety Production and Labour Protection;
- Energy Savings and Environmental Protection;
- Quality Operation System Establishment, Employment Training and Growth; and
- Social Contribution, Living Environment and Culture Development

The Group attaches great importance to ESG management and incorporates it into the Company's management process. The Board assumes full responsibility for the Group's ESG strategy and reporting and is responsible for assessing and determining the Group's ESG-related risks and ensuring appropriate and effective ESG risk management and proper implementation of the internal monitoring system.

The Group attaches great importance to the communication with stakeholders, by disseminating the Company's ESG concepts and practices through various channels, understanding the concerns of stakeholders and taking action to meet their reasonable expectations and demands.

#### **Basis of preparation**

Unless otherwise stated, the basis for preparation of this report is same as the past years. The data in this report, covers companies, assets and projects in which we have operational control (where we have full authority to implement our operating policies), but does not cover our associated companies.

#### **Basis of preparation (continued)**

A summary of our key performance indicators in the aforesaid four critical areas during the year ended 31 December 2023 is set out in the following table:

Critical Areas	Key performance indicators	2023	2022	2021
Safety Production	Number of Fatalities (Note 1)	0	1	0
and Labour Protection	Number of Injuries	1	2	2
	Number of Lost Days Caused by			
	Injuries (Note 2)	50	217	67
Energy Savings and	Total Electricity Consumption			
Environmental Protection	(MWh) (Note 3)	1,686,202	1,384,180	2,094,164
	(i) Electricity Intensity of EMM			
	(kWh per tonne) (Note 4)	6,309	6,412	6,568
	(ii) Electricity Intensity of EMD			
	(kWh per tonne) (Note 5)	1,918	1,889	1,833
	(iii) Electricity Intensity of			
	silicomanganese alloy			
	(kWh per tonne) (Note 6)	4,045	3,883	3,930
	Total Water Consumption			
	(Tonnes) (Note 7)	5,546,555	5,425,282	4,431,471
	(i) Water Intensity of EMM			
	(m³ per tonne) (Note 8)	2.90	7.09	3.60
	(ii) Water Intensity of EMD			
	(m³ per tonne) (Note 9)	9.53	8.04	2.42
	(iii) Water Intensity of			
	silicomanganese alloy			
	(m³ per tonne) (Note 10)	3.92	13.25	1.26
	Exhaust Gas Emission			
	(Tonnes) (Note 11)	90	83	117
	Greenhouse Gas Emission			
	(Tonnes) (Note 12)	174,664	146,507	_
	Waste Slag Volume (Tonnes)	2,163,208	1,323,688	1,707,001
	Non-hazardous Waste Produced			
	(Tonnes) (Note 13)	886,221	1,115,266	887,953
	Total Packaging Material Used			
	for Finished Products Number	1,679,693	1,642,867	1,200,988
Quality Operation System	Number of Suppliers	536	398	368
Establishment,	Number of Complaint against our			
<b>Employment Training</b>	Products	2	1	0
and Growth	Number of Complaints and/or			
	Legal Cases regarding Corrupt			
	Practices	0	0	0
	Number of Employees	6,670	6,993	7,235
	Female Ratio (percentage)	28.8	29.3	30.3
Social Contribution,	Donation (HKD)	2,539,000	2,536,000	1,217,000
Living Environment				
and Culture Development				

#### **Basis of preparation (continued)**

#### Notes:

- 1. Fatality is the death of an employee as a result of an occupational illness/injury/disease incident in the course of employment.
- 2. An occupational illness/injury/disease sustained by an employee causing him/her to miss one scheduled workday/shift or more after the day of the injury.
- 3. The figures include the total electricity consumption for all the EMM, EMD and silicomanganese alloy processing plants.
- 4. The figures include the consolidated average electricity usage (kWh) per EMM (tonne) for our EMM production by our EMM plants.
- 5. The figures include the average electricity usage (kWh) per EMD (tonne) for EMD production by our EMD plants.
- 6. The figures include the average electricity usage (kWh) per silicomanganese alloy (tonne) for our silicomanganese alloy production by our sillcomanganese alloy plants.
- 7. The figures include the total water consumption for the EMM, EMD and silicomanganese alloy processing plants.
- 8. The figures include the consolidated average water usage (m³) per EMM (tonne) for our EMM production by our EMM plants.
- 9. The figures include the average water usage (m³) per EMD (tonne) for our EMD production by our EMD plants.
- 10. The figures include the average water usage (m³) per silicomanganese alloy (tonne) for our silicomanganese alloy production by our silicomanganese alloy plants.
- 11. The figures include the exhaust gas emissions for Qinzhou Ferroalloy Plant and Xingyi Ferroalloy Plant. The difference between the figures in 2022 and 2023 with 2021 is due to the different calculation methods.
- 12. The figures include the greenhouse gas emission for Qinzhou Ferroalloy Plant and Xingyi Ferroalloy Plant during the year 2022 and 2023. But no such figures of Xingyi Ferroalloy Plant were collected for the year 2021.
- 13. The figures include the tailings produced by Daxin Mine, Tiandeng Mine, Changgou Manganese Mine and Bembélé Manganese Mine during the year. Since Waifu Manganese Mine has not come into formal mining production, therefore no tailings were produced in Waifu Manganese Mine during the year.

#### 1. Safety Production and Labour Protection

Safety production and labour protection are our top priority. We insist on safety production and continue to strengthen the safety awareness of our workers.

During the year, our major measures are as follows:

- (1) Strict Implementation of the Establishment and Execution of the Safety Production System:
  - In China, we continued to strictly implement the "Six Major Safety Systems" in our Daxin Mine, Tiandeng Mine and Changgou Manganese Mine.
- (2) Strict Implementation of Safety Production Responsibility System:
  - We continued to strictly implement the safety production responsibility system, requiring each of our production units to endorse and implement the production safety responsibility commitments, which are also part of the appraisals for our employees, so as to ensure our safety system is in place.
- (3) Establishment of Safety Production Standardisation System:
  - In China, we continued to reinforce our efforts on production safety standardisation for metallurgical and non coal enterprises, including, inter alia, the followings:
  - (i) Daxin Branch maintained the qualification for second level safety standardization in respect of EMM plants and EMD plants;
  - (ii) Chongzuo Branch maintained the qualification for second level safety standardization; and
  - (iii) Qinzhou Ferroalloy Plant maintained the qualification for the second level safety standardization.
- (4) Reinforcement of Production Safety Concept to our employees:
  - In China, we continued to reinforce the production safety concept to our employees, including, inter alia, the following:
  - (i) We continued to carry out safety inspection activities; and
  - (ii) We commenced "Safety Production Month" activities, safety knowledge trainings, safety knowledge competition and first aid rescue etc. series of activities regarding safety production.
  - (iii) Since the outbreak of the novel coronavirus, we have established a staff health monitoring system and ensure the safety of working environments by strictly cleaning and disinfecting workplaces in accordance with national and regional public health authorities' hygiene management requirements for periods of major infectious diseases.

#### 1. Safety Production and Labor Protection (continued)

(5) Strict Compliance with Labour Standards:

Our employment policies strictly followed the prevailing laws and regulations regarding the compensation and dismissal, recruitment and promotion, working hours, rest periods, equal opportunity, diversity, anti-discrimination, and other benefits and welfare.

We prohibited the employment of child, forced or compulsory labour in any of our operations. During the year, we did not identify any operation or supplier as having significant risk of child labour, young workers exposed to hazardous work, or forced or compulsory labour.

#### (6) Continuous Investment to the Safety Measures:

We committed to invest in our safety measures for labor protection, including protection accessories, dust prevention and noise removal facilities. During the year, we have conducted a review in respect of our workplaces regarding the existing adverse effect of occupational diseases and occupational diseases testing and enhanced the protection equipments with those dangerous positions so as to protect the health of our employees.

Since the outbreak of COVID-19 pandemic, we have set up monitors in mining areas, office areas, and living areas, strictly implement regular disinfection in public areas, especially twice a day in public areas such as canteens, offices, elevators, toilets, etc., and four times a day in high-risk areas, in order to create safe and hygienic working environment for the employees. In the meantime, we actively purchased anti-epidemic materials to provide protection for employees' health.

We strongly believe that our carefully designed safety production system, thoroughly implemented and continuous reassessment, can provide sufficient protection to protect the health and safety of our employees.

As a result of our continuous stringent control in respect of the production safety, we continued to keep relatively low fatalities and the number of injuries in respect of our employees continued to remain at a relatively low level.

#### 1. Safety Production and Labor Protection (continued)

Set out below is a summary of the fatalities, number of injuries, fatality rate and loss of days caused by injuries during the year:

Number of Fatalities (by Location)	2023	2022	2021
Hong Kong	0	0	0
Mainland China	0	1	0
Gabon	0	0	0
Total	0	1	0
Number of Injuries (by Location)	2023	2022	2021
Hong Kong	0	0	0
Mainland China	1	2	2
Gabon	0	0	0
Total	1	2	2
Fatality Rate (%) (by Location)	2023	2022	2021
Hong Kong	0	0	0
Mainland China	0	0.01	0
Gabon	0	0	0
Total	0	0.01	0
Number of Lost Days Caused by Injuries (by Location)	2023	2022	2021
Hong Kong	0	0	0
Mainland China	50	217	67
Gabon	0	0	0
Total	50	217	67

The number of lost days caused by injuries during the year maintained at low level due to our efforts in the enhancement of safety production measures.

We will continue to the training towards our workers and actively implemented and reinforced our production safety measures, in order to protect the safety and health of our employees.

#### 1. Safety Production and Labor Protection (continued)

#### Compliance with Safety Production Rules and Regulations and Labour Standards

During the year, we continued to strictly follow all the prevailing laws and regulations regarding safety production and labour standards in Hong Kong, Mainland China and Gabon. To the best of our information and knowledge, there are no material non-compliance with the prevailing laws and regulations regarding safety production and labour standards by the Group during the year.

#### 2. Energy Savings and Environmental Protection

#### Strict Supervision of Resource Consumption

Our electricity are provided by the local electricity companies or generated by our electricity generators. Our water are either extracted from the rivers or provided by the water supplies authority of the local regions which we operate. The supply of electricity and water are fit for our operation or production purposes and are provided in a stable and effective manner.

We continued to strictly monitor our resources consumption on an ongoing basis and take effective measures to increase energy efficiency. The electricity consumption and water consumption (including electricity and water intensity) are our top priorities. During the year, we collected the figures for total electricity consumption and water consumption for all the EMM, EMD and silicomanganese alloy processing plants. Details are set out in the following table:

	2023	2022	2021
Electricity Consumption (MWh)	1,686,202	1,384,180	2,094,164
(i) Electricity Intensity of EMM (kWh per tonne)	6,309	6,412	6,568
(ii) Electricity Intensity of EMD (kWh per tonne)	1,918	1,889	1,833
(iii) Electricity Intensity of silicomanganese alloy			
(kWh per tonne)	4,045	3,883	3,930
Water Consumption (Tonnes)	5,546,555	5,425,282	4,431,471
(i) Water Intensity of EMM (m³ per tonne)	2.90	7.09	3.60
(ii) Water Intensity of EMD (m³ per tonne)	9.53	8.04	2.42
(iii) Water Intensity of silicomanganese alloy (m³ per tonne)	3.92	13.25	1.26

#### 2. Energy Savings and Environmental Protection (continued)

#### Reduction of Waste Production

Waste is a by-product during the process of our production operation. Due to the different operation processes in our mining and downstream production, different types of waste are generated. Throughout the whole production process from our upstream mining up to downstream operations, the biggest volume of hazardous wastes generated are greenhouse gas, waste water, and waste slag while the biggest volume of non-hazardous wastes generated are tailings. Beyond that, the volume of solid and liquid waste we generate is small and the risk of significant environmental spills or leakages is low. We are committed to reducing our various kinds of waste production through technical innovation, so as to reduce their impact on the natural environment.

#### (1) Exhaust Gas and Greenhouse Gas Emissions

The exhaust gas and greenhouse gas emissions are mainly caused during the silicomanganese alloy production by Qinzhou Ferroalloy Plant and Xingyi Ferroalloy Plant. Beyond that, the exhaust gas and greenhouse gas emissions by our other segment of business is relatively not significant and therefore we have not taken into account. We improved the production technology, reduced energy consumption and continuously and regularly detected exhaust gas and greenhouse gas emissions, so as to reduce the total amount of exhaust gas and greenhouse gas emissions and its impact on the natural environment, and meet the environmental impact assessment implementation standards. The difference between the figures in 2022 and 2023 with 2021 is due to the different calculation methods. Details of our exhaust gas and greenhouse gas emissions are set out as follows:

	2023	2022	2021
Exhaust Gas			
Nitrogen oxides (NOx) (Tonnes)	65	60	86
Sulfur oxides (SOx) (Tonnes)	25	23	31
Total Amount (Tonnes)	90	83	117
Greenhouse Gas			
Scope 1 emissions (Tonnes)	161,702	134,489	_
Scope 2 emissions (Tonnes)	12,962	12,018	_
Total Amount (Tonnes)	174,664	146,507	_

#### (2) Waste Water

Water is mainly used for our upstream mining operation and downstream EMM and EMD production. The largest volume of water we withdraw from water bodies is used for grinding of our manganese ores and electrolysis process of our EMM and EMD. However, the majority of the water is discharged back to their sources after appropriate treatment in accordance with local environmental laws and regulations to ensure no adverse environmental impact is introduced. Depending on site-specific conditions, operational situations and age, some of these were introduced in the design stage, and some were initiated after production.

#### 2. Energy Savings and Environmental Protection (continued)

#### Reduction of Waste Production (continued)

#### (3) Waste Slag

Waste slags are by products of our various downstream productions. We are committed to reducing our waste slag emissions by strict monitoring and management to ensure such waste slags are processed with proper treatments before disposal. Details of our waste slags are set out as follows:

	2023	2022	2021
Waste Slags Volumes (Tonnes)	2,163,208	1,323,688	1,707,001

#### (4) Non-hazardous Wastes-Tailings

Tailings are produced during the ore processing process of our upstream mining operation. All these tailings are non hazardous and are directed into our designated tailings dams and tailings storage facilities and when full, replantation will be carried out thereof in order to restore their original ecological structure. Details of tailings produced are set out as follows:

	2023	2022	2021
Tailings Production (Tonnes)	886,221	1,115,266	887,953

#### (5) Packaging Materials used for our finished products

Packaging bags are used to contain our finished products in accordance with the need of our customers. Details of our packaging bags used are set out as follows:

	2023	2022	2021
Packaging bags	1,679,693	1,642,867	1,200,988

We will continue to monitor the environmental effect in respect of our production, continuing to reduce our waste production, so as to minimise the impact on the surrounding ecosystem.

#### Environmental Regulation: Compliance and Beyond

In China, the implementation of rules and regulations such as 2008-2015 National Mineral Resources Plan, Guangxi Zhuang Autonomous Region Green and Harmonious Mines Construction Management Rules (Trial Version), Guangxi Zhuang Autonomous Region Green and Harmonious Mines Construction Implementation Program and National Land Remediation Plan (2016-2020), have enhanced the green mine constructions regulations and requirements regarding the legal operation, comprehensive utilization, environmental protection, land reclamation, etc. for the mining companies including the Group.

In Gabon, the local government also enhanced the rules and requirements regarding the environmental protection matters.

#### 2. Energy Savings and Environmental Protection (continued)

#### Environmental Regulation: Compliance and Beyond (continued)

Notwithstanding that, during the year, we continued our investment in environmental protection measures in compliance with the relevant rules and regulations. We have not breached any environmental rules or regulations which resulted in material fines or prosecutions. We believe that rule compliance is only the minimum standard – we treat it as the floor to our environmental performance. We are committed to the responsible management of both the short and long-term impacts of our business on the environment. This commitment goes beyond compliance and applies to all stages of our business – from planning, building, operation, maintenance to the decommissioning of our facilities and equipment.

#### Energy Savings and Reduction: Continuous Research and Implementation

By strengthening our management method, improving our production facilities and streamlining our production process, we continued our research upon and implement various energy savings and reduction measures. During the year, we have implemented the following measures:

- (1) Our upstream mining business:
  - (i) we continued to optimize production layout, ensure raw material supply and improve the mining methods, thereby reducing the mining costs;
  - (ii) Through technical improvement, we fully tap the potential of equipment, improve production efficiency and achieve energy saving; and
  - (iii) we continued to strengthened the safety management of underground mining, thereby preventing and reducing production safety accidents and ensuring production efficiency.

#### (2) Our downstream business:

- (i) EMM business:
  - (a) we improved the metal recovery rate during our EMM production process, thereby reducing the unit consumption rate;
  - (b) we carried out safety rectification works in respect of safety and environmental risks for our EMM plants, thereby preventing the happening of safety and environmental accidents; and
  - (c) Our technical center and the production management department jointly held an electrolytic metal manganese technology exchange meeting at Tiandeng Mine, so as to strengthen communication and improve the technical level.

#### (ii) EMD business:

- (a) we effectively reduced the rinsing times during our EMD production process, and used the recycled rinse water in a systematic manner, thereby reducing the energy consumption; and
- (b) we increased the chemical leaching efficiency to ensure our quality of electrolysis.

#### 2. Energy Savings and Environmental Protection (continued)

Energy Savings and Reduction: Continuous Research and Implementation (continued)

- (2) Our downstream business: (continued)
  - (iii) Silicomanganese alloy business:
    - (a) We studied the government's policies on electricity and mastered the rules of electricity trading; and
    - (b) We continued to reform and innovate, optimize the current production process, and actively explore new process technologies to reduce electricity consumption.

#### 3. Quality Operation System Establishment, Employment Training and Growth

(1) Quality Operation System Establishment

We continued to enhance our quality operation system, so as to increase our operational efficiency and effectiveness.

#### (i) Supply Chain Management

Our suppliers and contractors provide us a wide range of products and services, including fuel and equipment for our upstream mining operations; electricity and other raw materials for our downstream operations; packaging bags and other related accessories for the sales of our final products as well as underground technology innovation construction service and subcontracting processing services, etc. When selecting suppliers, we will encourage them to use as many environmentally friendly products and services as possible, and we have made relevant green procurement policies.

Details of the number of our suppliers are set out as follows:

Number of our suppliers	2023	2022	2021
Hong Kong	1	1	1
Mainland China	530	390	360
Gabon	5	7	7
Total	536	398	368

All our suppliers are required to be assessed for their capabilities to fulfill our business needs and such assessment is based on a combination of different and various factors such as their track record, reputation, production capacity as applicable.

In addition, we continued to keep close supervision in respect of procurement practice of normal operation. Save and except for those special suppliers, all other suppliers and contractors are selected based on public auction with strict comparison and assessment.

Furthermore, we also continued to carry out assessment and internal audit in respect of our suppliers on a regular basis, so as to assess whether such suppliers continue to meet our request.

## 3. Quality Operation System Establishment, Employment Training and Growth (continued)

- (1) Quality Operation System Establishment (continued)
  - (ii) Product Quality Supervision

The whole production process, commencing from procurement, production up to after sales services, are strictly complied with ISO9001:2015 quality management requirement.

We continued our improvements and researches on our production technique and have applied and were granted various patents licenses thereof. All our products (including but not limited to our product advertisements and labels) strictly meet the national and our sector standards and our client's requirements. Among which, our major products, EMM, EMD and manganese sulfate are rewarded with recognition of "Quality products of Guangxi" since 2015 and have passed the inspection by the relevant PRC quality assessment bureau.

We continued to provide our clients with quality after sales service and comply with our stringent products quality and safety control system, e.g. "Customers Satisfaction and Complaints Assessment Procedure" and "Products Recall Procedures" etc.

As a result of our continuous stringent control in respect of the quality of our products, the complaints and/or recalls we received in respect of our products continued to remain at a low level. During the year, the complaints and/or recalls we received in respect of our products are as follows:

	2023	2022	2021
Number of products related complaints			
and/or recalls received	2	1	0

## 3. Quality Operation System Establishment, Employment Training and Growth (continued)

- (1) Quality Operation System Establishment (continued)
  - (iii) Probity Operating System Establishment

We continued to establish a clean and efficient business environment, including, inter alia, establishment of anti bribery regulation, inclusion of probity system as annual object responsibility audit, execution of probity agreement with our suppliers, and provision of notification letters of reporting channels etc. We enhanced the responsibility assessment of the department heads and established rational and effective management mechanism to prevent our employees from being engaged in illegal activities such as bribery, extortion, fraud and money laundering, etc.

During the year, the complaints or legal cases regarding corruption we received are as follows:

	2023	2022	2021
Number of Complaints and/or Legal Cases			
regarding Corrupt Practices	0	0	0

#### (iv) Our Code of Conduct and Personal Privacy Protection

All our management and staff are subject to our code(s) of conduct which we implement and review from time to time and such code(s) places them under specific obligations as to the ethics and principles by which our business is conducted. Non-compliance with the code(s) of conduct results in disciplinary action. Disciplinary measures are decided by the relevant line management. These measures are then subject to review and endorsement by the board of directors, in order to ensure the consistency and fairness of treatment.

We monitor and periodically document any complaints related to breaches of customer privacy and loss of customer data. No customer privacy and data loss cases have been reported or noted during the year.

## 3. Quality Operation System Establishment, Employment Training and Growth (continued)

(2) Employment Training and Growth

We arranged trainings at all levels of our employees through multi-channels, multi-formats and multi-levels. The key statistics in respect of our training for our employees are set out in the Human Resources Report. In summary, various different training courses were held during the year, effectively improving the quality of staff, and promoting development of our employees.

During the year, our major training activities and projects are as follows:

- (i) Training on "Emotional Intelligence Leadership and Innovative Thinking for Managers";
- (ii) "2023 Enterprise R&D Investment Expense Collection Special Training" of the Open Course of South Manganese;
- (iii) "Guangxi Future Factory, Smart Factory and Digital Workshop Enterprise Declaration and Policy Interpretation";
- (iv) Symposium on "Establishing both breakthroughs and accelerating the construction of a unified national market";
- (v) Training on "Process, Methods and Skills for Internal Audit of National Laboratories and Inspection and Testing Institutions";
- (vi) "Workplace Etiquette Training" of the Open Course of South Manganese;
- (vii) 2023 "Safety Production Month" and safety production, environmental protection management knowledge training;
- (viii) Special training on "Labor Relations and Employment Management, Standardized Management of Personnel Files"; and
- (ix) "Human Resources in the Non-ferrous Industry" training course.

#### 4. Social Contribution, Living Environment and Culture Development

Our community investment activities complement the way in which our core business contributes to society, by improving the quality of life for communities through donation of our skills, expertise and resources. The three focus areas of our community investment initiatives are: social contribution, living environment and cultural development, details of which are as follows:

- (1) In China, we treasured our social contribution in particular the surrounding community of our mines and the improvement of the living environment of our employees as well as the cultural development, including the followings:
  - (i) We continued to carry out various charitable activities and offer series of poverty alleviation works through employment, education, training, etc. and to the villages or associations surrounding our mines and production plants, including:
    - (a) We actively purchased agricultural and sideline products from poverty-stricken counties as employee benefits to help poverty-stricken areas get rid of Poverty;
    - (b) Our subsidiaries organized our employees to actively visit nursing centres and orphanages and carry out various charity poverty alleviation activities; and
    - (c) We supported the local government in laying gravel roads, thereby enhancing the travel convenience of the local residents.
  - (ii) We continued to offer our help and assistance to our employees particularly those in need, including the followings:
    - (a) We have established a file of employees with difficulties and carried out "one-on-one" precision poverty alleviation, that is, each company's management personnel corresponded to a poor employee of the company, and visited it regularly to help;
    - (b) We are determined to carry out "send warmth" event and we always understand and pay attention to the employees in difficulty, so as assist them to solve their problems;
    - (c) We carry out the service activities of "delivering health to the grassroots" to provide free health consultations, blood pressure measurement and Chinese medicine intermediate frequency pulse therapy for our employees; and
    - (d) We provided cooking oil, rice and other welfare materials as well as red banners to our employees during Chinese New Year festival and we offered our condolence to the patients, employees in need and elderly.
  - (iii) We continued to host or organise various cultural or sports activities to our employees or the surrounding villagers, including the followings:
    - (a) We held a Spring Festival Tea Party on the eve of the Spring Festival;
    - (b) We held the "Dameng Good Book Recommendation" book club activity; and
    - (c) We built cinema, soccer field and purchased treadmills for our employees, so as to enrich the life of the employees.

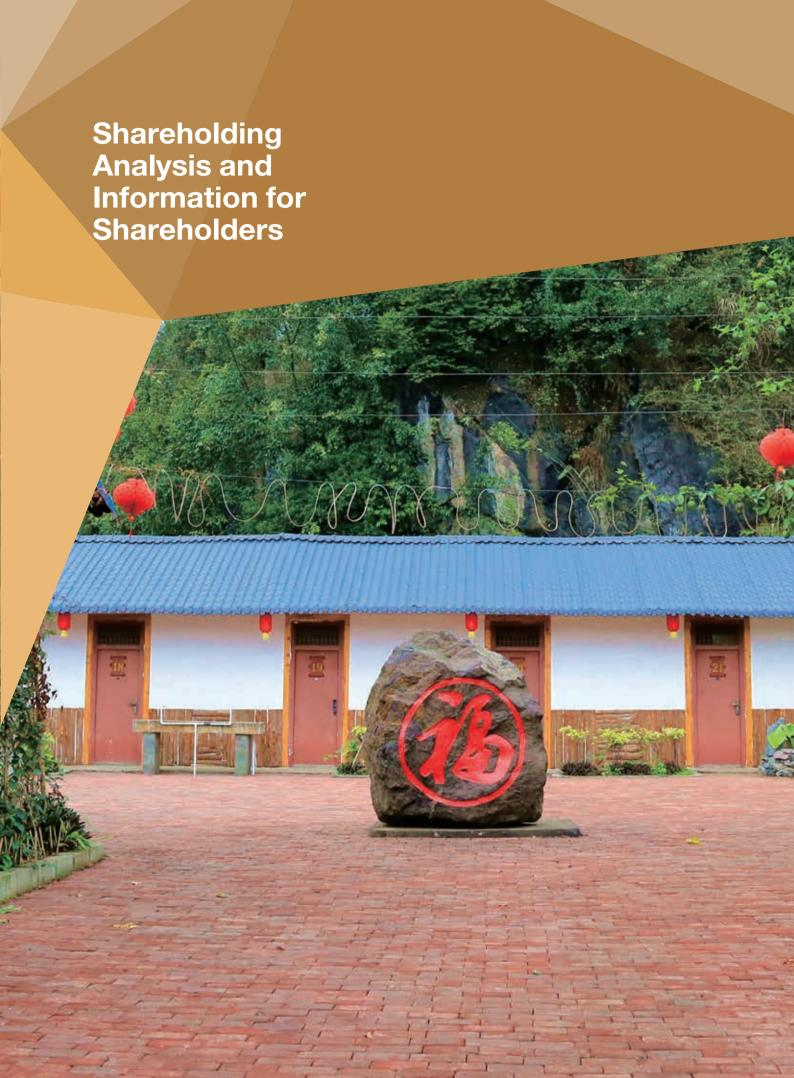
#### 4. Social Contribution, Living Environment and Culture Development (continued)

(2) In Gabon, we continued to focus on the local community development and actively participate in various social activities in Gabon.

We treasure serving our community and therefore, we spent money into the community where our businesses are situated. During the year, our cash donations to charities reached HK\$2,539,000. Details are as follows:

	2023	2022	2021
Donation (HKD)	2,539,000	2,536,000	1,217,000

Given the geographical diversity of our business, we take a site-specific or tailored approach to our various social engagements or construction works. As with any investment that the Company makes, we need to be careful that our resources are allocated to community initiatives in a disciplined and systematic way and that this leads to positive, sustainable outcomes as opposed to having a disruptive effect on a community or the local environment. We are confident that selected community initiatives, carefully chosen, thoroughly implemented and carefully monitored, do enhance the Company's reputation and relationships and do enjoy the support of our shareholders and other stakeholders.



## **Shareholding Analysis and Information for Shareholders**

#### **Our Share Information and Our Shareholding Structure**

As at 31 December 2023, a summary of our share information is set out below:

Our Share Information as at 31 December 2023	
Authorised Share Capital	HK\$1,000,000,000
Issued Share Capital	HK\$342,845,900
Board Lot	1,000 shares
Market Capitalisation	HK\$1,697,087,205
Number of Issued Shares	3,428,459,000
Closing Price	HK\$0.495

As at 31 December 2023, a summary of our shareholding structure is set out below:

Our shareholding structure as at 31	December 2023		
Size of Registered Shareholdings	Number of Shareholders	Number of Shares	Approximate % of issued Capital
0 – 1,000	1,092	1,035,314	0.03
1,001 – 5,000	1,004	2,632,466	0.08
5,001 – 10,000	37	281,281	0.01
10,001 – 100,000	21	455,000	0.01
100,001 – 99,999,999,999,999	2	3,424,054,939	99.87
Total	2,156	3,428,459,000	100.00

As at 31 December 2023, the Company has over 2,100 registered shareholders. The actual number of investors in the Company's shares is much greater when taking into account the people and organisations that have indirect interest in the Company's shares through intermediaries such as nominees, investment funds and the Central Clearing and Settlement System (CCASS) of Hong Kong.

The Company's largest shareholders are Youfu Investment Co., Ltd. and Guangxi Dameng which hold 29.00% and 22.64% of the Company's shares respectively. The remaining 48.36% of the Company's shares are held by a wide range of institutional or corporate investors based in North America, Europe and Asia, as well as a considerable number of retail investors, most of whom are residents in Hong Kong.



#### **RSM Hong Kong**

29th Floor, Lee Garden Two 28 Yun Ping Road, Causeway Bay, Hong Kong

> T +852 2598 5123 F +852 2598 7230

www.rsm.global/hongkong

#### 羅申美會計師事務所

香港銅鑼灣 恩平道28號 利園二期29樓

電話 +852 2598 5123 傳真 +852 2598 7230

www.rsm.global/hongkong

#### To the Shareholders of South Manganese Investment Limited

(Incorporated in Bermuda with limited liability)

#### **Opinion**

We have audited the consolidated financial statements of South Manganese Investment Limited (the "Company") and its subsidiaries (the "Group") set out on pages 104 to 182, which comprise the consolidated statement of financial position as at 31 December 2023, and the consolidated statement of profit or loss and other comprehensive income, consolidated statement of changes in equity and consolidated statement of cash flows for the year then ended, and notes to the consolidated financial statements, including material accounting policy information.

In our opinion, the consolidated financial statements give a true and fair view of the consolidated financial position of the Group as at 31 December 2023, and of its consolidated financial performance and its consolidated cash flows for the year then ended in accordance with Hong Kong Financial Reporting Standards ("HKFRSs") issued by the Hong Kong Institute of Certified Public Accountants (the "HKICPA") and have been properly prepared in compliance with the disclosure requirements of the Hong Kong Companies Ordinance.

#### **Basis For Opinion**

We conducted our audit in accordance with Hong Kong Standards on Auditing ("HKSAs") issued by the HKICPA. Our responsibilities under those standards are further described in the Auditor's Responsibilities for the Audit of the Consolidated Financial Statements section of our report. We are independent of the Group in accordance with the HKICPA's Code of Ethics for Professional Accountants (the "Code"), and we have fulfilled our other ethical responsibilities in accordance with the Code. We believe that the audit evidence we have obtained is sufficient and appropriate to provide a basis for our opinion.

#### **Key Audit Matters**

Key audit matters are those matters that, in our professional judgement, were of most significance in our audit of the consolidated financial statements of the current period. These matters were addressed in the context of our audit of the consolidated financial statements as a whole, and in forming our opinion thereon, and we do not provide a separate opinion on these matters. The key audit matters we identified are:

- 1. Impairment assessment of property, plant and equipment, right-of-use assets, intangible assets and long-term prepayments
- 2. Impairment assessment of trade receivables, deposits and other receivables

# Key Audit Matter Impairment assessment of property, plant and equipment, right-of-use assets, intangible assets and long-term prepayments As at 31 December 2023, net book values of property,

As at 31 December 2023, net book values of property, plant and equipment ("PPE"), right-of-use assets ("ROU"), intangible assets and long-term prepayments amounted to HK\$4,008 million, HK\$491 million, HK\$214 million and HK\$68 million, respectively, and in total accounted for 42.1% of the Group's total assets. The carrying amounts of the Group's PPE, ROU, intangible assets and long-term prepayments are written down to their recoverable amounts if in excess of their estimated recoverable amounts.

Management considers these assets or a group of these assets as a separate identifiable cash-generating unit ("CGU") by entity and by business line and monitors their financial performance for the existence of impairment indicators.

The recoverable amount of the assets is determined by value-in-use calculations using discounted cash flow projections based on management's forecast, which involved using micro-economic assumptions such as future prices of manganese products, market demand and discount rate as well as internal assumptions related to the future production capacity and volume and operating costs etc.

During the year, no additional impairment loss was recognised in accordance with management's impairment assessment.

#### How our audit addressed the Key Audit Matter

Our procedures included:

- Understanding and evaluating the accounting policies and the processes and the internal controls related to the impairment assessment on PPE, ROU, intangible assets and long-term prepayments;
- Understanding and evaluating the scope of management's impairment assessment on assets by considering the indications of impairment independently;
- Assessing the reasonableness of management's identification of CGUs based on our knowledge of the business;
- Assessing the methodology used by management to determine the recoverable amounts of the CGUs in management's impairment testing;
- Checking, on a sample basis, the accuracy and relevance of the input data to supporting evidence, such as approved budgets and considering the reasonableness of these budgets by comparing the budgets to the historical results and the market data;

#### **Key Audit Matters (continued)**

Key Audit Matter	How our audit addressed the Key Audit Matter
Impairment assessment of property, plant and equipment, right-of-use assets, intangible assets and long-term prepayments (continued)	
The assessment of impairment involves significant estimation uncertainty, subjective assumptions and significant judgements by management. These estimates and judgements may be significantly affected by unanticipated changes in future market and economic conditions, therefore, we considered this as a key audit matter.  Please refer to notes 3, 4, 14, 16(a), 17 and 22 to the consolidated financial statements for the accounting policies, significant accounting judgements and estimates and the relevant disclosures in the consolidated financial statements.	<ul> <li>Our procedures included (continued):</li> <li>Assessing the appropriateness of the cash flows projections used in the calculation of the recoverable amount of the CGUs, challenging the reasonableness of management's assumptions such as the future products prices, market demand, production plans and discount rate, etc. based on our knowledge of the business and industry by comparing the assumptions to historical results and published market and industry data and comparing the current year's actual results with the prior year forecast, where applicable.</li> <li>Auditor's valuation expert was engaged to assist the review on the methodology of the recoverable amount calculations and discount rates; and</li> <li>Assessing whether appropriate impairment related disclosures are made in the consolidated financial statements.</li> </ul>

#### **Key Audit Matters (continued)**

#### **Key Audit Matter**

## Impairment assessment of trade receivables, deposits and other receivables

As at 31 December 2023, the Group's net trade receivables, deposits and other receivables amounted to HK\$469 million and HK\$196 million respectively. These two balances in total accounted for 5.9% of the Group's total assets.

As disclosed in note 4 to the consolidated financial statements, the management of the Group estimates the amount of lifetime expected credit losses ("ECL") of the trade receivables based on the provision matrix through the grouping of various debtors that have similar loss patterns, after considering the past due status of respective trade receivables. Estimated loss rates are based on historical observed default rates over the expected life of the debtors and are adjusted for forward-looking information.

In developing the loss allowance of deposits and other receivables, management assesses whether the expected credit loss rates have increased significantly since their initial recognition, and apply a three-stage impairment model to calculate their ECL. The expected credit loss rates assessed are determined with consideration of the repayment history, default history, and external default data of the counterparty, which is then adjusted to reflect current and forward-looking information such as macroeconomic factors affecting the ability of the counterparty to settle the receivables.

We identified impairment assessment of trade receivables, deposits and other receivables as a key audit matter due to the involvement of subjective judgement and management estimates in evaluating the ECL of the Group's trade receivables, deposits and other receivables at the end of the reporting period.

As disclosed in notes 21 and 22 to the consolidated financial statements, the ECL on trade receivables, deposits and other receivables as at 31 December 2023 were amounting to HK\$268 million and HK\$148 million, respectively.

#### How our audit addressed the Key Audit Matter

Our procedures included:

- Understanding and evaluating management's processes and internal controls related to the assessment of ECL for trade receivables, deposits and other receivables, and assessing the inherent risk of material misstatement by considering the degree of estimation uncertainty and level of the inherent risk factors;
- Assessing the reasonableness of management's judgement on the grouping of these assets for the ECL provision assessment on the basis of shared credit risk characteristics by testing the data input, in a sample basis, including aging profile, business nature and product type of the respective assets, if relevant;
- Examining the application of significant increase in credit risk and defaults for deposits and other receivables by checking to historical payment record and past due days of the assets as defined by the management;
- Evaluating the outcome of prior period assessment of ECL of trade receivables, deposits and other receivables to assess the effectiveness of management's estimation process;
- Challenging management's basis and judgement in determining ECL on trade receivables, deposits and other receivables with the assistance of auditor's valuation expert, including:
  - the basis of estimated loss rates applied in each category in the provision matrix; and
  - the estimation of loss rate for debtors which are assessed individually.
- Evaluating the reasonableness of the forwardlooking adjustments made to reflect current and forecast future economic condition against public available information.

#### **Other Information**

The directors of the Company are responsible for the other information. The other information comprises all of the information included in the annual report other than the consolidated financial statements and our auditor's report thereon.

Our opinion on the consolidated financial statements does not cover the other information and we do not express any form of assurance conclusion thereon.

In connection with our audit of the consolidated financial statements, our responsibility is to read the other information and, in doing so, consider whether the other information is materially inconsistent with the consolidated financial statements or our knowledge obtained in the audit or otherwise appears to be materially misstated. If, based on the work we have performed, we conclude that there is a material misstatement of this other information, we are required to report that fact. We have nothing to report in this regard.

## Responsibilities of Directors and Audit Committee for the Consolidated Financial Statements

The directors are responsible for the preparation of the consolidated financial statements that give a true and fair view in accordance with HKFRSs issued by the HKICPA and the disclosure requirements of the Hong Kong Companies Ordinance, and for such internal control as the directors determine is necessary to enable the preparation of consolidated financial statements that are free from material misstatement, whether due to fraud or error.

In preparing the consolidated financial statements, the directors are responsible for assessing the Group's ability to continue as a going concern, disclosing, as applicable, matters related to going concern and using the going concern basis of accounting unless the directors either intend to liquidate the Group or to cease operations, or have no realistic alternative but to do so.

The Audit Committee assists the directors in discharging their responsibilities for overseeing the Group's financial reporting process.

#### **Auditor's Responsibilities for the Audit of the Consolidated Financial Statements**

Our objectives are to obtain reasonable assurance about whether the consolidated financial statements as a whole are free from material misstatement, whether due to fraud or error, and to issue an auditor's report that includes our opinion. We report our opinion solely to you, as a body, in accordance with Section 90 of the Companies Act 1981 of Bermuda, and for no other purpose. We do not assume responsibility towards or accept liability to any other person for the contents of this report.

Reasonable assurance is a high level of assurance, but is not a guarantee that an audit conducted in accordance with HKSAs will always detect a material misstatement when it exists. Misstatements can arise from fraud or error and are considered material if, individually or in the aggregate, they could reasonably be expected to influence the economic decisions of users taken on the basis of these consolidated financial statements.

## Auditor's Responsibilities for the Audit of the Consolidated Financial Statements (continued)

As part of an audit in accordance with HKSAs, we exercise professional judgement and maintain professional skepticism throughout the audit. We also:

- Identify and assess the risks of material misstatement of the consolidated financial statements, whether due to fraud or error, design and perform audit procedures responsive to those risks, and obtain audit evidence that is sufficient and appropriate to provide a basis for our opinion. The risk of not detecting a material misstatement resulting from fraud is higher than for one resulting from error, as fraud may involve collusion, forgery, intentional omissions, misrepresentations, or the override of internal control.
- Obtain an understanding of internal control relevant to the audit in order to design audit procedures that are appropriate in the circumstances, but not for the purpose of expressing an opinion on the effectiveness of the Group's internal control.
- Evaluate the appropriateness of accounting policies used and the reasonableness of accounting estimates and related disclosures made by the directors.
- Conclude on the appropriateness of the directors' use of the going concern basis of accounting and, based on the audit evidence obtained, whether a material uncertainty exists related to events or conditions that may cast significant doubt on the Group's ability to continue as a going concern. If we conclude that a material uncertainty exists, we are required to draw attention in our auditor's report to the related disclosures in the consolidated financial statements or, if such disclosures are inadequate, to modify our opinion. Our conclusions are based on the audit evidence obtained up to the date of our auditor's report. However, future events or conditions may cause the Group to cease to continue as a going concern.
- Evaluate the overall presentation, structure and content of the consolidated financial statements, including the
  disclosures, and whether the consolidated financial statements represent the underlying transactions and events in a
  manner that achieves fair presentation.
- Obtain sufficient appropriate audit evidence regarding the financial information of the entities or business activities
  within the Group to express an opinion on the consolidated financial statements. We are responsible for the direction,
  supervision and performance of the group audit. We remain solely responsible for our audit opinion.

## Auditor's Responsibilities for the Audit of the Consolidated Financial Statements (continued)

We communicate with the Audit Committee, among other matters, the planned scope and timing of the audit and significant audit findings, including any significant deficiencies in internal control that we identify during our audit.

We also provide the Audit Committee with a statement that we have complied with relevant ethical requirements regarding independence, and to communicate with them all relationships and other matters that may reasonably be thought to bear on our independence, and where applicable, actions taken to eliminate threats or safeguards applied.

From the matters communicated with the Audit Committee, we determine those matters that were of most significance in the audit of the consolidated financial statements of the current period and are therefore the key audit matters. We describe these matters in our auditor's report unless law or regulation precludes public disclosure about the matter or when, in extremely rare circumstances, we determine that a matter should not be communicated in our report because the adverse consequences of doing so would reasonably be expected to outweigh the public interest benefits of such communication.

The engagement partner on the audit resulting in this independent auditor's report is Wong Tak Man, Stephen.

#### **RSM Hong Kong**

Certified Public Accountants

19 March 2024

# **Consolidated Statement of Profit or Loss and Other Comprehensive Income**

Year ended 31 December 2023

		2023	2022
	Note	HK\$'000	HK\$'000
REVENUE	6	17,133,960	16,031,885
Cost of sales		(16,199,813)	(14,659,553)
Gross profit		934,147	1,372,332
Other income and gains	6	232,671	183,216
Selling and distribution expenses		(135,504)	(179,406)
Administrative expenses		(644,767)	(623,896)
Impairment losses on property, plant and equipment			
and intangible assets	8	_	(119,737)
Impairment losses on financial assets, net	8	(8,931)	(164)
Finance costs	7	(243,156)	(221,307)
Other expenses, net		(19,723)	(16,770)
Share of profits and losses of associates	8	(4,807)	611
PROFIT BEFORE TAX	8	109,930	394,879
Income tax expense	11	(37,544)	(52,565)
PROFIT FOR THE YEAR		72,386	342,314
OTHER COMPREHENSIVE INCOME:			
Other comprehensive income that may be reclassified to profit			
or loss in subsequent periods:			
- Changes in fair value of financial assets at fair value			
through other comprehensive income, net of tax		1,154	739
- Exchange differences on translation of foreign operations		(77,464)	(277,138)
		(76,310)	(276,399)
TOTAL COMPREHENSIVE INCOME FOR THE YEAR		(3,924)	65,915

## **Consolidated Statement of Profit or Loss and Other Comprehensive Income**

Year ended 31 December 2023

	2023	2022
Note	HK\$'000	HK\$'000
Profit for the year attributable to:		
Owners of the Company	64,144	336,091
Non-controlling interests	8,242	6,223
	72,386	342,314
Total comprehensive income for the year attributable to:		
Owners of the Company	(23,145)	42,333
Non-controlling interests	19,221	23,582
	(3,924)	65,915
EARNINGS PER SHARE ATTRIBUTABLE TO OWNERS		
OF THE COMPANY 12		
Basic	HK\$0.0187	HK\$0.0980
Diluted	HK\$0.0187	HK\$0.0980

## **Consolidated Statement of Financial Position**

31 December 2023

	Note	2023 HK\$'000	2022 HK\$'000
NON-CURRENT ASSETS		· · · · · ·	
Property, plant and equipment	14	4,007,729	4,019,433
Investment properties	15	99,208	104,006
Right-of-use assets	16(a)	490,541	523,350
Intangible assets	17	214,033	221,374
Investments in associates	18	109,713	86,203
Deferred tax assets	19	11,908	20,980
Prepayments and other assets	22	92,457	147,813
Total non-current assets		5,025,589	5,123,159
CURRENT ASSETS			
Inventories	20	1,681,920	1,849,089
Trade and notes receivables	21	1,532,329	1,484,012
Prepayments, other receivables and other assets	22	1,832,353	1,380,919
Due from related companies	34	2,130	_
Tax recoverable		451	7,117
Restricted deposits	23	26,494	_
Pledged deposits	23	289,175	430,839
Cash and cash equivalents	23	975,579	1,175,489
Total current assets		6,340,431	6,327,465
CURRENT LIABILITIES			
Trade and notes payables	24	1,448,874	2,148,852
Other payables and accruals	25	1,537,702	1,521,404
Interest-bearing bank and other borrowings	26	4,162,856	3,266,892
Due to related companies	34	1,062	7,505
Tax payables		81,200	129,077
Total current liabilities		7,231,694	7,073,730
NET CURRENT LIABILITIES		(891,263)	(746,265)
TOTAL ASSETS LESS CURRENT LIABILITIES		4,134,326	4,376,894
NON-CURRENT LIABILITIES			
Interest-bearing bank and other borrowings	26	957,761	1,193,508
Deferred tax liabilities	19	198,842	180,385
Other long-term liabilities	27	104,325	106,120
Deferred income	28	45,036	64,595
Total non-current liabilities		1,305,964	1,544,608
NET ASSETS		2,828,362	2,832,286

#### **Consolidated Statement of Financial Position**

31 December 2023

	Note	2023 HK\$'000	2022 HK\$'000
EQUITY			
Equity attributable to owners of the Company			
Issued capital	29	342,846	342,846
Reserves	30	2,799,304	2,825,232
		3,142,150	3,168,078
Non-controlling interests		(313,788)	(335,792)
TOTAL EQUITY		2,828,362	2,832,286

Li Weijian

Zhang He

Director

Director

# **Consolidated Statement of Changes in Equity**

				Attributab	le to owners of the	Company					
	Issued share HK\$'000	Contributed surplus HK\$'000	Fair value reserve of financial assets at fair value through other comprehensive income HK\$'000	Reserve funds HK\$*000 (notes 30(a), 30(b))	Exchange fluctuation reserve HK\$'000	Capital redemption reserve HK\$'000	Investment related reserve HK\$'000	Retained profits HK\$'000	Total HK\$'000	Non- controlling interests HK\$'000	Total equity HK\$'000
At 1 January 2023	342,846	2,461,249	(2,284)	279,860	(66,547)	312	2,051	150,591	3,168,078	(335,792)	2,832,286
Profit for the year Other comprehensive income for the year: - Changes in fair value reserve of financial assets at fair value through other comprehensive	•	-	-	-	-	-	-	64,144	64,144	8,242	72,386
income, net of tax	-	-	1,154	-	-	-	-	-	1,154	-	1,154
<ul> <li>Exchange differences on translation of foreign operations</li> </ul>		-	-	-	(88,443)	-	-	-	(88,443)	10,979	(77,464)
Total comprehensive income for the year Provision for special reserve Utilisation for special reserve Transfer	-	- - -	1,154 - - -	- 67,640 (57,979) (5,678)	(88,443) - - -	- - -	- - -	64,144 (67,640) 57,979 2,895	(23,145) - - (2,783)	19,221 - - 2,783	(3,924)
Change in equity for the year	-	-	1,154	3,983	(88,443)	-	-	57,378	(25,928)	22,004	(3,924)
At 31 December 2023	342,846	2,461,249*	(1,130)*	283,843*	(154,990)*	312*	2,051*	207,969*	3,142,150	(313,788)	2,828,362

# **Consolidated Statement of Changes in Equity**

				Attributabl	le to owners of the	Company					
	Issued share HK\$*000	Contributed surplus HK\$'000	Fair value reserve of financial assets at fair value through other comprehensive income HK\$'000	Reserve funds HK\$'000 (notes 30(a), 30(b))	Exchange fluctuation reserve HK\$'000	Capital redemption reserve HK\$*000	Investment related reserve HK\$'000	Retained profits/ (accumulated losses) HK\$'000	Total HK\$'000	Non- controlling interests HK\$'000	Total equity HK\$°000
At 1 January 2022	342,846	2,461,249	(3,023)	206,893	227,950	312	2,051	(130,077)	3,108,201	(372,368)	2,735,833
Profit for the year Other comprehensive income for the year: - Changes in fair value reserve of financial assets at fair value through other comprehensive	-	-	-	-	-	-	-	336,091	336,091	6,223	342,314
income, net of tax	-	-	739	-	-	-	-	-	739	-	739
<ul> <li>Exchange differences on translation of foreign operations</li> </ul>	-	-	-	-	(294,497)	-	-	-	(294,497)	17,359	(277,138)
Total comprehensive income for the year	-	-	739	-	(294,497)	_	-	336,091	42,333	23,582	65,915
Provision for special reserve	-	-	-	63,042	-	-	-	(63,042)	-	-	-
Utilisation for special reserve	-	-	-	(52,874)	-	-	-	52,874	-	-	-
Transfer Capital contributions from	-	-	-	62,799	-	-	-	(45,255)	17,544	(17,544)	-
non-controlling interest Dividends distribution to	-	-	-	-	-	-	-	-	-	32,327	32,327
non-controlling interest	-	-	-	-	-	-	-	-	-	(1,789)	(1,789)
Change in equity for the year	-	-	739	72,967	(294,497)	-	-	280,668	59,877	36,576	96,453
At 31 December 2022	342,846	2,461,249*	(2,284)*	279,860*	(66,547)*	312*	2,051*	150,591*	3,168,078	(335,792)	2,832,286

<sup>\*</sup> These reserve accounts comprise the consolidated reserves of HK\$2,799,304,000 (2022: HK\$2,825,232,000) in the consolidated statement of financial position.

# **Consolidated Statement of Cash Flows**

	Note	2023 HK\$'000	2022 HK\$'000
CASH FLOWS FROM OPERATING ACTIVITIES			
Profit before tax		109,930	394,879
Adjustments for:			
Finance costs	7	243,156	221,307
Bank and other interest income	6	(23,703)	(12,782)
Gains on disposal of items of property, plant and equipment	6	(2,004)	(8,066)
Amortisation of deferred income	28	(19,148)	(10,096)
Fair value losses on investment properties	8	2,328	1,498
Depreciation of property, plant and equipment	8	410,541	405,370
Depreciation of right-of-use assets	8	36,037	36,620
Amortisation of intangible assets	8	4,192	2,628
Provision for inventories, net	8	3,939	1,117
Impairment/(reversal of impairment) of trade receivables, net	8	8,134	(217)
Impairment of financial assets included			
in prepayments, other receivables and other assets	8	797	381
Impairment loss on non-financial assets included in prepayments,			
other receivables and other assets	8	-	12,731
Impairment loss on intangible assets	8	-	119,737
Share of profits and losses of associates	8	4,807	(611)
Provisions for rehabilitation	27	_	8,443
Operating profit before working capital changes		779,006	1,172,939
Decrease/(increase) in inventories		129,182	(537,177)
Increase in trade and notes receivables		(89,933)	(135,805)
(Increase)/decrease in prepayments, other receivables and other			
assets		(443,388)	242,166
(Increase)/decrease in amounts due from related companies		(2,143)	1,440
Increase in restricted deposits		(26,658)	_
(Decrease)/increase in trade and notes payables		(656,449)	944,926
Increase/(decrease) in other payables and accruals		44,470	(554,275)
(Decrease)/increase in amounts due to related companies		(6,302)	6,235
Cash (used in)/generated from operations		(272,215)	1,140,449
Income tax paid		(47,605)	(204,543)

## **Consolidated Statement of Cash Flows**

		2023	2022
N	ote	HK\$'000	HK\$'000
CASH FLOWS FROM INVESTING ACTIVITIES			
Interest received		21,128	12,782
Receipt of government grants for property, plant and equipment	28	1,021	24,820
Purchases of items of property, plant and equipment		(530,028)	(1,029,507)
Proceeds from disposal of items of property, plant and equipment		50,695	88,957
Payments for right-of-use assets		(8,978)	(17,626)
Purchases of intangible assets	17	(2,123)	(545)
Investment in associates		(30,533)	_
Net cash used in investing activities		(498,818)	(921,119)
CASH FLOWS FROM FINANCING ACTIVITIES			
Decrease/(increase) in pledged deposits	5(a)	132,184	(245,734)
Proceeds from sales and leaseback arrangements		-	413,878
Principal portion of lease payments		(162,515)	(50,053)
Drawdown of bank and other borrowings		4,769,002	3,982,398
Repayment of bank and other borrowings		(3,842,678)	(3,677,406)
Interest paid 3	5(a)	(222,466)	(199,935)
Lease liabilities interest paid		(18,437)	(13,785)
Capital contribution from non-controlling interests		-	32,327
Dividend paid to non-controlling interests		-	(1,789)
Net cash generated from financing activities		655,090	239,901
NET (DECREASE)/INCREASE IN CASH AND CASH EQUIVALENTS		(163,548)	254,688
CASH AND CASH EQUIVALENTS AT 1 JANUARY		1,175,489	1,045,362
Effect of foreign exchange rate changes, net		(36,362)	(124,561)
CASH AND CASH EQUIVALENTS AT 31 DECEMBER		975,579	1,175,489
ANALYSIS OF CASH AND CASH EQUIVALENTS			
Cash and bank balances	23	1,291,248	1,606,328
Less: Restricted deposits	23	(26,494)	_
Less: Pledged deposits	23	(289,175)	(430,839)
Cash and cash equivalents		975,579	1,175,489

31 December 2023

## 1. Corporate and Group information

The Company was incorporated in Bermuda on 18 July 2005 as an exempted company with limited liability under Section 14 of the Companies Act 1981 of Bermuda (as amended). The registered office of the Company is located at Clarendon House, 2 Church Street, Hamilton HM 11, Bermuda. The principal place of business of the Company is located at Room A02, 35th Floor, United Centre, 95 Queensway, Admiralty, Hong Kong. The Company's shares are listed on the Main Board of The Stock Exchange of Hong Kong Limited (the "Stock Exchange").

The trading in the shares of the Company has been suspended since 30 March 2023. With effect from 5 February 2024, the trading in the shares of Company has been resumed on the Main Board of the Stock Exchange as all the resumption guidance has been fulfilled. Detail of the resumption guidance and resumption of trading in the shares are set out on the Company's announcement dated 2 February 2024.

The principal activity of the Company is investment holding. The principal activities of the subsidiaries comprise manganese mining, ore processing and downstream processing operations in Mainland China, manganese mining and ore operations in Gabon, as well as the trading of manganese ores, manganese alloys and related raw materials.

#### Information about subsidiaries

Particulars of the Company's principal subsidiaries are set out below:

	Place and date of	Issued ordinary	interests	ge of equity attributable Company	Driverinal activities	
Name of company	incorporation/ establishment	share/ registered capital	Direct	Indirect	Principal activities/ place of operation	
South Manganese Holdings Limited	British Virgin Islands ("BVI") 18 May 2005	US\$1	100.00	-	Investment holding and trading of manganese ore/Hong Kong	
Dameng International Resources Limited	Hong Kong 28 October 2005	HK\$10,000	-	51.00	Trading of manganese ore/Hong Kong	
Huazhou Mining Investment Limited ("Huazhou BVI") (華州礦業投資有限公司)	BVI 6 July 2007	US\$5,820,000	-	60.00	Investment holding/ Hong Kong	
Companie Industrielle et Commerciale des Mines de Huazhou (Gabon) ("CICMHZ")	Gabon 24 August 2005	XAF1,000 million	-	51.00	Mining and sale of manganese ore/Gabon	
South Manganese Group Limited ("South Manganese Group") (南方錳業集團有限責任公司)"#	People's Republic of China ("PRC") 19 August 2005	RMB1,539,710,100	-	100.00	Mining, processing and sale of manganese related products/PRC	
Guangxi Start Manganese Materials Co., Ltd. ("Guangxi Start") (廣西斯達特錳材料有限公司)^	PRC 18 April 2001	RMB24,280,000	-	71.17	Processing and sale of manganese related products/PRC	
Tiandeng Dameng Manganese Materials Co., Ltd. ("Tiandeng Dameng") (天等大錳錳材料有限公司) <sup>^</sup>	PRC 27 March 2003	RMB50,000,000	-	60.00	Manufacture and sale of manganese related products/PRC	
Guangxi Daxin Dabao Ferroalloy Co., Ltd. ("Guangxi Dabao") (廣西大新縣大寶鐵合金有限公司)^	PRC 28 April 2002	RMB2,680,000	-	60.00	Manufacture and sale of ferro alloy related products/PRC	
Qinzhou Dameng New Materials Co., Ltd. ("Qinzhou New Materials") (欽州大錳新材料有限公司)^	PRC 26 November 2003	RMB30,000,000	-	70.00	Manufacture and sale of manganese related products/PRC	
Dameng Investment Co., Ltd. (大錳投資有限責任公司)^	PRC 1 February 2008	RMB200,000,000	-	100.00	Investment holding, sale of manganese related products and trading of metals/PRC	

31 December 2023

# 1. Corporate and Group information (continued)

Information about subsidiaries (continued)

Particulars of the Company's principal subsidiaries are set out below: (continued)

	Place and date of incorporation/	Issued ordinary share/	interests	ge of equity attributable Company	- Principal activities/
Name of company	establishment	registered capital	Direct	Indirect	place of operation
Chongzuo Dameng New Material Co., Limited ("Chongzuo New Material") (崇左大錳新材料有限公司) <sup>^</sup>	PRC 21 May 2008	RMB20,000,000	-	100.00	Processing and sale of manganese related products/PRC
Beihai Dameng New Material Co., Ltd. ("Beihai New Material") (北海大錳新材料有限公司)^	PRC 30 July 2008	RMB20,000,000	-	100.00	Processing and sale of manganese related products/PRC
Tiandong Dameng New Materials Co., Ltd. ("Tiandong New Materials") (田東大錳新材料有限公司)^	PRC 15 April 2008	RMB500,000,000	-	100.00	Processing and sale of manganese related products/PRC
Guizhou Zunyi Huixing Ferroalloy Co., Ltd. (貴州遵義匯興鐵合金有限責任公司)^	PRC 20 December 2007	RMB500,000,000	-	64.00	Mining, processing and sale of manganese related products/PRC
Zunyi Huixing Equipment Manufacturing and Installation Co., Ltd. ("Zunyi Manufacture") (遵義匯興設備製造安裝有限責任公司)"	PRC 7 September 2011	RMB5,000,000	-	64.00	Manufacture and sale of equipment/PRC
Guizhou Zunyi Longmai Real Estate Co., Ltd. ("Longmai Real Estate") (貴州遵義龍麥置業有限責任公司)^	PRC 20 October 2011	RMB50,000,000	-	64.00	Property development, investment and management/PRC
Zunyi Huixing Changgou Manganese Mine Co., Ltd. ("Changgou Manganese") (遵義匯興長溝錳礦有限公司) <sup>()</sup>	PRC 18 May 2020	RMB50,000,000	-	64.00	Mining, processing and sale of manganese related products/PRC
Daxin Dameng Manganese Limited Company ("Daxin Manganese") (大新大錳錳業有限公司)^	PRC 8 October 2004	RMB11,800,000	-	100.00	Mining, processing and sale of manganese related products/PRC
Guangxi Nanning Lingshui Mining Industries Co., Ltd. ("Nanning Lingshui") (廣西南寧市靈水礦業有限責任公司)^	PRC 16 April 2012	RMB5,000,000	-	100.00	Mining, processing and sale of manganese related products/PRC
Daxin Guinan Chemical Co., Ltd. ("Guinan Huagong") (大新柱南化工有限責任公司)^	PRC 22 June 2005	RMB30,307,059	-	90.10	Production of sulphuric acid and steam/PRC
Dameng Mining (Hong Kong) Logistic Company Limited	Hong Kong 18 January 2012	HK\$10,000	-	100.00	Trading of manganese ore/Hong Kong

31 December 2023

## 1. Corporate and Group information (continued)

Information about subsidiaries (continued)

Particulars of the Company's principal subsidiaries are set out below: (continued)

	Place and date of incorporation/	Issued ordinary share/	interests	ge of equity attributable Company	Principal activities/
Name of company	establishment	registered capital	Direct	Indirect	place of operation
Qinzhou Dameng Manganese Co., Ltd. ("Qinzhou Dameng") (欽州大錳錳業有限責任公司)^	PRC 16 December 2014	RMB110,000,000	-	100.00	Manufacture and sale of manganese related products/PRC
Shenzhen Blue Ocean Strategy Trading Co., Ltd. ("Blue Ocean Strategy") (深圳藍海策略貿易有限公司) <sup>/#</sup>	PRC 17 May 2016	RMB100,000,000	-	100.00	Trading of manganese ore, manganese alloy and related raw materials/PRC
Ningbo Dameng Management Partnership (Limited Partnership) ("Ningbo Dameng") (寧波大鈺投資管理合夥企業(有限合夥))^	PRC 1 June 2018	RMB201,000,000	-	100.00	Investment holding and management/PRC
Guangxi Huiyuan Manganese Industry Co., Ltd. ("Huiyuan Manganese") (廣西匯元錳業有限責任公司) <sup>^</sup>	PRC 14 October 2003	RMB300,000,000	-	100.00	Manufacture and sale of EMD/PRC
Guangxi Daxin Huiyuan New Energy Technology Co., Ltd. ("Huiyuan New Energy") (廣西大新匯元新能源科技有限責任公司)"	PRC 30 September 2021	RMB92,971,890	-	100.00	Manufacture and sale of battery and related raw materials/PRC
South Manganese Group (Shanghai) International Trading Co., Ltd. ("South Manganese Shanghai") (南方锰業集團 (上海) 國際貿易 有限公司) <sup>^</sup>	PRC 22 July 2021	RMB90,000,000	-	70.00	Trading of manganese ore, manganese alloy and related raw materials/PRC
Southern Manganese (Tianjin) International Trading Co., Ltd. ("South Manganese Tianjin") (南方錳業 (天津) 國際貿易有限責任公司)^	PRC 19 July 2023	RMB9,000,000	-	70.00	Trading of manganese ore, manganese alloy and related raw materials/PRC

The English names of the Company's PRC subsidiaries represent management's best efforts at translating the Chinese names of these companies as no English names have been registered.

The above table lists the subsidiaries of the Company which, in the opinion of the directors, principally affected the results of the Group for the reporting period or formed a substantial portion of the net assets of the Group. To give details of other subsidiaries would, in the opinion of the directors, result in particulars of excessive length.

Foreign investment enterprises incorporated under the Law of the PRC on Sino-foreign Equity Joint Ventures

<sup>^</sup> Limited liability/limited partnership companies under the Company Law of the PRC

31 December 2023

#### 2.1 Basis of preparation

These financial statements have been prepared in accordance with Hong Kong Financial Reporting Standards ("HKFRSs") (which include all Hong Kong Financial Reporting Standards, Hong Kong Accounting Standards ("HKASs") and Interpretations) issued by the Hong Kong Institute of Certified Public Accountants ("HKICPA"), accounting principles generally accepted in Hong Kong and the disclosure requirements of the Hong Kong Companies Ordinance. They have been prepared under the historical cost convention, except for investment properties and financial assets at fair value through other comprehensive income which have been measured at fair value. These financial statements are presented in Hong Kong dollars ("HK\$") and all values are rounded to the nearest thousand except when otherwise indicated.

As at 31 December 2023, the Group had net current liabilities of HK\$891,263,000, out of which HK\$4,162,856,000 represented bank and other borrowings repayable within one year.

In preparing the consolidated financial statements, the directors of the Company have given careful consideration to the future liquidity of the Group in light of the Group's net current liabilities position as at 31 December 2023. Subsequent to the year end, the Group has successfully renewed and obtained new bank loans of HK\$982,115,000 during the period from 1 January 2024 up to 18 March 2024. The directors of the Company have estimated the Group's cash requirements by preparing a Group cashflow forecast for the next twelve months ending 31 December 2024.

The directors of the Company, after taking into account of internally generated funds from its operations and the successful renewals of the bank loans during the year and after the reporting date, are of the opinion that the Group has sufficient working capital for its present requirements for the next twelve months from the end of the reporting period. Accordingly, the consolidated financial statements have been prepared on a going concern basis.

#### Basis of consolidation

The consolidated financial statements include the financial statements of the Group for the year ended 31 December 2023. A subsidiary is an entity (including a structured entity), directly or indirectly, controlled by the Company. Control is achieved when the Group is exposed, or has rights, to variable returns from its involvement with the investee and has the ability to affect those returns through its power over the investee (i.e. existing rights that give the Group the current ability to direct the relevant activities of the investee).

When the Company has, directly or indirectly, less than a majority of the voting or similar rights of an investee, the Group considers all relevant facts and circumstances in assessing whether it has power over an investee, including:

- (a) the contractual arrangement with the other vote holders of the investee;
- (b) rights arising from other contractual arrangements; and
- (c) the Group's voting rights and potential voting rights.

The financial statements of the subsidiaries are prepared for the same reporting period as the Company, using consistent accounting policies. The results of subsidiaries are consolidated from the date on which the Group obtains control, and continue to be consolidated until the date that such control ceases.

Profit or loss and each component of other comprehensive income are attributed to the owners of the Company and to the non-controlling interests, even if this results in the non-controlling interests having a deficit balance. All intragroup assets and liabilities, equity, income, expenses and cash flows relating to transactions between members of the Group are eliminated in full on consolidation.

The Group reassesses whether or not it controls an investee if facts and circumstances indicate that there are changes to one or more of the three elements of control described above. A change in the ownership interest of a subsidiary, without a loss of control, is accounted for as an equity transaction.

If the Group loses control over a subsidiary, it derecognises (i) the assets (including goodwill) and liabilities of the subsidiary, (ii) the carrying amount of any non-controlling interest and (iii) the cumulative translation differences recorded in equity; and recognises (i) the fair value of the consideration received, (ii) the fair value of any investment retained and (iii) any resulting surplus or deficit in profit or loss. The Group's share of components previously recognised in other comprehensive income is reclassified to profit or loss or retained profits, as appropriate, on the same basis as would be required if the Group had directly disposed of the related assets or liabilities.

31 December 2023

## 2.2 Changes in accounting policies and disclosures

The Group has applied the following amendments for the first time, which are mandatorily effective for their annual reporting period commencing 1 January 2023 for the preparation of the consolidated financial statements:

Amendments to HKAS 8 Definition of Accounting Estimates

Amendments to HKAS 12 Deferred Tax related to Assets and Liabilities arising from a Single

Transaction

Amendments to HKAS 12 International Tax Reform – Pillar Two Model Rules

Amendments to HKAS 1 and HKFRS Disclosure of Accounting Policies

Practice Statement 2

Except as described below, the application of the amendments to HKFRSs in the current year has had no material impact on the Group's financial positions and performance for the current and prior years and/or on the disclosures set out in these consolidated financial statements.

# Impact on application of Amendments to HKAS 1 and HKFRS Practice Statement 2 "Disclosure of Accounting Policies"

The Group has adopted Amendments to HKAS 1 and HKFRS Practice Statement 2 "Disclosure of Accounting Policies" for the first time in the current year. HKAS 1 "Presentation of Financial Statements" is amended to replace all instances of the term "significant accounting policies" with "material accounting policy information". Accounting policy information is material if, when considered together with other information included in an entity's financial statements, it can reasonably be expected to influence decisions that the primary users of general purpose financial statements make on the basis of those financial statements.

The amendments also clarify that accounting policy information may be material because of the nature of the related transactions, other events or conditions, even if the amounts are immaterial. However, not all accounting policy information relating to material transactions, other events or conditions is itself material. If an entity chooses to disclose immaterial accounting policy information, such information must not obscure material accounting policy information.

HKFRS Practice Statement 2 "Making Materiality Judgements" (the "Practice Statement") is also amended to illustrate how an entity applies the "four-step materiality process" to accounting policy disclosures and to judge whether information about an accounting policy is material to its financial statements. Guidance and examples are added to the Practice Statement.

The application of the amendments has had no material impact on the Group's financial position and performance but has affected the disclosure of the Group's accounting policies set out in Note 3 to the financial statements.

# Impact on application of Amendments to HKAS 12 "International Tax Reform – Pillar Two Model Rules"

The Group has adopted Amendments to HKAS 12 "International Tax Reform – Pillar Two Model Rules" for the first time in the current year. HKAS 12 is amended to add the exception to recognising and disclosing information about deferred tax assets and liabilities that are related to tax law enacted or substantively enacted to implement the Pillar Two model rules published by the Organisation for Economic Co-operation and Development (the "Pillar Two legislation"). The amendments require that entities apply the amendments immediately upon issuance and retrospectively. The amendments also require that entities to disclose separately its current tax expense/income related to Pillar Two income taxes in periods which the Pillar Two legislation is in effect, and the qualitative and quantitative information about its exposure to Pillar Two income taxes in periods in which the Pillar Two legislation is enacted or substantially enacted but not yet in effect in annual reporting periods beginning on or after 1 January 2023.

The Group is yet to apply the temporary exception during the current year because the Group's entities are operating in jurisdictions where the Pillar Two legislation has not yet been enacted or substantially enacted. The Group will disclose known or reasonably estimated information that helps users of financial statements to understand the Group's exposure to Pillar Two income taxes in the Group's consolidated financial statements when the Pillar Two legislation is enacted or substantially enacted and will disclose separately current tax expense/income related to Pillar Two income taxes when it is in effect.

31 December 2023

#### 2.2 Changes in accounting policies and disclosures (continued)

Change in accounting policy as a result of application of the HKICPA guidance on the accounting implications of the abolition of the Mandatory Provident Fund ("MPF") – Long Service Payment ("LSP") offsetting mechanism in Hong Kong

The Group has several subsidiaries operating in Hong Kong which are obliged to pay LSP to employees under certain circumstances. Meanwhile, the Group makes mandatory MPF contributions to the trustee who administers the assets held in a trust solely for the retirement benefits of each individual employee. Offsetting of LSP against an employee's accrued retirement benefits derived from employers' MPF contributions was allowed under the Employment Ordinance (Cap.57). In June 2022, the Government of the HKSAR gazetted the Employment and Retirement Schemes Legislation (Offsetting Arrangement) (Amendment) Ordinance 2022 (the "Amendment Ordinance") which abolishes the use of the accrued benefits derived from employers' mandatory MPF contributions to offset severance payment and LSP (the "Abolition"). The Abolition will officially take effect on 1 May 2025 (the "Transition Date"). In addition, under the Amendment Ordinance, the last month's salary immediately preceding the Transition Date (instead of the date of termination of employment) is used to calculate the portion of LSP in respect of the employment period before the Transition Date.

In July 2023, the HKICPA published "Accounting implications of the abolition of the MPF-LSP offsetting mechanism in Hong Kong" which provides guidance for the accounting for the offsetting mechanism and the impact arising from abolition of the MPF-LSP offsetting mechanism in Hong Kong. In light of this, the Group has implemented the guidance published by the HKICPA in connection with the LSP obligation retrospectively so as to provide more reliable and more relevant information about the effects of the offsetting mechanism and the Abolition.

Based on the management's assessment, there was immaterial impact on the consolidated statement of financial position as at 1 January 2022, 31 December 2022 and 31 December 2023 but has affected the disclosure of the Group's accounting policies set out in Note 3 to the financial statements.

## 2.3 Issued but not yet effective Hong Kong Financial Reporting Standards

The following new accounting standards and interpretations have been published but are not mandatory for 31 December 2023 reporting periods and have not been early adopted by the Group. These standards are not expected to have a material impact on the Group in the current or future reporting periods and on foreseeable future transactions.

Amendments to HKAS 1

Amendments to HKAS 1

Amendments to HKAS 1

Amendments to HKFRS 16

Amendments to HKAS 21

Amendments to HKAS 21

Amendments to HKFRS 10

and HKAS 28

Classification

Non-curre

Lease Liab

Lack of Ex

Sale or Co

Association

Classification of Liabilities as Current or Non-current<sup>1</sup> Non-current Liabilities with Covenants<sup>1</sup> Lease Liability in a Sales and Leaseback<sup>1</sup> Lack of Exchangeability <sup>2</sup> Sale or Contribution of Assets between an Investor and its Associate or Joint Venture<sup>3</sup>

- <sup>1</sup> Effective for annual periods beginning on or after 1 January 2024
- <sup>2</sup> Effective for annual periods beginning on or after 1 January 2025
- No mandatory effective date yet determined but available for adoption

#### 3. Material accounting policy information

#### Investments in associates

An associate is an entity in which the Group has a long term interest of generally not less than 20% of the equity voting rights and over which it is in a position to exercise significant influence. Significant influence is the power to participate in the financial and operating policy decisions of the investee, but is not control or joint control over those policies.

31 December 2023

## 3. Material accounting policy information (continued)

## Investments in associates (continued)

Investment in an associate is initially recognised at cost. Identifiable assets and liabilities of the associate in an acquisition are measured at their fair values at the acquisition date. The excess of the cost of the investment over the Group's share of the net fair value of the associate's identifiable assets and liabilities is recorded as goodwill which is included in the carrying amount of the investment. Any excess of the Group's share of the net fair value of the identifiable assets and liabilities over the cost of acquisition is recognised in consolidated profit or loss.

The Group's investments in associates are stated in the consolidated statement of financial position at the Group's share of net assets under the equity method of accounting, less any impairment losses. Adjustments are made to bring into line any dissimilar accounting policies that may exist. The Group's share of the post-acquisition results and other comprehensive income of associates is included in the consolidated statement of profit or loss and other comprehensive income. In addition, when there has been a change recognised directly in the equity of the associate, the Group recognises its share of any changes, when applicable, in the consolidated statement of changes in equity. Unrealised gains and losses resulting from transactions between the Group and its associates are eliminated to the extent of the Group's investments in the associates, except where unrealised losses provide evidence of an impairment of the assets transferred. Goodwill arising from the acquisition of associates is included as part of the Group's investments in associates.

The Group assesses whether there is an objective evidence that the interest in an associate may be impaired. When any objective evidence exists, the entire carrying amount of the investment (including goodwill) is tested for impairment in accordance with HKAS 36 as a single asset by comparing its recoverable amount (higher of value in use and fair value less costs of disposal) with its carrying amount. Any impairment loss recognised is not allocated to any asset, including goodwill, that forms part of the carrying amount of the investment. Any reversal of that impairment loss is recognised in accordance with HKAS 36 to the extent that the recoverable amount of the investment subsequently increases.

## Business combinations and goodwill

Business combinations are accounted for using the acquisition method. The consideration transferred is measured at the acquisition-date fair value which is the sum of the acquisition date fair values of assets transferred by the Group, liabilities assumed by the Group to the former owners of the acquiree and the equity interests issued by the Group in exchange for control of the acquiree. For each business combination, the Group elects whether to measure the non-controlling interests in the acquiree that are present ownership interests and entitle their holders to a proportionate share of net assets in the event of liquidation at fair value or at the proportionate share of the acquiree's identifiable net assets. All other components of non-controlling interests are measured at fair value. Acquisition-related costs are expensed as incurred.

The Group determines that it has acquired a business when the acquired set of activities and assets includes an input and a substantive process that together significantly contribute to the ability to create outputs.

When the Group acquires a business, it assesses the financial assets and liabilities assumed for appropriate classification and designation in accordance with the contractual terms, economic circumstances and pertinent conditions as at the acquisition date. This includes the separation of embedded derivatives in host contracts of the acquiree.

If the business combination is achieved in stages, the previously held equity interest is remeasured at its acquisitiondate fair value and any resulting gain or loss is recognised in profit or loss.

Any contingent consideration to be transferred by the acquirer is recognised at fair value at the acquisition date. Contingent consideration classified as an asset or liability is measured at fair value with changes in fair value recognised in profit or loss. Contingent consideration that is classified as equity is not remeasured and subsequent settlement is accounted for within equity.

Goodwill is initially measured at cost, being the excess of the aggregate of the consideration transferred, the amount recognised for non-controlling interests and any fair value of the Group's previously held equity interests in the acquiree over the identifiable assets acquired and liabilities assumed. If the sum of this consideration and other items is lower than the fair value of the net assets acquired, the difference is, after reassessment, recognised in profit or loss as a gain on bargain purchase.

31 December 2023

## 3. Material accounting policy information (continued)

## Business combinations and goodwill (continued)

After initial recognition, goodwill is measured at cost less any accumulated impairment losses. Goodwill is tested for impairment annually or more frequently if events or changes in circumstances indicate that the carrying value may be impaired. The Group performs its annual impairment test of goodwill as at 31 December. For the purpose of impairment testing, goodwill acquired in a business combination is, from the acquisition date, allocated to each of the Group's cash-generating units, or groups of cash-generating units, that are expected to benefit from the synergies of the combination, irrespective of whether other assets or liabilities of the Group are assigned to those units or groups of units.

Impairment is determined by assessing the recoverable amount of the cash-generating unit (group of cash-generating units) to which the goodwill relates. Where the recoverable amount of the cash-generating unit (group of cash-generating units) is less than the carrying amount, an impairment loss is recognised. An impairment loss recognised for goodwill is not reversed in a subsequent period.

Where goodwill has been allocated to a cash-generating unit (or group of cash-generating units) and part of the operation within that unit is disposed of, the goodwill associated with the operation disposed of is included in the carrying amount of the operation when determining the gain or loss on the disposal. Goodwill disposed of in these circumstances is measured based on the relative value of the operation disposed of and the portion of the cash-generating unit retained.

#### Fair value measurement

The Group measures its investment properties and financial assets at fair value through other comprehensive income at fair value at the end of each reporting period. Fair value is the price that would be received to sell an asset or paid to transfer a liability in an orderly transaction between market participants at the measurement date. The fair value measurement is based on the presumption that the transaction to sell the asset or transfer the liability takes place either in the principal market for the asset or liability, or in the absence of a principal market, in the most advantageous market for the asset or liability. The principal or the most advantageous market must be accessible by the Group. The fair value of an asset or a liability is measured using the assumptions that market participants would use when pricing the asset or liability, assuming that market participants act in their economic best interest.

A fair value measurement of a non-financial asset takes into account a market participant's ability to generate economic benefits by using the asset in its highest and best use or by selling it to another market participant that would use the asset in its highest and best use.

The Group uses valuation techniques that are appropriate in the circumstances and for which sufficient data are available to measure fair value, maximising the use of relevant observable inputs and minimising the use of unobservable inputs.

All assets and liabilities for which fair value is measured or disclosed in the financial statements are categorised within the fair value hierarchy, described as follows, based on the lowest level input that is significant to the fair value measurement as a whole:

- Level 1 based on quoted prices (unadjusted) in active markets for identical assets or liabilities
- Level 2 based on valuation techniques for which the lowest level input that is significant to the fair value measurement is observable, either directly or indirectly
- Level 3 based on valuation techniques for which the lowest level input that is significant to the fair value measurement is unobservable

For assets and liabilities that are recognised in the financial statements on a recurring basis, the Group determines whether transfers have occurred between levels in the hierarchy by reassessing categorisation (based on the lowest level input that is significant to the fair value measurement as a whole) at the end of each reporting period.

31 December 2023

## 3. Material accounting policy information (continued)

## Impairment of non-financial assets

Where an indication of impairment exists, or when annual impairment testing for an asset is required (other than inventories, deferred tax assets, financial assets and investment properties), the asset's recoverable amount is estimated. An asset's recoverable amount is the higher of the asset's or cash-generating unit's value in use and its fair value less costs of disposal, and is determined for an individual asset, unless the asset does not generate cash inflows that are largely independent of those from other assets or groups of assets, in which case the recoverable amount is determined for the cash-generating unit to which the asset belongs. In testing a cash-generating unit for impairment, a portion of the carrying amount of a corporate asset (e.g., a headquarters building) is allocated to an individual cash-generating unit if it can be allocated on a reasonable and consistent basis or, otherwise, to the smallest group of cash-generating units.

An impairment loss is recognised only if the carrying amount of an asset exceeds its recoverable amount. In assessing value in use, the estimated future cash flows are discounted to their present value using a pre-tax discount rate that reflects current market assessments of the time value of money and the risks specific to the asset. An impairment loss is charged to profit or loss in the period in which it arises in those expense categories consistent with the function of the impaired asset.

An assessment is made at the end of each reporting period as to whether there is an indication that previously recognised impairment losses may no longer exist or may have decreased. If such an indication exists, the recoverable amount is estimated. A previously recognised impairment loss of an asset other than goodwill is reversed only if there has been a change in the estimates used to determine the recoverable amount of that asset, but not to an amount higher than the carrying amount that would have been determined (net of any depreciation/amortisation) had no impairment loss been recognised for the asset in prior years. A reversal of such an impairment loss is credited to profit or loss in the period in which it arises.

#### Related parties

A party is considered to be related to the Group if:

- (a) the party is a person or a close member of that person's family and that person
  - (i) has control or joint control over the Group;
  - (ii) has significant influence over the Group; or
  - (iii) is a member of the key management personnel of the Group or of a parent of the Group;

or

- (b) the party is an entity where any of the following conditions applies:
  - (i) the entity and the Group are members of the same group;
  - (ii) one entity is an associate or joint venture of the other entity (or of a parent, subsidiary or fellow subsidiary of the other entity);
  - (iii) the entity and the Group are joint ventures of the same third party;
  - (iv) one entity is a joint venture of a third entity and the other entity is an associate of the third entity;
  - (v) the entity is a post-employment benefit plan for the benefit of employees of either the Group or an entity related to the Group;
  - (vi) the entity is controlled or jointly controlled by a person identified in (a);
  - (vii) a person identified in (a)(i) has significant influence over the entity or is a member of the key management personnel of the entity (or of a parent of the entity); and
  - (viii) the entity, or any member of a group of which it is a part, provides key management personnel services to the Group or to the parent of the Group.

## Property, plant and equipment and depreciation

Property, plant and equipment, other than construction in progress, are stated at cost less accumulated depreciation and any impairment losses. The cost of an item of property, plant and equipment comprises its purchase price and any directly attributable costs of bringing the asset to its working condition and location for its intended use.

31 December 2023

## 3. Material accounting policy information (continued)

## Property, plant and equipment and depreciation (continued)

Expenditure incurred after items of property, plant and equipment have been put into operation, such as repairs and maintenance, is normally charged to profit or loss in the period in which it is incurred. In situations where it is probable that future economic benefits associated with the item will flow to the Group and the cost of the item can be measured reliably, the expenditure for a major inspection is capitalised in the carrying amount of the asset as a replacement. Where significant parts of property, plant and equipment are required to be replaced at intervals, the Group recognises such parts as individual assets with specific useful lives and depreciates them accordingly.

When the Group makes payments for ownership interests of properties which includes both leasehold land and building elements, the entire consideration is allocated between the leasehold land and the building elements in proportion to the relative fair values at initial recognition. To the extent the allocation of the relevant payments can be made reliably, interest in leasehold land is presented as "right-of-use assets" in the consolidated statement of financial position. When the consideration cannot be allocated reliably between non-lease building element and undivided interest in the underlying leasehold land, the entire properties are classified as property, plant and equipment.

Other than mining structures and exploration and evaluation assets, depreciation is calculated on straight-line basis to write off the cost of each item of property, plant and equipment to its residual value over its estimated useful life. The principal annual rates used for this purpose are as follows:

Buildings 3%-20%
Motor vehicles, plant, machinery, tools and equipment 10%-20%
Furniture and fixtures 10%-20%

Leasehold improvements 10%-20% or over the unexpired lease

terms, whichever is shorter

Mining structures mainly comprise the open-pit quarries, auxiliary mine shafts and underground tunnels. Depreciation of mining structures is provided to write off the cost of the mining structures using the unit-of-production ("UOP") method based on reserves estimated to be recovered from existing facilities.

Where parts of an item of property, plant and equipment have different useful lives, the cost of that item is allocated on a reasonable basis among the parts and each part is depreciated separately. Residual values, useful lives and the depreciation method are reviewed, and adjusted if appropriate, at least at each financial year end.

An item of property, plant and equipment including any significant part initially recognised is derecognised upon disposal or when no future economic benefits are expected from its use or disposal. Any gain or loss on disposal or retirement recognised in profit or loss in the year the asset is derecognised is the difference between the net sales proceeds and the carrying amount of the relevant asset.

Construction in progress represents a building under construction, which is stated at cost less any impairment losses, and is not depreciated. Cost comprises the direct costs of construction and capitalised borrowing costs on related borrowed funds during the period of construction. Construction in progress is reclassified to the appropriate category of property, plant and equipment when completed and ready for use.

## Exploration and evaluation assets

Exploration and evaluation assets are stated at cost less any impairment losses. Exploration and evaluation assets include costs that are directly attributable to conducting topographical and geological surveys, exploratory drilling, sampling and trenching, and activities in relation to commercial and technical feasibility studies, and expenditure incurred to secure further mineralisation in existing ore bodies and to expand the capacity of a mine. Exploration expenditure incurred prior to acquiring legal rights to explore an area is written off as incurred. When the technical feasibility and commercial viability of extracting the ore are demonstrable, exploration and evaluation assets are amortised using the unit-of-production method.

If any project is abandoned during the evaluation stage, the total expenditures thereon are written off when the event occurs. If an indication of impairment arises, the recoverable amount is estimated and an impairment loss is recognised to the extent that the recoverable amount is lower than the carrying amount.

31 December 2023

## 3. Material accounting policy information (continued)

#### Investment properties

Investment properties are interests in land and buildings (including the leasehold property held as a right-of-use assets which would otherwise meet the definition of an investment property) held to earn rental income and for capital appreciation, rather than for use in the production or supply of goods or services or for administrative purposes; or for sale in the ordinary course of business. Such properties are measured initially at cost, including transaction costs. Subsequent to initial recognition, investment properties are stated at fair value, which reflects market conditions at the end of the reporting period.

Gains or losses arising from changes in the fair values of investment properties are included in profit or loss in the year in which they arise.

Any gains or losses on the retirement or disposal of an investment property are recognised in profit or loss in the year of the retirement or disposal.

## Mining rights

Mining rights are stated at cost less accumulated amortisation and any impairment losses. The mining rights are amortised over the estimated useful lives of the mines in accordance with the production plan of the entities concerned and the proven and probable reserves of the mines using the UOP method.

## Intangible assets (other than goodwill)

Intangible assets acquired separately are measured on initial recognition at cost. The cost of intangible assets acquired in a business combination is the fair value at the date of acquisition. The useful lives of intangible assets are assessed to be either finite or indefinite. Intangible assets with finite lives are subsequently amortised over the useful economic life and assessed for impairment whenever there is an indication that the intangible asset may be impaired. The amortisation period and the amortisation method for an intangible asset with a finite useful life are reviewed at least at each financial year end.

#### Computer software

Computer software is stated at cost less any impairment losses and is amortised on the straight-line basis over its estimated useful life of five years.

## Research and development costs

All research costs are charged to profit or loss as incurred.

Expenditure incurred on projects to develop new products is capitalised and deferred only when the Group can demonstrate the technical feasibility of completing the intangible asset so that it will be available for use or sale, its intention to complete and its ability to use or sell the asset, how the asset will generate future economic benefits, the availability of resources to complete the project and the ability to measure reliably the expenditure during the development. Product development expenditure which does not meet these criteria is expensed when incurred.

#### Leases

The Group assesses at contract inception whether a contract is, or contains, a lease. A contract is, or contains, a lease if the contract conveys the right to control the use of an identified asset for a period of time in exchange for consideration. Control is conveyed where the customer has both the right to direct the use of the identified asset and to obtain substantially all of the economic benefits from that use.

#### Group as a lessee

The Group applies a single recognition and measurement approach for all leases, except for short-term leases and leases of low-value assets. The Group recognises lease liabilities to make lease payments and right-of-use assets representing the right to use the underlying assets.

31 December 2023

## 3. Material accounting policy information (continued)

## Leases (continued)

#### Group as a lessee (continued)

#### (a) Right-of-use assets

Right-of-use assets are recognised at the commencement date of the lease (that is the date the underlying asset is available for use). Right-of-use assets are measured at cost, less any accumulated depreciation and any impairment losses, and adjusted for any remeasurement of lease liabilities. The cost of right-of-use assets includes the amount of lease liabilities recognised, initial direct costs incurred, and lease payments made at or before the commencement date less any lease incentives received. Right-of-use assets are depreciated on a straight-line basis over the shorter of the lease terms and the estimated useful lives of the assets as follows:

Offices 3 to 4 years
Leasehold land 10 to 69 years
Motor vehicles, plant and machinery, tools and equipment 4 to 10 years

If ownership of the leased asset transfers to the Group by the end of the lease term or the cost reflects the exercise of a purchase option, depreciation is calculated using the estimated useful life of the asset.

#### (b) Lease liabilities

Lease liabilities are recognised at the commencement date of the lease at the present value of lease payments to be made over the lease term. The lease payments include fixed payments (including in-substance fixed payments) less any lease incentives receivable, variable lease payments that depend on an index or a rate, and amounts expected to be paid under residual value guarantees. The lease payments also include the exercise price of a purchase option reasonably certain to be exercised by the Group and payments of penalties for termination of a lease, if the lease term reflects the Group exercising the option to terminate the lease. The variable lease payments that do not depend on an index or a rate are recognised as an expense in the period in which the event or condition that triggers the payment occurs.

In calculating the present value of lease payments, the Group uses the interest rate implicit in the lease or, if that rate cannot be readily determined, using a relevant incremental borrowing rate. After the commencement date, the amount of lease liabilities is increased to reflect the accretion of interest and reduced for the lease payments made. In addition, the carrying amount of lease liabilities is remeasured if there is a modification, a change in the lease term, a change in lease payments (e.g. a change to future lease payments resulting from a change in an index or rate) or a change in assessment of an option to purchase the underlying asset.

The Group's lease liabilities are included in interest-bearing bank and other borrowings.

#### (c) Short-term leases and leases of low-value assets

The Group applies the short-term lease recognition exemption to its short-term leases of machinery and equipment (that is those leases that have a lease term of 12 months or less from the commencement date and do not contain a purchase option). It also applies the recognition exemption for leases of low-value assets to leases of office equipment and laptop computers that are considered to be of low value. Lease payments on short-term leases and leases of low-value assets are recognised as an expense on a straight-line basis over the lease term.

#### Group as a lessor

When the Group acts as a lessor, it classifies at lease inception (or when there is a lease modification) each of its leases as either an operating lease or a finance lease.

Leases in which the Group does not transfer substantially all the risks and rewards incidental to ownership of an asset are classified as operating leases. When a contract contains lease and non-lease components, the Group allocates the consideration in the contract to each component on a relative stand-alone selling price basis. Rental income is accounted for on a straight-line basis over the lease terms and is included in revenue in the statement of profit or loss and other comprehensive income due to its operating nature. Initial direct costs incurred in negotiating and arranging an operating lease are added to the carrying amount of the leased asset and recognised over the lease term on the same basis as rental income. Contingent rents are recognised as revenue in the period in which they are earned.

Leases that transfer substantially all the risks and rewards incidental to ownership of an underlying asset to the lessee, are accounted for as finance leases.

31 December 2023

## 3. Material accounting policy information (continued)

#### Leases (continued)

#### Sale and leaseback transaction

The Group applies the requirement of HKFRS 15 to assess whether sale and leaseback transaction constitutes a sales by the Group.

For a transfer that does not satisfy the requirements as a sale, the Group as a seller-lessee continues to recognise the assets and accounts for the transfer proceeds as other borrowings within the scope of HKFRS 9.

#### Investments and other financial assets

### Initial recognition and measurement

Financial assets are classified, at initial recognition, as subsequently measured at amortised cost, fair value through other comprehensive income, and fair value through profit or loss.

The classification of financial assets at initial recognition depends on the financial asset's contractual cash flow characteristics and the Group's business model for managing them. With the exception of trade receivables that do not contain a significant financing component or for which the Group has applied the practical expedient of not adjusting the effect of a significant financing component, the Group initially measures a financial asset at its fair value, plus in the case of a financial asset not at fair value through profit or loss, transaction costs. Trade receivables that do not contain a significant financing component or for which the Group has applied the practical expedient are recognised at the transaction price, that is unconditional, determined under HKFRS 15 in accordance with the policies set out for "Revenue recognition" below.

In order for a financial asset to be classified and measured at amortised cost or fair value through other comprehensive income, it needs to give rise to cash flows that are solely payments of principal and interest ("SPPI") on the principal amount outstanding. Financial assets with cash flows that are not SPPI are classified and measured at fair value through profit or loss, irrespective of the business model.

The Group's business model for managing financial assets refers to how it manages its financial assets in order to generate cash flows. The business model determines whether cash flows will result from collecting contractual cash flows, selling the financial assets, or both. Financial assets classified and measured at amortised cost are held within a business model with the objective to hold financial assets in order to collect contractual cash flows, while financial assets classified and measured at fair value through other comprehensive income are held within a business model with the objective of both holding to collect contractual cash flows and selling. Financial assets which are not held within the aforementioned business models are classified and measured at fair value through profit or loss.

All regular way purchases and sales of financial assets are recognised on the trade date, that is, the date that the Group commits to purchase or sell the asset. Regular way purchases or sales are purchases or sales of financial assets that require delivery of assets within the period generally established by regulation or convention in the marketplace.

#### Subsequent measurement

The subsequent measurement of financial assets depends on their classification as follows:

#### Financial assets at amortised cost (debt instruments)

Financial assets at amortised cost are subsequently measured using the effective interest method and are subject to impairment. Gains and losses are recognised in profit or loss when the asset is derecognised, modified or impaired.

## Financial assets at fair value through other comprehensive income (debt instruments)

For debt investments at fair value through other comprehensive income, interest income, foreign exchange revaluation and impairment losses or reversals are recognised in the statement of profit or loss and other comprehensive income and computed in the same manner as for financial assets measured at amortised cost. The remaining fair value changes are recognised in other comprehensive income. Upon derecognition, the cumulative fair value change recognised in other comprehensive income is recycled to the statement of profit or loss and other comprehensive income.

31 December 2023

## 3. Material accounting policy information (continued)

## Derecognition of financial assets

A financial asset (or, where applicable, a part of a financial asset or part of a group of similar financial assets) is primarily derecognised (i.e. removed from the Group's consolidated statement of financial position) when:

- the rights to receive cash flows from the asset have expired; or
- the Group has transferred its rights to receive cash flows from the asset or has assumed an obligation to pay
  the received cash flows in full without material delay to a third party under a "pass-through" arrangement; and
  either (a) the Group has transferred substantially all the risks and rewards of the asset, or (b) the Group has
  neither transferred nor retained substantially all the risks and rewards of the asset, but has transferred control of
  the asset.

When the Group has transferred its rights to receive cash flows from an asset or has entered into a pass-through arrangement, it evaluates if and to what extent it has retained the risk and rewards of ownership of the asset. When it has neither transferred nor retained substantially all the risks and rewards of the asset nor transferred control of the asset, the Group continues to recognise the transferred asset to the extent of the Group's continuing involvement. In that case, the Group also recognises an associated liability. The transferred asset and the associated liability are measured on a basis that reflects the rights and obligations that the Group has retained.

Continuing involvement that takes the form of a guarantee over the transferred asset is measured at the lower of the original carrying amount of the asset and the maximum amount of consideration that the Group could be required to repay.

#### Impairment of financial assets

The measurement of expected credit losses ("ECL") is a function of the probability of default, loss given default (i.e. the magnitude of the loss if there is a default) and the exposure at default. The Group recognises an allowance for ECL for all debt instruments not held at fair value through profit or loss. ECL are estimated on the difference between the contractual cash flows due in accordance with the contract and all the cash flows that the Group expects to receive, discounted at an approximation of the original effective interest rate. The expected cash flows will include cash flows from the sale of collateral held or other credit enhancements that are integral to the contractual terms.

#### General approach

ECL are recognised in two stages. For credit exposures for which there has not been a significant increase in credit risk since initial recognition, ECL are provided for credit losses that result from default events that are possible within the next 12 months (a 12-month ECL). For those credit exposures for which there has been a significant increase in credit risk since initial recognition, a loss allowance is required for credit losses expected over the remaining life of the exposure, irrespective of the timing of the default (a lifetime ECL).

At each reporting date, the Group assesses whether the credit risk on a financial instrument has increased significantly since initial recognition. When making the assessment, the Group compares the risk of a default occurring on the financial instrument as at the reporting date with the risk of a default occurring on the financial instrument as at the date of initial recognition and considers reasonable and supportable information that is available without undue cost or effort, including historical and forward-looking information.

For debt investments at fair value through other comprehensive income, the Group applies the low credit risk simplification. At each reporting date, the Group evaluates whether the debt investments are considered to have low credit risk using all reasonable and supportable information that is available without undue cost or effort. In making that evaluation, the Group reassesses the external credit ratings of the debt investments. In addition, the Group considers that there has been a significant increase in credit risk when contractual payments are more than 30 days past due.

31 December 2023

## 3. Material accounting policy information (continued)

## Impairment of financial assets (continued)

#### General approach (continued)

The Group considers a financial asset in default when contractual payments are 90 days past due. However, in certain cases, the Group may also consider a financial asset to be in default when internal or external information indicates that the Group is unlikely to receive the outstanding contractual amounts in full before taking into account any credit enhancements held by the Group. A financial asset is written off when there is no reasonable expectation of recovering the contractual cash flows.

Debt investments at fair value through other comprehensive income and financial assets at amortised cost are subject to impairment under the general approach and they are classified within the following stages for measurement of ECL except for trade receivables which apply the simplified approach as detailed below.

- Stage 1 Financial instruments for which credit risk has not increased significantly since initial recognition and for which the loss allowance is measured at an amount equal to 12-month ECL
- Stage 2 Financial instruments for which credit risk has increased significantly since initial recognition but that are not credit-impaired financial assets and for which the loss allowance is measured at an amount equal to lifetime ECL
- Stage 3 Financial assets that are credit-impaired at the reporting date (but that are not purchased or originated credit-impaired) and for which the loss allowance is measured at an amount equal to lifetime ECL

## Simplified approach

For trade receivables that do not contain a significant financing component or when the Group applies the practical expedient of not adjusting the effect of a significant financing component, the Group applies the simplified approach in calculating ECL. Under the simplified approach, the Group does not track changes in credit risk, but instead recognises a loss allowance based on lifetime ECL at each reporting date. The Group has established a provision matrix that is based on its historical credit loss experience, adjusted for forward-looking factors specific to the debtors and the economic environment.

#### Financial liabilities

#### Initial recognition and measurement

At initial recognition, financial liabilities are classified as loans and borrowings and are recognised at fair value, net of directly attributable transaction costs.

The Group's financial liabilities include trade and notes payables, other payables, interest-bearing bank and other borrowings and amounts due to related companies.

#### Subsequent measurement

The subsequent measurement of financial liabilities depends on their classification as follows:

## Financial liabilities at amortised cost (loans and borrowings)

After initial recognition, interest-bearing loans and borrowings are subsequently measured at amortised cost, using the effective interest rate method unless the effect of discounting would be immaterial, in which case they are stated at cost. Gains and losses are recognised in profit or loss when the liabilities are derecognised as well as through the effective interest rate amortisation process.

Amortised cost is calculated by taking into account any discount or premium on acquisition and fees or costs that are an integral part of the effective interest rate. The effective interest rate amortisation is included in finance costs in profit or loss.

Interest-bearing loans and borrowings are classified as current liabilities unless the Group has an unconditional right to defer settlement of the liability for at least 12 months after the reporting period.

31 December 2023

## 3. Material accounting policy information (continued)

## Financial liabilities (continued)

#### Subsequent measurement (continued)

#### Financial guarantee contracts

Financial guarantee contracts issued by the Group are those contracts that require a payment to be made to reimburse the holder for a loss it incurs because the specified debtor fails to make a payment when due in accordance with the terms of a debt instrument. A financial guarantee contract is recognised initially as a liability at its fair value, adjusted for transaction costs that are directly attributable to the issuance of the guarantee. Subsequent to initial recognition, the Group measures the financial guarantee contracts at the higher of: (i) the ECL based on the expected payments to reimburse the holder for a credit loss that it incurs less any amounts that the Group expects to receive from the holder, the debtor or any other party; and (ii) the amount initially recognised less, when appropriate, the cumulative amount of income recognised.

## Derecognition of financial liabilities

A financial liability is derecognised when the obligation under the liability is discharged or cancelled, or expires.

When an existing financial liability is replaced by another from the same lender on substantially different terms, or the terms of an existing liability are substantially modified, such an exchange or modification is treated as a derecognition of the original liability and a recognition of a new liability, and the difference between the respective carrying amounts is recognised in profit or loss.

#### Offsetting of financial instruments

Financial assets and financial liabilities are offset and the net amount is reported in the statement of financial position if there is a currently enforceable legal right to offset the recognised amounts and there is an intention to settle on a net basis, or to realise the assets and settle the liabilities simultaneously. The legally enforceable right must not be contingent on future events and must be enforceable in the normal course of business and in the event of default, insolvency or bankruptcy of the company or the counterparty.

#### **Inventories**

Inventories are stated at the lower of cost and net realisable value. Cost of raw materials is determined on the first-in, first-out basis and work in progress and finished goods on a weighted average basis. In the case of work in progress and finished goods, cost comprises direct materials, direct labour and an appropriate proportion of overheads. Net realisable value is based on estimated selling prices less any estimated costs to be incurred to completion and disposal.

Inventories of auxiliary materials, spare parts, fuels and small tools which are consumed in the process of mining operations are stated at the lower of cost and net realisable value, if necessary, for obsolescence.

## Cash and cash equivalents

For the purpose of the consolidated statement of cash flows, cash and cash equivalents comprise cash on hand and demand deposits, and short-term highly liquid investments that are readily convertible into known amounts of cash, are subject to an insignificant risk of changes in value, and have a short maturity of generally within three months when acquired, less bank overdrafts which are repayable on demand and form an integral part of the Group's cash management.

For the purpose of the consolidated statement of financial position, cash and cash equivalents comprise cash on hand and at banks, including term deposits, which are not restricted as to use.

Cash and Cash equivalents are assessed for ECL.

#### **Provisions**

A provision is recognised when a present obligation (legal or constructive) has arisen as a result of a past event and it is probable that a future outflow of resources will be required to settle the obligation, provided that a reliable estimate can be made of the amount of the obligation.

31 December 2023

## 3. Material accounting policy information (continued)

## Provisions (continued)

When the effect of discounting is material, the amount recognised for a provision is the present value at the end of the reporting period of the future expenditures expected to be required to settle the obligation. The increase in the discounted present value amount arising from the passage of time is included in finance costs in profit or loss.

Provisions for the Group's obligations for land reclamation are based on estimates of required expenditure at the mines in accordance with the PRC rules and regulations. The Group estimates its liabilities for final reclamation and mine closure based upon detailed calculations of the amount and timing of the future cash expenditure to perform the required work. Spending estimates are escalated for inflation, then discounted at a discount rate that reflects current market assessments of the time value of money and the risks specific to the liability such that the amount of provision reflects the present value of the expenditures expected to be required to settle the obligations. The Group records a corresponding asset in the period in which the liability is incurred. The asset is depreciated using the UOP method over its expected life and the liability is accreted to the projected expenditure date. As changes in estimates occur (such as mine plan revisions, changes in estimated costs, or changes in timing of the performance of reclamation activities), the revisions to the obligations and the asset are recognised using the appropriate discount rates.

#### Income tax

Income tax comprises current and deferred tax. Income tax relating to items recognised outside profit or loss is recognised outside profit or loss, either in other comprehensive income or directly in equity.

Current tax assets and liabilities are measured at the amount expected to be recovered from or paid to the taxation authorities, based on tax rates (and tax laws) that have been enacted or substantively enacted by the end of the reporting period, taking into consideration interpretations and practices prevailing in the countries in which the Group operates.

Deferred tax is recognised on temporary differences between the carrying amounts of assets and liabilities in the consolidated financial statements and the corresponding tax bases used in the computation of taxable profit. Deferred tax liabilities are generally recognised for all taxable temporary differences. Deferred tax assets are generally recognised for all deductible temporary differences to the extent that it is probable that taxable profits will be available against which deductible temporary differences can be utilised. Such assets and liabilities are not recognised if the temporary difference arises from goodwill or from the initial recognition (other than in a business combination) of other assets and liabilities in a transaction that affects neither the taxable profit nor the accounting profit and at the time of transaction does not give rise to equal taxable and deductible temporary differences.

Deferred tax liabilities are recognised for taxable temporary differences arising on investments in subsidiaries and associates, and interests in joint arrangements, except where the Group is able to control the reversal of the temporary difference and it is probable that the temporary difference will not reverse in the foreseeable future.

The carrying amount of deferred tax assets is reviewed at the end of each reporting period and reduced to the extent that it is no longer probable that sufficient taxable profit will be available to allow all or part of the deferred tax asset to be utilised. Unrecognised deferred tax assets are reassessed at the end of each reporting period and are recognised to the extent that it has become probable that sufficient taxable profit will be available to allow all or part of the deferred tax asset to be recovered.

Deferred tax assets and liabilities are measured at the tax rates that are expected to apply to the period when the asset is realised or the liability is settled, based on tax rates (and tax laws) that have been enacted or substantively enacted by the end of the reporting period. The measurement of deferred tax assets and liabilities reflects the tax consequences that would follow from the manner in which the Group expects, at the end of the reporting period, to recover or settle the carrying amount of its assets and liabilities.

Deferred tax assets and deferred tax liabilities are offset if and only if the Group has a legally enforceable right to set off current tax assets and current tax liabilities and the deferred tax assets and deferred tax liabilities relate to income taxes levied by the same taxation authority on either the same taxable entity or different taxable entities which intend either to settle current tax liabilities and assets on a net basis, or to realise the assets and settle the liabilities simultaneously, in each future period in which significant amounts of deferred tax liabilities or assets are expected to be settled or recovered.

31 December 2023

## 3. Material accounting policy information (continued)

## Income tax (continued)

For the purposes of measuring deferred tax for leasing transactions in which the Group recognises the right-of-use assets and the related lease liabilities, the Group first determines whether the tax deductions are attributable to the right-of-use assets or the lease liabilities.

For leasing transactions in which the tax deductions are attributable to the lease liabilities, the Group applies HKAS 12 requirements to the leasing transaction as a separately. The Group recognises a deferred tax asset related to lease liabilities to the extent that it is probable that taxable profit will be available against which the deductible temporary differences can be utilised and a deferred tax liability for all taxable temporary differences.

#### Government grants

Government grants are recognised at their fair value where there is reasonable assurance that the grant will be received and all attaching conditions will be complied with. When the grant relates to an expense item, it is recognised as income on a systematic basis over the periods that the costs, for which it is intended to compensate, are expensed.

When the grant relates to an asset, the fair value is credited to a deferred income account and is released to the statement of profit or loss and other comprehensive income over the expected useful life of the relevant asset by equal annual instalments or deducted from the carrying amount of the asset and released to the statement of profit or loss and other comprehensive income by way of a reduced depreciation charge.

Where the Group receives grants of non-monetary assets, the grants are recorded at the fair value of the non-monetary assets and released to the statement of profit or loss and other comprehensive income over the expected useful lives of the relevant assets by equal annual instalments.

## Revenue recognition

#### Revenue from contracts with customers

Revenue from contracts with customers is recognised when control of goods or services is transferred to the customers at an amount that reflects the consideration to which the Group expects to be entitled in exchange for those goods or services. Revenue excludes value added tax or other sales taxes and is after deduction of any trade discounts.

When the consideration in a contract includes a variable amount, the amount of consideration is estimated to which the Group will be entitled in exchange for transferring the goods or services to the customer. The variable consideration is estimated at contract inception and constrained until it is highly probable that a significant revenue reversal in the amount of cumulative revenue recognised will not occur when the associated uncertainty with the variable consideration is subsequently resolved.

When the contract contains a financing component which provides the customer with a significant benefit of financing the transfer of goods or services to the customer for more than one year, revenue is measured at the present value of the amount receivable, discounted using the discount rate that would be reflected in a separate financing transaction between the Group and the customer at contract inception. When the contract contains a financing component which provides the Group with a significant financial benefit for more than one year, revenue recognised under the contract includes the interest expense accreted on the contract liability under the effective interest method. For a contract where the period between the payment by the customer and the transfer of the promised goods or services is one year or less, the transaction price is not adjusted for the effects of a significant financing component, using the practical expedient in HKFRS 15.

#### Sale of goods

Revenue from the sale of goods is recognised at the point in time when control of the asset is transferred to the customer, generally on delivery of the goods.

#### Revenue from other sources

Rental income is recognised on a time proportion basis over the lease terms. Variable lease payments that do not depend on an index or a rate are recognised as income in the accounting period in which they are incurred.

31 December 2023

## 3. Material accounting policy information (continued)

## Revenue recognition (continued)

#### Sale of goods (continued)

#### Other income

Interest income is recognised on an accrual basis using the effective interest method by applying the rate that exactly discounts the estimated future cash receipts over the expected life of the financial instrument or a shorter period, when appropriate, to the net carrying amount of the financial asset.

#### Contract liabilities

A contract liability is recognised when the customer pays consideration before the Group recognises the related revenue. A contract liability would also be recognised if the group has an unconditional right to receive consideration before the Group recognises the related revenue. In such cases, a corresponding receivable would also be recognised. Contract liabilities are recognised as revenue when the Group performs under the contract (i.e., transfers control of the related goods or services to the customer).

#### Other employee benefits

The Group operates various post-employment schemes, including both defined benefit and defined contribution pension plans.

## Pension obligations

The Group contributes to defined contribution retirement schemes which are available to all employees. Contributions to the schemes by the Group and employees are calculated as a percentage of employees' basic salaries. The retirement benefit scheme cost charged to profit or loss represents contributions payable by the Group to the funds.

For LSP obligation, the Group accounts for the employer MPF contributions expected to be offsetted as a deemed employee contribution towards the LSP obligation in term of HKAS 19 paragraph 93(a) and it is measured on a net basis. The estimated amount of future benefit is determined after deducting the negative service cost arising from the accrued benefits derived from the Group's MPF contributions that have been vested with employees, which are deemed to be contributions from the relevant employees.

### Borrowing costs

Borrowing costs directly attributable to the acquisition, construction or production of qualifying assets, i.e., assets that necessarily take a substantial period of time to get ready for their intended use or sale, are capitalised as part of the cost of those assets. The capitalisation of such borrowing costs ceases when the assets are substantially ready for their intended use or sale. Investment income earned on the temporary investment of specific borrowings pending their expenditure on qualifying assets is deducted from the borrowing costs capitalised. All other borrowing costs are expensed in the period in which they are incurred. Borrowing costs consist of interest and other costs that an entity incurs in connection with the borrowing of funds.

#### Dividends

Final dividends are recognised as a liability when they are approved by the shareholders in a general meeting.

#### Foreign currencies

These financial statements are presented in Hong Kong dollars, which is the Company's functional currency. Each entity in the Group determines its own functional currency and items included in the financial statements of each entity are measured using that functional currency. Foreign currency transactions recorded by the entities in the Group are initially recorded using their respective functional currency rates prevailing at the dates of the transactions. Monetary assets and liabilities denominated in foreign currencies are translated at the functional currency rates of exchange ruling at the end of the reporting period. Differences arising on settlement or translation of monetary items are recognised in profit or loss.

31 December 2023

## 3. Material accounting policy information (continued)

## Foreign currencies (continued)

Differences arising on settlement or translation of monetary items are recognised in the statement of profit or loss with the exception of monetary items that are designated as part of the hedge of the Group's net investment of a foreign operation. These are recognised in other comprehensive income until the net investment is disposed of, at which time the cumulative amount is reclassified to the statement of profit or loss. Tax charges and credits attributable to exchange differences on those monetary items are also recorded in other comprehensive income.

Non-monetary items that are measured in terms of historical cost in a foreign currency are translated using the exchange rates at the dates of the initial transactions. Non-monetary items measured at fair value in a foreign currency are translated using the exchange rates at the date when the fair value was measured. The gain or loss arising on translation of a non-monetary item measured at fair value is treated in line with the recognition of the gain or loss on change in fair value of the item (i.e., translation difference on the item whose fair value gain or loss is recognised in other comprehensive income or profit or loss, respectively).

In determining the exchange rate on initial recognition of the related asset, expense or income on the derecognition of a non-monetary asset or non-monetary liability relating to an advance consideration, the date of initial transaction is the date on which the Group initially recognises the non-monetary asset or non-monetary liability arising from the advance consideration. If there are multiple payments or receipts in advance, the Group determines the transaction date for each payment or receipt of the advance consideration.

The functional currencies of certain overseas subsidiaries and associates are currencies other than the Hong Kong dollar. As at the end of the reporting period, the assets and liabilities of these entities are translated into Hong Kong dollars at the exchange rates prevailing at the end of the reporting period and their profits or losses are translated into Hong Kong dollars at the exchange rates that approximate to those prevailing at the dates of the transactions.

The resulting exchange differences are recognised in other comprehensive income and accumulated in the exchange fluctuation reserve. On disposal of a foreign operation, the component of other comprehensive income relating to that particular foreign operation is recognised in profit or loss.

For the purpose of the consolidated statement of cash flows, the cash flows of overseas subsidiaries are translated into Hong Kong dollars at the exchange rates prevailing at the dates of the cash flows. Frequently recurring cash flows of overseas subsidiaries which arise throughout the year are translated into Hong Kong dollars at the weighted average exchange rates for the year.

#### 4. Significant accounting judgements and estimates

The preparation of the Group's financial statements requires management to make judgements, estimates and assumptions that affect the reported amounts of revenues, expenses, assets and liabilities, and their accompanying disclosures, and the disclosure of contingent liabilities. Uncertainty about these assumptions and estimates could result in outcomes that could require a material adjustment to the carrying amounts of the assets or liabilities affected in the future.

## **Judgements**

In the process of applying the Group's accounting policies, management has made the following judgements, apart from those involving estimations, which have the most significant effect on the amounts recognised in the financial statements:

#### Going concern basis

These financial statements have been prepared on a going concern basis, the validity of which depends upon the internally generated funds from its operation and the successful renewals of the bank loans at a level sufficient to finance the working capital requirements of the Group. Details are explained in note 2.1 to the financial statements.

31 December 2023

## 4. Significant accounting judgements and estimates (continued)

## Judgements (continued)

#### Significant increase in credit risk

As explained in note 3 to the financial statements, ECL are measured as an allowance equal to 12-month ECL for stage 1 assets, or lifetime ECL for stage 2 or stage 3 assets. An asset moves to stage 2 when its credit risk has increased significantly since initial recognition. HKFRS 9 does not define what constitutes a significant increase in credit risk. In assessing whether the credit risk of an asset has significantly increased the Group takes into account qualitative and quantitative reasonable and supportable forward looking information.

## Equity pick up of entity of less than 20% equity interest

Although the Group holds less than 20% of the equity interest of Qingdao Manganese Investment Cooperative Enterprise (Limited Partnership) ("Qingdao Manganese"), the directors considered that the Group has significant influence over Qingdao Manganese because the Group obtained a seat on its management committee.

#### Tax

Determining income tax provisions requires the Group to make judgements on the future tax treatment of certain transactions. The Group carefully evaluates tax implications of transactions in accordance with prevailing tax regulations and makes tax provisions accordingly.

## Estimation uncertainty

The key assumptions concerning the future and other key sources of estimation uncertainty at the end of the reporting period, that have a significant risk of causing a material adjustment to the carrying amounts of assets and liabilities within the next financial year, are described below.

#### Provision for expected credit losses on trade receivables

The Group uses practical expedient in estimating ECL on trade receivables using a provisional matrix. The provision rates are based on days past due for groupings of various customer segments that have similar loss patterns (i.e., by geography, product type, customer type and rating, and coverage by letters of credit and other forms of credit insurance).

The provision matrix is initially based on the Group's historical observed default rates. The Group will calibrate the matrix to adjust the historical credit loss experience with forward-looking information. For instance, if forecast economic conditions (i.e., gross domestic products) are expected to deteriorate over the next year which can lead to an increased number of defaults in the manufacturing sector, the historical default rates are adjusted. At each reporting date, the historical observed default rates are updated and changes in the forward-looking estimates are analysed.

The assessment of the correlation among historical observed default rates, forecast economic conditions and ECL is a significant estimate. The amount of ECL is sensitive to changes in circumstances and forecast economic conditions. The Group's historical credit loss experience and forecast of economic conditions may also not be representative of a customer's actual default in the future. The information about the ECL on the Group's trade receivables is disclosed in note 21 to the financial statements.

31 December 2023

## 4. Significant accounting judgements and estimates (continued)

## Estimation uncertainty (continued)

#### Estimation of fair value of investment properties

In the absence of current prices in an active market for similar properties, the Group considers information from a variety of sources, including:

- (a) current prices in an active market for properties of a different nature, condition or location, adjusted to reflect those differences;
- (b) recent prices of similar properties on less active markets, with adjustments to reflect any changes in economic conditions since the date of the transactions that occurred at those prices; and
- (c) discounted cash flow projections based on reliable estimates of future cash flows, supported by the terms of any existing lease and other contracts and (when possible) by external evidence such as current market rents for similar properties in the same location and condition, and using discount rates that reflect current market assessments of the uncertainty in the amount and timing of the cash flows.

The carrying amount of investment properties at 31 December 2023 was HK\$99,208,000 (2022: HK\$104,006,000). Further details, including the key assumptions used for fair value measurement, are given in note 15 to the financial statements.

#### Mineral reserves

Engineering estimates of the Group's mineral resources are inherently imprecise and represent only approximate amounts because of the assumptions involved in developing such information.

There are authoritative guidelines regarding the engineering criteria that have to be met before estimated mineral reserves can be designated as "proven" and "probable". Proven and probable mineral reserve estimates are updated on a regular basis and have taken into account recent production and technical information about each mine. In addition, as prices and cost level change from year to year, the estimate of proven and probable mineral reserves also changes. This change is considered a change in estimate for accounting purposes and is reflected on a prospective basis in related depreciation/amortisation rates.

Despite the inherent imprecision in these engineering estimates, these estimates are used in determining depreciation/amortisation expenses and impairment losses. Depreciation/amortisation rates of the mining structures and mining rights are determined based on the proven and probable mineral reserve quantity (the denominator) and the mining quantities (the numerator). As at 31 December 2023, the carrying amount of mining right was HK\$205,586,000 (2022: HK\$213,352,000). Further details are given in note 17 to the financial statements.

#### Provisions for rehabilitation

The provisions for rehabilitation costs have been determined by the directors based on their best estimates. The directors estimated this liability for final restoration and mine closure based upon detailed calculations of the amount and timing of future cash flows to be incurred in performing the required work. Spending estimates are escalated for inflation, then discounted at a discount rate that reflects current market assessments of the time value of money and the risks specific to the liability such that the amount of provision reflects the present value of the expenditures expected to be required to settle the obligation. However, in so far as the effect on the land and environment from current mining activities becomes apparent in future periods, the estimate of the associated costs may be subject to revision in the future. The provision is reviewed at least annually to verify that it properly reflects the present value of the obligation arising from the current and past mining activities. As at 31 December 2023, provision for mine rehabilitation cost was at carrying amount of HK\$55,947,000 (2022: HK\$56,190,000). Further details are included in note 27 to the financial statements.

31 December 2023

## 4. Significant accounting judgements and estimates (continued)

## Estimation uncertainty (continued)

#### Useful lives of property, plant and equipment

In determining the useful lives of property, plant and equipment, the Group has to consider various factors, such as expected usage of the asset, expected physical wear and tear, the care and maintenance of the asset, and legal or similar limits on the use of the asset. The estimation of the useful life of the asset is made based on the experience of the Group with similar assets that are used in a similar way. Depreciation charge is revised if the estimated useful lives of items of property, plant and equipment are different from the previous estimation. Useful lives are reviewed, at each financial year end date, based on changes in circumstances.

#### Impairment of non-financial assets

The Group assesses whether there are any indicators of impairment for all non-financial assets (including the right-of-use assets) at the end of each reporting period. Non-financial assets are tested for impairment when there are indicators that the carrying amounts may not be recoverable. An impairment exists when the carrying value of an asset or a cash-generating unit exceeds its recoverable amount, which is the higher of its fair value less costs of disposal and its value in use. The calculation of the fair value less costs of disposal is based on available data from binding sales transactions in an arm's length transaction of similar assets or observable market prices less incremental costs for disposing of the asset. When value in use calculations are undertaken, management must estimate the expected future cash flows from the asset or cash-generating unit and choose a suitable discount rate in order to calculate the present value of those cash flows. Further details are given in notes 14, 16, 17, 18 and 22 to the financial statements.

## Deferred tax assets

As at 31 December 2023, a deferred tax asset of HK\$14,778,000 (2022: HK\$26,897,000) in relation to unused tax losses for certain operating subsidiaries has been recognised in the consolidated statement of financial position. No deferred tax asset has been recognised on the tax losses of HK\$1,326,533,000 (2022: HK\$971,429,000) due to the unpredictability of future profit streams. The realisability of the deferred tax asset mainly depends on whether sufficient future profits or taxable temporary differences will be available in the future, which is a key source of estimation uncertainty especially the uncertainty on how the manganese markets may progress and evolve. In cases where the actual future taxable profits generated are less or more than expected, or change in facts and circumstances which result in revision of future taxable profits estimation, a material reversal or further recognition of deferred tax assets may arise, which would be recognised in profit or loss for the period in which such a reversal or further recognition takes place.

31 December 2023

## 5. Operating segment information

For management purposes, the Group is organised as a mixture of both business products and geographical locations based on their products and services and has four reportable operating segments as follows:

## (a) Manganese mining segment (PRC and Gabon)

The manganese mining segment engages in the mining and production of manganese products including principally, through the Group's integrated processes, the mining, beneficiation, concentrating, grinding and the production of manganese concentrates and natural discharging manganese powder and sand;

## (b) EMM and alloying materials production segment (PRC)

The EMM and alloying materials production segment comprises mining and processing ores used in hydrometallurgical processing for/and production of Electrolytic Manganese Metal ("EMM") and manganese briquette, and pyrometallurgical processing for production of silicomanganese alloy and ferromanganese;

#### (c) Battery materials production segment (PRC)

The battery materials production segment engages in the manufacture and sale of battery materials products, including Electrolytic Manganese Dioxide ("EMD"), manganese sulfate, lithium manganese oxide and lithium nickel cobalt manganese oxide; and

## (d) Other business segment (PRC and HK)

The other business segment comprises, principally, the trading of various commodities such as manganese ores, EMM, manganese alloys and non-manganese metals, sales of scraps and rental of investment properties and leasehold land and investments in companies engaged in the mining and production of non-manganese metals and trading business.

Management monitors the results of the Group's operating segments separately for the purpose of making decisions about resource allocation and performance assessment. Segment performance is evaluated based on reportable segment profit/loss, which is a measure of adjusted profit/loss before tax from operations. The adjusted profit/loss before tax is measured consistently with the Group's profits before tax except that interest income, non-lease-related finance costs as well as head office and corporate expenses are excluded from such measurement.

Segment assets exclude deferred tax assets, tax recoverable, restricted deposits, pledged deposits, cash and cash equivalents and other unallocated head office and corporate assets as these assets are managed on a group basis.

Segment liabilities exclude bank loans, lease liabilities under sales and leaseback arrangements, deferred tax liabilities, tax payable and other unallocated head office and corporate liabilities as these liabilities are managed on a group basis.

Intersegment sales are transacted with reference to the selling prices used for sales made to third parties at the then prevailing market prices.

31 December 2023

# 5. Operating segment information (continued)

	Manganes PRC HK\$'000	e mining Gabon HK\$'000	EMM and alloying materials production PRC HK\$'000	Battery materials production PRC HK\$'000	Other business PRC and HK HK\$'000	Total HK\$'000
Year ended 31 December 2023						
Segment revenue (note 6) Sales to external customers	131,203	1,182,462	2,754,029	1,718,223	11,348,043	17,133,960
Intersegment sales Other revenue	28,828	335,259 38,317	60,766	43,089	37,968	335,259 208,968
December 111-41-1-1	160,031	1,556,038	2,814,795	1,761,312	11,386,011	17,678,187
Reconciliation: Elimination of intersegment sales						(335,259)
Revenue from operations						17,342,928
Segment results Reconciliation:	13,888	146,106	45,758	334,249	(78,736)	461,265
Corporate and other unallocated expenses Finance costs						23,703 (150,319)
(other than interest on lease liabilities)						(224,719)
Profit before tax Income tax expense						109,930 (37,544)
Profit for the year						72,386
Assets and liabilities Segment assets Reconciliation:	650,428	591,352	3,347,640	2,318,819	2,775,665	9,683,904
Corporate and other unallocated assets						1,682,116
Total assets						11,366,020
Segment liabilities Reconciliation:	433,424	418,113	853,945	336,920	866,614	2,909,016
Corporate and other unallocated liabilities						5,628,642
Total liabilities						8,537,658
Other segment information: Depreciation and amortisation Unallocated depreciation and amortisation	9,315	26,514	275,619	125,835	1,432	438,715 12,055
Total depreciation and amortisation						450,770
Capital expenditure <sup>#</sup> Unallocated capital expenditure	12,751	31,978	285,633	195,315	6,360	532,037 27,024
Total capital expenditure						559,061
Impairment losses recognised in profit or loss	506	-	1,068	5,839	1,518	8,931
Gains/(losses) on disposal of items of property, plant and equipment	(355)		6,781	(4,362)	(60)	2,004
Investments in associates	-	-	_	_	109,713	109,713
Share of losses of associates	-	-	_	_	(4,807)	(4,807)

<sup>&</sup>lt;sup>#</sup> Capital expenditure consists of additions to property, plant and equipment, right-of-use assets and intangible assets.

31 December 2023

# 5. Operating segment information (continued)

	Manganes PRC HK\$'000	se mining Gabon HK\$'000	EMM and alloying materials production PRC HK\$'000	Battery materials production PRC HK\$'000	Other business PRC and HK HK\$'000	Total HK\$'000
Year ended 31 December 2022	1110000	1110000	- ΤΙΚΨ 000	ΤΙΙΨ 000		πτφ σσσ
Segment revenue (note 6)						
Sales to external customers Intersegment sales	114,167 –	1,143,053 216,348	3,377,047	1,986,662	9,410,956	16,031,885 216,348
Other revenue	17,043	30,331	55,667	15,696	51,697	170,434
Daganailiation	131,210	1,389,732	3,432,714	2,002,358	9,462,653	16,418,667
Reconciliation: Elimination of intersegment sales						(216,348)
Revenue from operations						16,202,319
Segment results	(108,211)	181,648	180,175	575,362	(77,934)	751,040
Reconciliation: Interest income						12,782
Corporate and other unallocated expenses						(161,421)
Finance costs (other than interest on lease liabilities)						(207,522)
Profit before tax Income tax expense						394,879 (52,565)
Profit for the year						342,314
Assets and liabilities Segment assets Reconciliation:	626,369	624,211	3,388,932	2,648,178	2,169,617	9,457,307
Corporate and other unallocated assets						1,993,317
Total assets						11,450,624
Segment liabilities	413,525	339,046	1,190,527	1,043,813	949,737	3,936,648
Reconciliation: Corporate and other unallocated liabilities						4,681,690
Total liabilities						8,618,338
Other segment information: Depreciation and amortisation Unallocated depreciation and amortisation	9,053	24,049	301,268	101,845	1,223	437,438 7,180
Total depreciation and amortisation						444,618
Capital expenditure <sup>#</sup> Unallocated capital expenditure	3,135	58,382	568,266	391,098	2,434	1,023,315 217,683
Total capital expenditure						1,240,998
Impairment losses recognised/(reversed) in profit or loss	119,015	1,666	(2,578)	(9,526)	24,055	132,632
Gains/(losses) on disposal of items of property, plant and equipment	(15)	(2,088)	10,518	(280)	(69)	8,066
Investments in associates	-	-	_	_	86,203	86,203
Share of profits of associates	_	_	_		611	611

<sup>&</sup>lt;sup>#</sup> Capital expenditure consists of additions to property, plant and equipment, right-of-use assets and intangible assets.

31 December 2023

## 5. Operating segment information (continued)

Geographical information

## (a) Revenue from external customers

	2023 HK\$'000	2022 HK\$'000
Mainland China Asia (excluding Mainland China) Europe North America	16,581,604 462,770 23,100 66,486	14,989,718 740,922 28,635 272,610
	17,133,960	16,031,885

The revenue information above is based on the locations of the customers.

## (b) Non-current assets

	2023 HK\$'000	2022 HK\$'000
Mainland China Africa	4,904,365 109,316	4,995,865 106,314
	5,013,681	5,102,179

The non-current asset information above is based on the locations of assets and excludes deferred tax assets.

## Information about a major customer

The turnover from the Group's largest customer accounted for less than 10% of the Group's total turnover.

## 6. Revenue, other income and gains

An analysis of revenue is as follows:

	2023 HK\$'000	2022 HK\$'000
Revenue from contracts with customers	17,133,960	16,031,885

31 December 2023

## 6. Revenue, other income and gains (continued)

Revenue from contracts with customers

(a) Disaggregated revenue information For the year ended 31 December 2023

## Segments

	Manganese mining HK\$'000	EMM and alloying materials production HK\$'000	Battery materials production HK\$'000	Other business HK\$'000	Total HK\$'000
Sale of goods	1,313,665	2,754,029	1,718,223	11,348,043	17,133,960
Geographical markets Mainland China Asia (excluding Mainland China) Europe North America	943,967 369,698 - -	2,598,918 68,194 20,431 66,486	1,707,177 11,046 - -	11,331,542 13,832 2,669	16,581,604 462,770 23,100 66,486
Total revenue from contracts with customers	1,313,665	2,754,029	1,718,223	11,348,043	17,133,960
Timing of revenue recognition Goods transferred at a point in time with customers	1,313,665	2,754,029	1,718,223	11,348,043	17,133,960

For the year ended 31 December 2022

## **Segments**

	Manganese mining HK\$'000	EMM and alloying materials production HK\$'000	Battery materials production HK\$'000	Other business HK\$'000	Total HK\$'000
Sale of goods	1,257,220	3,377,047	1,986,662	9,410,956	16,031,885
Geographical markets Mainland China Asia (excluding Mainland China) Europe North America	743,074 514,146 - -	2,926,486 162,906 21,137 266,518	1,967,646 13,627 668 4,721	9,352,512 50,243 6,830 1,371	14,989,718 740,922 28,635 272,610
Total revenue from contracts with customers	1,257,220	3,377,047	1,986,662	9,410,956	16,031,885
Timing of revenue recognition Goods transferred at a point in time with customers	1,257,220	3,377,047	1,986,662	9,410,956	16,031,885

31 December 2023

## 6. Revenue, other income and gains (continued)

## Revenue from contracts with customers (continued)

## (a) Disaggregated revenue information (continued)

The following table shows the amounts of revenue recognised in the current reporting period that were included in the contract liabilities at the beginning of the reporting period:

	2023 HK\$'000	2022 HK\$'000
Revenue recognised that was included in contract liabilities at the beginning of the reporting period:		
Sale of goods (note 25(a))	206,790	681,603

## (b) Performance obligations

Information about the Group's performance obligations is summarised below:

## Sale of goods

The performance obligation is satisfied upon delivery of the goods and payment is generally due within one to three months from the invoice date, except for new customers, where payment in advance is normally required.

The amounts of transaction prices allocated to the remaining performance obligations (unsatisfied or partially unsatisfied) as at 31 December are as follows:

	2023 HK\$'000	2022 HK\$'000
Amounts expected to be recognised as revenue: Within one year	390,459	206,790

31 December 2023

## 6. Revenue, other income and gains (continued)

An analysis of other income and gains is as follows:

	Note	2023 HK\$'000	2022 HK\$'000
Bank and other interest income Gains on disposal of items of property, plant and equipment Subsidy income* Sale of scraps	8	23,703 2,004 84,467 20,193	12,782 8,066 41,104 30,149
Gross rental income for operating leases in relation to: Investment properties Others	16	17,278 445	18,589 414
		17,723	19,003
Foreign exchange gains, net Others		- 84,581	20,960 51,152
		232,671	183,216

<sup>\*</sup> The amount mainly represents government grants of subsidy and compensation for electricity costs, research and development costs and relocation costs in Mainland China. Conditions or contingencies relating to these grants are fulfilled and they are not deducted from related costs which they are intended to compensate, but recorded in other income.

## 7. Finance costs

An analysis of finance costs is as follows:

	Note	2023 HK\$'000	2022 HK\$'000
Interest on loans and other payables Finance costs for discounted notes receivable Interest on lease liabilities Interest on discounted provision for rehabilitation Other finance costs	16(b) & (c) 27	183,049 39,426 18,437 2,226	183,359 22,160 13,785 1,821 182
		243,156	221,307

31 December 2023

#### 8. Profit before tax

The Group's profit before tax is arrived at after charging/(crediting):

	Note	2023 HK\$'000	2022 HK\$'000
Cost of inventories sold# ** Depreciation of property, plant and equipment Depreciation of right-of-use assets Amortisation of intangible assets Research and development costs Lease payments not included in the measurement	14 16(a) & (c) 17	16,099,731 410,541 36,037 4,192 116,799	14,434,290 405,370 36,620 2,628 84,025
of lease liabilities Auditor's remuneration: Current Under-provision	16(c)	8,875 5,831 2,384	9,125 11,270 193
		8,215	11,463
Employee benefit expense (excluding directors' and chief executive's remuneration (note 9)): Wages and salaries Pension scheme contributions Other employee welfare		577,551 92,048 77,322	580,975 81,795 86,702
		746,921	749,472
Gains on disposal of items of property, plant and equipment* Foreign exchange differences, net* Share of losses/(profits) of associates Provision for inventories, net#	6	(2,004) 10,123 4,807 3,939	(8,066) (20,960) (611) 1,117
Impairment losses on financial assets, net: Impairment/(reversal of impairment) of trade receivables, net Impairment of financial assets included in prepayments, other receivables and other assets	21	8,134 797	(217) 381
Other receivables and other assets		8,931	164
Impairment loss on intangible assets Impairment loss on non-financial assets included in	17	-	119,737
prepayments, other receivables and other assets* Fair value losses on investment properties*	15	2,328	12,731 1,498

<sup>#</sup> Included in "Cost of sales" in the consolidated statement of profit or loss and other comprehensive income.

<sup>\*</sup> HK\$2,004,000 (2022: HK\$29,026,000) included in note 6 "Other income and gains" and HK\$12,451,000 (2022: HK\$14,229,000) included in "Other expenses" in the consolidated statement of profit or loss and other comprehensive income.

<sup>\*\*</sup> Cost of inventories sold included HK\$804,912,000 (2022: HK\$768,359,000) relating to depreciation, amortisation, lease charges and employee benefit, which are included in the amount disclosed separately above for each of these types of expenses.

31 December 2023

## 9. Directors' and chief executive's remuneration

Directors' and chief executive's remuneration for the year, disclosed pursuant to the applicable Listing Rules and the Hong Kong Companies Ordinance is as follows:

	2023 HK\$'000	2022 HK\$'000
Fees	2,700	2,458
Other emoluments Salaries, allowances and benefits in kind	10,141	7,128
Performance related bonuses Pension scheme contributions	14,114 304	15,674 473
	24,559	23,275
	27,259	25,733

## (a) Independent non-executive directors

The fees paid to independent non-executive directors during the year were as follows:

Fees	2023 HK\$'000	2022 HK\$'000
Mr. Zhang Yupeng	300	300
Mr. Yuan Mingliang	300	300
Mr. Lo Sze Hung	300	51
Mr. Lau Wan Ki (resigned on 31 October 2022)	-	248
	900	899

There were no other emoluments payable to the independent non-executive directors during the year (2022: Nil).

31 December 2023

## 9. Directors' and chief executive's remuneration (continued)

(b) Executive directors, non-executive directors and the chief executive

	Fees HK\$'000	Salaries, allowances and benefits in kind HK\$'000	Performance related bonuses HK\$'000	Pension scheme contributions HK\$'000	Total HK\$'000
2023					
Executive directors:	000	204	0.057	40	0.400
Mr. Zhang He	300	921	2,257	18	3,496
Mr. Xu Xiang	300 300	795 1,243	710 22	160	1,805 1,725
Mr. Li Junji					
	900	2,959	2,989	178	7,026
Non-executive director:					
Ms. Cui Ling	300	-	-	-	300
Mr. Pan Shinghai	300	-	-	-	300
	600	-	-	-	600
Chief executive and executive director:					
Mr. Li Weijian	300	7,182	11,125	126	18,733
	1,800	10,141	14,114	304	26,359
2022					
Executive directors:					
Mr. Zhang He	300	915	2,303	18	3,536
Mr. Xu Xiang (appointed on 25 March 2022)	231	208	923	_	1,362
Mr. Li Junji (appointed on 2 December 2022)	25	798	9	155	987
Mr. Zhang Zongjian (resigned on 25 March 2022)	75	-	-	-	75
	631	1,921	3,235	173	5,960
Non-executive director:					
Ms. Cui Ling	300	_	_	_	300
Mr. Pan Shinghai (appointed on 28 October 2022)	53	_	-	-	53
Mr. Lyu Yanzheng (resigned on 30 November					
2022)	275	-	-	-	275
	628	_	-	-	628
Chief executive and executive director:					
Mr. Li Weijian	300	5,207	12,439	300	18,246
	1,559	7,128	15,674	473	24,834

The performance related bonuses are mainly determined on the basis of the Group's and individual performance for years ended 31 December 2023 and 2022.

No remuneration was paid by the Group to the directors or the chief executive as an inducement to join or upon joining the Group or as compensation for loss of office during the years ended 31 December 2023 and 2022.

There was no other arrangement under which a director or the chief executive waived or agreed to waive any remuneration during the year.

31 December 2023

## 10. Five highest paid employees

The five highest paid employees for the year ended 31 December 2023 include two directors including the chief executive of the Company (2022: two directors including the chief executive), details of whose remuneration are set out in note 9. Details of the remuneration for the year of the remaining three (2022: three) highest paid employees who are neither a director nor chief executive of the Company, are as follows:

	2023 HK\$'000	2022 HK\$'000
Salaries, allowances and benefits in kind Performance related bonuses Pension scheme contributions	3,285 3,123 233	3,377 4,505 226
	6,641	8,108

The number of non-director and non-chief executive highest paid employees whose remuneration fell within the following bands is as follows:

	2023	2022
Number of employees by remuneration band:		
HK\$1,500,001 - HK\$2,000,000	2	_
HK\$2,000,001 - HK\$2,500,000	_	_
HK\$2,500,001 - HK\$3,000,000	1	3
HK\$5,000,001 - HK\$5,500,000	-	-
	3	3

## 11. Income tax expense

The Group is subject to income tax on an entity basis and assessable based on tax rates prevailing in the jurisdictions in which members of the Group operate.

	Note	2023 HK\$'000	2022 HK\$'000
Current – Charge for the year – PRC – Hong Kong – Gabon Over-provision in prior years* Deferred	19	21,406 10,102 20,981 (45,660) 30,715	38,156 5,405 23,931 (56,015) 41,088
Total tax expense for the year		37,544	52,565

<sup>\*</sup> For the year ended 31 December 2023, a reversal of income tax expense amounting to HK\$45,660,000 (2022: HK\$56,015,000), mainly related to the statute of limitation, has been recognised in the profit and loss for the year.

#### Hong Kong profits tax

Provision for Hong Kong profits tax for 2023 and 2022 is calculated at 16.5% of the estimated assessable profit for the year.

31 December 2023

## 11. Income tax (continued)

#### PRC corporate income tax ("CIT")

Pursuant to the PRC income Tax Law and the respective regulations, South Manganese Group, Qinzhou New Materials and Huiyuan Manganese are recognised as High and New Technology Enterprises and are entitled to a preferential CIT rate of 15% up to 2025, 2025 and 2026 respectively.

Guangxi Start is entitled to a preferential CIT rate of 15% for Developing Western China for which the policy will expire in 2030 and the related benefit will be subject to review by tax authorities every year thereafter.

Huiyuan New Energy is entitled to an exemption of 40% CIT for Developing Guangxi North Bay for which the policy will expire in 2025.

Other companies of the Group which operate in Mainland China are subject to CIT at a rate of 25% on their respective taxable income.

#### **Gabon CIT**

Pursuant to the Gabon Income Tax Law, a company which engages in mining operations in Gabon is subject to CIT at the higher of 35% of its taxable income or 1% of its revenue.

Tax charges on profits assessable elsewhere have been calculated at the rates of tax prevailing in the countries in which the Group operates, based on existing legislation, interpretation and practices in respect thereof.

A reconciliation of the income tax expense applicable to profits before tax at the statutory rate for the country in which the Company and the majority of its subsidiaries are principally domiciled to the income tax expense at the effective tax rate is as follows:

	2023 HK\$'000	2022 HK\$'000
Profits before tax	109,930	394,879
Tax at the statutory PRC CIT rate Different tax rates for specific provinces or enacted by local authority Profits and losses attributable to associates Income not subject to tax Expenses not deductible for tax Research and development tax credit Tax losses and temporary difference not recognised Utilisation of tax losses not previously recognised Over-provisions in respect of previous years Withholding tax on the distributable profits of subsidiaries Others	27,482 (22,088) 1,202 (4,191) 4,451 (6,993) 104,480 (17,803) (45,660) (314) (3,022)	98,720 (61,769) (153) (12,826) 17,839 (8,963) 77,008 (12,171) (56,015) 21,274 (10,379)
Tax charges reported in profit or loss	37,544	52,565
Effective income tax rate	34.2%	13.3%

### 12. Earnings per share attributable to owners of the Company

The calculation of the basic earnings per share is based on the profit for the year attributable to owners of the Company and the weighted average number of ordinary shares of 3,428,459,000 (2022: 3,428,459,000) in issue during the year.

No diluted earnings per share has been presented as the Group had no potentially dilutive ordinary shares outstanding during the years ended 31 December 2023 and 2022.

31 December 2023

## 12. Earnings per share attributable to owners of the Company (continued)

The calculations of basic earnings per share are based on:

	2023 HK\$'000	2022 HK\$'000
Earnings Earnings attributable to owners of the Company, used in the basic earnings per share calculation	64.144	336.091
- Control of the cont		

	Number of shares		
Shares			
Weighted average number of ordinary shares in issue during the			
year used in the basic earnings per share calculation	3,428,459,000	3,428,459,000	

## 13. Dividends

The Board does not recommend the payment of any dividend for the year ended 31 December 2023 (2022: Nil).

## 14. Property, plant and equipment

2023	Note	Buildings and mining structures HK\$'000	Motor vehicles, plant, machinery, tools and equipment HK\$'000	Furniture and fixtures HK\$'000	Leasehold improvements and exploration and evaluation assets HK\$'000	Construction in progress HK\$'000	Total HK\$'000
At 1 January 2023: Cost Accumulated depreciation		3,677,432	2,958,577	41,729	62,248	805,612	7,545,598
and impairment		(1,805,225)	(1,642,896)	(30,746)	(41,382)	(5,916)	(3,526,165)
Net carrying amount		1,872,207	1,315,681	10,983	20,866	799,696	4,019,433
At 1 January 2023, net of accumulated depreciation and impairment Additions Depreciation provided during the year Disposals Transfers Exchange realignment	8	1,872,207 15,652 (164,931) (19,219) 434,580 (45,950)	1,315,681 133,864 (239,674) (12,516) 152,283 (30,304)	10,983 3,152 (1,776) (143) 286 (254)	20,866 2,893 (4,160) - - (490)	799,696 385,814 - (16,813) (587,149) (16,849)	4,019,433 541,375 (410,541) (48,691) – (93,847)
At 31 December 2023, net of accumulated depreciation and impairment		2,092,339	1,319,334	12,248	19,109	564,699	4,007,729
At 31 December 2023:  Cost  Accumulated depreciation and impairment		4,017,680 (1,925,341)	3,114,346 (1,795,012)	42,190 (29,942)	62,115 (43,006)	564,699	7,801,030 (3,793,301)
Net carrying amount		2,092,339	1,319,334	12,248	19,109	564,699	4,007,729

31 December 2023

## 14. Property, plant and equipment (continued)

2022	Note	Buildings and mining structures HK\$'000	Motor vehicles, plant, machinery, tools and equipment HK\$'000	Furniture and fixtures HK\$'000	Leasehold improvements and exploration and evaluation assets HK\$'000	Construction in progress HK\$'000	Total HK\$'000
At 1 January 2022:  Cost  Accumulated depreciation		3,712,725	2,662,071	63,416	121,084	414,086	6,973,382
and impairment		(1,813,212)	(1,461,232)	(41,743)	(76,345)	(6,357)	(3,398,889)
Net carrying amount		1,899,513	1,200,839	21,673	44,739	407,729	3,574,493
At 1 January 2022, net of accumulated depreciation and impairment Additions Depreciation provided during the year Disposals Transfers Exchange realignment	8	1,899,513 36,995 (121,980) (6,448) 215,200 (151,073)	1,200,839 319,682 (274,447) (871) 165,171 (94,693)	21,673 1,447 (2,288) (9,172) 194 (871)	44,739 2,883 (6,655) (18,175) – (1,926)	407,729 861,820 - (46,225) (380,565) (43,063)	3,574,493 1,222,827 (405,370) (80,891) – (291,626)
At 31 December 2022, net of accumulated depreciation and impairment		1,872,207	1,315,681	10,983	20,866	799,696	4,019,433
At 31 December 2022: Cost Accumulated depreciation		3,677,432	2,958,577	41,729	62,248	805,612	7,545,598
and impairment  Net carrying amount		(1,805,225)	(1,642,896)	10,983	20,866	(5,916)	(3,526,165) 4,019,433

At 31 December 2023, the Group was in the process of applying for the building ownership certificates of certain of its buildings with a total carrying amount of HK\$192,547,000 (2022: HK\$182,920,000). The directors are of the opinion that the aforesaid matter will not have any significant adverse impact on the Group's financial position as at 31 December 2023.

As at 31 December 2023, property, plant and equipment with a total carrying amount of HK\$495,924,000 (2022: HK\$586,410,000) was pledged to certain lease liabilities under sales and leaseback arrangements and bank loans as set out in note 26 to the financial statements.

31 December 2023

## 15. Investment properties

	Note	2023 HK\$'000	2022 HK\$'000
Carrying amount at 1 January Fair value loss recognised in profit or loss, net Exchange realignment	8	104,006 (2,328) (2,470)	114,284 (1,498) (8,780)
Carrying amount at 31 December		99,208	104,006

The Group's investment properties are commercial properties situated in Mainland China.

### Valuation processes

The Group measures its investment properties at fair value as at 31 December 2023 and 2022. The investment properties were revalued by independent qualified professional valuers not related to the Group.

The management appoints external valuers to perform valuation of the Group's investment properties frequently enough to ensure that the carrying amount of the investment properties does not differ materially from their fair value. Selection criteria include market knowledge, reputation, independence and professional competency. Management will discuss with the valuers on the valuation assumptions and valuation results when the valuation is performed for annual financial reporting.

The investment properties are leased to third parties under operating leases, further summary details of which are included in note 16 to the financial statements.

All of the fair value measurements of the Group's investment properties were categorised into level 3 of the fair value hierarchy.

During the year, there were no transfers into or out of level 3 (2022: Nil).

Below is a summary of the valuation technique used and a summary of the key inputs to the valuation of the investment properties:

#### At 31 December 2023

	Valuation technique	Significant unobservable inputs	Range	Effect on fair value for increase of inputs
Commercial properties	Direct comparison method	Estimated sales value (per sq.m.)	RMB2,900 to RMB36,850	Increase

## At 31 December 2022

	Valuation technique	Significant unobservable inputs	Range or weighted average	Effect on fair value for increase of inputs
Commercial properties	Direct comparison method	Estimated sales value (per sq.m.)	RMB3,300 to RMB36,850	Increase

Under the direct comparison method, the fair value of the investment properties is estimated assuming sale of each of these properties in existing state with the benefit of immediate vacant possession and by making reference to comparable sales transactions as available in the relevant market and adjusted for differences in the nature and location.

31 December 2023

#### 16. Leases

### The Group as a lessee

The Group has lease contracts for various items of offices, plant and machinery, motor vehicles and other equipment used in its operations. Lump sum payments were made upfront to acquire the leased land from the owners with lease periods of 10 to 69 years, and no ongoing payments will be made under the terms of these land leases. Leases of offices generally have lease terms between 3 and 4 years, while motor vehicles, plant and machinery generally have lease terms between 4 and 10 years. Other equipment generally has lease terms of 12 months or less and/or is individually of low value. Generally, the Group is restricted from assigning and subleasing the leased assets outside the Group. The lease agreements do not impose any covenants other than the security interests in the leased assets that are held by the lessor.

Some lease contracts include the option to extend or terminate the leases depending on the terms of the specific leases concerned.

The Group assesses whether it is reasonably certain to exercise that option and if so, exercising that option should be taken into account when determining a lease term.

#### (a) Right-of-use assets

The carrying amounts of the Group's right-of-use assets and the movements during the year are as follows:

Addition Depreciation 8 (7 Disposals Exchange realignment (7 At 31 December 2022 and 1 January 2023	4,387 147 7,626	7,870 662,2	257
		7,901) (36,6 1,688) (71,6 7,616) (48,2	888)
· ·	8,749 6 8,405) (17	0,665 523,3 5,814 15,5 7,632) (36,0 (866) (12,3	663 (37) (335)

As at 31 December 2023, leasehold land with a carrying amount of HK\$83,968,000 (2022: HK\$30,072,000) was pledged to bank loans as set out in note 26 to the financial statements.

31 December 2023

## 16. Leases (continued)

## The Group as a lessee (continued)

#### (b) Lease liabilities

The carrying amount of lease liabilities (included under interest-bearing bank and other borrowings) and the movements during the year are as follows:

	Note	2023 HK\$'000	2022 HK\$'000
Carrying amount at 1 January New leases Accretion of interest recognised during the year Payments Exchange realignment	7	392,316 6,585 18,437 (180,952) (8,377)	42,607 413,878 13,785 (63,838) (14,116)
Carrying amount at 31 December		228,009	392,316
Analysed into: Current portion Non-current portion	26 26	150,787 77,222 228,009	159,450 232,866 392,316

The maturity analysis of lease liabilities is disclosed in note 38 to the financial statements.

## (c) Amounts recognised in profit or loss in relation to leases

	Note	2023 HK\$'000	2022 HK\$'000
Interest on lease liabilities Depreciation charge of right-of-use assets	7 8	18,437 36,037	13,785 36,620
Expense relating to short-term leases (included in cost of sales)  Expense relating to leases of low-value assets (included in administrative expenses)		2,022 929	559 4,211
Variable lease payments not included in the measurement of lease liabilities (included in cost of sales)		5,924	4,355
	8	8,875	9,125
Total amount recognised in profit or loss		63,349	59,530

#### Variable lease payments

The Group has lease contracts for power transformers that contain variable payments based on the actual volume of electricity consumed. These terms are negotiated by management without steady customer demand. Management's objective is to align the lease expense with the volume of electricity consumed and revenue earned.

(d) The total cash outflow for leases is disclosed in note 35(b) to the financial statements.

31 December 2023

## 16. Leases (continued)

## The Group as a lessor

The Group leases its investment properties (note 15) and certain of its plant and machinery under operating lease arrangements. The terms of the leases generally require the tenants to pay security deposits and provide for periodic rent adjustments according to the then prevailing market conditions. Rental income recognised by the Group during the year was HK\$17,723,000 (2022: HK\$19,003,000), details of which are included in note 6 to the financial statements.

The lease contracts do not contain residual value guarantee and/or lessee's option to purchase the property at the end of lease term.

At 31 December 2023, the total undiscounted minimum lease payments receivable by the Group in future periods under non-cancellable operating leases with its tenants are as follows:

	2023 HK\$'000	2022 HK\$'000
Within one year	11,826	5,019
In the second year	9,420	2,756
In the third year	313	753
In the fourth year	20	242
In the fifth year	_	20
	21,579	8,790

## 17. Intangible assets

2023	Note	Mining rights HK\$'000	Other intangible assets HK\$'000	Total HK\$'000
Cost at 1 January 2023, net of accumulated amortisation and impairment Additions Amortisation provided during the year Exchange realignment	8	213,352 383 (3,072) (5,077)	8,022 1,740 (1,120) (195)	221,374 2,123 (4,192) (5,272)
At 31 December 2023		205,586	8,447	214,033
At 31 December 2023 Cost Accumulated amortisation and impairment		932,197 (726,611)	17,689 (9,242)	949,886 (735,853)
Net carrying amount		205,586	8,447	214,033
2022				
Cost at 1 January 2022, net of accumulated amortisation and impairment Additions Amortisation provided during the year Impairment during the year Exchange realignment	8 8	358,172 - (1,094) (119,737) (23,989)	9,730 545 (1,534) – (719)	367,902 545 (2,628) (119,737) (24,708)
At 31 December 2022		213,352	8,022	221,374
At 31 December 2022 Cost Accumulated amortisation and impairment		954,493 (741,141)	15,847 (7,825)	970,340 (748,966)
Net carrying amount		213,352	8,022	221,374

As at 31 December 2022, due to the alteration of the Group's expansion plan of Changgou Manganese Mine and temprorary suspension of the expansion plan of Waifu Manganese Mine, impairment losses of HK\$70,941,000 and HK\$48,796,000 were recognised on the respective mining rights.

As at 31 December 2023, management has reviewed the operational performance of Changgou Manganese Mine and Waifu Manganese Mine and considered the operation's sensitivity to a range of factors including discount rate, estimated selling prices, future production volume, operation expenditure and capital expenditure and concluded that there is currently no further impairment or any requirement to reverse the previously recognised impairment.

The recoverable amount is determined by discounting the future cashflow generated from the continuous use of the mining right and its related infrastructure and plant and machinery in relation to Changgou Manganese Mine ("Changgou CGU") and Waifu Manganese Mine ("Waifu CGU").

The key assumptions used in the Group's mining right impairment test as at 31 December were as follows:

2023	Changgou CGU			Changgou CGU	
Average selling price Pre-tax discount rate	RMB337 per tonne 13.2%	RMB257 per tonne 16.6%			
2022	Changgou CGU	Waifu CGU			

31 December 2023

#### 18. Investments in associates and amounts due from associates

	Note	2023 HK\$'000	2022 HK\$'000
Share of net assets Less: Impairment		420,896 (311,183)	397,387 (311,184)
		109,713	86,203
Amounts due from associates Less: Impairment	(b)	54,773 (54,773)	53,973 (53,973)
		-	_

Particulars of the Group's associates as at 31 December 2023 are as follows:

	Place and date of Issued ordinary incorporation/ share/		Percentage of equity interests attributable to the Company			
Name of company	establishment	registered capital	Direct Indirect		Principal activities	
Greenway Mining Group Limited ("GMG")	Cayman Islands 30 November 2009	HK\$45,372	-	23.99%	Mining, ore processing and sale of lead-silver concentrates and zinc-silver concentrates	
Dushan Jinmeng Manganese Industry Co., Ltd. ("Dushan Jinmeng")	PRC 19 July 2001	RMB758,657,900	-	33.00%	Manganese ferroalloy production and processing and trading of manganese ferroalloy and related raw materials	
Qingdao Manganese 青島錳系投資合夥企業 (有限合夥)	PRC 19 January 2021	RMB468,890,000/ RMB520,390,000	-	16.00% (note a)	Trading of nonferrous metals and investment	
Beibu Gulf (Guangxi) Mercantile Exchange Limited Company 北部灣 (廣西)大宗商品交易有限公司	PRC 19 May 2022	RMB50,000,000	-	20.00%	Provision of a commodities trading platform	
Beibu Gulf Canal (Guangxi) Industrial Limited Company 北部灣運河 (廣西) 實業有限公司	PRC 30 December 2022	RMB100,000,000	-	49.00%	Investing, import and export of goods, trade agency, and online trading	

The Group's interests in the associates represent equity interests held by wholly-owned subsidiaries of the Company.

#### Notes:

- (a) As at 31 December 2023, the Group had contributed HK\$91,883,000 (equivalent to RMB75,000,000) to a limited partnership Qingdao Manganese established in the PRC, which represented 16.00% of its issued capital and 14.41% of its registered capital. The Group retains significant influence over this investment as the Group obtained a seat on its management committee, this investment is accounted for as an associate under the equity method.
- (b) As at 31 December 2023 and 2022, the amounts due from associates were unsecured and repayable either on demand or within one year. Except for the loans to subsidiaries of GMG of HK\$47,437,000 (2022: HK\$46,637,000) which carried interest at 8% (2022: 8%) per annum, the remaining balance represented other receivable due from Dushan Jinmeng which was non-interest bearing.

As at 31 December 2023, ECL allowances of HK\$47,437,000 and HK\$7,336,000 (2022: HK\$46,637,000 and HK\$7,336,000) were recognised in respect of amounts due from GMG and Dushan Jinmeng.

31 December 2023

## 18. Investments in associates and amounts due from associates (continued)

The following table illustrates the summarised financial information of an associate that is material to the Group, after adjustments for any differences in accounting policies and reconciled to the carrying amount in the consolidated financial statements.

	Qingdao M	langanese
	2023 HK\$'000	2022 HK\$'000
At 31 December:		
Non-current assets	81	115
Current assets	1,094,086	654,704
Non-current liabilities	_	_
Current liabilities	(593,275)	(116,050)
Net assets	500,892	538,769
Reconciliation to the Group's interests in the associates:		
Proportion of the Group's ownership	16.00%	16.00%
Group's share of net assets	80,143	86,203
Group's share of carrying amount of interests	80,143	86,203
Year ended 31 December:		
Revenue	2,349,145	364,331
(Loss)/profit for the year attributable to shareholders	(26,304)	8,576
Total comprehensive income	(26,304)	8,576

The following table shows, in aggregate, the Group's share of the amounts of all individually immaterial associates that are accounted for using the equity method.

	2023 HK\$'000	2022 HK\$'000
At 31 December: Group's share of carrying amount of interests, net of impairment	29,570	-
Year ended 31 December: Loss for the year attributable to shareholders Total comprehensive income	(3,879) (3,879)	(74,785) (74,785)

31 December 2023

#### 19. Deferred tax

The movements in deferred tax assets and liabilities of the Group are as follows:

#### Deferred tax assets

	Note	Impairment of financial assets and others HK\$'000	Losses available for offsetting against future taxable profits HK\$'000	Total HK\$'000
At 1 January 2022		63,478	16,609	80,087
Deferred tax credited/(charged) to profit or loss during the year Exchange realignment	11	(1,944) (4,844)	11,932 (1,644)	9,988 (6,488)
At 31 December 2022 and 1 January 2023 Deferred tax charged to profit or loss during the year Exchange realignment	11	56,690 (10,697) (1,288)	26,897 (11,548) (571)	83,587 (22,245) (1,859)
At 31 December 2023		44,705	14,778	59,483

#### Deferred tax liabilities

	Note	Fair value adjustments arising from acquisition of subsidiaries HK\$'000	Withholding taxes HK\$'000	Fair value adjustments on investment properties HK\$'000	Depreciation allowance in excess of related depreciation and others HK\$'000	Total HK\$'000
At 1 January 2022		111,687	12,692	6,006	77,474	207,859
Deferred tax (credited)/charged to profit or loss during the year Exchange realignment	11	(29,497) (7,700)	21,274 -	3,142 (559)	56,157 (7,684)	51,076 (15,943)
At 31 December 2022 and 1 January 2023		74,490	33,966	8,589	125,947	242,992
Deferred tax (credited)/charged to profit or loss during the year Exchange realignment	11	(1,756) (1,768)	(314) -	- (205)	10,540 (3,072)	8,470 (5,045)
At 31 December 2023		70,966	33,652	8,384	133,415	246,417

Pursuant to the PRC Corporate Income Tax Law, a 10% withholding tax is levied on dividends declared to foreign investors from the foreign investment enterprises established in Mainland China. The requirement is effective from 1 January 2008 and applies to earnings after 31 December 2007. A lower withholding tax rate may be applied if there is a tax treaty between Mainland China and the jurisdiction of the foreign investors. For the Group, the current applicable rate is 10%. The Group is therefore liable for withholding taxes on dividends distributed by those subsidiaries established in Mainland China in respect of earnings generated from 1 January 2008.

31 December 2023

## 19. Deferred tax (continued)

## Deferred tax liabilities (continued)

At the end of the reporting period, deferred tax has not been provided for in the consolidated financial statements in respect of certain temporary differences attributable to retained profits of the subsidiaries as the Group is able to control the timing of the reversal of the temporary differences and it is probable that the temporary differences will not reverse in the foreseeable future.

For presentation purposes, certain deferred tax assets and liabilities have been offset in the statement of financial position. The following is an analysis of the deferred tax balances of the Group for financial reporting purposes:

	2023 HK\$'000	2022 HK\$'000
Net deferred tax assets recognised in the consolidated statement of financial position  Net deferred tax liabilities recognised in the consolidated statement of	11,908	20,980
financial position	(198,842)	(180,385)
	(186,934)	(159,405)

There are no income tax consequences attaching to the payment of dividends by the Company to its shareholders.

Deferred tax assets have not been recognised in respect of the following items:

	2023 HK\$'000	2022 HK\$'000
Unused tax losses Deductible temporary differences	1,326,533 140,150	971,429 52,931
	1,466,683	1,024,360

The Group has estimated unused tax losses arising in Hong Kong of HK\$662,027,000 (2022: HK\$586,427,000) that are available indefinitely for offsetting against future taxable profits of the respective companies the losses relate to.

The Group also has unused tax losses arising in Mainland China of HK\$664,506,000 (2022: HK\$385,002,000) that will expire within five to ten years for offsetting against future taxable profits of the respective companies the losses relate to.

Deferred tax assets have not been recognised in respect of these losses, which are subject to the agreement with the tax authorities, due to the unpredictability of future profit streams.

#### 20. Inventories

	2023 HK\$'000	2022 HK\$'000
Raw materials Work in progress Finished goods	836,151 27,936 886,235	1,058,792 30,486 824,889
Less: Inventory provision	1,750,322 (68,402)	1,914,167 (65,078)
	1,681,920	1,849,089

31 December 2023

#### 21. Trade and notes receivables

	2023 HK\$'000	2022 HK\$'000
Trade receivables Less: Impairment	736,663 (267,877)	1,065,902 (268,116)
Notes receivable	468,786 1,063,543	797,786 686,226
	1,532,329	1,484,012

The Group's trading terms with its customers are mainly on credit, except for new customers, where payment is required either in advance or upon delivery. Credit periods allowed are determined according to relevant business practice and the relevant type of goods and generally are in the range of one to three months from the invoice date and cash realisation may be further extended by three to six months for those customers paying by bank acceptance notes. Each customer has a maximum credit limit. The Group seeks to maintain strict control over its outstanding receivables and has a credit control department to minimise credit risk. Overdue balances are reviewed and followed up regularly by senior management.

Except for trade receivables of HK\$231,966,000 (2022: HK\$232,479,000) with a provision of HK\$231,966,000 (2022: HK\$232,479,000) due from a single customer and its subsidiaries, the remaining trade receivables relate to a large number of diversified customers.

As at 31 December 2023, trade receivables with a total carrying amount of HK\$45,800,000 (2022: HK\$42,351,000) were pledged to a bank loan as set out in note 26 to the financial statements.

An ageing analysis of the trade receivables of the Group as at the end of the reporting period, based on the invoice date and net of loss allowance, is as follows:

	2023 HK\$'000	2022 HK\$'000
Within one month	232,695	560,460
One to two months	113,945	153,434
Two to three months	60,973	32,745
Over three months	61,173	51,147
	468,786	797,786

Notes receivables represent bank acceptance notes issued by banks in Mainland China maturing before June 2024 (2022: December 2023). The Group classifies the notes receivable as financial assets at fair value through other comprehensive income due to the Group's intention to holding notes receivables to maturity, endorsing or discounting during its daily treasury management.

## 21. Trade and notes receivables (continued)

#### Transferred financial assets that are derecognised in their entirety

At 31 December 2023, the Group endorsed certain notes receivable accepted by banks in Mainland China (the "Derecognised Notes") to certain of its suppliers in order to settle mainly the trade payables due to such suppliers with a carrying amount in aggregate of RMB462,949,000 (equivalent to HK\$510,864,000) (2022: RMB1,004,521,000, equivalent to HK\$1,135,612,000). The Derecognised Notes had a maturity of one to six months (2022: one to twelve months) at the end of the reporting period. In accordance with the Law of Negotiable Instruments in the PRC, the holders of the Derecognised Notes have a right of recourse against the Group if the PRC banks default (the "Continuing Involvement"). In the opinion of the directors, the Group has transferred substantially all risks and rewards relating to the Derecognised Notes. Accordingly, it has derecognised the full carrying amounts of the Derecognised Notes and the associated trade payables. The maximum exposure to loss from the Group's Continuing Involvement in the Derecognised Notes and the undiscounted cash flows to repurchase these Derecognised Notes are equal to their carrying amounts. In the opinion of the directors, the fair values of the Group's Continuing Involvement in the Derecognised Notes are not significant.

During the year ended 31 December 2023, the Group has not recognised any gain or loss on the date of transfer of the Derecognised Notes. No gains or losses were recognised from the Continuing Involvement, both during the year or cumulatively. The endorsement has been made evenly throughout the year.

The movements in the loss allowance for impairment of trade receivables are as follows:

	Note	2023 HK\$'000	2022 HK\$'000
At beginning of year Impairment loss/(reversal of impairment) for the year, net Amount written off as uncollectible Exchange realignment	8	268,116 8,134 (7,515) (858)	305,247 (217) (32,238) (4,676)
At end of year		267,877	268,116

An impairment analysis is performed at each reporting date using a provision matrix to measure ECL for trade receivables. The provision rates are based on ageing information for groupings of various customer segments with similar loss patterns (i.e., by geographical region, product type, customer type and rating, and coverage by letters of credit or other forms of credit insurance). The calculation reflects the probability-weighted outcome, the time value of money and reasonable and supportable information that is available at the reporting date about past events, current conditions and forecasts of future economic conditions. Generally, trade receivables are written off if past due for more than one year and are not subject to enforcement activity.

Set out below is the information about the credit risk exposure on the Group's trade receivables using a provision matrix:

As at 31 December 2023

			Ageing		
	Less than 1 year	1 to 2 years	2 to 3 years	Over 3 years	Total
Expected credit loss rate Gross carrying amount (HK\$'000) Expected credit losses (HK\$'000)	2.2% 462,691 10,274	21.0% 18,705 3,931	34.5% 974 336	99.6% 254,293 253,336	36.4% 736,663 267,877

31 December 2023

## 21. Trade and notes receivables (continued)

As at 31 December 2022

			Ageing		
	Less than 1 year	1 to 2 years	2 to 3 years	Over 3 years	Total
Expected credit loss rate Gross carrying amount (HK\$'000) Expected credit losses (HK\$'000)	0.6% 799,539 4.732	32.7% 2,826 923	99.3% 38,561 38,288	99.6% 224,976 224.173	25.2% 1,065,902 268,116

The carrying amounts of the Group's trade and notes receivables are denominated in the following currencies:

	2023 HK\$'000	2022 HK\$'000
RMB USD	1,495,667 36,662	1,424,304 59,708
	1,532,329	1,484,012

## 22. Prepayments, other receivables and other assets

Non-current portion

	2023 HK\$'000	2022 HK\$'000
Prepayments Deposits	67,779 24,678	128,972 18,841
	92,457	147,813

## Current portion

	2023 HK\$'000	2022 HK\$'000
Prepayments Deposits and other receivables	1,660,801 319,473	1,299,403 233,519
Less: Impairment	1,980,274 (147,921)	1,532,922 (152,003)
	1,832,353	1,380,919

Deposits and other receivables mainly represent rental deposits and deposits with suppliers. An impairment analysis is performed at each reporting date by considering the probability of default. ECL are estimated by applying a loss rate approach with reference to the historical loss record of the Group. The loss rate is adjusted to reflect the current conditions and forecasts of future economic conditions, as appropriate. Except for certain receivables for which the counterparty failed to make demanded payment within the credit term and the Group has made provision ("default receivables") of HK\$147,921,000 (2022: HK\$152,003,000), the other balances are normally settled within the credit term with no historical default and past due amounts. Except for the default receivables, the Group estimated that the expected credit loss rate for the other receivables is minimal.

As at 31 December 2023, prepayments comprise advances made to suppliers for the purchase of goods which are mainly attributed to other business segment.

The details of impairment losses on prepayments, other receivables and other assets recognised to profit or loss are disclosed in note 8 to the financial statements.

31 December 2023

## 23. Cash and cash equivalents, pledged deposits and restricted deposits

	2023 HK\$'000	2022 HK\$'000
Cash and bank balances	1,291,248	1,606,328
Less: Restricted deposits in relation to litigation Less: Pledged deposits	(26,494)	-
<ul> <li>Pledged for notes payables (note 24)</li> <li>Pledged for bank borrowings (note 26(a))</li> </ul>	(289,175)	(427,448)
- Fledged for bank borrowings (note 20(a))		(3,391)
	(289,175)	(430,839)
Cash and cash equivalents as stated in		
the consolidated statement of financial position	975,579	1,175,489
Cash and cash equivalents as stated in		
the consolidated statement of cash flows	975,579	1,175,489

As at 31 December 2023, cash and bank balances of the Group denominated in RMB amounting to HK\$1,258,047,000 (2022: HK\$1,500,077,000) were deposited in Mainland China. The RMB is not freely convertible in the PRC into other currencies, however, under Mainland China's Foreign Exchange Control Regulations and Administration of Settlement, Sale and Payment of Foreign Exchange Regulations, the Group is permitted to exchange RMB for other currencies through banks authorised to conduct foreign exchange business.

Cash at banks earns interest at floating rates based on daily bank deposit rates. The bank balances are deposited with creditworthy banks with no recent history of default.

31 December 2023

## 24. Trade and notes payables

An ageing analysis of the trade and notes payables as at the end of the reporting period, based on the invoice date or note issuance date, is as follows:

	2023 HK\$'000	2022 HK\$'000
Within one month One to two months Two to three months Over three months	571,437 139,896 96,379 641,162	1,003,397 378,559 39,302 727,594
Over three months	1,448,874	2,148,852

The trade payables are non-interest-bearing and are normally settled on 60-day terms. Certain note payables were secured by pledged deposits as set out in note 23 to the financial statements.

The carrying amounts of the Group's trade and notes payables are denominated in the following currencies:

	2023 HK\$'000	2022 HK\$'000
RMB USD	1,205,280 243,594	2,020,454 128,398
	1,448,874	2,148,852

## 25. Other payables and accruals

	Note	2023 HK\$'000	2022 HK\$'000
Contract liabilities Other payables Accruals Financial guarantee contracts	(a) (b)	390,459 675,035 463,485 8,723	206,790 776,042 529,637 8,935
- Than old guarantee contracts	(5)	1,537,702	1,521,404

31 December 2023

## 25. Other payables and accruals (continued)

Notes:

(a) Details of contract liabilities are as follows:

	31 December	31 December	1 January
	2023	2022	2022
	HK\$'000	HK\$'000	HK\$'000
Short-term advances received from customers Sale of goods (note 6(a))	390,459	206,790	681,603

Contract liabilities represent short-term advances received to deliver products.

(b) The financial guarantee contracts are measured at the higher of the ECL allowance and the amount initially recognised less the cumulative amount of income recognised. The ECL allowance is measured by estimating the cash shortfalls, which are based on the expected payments to reimburse the holders for a credit loss that it incurs less any amounts that the Group expects to receive from the debtors.

The financial guarantee contracts mainly represent guarantee given to a bank in connection with banking facilities granted to an associate. The associate's banking facilities granted by the bank amounted to HK\$882.8 million (2022: HK\$904.4 million), of which HK\$609.6 million (2022: HK\$627.3 million) was utilised by the associate. The associate's banking facilities were secured by the associate's leasehold land and property, plant and equipment and guaranteed by the Group and the holding company of the associate, according to the shareholding percentage on a several basis. As at 31 December 2023, an ECL allowance of HK\$8,723,000 (2022: HK\$8,935,000) was provided.

Further details of the Group's financial guarantees are included in note 32 to the financial statements.

The credit exposure of the financial guarantee contracts is classified as stage 1. During the year, there were no transfers between stages (2022: Nil). Credit risk of the financial guarantee contracts is detailed in note 38.

## 26. Interest-bearing bank and other borrowings

		2023			2022	
	Effective			Effective		
	Interest Rate (%)	Maturity	HK\$'000	Interest Rate (%)	Maturity	HK\$'000
Current	0.40.5.00	0004	450 707	5.00.7.00	0000	150.450
Lease liabilities (note 16(b))	3.16-5.80	2024	150,787	5.80-7.30	2023	159,450
Bank loans – secured (note (a))	3.63-8.25	2024	56,504	3.10-9.30	2023	53,317
Bank loans – unsecured	0.80-5.35	2024	3,290,028	1.40-5.40	2023	2,345,070
Current portion of long-term bank loans - secured (note (a))	4.00-6.10	2024	93,798	3.70-6.10	2023	20,350
Current portion of long-term bank loans – unsecured	4.15-4.90	2024	571,739	3.90-4.75	2023	688,705
			4,162,856			3,266,892
Non-current						
Lease liabilities (note 16(b))	3.16-5.80	2025	77,222	5.80	2024-2025	232,866
Long-term bank loans – secured (note (a))	4.00-6.30	2027	434,779	3.70-6.10	2027	375,327
Long-term bank loans – unsecured	4.00-6.30	2025-2027	445,760	3.90-6.00	2024-2027	585,315
			957,761			1,193,508
			5,120,617			4,460,400

31 December 2023

## 26. Interest-bearing bank and other borrowings (continued)

	2023 HK\$'000	2022 HK\$'000
Analysed into:  By nature  Fixed rate bank loans	4.476.010	0 1 40 401
Variable rate bank loans  Lease liabilities - sales and leaseback arrangements (note (a))  Lease liabilities	4,476,919 415,689 221,654 6,355	3,142,431 925,653 384,739 7,577
	5,120,617	4,460,400
By maturity Bank loans repayable: Within one year or on demand In the second year In the third to fifth years, inclusive	4,012,069 183,145 697,394	3,107,442 580,794 379,848
	4,892,608	4,068,084
Lease liabilities: Within one year In the second year In the third to fifth years, inclusive	150,787 77,222 -	159,450 154,868 77,998
	228,009	392,316
	5,120,617	4,460,400

#### Note:

(a) The lease liabilities under sales and leaseback arrangements and secured bank loans were secured by certain of the Group's assets with the following carrying values:

	Note	2023 HK\$'000	2022 HK\$'000
Property, plant and equipment	14	495,924	586,410
Leasehold land	16	83,968	30,072
Trade receivables	21	45,800	42,351
Pledged deposits	23	-	3,391
		625,692	662,224

(b) The carrying amounts of the Group's bank and other borrowings are denominated in the following currencies:

	2023 HK\$'000	2022 HK\$'000
RMB USD HK\$	5,117,081 398 3,138	4,147,436 312,000 964
	5,120,617	4,460,400

The Group has not breached the financial covenants of any interest-bearing borrowings including debt-asset ratio and current ratio for the years ended 31 December 2023 and 2022.

31 December 2023

## 27. Other long-term liabilities

	2023 HK\$'000	2022 HK\$'000
Rehabilitation liabilities (note) Other payables	55,947 48,378	56,190 49,930
	104,325	106,120

Note:

The movements of rehabilitation liabilities are as follows:

	2023 HK\$'000	2022 HK\$'000
At 1 January	56,190	50,746
Increase in provisions	-	8,443
Increase in discounted amounts arising from the passage of time (note 7)	2,226	1,821
Payments during the year	(1,121)	(200)
Exchange realignment	(1,348)	(4,620)
At 31 December	55,947	56,190

The balance represents the provisions for rehabilitation estimated by management of the restoration costs to be incurred on mine closures. The estimation basis is reviewed on an ongoing basis and revised where appropriate.

#### 28. Deferred income

	2023 HK\$'000	2022 HK\$'000
At 1 January	64,595	54,527
Additions	1,021	24,820
Amortised during the year	(19,148)	(10,096)
Exchange realignment	(1,432)	(4,656)
At 31 December	45,036	64,595

Deferred income represents the receipt of government grants for constructions of certain equipment, which has been recognised as a non-current liability on the consolidated statement of financial position. Such deferred income is amortised on the straight-line basis to profit or loss over the expected useful lives of the relevant assets acquired.

## 29. Issued capital

#### **Shares**

	2023 HK\$'000	2022 HK\$'000
Issued and fully paid: 3,428,459,000) ordinary shares of HK\$0.10 each	342,846	342,846

There was no movement in the Company's issued capital during 2023 and 2022.

31 December 2023

#### 30. Reserves

The amounts of the Group's reserves and the movements therein are presented in the consolidated statement of changes in equity on pages 108 to 109 of the financial statements.

	Note	2023 HK\$'000	2022 HK\$'000
Contributed surplus		2,461,249	2,461,249
Fair value reserve of financial assets at fair value through			
other comprehensive income		(1,130)	(2,284)
Reserve funds	(a), (b)	283,843	279,860
Exchange fluctuation reserve		(154,990)	(66,547)
Capital redemption reserve		312	312
Investment related reserve		2,051	2,051
Retained profits		207,969	150,591
		2,799,304	2,825,232

#### Note:

- (a) In accordance with the Company Law of the PRC, each of the subsidiaries of the Company that was registered in the PRC is required to:
  - (i) appropriate 10% of the annual statutory profit after tax (after offsetting any prior years' losses), determined in accordance with PRC generally accepted accounting principles, to the statutory reserve until the balance of the reserve funds reaches 50% of the entity's registered capital. The statutory reserve can be utilised to offset prior years' losses, or to increase capital, provided the remaining balance of the statutory reserve is not less than 25% of the registered capital; and
  - (ii) pursuant to the relevant regulation in the PRC, provide for the safety fund based on the volume of ore excavated and the turnover of ferroalloy in prior years. The safety fund can only be transferred to retained profits to offset safety related expenses as and when they are incurred, including expenses related to safety protection facilities and equipment improvement and maintenance as well as safety production inspection, appraisal, consultation and training.
- (b) A subsidiary of the Company registered in Gabon maintains re-investment fund and assets replacement fund, which are allocated from retained profits in accordance with the Mining Code of Gabon. These funds are designated mainly for future capital expenditures of its mining operations.

31 December 2023

## 31. Partly-owned subsidiaries with material non-controlling interests

The following table shows information on the subsidiaries that have non-controlling interests ("NCI") material to the Group. The summarised financial information represents amounts before inter-company eliminations.

	Qinzhou Ne	w Materials	Zunyi Con		Huazhou its subs		Resources	nternational Limited and osidiary	South Ma Shangha subsi	ai and its
	2023 HK'000	2022 HK'000	2023 HK'000	2022 HK'000	2023 HK'000	2022 HK'000	2023 HK'000	2022 HK'000	2023 HK'000	2022 HK'000
Percentage of equity interest held by non- controlling interests:	30%	30%	36%	36%	40%	40%	49%	49%	30%	30%
Profit/(loss) for the year allocated to non- controlling interests	(11,765)	(11,634)	(24,810)	(50,493)	61,596	86,687	10,676	14,271	(26,291)	(38,542)
Net assets/(liabilities) attributable to non- controlling interests at the reporting date	51,438	63,203	10,954	35,764	(23,738)	(88,112)	(68,437)	(79,113)	(88,514)	(62,223)
Summarised financial information:										
Revenue, other income and gains	380,563	524,647	200,582	94,714	886,808	766,833	1,071,881	1,070,158	6,037,306	1,828,337
Total expenses	419,642	563,283	269,500	174,143	758,671	673,244	1,033,211	1,040,442	6,116,238	1,956,809
Profit/(loss) for the year	(39,079)	(38,635)	(68,918)	(79,429)	128,137	93,589	38,670	29,716	(78,932)	(128,472)
Total comprehensive income for the year	(39,079)	(38,635)	(68,918)	(77,739)	128,137	93,589	38,670	29,716	(78,932)	(128,472)
Current assets	113,430	180,072	140,834	101,454	735,092	612,335	118,402	237,718	939,744	515,828
Non-current assets	17,025	15,993	389,444	394,826	109,316	104,979	-	-	6,321	11,091
Current liabilities	333,434	364,766	623,064	515,153	1,057,586	237,798	183,442	341,428	1,053,143	552,723
Non-current liabilities	55	169	51,445	58,866	704	294,310	-	-	286	6,339
Net cash flows from/(used in) operating activities	1,396	(31,828)	40,493	(12,560)	6,233	18,975	(73,834)	69,369	133,967	44,601
Net cash flows from/(used in) investing activities	(3,345)	(456)	(8,646)	(3,245)	(9,555)	(47,865)	695	914	(787)	(475)
Net cash flows from/(used in) financing activities	(290)	(424)	(1,420)	10,279	4,569	(4,228)	3,098	(4,767)	(93,154)	13,057
Net increase/(decrease) in cash and cash equivalents	(2,239)	(32,708)	30,427	(5,526)	1,247	(33,118)	(70,041)	65,516	40,026	57,183

31 December 2023

## 32. Contingent liabilities

At the end of the reporting period, contingent liabilities were as follows:

	Notes	2023 HK\$'000	2022 HK\$'000
Guarantee given to a bank in connection with facilities granted to an associate Guarantee given to a lender in connection	(a)	291,324	298,452
with facilities provided to a third party	(b)	-	11,305

#### Notes:

- (a) As at 31 December 2023, the outstanding banking facilities of an associate in which the Group has a 33% equity interest, were secured by the associate's leasehold land and property, plant and equipment and guaranteed by the Group and the holding company of the associate according to the shareholding percentage on a several basis.
  - As at 31 December 2023, the associate's banking facilities guaranteed by the Group and the holding company of the associate amounted to RMB800,000,000 (equivalent to HK\$882,800,000) (2022: RMB800,000,000, equivalent to HK\$904,400,000) and were utilised to the extent of RMB552,400,000 (equivalent to HK\$609,573,000) (2022: RMB554,900,000, equivalent to HK\$627,314,000) by the associate.
- (b) As at 31 December 2022, the loan facilities granted to a third party (the "Borrower"), of which 10% were guaranteed by the Group on a several basis amounted to RMB100,000,000 (equivalent to HK\$113,050,000) and RMB37,500,000 (equivalent to HK\$42,394,000) was utilised by the Borrower. All of the loan facilities had been fully repaid by the Borrower during 2023.

Apart from as disclosed above, certain subsidiaries of the Company are defendants in certain claims, lawsuits, arbitrations and potential claims relating to breach of sales contracts and employment dispute. The directors of the Company after due consideration of each cases and with reference to legal advice, consider the claims would not result in any material adverse impact on the financial position or results and operations of the Group except for certain bank deposits were restricted as set out in note 23 to the financial statements.

#### 33. Commitments

The Group had the following capital commitments at the end of the reporting period:

	2023 HK\$'000	2022 HK\$'000
Capital expenditure in respect of:  - Acquisition of items of property, plant and equipment  - Capital contribution payable to associates	336,396 34,760	234,388 55,395
	371,156	289,783

31 December 2023

## 34. Related party transactions

Guangxi Dameng, a shareholder of the Company, exercises significant influence over the Group. Therefore, Guangxi Dameng and its subsidiaries are considered to be related parties of the Group. On 30 November 2022, due to the resignation of a director of the Company, CITIC Group no longer retained significant influence over the Group. CITIC Group ceased to be a related party of the Group from that date onwards.

(a) In addition to the transactions detailed elsewhere in these financial statements, the Group had the following transactions with related parties during the year:

	Notes	2023 HK\$'000	2022 HK\$'000
Sales of finished goods to subsidiaries of CITIC Group	(i)	N/A	254,139
Sales of finished goods to associates	(i)	557,086	_
Purchases of finished goods from an associate	(i)	7,296	4,983
Purchases of finished goods from Guangxi Dameng	(ii)	23,997	125,230
Purchases of equipment from a subsidiary of Guangxi Dameng	(ii)	_	1,548
Purchases of niobium products from a subsidiary of CITIC Group	(i)	N/A	18,424
Purchases of raw materiels from subsidiaries of CITIC Group	(i)	N/A	59,245
Management fees paid to a subsidiary of Guangxi Dameng	(iii)	1,057	_
Maximum balance of bank deposits with subsidiaries of CITIC Group during the year	(iv)	N/A	2,189
Interest income on deposits placed with subsidiaries of CITIC Group	(iv)	N/A	3
Maximum balance of loans to an associate	(v)	47,437	48,075

#### Notes:

- (i) These sales and purchases were made at prices based on the mutual agreements between the parties.
- (ii) These sales and purchases were made at prices based on the mutual agreements between the parties.
- (iii) The management fees paid was based on the mutual agreement between the parties.
- (iv) Maximum bank deposits with related companies during the year and the related interest income received were in the usual and ordinary course of business of the Group.
- (v) The loans to an associate carried interest at 8% (2022: 8%) per annum, as further detailed in note 18 to the financial statements.

The related party transactions for the year 2023 above, note (ii) also constitutes connected transactions or continuing connected transactions as defined in Chapter 14A of the Listing Rules.

31 December 2023

## 34. Related party transactions (continued)

(b) Outstanding balances with related parties

	Notes	2023 HK\$'000	2022 HK\$'000
Due from related companies Prepayments and other receivables	(i)	2,130	-
Due to related companies Other payables	(ii)	1,062	7,505
Due from associates Loans to an associate, net of impairment	18	_	-
Prepayments to associates Receipts in advance from associates	(i) (iii)	46,360 36,211	628 -

#### Notes

- (i) The Group's prepayments and other receivables from related companies and associates as at 31 December 2023 and 2022 are unsecured, non-interest-bearing and had no fixed terms of repayment.
- (ii) Other payables to the Group's related companies are non-interest-bearing and have no fixed terms of repayment.
- (iii) These advances pertain to goods to be provided to the associates in the ordinary course of business. The amounts are unsecured and non-interest-bearing.
- (c) Compensation of key management personnel of the Group

	2023 HK\$'000	2022 HK\$'000
Salaries, allowances and benefits in kind Bonuses Pension scheme contributions	11,641 15,364 322	18,739 26,751 1,236
Total compensation paid to key management personnel	27,327	46,726

Further details of directors' and the chief executive's emoluments are included in note 9.

(d) At 31 December 2023, an associate's banking facilities were guaranteed by the Group amounting to HK\$291,324,000 (2022: HK\$298,452,000), as further detailed in note 32(a) to the financial statements.

31 December 2023

## 35. Notes to the consolidated statement of cash flows

(a) Changes in assets/liabilities arising from financing activities

## 2023

	Pledged deposits HK\$'000	Interest payables HK\$'000	Bank and other loans HK\$'000	Lease liabilities HK\$'000
At 1 January 2023	430,839	92,234	4,068,084	392,316
Changes from financing cash flows New leases Foreign exchange movement Interest expense	(132,184) - (9,480) -	(222,466) - (2,256) 222,493	926,324 - (101,800) -	(180,952) 6,585 (8,377) 18,437
At 31 December 2023	289,175	90,005	4,892,608	228,009
2022	Pledged	Interest	Bank and	Lease
	deposits HK\$'000	payables HK\$'000	other loans HK\$'000	liabilities HK\$'000
At 1 January 2022	200,547	95,335	4,071,288	42,607
Changes from financing cash flows Foreign exchange movement Interest expense	245,734 (15,442) -	(199,935) (8,867) 205,701	304,992 (308,196)	350,040 (14,116) 13,785
At 31 December 2022	430,839	92,234	4,068,084	392,316

## (b) Total cash outflow for leases

The total cash outflow for leases included in the statement of cash flows is as follows:

	2023 HK\$'000	2022 HK\$'000
Within operating activities Within investing activities Within financing activities	(8,875) (8,978) (180,952)	(9,125) (17,626) (63,838)
	(198,805)	(90,589)

31 December 2023

## 36. Financial instruments by category

The carrying amounts of each of the categories of financial instruments as at the end of the reporting period are as follows:

2023

## Financial assets

	Financial assets at fair value through other comprehensive income HK\$'000	Financial assets at amortised cost HK\$'000	Total HK\$'000
Trade and notes receivables	1,063,543	468,786	1,532,329
Prepayments, other receivables			
and other assets	_	147,700	147,700
Due from related companies	-	2,130	2,130
Restricted deposits	-	26,494	26,494
Pledged deposits	-	289,175	289,175
Cash and cash equivalents	-	975,579	975,579
	1,063,543	1,909,864	2,973,407

## Financial liabilities

	Financial liabilities at amortised cost HK\$'000	Financial guarantee contracts HK\$'000	Total HK\$'000
Trade and notes payables	1,448,874	_	1,448,874
Other payables and accruals	575,642	8,723	584,365
Interest-bearing bank and other borrowings	5,114,262	_	5,114,262
Due to related companies	1,062	-	1,062
Other long-term liabilities	41,016	-	41,016
	7,180,856	8,723	7,189,579

31 December 2023

## 36. Financial instruments by category (continued)

The carrying amounts of each of the categories of financial instruments as at the end of the reporting period are as follows: (continued)

2022

## Financial assets

	Financial assets at fair value through other comprehensive income HK\$'000	Financial assets at amortised cost HK\$'000	Total HK\$'000
Trade and notes receivables	686,226	797,786	1,484,012
Prepayments, other receivables			
and other assets	_	71,083	71,083
Pledged deposits	_	430,839	430,839
Cash and cash equivalents	_	1,175,489	1,175,489
	686,226	2,475,197	3,161,423

## Financial liabilities

	Financial liabilities at amortised cost HK\$'000	Financial guarantee contracts HK\$'000	Total HK\$'000
Trade and notes payables	2,148,852	_	2,148,852
Other payables and accruals	691,811	8,935	700,746
Interest-bearing bank and other borrowings	4,452,823	_	4,452,823
Due to related companies	7,505	_	7,505
Other long-term liabilities	49,930	_	49,930
	7,350,921	8,935	7,359,856

31 December 2023

## 37. Fair value and fair value hierarchy of financial instruments

The Group's management is responsible for determining the policies and procedures for the fair value measurement of financial instruments. At each reporting date, management analyses the movements in the values of financial instruments and determines the major inputs applied in the valuation.

The fair values of the financial assets and liabilities are included at the amount at which the instrument could be exchanged in a current transaction between willing parties, other than in a forced or liquidation sale.

The fair values of notes receivable measured at fair value through other comprehensive income and bank loans have been calculated by discounting the expected future cash flows using rates currently available for instruments with similar terms, credit risk and remaining maturities. The changes in fair value as a result of the Group's own non-performance risk for notes receivable and interest-bearing bank and other borrowings as at 31 December 2023 and 2022 were assessed to be insignificant.

### Fair value hierarchy

The following tables illustrate the fair value measurement hierarchy of the Group's financial instruments.

Assets and liabilities measured at fair value:

	Quoted prices in active markets (Level 1) HK\$'000	Fair value meas Significant observable inputs (Level 2) HK\$'000	surement using Significant unobservable inputs (Level 3) HK\$'000	Total HK\$'000
As at 31 December 2023 Assets: Notes receivable	-	1,063,543	-	1,063,543
As at 31 December 2022 Assets: Notes receivable	-	686,226	-	686,226

During the year, there were no transfers of fair value measurement between level 1 and level 2 and no transfers into or out of level 3 for both financial assets and financial liabilities (2022: Nil).

Except as disclosed above, management has assessed that the fair values of the Group's financial instruments approximate to their carrying amounts.

31 December 2023

## 38. Financial risk management objectives and policies

The Group's principal financial instruments comprise financial liabilities which are mainly interest-bearing bank and other borrowings, and financial assets which are mainly cash and short-term bank deposits. The main purpose of these financial instruments is to raise finance for the Group's operations. The Group has various other financial assets and liabilities, such as trade and notes receivables and trade and notes payables, which arise directly from its operations.

It is the Group's policy to enter into derivative transactions, including principally an interest rate swap, cross currency interest rate swaps and forward currency contracts for the purpose of managing the interest rate and currency risks arising form the Group's operations and its sources of finance.

The main risks arising from the Group's financial instruments are interest rate risk, foreign currency risk, credit risk and liquidity risk. The Board of Directors reviews and agrees policies for managing each of these risks and they are summarised below. The Group's accounting policies in relation to derivatives are set out in note 3 to the financial statements.

#### Interest rate risk

The Group's income and operating cash flows are not substantially affected by changes in market interest rates. In addition, the Group has no significant interest-bearing assets and liabilities except for cash and cash equivalents, and interest-bearing bank and other borrowings. Borrowings carried at floating rates expose the Group to cash flow interest rate risk whereas those carried at fixed rates expose the Group to fair value interest rate risk.

The Group's policy is to manage its interest expenses using a mix of fixed and floating rate debts. To manage this mix in a cost-effective manner, the Group may consider to enters into an interest rate swap contract, in which the Group agrees to exchange, at specified intervals, the difference between fixed and floating rate interest amounts calculated by reference to an agreed-upon notional principal amount. The swap contract is designated to hedge against the interest rate exposure of the underlying debt obligations. Management will closely monitor interest rate exposure and consider hedging significant interest rate risk should the need arise.

The effective interest rates and terms of repayment of the bank and other borrowings of the Group are set out in note 26.

Management considers that the Group's exposure to future cash flow risk on variable-rate bank deposits as a result of the change of market interest rate is insignificant and thus variable-rate bank deposits are not included in the sensitivity analysis.

A 100 basis point change is used which represents management's assessment of the reasonably possible change in interest rates. The analysis is prepared assuming the financial instruments outstanding at the end of the reporting period were outstanding for the whole year.

The following table demonstrates the sensitivity to a reasonably possible change in the RMB and USD interest rates, with all other variables held constant, of the Group's profit before tax (through the impact on floating rate borrowings).

	Increase/ (decrease) in basis points	Decrease/ (increase) in profit before tax HK\$'000
Year ended 31 December 2023 RMB	100/(100)	4,157/(4,157)
Year ended 31 December 2022 RMB	100/(100)	9,257/(9,257)

31 December 2023

## 38. Financial risk management objectives and policies (continued)

#### Foreign currency risk

Foreign currency risk is the risk that the value of a financial instrument fluctuates because of the changes in foreign exchange rates.

The Group's monetary assets, loans and transactions are principally denominated in RMB, USD and HK\$. The Group is exposed to foreign currency risk mainly arising from the exposure of HK\$ against RMB.

The Group will constantly review the economic situation and its foreign exchange risk profile, and will consider appropriate hedging measures in future as may be necessary.

The Group has transactional currency exposures. Such exposures arise from the sales or purchases by operating units in currencies other than the units' functional currencies. The Group assesses the respective exposures of each of its operating units.

The forward currency contracts must be in the same currency as the hedged item. It is the Group's policy not to enter into forward contracts until a firm commitment is in place.

It is the Group's policy to negotiate the terms of hedge derivatives to match the terms of the hedged item to maximise the effectiveness of the hedge.

The following table demonstrates the sensitivity at the end of the reporting period to a reasonably determined possible change in the RMB exchange rate, with all other variables held constant, of the Group's profit before tax (due to changes in the fair value of monetary assets and liabilities).

As at 31 December 2023, if HK\$ had weakened/strengthened by 10% against the RMB with all other variables held constant, the Group's profit before tax for the year would have been HK\$128,000 (2022: HK\$5,230,000) higher/lower, mainly as a result of foreign exchange gains/losses on translation of bank deposits denominated in RMB.

#### Credit risk

The Group trades only with recognised and creditworthy third parties. It is the Group's policy that all customers who wish to trade on credit terms are subject to credit verification procedures. In addition, receivable balances are monitored on an ongoing basis and the Group will request credit enhancements from customers and implement other necessary measures to contain the risk if payments were default.

#### Maximum exposure and year-end staging

The tables below show the credit quality and the maximum exposure to credit risk based on the Group's credit policy, which is mainly based on past due information unless other information is available without undue cost or effort, and year-end staging classification as at 31 December.

The amounts presented are gross carrying amounts for financial assets and the exposure to credit risk for the financial guarantee contracts.

## 38. Financial risk management objectives and policies (continued)

Credit risk (continued)

## Maximum exposure and year-end staging (continued)

As at 31 December 2023

	12-month ECL	ı	_ifetime ECL		
				Simplified	
	Stage 1 HK\$'000	Stage 2 HK\$'000	Stage 3 HK\$'000	approach HK\$'000	Total HK\$'000
Trade receivables*	_	_	_	736,663	736,663
Notes receivables**	1,063,543	-	-	_	1,063,543
Financial assets included in prepayments, other receivables and other assets***					
- Normal	151,002	_	_	_	151,002
-Loss	_	_	144,619	_	144,619
Amounts due from associates	_	_	54,773	_	54,773
Amounts due from related					
companies	2,130	_	_	_	2,130
Restricted deposits	26,494	-	_	-	26,494
Pledged deposits	289,175	-	-	_	289,175
Cash and cash equivalents	975,093	-	-	-	975,093
Guarantees given to a bank in connection with facilities granted to an associate  – Facilities drawn but not yet					
past due	201,159	_	_	_	201,159
	2,708,596	-	199,392	736,663	3,644,651

As at 31 December 2022

	12-month ECL	Lifetime ECL			
	Stage 1 HK\$'000	Stage 2 HK\$'000	Stage 3 HK\$'000	Simplified approach HK\$'000	Total HK\$'000
Trade receivables* Notes receivables** Financial assets included in prepayments, other receivables and other assets***	- 686,226	_	Ξ	1,065,902 -	1,065,902 686,226
<ul> <li>Normal</li> <li>Loss</li> <li>Amounts due from associates</li> <li>Pledged deposits</li> <li>Cash and cash equivalents</li> <li>Guarantees given to a bank/a lender in connection</li> <li>with facilities granted to an associate/a third party</li> </ul>	100,000 - - 430,839 1,173,726	- - - -	123,086 53,973 - -	- - - -	100,000 123,086 53,973 430,839 1,173,726
<ul> <li>Facilities drawn but not yet past due</li> </ul>	211,253 2,602,044	-	177,059	1,065,902	211,253

31 December 2023

## 38. Financial risk management objectives and policies (continued)

## Credit risk (continued)

#### Maximum exposure and year-end staging (continued)

- \* For trade receivables to which the Group applies the simplified approach for impairment, information based on the provision matrix is disclosed in note 21 to the financial statements.
- \*\* For note receivables to which the Group applies the low credit risk simplification, the Group considers that there has been a significant increase in credit risk when contractual payments are more than 30 days past due.
- \*\*\* The credit quality of the financial assets included in prepayment, other receivables and other assets is considered to be "normal" when they are not past due. The credit quality of the financial assets is considered to be "doubtful" when there is information indicating that the financial assets had a significant increase in credit risk since initial recognition. The credit quality of the financial assets is considered to be "loss" when they are credit impaired.

The Group determines the concentration of credit risk by monitoring the locations of its customers. The table below shows an analysis of credit risk exposures of trade and notes receivables which constituted approximately 52% (2022: 47%) of the Group's total financial assets as at 31 December 2023.

	2023 HK\$'000	2022 HK\$'000
By location:		
Mainland China	1,493,725	1,464,214
Asia (excluding Mainland China)	26,525	18,818
North America	1,165	_
Europe	10,914	980
	1,532,329	1,484,012

The Group has concentration of credit risks with exposure limited to certain customers. The Group's largest debtor and five largest customers contributed approximately 9% and 5% (2022: approximately 15% and 8%) of the trade receivables, net of provision respectively as at 31 December 2023.

#### Liquidity risk

In preparing the consolidated financial statements, the directors of the Company after taking into account of internally generated funds from its operations and the successful renewals of the bank loans during the year and after the reporting date as set out in note 2.1 to the financial statements, are of the opinion that the Group will have sufficient working capital to meet its financial obligations as and when they fall due within the next 12 months from the end of the reporting period.

The Group's policy is to maintain sufficient cash and cash equivalents and have available funding through bank and other borrowings to meet its working capital requirements and capital expenditure.

## 38. Financial risk management objectives and policies (continued)

## Liquidity risk (continued)

The maturity profile of the Group's financial liabilities at the end of the reporting period, based on the contractual undiscounted payments, is as follows:

			<u>202</u>	<u>23</u>		
	Repayable on demand HK\$'000	Less than three months HK\$'000	Three to less than twelve months HK\$'000	One to five years HK\$'000	More than five years HK\$'000	Total undiscounted cash flows HK\$'000
Trade and notes payables	_	1,448,874	-	_	-	1,448,874
Financial liabilities included in						
other payables and accruals	-	575,642	-	-	-	575,642
Bank loans	-	1,567,707	2,465,500	1,020,950	-	5,054,157
Lease liabilities	-	41,015	119,194	78,406	-	238,615
Due to related companies	1,062	-	-	-	-	1,062
Other long-term liabilities	-	-	6,842	27,367	20,525	54,734
Guarantees given to a bank in						
connection with facilities granted						
to an associate	201,159	-	-	-	-	201,159
	202,221	3,633,238	2,591,536	1,126,723	20,525	7,574,243

	<u>2022</u>						
	Repayable on demand HK\$'000	Less than three months HK\$'000	Three to less than twelve months HK\$'000	One to five years HK\$'000	More than five years HK\$'000	Total undiscounted cash flows HK\$'000	
Trade and notes payables	-	2,148,852	-	-	-	2,148,852	
Financial liabilities included in							
other payables and accruals	-	691,811	-	-	-	691,811	
Bank loans	_	1,080,226	2,124,675	1,020,055	_	4,224,956	
Lease liabilities	_	51,654	125,979	243,994	-	421,627	
Due to related companies	7,505	_	_	-	_	7,505	
Other long-term liabilities	_	_	_	28,036	31,009	59,045	
Guarantees given to a bank/a lender in connection with facilities granted							
to an associate/a third party	211,253	-	-	-	-	211,253	
	218,758	3,972,543	2,250,654	1,292,085	31,009	7,765,049	

In addition to the above, the Group is also exposed to liquidity risk within one year from each reporting date. This risk pertains to potential maximum losses and cash outflows that may arise if the issuing banks fail to honour their obligations related to the Group's Derecognised Notes with full recourse. For detailed information, please refer to note 21.

## Capital management

The primary objectives of the Group's capital management are to safeguard the Group's ability to continue as a going concern and to maintain healthy capital ratios in order to support its business and maximise shareholders' value.

The Group manages its capital structure and makes adjustments to it in light of changes in economic conditions. To maintain or adjust the capital structure, the Group may adjust the dividend payment to shareholders, return capital to shareholders or issue new shares. No changes were made in the objectives, policies or processes for managing capital during the years ended 31 December 2023 and 2022.

31 December 2023

## 38. Financial risk management objectives and policies (continued)

## Capital management (continued)

The Group monitors capital using a net gearing ratio, which is net debt divided by equity attributable to owners of the Company. Net debt is calculated as the sum of interest-bearing bank and other borrowings, less cash and cash equivalents, restricted deposits and pledged deposits. The net gearing ratios at the end of the reporting periods were as follows:

	Notes	31 December 2023 HK\$'000	31 December 2022 HK\$'000
Interest-bearing bank and other borrowings Less: Cash and cash equivalents Less: Restricted deposits Less: Pledged deposits	26 23 23 23	5,120,617 (975,579) (26,494) (289,175)	4,460,400 (1,175,489) – (430,839)
Net debt		3,829,369	2,854,072
Equity attributable to owners of the Company		3,142,150	3,168,078
Net gearing ratio		121.9%	90.1%

Neither the Company nor any of its subsidiaries are subject to externally imposed capital requirements, except for the financial covenant requirements of loan agreements with external parties as set out in note 26 to the financial statements.

## Dividend policy

The Company adopts a dividend policy pursuant to which the Board at its discretion regularly proposes to shareholders for approval of a distribution of dividend, if any, on a semi-annual basis taking into consideration the following factors: (a) the Company's overall results of operation; (b) the Company's financial position; (c) the Company's capital requirements; (d) the Company's shareholders' interests; (e) the Company's future prospects; and (f) other factors that the Board deems relevant. Any declaration and payment as well as the amount of dividends will be subject to the Company's constitutional documents and the Companies Act, including, inter alia, the approval of the Company's shareholders. In addition, subject to shareholders' approval at general meeting, the Company may also declare special distributions.

31 December 2023

## 39. Statement of financial position of the Company

Information about the statement of financial position of the Company at the end of the year is as follows:

	2023 HK\$'000	2022 HK\$'000
NON-CURRENT ASSET Investment in a subsidiary	_	-
CURRENT ASSETS Other receivables Amounts due from subsidiaries Cash and cash equivalents	294 2,517,355 582	764 2,534,057 421
	2,518,231	2,535,242
CURRENT LIABILITIES Other payables and accruals	32,793	19,882
	32,793	19,882
NET CURRENT ASSETS	2,485,438	2,515,360
NET ASSETS	2,485,438	2,515,360
EQUITY Issued capital Reserves (note)  TOTAL EQUITY	342,846 2,142,592 2,485,438	342,846 2,172,514 2,515,360

**Li Weijian** *Director* 

**Zhang He** *Director* 

31 December 2023

## 39. Statement of financial position of the Company (continued)

Note:

A summary of the Company's reserves is as follows:

At 1 January 2022	Contributed surplus HK\$'000	Capital redemption reserve HK\$'000	Accumulated losses HK\$'000	Total HK\$'000
Loss for the year  At 31 December 2022 and 1 January 2023 Loss for the year  At 31 December 2023	2,618,617 - 2,618,617	312 - 312	(13,626) (446,415) (29,922) (476,337)	2,172,514 (29,922) 2,142,592

## 40. Approval of the financial statements

The financial statements were approved and authorised for issue by the Board of Directors on 19 March 2024.

# **Past Performance and Forward Looking Statements**

Performance and results of the operations of the Company for previous years described within this annual report are historical in nature. Past performance is no guarantee of the future results of the Company. This annual report may contain forward-looking statements and opinions, and therefore risks and uncertainties are involved. Actual results may differ materially from expectations discussed in such forward-looking statements and opinions. None of the Company, the Directors, employees or agents assumes (a) any obligation to correct or update any forward looking statements or opinions contained in this Annual Report; and (b) any liability arising from any forward looking statements or opinions that do not materialise or prove to be incorrect.

2023 AGM the annual general meeting of the Company held on Friday, 19 January 2024 at

11:00 a.m. at United Conference Centre, 10/F, United Centre, 95 Queensway,

Hong Kong

2024 AGM the annual general meeting of the Company to approve, among other matters,

the annual results of the Company and its subsidiaries for the year ended 31

December 2023

Alloy Products silicomanganese alloy and ferromanganese

Audit Committee audit committee of the Company

Bembélé Concentration Plant the concentration plant associated with Bembélé Manganese Mine

Bembélé Manganese Mine a manganese mine located in Bembélé, Moyen-Ogooue Province, Gabon,

the exploration rights and mining rights of which are owned by Compagnie Industrielle et Commerciale des Mines de Huazhou (Gabon) (華州礦業(加蓬)工

貿有限公司), a company in which we indirectly hold 51% equity interest

Board or Board of Directors our board of directors

BVI the British Virgin Islands

Bye-laws of our Company, as amended from time to time

Changgou Manganese Mine 貴州遵義匯興鐵合金有限責任公司長溝錳礦 (Guizhou Zunyi Hui Xing Ferroalloy

Limited Company Changgou Manganese Mine)

China or PRC the People's Republic of China, but for the purpose of this annual report,

excluding the Hong Kong Special Administrative Region, Macau Special

Administrative Region and Taiwan

Chongzuo Branch 南方錳業集團有限責任公司崇左分公司(South Manganese Group Limited

Chongzuo Branch)

CITIC Group 中國中信集團有限公司 (CITIC Group Corporation), a company incorporated

under the laws of the PRC on 4 October 1979, and, except where the context may otherwise require, all of its subsidiaries, which is a shareholder of our

Company

Company or our Company South Manganese Investment Limited, which is listed on the Stock Exchange

(Stock Code: 1091.HK)

Controlling Shareholder has the meaning ascribed to it under the Listing Rules

Daxin EMD Plant an EMD production plant located in Daxin county, Guangxi, owned and

operated by a wholly owned subsidiary of the Group

Daxin Manganese Sulfate Plant a manganese sulfate production plant located in Daxin county, Guangxi, owned

and operated by a wholly owned subsidiary of the Group

Director(s) the director(s) of our Company

DXML 大新大錳錳業有限公司 (Daxin Dameng Manganese Limited Company)

EMD electrolytic manganese dioxide

EMM electrolytic manganese metal

EMM Products EMM and manganese briquette

Gabon the Gabonese Republic

GMG Greenway Mining Group Limited (信盛礦業集團有限公司), a limited liability

company incorporated under the laws of the Cayman Islands on 30 November

2009, which we hold approximately 23.99% shareholding

Group, we or us the Company and its subsidiaries

Guangxi Zhuang Autonomous Region, the PRC

Guangxi Dameng Manganese Industry Group

Co., Ltd.), a state-owned limited liability company established under the laws of the PRC on 30 July 2001. Guangxi Dameng is indirectly wholly-owned by the government of Guangxi, PRC, which is a substantial shareholder of our

Company

Guangxi Start Manganese Materials Co., Ltd.)

Hong Kong or HK the Hong Kong Special Administrative Region of the PRC

Huiyuan Manganese Industry Co., Ltd) 廣西滙元錳業有限公司 (Guangxi Huiyuan Manganese Industry Co., Ltd)

IPO the initial public offering and listing of Shares of the Company on the main

board of the Stock Exchange on 18 November 2010

JORC the Joint Ore Reserves Committee of the Australian Institute of Mining and

Metallurgy

JORC Code the Australasian Code for Reporting of Exploration Results, Mineral Resources

and Ore Reserves 2012 edition, which is used to determine resources and reserves, and is published by JORC of the Australasian Institute of Mining and Metallurgy, the Australian Institute of Geoscientists and the Minerals Council of

Australia

Listing Rules the Rules Governing the Listing of Securities on the Stock Exchange (as

amended from time to time)

NCM Lithium Nickel Cobalt Manganese Oxide

Nomination Committee nomination committee of the Company

Prospectus of the Company dated 8 November 2010

Enterprise (Limited Partnership)), a limited partnership in which we indirectly

hold 16.00% equity interest

Qinzhou Ferroalloy Plant the ferroalloy production plant located near Qinzhou port and owned and

operated by 欽州大錳新材料有限公司 (Qinzhou Dameng New Materials Co,.

Ltd.), a company in which we indirectly hold 70% equity interest

Remuneration Committee remuneration committee of the Company

Securities and Futures Ordinance or SFO the Securities and Futures Ordinance (Chapter 571 of the Laws of Hong Kong)

Shares ordinary shares in the share capital of the Company, with a nominal value of

HK\$0.10 each

South Manganese Group 南方錳業集團有限責任公司 (South Manganese Group Limited)

Stock Exchange the Stock Exchange of Hong Kong Limited

substantial shareholder has the meaning ascribed to it under the Listing Rules

Tiandeng Mine 南方錳業集團有限責任公司天等錳礦 (South Manganese Group Limited

Tiandeng Manganese Mine)

tonne metric tonne

Waifu Manganese Mine 大新大錳錳業集團有限公司外伏錳礦 (Daxin Dameng Manganese Co., Ltd

Waifu Manganese Mine)

XAF Central African CFA franc

Xingyi Ferroalloy Plant a ferroalloy production plant located in Xingyi, Guizhou, leased and operated by

a wholly owned subsidiary of the Group

Zunyi Company 貴州遵義匯興鐵合金有限責任公司 (Guizhou Zunyi Hui Xing Ferroalloy Limited

Company)

Zunyi Group Zunyi Company together with its subsidiaries

Note: The English names of the PRC entities mentioned hereinabove are translated from their Chinese names. If there are any inconsistencies, the Chinese names shall prevail.

# LUCID WATERS AND LUSH MOUNTAINS ARE INVALUABLE

