

# **Contents**

Corporate Information	2
Chairman's Statement	4
Five Year Financial Summary	8
Management Discussion and Analysis	9
Directors and Senior Management	10
Report of the Directors	23
Corporate Governance Report	3!
Environmental, Social and Governance Report	47
Independent Auditor's Report	80
Consolidated Income Statement	88
Consolidated Income Statement and Other Comprehensive Income	89
Consolidated Statement of Financial Position	90
Consolidated Statement of Changes in Equity	92
Consolidated Cash Flow Statement	93
Notes to the Consolidated Financial Statements	9!

# **Corporate Information**

#### **BOARD OF DIRECTORS**

#### **Executive Directors**

Mr. Zhao Xiaobo (趙曉波)

Mr. Wang Zhiqiang (王志強)

(appointed on 1 February 2024)

Mr. Qin Xuzhong (秦緒忠) (Chairman)

(re-designated as a non-executive Director on

1 February 2024)

#### **Non-executive Directors**

Mr. Qin Xuzhong (Chairman)

(re-designated as a non-executive Director on

1 February 2024)

Ms. Zhang Yanhua (張艷華)

(appointed on 1 February 2024)

Mr. Liang Wuquan (梁武全) (resigned on 1 February 2024)

Mr. Zeng Xuejie (曾學傑)

Mr. Zhang Jian (張健) (resigned on 1 February 2024)

#### **Independent Non-executive Directors**

Ms. Chen Hua (陳華) (resigned on 29 May 2023)

Ms. Lu Yao (陸瑤) (appointed on 29 May 2023)

Mr. Chia Yew Boon (謝有文)

Mr. Fan Ren Da Anthony (范仁達)

#### **BOARD COMMITTEES**

#### **Audit Committee**

Ms. Chen Hua (Chairlady) (resigned on 29 May 2023)

Ms. Lu Yao (Chairlady) (appointed on 29 May 2023)

Mr. Chia Yew Boon

Mr. Fan Ren Da Anthony

#### **Nomination Committee**

Mr. Chia Yew Boon (Chairman)

Mr. Fan Ren Da Anthony

Mr. Qin Xuzhong

#### **Remuneration Committee**

Mr. Chia Yew Boon

Mr. Fan Ren Da Anthony (Chairman)

Mr. Qin Xuzhong

#### **Risk Management Committee**

Mr. Zhao Xiaobo

Ms. Chen Hua (resigned on 29 May 2023)

Mr. Chia Yew Boon

Mr. Fan Ren Da Anthony (Chairman)

Mr. Qin Xuzhong

Mr. Liang Wuquan (resigned on 1 February 2024)

Mr. Zeng Xuejie

Mr. Zhang Jian (resigned on 1 February 2024)

Ms. Lu Yao (appointed on 29 May 2023)

Ms. Zhang Yanhua (appointed on 1 February 2024)

Mr. Wang Zhiqiang (appointed on 1 February 2024)

#### **JOINT COMPANY SECRETARIES**

Mr. Leung Lok Wai

Ms. Cheok Hui Yee

#### **AUTHORISED REPRESENTATIVES**

Mr. Zhao Xiaobo

Mr. Qin Xuzhona

#### **REGISTERED OFFICE**

66 Tannery Lane

#04-10/A

Sindo Industrial Building

Singapore 347805

# HEADQUARTERS AND PRINCIPAL PLACE OF BUSINESS IN SINGAPORE

66 Tannery Lane

#04-10/10A

Sindo Industrial Building

Singapore 347805

# PRINCIPAL PLACE OF BUSINESS IN HONG KONG

Level 17

Silvercord Tower 2

30 Canton Road

Tsim Sha Tsui, Hong Kong

# LEGAL ADVISER AS TO HONG KONG LAWS

Morgan, Lewis & Bockius

#### **AUDITORS**

**KPMG** 

Public Interest Entity Auditor registered in accordance with the Accounting and Financial Reporting Council Ordinance KPMG LLP

# SINGAPORE PRINCIPAL SHARE REGISTRAR

Tricor Barbinder Share Registration Services 9 Raffles Place #26-01 Republic Plaza Singapore 048619

#### HONG KONG SHARE REGISTRAR

Tricor Investor Services Limited 17/F, Far East Finance Centre 16 Harcourt Road Hong Kong

#### **COMPANY WEBSITE**

www.technovator.com.sg

#### **PRINCIPAL BANKERS**

Agriculture Bank of China
Bank of Beijing
Bank of China
Bank of Communications
China CITIC Bank
China Construction Bank
China Merchants Bank
DBS Bank
Huaxia Bank
Industrial and Commercial Bank of China
Standard Chartered Bank
The Hong Kong and Shanghai Banking Corporation Limited

#### **INVESTOR RELATIONS CONTACT**

Hong Kong and Singapore office

Tel: +852 2736 8180 +65 6841 1788

Email: info@technovator.com.sg





## **Chairman's Statement**

#### **Dear Honorable Shareholders,**

On behalf of the board of directors and the management, I am pleased to present to the shareholders the annual report on the development and operating results of Technovator International Limited ("Technovator") and its subsidiaries (the "Group") for the year ended 31 December 2023.

In 2023, standing strong against the challenges brought by the complicated market situation, the staff of Technovator worked hand in hand and in a pragmatic manner to lead the industry upgrading with innovation while continuing accumulating new momentum and opening up new tracks for business. We have made every effort to ensure the quality of project implementation and delivery so as to lay a solid foundation for high-quality development. We firmly persisted in self-development and innovation and have increased our investment in scientific research, and thus we have made smooth progress in solving problems occurred during the research and development process of our core technologies, which further consolidated the foundation of our core capabilities.

#### We have strengthened our economies of scale and our industry position, and have been promoting industry integration

The Group continued to consolidate its dominant advantages in its existing business fields, and further amplified the role of "Kunlun" Platform empowerment. We strengthened the commercialization of "Kunlun" as an industrial internet platform, realised its cross-field and cross-industry applications, and supported the ongoing innovation for multi-field application scenario solutions through cloud-edge synergy with Neosys IoT controller, which have injected strong impetus into the development of all business segments.

With a new generation of digital intelligence delivery standard system initially in place, our leading position in digital intelligence new infrastructure industry was further consolidated. For smart buildings and complex business, we were devoted ourselves to developing high-quality digital intelligence projects, signed a series of contracts for digital intelligence projects, and set a new benchmark for intelligent low-carbon complexes. For smart transportation business which has grown against the headwind, it

achieved breakthroughs in succession in the eastern and southeastern coastal markets while its market shares in the southwest and northeast regions have been expanded. For smart energy, we spared no efforts on promoting the commercialization of its solutions, developing high-quality projects, and improving its operational efficiency. We also vigorously expanded the asset-light model for its energy operation business, thereby consolidating our leading position in the field of urban energy conservation.

During the period, we won a number of awards, such as the 2023 Top 10 Brands with Products of Craftsmanship for Building Equipment Management System in the Smart Building Industry of China, 2023 Wuhan Municipal Engineering Gold Award, and 2023 Excellent Application Cases awarded by the Organising Committee of China Urban Rail Transit High Quality Development Conference. Tongfang Energy Saving Engineering Technology Co., Ltd., a subsidiary, was awarded Top 100 Beijing Municipal's Specialised, Unique and New Expertise, and the Company's industry position and influence has kept growing.

# We target to extend our business presence, penetrate into profitable markets and identify new growth points

The Group led the industry upgrading with innovation, deeply tapped into the potential of core fields, refined resource allocation, kept upgrading its competitive edges, and proactively sought and seized emerging opportunities and adopted new business models for growth in order to create more opportunities and possibilities for the Group in a bid to achieve more stable development.

For the field of smart buildings, by putting more dedication to a focused business segment, we further strengthened the competitive edges of our audio and video system integration segment, and kept expanding our market shares in conference and exhibition market. We successfully implemented benchmark projects for smart healthcare sector, further promoted the idea of smart healthcare, and made top-level planning for the combination of medical and healthcare, which have laid a foundation for the operation of smart hospitals at the later stage. We expanded into the field of smart campus construction, and have developed classic models for smart campus construction through cooperation with prestigious schools.

For the field of smart transportation, the smart station integrated operation and management platform developed on the back of its self-developed digital base of Kunlun platform continued to iterate and innovate. During the period, we realised a cross-specialisation breakthrough in the industry and successfully expanded its market shares in subway communication, and electrical and mechanical engineering, thereby forming a new growth point for the Company.

For the field of smart energy, guided by CNNC's strategies, we strengthened our services to CNNC for its new energy production business, accelerated the demonstration and promotion of the new energy related products in Zerocarbon Park and Clean Heating and other scenes, studied the development of economies of scale for comprehensive utilisation of nuclear energy, and created new business growth points.

In 2024, Technovator will spare no efforts to grasp market opportunities from vigorous construction of a modern industry system and expedited development of new productivity and to cater to the needs arising from the development of new infrastructure, new industrialisation, the carbon peaking and carbon neutrality target, and the digital information industry. We will face up to challenges, strengthen our core capabilities, fully leverage our competitive edges brought from our scientific and technological innovation and the industrialisation of our scientific and technological achievements. We will also be committed to making more contribution to urban low-carbon development, and embark on a new journey towards a new chapter of high-quality development with a stronger determination!

**Qin Xuzhong** Chairman

28 March 2024

# **Five Year Financial Summary**

	2019	2020	2021	2022	2023
(RMB'000)					
Consolidated income statement					
Continuing operations					
Revenue	1,752,778	1,736,664	1,619,065	1,738,878	1,838,010
Cost of sales	(1,401,723)	(1,374,010)	(1,301,576)	(1,435,444)	(1,668,687)
Gross profit	351,055	362,654	317,489	303,434	169,323
Other revenue	57,466	48,385	38,200	33,404	27,778
Other net (loss)/gain	(10,403)	(1,203)	(17,999)	11,893	830
Selling and distribution costs	(94,374)	(89,981)	(103,532)	(81,452)	(63,320)
Administrative and other operating expenses	(163,446)	(153,237)	(172,438)	(195,176)	(225,833)
Financial expenses	(11,819)	(12,178)	(7,361)	(6,687)	(8,454)
Profit/(loss) before taxation	128,479	154,440	54,359	65,416	(99,676)
Income tax	(15,062)	(21,892)	(8,787)	(9,698)	(271)
Profit/(loss) for the year	113,417	132,548	45,572	55,718	(99,947)
Equity shareholders of the Company	112,866	130,601	45,307	55,127	(100,964)
Non-controlling interests	551	1,947	265	591	1,017
Profit/(loss) for the year	113,417	132,548	45,572	55,718	(99,947)
Basic earnings/(loss) per share (RMB)	0.1443	0.1670	0.0579	0.0705	(0.1291)
Diluted earnings/(loss) per share (RMB)	0.1443	0.1670	0.0579	0.0705	(0.1291)
Non-current assets	1,119,939	1,207,595	1,144,790	1,141,180	1,061,526
Current assets	3,807,569	3,672,330	3,655,135	4,148,614	4,486,800
Current liabilities	2,116,512	1,944,637	1,824,982	2,258,368	2,609,652
Net current assets	1,691,057	1,727,693	1,830,153	1,890,246	1,877,148
Total assets less current liabilities	2,810,996	2,935,288	2,974,943	3,031,426	2,938,674
Non-current liabilities	38,534	40,170	35,366	33,775	40,141
Total equity attributable to equity shareholders					
of the Company	2,752,516	2,877,491	2,921,727	2,980,325	2,880,190
Non-controlling interests	19,946	17,627		17,326	18,343
9		2,895,118	17,850		
Total equity	2,772,462	2,090,110	2,939,577	2,997,651	2,898,533
Net assets per share (RMB)	3.54	3.70	3.76	3.83	3.71
Financial ratio					
Cost to income ratio	80.0%	79.1%	80.4%	82.6%	90.8%
Pre-tax profit/(loss) margin	7.3%	8.9%	3.4%	3.8%	(5.4%)
Return/(loss) on Equity	4.1%	4.6%	1.6%	1.9%	(3.4%)
					,

# **Management Discussion and Analysis**

#### **GENERAL**

In 2023, the recovery of China's economy was relatively moderate. Being affected by multiple factors, such as the insufficiency of effective demand and weakness of social expectations, investments in the target markets slowed down. Despite of such circumstances, the Group managed to overcome numerous challenges with its strong resilience and recorded a revenue of approximately RMB1,838.0 million for the full year, representing a year-on-year increase of 5.7%. Owing to the relatively slow recovery of the target markets, the intensified competition in the industry, and the adjustment in our market strategy to secure market share, the gross profit margin declined significantly during the period, which in turn had a significant adverse impact on the net profit, and the provision for impairment of certain items also increased, resulting in a loss of approximately RMB99.9 million for the year. The Group will further implement its refined improvement measures, with focus on enhancing its profit-making strength and bringing innovation and efficiency to the Group to make it move forward more steadily.

#### **BUSINESS REVIEW**

#### **Smart Transportation Business**

By leveraging on its abundant experience in project implementation and combining its technological innovation with its cooperation ecosystem, the smart transportation business has achieved a solid business growth and consolidated its dominant position in the rail transit industry.

The Group's smart station integrated operation and management platform developed on the back of its self-developed digital base of Kunlun platform continued to iterate and innovate. It uses cloud platforms, digital twin, Internet of Things, artificial intelligence and other technologies to realise Holoception (全息感知), panoramic management and control (全景管控), intelligent analysis (智能分析) and proactive development (主動進化) of a subway station to build an unstaffed self-service smart station with automated operation. The successful application of the platform in the newly implemented project of the fully automatic driverless line at GoA4 level of Ningbo Metro Line 6 (寧波地鐵6號綫) has further promoted its realisation and a large-scale promotion and application in the field of rail transit.

During the period, the Group actively expanded into new businesses such as rail transit communication which already developed into a new growth point. The integration public security communication system of the First Phase Project of Shenyang Metro Line 4 (瀋陽地鐵4號綫), with its precise capacity in data processing and reliable information exchange capability, supported the command and scheduling of 23 stations and the metro public security system along the entire line, rapidly transmitted voice, data, images and other information, ensuring on-site unified command and scheduling in case of the occurrence of contingencies, and helping to improve the safety management level of the metro railway.

While ensuring the regular operation of the existing Line 9, the BAS system upgrade and renovation project of Tianjin-Binhai Light Rail Line 9 (津濱輕軌9號綫BAS系統更新改造項目) has updated the BAS system of the existing stations and achieved integration with the BAS system of newly opened stations on Line 9. This enhancement has improved the safety of line operations and achieved full localization of controllers. It has also accumulated rich experience in the field of existing line renovation projects.

#### **Smart Building and Complex Business**

The smart building and complex business continued to lead the industry with low-carbon technology, and kept intensively penetrating its presence in different sectors of the industry, such as digital complex, smart healthcare and smart exhibition, and developing innovative solutions for various application scenarios in different fields.

During the period, the Group continued to focus on smart healthcare sector and won the bid for the project of Science City branch of the Fourth People's Hospital of Chongqing (重慶市第四人民醫院科學城院區). Leveraging on the self-developed digital base of Kunlun platform, and with the smart operation and management platform as the core, sharing and exchange of data among the smart system, information system and medical specialised system of the hospital was achieved. It provided data support to the hospital to standardise its data management, optimise the medical process and improve the efficiency of decision-making. At the same time, it also created a "new model" of comfortable, smart and digital medical services to improve the patients' medical experience and enhance their overall experience.

The smart building and complex business successively won the bid for and implemented the series projects for Dongsheng Science and Technology Park of Zhongguancun Project (中關村東升科技園), including the intelligent and smart system for the Future School (未來學校) of Haidian District, Beijing (Dongsheng Campus of National Day School (十一學校東升校區)) and Dongsheng Building (東升大厦), Dongsheng Exhibition Hall (東升展廳), Dongsheng Self-using Office (東升自用辦公) and other projects, helping to build the supporting service system of "enthusiast–oriented, serving for the entrepreneurs (以奮鬥者為本,為創業者服務)" in order to fully meet the working and daily living needs of the talents in various fields in the park and establish a close cooperative relationship with the high-tech industrial park.

The Group seized the market opportunities emerging from the strong recovery of the exhibition industry and endeavoured to expand into new markets. During the period, the Group won the bid for the project of the smart exhibition hall of Xinxing Cathay International Group (新興際華集團智慧展廳) and was responsible for the installation of the multimedia system and the electrical and mechanical decor, which was the first time the Group demonstrated its capacity in fully specialised contracted works and turnkey delivery in the exhibition sector, leading to the expansion of our presence in smart exhibition business, consolidation of our competitive edges in the field of smart exhibition and enhancement of the market influence of the Group.

#### **Smart Energy Business**

The smart energy business continued to consolidate its dominant position in intelligent heating sector and actively explored the energy management services market and the business within China National Nuclear Corporation ("CNNC"). This business is carried out with a view to providing integrated solutions for the low-carbon and zero-carbon transformation of urban energy to help achieve the carbon peaking and carbon neutrality target.

During the period, the Group entered into contracts for a number of energy management projects, such as Guyuan and Yan'an, and certain intelligent heating projects, such as Songyuan and Kuitun, which consolidated its advantages in the fields of heating network informatization and automation project. The Group also entered into contracts for the sales of and provision services for large temperature difference heat exchange units, including those in Taiyuan, Chifeng and Jinzhou, maintaining its strong momentum in the sales of energy-saving equipment for central heating projects.

The Group won the bid for the energy escrow project for Ordos Airport (鄂爾多斯機場) and was actively advancing the preliminary work for the energy escrow projects in certain airports under the strategic framework agreed with the Capital Airport (首都機場). In addition to its continuous expansion in the energy escrow business, the Group also enhanced its capacity in the construction of high-efficiency energy stations and intelligent energy systems, so as to lay a solid foundation for the further development of the integrated smart energy management services.

Smart energy business has actively expanded its business within the CNNC, providing the companies of the group with services for the management of non-nuclear clean energy production, and energy conservation for nuclear power plants. During the period, we constructed an intelligent energy management platform for new energy production enterprises of CNNC. We have connected the platform to more than 200 wind and photovoltaic power stations (風光電站) and completed the construction of more than 10 centralised control centres, effectively improving the integrated management of new energy production. The Group also won the bid for the energy-saving project of the Fuqing Nuclear Power Plant (福清核電站) to develop a smart management platform for electricity consumption of the Fuqing Nuclear Power Plant and to design a customised energy consumption management index system for this plant to solve the issues caused by, among others, collection of the electricity metering data by the level of consumption, data governance, statistical analysis, and benchmark for performance assessment, which further strengthened the synergistic development of the business within CNNC.

#### **OUTLOOK**

Under the complicated environment of cyclical fluctuations in domestic economic growth, the Group has firmly maintained its fundamentals and is committed to enhancing its overall competitiveness and ability to adapt to market changes. Technovator will actively practise the green development concept of "intelligence and energy saving" with a prudent and pragmatic attitude and promote the transformation and application of technological innovation achievements with its driving force of innovation. At the same time, the Group will focus on identifying potential growth points to broaden the expansion of its business landscape, so as to inject fresh energy to more green and smart cities and to accumulate stronger momentum for sustainable development in the future.

#### **Financial Review**

#### Revenue

In 2023, by taking advantage of the synergy effect form its technology and innovation, the Group achieved stable growth in its ordinary projects. The Group recorded a net revenue of RMB1,838.0 million for the full year, representing a year-on-year increase of 5.7%. Thanks to a relatively strong recovery in the markets of smart transportation business, the Group, by leveraging its technology accumulation and its experience in project management, saw an increase in the number of its project contracts, with accelerated construction progress and significant year-on-year growth in revenue. For the smart building and complex business, affected by the weaker-than-expected investments in the target markets, the segment recorded a year-on-year decrease in revenue for the full year. For the smart energy business, the revenue of the segment achieved a year-on-year increase as the Group managed to seize the emerged opportunities in energy development, refined its solutions for smart energy systems and further enhanced its influence on the energy industry.

#### Revenue by business segments

The table below sets forth the Group's revenue by business segments for the years indicated.

	202 Revenue (RMB'000)	% of revenue	202: Revenue (RMB'000)	2 % of revenue	Comparison
Smart transportation Smart building and complex Smart energy	467,056 822,510 548,444	25.4% 44.8% 29.8%	349,528 892,492 496,858	20.1% 51.3% 28.6%	33.6% -7.8% 10.4%
Total	1,838,010	100%	1,738,878	100%	5.7%

#### **Smart Transportation**

The revenue generated from the smart transportation business increased by 33.6% from approximately RMB349.5 million in 2022 to approximately RMB467.1 million in 2023. During the year, the number of bid-winning contracts having been signed for the projects of this segment increased. Revenue also increased significantly as the Group overcame various adverse issues such as tight delivery schedules and insufficient base for our work commencement, and spared no effort to advance the progress of project implementation. The implementation of the projects such as Changchun Urban Rail Transit Line 2 (長春城市軌道交通2號綫), Suzhou Rail Transit Line 7 (蘇州市軌道交通7號綫), Tianjin Metro Line 4 (天津地鐵4號綫), and Changsha Rail Transit Line 1 (長沙市軌道交通1號綫) has achieved some progress, making contribution to the revenue growth of the business. In addition, the Group entered into a contract for the integration of public security communication system of the first phase of Shenyang Metro Line 4 (瀋陽地鐵4號綫), which realised a cross-specialisation breakthrough in the industry. The project was successfully commenced during the period and has achieved certain progress, creating a new income sources for this segment.

#### **Smart Building and Complex**

The smart building and complex business recorded a revenue of approximately RMB822.5 million in 2023, representing a decrease of 7.8% from approximately RMB892.5 million in 2022. Having affected by the adverse external environment, revenue from this segment recorded a decrease. The Group endeavoured to maintain the business development of the segment on the back of its business strength and established reputation. In addition to the foregoing, the Group also recorded settlement income from the new contracts for a series of digital and intelligence projects and saw a significant advancement of the progress of project implementation as it committed to building a digital and intelligent boutique project. Furthermore, the key projects such as the Collective Industrial Land at Parcel X2, Xibeiwang, Haidian District (海淀區西北旺 X2地塊集體產業用地) and the Smart Campus Project for Harbin Medical University (Daqing) (哈爾濱醫科大學大慶分校智慧校園) continued to make contribution to the revenue of the segment. The Group entered into new contracts for the projects such as a smart exhibition hall of Xinxing Cathay International Group (新興際華集團智慧展廳) and the management system for pedestrian flow monitoring and early warning in Tian'anmen area (天安門地區客流監測預警管理系統), for which progress have been made during the period and revenue was recorded for the period.

#### Smart Energy

The smart energy business recorded a revenue of approximately RMB548.4 million in 2023, representing an increase of 10.4% from approximately RMB496.9 million for the corresponding period last year. The construction works and software development for the key projects, including Guoneng Jilin Jiangnan Heat Network Demonstration Application (國能吉林江南熱網示範運用), Taiyuan Absorption Heat Exchange Unit for the Centralized Heating System (太原市集中供熱工程吸收式換熱機組), Taiyuan Heating Factory and Heating Network Automation System for the Centralized Heating System (太原市集中供熱工程熱源廠及熱網自控系統), and Xinhua Power Generation Kashgar Zero-carbon Complex (新華發電喀什零碳智能園區), have progressed as scheduled, for which node-tasks under their milestone targets were completed and settlement income for the period was recorded. At the same time, the implementation of Energy Management Contract (EMC) projects such as the central heating of Xinjiang Tianfu and Qingdao Xingping Thermal Power Co., Ltd. (青島興平熱電有限公司) has progressed steadily and contributed stable revenue to the segment. The Group also coordinated various market resources to bring us competitive edges that a synergy effect would create. A number of projects secured from the new energy production enterprises under CNNC have made progress during the period, making further contribution to the revenue of the segment.

#### Cost of sales

The Group's cost of sales increased by approximately 16.3% from approximately RMB1,435.4 million in 2022 to approximately RMB1,668.7 million in 2023, which was mainly attributable to the increase in revenue and the decrease in gross profit margin.

#### **Gross profit**

Gross profit decreased by 44.2% from approximately RMB303.4 million in 2022 to approximately RMB169.3 million in 2023. Gross profit margin for the period was approximately 9.2%, representing a decrease of 8.2 percentage points as compared to that of the corresponding period last year. In response to the relatively slow recovery of the target markets and the intensified competition in the industry, the Group made a corresponding adjustment to its market strategies so as to maintain its market shares, resulting in a significant decrease in the gross profit margin.

#### Other revenue

In 2023, the Group recorded other revenue of approximately RMB27.7 million, representing a decrease of approximately 16.6% as compared to approximately RMB33.2 million of 2022, mainly attributable to the decrease in government grants and interest income for EMC projects.

#### Other net gain

The Group recorded a significant decrease in other gain from approximately RMB11.9 million for 2022 to approximately RMB0.8 million for 2023. The debt restructuring of the subsidiaries of the Group in previous year brought a substantial gain. As a result of the absence of such non-recurring event in this year and the decrease in net foreign exchange gains and losses, other gain recorded a decrease.

#### Selling and distribution costs

Selling and distribution costs of the Group for 2023 were approximately RMB63.3 million, representing a year-on-year decrease of 22.3% as compared to approximately RMB81.5 million for 2022. Selling and distribution costs accounts for 3.4% (2022: 4.7%) of the revenue. The Group continued to strengthen its management in human resources and expenditure, resulting in a decrease in labour costs and operating expenses.

#### Administrative and other operating expenses

Administrative and other operating expenses increased by 26.5% from approximately RMB133.0 million for 2022 to approximately RMB168.2 million for 2023. The increase in the investment in scientific research, and the reduction of industrial waste heat as a result of the adjustment of the national energy structure caused an under-estimated operation rate for some of the waste heat recovery projects in their early stages or the termination of projects, and the provision for impairment losses of assets resulted in a year-on-year increase in administrative and other operating expenses.

#### Impairment loss on trade and other receivables and contract assets

In 2023, the Group made provision for impairment loss on trade and other receivables and contract assets of approximately RMB57.7 million, representing a year-on-year decrease of approximately 7.2% from approximately RMB62.2 million for 2022. Due to strained capital chains of customers, the collection of payments for the projects delayed and the credit term further extended. However, with the successful collection of some of the receivables past due as the Group implemented more stringent and refined management on the receivables for the year, the impairment loss on trade and other receivables and contract assets decreased as compared to those for the same period last year.

#### **Finance costs**

Finance costs of the Group for 2023 were approximately RMB8.5 million, representing an increase as compared to RMB6.7 million for 2022. It was due to the appropriate increase in the Group's loans based on its actual capital position and business development needs.

#### Income tax

Income tax decreased from approximately RMB9.7 million in 2022 to approximately RMB0.3 million for 2023. The losses recorded for the year led to a significant decrease in the provision for income tax expense.

#### (Loss)/profit for the period

In 2023, the Group recorded the loss of approximately RMB99.9 million, as compared to the profit of approximately RMB55.7 million for 2022. Net profit margin decreased to approximately –5.4% for the year from 3.2% for the same period last year. The loss and decrease in net profit margin for the year were mainly attributable to the decrease in gross profit and increase in the amount of impairment of assets.

The basic and diluted earnings per share from continuing operations of the Group decreased to RMB-0.1291 (2022: RMB0.0705).

#### Working capital and financial resources

The following table sets forth the Group's current assets and liabilities as at the dates indicated:

	As at 31 December 2023 (RMB'000)	As at 31 December 2022 (RMB'000)
Inventories Trade and other receivables (Note 1) Trade and other payables Average inventory turnover days Average trade receivables turnover days (Note 2) Average trade payables turnover days (Note 2)	1,282,681 1,864,577 2,222,978 246 290 387	1,191,189 1,760,516 1,924,246 228 269 360

Note 1: Trade and other receivables included trade and other receivables and prepayments

Note 2: The calculation of turnover days excluded other receivables, other payables and related party amounts

The Group's inventories increased by 7.7% from approximately RMB1,191.2 million as at 31 December 2022 to approximately RMB1,282.7 million as at 31 December 2023. As some projects commenced mostly at the end of the year, the Group stocked up its inventories to ensure a smooth implementation of such projects, resulting in a year-on-year increase in inventory, and the inventory turnover days increased to approximately 246 days as compared to the corresponding period last year.

The Group's trade and other receivables increased by 5.9% from approximately RMB1,760.5 million as at 31 December 2022 to approximately RMB1,864.6 million as at 31 December 2023. The average trade receivables turnover days increased from 269 days for the corresponding period of last year to 290 days. The increase in the amount and turnover days of receivables was mainly due to the prolonged payment time by customers.

The Group's trade and other payables amounted to approximately RMB2,223.0 million as at 31 December 2023, representing an increase of 15.5% as compared to approximately RMB1,924.2 million as at 31 December 2022. The Group's average trade payables turnover days increased from approximately 360 days in 2022 to approximately 387 days in 2023. The Group has done its best to secure favourable payment terms and extended credit terms from its suppliers, which led to an increase in trade and other payables and the turnover days of the payables.

#### Liquidity and financial resources

During the period, the Group financed its operations primarily through cash flow from operations and cash balance on hand. As at 31 December 2023, the Group had cash and cash equivalents of approximately RMB363.3 million, which accounted for 12.5% of the Group's net assets (31 December 2022: cash and cash equivalents of approximately RMB354.0 million).

As at 31 December 2023, the Group's indebtedness consisted of short-term bank loans of approximately RMB275.8 million with an average interest rate of 3.75% per annum and long-term bank loans of approximately RMB10 million with an interest rate of 3.8% per annum. The Group's new long-term borrowings were used in the construction of the Chongqing Xiantao Data Valley Project (重慶仙桃數據谷項目).

As at 31 December 2023, the Group's debts were primarily bank loans denominated in RMB. Cash and cash equivalents were primarily bank deposits and cash on hand denominated in RMB, USD, HKD and SGD, and deposits that were readily convertible into known amounts of cash.

As at 31 December 2023, the net cash of the Group was approximately RMB77.5 million (31 December 2022: net cash of approximately RMB163.6 million). Gearing ratio, defined as loans and borrowings divided by total assets, was approximately 5.2% (31 December 2022: approximately 3.6%).

#### Pledge of assets

As at 31 December 2023, the Group had no pledge of assets.

#### **Contingent liabilities**

As at 31 December 2023, the Group did not have any material contingent liabilities.

#### Off-balance sheet arrangements

The Group did not have any special purpose entities that provided financing, liquidity, market risk or credit support to it or were engaged in leasing, hedging or research and development services with it. The Group did not enter into any derivative contracts that were indexed to the shareholders of the Group (the "Shareholders") and classified as Shareholders' equity, or that were not reflected in its financial statements. Moreover, the Group did not have any retained or contingent interest in such assets that were transferred to unconsolidated entities to provide credit, liquidity or market risk support service for such entities.

#### Employee, training and development

As at 31 December 2023, the Group had a total of 665 employees compared to 779 employees as at 31 December 2022. Total staff costs decreased from approximately RMB215.4 million in 2022 to approximately RMB206.6 million in 2023.

As a matter of policy, the Group remunerates its employees based on their performance, experience and prevailing industry practices, with all compensation policies and packages reviewed on a regular basis. The Company has adopted a share award scheme on 4 December 2015 for the purpose of providing incentives and rewards to eligible members of the scheme.

The Group provides regular training for its employees to keep them abreast of the Group's products, technology developments and the market conditions of its industry. The Group also offers additional training for frontline sales staff regarding each new product launch, so as to help them deliver more effective sales and promotion. In addition, the Group's senior management also attends conferences and exhibitions to broaden their knowledge of the industry.

#### Material acquisitions and disposals

For the year ended 31 December 2023, the Group had no material acquisition or disposal of subsidiaries or associates.

#### Significant investments

For the year ended 31 December 2023, the Group had no significant investment.

# **Directors and Senior Management**

#### **Executive Directors**



## Mr. Zhao Xiaobo (趙曉波)

Aged 54, is an executive director and chief executive officer of the Company, responsible for overall strategic planning and general management of the Group. He joined the Group in May 2005 and was appointed as a director on 26 May 2005 and was re-designated as an executive director on 12 April 2011. Mr. Zhao received his Bachelor's degree in Thermal Engineering from Tsinghua University in 1993 and Executive Master of Business Administration from Tsinghua University in 2005. Mr. Zhao was qualified as professor and researcher level senior engineer (教授研究員級高級工程師) in 2009.

Mr. Zhao joined Beijing Tsinghua Artificial Environmental Engineering Co. (清華人工環境工程公司), which was the predecessor of THTF (which is listed on the Shanghai Stock Exchange (stock code: 600100)) in 1993, and has worked in various departments within that company, responsible for R&D for product technology, software programming, solutions and sales, project management, as well as business strategies and planning. He had participated in many "intelligent building" projects, such as projects with the Beijing Hotel in the PRC and the Tehran Metro in Tehran, Iran. Mr. Zhao and such projects that he was involved in received various awards including the building low-carbon technology innovation award issued by Ministry of Science and Technology of the PRC (中華人民共和國科 學技術部). Mr. Zhao was also previously an assistant to the president of THTF and a general manager of "Digital City Division" of THTF.



## Mr. Wang Zhiqiang (王志強)

Aged 46, has been appointed as an executive Director since 1 February 2024.

Mr. Wang has been the general manager and the deputy secretary of the party committee of Tongfang Smart Energy Co., Ltd.\* (同方智慧能源有限責任公司) since December 2022. Mr. Wang joined Tsinghua Tongfang Co., Ltd.\* (同方 股份, a company listed on the Shanghai Stock Exchange (stock code: 600100), "THTF") in August 2004. Mr. Wang worked in Tongfang Applied Information Systems Division (同方應用信息系統本部) from August 2004 to October 2011 and in Tongfang Digital City Division Engineering Centre (同方數字城市產業本部工程中心) from October 2011 to November 2017. From November 2017 to December 2022, Mr. Wang served as the deputy general manager of Tongfang Smart Energy Saving Division (同方 智慧節能產業本部) and the general manager of Tongfang Smart Building and Park Business Division (同方智慧建築 與園區公司).

Mr. Wang obtained a bachelor degree majoring in thermal energy and power engineering (熱能動力工程) from Tsinghua University in July 2000 and a master degree majoring in power machinery and engineering (動力機械及工程) from Tsinghua University in July 2003. He also obtained the Executive Master of Business Administration (高級管理人員工商管理碩士) from Tsinghua University in July 2018.

#### **Non-Executive Directors**



#### Mr. Qin Xuzhong (秦緒忠)

Aged 51, was appointed as an executive director of the Company on 7 February 2018. He has been redesignated as a non-executive Director since 1 February 2024. Mr. Qin was appointed as the chairman of the Board of the Company on 3 April 2018.

Mr. Qin joined THTF in June 2000. He is currently the senior vice president of THTF, the chairman and the secretary of the party committee of Tongfang Smart Energy Co., Ltd.\* (同方智慧能源有限責任公司), the chairman of Tongfang Artificial Environment Co., Ltd (同方人工環境有限公司). Mr. Qin also held several positions in THTF, including the vice president of THTF, the general manager of Tongfang Smart Energy Saving Division (同方智慧節能產業本部), the chairman of Tongfang Kawasaki Advanced Energy-saving Machine Co., Ltd.\* (同方節能裝備有限公司), the chairman of Wuxi Tongfang Artificial Environment Co., Ltd.\* (無錫同方人 工環境有限公司), the assistant of president in THTF, the standing vice general manager and project center general manager of Tongfang Digital City Division (同方 數字城市產業本部).

Mr. Qin obtained the doctor degree in heating, gas supply, ventilating and air conditioning engineering from Tsinghua University in June 2000, the Executive Master in Business Administration from Tsinghua University in March 2007. He was awarded as the professor senior engineer (教授級高級工程師) in Beijing in May 2012. He is also the standing vice president of China Construction Industry Association - Green Building and Intelligent Building branch (中國建築業協會綠色建造與智能建築分 會), the vice president of the Council of Intelligent Branch of China Engineering and Consulting Association (中 國勘察設計協會智能分會理事會), the vice president of counsel of the Engineering Design Committee of Chinese Association of Automation (中國自動化學會工程設計委 員會) and a member of Technical Committee of China District Heating Association (中國城鎮供熱協會技術委員 會).



## Mr. Zeng Xuejie (曾學傑)

Aged 49, was appointed as a non-executive director of the Company on 17 June 2021. Mr. Zeng has over 17 years of experience in management. He was the head of the planning and development department and secretary to the board of directors in Beijing Jingcheng Water Services Co., Ltd. (北京京城水務有限公司) from July 2004 to December 2007. From December 2007 to October 2009, he was the vice general manager of the asset management department of the China Sciences Group (Holding) Co., Ltd., From October 2009 to June 2015, he successively served as the general manager of the investment development business department, the head of the development and planning department, the head of the operations and management department and secretary to the board of directors in China Aviation International Construction and Investment Co., Ltd (中國航空國際建設投資有限公司). From June 2015 to January 2017, he was the head of the corporate development department, the secretary to the board of directors and assistant to the general manager in the Institute of Architecture Design and Research, CAS. From January 2017 to April 2020, he was the chief investment officer and the manager of the investment department of Tongfang Energy Saving Engineering Technology Co., Ltd., a wholly-owned subsidiary of the Company. Since April 2020, Mr. Zeng has been the general manager of the investment development department of the Smart Energy Saving Division of THTF.

Mr. Zeng obtained a bachelor's degree in mechatronics from Hunan University (湖南大學) in July 1996 and a master's degree in managerial sciences and engineering from the Beijing University of Technology (北京工業大學) in July 2004. He was qualified as a senior economist and a consulting engineer (investment) in the PRC.

#### **Non-Executive Director**



## Ms. Zhang Yanhua (張艷華)

Aged 46, has been appointed as a non-executive Director since 1 February 2024.

Ms. Zhang has been the vice general manager and the president of the labour union of Tongfang Smart Energy Co., Ltd.\* (同方智慧能源有限責任公司). Ms. Zhang joined THTF in June 2000 and successively worked as a business assistance and a manager in industry control department of Tsinghua Tongfang Control Engineering Division (清華同方控制工程公司) from June 2000 to May 2006. She then worked in Tongfang Applied Information Systems Division (同方應用信息系統本部) from May 2006 to January 2012 and in Tongfang Digital City Division Engineering Centre (同方數字城市產業本部工程中心) from January 2012 to November 2017. Ms. Zhang then served as the vice general manager and president of labour union of Tongfang Smart Energy Saving Division (同方智慧節能產業本部) from November 2017 to December 2022.

Ms. Zhang obtained a bachelor degree majoring in financial management from Peking University in January 2009 and the Executive Master of Business Administration (高級管理人員工商管理碩士) from Dongbei University of Finance & Economics (東北財經大學) in January 2015.

## **Independent Non-Executive Directors**



## Dr. FAN Ren Da, Anthony (范仁達)

Aged 63, was appointed as an independent non-executive director of the Company on 8 September 2011. Dr. Fan is the chairman and managing director of AsiaLink Capital Limited and also an independent non-executive director of Neo-Neon Holdings Limited (stock code: 1868), Shanghai Industrial Urban Development Group Limited (stock code: 563), China Dili Group (stock code: 1387), CITIC Resources Holdings Limited (stock code: 1205), Haitong Securities Co., Ltd (stock code: 6837) and Semiconductor Manufacturing International Corporation (stock code: 981). Dr. Fan has been re-designated from an independent nonexecutive director to an executive director and resigned as the chairman of the remuneration committee and a member of each of the audit committee and the nomination committee of Tenfu (Cayman) Holdings Company Limited (stock code: 6868), a company listed on the Stock Exchange, with effect from 18 May 2021. He is also the Founding President of The Hong Kong Independent Non-Executive Director Association. Dr. Fan also serves as a non-executive director of Hilong Holding Limited (stock code: 1623). All of the said companies are listed on the Main Board of the Stock Exchange. Dr. Fan holds a master's degree in business administration from the United States of America and a PhD degree in Economics.



## Mr. Chia Yew Boon (謝有文)

Aged 65, was appointed as an independent non-executive director of the Company on 8 September 2011. He received his Diploma of Chemical Engineering from École européenne de chimie, polymères et matériaux (ECPM) (formerly known as École Nationale Supérieure de Chimie de Strasbourg, France) in July 1983. Trilingual in English, French and Chinese, Mr. Chia has high level experience in sovereign wealth fund management, blockchain ecosystem investments, private equity, venture capital, investment banking, education, and government.

Before entering the financial sector, Mr. Chia worked for the Economic Development Board of the Singapore government in various capacities from 1985 to 1990. He then spent eight years in equity research and corporate finance with regional investment banks from 1990 to 1998. From 1999 to 2005, Mr. Chia served as the senior vice president at GIC Special Investments Pte Ltd, a subsidiary of the Government of Singapore Investment Corporation. From 2005 to 2007, he was the chief executive officer of EasyCall International Ltd, a company involved in tertiary education in China and Australia, which was previously listed on the Australian Securities Exchange (stock code: EZY) and Singapore Stock Exchange, and a director of Strategic Planning at Boustead Singapore Limited, an engineering and information technology services company whose shares are listed and traded on the Singapore Stock Exchange (stock code: SGX: F9D). Since April 2007, he has been an independent private equity and venture capital consultant.

Mr. Chia is the founder of Catalyst Advisors International, a company providing consulting services for private equity and venture capital projects. Mr. Chia serves as an advisor to Helicap, a fintech company developing sophisticated credit analytics tools for managing a highly successful private credit fund, building an online investment distribution platform, and plays a similar role in Helicap Labs (Helix), Helicap's spin-off that's building a platform to bridge defi liquidity and tokenised real world assets. In the blockchain space, he is also an advisor to Rosemoor Capital, a blockchain ecosystem venture capital investment manager with partners in New York and London.

Mr. Chia is also an independent non-executive director of EC World Asset Management Pte Ltd, which manages EC World Real Estate Investment Trust; EC World REIT is listed on the Singapore Stock Exchange (stock code: SGX: BWCU) and has a diversified portfolio of income-producing real estate used primarily for e-commerce, supply chain management and logistics purposes, with an initial geographic focus on China.



Ms. Lu Yao (陸瑤)

Aged 45, has been appointed as an independent non-executive Director since 29 May 2023.

Ms. Lu has extensive teaching and research experience in the field of economics and management. She has been working at the Department of Finance of School of Economics and Management, Tsinghua University (清華 大學經濟管理學院) since December 2009 and has held various key positions, including: (i) assistant professor from December 2009 to December 2012; (ii) associate professor from December 2012 to December 2016; (iii) tenure-track associate professor from December 2016 to July 2020; (iv) vice chair of the Department of Finance since October 2020; (v) tenure-track professor since July 2020; and (vi) director of Financial Research Center since February 2024. Ms. Lu is also a member of China Society for Finance and Banking (中國金融學會), a member of China Finance and Accounting Academic Annual Conference (中國財務與會計 學術年會), a member of Financial Quantitative Analysis and Computer Professional Committee of China Interdisciplinary Science Research Association (中國交叉科學研究會金 融量化分析與電腦專業委員會), a researcher for several institutes and research centers of Tsinghua University and University of Michigan - Ann Arbor, and a member of editorial board of several academic journals, including Economic Management Journal, Corporate Governance: An International Review and Pacific-Basin Finance Journal.

Ms. Lu has published 53 papers in top authoritative academic journals, such as Journal of Finance, Management Science, Journal of Financial Economics, Journal of Financial and Quantitative Analysis, Review of Economics and Statistics and Review of Finance and Journal of Corporate Finance. Besides, Ms. Lu has presided over 18 research projects, including key projects funded by Tsinghua University, the Ministry of Education, National Natural Science Foundation of China (國家自然科 學基金委員會), People's Bank of China, Ministry of Industry and Information Technology of the People's Republic of China (中華人民共和國工業和信息化部) and State-owned Assets Supervision and Administration Commission of the State Council (國務院國有資產監督管理委員會). Ms. Lu independently published a monograph titled "Company Mergers and Reorganizations".

Ms. Lu obtained a bachelor's degree in economics from Central University of Finance and Economics (中央財經大學) in 2000, a master's degree in statistics from Stern School of Business, New York University in 2003 and a doctor's degree in business economics from Ross School of Business, University of Michigan – Ann Arbor in 2009.

## **Senior Management**



Mr. Zhao Xiaobo (趙曉波)

Please refer to the details set out above under the paragraph headed "Executive Directors".



Mr. Qin Xuzhong (秦緒忠)

Please refer to the details set out above under the paragraph headed "Non-Executive Directors".



Mr. Wang Zhiqiang (王志強)

Please refer to the details set out above under the paragraph headed "Executive Directors".



## Mr. Leung Lok Wai (梁樂偉)

Aged 48, is the chief financial officer of the Group and a joint company secretary of the Company. He joined the Group in June 2010. Mr. Leung received his Bachelor's degree in accountancy from the Hong Kong Polytechnic University in December 1999. He is a member of Hong Kong Institute of Certified Public Accountants and a member of the Institute of Internal Auditors. He has over 20 years of experience in accounting, audit, due diligence and financial management, including transaction services in PricewaterhouseCoopers, group internal audit in Swire Group and audit assurance services in KPMG. Mr. Leung was also the company secretary of Neo-Neon Holdings Limited (stock code: 1868), which is listed on the main board of the Stock Exchange.

#### **JOINT COMPANY SECRETARIES**

Mr. Leung Lok Wai (梁樂偉), please refer to the details set out above under the paragraph headed "Senior Management".

Ms. Cheok Hui Yee (石慧儀), aged 38, was appointed a joint company secretary of the Company on 23 January 2020 to satisfy the requirement under the Companies Act 1967 of Singapore that the company secretary of a company incorporated in Singapore shall be residing locally in Singapore. Ms. Cheok is an associate member and a practicing chartered secretary of the Chartered Secretaries Institute of Singapore. Ms. Cheok has over 10 years of experience in corporate secretarial practice in Singapore. She is currently a senior manager of Tricor Evatthouse Corporate Services, a division of Tricor Singapore Pte. Ltd..

# **Report of the Directors**

The directors of the Company (the "Directors") have pleasure in presenting their report together with the audited financial statements for the year ended 31 December 2023.

#### PRINCIPAL ACTIVITIES

The Group is principally engaged in integrated urban energy saving services. Its business covers three major segments including smart transportation, smart building and complex and smart energy, providing the customers with smart energy management products, solutions and integrated services throughout their full life cycles.

#### **BUSINESS REVIEW**

The business review of the Group as at 31 December 2023 is set out under the section headed "Management Discussion and Analysis" of this annual report on pages 9 to 15.

#### **ANALYSIS OF FINANCIAL KEY PERFORMANCE INDICATORS**

For details of the key financial performance indicators to the performance of the Group's business, please refer to "Five Year Financial Summary" on page 8 of this annual report.

#### **SUBSIDIARIES**

Details of the principal subsidiaries of the Group as at 31 December 2023 are set out in note 14 to the financial statements.

#### FINANCIAL STATEMENTS

The loss of the Group for the year ended 31 December 2023 and the state of the Company's and the Group's affairs as at that date are set out in the financial statements on pages 88 to 148 of this annual report.

#### **DIVIDENDS**

During 2023, the Company has not declared any dividend in respect of the financial year ended 31 December 2022. The Board does not recommend any final dividend for the year ended 31 December 2023.

#### **RESERVES**

Details of movements in reserves of the Company and the Group are set out in note 24 to the financial statements and in the consolidated statement of changes in equity, respectively.

#### DISTRIBUTABLE RESERVES OF THE COMPANY

As at 31 December 2023, the aggregate amount of reserves available for distribution to equity shareholders of the Company was RMB371,561,000 (2022: RMB384,094,000). Details of the reserves of the Company as at 31 December 2023 are set out in note 24 to the financial statements.

#### **CHARITABLE DONATIONS**

No charitable donations were made by the Group during the year ended 31 December 2023 (2022: RMB41,795).

#### PROPERTY, PLANT AND EQUIPMENT

Movements in property, plant and equipment of the Group for the year ended 31 December 2023 are set out in note 11 to the financial statements.

#### SHARE CAPITAL

Details of the movements in share capital of the Company during the year ended 31 December 2023 are set out in note 24 to the financial statements.

#### **DIRECTORS**

The Directors during the year ended 31 December 2023 and as at the date of this report were:

#### **Executive Directors**

Mr. Zhao Xiaobo (趙曉波)

Mr. Wang Zhiqiang (王志強) (appointed on 1 February 2024)

Mr. Qin Xuzhong (秦緒忠) (Chairman) (re-designated as a non-executive Director on 1 February 2024)

#### **Non-executive Directors**

Mr. Qin Xuzhong (Chairman) (re-designated as a non-executive Director on 1 February 2024)

Ms. Zhang Yanhua (張艷華) (appointed on 1 February 2024)

Mr. Liang Wuquan (梁武全) (resigned on 1 February 2024)

Mr. Zeng Xuejie (曾學傑)

Mr. Zhang Jian (張健) (resigned on 1 February 2024)

#### **Independent Non-executive Directors**

Ms. Chen Hua (陳華) (resigned on 29 May 2023)

Ms. Lu Yao (陸瑤) (appointed on 29 May 2023)

Mr. Chia Yew Boon (謝有文)

Mr. Fan Ren Da Anthony (范仁達)

The Company has received annual confirmations of independence from each of the existing independent non-executive Directors in accordance with Rule 3.13 of the Rules Governing the Listing of Securities on the Stock Exchange (the "Listing Rules"). The Company considers that all the independent non-executive Directors are independent in accordance with the Listing Rules.

Mr. Zhao Xiaobo, Mr. Chia Yew Boon and Mr. Fan Ren Da Anthony entered into service contracts with the Company for an initial term of one year, commencing from 27 October 2011. Mr. Qin Xuzhong has entered into a service contract with the Company for an initial term of one year commencing from 7 February 2018. Mr. Zeng Xuejie entered into a service contract with the Company for an initial term of one year commencing from 17 June 2021. Ms. Lu Yao entered into a service contract with the Company for an initial terms of one year commencing from 29 May 2023. Mr. Wang Zhiqiang, Mr. Qin Xuzhong (re-designated as a non-executive Director) and Ms. Zhang Yanhua entered into service contracts with the Company for an initial terms of one year commencing from 1 February 2024. Each of the service contracts are automatically renewed upon expiration and until terminated by either party upon a three-month prior written notice.

In accordance with article 104 of the Company's Constitution (the "Constitution"), Mr. Zhao Xiaobo and Mr. Fan Ren Da Anthony will retire from the Board by rotation at the forthcoming annual general meeting and, being eligible, offer themselves for re-election.

No Director proposed for re-election at the forthcoming annual general meeting has an unexpired service contract which is not determinable by the Company or any of its subsidiaries within one year without payment of compensation, other than statutory compensation.

#### **DIRECTORS' AND SENIOR MANAGEMENT'S BIOGRAPHIES**

Biographical details of the Directors and senior management are set out on pages 16 to 22 of this annual report.

#### **DIRECTORS' INTERESTS IN CONTRACTS**

Save as disclosed below, there was no contract of significance to which the Company, its holding company, or any of its subsidiaries was a party, and in which a Director of the Company had a material interest, whether directly or indirectly, subsisted during or at the end of the year ended 31 December 2023.

# DIRECTORS' AND CHIEF EXECUTIVE'S INTERESTS AND SHORT POSITIONS IN SHARES, UNDERLYING SHARES AND DEBENTURES

As at 31 December 2023, the Directors and the chief executive of the Company and their respective associates had the following interests or short positions in the Shares, underlying shares of the Company (the "Shares") and debentures of the Company and its associated corporations (within the meaning of Part XV of the Securities and Futures Ordinance (Chapter 571 of Laws of Hong Kong) (the "SFO")) which have been notified to the Company and the Stock Exchange pursuant to Divisions 7 and 8 of Part XV of the SFO, including interests and short positions which the Directors and the chief executive of the Company are taken and deemed to have under such provisions of the SFO, or which are required to be and are recorded in the register required to be kept under Section 352 of the SFO or as otherwise notified to the Company and the Stock Exchange pursuant to the Model Code for Securities Transactions of Directors of Listed Issuers (the "Model Code"):

#### Long Positions in the Company

Name of Director and chief executive	Capacity/ Nature of interest	Number of Shares interested	Approximate percentage of interest in the issued share capital of the Company
Mr. Zhao Xiaobo	Beneficial owner	8,728,000	1.12%

Save as disclosed above, as at 31 December 2023, none of the Directors or the chief executive of the Company had or was deemed to have any interests or short position in the Shares, underlying Shares or debentures of the Company and its associated corporations (within the meaning of Part XV of the SFO), which had been recorded in the register maintained by the Company pursuant to section 352 of the SFO or which had been notified to the Company and the Stock Exchange pursuant to the Model Code.

At no time was the Company, its holding company, or any of its subsidiaries a party to any arrangements to enable the Directors and the chief executive of the Company (including their spouse and children under 18 years of age) to hold any interest or short positions in the Shares, underlying Shares or debentures of the Company or its associated corporations (within the meaning of Part XV of the SFO).

#### ARRANGEMENT FOR DIRECTORS TO PURCHASE SHARES OR DEBENTURES

At no time during the year were rights to acquire benefits by means of the acquisition of shares in or debentures of the Company granted to any Director of the Company or their respective spouses or minor children, or were such rights exercised by them, or was the Company, its holding company or any of its subsidiaries a party to any arrangements to enable the Directors of the Company to acquire benefits by means of the acquisition of shares in, or debt securities (including debentures) of the Company or any other body corporate.

# SUBSTANTIAL SHAREHOLDERS' INTERESTS AND SHORT POSITIONS IN SHARES AND UNDERLYING SHARES

So far as is known to any Director or chief executive of the Company, as at 31 December 2023, the persons or corporations (other than Director or chief executive of the Company) who had interest or short positions in the Shares and underlying Shares of the Company which were required to be disclosed to the Company under the provisions of Division 2 and 3 of Part XV of the SFO, or which were recorded in the register required to be kept under section 336 of the SFO were as follows:

Name of Shareholders	Capacity/Nature of interest	Number of Shares interested	Approximate percentage of interest in the issued share capital of the Company
Tsinghua Tongfang Co., Ltd (同方股份有限公司)	Beneficial owner Interest in a controlled corporation <sup>(1)</sup>	92,000,000 194,330,142	11.76% 24.84%
Resuccess Investments Limited	Beneficial owner	194,330,142	24.84%

Note: Tsinghua Tongfang Co., Ltd (同方股份有限公司) ("THTF") is the sole shareholder of Resuccess Investments Limited and hence is deemed to be interested in all the Shares held by Resuccess Investments Limited.

Save as disclosed above, as at 31 December 2023, the Directors and the chief executive of the Company are not aware of any other person or corporation having an interest or short position in the Shares and underlying Shares of the Company which would require to be disclosed to the Company under the provisions of Division 2 and 3 of Part XV of the SFO, or which were recorded in the register required to be kept by the Company pursuant to Section 336 of the SFO.

#### SHARE AWARD SCHEME

The Company adopted a share award scheme (the "Share Award Scheme") on 4 December 2015. A summary of the principal terms of the Share Award Scheme is set out as follows:

#### (i) Purpose of the Share Award Scheme

The purpose of the Share Award Scheme is to recognize the contributions by certain Selected Grantees and to incentivize them to remain with the Group and to motivate them to strive for the future development of the Group, and to attract suitable individuals with experience and ability for further development and expansion of the Group.

#### (ii) Participants

Under the rules of the Share Award Scheme, the individuals eligible to be granted award(s) thereunder include the following persons: (a) any Executive, any full-time or part-time employee, or a person for the time being seconded to work full-time or part-time for any member of the Group or of an Eligible Entity; and (b) a director or a proposed director (including an independent non-executive director) of any member of the Group or of an Eligible Entity.

# (iii) The total number of shares available for issue under the Share Award Scheme and the percentage of the issued shares that it represents as at the date of the annual report

The maximum number of Shares in respect of which awards may be granted pursuant to the Share Award Scheme is 77,772,218, being 10% of the issued share capital of the Company as at the Adoption Date.

The total number of Shares available for issue under the Share Award Scheme is 77,772,218, being 9.94% of the issued shares as at the date of the annual report.

#### (iv) Maximum entitlement of each participant

The maximum number of Shares which may be subject to an award or awards to a Selected Grantee at any one time shall not in aggregate exceed 1% of the issued share capital of the Company as at the Adoption Date.

#### (v) Vesting period of Awards

Awarded Shares held by the Trustee upon the Trust and which are referable to a Selected Grantee shall vest to that Selected Grantee in accordance with a vesting schedule determined at the discretion of the Board, provided that the Selected Grantee remains at all times after the Reference Date and on each relevant Vesting Date(s) an Eligible Person. The Board may also, in its absolute discretion, determine the performance, operating and financial targets and other criteria, if any, to be satisfied by the Selected Grantee before the Awarded Shares can vest. For these purposes the Trustee should be informed by the Company for such revision on the Vesting Date and may treat the vesting schedule (which shall show the Awarded Shares prospectively vesting and actually vesting) as conclusive of the matters shown in that schedule and that, in the case of vested entitlements, the Selected Grantee in question remains a Grantee on the applicable Vesting Date (or any earlier deemed date under the terms of the Share Award Scheme).

#### (vi) Payment on acceptance of Award

None.

#### (vii) Basis of determining the purchase price

None.

#### (viii) The remaining life of the Share Award Scheme

Subject to any early termination as may be determined by the Board pursuant to the terms of the Share Award Scheme, the Share Award Scheme shall be valid and effective for a term of ten (10) years commencing on the Adoption Date. The remaining life of the Share Award Scheme shall be approximately one and a half years.

As at 31 December 2023, to the knowledge of the Company, there was no outstanding Awarded Shares under the Share Award Scheme which have not been vested to the Selected Grantees. The Company did not grant any share awards under the Share Award Scheme since the Adoption Date. The number of awarded shares available for grant under the Share Award Scheme at the beginning and the end of the financial year is 77,772,218 and 77,772,218, respectively.

#### PURCHASE, SALE OR REDEMPTION OF THE COMPANY'S LISTED SECURITIES

During the year ended 31 December 2023, neither the Company nor any of its subsidiaries has repurchased, sold or redeemed any of the Company's listed securities.

#### **CONNECTED TRANSACTION**

During the year, there was no connected transaction required to be reported.

#### **CONTINUING CONNECTED TRANSACTIONS**

#### **Connected persons**

- (a) Tsinghua Tongfang Co., Ltd. ("THTF"): THTF is a controlling shareholder of the Company (the "Controlling Shareholder") and is therefore a connected person of the Company under Rule 14A.11(1) of the Listing Rules.
- (b) China National Nuclear Corporation ("CNNC"): CNNC is a controlling shareholder of China Baoyuan Investment Co., Ltd. ("China Baoyuan") and China Baoyuan is a controlling shareholder of THTF. As the result, CNNC is an associate of a connected person of the Company under Rule 14A.13(1) of the Listing Rules.

#### The continuing connected transactions

1. Sales of products to THTF from Technovator Beijing and such other parties procured by Technovator Beijing and agreed by THTF

On 27 December 2022, Tongfang Technovator International (Beijing) Co., Ltd. ("Technovator Beijing") and THTF entered into a sales agreement (the "2022 Sales Agreement") to commence a new term for the transactions contemplated under the sales agreement dated 24 October 2019, pursuant to which Technovator Beijing agreed to sell or procure such other parties agreed by THTF, including members of the Group, to sell intelligent energy saving related products, equipment and services, which include control security systems, fire alarm systems and energy saving equipment to THTF, its subsidiaries and their respective associates and affiliates from time to time (which includes CNNC and its subsidiaries) (the "Tongfang Group") for a term of three years from 1 January 2023 to 31 December 2025 and annual caps for the years ending 31 December 2023, 2024 and 2025, being RMB420.0 million, RMB460.0 million and RMB510.0 million, respectively. The price at which the Group sells such products to the Tongfang Group will be determined based on normal commercial terms after arm's length negotiation. The Group entered into the 2022 Sales Agreement to accommodate the business needs of the Group's non-core businesses. Further details of the 2022 Sales Agreement are set out in the announcement of the Company dated 27 December 2022 and the circular of the Company dated 31 January 2023.

For the year ended 31 December 2023, the Group sold products to Tongfang Group in the amount of approximately RMB217.4 million, which was within the approved cap of RMB420.0 million.

# 2. Purchase of raw materials from THTF and such other parties procured by THTF and agreed by Technovator Beijing to Technovator Beijing

On 27 December 2022, Technovator Beijing and THTF entered into a purchase agreement (the "2022 Purchase Agreement") to commence a new term for the transactions contemplated under the purchase agreement dated 24 October 2019, pursuant to which THTF agreed to sell or procure such other parties agreed by Technovator Beijing, including members of the Tongfang Group, to sell wiring, lighting and other products, equipment and systems and services relating to the Group's business of energy management, energy saving and environmental protection to the Group for a term of three years from 1 January 2023 to 31 December 2025 and annual caps for the years ending 31 December 2023, 2024 and 2025, being RMB220.0 million, RMB250.0 million and RMB270.0 million, respectively. The price of such goods and services supplied by the Tongfang Group to the Group will be determined based on normal and commercial terms after arm's length negotiation, with reference to the prevailing market price of similar goods and services at the time of a particular transaction, and in any event no less favorable to the Group than those offered by independent third party suppliers to the Group. The Group entered into the 2022 Purchase Agreement to accommodate the business needs of the Group's non-core businesses. Further details of the 2022 Purchase Agreement are set out in the announcement of the Company dated 27 December 2022 and the circular of the Company dated 31 January 2023.

For the year ended 31 December 2023, the Group purchased such raw materials from Tongfang Group in the amount of approximately RMB120.5 million, which was within the approved cap of RMB220.0 million.

#### 3. Provide to or receive from the Tongfang Group miscellaneous products and services

On 27 December 2022, Technovator Beijing and THTF entered into a master agreement (the "2022 Master Agreement") to commence a new term for the transactions contemplated under the master agreement dated 24 October 2019, pursuant to which the Group may provide to or receive from the Tongfang Group miscellaneous products and services for a period of three years from 1 January 2023 to 31 December 2025 as may be required to satisfy the operational needs of the Group/Tongfang Group from time to time in the ordinary course of business of the Group with annual caps for the category of "provision of miscellaneous products and services by the Group to the Tongfang Group" for the years ending 31 December 2023, 2024 and 2025, being RMB20.0 million, respectively, and annual caps for the category of "receipt of miscellaneous products and services by the Group from the Tongfang Group" for the years ending 31 December 2023, 2024 and 2025, being RMB43.0 million, RMB48.0 million and RMB53.0 million, respectively. The Group entered into the 2022 Master Agreement to accommodate the business needs of the Group's non-core businesses. Further details of the 2022 Master Agreement are set out in the announcement of the Company dated 27 December 2022 and the circular of the Company dated 31 January 2023.

Pursuant to the 2022 Master Agreement, the miscellaneous products and services provided by the Group to Tongfang Group mainly include (i) rental services (including leasing of land and premises); (ii) research and development services and products (including technology licensing); (iii) the use of trademark license; and (iv) sharing of general administration and management support services but exclude any transactions contemplated under the 2022 Sales Agreement.

The miscellaneous products and services provided by Tongfang Group to the Group mainly include (i) rental services (including leasing of land, premises, machinery and equipment); (ii) research and development services and products (including technology licensing); (iii) the use of trademark license; and (iv) sharing of general administration and management support services, other than the Existing Trademark License Agreements and any transactions contemplated under the 2022 Purchase Agreement.

The prices at which the Group or the Tongfang Group provides such services will be based on the pricing mechanism as disclosed in the announcement of the Company dated 27 December 2022 and the circular of the Company dated 31 January 2023.

For the year ended 31 December 2023, the miscellaneous products and services provided by the Group to Tongfang Group amounted to approximately RMB Nil, which was within the approved cap of RMB20.0 million.

For the year ended 31 December 2023, the miscellaneous products and services provided by the Tongfang Group to the Group amounted to approximately RMB16.3 million, which was within the approved cap of RMB43.0 million.

# 4. The business arrangements with THTF with respect to the intelligent rail transit, building and urban heating network businesses

On 27 December 2022, Technovator Beijing, Tongfang Energy Saving Engineering Technology Co., Ltd. ("Tongfang Energy Saving") and THTF entered into an business arrangements agreement (the "2022 Business Arrangements Agreement") to commence a new term for the transactions contemplated under the business arrangements agreement dated 24 October 2019, pursuant to which the parties agreed on the arrangements relating to the Intelligent Rail Transit, Building and Urban Heating Network Businesses for a term of three years from 1 January 2023 to 31 December 2025, including (i) for the projects (including new contracts or projects) which THTF continues to use its name for entering into such contracts and/or projects of the Intelligent Businesses that the legal rights and obligations of which cannot be directly transferred to the Group (the "Nominee Projects"), THTF will assign, sub-contract, delegate or in any other way the parties may mutually agree so that the Group will assume these contracts. The Group will be responsible for performing the work required by the Nominee Projects and entitled to the income from the Nominee Projects. To the extent that the legal rights of THTF under the contracts in respect of any Nominee Projects have not been assigned to the Group, or for any other reasons THTF receives any payment from the customers of any Nominee Projects for any income generated, THTF is required to pay such amount to the Group no later than the balance sheet date of the month in which such amount is received without any additional compensation. THTF undertakes to assist the Group to take up the Nominee Projects without any additional compensation, including but not limited to providing any necessary information to the Group and handling the relevant project completion and settlement procedures as necessary; (ii) If debtors of the Nominee Projects settle debts by paying THTF, THTF is required to pay such amount to the Group no later than the balance sheet date of the month in which such amount is received without any additional compensation; (iii) THTF will act as the party to supply contracts to procure materials or services from third party suppliers for the Nominee Projects and will procure the necessary materials and services from the relevant third party suppliers for the Group upon instruction by the Group, and the Group is required to reimburse THTF for the amount paid by THTF; (iv) THTF agrees that the debts which are part of the liabilities of the Nominee Projects that have not been assumed by the Group as the consent from the creditors has not been obtained, THTF will continue to satisfy such debts. In the event that THTF is required to settle such debt with the relevant third party creditors, the Group is required to reimburse THTF for such amount no later than the balance sheet date of the month in which such amount is paid by THTF; and (v) THTF will continue to support the Group on the continual development and expansion of the Intelligent Businesses. THTF agrees to provide support and cooperation for the Group for the Intelligent Businesses upon reasonable request from the Group including cooperating with the Group to develop new projects and business opportunities in respect of these businesses, being a party to the relevant agreements to facilitate the Group's conducting of these businesses if necessary, and providing the required information and assistance to complete the relevant projects, in manners similar to the support to be provided by THTF as set out in paragraphs (i) to (iv) above. Such new sales, procurement or project contracts if to be signed by THTF, all of the terms shall be negotiated by the Group. By virtue of the arrangements as set out above, to the extent that any Nominee Projects are not capable to be assigned to the Group, THTF will continue to act as the party to such agreements, and will transfer any payments it receives from the relevant customers of these businesses to the Group without any additional charges. As for new project or contracts that it is necessary or desirable for THTF to be a contracting party, THTF may cooperate with the Group in the performance of such contracts for the relevant customers, and transfer any payments it receives from the relevant customers of the Intelligent Businesses to the Group without any additional charges.

The prices for new sales contracts to which THTF will act as the party will be negotiated with third party customers based on the price range as indicated by the prices charged by THTF (including those Nominee Projects signed in name of THTF) in at least two projects within the past 12 months with scope of services undertaken and/or for past sale of products by the relevant Intelligent Business which most closely resembles the requirements of the new sales contract concerned. The prices for the purchase of material and/or services to be procured under supply contracts subject to the 2022 Business Arrangements will be negotiated with third party suppliers based on the prices paid by THTF (including those Nominee Projects signed in name of THTF) in at least two purchases within the past 12 months for similar material and/or services.

The annual caps for the transactions contemplated under the 2022 Business Arrangements Agreement is RMB1,200.0 million, RMB1,260.0 million and RMB1,160.0 million for the payments to be transferred by THTF to the Group, and RMB980.0 million, RMB1,030.0 million and RMB950.0 million for payments to be transferred by the Group to THTF for the years ending 31 December 2023, 2024 and 2025, respectively. Further details of the 2022 Business Arrangements Agreement are set out in the announcement of the Company dated 27 December 2022 and the circular of the Company dated 31 January 2023.

For the year ended 31 December 2023, the payments transferred by THTF to the Group pursuant to the 2022 Business Arrangements amounted to approximately RMB681.4 million, which was within the approved annual cap of RMB1,200.0 million.

For the year ended 31 December 2023, the payments transferred by the Group to THTF pursuant to the 2022 Business Arrangements amounted to approximately RMB371.2 million, which was within the approved annual cap of RMB980.0 million.

The independent non-executive directors of the Company have reviewed these continuing connected transactions and confirmed that such transactions were:

- (i) entered into in the ordinary and usual course of business of the Group;
- (ii) conducted either on normal commercial terms or, if there are not sufficient comparable transactions to judge whether they are on normal commercial terms, on terms no less favourable to the Group than terms available to or from Independent Third Parties; and
- (iii) in accordance with the relevant agreement governing them on terms that are fair and reasonable and in the interests of the Shareholders as a whole.

The Company's auditor, KPMG, was engaged to report on the Group's continuing connected transactions in accordance with Hong Kong Standard on Assurance Engagements 3000 (Revised) "Assurance Engagements Other Than Audits or Reviews of Historical Financial Information" and with reference to Practice Note 740 "Auditor's Letter on Continuing Connected Transactions under the Hong Kong Listing Rules" issued by the Hong Kong Institute of Certified Public Accountants. The auditor, KPMG, has issued his unqualified letter containing his findings and conclusions in respect of the continuing connected transactions disclosed by the Group in this annual report in accordance with Rule 14A.56 of the Listing Rules.

Details of the significant related party transactions undertaken in the normal course of business are provided under note 27 to the financial statements. None of these related party transactions constitute connected transaction or continuing connected transactions as defined under the Listing Rules that is required to be disclosed, except for those described in the sections headed "Connected Transaction" and "Continuing Connected Transactions" in this report, in respect of which the disclosure requirements in accordance with Chapter 14A of the Listing Rules have been complied with.

#### CONTRACTS WITH CONTROLLING SHAREHOLDERS

Other than the continuing connected transactions set out above, no contract of significance has been entered into between the Company or any of its subsidiaries and the Controlling Shareholders during the year ended 31 December 2023.

#### **NON-COMPETE UNDERTAKINGS**

Each of the Controlling Shareholders has confirmed to the Company of his/her compliance with the non-compete undertakings provided to the Company under the Non-competition Agreement (as defined in the prospectus of the Company dated 17 October 2011). The independent non-executive Directors of the Company have reviewed the status of compliance and confirmed that all the undertakings under the Non-competition Agreement have been complied with by the Controlling Shareholders.

#### **DIRECTORS' INTEREST IN COMPETING BUSINESS**

None of the Directors is or was interested in any business apart from the Group's business that competes or competed or is or was likely to compete, either directly or indirectly, with the Group's business at any time during the year ended 31 December 2023 and up to and including the date of this annual report.

#### MANAGEMENT CONTRACTS

No contracts concerning the management and administration of the whole or any substantial part of the business of the Company were entered into or existed during the year.

#### **PRE-EMPTIVE RIGHTS**

There are no provisions for pre-emptive rights under the Company's Constitution or the laws of Singapore where the Company is incorporated applicable to the Company.

#### **EMOLUMENT POLICY**

The Group's emolument policies are based on the merit, qualifications and competence of individual employees and are reviewed by the remuneration committee periodically.

The emoluments of the Directors are recommended by the remuneration committee of the Company and are decided by the Board, having regard to the Group's operating results, individual performance and comparable market statistics.

None of the Directors waived any emoluments during the year.

#### **PENSION SCHEME**

The employees of the Group's subsidiaries which operate in China are required to participate in defined contribution central pension schemes operated by the local municipal government. The subsidiaries of the Group are required to contribute certain percentages of its payroll costs to the central pension schemes. The contributions are charged to the consolidated income statements as they become payable in accordance with the rules of the central pension scheme. No forfeited contribution is available to reduce the contribution payable in future years.

For the Group's subsidiaries in countries other than the PRC, the Group pays contributions to publicly or privately administered pension insurance plans on a mandatory, contractual or voluntary basis. The Group has no further payment obligations once the contributions have been paid. The contributions are recognised as employee benefit expenses when they are due. Prepaid contributions are recognised as an asset to the extent that a cash refund or a reduction in the future payments is available.

The Group has no other material obligation for the payment of pension benefits beyond the annual contributions described above.

#### PERMITTED INDEMNITY PROVISION

Since 1 January 2023 up to and including 31 December 2023, the Company had taken out appropriate corporate liability insurance for its Directors. As of the date of this report, such corporate liability insurance remained effective.

#### **MAJOR CUSTOMERS AND SUPPLIERS**

Aggregate sales attributable to the Group's largest and five largest customers for the year ended 31 December 2023 were 5.8% (2022: 13.6%) and 20.2% (2022: 27.9%) of the Group's total sales respectively.

Aggregate purchases attributable to the Group's largest and five largest suppliers for the year ended 31 December 2023 were 2.2% (2022: 4.1%) and 9.9% (2022: 11.6%) of the Group's total purchases respectively.

At no time during the year ended 31 December 2023, did a Director, his/her close associate(s) or a Shareholder, which to the knowledge of the Director owns more than 5% of the Company's share capital, have an interest in any of the Group's five largest customers and suppliers.

#### **AUDITORS**

KPMG was the external auditor of the Company in Hong Kong and KPMG LLP was the registered auditor of the Company in Singapore during the year ended 31 December 2023, whose term will end at the conclusion of the forthcoming annual general meeting of the Company. During the three preceding financial years, there was no change in the external auditor in Hong Kong and the auditor in Singapore of the Company.

#### SUFFICIENCY OF PUBLIC FLOAT

Based on information that is publicly available to the Company and within the knowledge of the Directors as at the date of this annual report, the Company has maintained the prescribed public float of not less than 25% of the Company's issued Shares as required under the Listing Rules for the year ended 31 December 2023.

#### **BANK LOANS**

Details of bank loans of the Group as at 31 December 2023 are set out in note 20 to the financial statements.

#### PRINCIPAL RISKS AND UNCERTAINTIES

A number of factors may affect the results and business operations of the Group, some of which are inherent to energy saving industry and some are from external sources. For further details, please refer to the section headed "Management Discussion and Analysis".

#### RELATIONSHIPS WITH EMPLOYEES, SUPPLIERS AND CUSTOMERS

For details of relationship with the employees, customers and suppliers, please refer to the paragraphs headed "Emolument Policy" and "Major Customers and Suppliers" in this section.

#### **ENVIRONMENTAL POLICIES AND PERFORMANCE**

Our Group is specialized in providing energy saving and environmentally-friendly products. The Group has obtained the ISO14001 Environmental Management System Certification of the China Quality Certification Centre, which is an international standard on the operation of an environmental management system. In addition, we are committed to building an environmentally-friendly corporation that pays close attention to conserving energy. We strive to operate in compliance with the relevant environmental regulations and rules. During the year ended 31 December 2023 and up to the date of this report, the Group does not have any violation of relevant environmental regulations and rules which gives rise to significant impact to the Group's development, performance and businesses.

See also the "Environmental, Social and Governance Report – Environment Protection" in this report for more information.

#### **COMPLIANCE WITH LAWS AND REGULATIONS**

Our Group shall comply with relevant laws and regulations in the jurisdictions where the Group operates. The Group's operations are mainly carried out by the Company's subsidiaries in the PRC. Accordingly, our operations shall comply with relevant laws and regulations in the PRC. During the year ended 31 December 2023 and up to the date of this report, the Group does not have any violation of relevant laws and regulations which gives rise to significant impact to the Group's development, performance and businesses.

#### **FIVE-YEAR SUMMARY**

A summary of the results and of the assets and liabilities of the Group for the last five financial years is set out on page 8 of this annual report.

On behalf of the Board

**Qin Xuzhong** 

Chairman

28 March 2024

# **Corporate Governance Report**

#### COMPLIANCE WITH CORPORATE GOVERNANCE CODE

The Company is committed to maintaining and promoting high corporate governance standards. The Board believes that good corporate governance is conducive to enhancing overall performance and accountability and is essential in modern corporate administration. The Board of Directors continuously observes the principles of good corporate governance in the interests of Shareholders and devotes considerable effort to identifying and formalizing best practice.

Throughout the year ended 31 December 2023, the Company complied with all code provisions and, where appropriate, adopted the recommended best practices as set out in the Corporate Governance Code in Appendix C1 to the Main Board Listing Rules (the "Corporate Governance Code"), except for deviation from C.5.1 of the Corporate Governance Code regarding the number of board meetings held, the details of which are set out in the paragraph headed "Meetings" below in this report.

Set out below is a detailed discussion of the corporate governance practices adopted and observed by our Company during the year.

#### MODEL CODE FOR SECURITIES TRANSACTIONS

The Company has adopted the Model Code as set out in Appendix C3 of the Rules Governing the Listing of Securities regarding securities transactions by the Directors. Any employee, director or employee of a subsidiary or the Group (the "Relevant Employees") who, because of their office or employment, are likely to possess inside information in relation to the Company or its securities are also subject to compliance with the Model Code. Having made specific enquiry with all Directors, all Directors confirmed that they have complied with the required standard set out in the Model Code and its code of conduct regarding directors' securities transactions during the year ended 31 December 2023. No incident of non-compliance of the Model Code by the Relevant Employees was noted by the Company during the Reporting Period.

#### **BOARD OF DIRECTORS**

#### **Board Composition**

The directors during the year ended 31 December 2023 and as at the date of this annual report were:

#### **Executive Directors**

Mr. Zhao Xiaobo (趙曉波)

Mr. Wang Zhiqiang (王志強) (appointed on 1 February 2024)

Mr. Qin Xuzhong (秦緒忠) (Chairman) (re-designated as a non-executive Director on 1 February 2024)

#### **Non-executive Directors**

Mr. Qin Xuzhong (Chairman) (re-designated as a non-executive Director on 1 February 2024)

Ms. Zhang Yanhua (張艷華) (appointed on 1 February 2024)

Mr. Liang Wuguan (梁武全) (resigned on 1 February 2024)

Mr. Zeng Xuejie (曾學傑)

Mr. Zhang Jian (張健) (resigned on 1 February 2024)

#### **Independent Non-executive Directors**

Ms. Chen Hua (陳華) (resigned on 29 May 2023)

Ms. Lu Yao (陸瑤) (appointed on 29 May 2023)

Mr. Chia Yew Boon (謝有文)

Mr. Fan Ren Da Anthony (范仁達)

The Board takes overall responsibility to oversee all major matters of the Group, including the formulation and approval of all policy matters, overall strategic development of the Group, monitoring and controlling the Group's operation and financial performance, internal control and risk management systems. The Directors have to make decisions objectively in the interests of the Company.

The day-to-day management, administration and operation of the Group are delegated to the chief executive officer and the senior management of the Company. The delegated functions and work tasks are periodically reviewed. Approvals have to be obtained from the Board prior to any significant transactions entered into by the aforesaid officers.

The Board is well balanced with the Directors having sound industry knowledge, extensive corporate and strategic planning experience and/or expertise relevant to the business of the Group. The executive Directors and independent non-executive Directors bring a variety of experience and expertise to the Company. Biographical information of the Directors is set out in the section headed "Directors and Senior Management" of this annual report. To the best knowledge of the Company, there is no financial, business or family relationship among the members of the Board.

The Company has subscribed appropriate and sufficient insurance coverage on Directors' liabilities in respect of legal actions taken against Directors arising out of corporate activities.

Board meetings were held from time to time to discuss the business strategies of the Group; monitor financial and operational performance; approve the annual and interim results of the Group; and discuss the corporate governance functions of the Board.

# CONTINUOUS PROFESSIONAL DEVELOPMENT FOR DIRECTORS

The Directors have been informed of the requirement under Code Provision C.1.4 of the Corporate Governance Code regarding continuous professional development. According to the records maintained by the Company, the current Directors received the following training by attending briefings, seminars, conferences or reading materials with an emphasis on the roles, functions and duties of a director of a listed company in compliance with the requirement of the Corporate Governance Code on continuous professional development during the year ended 31 December 2023:

Corporate Governance/

	Updates on Laws, Rules and Regulations Attended		Management or Other Professional Skills Attended	
Name of Director	Read materials	seminars briefings	Read materials	seminars briefings
Executive Directors				
Mr. Zhao Xiaobo	✓	✓	✓	✓
Mr. Wang Zhiqiang (appointed on				
1 February 2024)	N/A	N/A	N/A	N/A
Non-executive Directors				
Mr. Qin Xuzhong (Chairman)				
(re-designated as a non-executive Director on				
1 February 2024)	✓	✓	✓	✓
Ms. Zhang Yanhua (appointed on				
1 February 2024)	N/A	N/A	N/A	N/A
Mr. Liang Wuquan (resigned on 1 February 2024)	✓	✓	✓	✓
Mr. Zeng Xuejie	✓	✓	✓	✓
Mr. Zhang Jian (resigned on 1 February 2024)	✓	✓	✓	✓
Independent non-executive Directors				
Ms. Chen Hua (resigned on 29 May 2023)	✓	✓	✓	✓
Ms. Lu Yao (appointed on 29 May 2023)	/	✓	/	/
Mr. Chia Yew Boon	✓	✓	✓	✓
Mr. Fan Ren Da Anthony	✓	✓	✓	✓

Accounting/Financial/

#### CHAIRMAN AND CHIEF EXECUTIVE OFFICER

The roles of chairman and the chief executive officer are segregated. Mr. Qin Xuzhong is the chairman of the Company and Mr. Zhao Xiaobo is the chief executive officer of the Company. The chairman is responsible in leading the Board in forming the Group's strategies and policies and for organizing the business of the Board, ensuring its effectiveness and setting its agenda. The chief executive officer is directly in charge of the daily operations of the Group and is accountable to the Board for the financial and operational performance of the Group.

# INDEPENDENT NON-EXECUTIVE DIRECTORS

Independent non-executive Directors have played a significant role in the Board by bringing their independent judgment at the Board meetings and scrutinizing the Group's performance. Their views carry significant weight in the Board's decisions. In particular, they bring an impartial view to bear on issues of the Group's strategy, performance and control. All independent non-executive Directors possess extensive academic, professional and industry expertise and management experience and have provided their professional advice to the Board. The independent non-executive Directors provide independent advice on the Group's business strategy, results and management so that all interests of Shareholders can be taken into account, and the interests of the Company and its Shareholders can be protected. The Group has established mechanism to ensure independent views and input are available to the board.

The Board has three independent non-executive Directors with one of them, Mr. Fan Ren Da Anthony, possessing appropriate professional qualifications or accounting or related financial management expertise in compliance with the requirements set out in Rules 3.10(1) and (2) and 3.10A of the Listing Rules.

The Company has received annual confirmations of independence from each of the existing independent non-executive Directors in accordance with Rule 3.13 of the Listing Rules. Based on the content of such confirmations, the Company considers that all the independent non-executive Directors are independent in accordance with the Listing Rules.

# **BOARD DIVERSITY POLICY**

The Board adopted a board diversity policy (the "Board Diversity Policy") in August 2013. The Company recognises and embraces the benefits of diversity of Board members. While all Board appointments will continue to be made on a merit basis, the Company will ensure that the Board has a balance of skills, experience and diversity of perspectives appropriate to the needs of the Company's business. Selection of candidates will be based on a range of diversity perspectives, including but not limited to gender, age, cultural and educational background, experience (professional or otherwise), skills and knowledge. The nomination committee will review the board diversity from time to time to ensure its continued effectiveness.

The Board consists of six male members and two female members, aging from 45 to 65 years old. Based on the membership and composition of the Board, the nomination committee considers that the Board has a balanced mix of experiences, including management and strategic development, finance and accounting experiences in addition to relevant industry knowledge. Furthermore, the Board has a good mix of new and experienced Directors, who have valuable knowledge and insights of the Group's business over the years, while the new Directors are expected to bring in fresh ideas and new perspective to the Group.

With regards to gender diversity on the Board, having at least one female representation, the Company recognizes the particular importance of gender diversity and will continue to promote gender diversity of the Board. To ensure gender diversity of the Board in the long run, the Company will identify and select female individuals with a diverse range of skills, experience and knowledge from time to time, and maintain a list of such female individuals, which will be reviewed by the nomination committee periodically. The Company also intends to promote gender diversity across workforce when recruiting staff, including senior management. The Company has a gender ratio of 2:1 in the workforce (including senior management) and will identify and select female employees to maintain greater diversity in the work force. The Company currently has two female directors on the Board and will endeavour to maintain at least one female director on the Board at all times. The decision will be based on merit and contribution that the selected candidates will bring to our Board.

#### **MEETINGS**

The Board meets regularly either in person or through electronic means of communications. The number of the Board meetings and general meetings held and the attendance of each Director at these meetings for the year ended 31 December 2023 are set out as follows:

	Board Meeting	General Meeting
No. of meetings held	2	2
No. of meetings attended		
Executive Directors		
Mr. Zhao Xiaobo	2	2
Mr. Wang Zhiqiang (appointed on 1 February 2024)	N/A	N/A
Non-executive Directors		
Mr. Qin Xuzhong (秦緒忠) (Chairman) (re-designated as a non-executive		
Director on 1 February 2024)	2	1
Ms. Zhang Yanhua (張艷華) (appointed on 1 February 2024)	N/A	N/A
Mr. Liang Wuquan (resigned on 1 February 2024)	2	0
Mr. Zeng Xuejie	2	0
Mr. Zhang Jian (resigned on 1 February 2024)	1	0
Independent non-executive Directors		
Ms. Chen Hua (resigned on 29 May 2023)	1	0
Ms. Lu Yao (appointed on 29 May 2023)	1	0
Mr. Chia Yew Boon	2	0
Mr. Fan Ren Da Anthony	2	2

The Company has continued its best effort to fulfill the Code Provision, including but not limited to C.5.1 of the Corporate Governance Code which provides that the Board should meet regularly and board meetings should be held at least four times a year at approximately quarterly intervals. During the year, although only two regular Board meetings were held for approving the Group's interim financial performance and annual financial performance, the Directors had frequent communication with each other during the year to discuss the overall operation and strategy of the Group, and actively exchanged their views on the performance of the Group. As such, the Directors are considered to be provided in a timely manner with appropriate information to make informed decisions and perform their duties and responsibilities.

All Directors are provided with relevant materials relating to the matters brought before the meetings. They have separate and independent access to the senior management and the joint company secretaries of the Company at all times and may seek independent professional advice at the Company's expense. All Directors have the opportunity to include matters in the agenda for Board meetings. Notices of at least 14 days of Board meetings are given to the Directors and Board procedures complied with the Constitution, as well as relevant rules and regulations.

# **JOINT COMPANY SECRETARIES**

Mr. Leung Lok Wai ("Mr. Leung") and Ms. Cheok Hui Yee ("Ms. Cheok") are the current joint company secretaries of the Company.

Details of the biography of Mr. Leung and Ms. Cheok are set out in the section headed "Directors and Senior Management" of the annual report of which this corporate governance report forms part. The joint company secretaries have been informed of the requirements under Rule 3.29 of the Listing Rules. Both Mr. Leung and Ms. Cheok had attained no less than 15 hours of relevant professional training during the year ended 31 December 2023.

# APPOINTMENTS, RE-ELECTION AND REMOVAL OF DIRECTORS

Each of the executive Directors, non-executive Directors and independent non-executive Directors of the Company has entered into a service contract with the Company for a specific term, and is subject to retirement by rotation and re-election at an annual general meeting at least once every three years in accordance with the Constitution. The Constitution provides that any Director appointed by the Board to fill a casual vacancy in the Board or as an addition to the existing Board shall hold office only until the next following annual general meeting of the Company and shall then be eligible for re-election. For more details of the service contract of each of the Directors, please refer to the section headed "Report of the Directors" of this annual report.

# TERM OF APPOINTMENT OF NON-EXECUTIVE DIRECTORS

Mr. Chia Yew Boon and Mr. Fan Ren Da Anthony entered into service contracts with the Company for an initial term of one year, commencing from 27 October 2011. Mr. Zeng Xuejie entered into a service contracts with the Company for an initial term of one year commencing from 17 June 2021. Ms. Lu Yao entered into a service contract with the Company for an initial terms of one year commencing from 29 May 2023. Mr. Qin Xuzhong, Ms. Zhang Yanhua entered into service contracts with the Company for an initial terms of one year commencing from 1 February 2024. All the service contracts of non-executive Directors and independent non-executive Directors are automatically renewed upon expiration and may be terminated by either party upon a three-month prior written notice.

# **BOARD COMMITTEES**

The Board has established (i) audit committee, (ii) remuneration committee; (iii) nomination committee; and (iv) risk management committee, with defined terms of reference. The terms of reference of the board committees which explain their respective roles and the authority delegated to them by the Board are available on the websites of the Company and the Stock Exchange. The Board committees are provided with sufficient resources to discharge their duties and, upon reasonable request, are able to seek independent professional advice and other assistance in appropriate circumstances, at the Company's expenses.

# **AUDIT COMMITTEE**

The Company established an audit committee pursuant to a resolution of the Directors passed on 8 September 2011 in compliance with Rule 3.21 and Rule 3.22 of the Listing Rules. The primary duties of the audit committee are to make recommendation to the Board on the appointment and removal of external auditors, review the financial statements and material advice in respect of financial reporting, and oversee the internal control procedures of the Company. The audit committee currently consists of three members, namely, Ms. Lu Yao, Mr. Fan Ren Da Anthony and Mr. Chia Yew Boon, all of whom are independent non-executive Directors. Ms. Lu Yao is the chairlady of the audit committee. None of the members of the Audit Committee is a former partner of the existing external auditors of the Company.

During the year ended 31 December 2023, the Audit Committee mainly performed the following duties:

- reviewed the Group's unaudited interim results for the six months ended 30 June 2023 and the audited annual results for the year ended 31 December 2023, met with the external auditors to discuss such interim results and annual results (without the Company's management being present), and was of the opinion that the preparation of the relevant financial statements complied with the applicable accounting standards and requirements and that adequate disclosure has been made;
- reviewed the accounting principles and practices adopted by the Group, and recommended the appointment of the external auditors:
- reviewed the effectiveness of the Group's internal audit function;
- reviewed the effectiveness of the Group's internal control systems on all major operations of the Group, which was considered effective and adequate; and
- assisted the Board in meeting its responsibilities for maintaining an effective system of internal control.

During the year ended 31 December 2023, two meetings were held by the Audit Committee. The attendance record of each member of the Audit Committee at the meetings of the Audit Committee is set out below:

Name of Director	Attendance of Audit Committee Meetings
Ms. Chen Hua (Chairlady) (resigned on 29 May 2023)	1
Ms. Lu Yao (Chairlady) (appointed on 29 May 2023)	1
Mr. Fan Ren Da Anthony	2
Mr. Chia Yew Boon	2

There had been no disagreement between the Board and the Audit Committee during the financial year ended 31 December 2023.

# **REMUNERATION COMMITTEE**

The Company established a remuneration committee on 8 September 2011 with written terms of reference. The primary duties of the remuneration committee are to make recommendation to the Board on the overall remuneration policy and structure relating to all Directors and senior management of the Company, review remuneration, and ensure none of the Directors determine their own remuneration. The remuneration of a Director is determined with reference to his duties and responsibilities with the Company and the prevailing market situation. The remuneration committee currently consists of three members, namely, Mr. Chia Yew Boon and Mr. Fan Ren Da Anthony (both are independent non-executive Directors) and Mr. Qin Xuzhong (a non-executive Director). Mr. Fan Ren Da Anthony is the chairman of the remuneration committee.

During the year ended 31 December 2023, the Remuneration Committee mainly performed the following duties:

- assessed the performance of the Directors and senior management; and
- reviewed the Group's remuneration policy and the remuneration package of the executive Directors and senior management for the year of 2023 and made recommendations to the Board.

During the year ended 31 December 2023, one meeting was held by the Remuneration Committee. The attendance record of each member of the Remuneration Committee at the meetings of the Remuneration Committee is set out below:

Name of Director	Attendance of Remuneration Committee Meeting
Mr. Fan Ren Da Anthony (Chairman) Mr. Chia Yew Boon Mr. Qin Xuzhong	1 1 1

The remuneration of the members of the senior management by band for the year ended 31 December 2023 is set out below:

Remuneration bands (HKD'000)	Number of persons
1,000–1,500	2

Further particulars regarding Directors' remuneration and the five highest paid employees as required to be disclosed pursuant to Appendix D2 to the Listing Rules are set out in notes 8 and 9 to the financial statements.

# **NOMINATION COMMITTEE**

The Company established a nomination committee on 8 September 2011 with written terms of reference. The primary duties of the nomination committee are to review the structure, size and composition of the Board on a regular basis and to recommend to the Board the suitable candidates for directors after consideration of the nominees' independence and quality in order to ensure the fairness and transparency of all nominations. The nomination committee will also give consideration to the Board Diversity Policy when identifying suitably qualified candidates to become members of the Board, and the Board will review the Board Diversity Policy, so as to develop and review measurable objectives for implementing the Board Diversity Policy and to monitor the progress on achieving these objectives. The nomination committee currently consists of Mr. Chia Yew Boon and Mr. Fan Ren Da Anthony (both are independent non-executive Directors) and Mr. Qin Xuzhong (a non-executive Director). Mr. Chia Yew Boon is the chairman of the nomination committee.

The Company recognizes and embraces the benefits of having a diverse Board and sees increasing diversity at the Board level as an essential element in maintaining the Company's competitive advantage and enhancing its ability to attract, retain and motivate employees from the widest possible pool of available talents.

The Board Diversity Policy was adopted by the Company, pursuant to which the nomination committee is responsible for reviewing the Board composition by considering a number of aspects, including but not limited to gender, age, cultural and educational background, professional qualifications, skills, knowledge, and industry and regional experience. The nomination committee would discuss periodically and, where necessary, agree on the measurable objectives for achieving diversity on the Board and recommend them to the Board for adoption. The Company aims to maintain an appropriate balance of diversity perspectives that are relevant to the Company's business growth.

During the year ended 31 December 2023, the Nomination Committee mainly performed the following duties:

- reviewed the annual confirmation of independence submitted by the independent non-executive Directors and assessing their independence;
- reviewed the structure, size and composition of the Board during the year;
- discussed the policy for the nomination of directors, which includes the nomination procedures and the process and criteria adopted to select and recommend candidates for directorship; and
- selected and recommended candidates for directorship during the year.

During the year ended 31 December 2023, one meeting was held by the Nomination Committee. The attendance record of each member of the Nomination Committee at the meetings of the Nomination Committee is set out below:

Name of Director	Attendance of Nomination Committee Meeting
Mr. Chia Yew Boon <i>(Chairman)</i> Mr. Fan Ren Da Anthony Mr. Qin Xuzhong	1 1 1

# **RISK MANAGEMENT COMMITTEE**

The Company established a risk management committee on 29 March 2016 with written terms of reference. The primary duties of the risk management committee are to consider the risk management strategies of the Company, review the risk management system of the Group, assess the risks from major decisions and to consider solutions for significant risks, have periodic assessment on the Group's risk profile and risk management capabilities, make recommendations on the improvement of the Group's risk management systems, consider major investigations findings on risk management matters and management's response to these findings, oversee the Group's risk management systems on an ongoing basis, ensure that a review of the effectiveness of the risk management systems of the Group has been conducted at least annually and report to shareholders that it has done so in its Corporate Governance Report. During the year ended 31 December 2023 and as of the date of this annual report, the risk management committee consists of all the Directors of the Board, namely, Mr. Zhao Xiaobo and Mr. Wang Zhiqiang (both are executive Directors), Ms. Lu Yao, Mr. Chia Yew Boon and Mr. Fan Ren Da Anthony (all are independent non-executive Directors), Mr. Qin Xuzhong, Mr. Zeng Xuejie and Ms. Zhang Yanhua (all are non-executive Directors). Mr. Fan Ren Da Anthony is the chairman of the risk management committee.

During the year ended 31 December 2023, the Risk Management Committee mainly performed the following duties:

- assess and review the effectiveness of the risk management system of the Group which was considered effective and adequate; and
- assisted the Board in meeting its responsibilities for maintaining an effective system of risk management.

During the year ended 31 December 2023, one meeting was held by the Risk Management Committee. The attendance record of each member of the Risk Management Committee at the meeting of the Risk Management Committee is set out below:

Attendance of	
Risk Management	
Committee	
Meeting	

Attendence of

Mr. Zhao Xiaobo	1
Ms. Chen Hua (resigned on 29 May 2023)	1
Ms. Lu Yao (appointed on 29 May 2023)	0
Mr. Chia Yew Boon	1
Mr. Fan Ren Da Anthony (Chairman)	1
Mr. Qin Xuzhong	1
Mr. Liang Wuquan (resigned on 1 February 2024)	1
Mr. Zeng Xuejie	1
Mr. Zhang Jian (resigned on 1 February 2024)	1
Mr. Wang Zhiqiang (appointed on 1 February 2024)	0
Ms. Zhang Yanhua (appointed on 1 February 2024)	0

Name of Director

#### **CORPORATE GOVERNANCE FUNCTION**

The Company's corporate governance function is carried out by the Board pursuant to a set of written terms of reference adopted by the Board in compliance with Code Provision A.2.1 of the Corporate Governance Code, which include (a) to develop and review the Company's policies and practices on corporate governance and make recommendations to the board; (b) to review and monitor the training and continuous professional development of the Directors and senior management of the Group; (c) to review and monitor the Company's policies and practices on compliance with legal and regulatory requirements; (d) to develop, review and monitor the code of conduct and compliance manual (if any) applicable to employees of the Group and the Directors; and (e) to review the Company's compliance with the Corporate Governance Code and disclosure in the corporate governance report. The Board has held meetings from time to time to: (a) review the Company's policies and practices on corporate governance; (b) to review and monitor the training and continuous professional development of the Directors; and (c) to review the Company's compliance with the Corporate Governance Code and disclosure in the corporate governance report.

#### CONSTITUTION

There has been no significant change in the Company's constitutional documents during the year ended 31 December 2023.

#### FINANCIAL REPORTING

The Board, supported by the chief financial officer and the finance department, is responsible for the preparation of the financial statements of the Company and the Group for each financial year which shall give a true and fair view of the financial position, performance and cash flow of the Group for that period. The directors acknowledge their responsibilities for preparing the accounts of the Company. The Board is not aware of any material uncertainties relating to events or conditions that may cast significant doubt upon the Group's ability to continue as a going concern.

The responsibilities of KPMG, the Company's external auditors in Hong Kong, on the financial statements are set out in the section headed "Independent Auditor's Report" in this annual report.

#### **EXTERNAL AUDITORS' REMUNERATION**

The Company has re-appointed KPMG as the external auditor in Hong Kong and appointed KPMG LLP as the Company's registered auditor in Singapore during the year ended 31 December 2023. The external auditors are refrained from engaging in non-audit services except for specific approved items. The Audit Committee reviews the external auditor's statutory audit scope and non-audit services and approves its fees. For the year ended 31 December 2023, the total fee paid/payable in respect of audit and non-audit services provided by the Company's external auditors (including any entity that is under common control, ownership or management with the external auditors or any entity that a reasonable and informed third party having knowledge of all relevant information would reasonably conclude as part of the external auditors nationally or internationally) is set out below:

RMB'000

Audit and audit-related services Non-audit services	3,700 126
	3,826

#### INTERNAL CONTROLS AND RISK MANAGEMENT

The Board is responsible for ensuring the reliability and effectiveness of the Group's internal control systems on, among other things, financial, operational and compliance controls (including handling and dissemination of inside information), and the risk management system. In particular, regarding the controls for handling and dissemination of inside information, the employees, senior management and the Directors of the Company who possesses or handles inside information are reminded of the inside information requirements under the Listing Rules and the Securities and Futures Ordinance (Chapter 571 of the laws of Hong Kong). The Directors, with the assistance of Mr. Leung Lok Wai, a joint company secretary of the Company, and the internal audit department of the Company, are responsible to ensure that inside information, if any, is kept confidential and disseminated to the public to avoid a false market in the listed shares of the Company as and when necessary. The Company may also seek professional advice to consider the dissemination of inside information to the public as and when necessary to ensure the Company will comply with the requirements under Listing Rules and the Securities and Futures Ordinance (Chapter 571 of the laws of Hong Kong). The internal control and risk management systems are designed to provide reasonable, but not absolute assurance against misstatement or loss, and to manage risks of failure in the Group's operational systems. The Group's internal control systems and risk management systems are reviewed at least annually.

The Board together with the audit committee and the risk management committee have reviewed the effectiveness of the Group's risk management, internal control and ESG risks systems on all major operations of the Group during the year under review.

The Group has an internal audit function carried out by the Group's internal audit department. The Group's internal control department has reported internal control fact findings to the Board and no major issues but areas for improvement have been identified. All of the recommendations from the Group's internal control department will be properly followed up by the Group to ensure that they are implemented within a reasonable period of time. Similar process has been carried out for the risk management systems. The Board and the audit committee considered that the key areas of the Group's internal control systems, including the adequacy of resources, qualifications and experience of our accounting and financial reporting staff, training programmes and budget of the Company's accounting, internal audit, financial reporting functions, as well as those relating to the Company's ESG performance and reporting, are reasonably implemented and effective and adequate. The Board and the risk management committee considered that the key areas of the risk management, including the identification, measuring and evaluation new risks, and the ongoing monitoring of existing business and operation risks identified to be effective and adequate. As such, the Board is of the view that the Group has fully complied with provisions of the Corporate Governance Code regarding internal control and risk management systems in general for the year ended 31 December 2023.

# SHAREHOLDERS' RIGHTS

# How Shareholders can convene an extraordinary general meeting and put forward proposals at Shareholders' meetings

Under the Constitution, Directors may in general, whenever they think fit, convene extraordinary general meetings. Under Section 176 of the Companies Act 1967 of Singapore (the "Singapore Companies Act"), however, directors of the Company must notwithstanding anything in its Constitution, on the requisition of shareholders holding not less than 10% of the total number of paid-up shares of a company at the date of the deposit of the requisition, immediately proceed to convene an extraordinary general meeting to be held as soon as practicable but in any case not later than 2 months after receipt by the company of the requisition. In addition to the said right of requisition, two or more shareholders holding not less than 10% of the total number of issued shares of a company (excluding treasury shares) may also call a meeting of the company.

#### Procedures by which enquiries may be put to the Board

Shareholders may send their enquiries and concerns to the Board by addressing them to Mr. Leung Lok Wai, a Joint Company Secretary by mail at the Company's principal place of business in Hong Kong or by email at paddy\_leung@thtf.com.cn. Mr. Leung Lok Wai will forward communications relating to matters within the Board's direct responsibilities to the Board and communications relating to ordinary business matters, such as suggestions, inquiries and customer complaints, to the chief executive officer of the Company.

# **COMMUNICATIONS WITH SHAREHOLDERS**

The management endeavours to maintain effective communications with the Shareholders and potential investors. To enable shareholders and other stakeholders to exercise their rights in an informed manner based on a good understanding of the Group's operations, businesses and financial information, the Company adopted the shareholders communication policy which aims to ensure that shareholders and other stakeholders at large are provided with ready, equal, regular and timely access to material information about the Group. The policy also sets out a number of ways to ensure effective and efficient communication with shareholders and other stakeholders is achieved.

The Company meets the Shareholders at the annual general meeting, publish interim and annual reports on the websites of the Company and the Stock Exchange, and release press releases on the Company's website to keep the Shareholders and potential investors abreast of the Group's business and development. At the annual general meeting, Directors (or their delegates as appropriate) are available to meet Shareholders and answer their enquiries. In respect of each matter to be considered at the annual general meeting and other general meetings, including the re-election of Directors, a separate resolution will be proposed by the chairman of the Board. The chairman of the Board and the chairmen of the Board Committees and, in their absence, other members of the respective committees, will be available at the annual general meeting and the other general meetings to meet with the Shareholders and answer their enquiries. The Company will also invite representatives of the auditor of the Company to attend the annual general meeting of the Company to answer Shareholders' questions about the conduct of the audit, the preparation and content of the auditor's report, the accounting policies and auditor's independence. As such, the Board is of the view that the shareholders communication policy has been properly implemented and effective and the Group has fully complied with provisions of the Corporate Governance Code regarding communication with shareholders in general for the year ended 31 December 2023.

#### **DIVIDEND POLICY**

The Company has adopted a dividend policy (the "Dividend Policy"). According to the Dividend Policy, in deciding whether to declare or recommend dividends, the Board shall consider the Company's ability to pay dividends, which will depend upon, among other things:

- the actual and expected financial results of the Group;
- cashflow of the Group;
- financial conditions of the Group;
- Shareholders' interests;
- general business conditions and strategies;
- the current and future operations of the Group;
- future business plans of the Group;
- liquidity and capital requirements of the Group;
- taxation considerations;
- amount of distributable profits;
- contractual restrictions;
- statutory and regulatory restrictions under Singapore laws, any applicable laws, rules and regulations and the Company's Constitution; and
- any other factors the Board may deem relevant.

The Board will review and reassess the Dividend Policy and its effectiveness in its sole and absolute discretion on a regular basis or as required.

# **Environmental, Social and Governance Report**

#### **ABOUT THE REPORT**

This report is the eighth Environmental, Social and Governance Report (the "Report") published by Technovator International Limited. The Report focuses on the Group's efforts and contributions to environmental, social and governance. We hope that through the publication of the Report, we will strengthen communication and liaison with our stakeholders.

The board of directors and all the directors of the Group hereby warrant that the contents of the Report do not contain any false representations, misleading statements or material omissions and take joint and several liabilities for the truthfulness, accuracy and completeness of the contents.

#### **Designation and Interpretation**

For the purposes of expression and readability, the expressions "Technovator", the "Group" or the "group" used herein refer to "Technovator International Limited".

#### Scope of the Report

Unless otherwise stated, the qualitative and quantitative information disclosed herein cover all subsidiaries and branches of Technovator. There are no significant changes in the scope of the Report as compared with that in 2022.

#### **Reporting Period**

The Environmental, Social and Governance Report of the Group is prepared on annual basis, with the reporting period from 1 January 2023 to 31 December 2023.

#### **Basis of Preparation**

The Report has been prepared in accordance with the requirements of the Environmental, Social and Governance Reporting Guide (the "ESG Reporting Guide") as set out in Appendix C2 of the Listing Rules of The Stock Exchange of Hong Kong Limited (the "Stock Exchange").

#### Access to the Report

The Chinese and English versions of the Report can be downloaded from the website of the Stock Exchange (http://www.hkexnews.hk). The Report is published in both Chinese and English; should there be discrepancies between the two versions, the Chinese version shall prevail.

# CONCEPTS AND MANAGEMENT ON ENVIRONMENTAL AND SOCIAL RESPONSIBILITY

The Group attaches great importance to issues related to environmental, social and governance (ESG), performs the enterprise's social duties proactively and commits to becoming an outstanding corporate citizen in China. The Group also recognises the importance of good corporate governance and risk management processes, including the management of ESG matters that are critical to sustainable development.

The board of directors of the Group is the highest decision-making body for ESG management which is responsible for guiding the Group's sustainability direction, setting the Group's overall vision, objectives and management strategy for sustainable development, regularly reviewing ESG materiality issues, as well as discussing and identifying ESG risks and opportunities. It considers the management and enhancement of key issues as part of ESG's annual strategic work which is taken into account as part of the development of the Group's overall strategy in order to monitor issue management and performance. The board of directors reviews the Group's annual ESG report every year, and the Group's Joint Company Secretaries organise various departments, including relevant departments such as human resources department, general management department, operations and management department, logistics and purchasing department, production and manufacturing department, safety and quality department and chief engineer office, to jointly form an ESG working group (the "ESG Working Group"), and gradually improve ESG governance structure. The working group focuses on the statistical processes of relevant information for the core ESG management areas of the Group in order to disclose information on environmental, social and governance accurately and completely. The Group identifies the priority of ESG issues through communication with stakeholders and the materiality assessment of ESG issues in order to clarify the direction for the Group's sustainable development.

# STAKEHOLDERS ENGAGEMENT AND RESPONSE TO THE ESG REPORTING PRINCIPLES OF THE STOCK EXCHANGE

#### **Stakeholders Engagement**

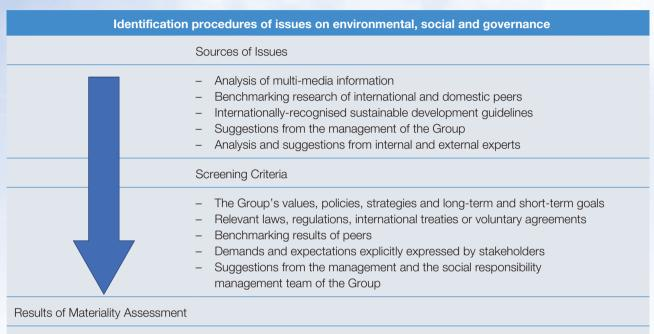
Combining the business model with internal and external communication, the Group has identified material types of stakeholders which have mutual influence with corporate operations and determined the ESG focus areas for the Group through analysing the concerns of stakeholders in combination with the environmental, social and governance impact caused by the Group's own operations.

# The major types of stakeholders of the Group include:

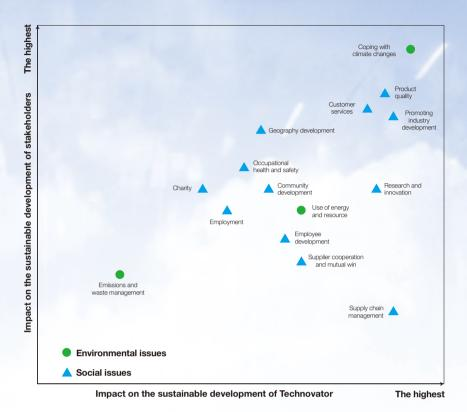
Stakeholders	Demands and expectations	Communication and participation	The Group's response
Government and Supervision Authorities	<ul> <li>Comply with laws and regulations</li> <li>Promote technology advancement</li> <li>Serve for the national economy and people's livelihood</li> </ul>	<ul><li>Visit reception</li><li>Report submission</li><li>Company website</li><li>Negotiation and cooperation</li></ul>	Strictly comply with relevant laws and regulations; promote technology advancement; vigorously advocate energy conservation and emission reduction
Shareholders	<ul> <li>Maintain good business performance</li> <li>Compliance operation</li> <li>Information disclosure</li> </ul>	<ul><li>Company announcement</li><li>Project report</li><li>Visit reception</li></ul>	Endeavor to improve performance and generate profits; improve environmental and social responsibility management; disclose information in full in a truthful manner
Customers	<ul> <li>Provide high quality products and services</li> <li>Satisfy customers' various demands</li> </ul>	<ul> <li>Regular communication with customers</li> <li>Customers' satisfaction survey</li> <li>Customers' complaint handling and feedback</li> </ul>	Provide sufficient, reliable and eco-friendly energy-saving products and services to fully meet customers' needs
Employees	<ul> <li>Protect employees' rights and interest</li> <li>Guarantee occupational health</li> <li>Focus on training and development</li> <li>Work-life balance</li> </ul>	<ul><li>Employees' meeting</li><li>Employees' advice platform</li></ul>	Strictly observe the terms of labour contracts; improve the system of the congress of employees; improve the salary and employee security system; provide avenues for vocational advancement and training
Suppliers and Partners	<ul> <li>Open, fair and impartial purchasing</li> <li>Adherence to contracts</li> <li>Mutual benefit and win-win</li> </ul>	<ul> <li>Signing contracts pursuant to laws</li> <li>Open bidding</li> <li>Project cooperation</li> </ul>	Adhere to open and transparent business principles and processes; actively fulfill of contracts and agreements; facilitate mutual visits and communication
Community	<ul> <li>Participate community's development</li> <li>Support public activities</li> <li>Assist educational business</li> </ul>	Community activities involvement     Interview and communication	Organise and actively participate in extensive public welfare; building harmonious and civilised communities; assist in the development of education

#### Response to the ESG Reporting Principles of the Stock Exchange

**Materiality:** In order to further identify the key areas of practices and information disclosure for corporate ESG, enhance the pertinence and responsiveness of the report, the Group has initiated the identification procedures for material issues and has decided the materiality level of each issue with the principle of materiality to clarify disclosure extent and boundary, ensuring a more accurate and complete disclosure of information related to the operation management of the Group.



Through the identification process, the Group has identified the environmental, social and governance issues related to its sustainable development, and made judgments on the materiality level of each issue, the results of which are as follows:



Material Matrix of ESG Issues of Technovator

**Principle of Quantitative:** In accordance with "Key Performance Indicator" requirements in the Environmental, Social and Governance Reporting Guide set out in Appendix C2 under the Listing Rules and Guidance of the Stock Exchange, the Group discloses quantitative indicators related to the "environmental" and "social" categories and interprets for immaterial indicators.

**Principle of Balance:** The Report discloses efforts to achieve objectivity and impartiality that truly reflect the effectiveness and practice of the Group's 2023 ESG work, and to disclose issues encountered and improvement measures in a responsible manner.

**Principle of Consistency:** The Report follows a consistent method of information statistics, and the scope of the information statistics in 2023 is consistent with 2022, with certain indicators being disclosed for two consecutive years since 2022.

# §1 COPING WITH CLIMATE CHANGES

At present, abnormal climate phenomena such as global warming remain a global concern. The goal of carbon peak and the vision of carbon neutrality put up by the PRC mean that stricter requirements are being placed on coping with climate change, promoting low carbon development and building an ecological civilisation. As a leading urban smart energy-saving service provider in the PRC, by performing the corporate responsibility of "conserving energy for the country and saving resources for the people", the Group consistently provides "Intelligence + Energy Saving" solutions for urban development in fields such as smart transportation, smart building and complex and smart energy so as to promote the smart, green and healthy development of cities to provide people with a safe, comfortable, energy-saving and sustainable smart environment to cope with the challenges posed by climate change. The Group has set out our efforts and future direction for tackling climate change by the areas of governance, strategy, risk management, and distinction between indicators and targets.

#### Governance

In terms of governance, the board of directors is the highest decision-making body for ESG management which is responsible for guiding the Group's sustainability direction as well as discussing and identifying ESG risks and opportunities, including those related to coping with climate change. The ESG Working Group is formed by the collaboration among various departments to jointly identify and study the impact of climate change on our operations. With reference to the TCFD (the Task Force on Climate-related Financial Disclosures) Framework, we gradually carried out status quo review, strategy formulation, risk management, identification and management of indicators and targets in relation to the possible risks and opportunities faced by the Group due to climate change.

#### **Strategies**

Climate-related risks include risks in relation to the transition to a low-carbon economy (hereinafter referred to as the "Transition Risks") and risks in relation to the physical impact of climate change (hereinafter referred to as the "Physical Risks"). Among which, the Transition Risks may be classified into policy and legal risks, technical risks, market risks and reputational risks, while the Physical Risks include acute risks (such as typhoons, floods and other extreme weather conditions) and chronic risks (persistently high temperatures and other changes in climate pattern).

Our measures on addressing climate change shall not only focus on preventing risks, but also on proactive identification of opportunities. The Group provides "Intelligence + Energy Saving" solutions for urban development and is dedicated to promoting the smart, green and sustainable development of cities:

In the field of smart transportation, the Group has intensively explored the informatisation, intellectualisation as well as energy-saving and carbon reduction of smart transportation with our business covering various fields including urban rail transit, intercity railway and lightweight passenger transport system. The Group have been engaged in the research and development of innovative integrated operation and management platform of intelligent stations and further enriched the families of M+ urban rail transit solutions.

The Group's self-developed energy-saving control system is used in Xi'an Metro Line 5 (西安市地鐵五號線). The system was designed based on the division of station systems, and the characteristics and the equipment required for the environment of each area. Separate energy-saving control strategies were formulated according to the characteristics of the process of each system to regulate and control the ventilation and air-conditioning, water system and lighting system. Integrated control of air- and water-cooled chillers are used in the metro stations to adjust in real time the ventilation and air-conditioning system, the water system and other related equipment in a station in response to the on-site environmental parameters, so as to adapt to the changing demands on metro loads and reduce energy consumption. The energy-saving control system optimises and controls the frequency of the air-conditioning units, the frequency of return air fans and ventilators for large systems, the frequency of cooled/chilled water pumps, the temperature of outlet water from the chiller and the number of operating units by means of enthalpy calculations, PID adjustment, adaptive adjustment and machine learning algorithms, which will achieve energy saving and efficiency by reducing energy consumption in a station without compromising the comfort of passengers.

The Group's energy-saving control system (ezSEES) is used in the Second Phase of Chongqing Rail Transit Line 10 (重慶軌道交通10號線二期). This system adopts a system architecture of external access to BAS (Building Automation System) to make full use of the hardware resources of the BAS system, and monitors and controls the systems and the devices such as on-site water system, ventilators and air-conditioners, various sensors, smart meters and smart water meters via connection with the BAS system. The energy-saving control system (ezSEES) adopts intelligent algorithms to process data on a multi-dimensional basis. To respond to the pattern of the change of the station environment and the passenger loads, it will intelligently adjust the collaboration among the intelligent modules for energy-saving adjustment and the operation mode of the system in real time, so as to achieve a balance between the environmental comfort and the low energy consumption in a station, and attain target of optimal energy consumption for a station, i.e. reducing 30% of energy consumption.

In the field of smart building and complex, the Group promoted the urbanisation of building energy-saving business, and paid attention to various types of high energy consuming buildings and complexes. In combination with business models like contracted energy management model and escrow operation, we provided comprehensive solutions covering smart, energy-saving and energy utilisation as well as operational services, constantly setting new benchmarks in the building energy-saving industry.

The entire project of the Phase II of Dongsheng Science and Technology Park of Zhongguancun (中關村東升科技園二期) is positioned as a high-tech, green, dynamic and low-carbon park which was planned and designed as a three-star green building. Under the project, a smart low-carbon management platform was constructed, which has been effectively working with other basic energy-saving systems such as photovoltaic, sewage source heat pump, energy consumption monitoring, equipment management and intelligent power transformation and distribution in the park to realise an innovative service mode of platform + service and lower the park's carbon emission level, making the park one of advanced low-carbon buildings and parks in Beijing. Various technologies such as IoT, big data, artificial intelligence and digital twin have been deeply used to study the application of AIOT technology in a low-carbon park so as to facilitate the construction of smart parks and serve as a model for other projects. By analysing the operational situation of the user units, we may fine-tune the system to optimise its low-carbon operational capability, and the park's low-carbon brand effect can also be boosted by showcasing its low-carbon achievements with the digital twin technology.

Located in the heart of Xibeiwang Town in northern Haidian, Beijing, and adjacent to the northern section of the Palace Museum, the Phase II of Xibeiwang project (西北旺二期項目) was divided into a number of commercial areas, including boutiques and department store area, an indoor ice rink, a detached bookstore, a rooftop garden, a themed food market with food court and a gallery for cultural and creative products of Palace Museum. The Group undertakes the entire process of investment, construction and operation of this high-efficiency smart energy station. The project covers a total GFA of 188,000 square metres with a total functional area of approximately 110,000 square metres. We estimated that 8,517,000 kWh of electricity could be saved, representing a reduction of 8,491 tonnes of carbon emissions during the entire 15 year of term of energy entrusted management.

Through electrification substitution, saving and transformation of energy, utilisation of renewable energy, energy metering and other systems, 12% of energy saving and self-generation of green power for its own use have finally been achieved in Ordos Ejin Horo International Airport (鄂爾多斯伊金霍洛旗國際機場). The carbon dioxide emissions have been lowered by approximately 1,674 tonnes per year. The project, being equipped with an integrated low-carbon energy system, is the first hub station in Inner Mongolia Autonomous Region. The implementation of this project may serve as a leading demonstration to the airport industry. Through the Group's comprehensive intelligent and green upgrading and transformation of airports in four aspects of management, control, equipment and services, the airport energy system will realise an intelligent, efficient and green operation.

In the field of smart energy, the Group has intensively explored central heating intelligence as well as energy saving and efficiency enhancement, serving over hundreds of urban heating networks, and establishing an overall chain layout from energy production, energy transmission and distribution to energy consumption. As a pioneer in the heating automation industry, the Group has, based on its insight of heating production and transmission and distribution system and combined with its intelligence technology and information technology, integrated advanced heating concept and control logic into each heating segment. In the field of heating energy-saving, the Group has gained a deep energy-saving service capability throughout the whole industry chain and accumulated comprehensive energy-saving advantages in various aspects, such as core technology, hardware equipment and software products.

Songyuan Heating Project (松原熱力項目) covers a total heating area of 24.14 million m² with 137 heat exchange stations. The heating system has been operated for years and become impossible to meet the present-day's intelligentisation as a result of obsolete facilities and inadequate regulation and control measures. Built on the existing automated control facilities of Songyuan Heating and by using information technology, we established a new intelligent heating system, which realised the interconnectivity of objects through infrastructure transformation and the use of such technologies as cloud computing, big data, IoT and artificial intelligence to implement three core functions, namely intelligent data processing, intelligent decision-making, and intelligent control. The project could achieve energy saving of 760,000 GJ per year, with an annual economic benefit of approximately RMB50 million.

The Group adopted a contracted energy management model to comprehensively upgrade, optimise and transform the centralised heating system of Daqing Thermal Power Group (大慶市熱力集團). In view of the multi-energy form and multi-energy sources, such as thermal power plants, coal-fired boilers and waste heat utilisation, of Daqing Thermal Power Group Co., Ltd. (大慶市熱力集團有限公司), and the current situation of shortage, obsolescence and inadequacy of the infrastructure facilities, we have accordingly implemented the intelligent heating and energy-saving for integrated energy, so as to realise smart production, smart supervision and regional smart energy development, and establish a system for low-carbon and intelligent transformation of energy. It is expected that the implementation of the project will result in energy savings of 6% to 10%, a reduction of 50,000 to 80,000 tonnes of standard coal consumption, and a corresponding reduction of 150,000 to 200,000 tonnes of carbon dioxide emissions.

#### **Risk Management**

In response to climate change, we put emphasis on capturing development opportunities, identified and assessed Physical Risks and Transition Risks to drive the sustainable development of the Group. We combined the technique of "Internet + Energy" with cloud platform to integrate urban resources in an all-round way and promoted the smart, green and healthy development of cities to provide people with a safe, comfortable, energy-saving and sustainable smart environment. At the same time, we improved the relevant risk management and target-setting system to promote high-quality and green development.

#### **Indicators and Targets**

The Group has identified and monitored indicators related to environmental, social and climate related risks, and has conducted annual statistics and disclosure of relevant data, including:

- energy (gasoline and power) consumption;
- water consumption;
- greenhouse gas emissions (including Scope 1 and Scope 2);
- hazardous waste disposal;
- non-hazardous waste disposal.

We will continue to focus on the impact of climate change on the Group's business, fully respond to policy requirements, further improve strategy formulation, risk management, identification and management of indicators and targets, and work together with all sectors to cope with climate change and achieve sustainable development together.

# **§2 LEADING INDUSTRY INNOVATION**

# §2.1 Innovation on Research and Development

Innovation is the core driver of the Group's long-term prosperity in the industry. Focusing on the frontier of energy conservation technologies, the Group realises technological innovation by taking the lead. With technological innovation as the core and oriented towards knowledge and innovation, the Group performs the corporate responsibility of "saving energy for the country and saving resources for the people", which highly meets the industry development trend of "Internet + Energy Saving", helping the industry to carry out research and development for technological innovation and contributing to the smart, green and healthy development of cities. The Group continues to maintain the momentum of innovation by obtaining information on domestic and international market demand and technology development trends in the industry and cross-industry application scenarios through multiple channels, and by maintaining close communication and cooperation with relevant government departments, tertiary institutions and industry research institutes to keep abreast of national technological developments in the industry.

During the year, the Group achieved significant R&D results in multiple aspects:

- > 15 software products supported by Kunlun digital platform, including a series of new software products such as IOT (Internet of things) access, unified authentication, AI energy consumption prediction tools and low-code development tool sets, have been applied in low-carbon parks, smart transportation, smart hospitals and other projects.
- The iterative upgrade of Techon Neosys IoT control system has been accelerated, among which: embedded configuration function and BACnet IP routing function were added to the master control module of Techcon NS-MCB, which further strengthened the product's full-stack technology capability; Techon Neosys product line was further expanded with the addition of HN1000-VCU (end valve control for urban heat supply), S-SA8 8 channels lighting module and NS-8DOR 8 channels relay output module; in 2023, Neosys R&D and marketing team initiated the cooperation with domestic and international well-known heating equipment manufacturers to provide OEM/ODM services.
- The software products for Techcon SOM smart station integrated operation and management platform has won recognition from users, and it has been implemented across the entire metro line instead of previously only piloted in Xi'an, Chongqing and Tianjin.

The Group attaches great importance to cultivating scientific and technological innovation talents and has a number of experts from Tsinghua University. In order to further encourage employees to be engaged in innovation and R&D, the Group allows and encourages all frontline staff to propose R&D project requirements, which will be assessed by technical, market and finance experts organised by the Technology Research Institute, and after approval, they will receive R&D fund and conduct R&D activities. In addition, the Group encouraged staff to write, publish and gather articles. The Group also rewarded, commended and promoted R&D teams across the whole Group who noticeably promoted business innovation of the Group. In 2023, the Group has a total of 172 R&D personnel and invested an aggregate of RMB104 million in R&D activities.

In the future, the Group will continue to upgrade its building parks, smart healthcare and smart transportation businesses on the back of its digital transformation supported by Kunlun digital platform. We initiated a number of scientific research activities such as Neosys Al-specific controller development and Al ecology construction to enhance the accessibility and flexibility of Neosys controller applications by attaching embedded configurations, cloud-based simulation tools and additional IoT protocols such as MQTT. Leveraging on our technological advantages and synergies in energy and equipment management, the Group leads and advocates the construction and application of zero-carbon parks, green rail transit and green data centres.

#### §2.2 Protection of Intellectual Property

Protection of intellectual property is indispensable for innovative R&D and effective management of intellectual property is beneficial to protecting technological and innovative achievements and strengthening the competitiveness of enterprises. The Group fully respects the intellectual property of others, while firmly committed to protecting our own intellectual property rights from being infringed. The Group strictly complies with the Patent Law of the People's Republic of China (《中華人民共和國著作權法》), the Trademark Law of the People's Republic of China (《中華人民共和國商標法》) and other laws and regulations, and based on relevant provisions, formulated internal management systems such as the Administrative Measures for Intellectual Property Rights (《知識產權管理辦法》) to assist all business units in actively commercialising their scientific and technological achievements. The Group encourages scientific and technological innovations by clearly stipulating the target number of invention patents to be granted and providing bonuses and awards to inventors, and has engaged specialists to assist in patent applications. As the centralised management department of intellectual property, the Technology Research Institute of the Group handles all intellectual property applications of each business unit, and the Group has set up an intellectual property specialist position to carry out management as required.

In 2023, the Group obtained 3 patents during the year, totalling 35 patents by the end of 2023, and obtained 37 software copyrights during the year, totalling 194 software copyrights by the end of the year.

# §2.3 Leading Industry Development

As an important promoter of domestic energy-saving service industry and a leading enterprise in science and technology service industry, the Group actively cooperates with scientific research institutions and invests in the R&D of national scientific research projects. The Group also participates in industrial communication and research established by various organizations to promote the construction of an industrial standard system, making a commitment to drive industry development and progress.

The Group cooperated with scientific research institutions and intensely participated in many national scientific research projects to jointly promote the development of technologies in the industry. In 2023, we conducted in-depth collaborations with various businesses in the fields of smart energy-saving, smart heating and smart station. For instance, the Group cooperated with Chongqing Rail Transit (Group) Co., Ltd. (重慶市軌道交通 (集團) 有限公司) to carry out research on and application of smart stations for rail transit, participated in the research led by the Chongqing Municipal Rail Transit Construction Office (重慶市軌道交通建設辦公室) on low-carbon and intelligent construction, and key technologies for operation and maintenance of the full life cycle of the underground rail stations, and participated in the demonstration project of the China Association of Metros (中國城市軌道交通協會) to carry out the research on the energy saving engineering for the smart energy system based on the cloud platform.

In terms of formulating industry standards, the Group actively participated in the construction of the intelligent building industry standard system, including standards in the field of intelligent buildings and electrical, metro, heating and air conditioning and building energy conservation, data centre, utility tunnel, BIM as well as urban fire-fighting monitoring. The Group participated in the compilation of approximately 20 national and industrial standards, and actively promoted the healthy development of the industry.

- > On 1 January 2023, the Technical Rules for Numerical Simulation of Thermal Environment in Data Centres (《數據中心熱環境數值模擬技術細則》) which the Group had participated in its drafting was officially promulgated. It plays a supportive and leading role in the implementation of relevant strategic deployment of national new infrastructures, promotion of high-quality development of the computing industry, advancement in the application of various types of new technologies in data centres, and the development of new data centres.
- ➤ On 1 May 2023, the Technical Regulations for the Construction of Ethernet All-optical Network in Smart Parks (《智慧園區以太全光網絡建設技術規程》) which the Group had participated in its drafting was officially promulgated, under which Ethernet all-optical became a powerful tool for upgrading the network construction of smart parks, and would make valuable contribution to the digital, intelligent and green transformation of the construction of the parks.
- > On 19 December 2023, the Technical Guideline for Integrated Energy System on the User Side of the Energy Internet (《能源互聯網用戶側綜合能源系統技術導則》) which the Group had participated in its drafting passed the review. The guideline is the first of its kind in the industry. As an advanced and more operable guideline, it plays an important leading and guiding role in promoting the application and development of an integrated energy system on the user side of the energy Internet, increasing the proportion of the use of renewable energy in urban and rural construction areas, enhancing the efficiency of comprehensive utilisation of energy, and making contribution to the reduction of carbon emission.

As a leading enterprise in science and technology service industry, Technovator has achieved high quality, intelligence and diversification with its outstanding innovation and digital intelligence capabilities, strong market competitiveness and customer service satisfaction. Technovator has achieved numerous industry accolades as the industry benchmark for another year. Some of the awards and honours obtained by the Group in 2023 were as follows.

Awarded Unit	Awards and honors
	First Prize for "Design of Building Engineering Standards" in 2021 National Industry Excellent Survey and Design Awards
	2023 Outstanding Wuhan Municipal Engineering Gold Award
	2023 Top 10 Brands with Products of Craftsmanship for Building Equipment Management System in the Smart Building Industry of China (for seven consecutive years)
	2023 Top 10 Excellent Brands of Smart Control Platform for Building Parks in the Smart Building Industry of China
	Excellent Application Cases of 2023 China Urban Rail Transit High Quality Development Conference
	Paper awarded as 2023 Outstanding Paper in Green Building and Intelligent Building
	Beijing Municipal's Specialised, Unique and New Small and Medium-sized Enterprise
Tanafana Energy	Excellent Award of Green Energy Star
Tongfang Energy Saving Engineering	Top 100 Beijing Municipal's Specialised, Unique and New Expertise
Technology Co., Ltd.	Beijing New Technology and New Product
	5A Innovation Ability Rating awarded by the High-Tech Enterprises Association
	3A Credit Rating awarded by the Energy Conservation Association

# §3 ENVIRONMENT PROTECTION

Environment protection and energy conservation is an obligatory social responsibility and also the foundation for enterprises to achieve green development and operation. The Group's production and operation involve the production and manufacturing of smart controller, rail transit safety door, and intelligent heating system. As an unconventional high energy consuming company, despite the fact that environmental issues have not been identified as important to the Group in the materiality assessment, the Group continues to emphasise the importance of environmental protection in its daily operations and development, with energy conservation, emission reduction and recycling of resources as its environmental objectives during the course of business.

The Group is always strictly in compliance with relevant laws and regulations such as the Environmental Protection Law of the People's Republic of China (《中華人民共和國環境保護法》), the Law of the People's Republic of China on the Prevention and Control of Environmental Pollution by Solid Waste (《中華人民共和國固體廢棄物污染環境防治法》) and the Law of the People's Republic of China on Conserving Energy (《中華人民共和國節約能源法》). The Group formulated environmental management systems for processing and manufacturing business (such as PCB) in its production and operation, which includes the Rules Governing Identification of Environmental Factors and Determination of Important Factors (《環境因素識別、重要因素確定管理制度》), the Rules Governing Environmental Targets, Indicators and Programs (《環境目標、指標和方案管理制度》), the Rules Governing Environmental Monitoring and Conformance Evaluation (《環境監測與合規性評價管理制度》), and the Rules Governing Noncompliance and Rectification Measures on Environment (《環境不符合、糾正措施管理制度》), enabling the Group to dynamically assess its business impact on the environment and resources and continues to strengthen environmental management and control and improve its environmental management system. The Group has obtained the ISO 14001 Environmental Management System Certification and will continue to improve the environmental compliance risk management in its operation, promote innovating measures for environmental-friendly and sustainable development and establish a good corporate social image.

In 2023, there were no breaches of relevant environmental laws and regulations that had a material impact on the Group.

#### §3.1 Emission Management

The Group's enterprises follow a policy of source control, end-of-pipe treatment and technological innovation, and actively pursue technological improvements in all aspects to reduce emissions and waste generation. With an environmental objective of reducing pollutants emission in the course of business operation, the Group actively promoted green environmental protection development philosophy, and continuously enhanced the emission management, so as to reduce the generation of emission from source.

The Group does not involve the emission of industrial waste gas in its production and operation. A small amount of waste gas and direct greenhouse gas are emitted during the use of official vehicles, while indirect greenhouse gas indirect comes from production and power consumption in offices. Waste water is mainly generated from production and office operations. The Group reduced indirect waste gas emissions through standardizing the use of official vehicles. Since indirect greenhouse gases account for a large proportion of the Group's total greenhouse gases, the Group indirectly reduced greenhouse gas emissions by advocating electricity saving. The waste water emitted by the Group does not contain special pollutants, and will be discharged to the sewage treatment plant for treatment and purification through the municipal pipe network in the place where it operates.

	Type of exhaust gas	2023	2022
Waste gas emissions	Sulphur dioxide (kg)	0.41	0.27
	Nitrogen oxides (kg)	5.92	3.42
	Particulate matter (kg)	0.44	0.25
Direct greenhouse gas (ton carbon dioxide equivalence)		61.07	40.41
Indirect greenhouse gas (ton carbon dioxide equivalence)		2,549.45	2,971.43
Total greenhouse gases (ton carbon dioxide equivalence)		2,610.52	3,011.84
Greenhouse gas emission intensity (ton carbon dioxide equivalence/RMB10,000 revenue)		0.014	0.017

The Group attaches particular importance to waste management. In the process of product development and production, we identify hazardous waste from the source, and endeavour to reduce the impact of wastes on the environment as much as possible. Hazardous wastes discharged by the Group include dross spot generated during production and operation, used toner cartridges and used ink cartridges generated from office operations. Non-hazardous wastes are mainly metal packages, wires and waste cardboard boxes generated during production as well as used papers generated from office operations. With an environmental objective of reducing pollutants emission (including waste) in the course of business operation, the Group actively promoted green environmental protection development philosophy, and actively recycled the recyclable non-hazardous waste so as to reduce its impact on environment.

Some of the Group's offices cooperate with printing equipment providers in the place where they operate and the printing equipment providers are responsible for recycling and filling the used ink cartridges and recycling them, which can reduce waste. Hazardous wastes are disposed by qualified third party, while non-hazardous wastes are recycled by the Group and classified and collectively disposed by the environmental hygiene department. Metal packages, wires and waste cardboard boxes that can be used continuously are recycled by the Group and applied in the corresponding process to reduce waste.

Type of waste		2023	2022
	Tin dross (ton)	0.47	0.48
Hazardous waste	Used toner cartridges (kg)	16.80	17.60
	Used ink cartridges (kg)	2.35	2.35
Total hazardous waste (kg)		489.15	499.95
Discharge density of hazardous waste (kg/RMB10,000 revenue)		0.003	0.003
	Metal packages (ton)	0.27	0.28
Non-hazardous waste	Wires (ton)	0.14	0.13
Non-nazardous waste	Cardboard boxes (ton)	0.60	0.66
	Papers (ton)	71.28	51.82
Total non-hazardous waste (ton)		72.29	52.89
Discharge density of non-hazardous waste (kg/RMB10,000 revenue)		0.393	0.304

#### §3.2 Use of Resources

The Group's enterprises follow a policy of source control, end-of-pipe treatment and technological innovation, and actively pursue technological improvements in all aspects to increase recycling and continuously improving the efficiency of natural resources use and minimising the impact of operations on the environment and natural resources.

The main energy and resources consumed by the Group during its operation include: electric energy, gasoline, water resources, office supplies and packaging materials. Gasoline is mainly used for driving motor vehicles, and electric energy is mainly used for the Group's office and operating facilities. For production and manufacture and office operation, the Group's water resources all came from the municipal pipeline network, thus we did not need to worry about the water sourcing. In addition, office supplies such as paper are consumed during the Group's office operations.

Types of resources	2023	2022
Power consumption <sup>1</sup> (kWh)	4,178,742	4,870,399
Total gasoline consumption <sup>2</sup> (I)	27,851.78	18,428.00
Comprehensive energy consumption ('000 kWh)	4,422.14	5,031.46
Comprehensive energy consumption intensity (1000 kWh/RMB10,000 revenue)	0.02	0.03
Water consumption (m³)	35,137	38,878
Water consumption intensity (m³/RMB10,000 revenue)	0.191	0.224

The restatement of electricity consumption data for 2022 has led to changes in the data such as related comprehensive energy consumption and intensity, indirect greenhouse gases, and total greenhouse gases and intensity.

The gasoline consumption increased resulted from the increase in the use of the Group's vehicles in 2023 as compared with that in 2022, which led to an increase in related waste gas emissions and direct greenhouse gas emissions.

With an environmental objective of saving energy use and recycling of resources (including reducing use of water resources) in the course of business operation, the Group actively practices energy and resource saving and promotes the concept of green and energy-saving office by taking the following measures:

- an online office system has been implemented, paper approval has been replaced by an OA approval system, office printing has been reduced, and double-sided printing and the use of used paper are encouraged;
- mobile air conditioners have been installed in some offices and meeting rooms to address the issue of overtime work over the weekends in summer, which not only solved the air conditioning issue for overtime work and ad-hoc meetings over the weekends as there were no need to turn on the air conditioning on the whole floor, but also reduced the waste of energy;
- intelligent light control is used on certain floors of the office area. After work, lights in the office area and meeting rooms will automatically turn off. Sensor lights are used in meeting rooms and such lights will automatically turn off when there is no one in the meeting room, which will avoid the waste of energy;
- water-saving signs are posted over the sinks to enhance the awareness of water saving;
- b the inspection of water appliances in the office area has been strengthened to prevent "running, seeping, dripping and leaking" of water ("跑、冒、滴、漏").
- the management of official vehicles has been strengthened, under which, among others, each official car has been assigned a dedicated fuel card, use of official cars is not encouraged unless for handling special external business affairs, meetings held in multiple places are encouraged to be jointly held via video conference to reduce business trips; and employees are encouraged to use green transportation.

The packaging materials of the Group's products mainly include cardboard boxes, plastics and fillers. We strictly followed relevant national requirements and recycled certain packaging materials, so as to reduce the use of product packaging materials in the production process and reduce pollutant emissions.

Types of packaging materials	2023	2022
Cardboard boxes (ton)	5.00	5.90
Plastics (ton)	0.02	0.02
Fillers (ton)	0.02	0.02
Total consumption amount of packaging materials (ton)	5.04	5.94
Consumption of recycled packaging materials (ton)	0.11	0.12
Consumption density of packaging materials (kg/RMB10,000 revenue)	0.027	0.034

# §4 CARING FOR EMPLOYEES

Employees are the core element of the sustainable development of enterprises and an important component of the core competitiveness for enterprises and the people-oriented development and operation philosophy serves as the important premise of sustainable development for enterprises. Through well-established employment system, harmonious staff relationship, excellent working environment, reasonable incentives as well as protection of employees' interest, enterprises are allowed to form inner strong cohesion and work together with employees for mutual growth.

#### §4.1 Equal Employment

The Group strictly complies with laws and regulations of the related operation location such as the Labor Law of the PRC (《中華人民共和國勞動法》), the Labor Contract Law of the PRC (《中華人民共和國勞動合同法》), the Regulations on Prohibiting Use of Child Labor (《禁止使用童工規定》), Employment Ordinance (《僱傭條例》) in Hong Kong region and Employment Act (《就業法案》) of Republic of Singapore. With reference to its own conditions, the Group formulates and improves systems and measures, including the Management Measures for Staff Recruitment (《招聘管理制度》), the Welfare Management System (《福利管理制度》), the Enterprise Annuity Management System (《企業年金管理制度》), the Employee Complaint Management System (《員工申訴管理制度》), Employee Care and Subsidy Management (《員工關懷與補助管理》) as well as the Internship Student Management System (《實習學生管理制度》), specifying the requirements of the ages and working hours of applicants to avoid child labour and forced labour, to establish a sound inventive mechanism, devise a scientifically reasonable distribution system, protect legal rights of the staff, mobilise the enthusiasm and creativity of the staff, boost their efficiency and improve business benefits of the Group, accommodating the sustainable development demands of the enterprise.

#### Recruitment and dismissal

Upholding the principles of fairness, impartiality and openness, the Group recruits law-abiding talents who are suitable for the position by means of internal or society recruitment. The Group conducts exit interview with each staff member before he/she leaves the Company in order to ascertain the reasons for his/her resignation and realise continuous improvement and optimization. For employees in severe violations of labour discipline or the regulations of the Company, with gross negligence and malpractice, causing significant damage to the Company, or held criminally liable, the Group will take measures to dismiss them. There was no dismissal of employees by the Group for the abovementioned behaviours in 2023.

# Equal opportunity, diversity and anti-discrimination

The Group adheres to the principles of gender equality and equal pay for equal work, enters into labour contracts with all employees in accordance with the laws, and strictly implements various labour protection policies, to ensure all employees of different ethnicity, race, gender, religion and culture backgrounds enjoy equal employment opportunities and labour protection. In 2023, the Group did not have any material non-compliance issues in respect of the laws and regulations on employment, recruitment and dismissal, promotion, equal opportunity and anti-discrimination.

# Remuneration

The Group insists on the principles of making distribution according to performance, responsibility and contribution, and setting position-based remuneration that is subject to adjustment according to position change and the same standard for the same position. According to the regulations of the system of the Group, there will be a reasonable increase in the salary of employees per annum. In 2023, the Group did not commit any irregularities in remuneration packages.

#### Working hours and leaves

The Group strictly complies with the laws and regulations in relation to employees' working hours and leaves formulated by government at each level, reasonably arranges employees' work and rest time. The Group implements a standard working hour system which arranges employees to work five days per week and eight hours per day, and to take leave on weekends and statutory holidays. Employees can enjoy paid annual leave, paternity leave, marriage leave and funeral leave in accordance with the laws, while female employees can also enjoy a half-day leave in the International Working Women's Day on 8 March, breastfeeding leave and maternity leave. In 2023, the Group did not commit any irregularities on working hours and leaves. The Group strictly complies with relevant laws and regulations of the PRC, and there was no child labour or forced labour nor any violence of relevant laws.

#### **Benefits**

The Group complies with the requirements in national and local laws and regulations, and pays basic pension insurance, basic medical insurance, unemployment insurance, work-related injury insurance, maternity insurance and housing provident fund and when due each month for all employees. In 2023, the social insurance coverage rate of the Group's employees was 100%.

While providing competitive compensations, the Group also offers benefits such as meal allowance, heating allowance labour insurance and heatstroke prevention, weddings and maternity gifts and reimbursement of medical expenses for employees' children, and employees who meet certain requirements can participate in the corporate annuity plan. In addition, we also provide employees with group commercial accident insurance and additional medical insurance, quarterly birthday party and all kinds of holiday benefits, including for Women's Day, Mid-Autumn Festival, Dragon Boat Festival and Spring Festival.







Staff Birthday Party and holiday benefits of the Company

# **Employee Care**

Upholding "people centrism", the Group cares for every staff member, providing institutional guarantee for the basic needs of employees who have difficulties in livelihood, or suffered from sickness. In addition to helping the staff to solve substantive issues, the Group also organised love and care activities to console employees in need, such as giving away medical consultation cards to the employees struggled with family hardship and poor health, so as to establish a corporate culture of mutual support and care, boost the corporate cohesion and enhance employees' sense of well-being.

During the reporting period, the Group has a total workforce of 665, with an employee turnover rate of 11.0%.

Set out below is the staff employment by type and their turnover:

Age	Number of employees	Proportion of total employees	Turnover rate
Under 30 years old (30 years old exclusive)	71	10.7%	29.6%
30-50 years old (50 years old exclusive)	492	74.0%	8.9%
50 years old and above	102	15.3%	7.8%

Gender	Number of employees	Proportion of total employees	Turnover rate
Male	442	66.5%	9.5%
Female	223	33.5%	13.9%

Region	Number of employees	Proportion of total employees	Turnover rate
Mainland	657	98.8%	11.0%
Hong Kong, Macao and Taiwan	2	0.3%	0
Overseas	6	0.9%	16.7%

Level	Number of employees	Proportion of total employees
Senior management	22	3.3%
Middle-level management	84	12.6%
General staff	559	84.1%

Note: The "senior management" in this report refers to employees at the general manager level of the Group and Mr. Zhao Xiaobo, a Director of the Group.

# §4.2 Staff Development and Training

The talent is the core competitiveness for enterprises. Adhering to the principle of mutual development for the enterprise and employees, the Group made efforts to provide broad career platform and development space for its employees by setting up training system for talent development and laying smooth career path for employees' promotion.

The Group established the Performance Appraisal Management System (《績效考核管理制度》), which takes the business performance as the core, comprehensively considers employees' potential capability and developmental needs, and specifies the promotion process for employees to ensure that all employees enjoy a fair and smooth promotion opportunities. The Group classified the job positions into five categories, namely management, management services, technical, marketing and operation based on the requirements of business development, and subdivided their functional department and development system according to employees' work experience and knowledge.

The Group formulated and implemented the Training Management System (《培訓管理制度》) and developed a training system featuring "Three Levels", "Four Types" and "Three Tiers". Trainings purposely cover aspects of corporate management, leadership, qualification certification, skills training and corporate culture, so as to improve the knowledge and skill level of employees, highlight key talents cultivation and provide a sound basis for the improvement of the Group's operation. Furthermore, the Training Management System (《培訓管理制度》) also provides training mechanism and training information feedback in a bid to improve the training efficiency and refine employees' training work.



**Training Management System of the Group** 

In accordance with the Training Management System (《培訓管理制度》), the Group takes the development goal and employees' actual needs as the starting point while the Human Resources Department designs targeted training development plan for different ranks and types of employees according to the annual strategy, operation plan and coordinated resources of the Group.

- For new employees, the Group conducts a centralised induction training once a month, while instructors are appointed to offer one-to-one induction training for new employees, and the training coverage rate of new employees is 100%.
- For the whole staff, the "micro classroom" live broadcast in the "Ding Talk" office group is launched once a month in order to improve their professional quality.
- For senior leaders and key talents reserve, the Group cooperates with a number of external training
  institutions to provide employees with external training courses in accordance with their positions.
  During the year, the Group arranged relevant staff members to attend training courses held by the
  Ministry of Housing and Urban-Rural Development.
- For newly-promoted managers and key talent reserve, the Group carried out basic management training courses to support the talent echelon construction of the Group. The Group effectively urged employees to complete their self-education courses, and adopted multiple measures to empower individual promotion.

In terms of the professional qualification and occupational title, the Group organises and provides training to its employees on a regular basis to encourage them to participate in the qualification examination and obtain the qualification certificate. In 2023, employee training hours of the Group were 7,891 hours.

The percentage of the employees trained and training hours per capita by gender are as follows:

	Percentage of the employees trained	Training hours per capita (hour)
Male employees	93.9%	13.76
Female employees	91.8%	12.02

The percentage of the employees trained and training hours per capita by the class of employee are as follows:

	Percentage of the employees trained	Training hours per capita (hour)
Senior Management Middle-level management	63.6% 84.5%	10.04 39.38
General staff	95.6%	9.12

# §4.3 Occupational Health and Safety

Safety production and employee's health are powerful guarantee for stable operation of enterprise. The Group pays high attention to employee's health and safety, implements safety production and occupational disease prevention, and commits to providing a healthy and safe production environment and working space for employees. It strictly abides by the relevant laws and regulations, such as the Safety Production Law of the People's Republic of China (《中華人民共和國安全生產法》) and the Occupational Disease Prevention Law of the People's Republic of China (《中華人民共和國職業病防治法》), implements the safety management policy of safety-led, prevention-oriented and comprehensive management, and carries out the responsibility system for production safety. The Group formulated the Administrative Measures for Safe Work Production (《安全生產工作管理辦法》), Inspection System for Safe Production (《安全生產檢查制度》), Post Safety Operation Rules (《崗位安全操作規程》), Provision and Management System for Labor Protection Articles (《勞動防護用品配備和管理制度》), Management System for Dangerous Work (《危險作業管理制度》), Reward and Punishment System for Safe Work (《安全生產獎勵和處罰制度》) to ensure the standard of operation, equipment and management in the production process. It has continuously improved occupational health and safety performance by taking effective management measures to prevent loss from accidents.

#### Implement responsibility and strict management

As the centralised management department of safe production of the Group, the manufacturing department signs the fire control and safe production management responsibility letters with each manufacturing base layer by layer. Base leaders and responsible persons of the departments, departments and teams, teams and individuals sign layer by layer to establish the principle that safety management must attached to production management and whoever in charge must be held accountable.

Safety officers are appointed in the base to be responsible for the arrangement, deployment, supervision and summary of safe production work in the office area. Base safety officers are the persons in charge of the safe production of the manufacturing bases. Safety officers are responsible for the safe production of the manufacturing bases, and the base senior leaders are the first person responsible for the safe production. The managers of each department are the persons in charge of the work safety of the departments, and personnel are designated to be directly in charge of the safe production.

# Strengthen safety publicity and education to improve the safety quality of employees

Employees' safety standards and their awareness and consciousness of recognizing the hidden danger of accidents are directly related to production safety. As such, we must do a good job of publicity and education and standardise the safe production operations of employees to achieve safe production, and let employees understand that "from I am required to be safe to I want to be safe, I will be safe" ("要我安全到我要安全、我會安全"), and truly realise "do not hurt others, do not hurt themselves, do not be hurt by others" ("不傷害他人、不傷害自己、不被他人傷害") to transform the safety behaviours from passive acceptance to conscious and active actions and lay a solid foundation for production safety. We actively provide safety education and training to our employees, including the three-level safety orientation education, and employees in special positions are required to hold necessary certificates. The Group implements a regular safety meeting system, organises safety week and monthly activities, and rolls out safety publicity activities.

#### Strengthen safety inspection and strengthen safety rectification

To eliminate safety hazards, make safety precautions, provide safe and reliable working environment for employees and enhance their sense of security, the Group makes hard efforts in the renovation and rectification of safety facilities and increases safety rectification and rectification efforts. The Group carries out the maintenance of its production equipment and facilities as required. Special equipment is registered and filed in accordance with national requirements, and tested on a regular basis. Fire-fighting equipment is also installed and tested on a regular basis. Emergence exits are provided in workshops and dedicated personnel are assigned to manage hazardous chemicals. The Group establishes safety checklist for safe production and performs regular safety inspection, holiday inspection, seasonal inspection, electrical equipment safety inspection and temporary random inspection. If any problem is found, a notice of inspection and rectification will be issued in time. If the problem cannot be corrected, preventive measures shall be formulated and incorporated into the rectification plan, and measures will be formulated and implemented step by step, which ensures the normal operation of the Company's safe production. The Group strictly implements internal policies such as the Management System for Safe Use of Electricity (《安全用電管理制度》), the Protection Measures for Electricity Leakage of Equipment and Circuit (《設備、電路中的漏電保護措施》), and Special Equipment and Operator Management System (《特種設備及操作人員管理制度》) and Management System for Hazard Identification, Risk Assessment and Measure Implementation (《危險源辨識、風險評價、確定 措施管理制度》). It conducted risk management and hazard investigation in an orderly manner, formed a target-monitoring-evaluation-improved occupational health management model and carried out detailed and process-based safety management for all aspects of production and operation.

#### Safe production emergency management

Safety prevention and emergency work are the fundamental guarantees for achieving safe production. The Group has formulated the Fire Facilities Management System (《消防設施管理制度》) on the basis of strict compliance to the Law of the People's Republic of China on Fire Prevention (《中華人民共和國消防法》). In addition, the Group organises employees to carry out fire emergency drills on a regular basis, and carries out effective safety supervision on daily production and operation as well as major holiday fire inspections. For the emergency preparation, the Group formulated the QES Emergency Preparedness and Corresponding System (《QES應急準備和相應制度》), Production Safety Accident Emergency Rescue Plan (《生產安全事故應急救援預案》), Emergency Preparedness and Response Plan for Mechanical Injury (《機械傷害應急準備與響應預案》) and other methods to clarify emergency response measures, improve employees' emergency response and rescue capabilities, and ensure life safety and property safety.

#### Occupational health protection

In the aspect of the occupational hazards prevention and control, the Group formulated a series of systems, including the Management System for Objectives and Solutions of Occupational Health and Safety (《職業健 康安全目標和方案管理制度》) and the Management System for Occupational Health and Safety Performance Monitoring and Compliance Evaluation (《職業健康安全績效監測與合規性評價管理制度》) in accordance with the requirements of the system. The Group clearly defines the responsibilities of occupational disease prevention and control of various departments and positions, to implement occupational disease prevention and management in order to facilitate the goal of creating a safety, healthy and pleasant working environment for employees. The Group formulated and issued the Provision and Management System for Labor Protection Articles (《勞動防護用品配備和管理制度》) and Administrative Measures for Industrial Accidents (《工傷事故 管理辦法》) to regulate the types and duration of labour protection equipment for all positions and specify the work-related accident response process and support arrangements. The occupational hazards faced by our staff are mainly dust, waste gas and steam in the production department. We implement 5S management to ensure the control of production lighting, dust and noise to reduce occupational hazards. The Group regularly provides employees with gloves, masks and other protective equipment, electrostatic dischargers and other labour protection facilities, posts safety warning signs and sets up safety barriers to safeguard their safety and health. The Group provides its employees with free health check-ups annually and monitors their health condition on a regular basis. The Group also purchases supplementary medical insurance for its employees.

In 2023, there was no instance of material non-compliance in providing safe working environment and protecting employees from occupational hazards. No fatal or serious production accident occurred and the hours of work injury loss was zero, and there were no fatal accidents occurred concerning safe production responsibilities in both 2021 and 2022.

#### §5 PRODUCT RESPONSIBILITY

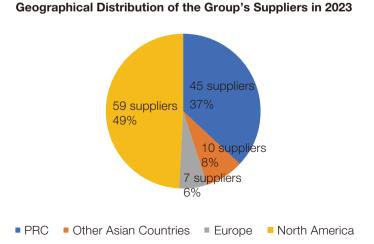
#### §5.1 Supply Chain Management

The sincere cooperation of our suppliers has been an important guarantee for our on-going operation. The Group upholds an open, fair and impartial principal and attaches importance to the communication with our suppliers in a bid to establish a long-term, win-win relationship with them, jointly undertake product responsibility and strengthen quality assurance.

The Group has formulated the Supplier Management and Control Procedure (《供貨商管理控制程序》). It specifies the obligations of procurement related departments such as purchasing department, quality management department, and storage and distribution department, and provides the basic requirements and workflow for the selection, assessment and management of suppliers. The Group has also instituted the Table of Data and Comments on Suppliers (《供應商資料及評價表》). From the aspects of enterprise qualification, performance capability, product quality and after-sales service, we will carry out supplier evaluation. According to the evaluation results, supplier access and exit will be implemented according to the regulations so as to control the quality of the source. If necessary, site examination will be conducted on the manufacturers who are admitted to the suppliers list of the Group for the first time in order to exercise stringent risks control. All suppliers are evaluated and reviewed by the Group in accordance with this evaluation methodology.

The Group has passed ISO 14001:2015 Environmental Management System certification and strictly abides by QC080000 electronic and electrical originals and products hazardous substances process management system. Most of the Group's products are exported to Europe and need to comply with RoHS (Restriction of Hazardous Substances) standards, REACH (Registration, Evaluation, Authorisation and Restriction of Chemicals) standards and WEEE (Waste Electrical and Electronic Equipment) Directive. Therefore, the Group strengthens the evaluation and management of RoHS and REACH raw materials and auxiliary materials suppliers, and specifies that raw material suppliers should be qualified agents, and the materials supplied should be produced and packaged by the original manufacturers so that they can be traced back to their origins. The suppliers with good and high reputation, sufficient quality management and environmental management system certification will be given priority to reduce environmental and social risks in the supply chain and strengthen quality assurance. In order to effectively ensure that suppliers' products meet the requirements of HSF (Hazardous substances free) and that the product quality, price, delivery date, and the coordination degree of hazardous substances reduction meet the requirements of the Group's hazardous substances process management system, the Group has formulated the Procedures for Control on Product Procurement Process (《產品採購過程控制程序》) to standardise the procurement process, reduce operational risks, and achieve standardised management of global multichannel supply in terms of procurement of raw materials, ancillary materials, suppliers, as well as logistics, trade and other service providers. For finished product suppliers, the Group prioritises suppliers that have passed the Environmental Management System (ISO 14001) and Occupational Health and Safety Management System (OHSAS18001) certification.

During the reporting period, the Group had 121 suppliers and the distribution of suppliers is as follows:



#### §5.2 Product Quality

The Group adheres to the idea of "Quality Comes First" in all workplaces and strictly complies with the Product Quality Law of the People's Republic of China (《中華人民共和國產品質量法》). It established quality management system and electrical appliance harmful substances management system based on the Group's actual situations and in accordance with ISO 9001:2005 Quality Management System (《質量管理體系》), QC080000 (IECQ-HSPM) Process Management System for Electronic and Electrical Originals and Products Hazardous Substances (《電子與電器原件和產品有害物質過程管理體系》) and other requirements, and passed the third-party system certification. At the same time, the Group instituted an effective quality management structure according to the requirements of quality management system by setting up a centralised department at the management layer and a quality control position at the project implementation layer to fully implement product quality assurance work. With the extensive application of AI, our Group paid more attention to data quality in product quality management in recent years and established the standards on meta data collection and data quality in relevant industry.

In conjunction with the need for our products to meet not only the requirements of highly reliable management of public facilities, but also the specificities of the environment in which the equipment operates, the Group strictly implements quality control measures, including formulating the Management System for Consistency of Certified Products (《認證產品一致性管理制度》), the QES Rectification Measures Management System (《QES 糾正措施管理制度》), the Management System for Unqualified Products Output (《產品不合格輸出管理制 度》) and Management System for Unqualified Projects Output (《工程不合格輸出管理制度》), so as to ensure the product's specific electromagnetic environment and application scenarios. In order to clarify product and engineering eligibility criteria in the aspects of design, purchasing, producing process and delivery, and standardise treatment of potentially unqualified products and unqualified projects, the interface between market demand and R&D tasks is facilitated to ensure that customer needs are met by deploying a crossdepartmental R&D management environment. At the same time, we follow the cycle of Plan (P), Do (D), Check (C) and Action (A) for quality management to carry out product work in an orderly, effective and continuous manner. In terms of software research and development, the Group passed the CMMI, namely Capability Maturity Model Integration, International Certification, obtained the CMMI 2.0III qualification certificate evaluated by the Carnegie Mellon Software Engineering Institute (SEI) so as to ensure that the Group could effectively handle more complicated software problems based on CMMI to achieve parallel progress of software engineering, and that the R&D process is fully traceable, to further benefit from coordination of various subjects and process improvement, which marks that the Group's software development, quality management and process improvement has been at the forefront of the world. Product testing is independent of product development. In the stage of product design, parallel test plans are designed, and testing can be further divided into two independent processes of testing and verification according to needs. As for key products and major projects, R&D personnel will be dispatched to provide on-site support and collect first-hand information in a timely manner so as to solve the problems swiftly. For the secrecy system of the product, through the Group's practice in secrecy-related projects, we have accumulated experience in the development of secrecy-related systems and the selection of secrecy-related application components. In order to meet the needs of more application scenarios, we plan to strengthen our R&D efforts in both security detection and real-time response of our products in the future, including: meeting the security protection needs of national critical infrastructure and meeting the needs of unmanned rail vehicles, etc.

Benefited from the comprehensive product quality management process, no product was recalled for safety and health reasons in 2023. No material non-compliance incidents occurred on health and safety matters relating to products and services provided. There was no violation of relevant laws and regulations relating to advertisements and trademarks that have material impact on the Group.

#### §5.3 Customer Service

Customers are the foundation in the survival and development of companies. The customers of the Group are mainly enterprises. Therefore, the Group insists on customer-oriented approach, takes effective feedbacks from customers as driving force of our continual progress and development and adheres to improving customer satisfaction in order to establish long-term and amiable relationships with customers. The Group formulated Customer Service Management System (《客服管理制度》) and provided the product after-sales service hotline and mailbox to our customers. In integrated management department, customer service officer is in place to answer enquiries from customers. Upon receiving customers' complaint, the integrated management department will coordinate, liaise with the manufacturing department on a timely basis and follow up the handling progress, and send a quality feedback form to the customer for his/her feedback after the completion of the handling progress in order to make sure that every complaint is handled properly. When our products do have quality problems, customers can fill in the quality feedback form and send it to our customer service officers by email. If it is necessary to return the product to the factory for maintenance after communication between the technical personnel and the customer, the customer shall deliver the defect product (including the list of defect product) to the designated maintenance centre of the Group for maintenance service as informed by the customer service officer.

In 2023, the Group has not received any complaints about quality problems of self-produced components and a total of 1 complaint about quality problems of outsourced finished products. The Group actively cooperated with customers and finished product suppliers to handle complaints, and timely assisted finished product suppliers to improve their work process according to customers' advice. The Group resolved all customer complaints and customer satisfaction surveys showed 100% satisfaction. Due to the nature of our business, the Group does not directly provide products and services to individual customers, so it does not involve customer personal data or privacy.

#### §6 ANTI-CORRUPTION

An honest and upright working environment is an essential guarantee for an enterprise to achieve a long-term development. The Group is devoted to fighting against any kind of corruptions. It strictly abides by the national laws and regulations, including the Supervision Law of the People's Republic of China (《中華人民共和國監察法》), the Criminal Law of the People's Republic of China (《中華人民共和國反洗錢法》), the Rules on Supervision and Enforcement for Discipline Inspection Authority (《紀律檢查機關監督執工作規則》) and the Rules on Supervision and Enforcement for Regulation Authorities (《監察機關監督執法工作規定》). The Group always maintains a "zero tolerance" attitude towards acts of corruption. With the mindset of being responsible to customers, honest to the Company, non-corrupt, responsible, pragmatic and steady, the Group has continuously strengthened its organizational structure and team building, and improved its internal management system and supervision mechanism. In the Group's management system compilation and staff manual, we have clearly required all staff to be fair and integrity. The Group also signed an integrity agreement with each employee and enhanced employees' vigilance against corruption to further standardise their conduct.

The internal control department of the Group is responsible for anti-corruption and regularly checks the internal control and management documents and systems of the Group. It pays close attention to the update of relevant national laws and regulations, and revises relevant internal control and anti-corruption management systems based on the requirements of laws and regulations. The Group brings the work of anti-corruption into all kinds of important meetings of the Group, takes it as an important matter in the training of the Group's internal control and management, and strengthens the anti-corruption propaganda and education through the billboard. It requires all employees to be fair and honest so as to create a cultural atmosphere on clean and integrity. In 2023, our accumulated training time for anti-corruption was 70 hours. For anti-corruption, there were no cases of violation occurred that have material impact on the Company and no cases of corruption or corruption litigation occurred. In cooperation with our suppliers, the Group expressly prescribes the anti-corruption clauses through relevant contracts and annexes.

The Group also set up internal reporting channels, including mailbox, telephone hotline and e-mail, and provided anti-corruption channels for cooperative suppliers. Employees and suppliers can report corruption and bribery anonymously or in real name through these channels which are supervised and managed by the internal control department of the Group. If there is case of improper act reported, the Group will initiate a response process and the case will be timely reported to the responsible person of the department or the management of the Group and be strictly and thoroughly investigated. For the privacy protection of whistle-blowers, the Group completely conceals all the information of the whistle-blowers when handling the reported cases, and will not provide the reported evidence to the person being reported or any other content that may disclose the information of the whistle-blowers. During the year, the Group did not receive any report related to corruption and violation of the integrity practice policy.

#### **§7 COMMUNITY PARTICIPATION**

As a responsible enterprise citizen, the Group has been actively responding to the national call by honestly fulfilling its social responsibilities and contributing a harmonious and win-win momentum to the society. Capitalizing on its own strengths and advantages, the Group has practiced its social responsibility and cared for people's needs for heating by ensuring the heating time.

According to the "providing heating in staggered peak periods" requirement by the government, as at 8 October 2023, Youyi Heating Factory under the Group started the operation of coal-firing for the heating of 2023-2024.



Youyi Heating stocked the raw coal for heating in advance as well as maintained and improved the equipment and facilities by adopting the ways such as "stock coal in summer for the use in winter", "problems in winter to be fixed in summer", thereby providing strong guarantee of heating. Meanwhile, it also improved various safety systems, formulated heating emergency proposals and established heating shifts and emergency repairing system, and formed a 24-hour-shift emergency repairing support team, which safeguarded the smooth launching and safe operation of winter heating. In order to improve the heating quality, the heating factory and heating exchanger station underwent comprehensive checking, further ensuing the heating capacity and quality. After the end of the previous heating season, Youyi Heating has performed comprehensive examination on all heating equipment, heating pipes and wires. By staggering the peak seasons, it collected and stored the coal in summer to prepare for the use in winter. In addition, it also tested the heating network to ensure all the equipment can be used without defects for stable heating.

In the future, driven by the carbon peak and carbon neutrality goals, the Group will continue to undertake its social responsibilities, protect the city temperature with actions, serve the people's livelihood, and "heat up" the people's happiness with heating.

#### **SEHK ESG REPORTING GUIDE CONTENT INDEX**

	ESG Reporting Guide	Reporting Contents
Subje	ect Area A. Environmental	
Aspe	ct A1: Emissions	
A1	General Disclosure Information on: (a) the policies; and (b) compliance with relevant laws and regulations that have a significant impact on the issuer relating to air and greenhouse gas emissions, discharges into water and land, and generation of hazardous and non-hazardous waste.	3. Environment Protection
A1.1	The types of emissions and respective emissions data.	3.1 Emission Management
A1.2	Direct (Scope 1) and energy indirect (Scope 2) greenhouse gas emissions (in tonnes) and, where appropriate, intensity (e.g. per unit of production volume, per facility).	3.1 Emission Management
A1.3	Total hazardous waste produced (in tonnes) and, where appropriate, intensity (e.g. per unit of production volume, per facility).	3.1 Emission Management
A1.4	Total non-hazardous waste produced (in tonnes) and, where appropriate, intensity (e.g. per unit of production volume, per facility).	3.1 Emission Management
A1.5	Description of emission target(s) set and steps taken to achieve them.	3.1 Emission Management
A1.6	Description of how hazardous and non-hazardous wastes are handled, and a description of reduction target(s) set and steps taken to achieve them.	3.1 Emission Management
Aspe	ct A2: Use of Resources	
A2	General Disclosure Policies on the efficient use of resources, including energy, water and other raw materials.	3.2 Use of Resources
A2.1	Direct and/or indirect energy consumption by type (e.g. electricity, gas or oil) in total (kWh in '000s) and intensity (e.g. per unit of production volume, per facility).	3.2 Use of Resources
A2.2	Water consumption in total and intensity (e.g. per unit of production volume, per facility).	3.2 Use of Resources
A2.3	Description of energy use efficiency target(s) set and steps taken to achieve them.	3.2 Use of Resources
A2.4	Description of whether there is any issue in sourcing water that is fit for purpose, water efficiency target(s) set and steps taken to achieve them.	3.2 Use of Resources
A2.5	Total packaging material used for finished products (in tonnes) and, if applicable, with reference to per unit produced.	3.2 Use of Resources

Aspe	ct A3: The Environment and Natural Resources	
A3	General Disclosure Policies on minimising the issuer's significant impacts on the environment and natural resources.	3. Environment Protection
A3.1	Description of the significant impacts of activities on the environment and natural resources and the actions taken to manage them.	3. Environment Protection
Aspe	ct A4: Climate Change	
A4	General Disclosure Policies on identification and mitigation of significant climate-related issues which have impacted, and those which may impact, the issuer.	Coping with     Climate Changes
A4.1	Description of the significant climate-related issues which have impacted, and those which may impact, the issuer, and the actions taken to manage them.	Coping with     Climate Changes
Subje	ect Area B. Social	
Empl	oyment and Labour Practices	
Aspe	ct B1: Employment	
B1	General Disclosure General Disclosure Information on:  (a) the policies; and  (b) compliance with relevant laws and regulations that have a significant impact on the issuer relating to compensation and dismissal, recruitment and promotion, working hours, rest periods, equal opportunity, diversity, anti-discrimination, and other benefits and welfare.	4.1 Equal Employment
B1.1	Total workforce by gender, employment type (for example, full- or part-time), age group and geographical region.	4.1 Equal Employment
B1.2	Employee turnover rate by gender, age group and geographical region.	4.1 Equal Employment
Aspe	ct B2: Health and Safety	
B2	General Disclosure General Disclosure Information on:  (a) the policies; and  (b) compliance with relevant laws and regulations that have a significant impact on the issuer relating to providing a safe working environment and protecting employees from occupational hazards.	4.3 Occupational Health and Safety
B2.1	Number and rate of work-related fatalities occurred in each of the past three years including the reporting year.	4.3 Occupational Health and Safety
B2.2	Lost days due to work injury.	4.3 Occupational Health and Safety
B2.3	Description of occupational health and safety measures adopted, and how they are implemented and monitored.	4.3 Occupational Health and Safety

Aspe	ct B3: Development and Training	
В3	General Disclosure Policies on improving employees' knowledge and skills for discharging duties at work. Description of training activities.	4.2 Staff Development and Training
B3.1	The percentage of employees trained by gender and employee category (e.g. senior management, middle management).	4.2 Staff Development and Training
B3.2	The average training hours completed per employee by gender and employee category.	4.2 Staff Development and Training
Aspe	ct B4: Labour Standards	
B4	General Disclosure  (a) the policies; and  (b) compliance with relevant laws and regulations that have a significant impact on the issuer relating to preventing child and forced labour.	4.1 Equal Employment
B4.1	Description of measures to review employment practices to avoid child and forced labour.	4.1 Equal Employment
B4.2	Description of steps taken to eliminate such practices when discovered.	4.1 Equal Employment
Opera	ating Practices	
Aspe	ct B5: Supply Chain Management	
B5	General Disclosure Policies on managing environmental and social risks of the supply chain.	5.1 Supply Chain Management
B5.1	Number of suppliers by geographical region.	5.1 Supply Chain Management
B5.2	Description of practices relating to engaging suppliers, number of suppliers where the practices are being implemented, and how they are implemented and monitored.	5.1 Supply Chain Management
B5.3	Description of practices used to identify environmental and social risks along the supply chain, and how they are implemented and monitored.	5.1 Supply Chain Management
B5.4	Description of practices used to promote environmentally preferable products and services when selecting suppliers, and how they are implemented and monitored.	5.1 Supply Chain Management

Aspe	ct B6: Product Responsibility	
B6	General Disclosure General Disclosure Information on:  (a) the policies; and  (b) compliance with relevant laws and regulations that have a significant impact on the issuer relating to health and safety, advertising, labelling and privacy matters relating to products and services provided and methods of redress.	5. Product Responsibility
B6.1	Percentage of total products sold or shipped subject to recalls for safety and health reasons.	5.2 Product Quality
B6.2	Number of products and service related complaints received and how they are dealt with.	5.3 Customer Service
B6.3	Description of practices relating to observing and protecting intellectual property rights.	2.2 Protection of Intellectual Property
B6.4	Description of quality assurance process and recall procedures.	5.2 Product Quality
B6.5	Description of consumer data protection and privacy policies, and how they are implemented and monitored.	Explained
Aspe	ct B7: Anti-corruption	
В7	General Disclosure General Disclosure Information on:  (a) the policies; and  (b) compliance with relevant laws and regulations that have a significant impact on the issuer relating to bribery, extortion, fraud and money laundering.	6. Anti-corruption
B7.1	Number of concluded legal cases regarding corrupt practices brought against the issuer or its employees during the reporting period and the outcomes of the cases.	6. Anti-corruption
B7.2	Description of preventive measures and whistle-blowing procedures, and how they are implemented and monitored.	6. Anti-corruption
B7.3	Description of anti-corruption training provided to directors and staff.	6. Anti-corruption
Comi	nunity	
Aspe	ct B8: Community Investment	
B8	General Disclosure Policies on community engagement to understand the needs of the communities where the issuer operates and to ensure its activities take into consideration the communities' interests.	7. Community Participation
B8.1	Focus areas of contribution (e.g. education, environmental concerns, labour needs, health, culture, sport).	7. Community Participation
B8.2	Resources contributed (e.g. money or time) to the focus area.	7. Community Participation

### **Independent Auditor's Report**

Independent auditor's report to the shareholders of Technovator International Limited

(Incorporated in Singapore with limited liability)

#### **OPINION**

We have audited the consolidated financial statements of Technovator International Limited ("the Company") and its subsidiaries ("the Group") set out on pages 88 to 148 which comprise the consolidated statement of financial position as at 31 December 2023, the consolidated income statement, the consolidated income statement and other comprehensive income, the consolidated statement of changes in equity and the consolidated cash flow statement for the year then ended and notes, comprising material accounting policy information and other explanatory information.

In our opinion, the consolidated financial statements give a true and fair view of the consolidated financial position of the Group as at 31 December 2023 and of its consolidated financial performance and its consolidated cash flows for the year then ended in accordance with Hong Kong Financial Reporting Standards ("HKFRSs") issued by the Hong Kong Institute of Certified Public Accountants ("HKICPA") and have been properly prepared in compliance with the disclosure requirements of the Hong Kong Companies Ordinance.

#### **BASIS FOR OPINION**

We conducted our audit in accordance with Hong Kong Standards on Auditing ("HKSAs") issued by the HKICPA. Our responsibilities under those standards are further described in the *Auditor's responsibilities for the audit of the consolidated financial statements* section of our report. We are independent of the Group in accordance with the HKICPA's *Code of Ethics for Professional Accountants* ("the Code") together with any ethical requirements that are relevant to our audit of the consolidated financial statements in Singapore, and we have fulfilled our other ethical responsibilities in accordance with these requirements and the Code. We believe that the audit evidence we have obtained is sufficient and appropriate to provide a basis for our opinion.

#### **KEY AUDIT MATTERS**

Key audit matters are those matters that, in our professional judgement, were of most significance in our audit of the consolidated financial statements of the current period. These matters were addressed in the context of our audit of the consolidated financial statements as a whole, and in forming our opinion thereon, and we do not provide a separate opinion on these matters.

#### Accounting for construction projects

Refer to note 2 to the consolidated financial statements and the accounting policies on page 109.

#### **The Key Audit Matter**

The Group's revenue for the year ended 31 December 2023 from construction projects totalled RMB1,444 million, which accounted for 79% of the total revenue for the year. The construction projects of the Group are primarily energy saving projects relating to transportation, building and industrial businesses.

Revenue from construction projects is recognised in proportion to the stage of completion of the project, measured by comparing the costs incurred up to the reporting date to the total forecast costs at completion of the project when the control of the goods is regarded as being transferred over time under HKFRS 15, with reference to written documentation from customers indicating their acceptance of the work performed to reporting date on projects.

Based on the nature of construction activities, revenue and profit or loss recognised on a project in progress at the reporting date is highly dependent on management's estimation of the total costs required to complete the project and the percentage of work completed at the reporting date.

#### How the matter was addressed in our audit

Our audit procedures to assess accounting for construction projects included the following:

- obtaining an understanding of the entity and its environment and assessing the design, implementation and operating effectiveness of management's key internal controls in relation to accounting for construction projects;
- inspecting contracts on a sample basis to obtain an understanding of the key terms and risks associated with individual projects and the accounting implications thereof;
- recalculating management's calculations of the percentage of completion at the reporting date and revenue recognised for each project by comparing the key inputs in the calculations, including total project revenue, costs incurred to date and amounts invoiced to date, with project terms, invoices issued and vendor invoices, on a sample basis;
- examining written documentation from customers indicating their acceptance of the work performed to reporting date on projects, with reference to related third party engineers' certification of work completed, if any, on a sample basis;

#### Accounting for construction projects (Continued)

Refer to note 2 to the consolidated financial statements and the accounting policies on page 109.

#### **The Key Audit Matter**

## We identified accounting for construction projects as a key audit matter because a significant degree of management judgement is required to be exercised, based on the latest progress of each project, particularly in estimating the future costs to complete a project which could be subject to management bias.

#### How the matter was addressed in our audit

- challenging management's estimations of the expected future costs required to complete individual projects by comparing costs to be incurred with signed subcontractor projects and by benchmarking with similar estimations for comparable projects, on a sample basis, and assessing if there was any indication of management bias in the estimations;
- assessing the reliability of management's projects cost forecasting process and whether there is any indication of management bias by comparing the actual costs for projects completed during the current year to forecasts made at the prior year end and enquiring of management for reasons for any material differences between the estimations and the actual outcome:
- identifying possible onerous projects by comparing the latest budgeted costs, taking into consideration the actual costs incurred up to 31 December 2023, with the project revenue for individual projects, on a sample basis, and assessing if any provision for foreseeable losses was required when the budgeted costs exceeded the project revenue; and
- assessing the related disclosures in the consolidated financial statements with reference to the requirements of the prevailing accounting standards.

#### Valuation of contract assets and trade receivables

Refer to notes 16 and 17 to the consolidated financial statements and the accounting policies on pages 102-105.

#### **The Key Audit Matter**

The Group's contract assets and trade receivables arise from the Group's construction projects. As at 31 December 2023, the aggregate amount of contract assets and trade receivables totalled RMB2,724 million.

The Group measures loss allowances on contract assets and trade receivables at amounts equal to lifetime expected credit losses (the "ECL") using a provision matrix which involves significant management judgement in estimating loss rate and adjusting factors that are specific to the debtors and an assessment of both the current and forecast industries in which they operate at the reporting date.

At 31 December 2023, the Group recognised loss allowances for contract assets and trade receivables of RMB216 million.

We identified the valuation of contract assets and trade receivables as a key audit matter because of the significance of the contract assets and trade receivables balance and because the estimation of ECL is inherently subjective and involves a significant degree of management judgement.

#### How the matter was addressed in our audit

Our audit procedures to assess the valuation of contract assets and trade receivables included the following:

- obtaining an understanding of the entity and its environment and assessing the design, implementation and operating effectiveness of management's key internal controls relating to credit control and the estimation of the ECL;
- obtaining an understanding on the methods, key assumptions and data of the ECL model adopted by management, including the basis of the historical loss rates, historical transition rates and recalculating the historical loss rates and historical transition rates in the ECL model;
- assessing the relevance and reliability of the ageing report by comparing the details in the ageing report with relevant underlying documents, including goods delivery notes, completion reports for construction services and payment terms as set out in the contracts with customers, on a sample basis; and
- assessing the related disclosures in the consolidated financial statements with reference to the requirements of the prevailing accounting standards.

#### Assessment of the potential impairment of Property, plant and equipment and Intangible assets

Refer to notes 11 and 12 to the consolidated financial statements and the accounting policies on page 104.

#### **The Key Audit Matter**

## As at 31 December 2023, the carrying values of the Group's Property, Plant and Equipment ("PP&E") and intangible assets amounted to RMB82 million and RMB585 million, respectively.

The Group's PP&E and intangible assets are allocated to relevant cash generating units ("CGUs") for the purpose of assessing if there is any impairment as at 31 December 2023.

When it is determined that indicators of potential impairment of PP&E and intangible assets exist, management compares the carrying amount of the CGU with its recoverable amount, which is estimated by discounted cash flow forecast, to determine the amount of impairment, if any.

The preparation of discounted cash flow forecasts involves the exercise of significant management judgement, particularly in estimating forecast revenue, forecast cost of sales, forecast expenses and the discount rates applied.

#### How the matter was addressed in our audit

Our audit procedures to assess the potential impairment of PP&E and intangible assets included the following:

- obtaining an understanding of the entity and its environment and assessing the design, implementation and operating effectiveness of management's key internal controls relating to impairment assessment of PP&E and intangible assets;
- assessing management's identification of indicators of potential impairment of the PP&E and intangible assets:
- assessing the methods adopted by management in the preparation of the discounted cash flow forecasts, and management's identification of CGUs and the allocation of assets and liabilities to each CGU with reference to our understanding of the Group's business and the requirements of the prevailing accounting standards;
- challenging the key assumptions adopted in the discounted cash flow forecasts, including forecast revenue, forecast cost of sales, forecast expense by comparing these inputs with the historical results of each CGU and economic and industry forecasts;
- comparing key financial data, including revenue, cost of sales and expenses, in the discounted cash flow forecasts with the budgets;

**Assessment of the potential impairment of Property, plant and equipment and Intangible assets** (Continued) Refer to notes 11 and 12 to the consolidated financial statements and the accounting policies on page 104.

#### **The Key Audit Matter**

# We identified assessment of the potential impairment of PP&E and intangible assets as a key audit matter because of the impairment assessments involve the exercise of significant judgement in estimating the inputs in the impairment assessment model, which can be inherently uncertain and could be subject to management bias in their selection.

#### How the matter was addressed in our audit

- involving our internal valuation specialists on a sample basis to assess whether the discount rates applied in the discounted cash flow forecast were within the range adopted by other companies in the same industry and/or comparable to external market data:
- comparing the actual results for the current year with the forecasts prepared in the prior year to assess the reliability of management's forecasting process and whether there is any indication of management bias;
- performing sensitivity analyses of the key assumptions adopted by management to assess what changes thereto, either individually or collectively, would result in a different conclusion being reached and assessing whether there were any indicators of management bias in the selection of key assumptions; and
- assessing the disclosures in the consolidated financial statements in respect of the impairment assessment of PP&E and intangible assets with reference to the requirements of the prevailing accounting standards.

## INFORMATION OTHER THAN THE CONSOLIDATED FINANCIAL STATEMENTS AND AUDITOR'S REPORT THEREON

The directors are responsible for the other information. The other information comprises all the information included in the annual report, other than the consolidated financial statements and our auditor's report thereon.

Our opinion on the consolidated financial statements does not cover the other information and we do not express any form of assurance conclusion thereon.

In connection with our audit of the consolidated financial statements, our responsibility is to read the other information and, in doing so, consider whether the other information is materially inconsistent with the consolidated financial statements or our knowledge obtained in the audit or otherwise appears to be materially misstated.

If, based on the work we have performed, we conclude that there is a material misstatement of this other information, we are required to report that fact. We have nothing to report in this regard.

## RESPONSIBILITIES OF THE DIRECTORS FOR THE CONSOLIDATED FINANCIAL STATEMENTS

The directors are responsible for the preparation of the consolidated financial statements that give a true and fair view in accordance with HKFRSs issued by the HKICPA and the disclosure requirements of the Hong Kong Companies Ordinance and for such internal control as the directors determine is necessary to enable the preparation of consolidated financial statements that are free from material misstatement, whether due to fraud or error.

In preparing the consolidated financial statements, the directors are responsible for assessing the Group's ability to continue as a going concern, disclosing, as applicable, matters related to going concern and using the going concern basis of accounting unless the directors either intend to liquidate the Group or to cease operations, or have no realistic alternative but to do so.

The directors are assisted by the Audit Committee in discharging their responsibilities for overseeing the Group's financial reporting process.

## AUDITOR'S RESPONSIBILITIES FOR THE AUDIT OF THE CONSOLIDATED FINANCIAL STATEMENTS

Our objectives are to obtain reasonable assurance about whether the consolidated financial statements as a whole are free from material misstatement, whether due to fraud or error, and to issue an auditor's report that includes our opinion. This report is made solely to you, as a body, and for no other purpose. We do not assume responsibility towards or accept liability to any other person for the contents of this report.

Reasonable assurance is a high level of assurance but is not a guarantee that an audit conducted in accordance with HKSAs will always detect a material misstatement when it exists. Misstatements can arise from fraud or error and are considered material if, individually or in the aggregate, they could reasonably be expected to influence the economic decisions of users taken on the basis of these consolidated financial statements.

As part of an audit in accordance with HKSAs, we exercise professional judgement and maintain professional scepticism throughout the audit. We also:

- Identify and assess the risks of material misstatement of the consolidated financial statements, whether due to fraud or error, design and perform audit procedures responsive to those risks, and obtain audit evidence that is sufficient and appropriate to provide a basis for our opinion. The risk of not detecting a material misstatement resulting from fraud is higher than for one resulting from error, as fraud may involve collusion, forgery, intentional omissions, misrepresentations or the override of internal control.
- Obtain an understanding of internal control relevant to the audit in order to design audit procedures that are appropriate in the circumstances but not for the purpose of expressing an opinion on the effectiveness of the Group's internal control.
- Evaluate the appropriateness of accounting policies used and the reasonableness of accounting estimates and related disclosures made by the directors.

## AUDITOR'S RESPONSIBILITIES FOR THE AUDIT OF THE CONSOLIDATED FINANCIAL STATEMENTS (Continued)

- Conclude on the appropriateness of the directors' use of the going concern basis of accounting and, based on the audit evidence obtained, whether a material uncertainty exists related to events or conditions that may cast significant doubt on the Group's ability to continue as a going concern. If we conclude that a material uncertainty exists, we are required to draw attention in our auditor's report to the related disclosures in the consolidated financial statements or, if such disclosures are inadequate, to modify our opinion. Our conclusions are based on the audit evidence obtained up to the date of our auditor's report. However, future events or conditions may cause the Group to cease to continue as a going concern.
- Evaluate the overall presentation, structure and content of the consolidated financial statements, including the
  disclosures, and whether the consolidated financial statements represent the underlying transactions and events in a
  manner that achieves fair presentation.
- Obtain sufficient appropriate audit evidence regarding the financial information of the entities or business activities within the Group to express an opinion on the consolidated financial statements. We are responsible for the direction, supervision and performance of the group audit. We remain solely responsible for our audit opinion.

We communicate with the Audit Committee regarding, among other matters, the planned scope and timing of the audit and significant audit findings, including any significant deficiencies in internal control that we identify during our audit.

We also provide the Audit Committee with a statement that we have complied with relevant ethical requirements regarding independence and communicate with them all relationships and other matters that may reasonably be thought to bear on our independence and, where applicable, actions taken to eliminate threats or safeguards applied.

From the matters communicated with the Audit Committee, we determine those matters that were of most significance in the audit of the consolidated financial statements of the current period and are therefore the key audit matters. We describe these matters in our auditor's report unless law or regulation precludes public disclosure about the matter or when, in extremely rare circumstances, we determine that a matter should not be communicated in our report because the adverse consequences of doing so would reasonably be expected to outweigh the public interest benefits of such communication.

The engagement partner on the audit resulting in this independent auditor's report is Ho Ying Man Simon.

#### **KPMG**

Certified Public Accountants

8th Floor, Prince's Building 10 Chater Road Central, Hong Kong

28 March 2024

## **Consolidated Income Statement**

For the year ended 31 December 2023 (Expressed in Renminbi ("RMB"))

	Note	2023 RMB'000	2022 RMB'000
Revenue	3,4	1,838,010	1,738,878
Cost of sales		(1,668,687)	(1,435,444)
Gross profit		169,323	303,434
Other revenue Other net gain Selling and distribution costs Administrative and other operating expenses Impairment loss on trade and other receivables and contract assets Share of profits or losses of associates	5(a) 5(b)	27,714 830 (63,320) (168,183) (57,650) 64	33,197 11,893 (81,452) (133,009) (62,167) 207
(Loss)/profit from operations		(91,222)	72,103
Finance costs	6(a)	(8,454)	(6,687)
(Loss)/profit before taxation		(99,676)	65,416
Income tax	7(a)	(271)	(9,698)
(Loss)/profit for the year		(99,947)	55,718
(Loss)/profit attributable to:			
Equity shareholders of the Company		(100,964)	55,127
Non-controlling interests		1,017	591
(Loss)/profit for the year		(99,947)	55,718
(Loss)/earnings per share	10		
Basic (RMB) Diluted (RMB)		(0.1291) (0.1291)	0.0705 0.0705

## **Consolidated Income Statement and Other Comprehensive Income**

For the year ended 31 December 2023 (Expressed in Renminbi ("RMB"))

١	Vote	2023 RMB'000	2022 RMB'000
(Loss)/profit for the year		(99,947)	55,718
Other comprehensive income for the year			
Item that may be reclassified subsequently to profit or loss:  Exchange differences on translation of financial statements of overseas subsidiaries, net of nil tax		829	3,471
Total comprehensive income for the year		(99,118)	59,189
Attributable to:			
Equity shareholders of the Company Non-controlling interests		(100,135) 1,017	58,598 591
Total comprehensive income for the year		(99,118)	59,189

## **Consolidated Statement of Financial Position**

At 31 December 2023 (Expressed in Renminbi ("RMB"))

	Note	31 December 2023 RMB'000	31 December 2022 RMB'000
Non-current assets			
Property, plant and equipment	11	81,746	129,364
Interests in associates		3,596	3,532
Intangible assets	12	584,638	558,607
Financial assets measured at amortised cost	13	343,796	410,388
Deferred tax assets	22	47,750	39,289
		1,061,526	1,141,180
Current assets			
Inventories	15	1,282,681	1,191,189
Contract assets	16	976,224	842,869
Trade and other receivables	17	1,748,170	1,636,535
Prepayments		116,407	123,981
Cash and cash equivalents	18	363,318	354,040
		4,486,800	4,148,614
Current liabilities			
Trade and other payables	19	2,222,978	1,924,246
Contract liabilities	16	73,582	107,880
Loans and borrowings	20	275,846	190,424
Lease liabilities	21	1,934	926
Income tax payable		35,312	34,892
		2,609,652	2,258,368
Net current assets		1,877,148	1,890,246
Total assets less current liabilities		2,938,674	3,031,426

#### **Consolidated Statement of Financial Position**

At 31 December 2023 (Expressed in Renminbi ("RMB"))

Note	31 December 2023 RMB'000	31 December 2022 RMB'000
Non-current liabilities		
Deferred tax liabilities22Deferred income23Loans and borrowings20Lease liabilities21	22,389 7,120 10,000 632	25,683 7,246 – 846
	40,141	33,775
NET ASSETS	2,898,533	2,997,651
CAPITAL AND RESERVES		
Share capital 24 Reserves	1,189,968 1,690,222	1,189,968 1,790,357
Total equity attributable to equity shareholders of the Company	2,880,190	2,980,325
Non-controlling interests	18,343	17,326
TOTAL EQUITY	2,898,533	2,997,651

Approved and authorised for issue by the board of directors on 28 March 2024.

Zhao Xiaobo
Wang Zhiqiang

Directors

## **Consolidated Statement of Changes in Equity**

At 31 December 2023 (Expressed in Renminbi ("RMB"))

		Attributa	able to equity sha	areholders of the C	ompany			Total equity RMB'000
	Share capital RMB'000 Note 24 (c)	Statutory reserves RMB'000 Note 24 (d)(i)	Translation reserve RMB'000 Note 24 (d)(ii)	Other reserves RMB'000 Note 24 (d)(iii)	Retained profits RMB'000	Total RMB'000	Non- controlling interests RMB'000	
Balance at 1 January 2022	1,189,968	182,626	40,679	(537,048)	2,045,502	2,921,727	17,850	2,939,577
Changes in equity for 2022:								
Profit for the year Other comprehensive income	-	-	- 3,471	-	55,127 -	55,127 3,471	591 -	55,718 3,471
Total comprehensive income for the year	-	-	3,471	-	55,127	58,598	591	59,189
Appropriation to reserves De-registration of subsidiary	- -	8,940 –	-	- -	(8,940)	-	– (1,115)	- (1,115)
Balance at 31 December 2022	1,189,968	191,566	44,150	(537,048)	2,091,689	2,980,325	17,326	2,997,651

			Attributable to e	quity shareholder	s of the Company				
	Share capital RMB'000 Note 24(c)	Statutory reserves RMB'000 Note 24(d)(i)	Translation reserve RMB'000 Note 24(d)(ii)	Other reserves RMB'000 Note 24(d)(iii)	Special reserves RMB'000 Note 24(d)(v)	Retained profits RMB'000	Total RMB'000	Non- controlling interests RMB'000	Total equity RMB'000
Balance at 1 January 2023	1,189,968	191,566	44,150	(537,048)	-	2,091,689	2,980,325	17,326	2,997,651
Changes in equity for 2023:									
(Loss)/profit for the year Other comprehensive income	-	-	- 829	-	-	(100,964)	(100,964) 829	1,017 -	(99,947) 829
Total comprehensive income for the year	-	-	829	-	-	(100,964)	(100,135)	1,017	(99,118)
Appropriation to reserves Appropriation of safety production fund Utilisation of safety production fund	- - -	2,716 - -	- - -		- 486 (454)	(2,716) (486) 454	- - -	- - -	- - -
Balance at 31 December 2023	1,189,968	194,282	44,979	(537,048)	32	1,987,977	2,880,190	18,343	2,898,533

### **Consolidated Cash Flow Statement**

At 31 December 2023 (Expressed in Renminbi ("RMB"))

	Note	2023 RMB'000	2022 RMB'000
Operating activities			
(Loss)/profit for the year		(99,947)	55,718
Adjustments for:			
Income tax		271	9,698
Depreciation	6(c)	31,220	40,959
Amortisation of intangible assets	6(c)	82,597	72,722
Impairment losses on trade and other receivables and contract assets		57,650	62,167
Impairment losses on property, plant and equipment	6(c)	24,528	_
Impairment (reversals)/losses on prepayments	6(c)	(98)	1,789
Finance costs	6(a)	8,454	6,687
Interest income	5(a)	(24,587)	(27,632)
Share of profits or losses of associates		(64)	(207)
Net gain on liquidation of subsidiary		-	(417)
Net loss on disposal of property, plant and equipment	5(b)	-	2
Net gain on debt waiver		-	(2,398)
Net loss/(gain) on debt restructure		230	(6,918)
Foreign exchange gain/(loss), net		68	(1,117)
Changes in working capital:			
Increase in inventories		(91,492)	(208,149)
Increase in trade and other receivables		(78,010)	(325,823)
Increase in contract assets		(158,311)	(43,509)
Increase in trade and other payables		364,928	349,429
Decrease in contract liabilities		(34,298)	(10,529)
Decrease in deferred income		(126)	(641)
Cash generated from/(used in) operations		83,013	(28,169)
Income tax paid		(10,914)	(16,197)
Net cash generated from/(used in) operating activities		72,099	(44,366)

#### **Consolidated Cash Flow Statement**

At 31 December 2023 (Expressed in Renminbi ("RMB"))

	Note	2023 RMB'000	2022 RMB'000
Investing activities			
Payments for the purchase of property, plant and equipment Expenditure on intangible assets Interest received		(5,411) (100,424) 24,587	(29,840) (98,102) 27,632
Net cash used in investing activities		(81,248)	(100,310)
Financing activities			
Capital element of lease rentals paid Interest element of lease rentals paid Proceeds from loans and borrowings Repayment of loans and borrowings Other borrowing costs paid (Increase)/decrease in restricted deposit	18(b) 18(b) 18(b) 18(b) 18(b)	(2,420) (139) 264,528 (236,186) (8,114) (1,307)	(2,115) (57) 190,414 (99,288) (6,720) 10,323
Net cash generated from financing activities		16,362	92,557
Net increase/(decrease) in cash and cash equivalents		7,213	(52,119)
Cash and cash equivalents at the beginning of the year		346,812	394,196
Effect of foreign exchange rate changes		758	4,735
Cash and cash equivalents at the end of the year	18	354,783	346,812

For the year ended 31 December 2023 (Expressed in RMB unless otherwise indicated)

#### 1 GENERAL INFORMATION

Technovator International Limited (the "Company") was incorporated in Singapore on 25 May 2005 under the name of "Technovator Int Private Ltd." as an exempted company with limited liability under the Singapore Companies Act 1967. The name of the Company was changed to Technovator International Limited on 8 September 2011. The Company and its subsidiaries hereinafter are collectively referred to as the "Group". Technovator is principally engaged in integrated and comprehensive urban smart energy saving services. Its business covers three major segments including smart transportation, smart buildings and complex and smart energy, providing the customers with smart energy management products, solutions and integrated services throughout their full life cycles. The details of the subsidiaries directly or indirectly owned by the Company are set out in note 14.

The controlling shareholder of the Company is Tsinghua Tongfang Co., Ltd. ("THTF"). On 30 December 2019, State-owned Assets Supervision and Administration Commission of the State Council ("SASAC") approved Tsinghua Holding Co., Ltd. ("Tsinghua Holding"), the single largest shareholder of THTF, to transfer its directing holding shares of THTF to China Nuclear Engineering Capital Holdings Limited ("CNEC"). CNEC is the wholly owned subsidiary of China National Nuclear Corporation ("CNNC"). On 31 December 2019, the ultimate controlling shareholder of THTF has changed from the Ministry of Education of the PRC to SASAC.

#### 2 MATERIAL ACCOUNTING POLICIES

#### (a) Statement of compliance

These financial statements have been prepared in accordance with all applicable Hong Kong Financial Reporting Standards ("HKFRSs"), which collective term includes all applicable individual Hong Kong Financial Reporting Standards, Hong Kong Accounting Standards ("HKASs") and Interpretations issued by the Hong Kong Institute of Certified Public Accountants ("HKICPA") and the disclosure requirements of the Hong Kong Companies Ordinance. These financial statements also comply with the applicable disclosure provisions of the Rules Governing the Listing of Securities on The Stock Exchange of Hong Kong Limited. Material accounting policies adopted by the Group are disclosed below.

The HKICPA has issued certain amendments to HKFRSs that are first effective or available for early adoption for the current accounting period of the Group. Note 2(c) provides information on any changes in accounting policies resulting from initial application of these developments to the extent that they are relevant to the Group for the current accounting period reflected in these financial statements.

#### (b) Basis of preparation of the financial statements

The consolidated financial statements for the year ended 31 December 2023 comprise the Company and its subsidiaries and the Group's interests in associates.

The measurement basis used in the preparation of the financial statements is the historical cost basis.

The preparation of financial statements in conformity with HKFRSs requires management to make judgements, estimates and assumptions that affect the application of policies and reported amounts of assets, liabilities, income and expenses. The estimates and associated assumptions are based on historical experience and various other factors that are believed to be reasonable under the circumstances, the results of which form the basis of making the judgements about carrying values of assets and liabilities that are not readily apparent from other sources. Actual results may differ from these estimates.

For the year ended 31 December 2023 (Expressed in RMB unless otherwise indicated)

#### 2 MATERIAL ACCOUNTING POLICIES (Continued)

#### (b) Basis of preparation of the financial statements (Continued)

The estimates and underlying assumptions are reviewed on an ongoing basis. Revisions to accounting estimates are recognised in the period in which the estimate is revised if the revision affects only that period, or in the period of the revision and future periods if the revision affects both current and future periods.

Judgements made by management in the application of HKFRSs that have significant effect on the financial statements and major sources of estimation uncertainty are discussed in note 29.

#### (c) Changes in accounting policies

New and amended HKFRSs

The HKICPA has issued the following new and amended HKFRSs that are first effective for the current accounting period of the Group:

- HKFRS 17, Insurance contracts
- Amendments to HKAS 8, Accounting policies, changes in accounting estimates and errors: Definition of accounting estimates
- Amendments to HKAS 1, Presentation of financial statements and HKFRS Practice Statement 2, Making materiality judgements: Disclosure of accounting policies
- Amendments to HKAS 12, Income taxes: Deferred tax related to assets and liabilities arising from a single transaction

None of these developments have had a material effect on how the Group's results and financial position for the current or prior periods have been prepared or presented. The Group has not applied any new standard or interpretation that is not yet effective for the current accounting period.

#### (d) Subsidiaries and non-controlling interests

Subsidiaries are entities controlled by the Group. The Group controls an entity when it is exposed to, or has rights to, variable returns from its involvement with the entity and has the ability to affect those returns through its power over the entity. The financial statements of subsidiaries are included in the consolidated financial statements from the date on which control commences until the date on which control ceases.

Intra-group balances and transactions, and any unrealised income and expenses (except for foreign currency transaction gains or losses) arising from intra-group transactions, are eliminated. Unrealised losses resulting from intra-group transactions are eliminated in the same way as unrealised gains, but only to the extent that there is no evidence of impairment.

For each business combination, the Group can elect to measure any non-controlling interests ("NCI") either at fair value or at the NCI's proportionate share of the subsidiary's net identifiable assets. NCI are presented in the consolidated statement of financial position within equity, separately from equity attributable to the equity shareholders of the Company. NCI in the results of the Group are presented on the face of the consolidated income statement and the consolidated income statement and other comprehensive income as an allocation of the total profit or loss and total comprehensive income for the year between NCI and the equity shareholders of the Company. Loans from holders of NCI and other contractual obligations towards these holders are presented as financial liabilities in the consolidated statement of financial position in accordance with notes 2(n) and 2(o), depending on the nature of liability.

For the year ended 31 December 2023 (Expressed in RMB unless otherwise indicated)

#### 2 MATERIAL ACCOUNTING POLICIES (Continued)

#### (d) Subsidiaries and non-controlling interests (Continued)

Changes in the Group's interests in a subsidiary that do not result in a loss of control are accounted for as equity transactions.

When the Group loses control of a subsidiary, it derecognises the assets and liabilities of the subsidiary, and any related NCI and other components of equity. Any resulting gain or loss is recognised in the income statement. Any interest retained in that former subsidiary is measured at fair value when control is lost.

In the Company's statement of financial position, an investment in a subsidiary is stated at cost less impairment losses (see note 2(j)).

#### (e) Associates

An associate is an entity in which the Group or the Company has significant influence, but not control or joint control, over the financial and operating policies.

An interest in an associate is accounted for using the equity method. They are initially recognised at cost, which includes transaction costs. Subsequently, the consolidated financial statements include the Group's share of the profit or loss and other comprehensive income ("OCI") of those investees, until the date on which significant influence ceases.

When the Group's share of losses exceeds its interest in the associate, the Group's interest is reduced to nil and recognition of further losses is discontinued except to the extent that the Group has incurred legal or constructive obligations or made payments on behalf of the investee. For this purpose, the Group's interest is the carrying amount of the investment under the equity method, together with any other long-term interests that in substance form part of the Group's net investment in the associate, after applying the ECL model to such other long-term interests where applicable (see note 2(i)(ii)).

Unrealised gains arising from transactions with equity-accounted investees are eliminated against the investment to the extent of the Group's interest in the investee. Unrealised losses are eliminated in the same way as unrealized gains, but only to the extent there is no evidence of impairment.

In the Company's statement of financial position, an investment in an associate is stated at cost less impairment losses (see note 2(i)).

#### (f) Other investments in debt and equity securities

The Group's and the Company's policies for investments in securities, other than investments in subsidiaries and associates, are set out below:

Investments in securities are recognised/derecognised on the date the Group commits to purchase/sell the investment. The investments are initially stated at fair value plus directly attributable transaction costs, except for those investments measured at financial assets measured at FVPL for which transaction costs are recognised directly in the profit or loss. These investments are subsequently accounted for as follows, depending on their classification.

For the year ended 31 December 2023 (Expressed in RMB unless otherwise indicated)

#### 2 MATERIAL ACCOUNTING POLICIES (Continued)

#### (f) Other investments in debt and equity securities (Continued)

#### (i) Non-equity investments

Non-equity investments are classified into one of the following measurement categories:

- amortised cost, if the investment is held for the collection of contractual cash flows which represent solely payments of principal and interest. Expected credit losses, interest income calculated using the effective interest method (see note 2(t)(vi)), foreign exchange gains and losses are recognised in the profit or loss. Any gain or loss on derecognition is recognised in profit or loss.
- FVOCI recycling, if the contractual cash flows of the investment comprise solely payments of principal and interest and the investment is held within a business model whose objective is achieved by both the collection of contractual cash flows and sale. Expected credit losses, interest income (calculated using the effective interest method) and foreign exchange gains and losses are recognised in profit or loss and computed in the same manner as if the financial asset was measured at amortised cost. The difference between the fair value and the amortised cost is recognised in OCI. When the investment is derecognised, the amount accumulated in OCI is recycled from equity to profit or loss.
- FVPL if the investment does not meet the criteria for being measured at amortised cost or FVOCI (recycling). Changes in the fair value of the investment (including interest) are recognised in profit or loss.

Currently, the Group does not have financial assets classified as FVPL or FVOCI.

#### (ii) Equity investments

An investment in equity securities is classified as FVPL, unless the investment is not held for trading purposes and on initial recognition the Group makes an election to designate the investment at FVOCI (non-recycling) such that subsequent changes in fair value are recognised in OCI. Such elections are made on an instrument-by-instrument basis, but may only be made if the investment meets the definition of equity from the issuer's perspective. If such election is made for a particular investment, at the time of disposal, the amount accumulated in the fair value reserve (non-recycling) is transferred to retained earnings and not recycled through profit or loss. Dividends from an investment in equity securities, irrespective of whether classified as at FVPL or FVOCI, are recognised in profit or loss as other income (see note 2(t)(v)).

#### (g) Property, plant and equipment

Property, plant and equipment are stated at cost less accumulated depreciation and impairment losses (see note 2(i)).

If significant parts of an item of property, plant and equipment have different useful lives, then they are accounted for as separate items (major components).

For the year ended 31 December 2023 (Expressed in RMB unless otherwise indicated)

#### 2 MATERIAL ACCOUNTING POLICIES (Continued)

#### (g) Property, plant and equipment (Continued)

Any gain or loss on disposal of an item of property, plant and equipment is recognised in profit or loss.

Depreciation is calculated to write off the cost or valuation of items of property, plant and equipment less their estimated residual values, if any, using the straight line method over their estimated useful lives as follows, and is generally recognised in profit or loss.

The estimated useful lives for the current and comparative periods are as follows:

Leasehold improvements
 The shorter of the remaining term of the lease or 5 years

Furniture and fittings
Computers and office equipment
Plant and machinery
Motor vehicles
5 to 10 years
5 to 12 years
5 to 10 years

Leasehold land and buildings
 Remaining lease term

Depreciation methods, useful lives and residual values are reviewed at each reporting date and adjusted if appropriate.

#### (h) Intangible assets (other than goodwill)

Expenditure on an internal research and development projects is distinguished between the expenditures during the research phase and expenditures during the development phase. Research activities involve original and planned investigation undertaken with the prospect of gaining new scientific or technical knowledge and understanding. Development activities involve a plan or design for the production of new or substantially improved materials, devices, products or processes before the start of commercial production or use.

Expenditure on research activities is recognised in the income statement as incurred. Development expenditure is capitalised only if the expenditure can be measured reliably, the product or process is technically and commercially feasible, future economic benefits are probable and the Group intends to and has sufficient resources to complete development and to use or sell the resulting asset. Otherwise, it is recognised in profit or loss as incurred. Capitalised development expenditure is subsequently measured at cost less accumulated amortisation and any accumulated impairment losses.

Where the Group enters into service concession arrangements under which the Group constructs, uses and operates certain assets for the provision of public services, construction revenue and costs are recognised in profit or loss by reference to the stage of completion at the end of reporting period while the fair value of construction service is capitalised initially as service concession assets in the statement of financial position and amortised on a straight-line basis over the shorter of the assets' useful lives and the period in which the service concession assets are expected to be available for use by the Group. Service concession assets are carried on the statement of financial position at cost less accumulated amortisation and impairment losses, if any (note 2(j)).

For the year ended 31 December 2023 (Expressed in RMB unless otherwise indicated)

#### 2 MATERIAL ACCOUNTING POLICIES (Continued)

#### (h) Intangible assets (other than goodwill) (Continued)

Other intangible assets, including patents and trademarks, that are acquired by the Group and have finite useful lives are measured at cost less accumulated amortisation and any accumulated impairment losses (see note 2(i)).

Expenditure on internally generated goodwill and brands is recognised in profit or loss as incurred.

Amortisation is calculated to write off the cost of intangible assets less their estimated residual values using the straight-line method over their estimated useful lives. Other than certain trade name which has indefinite useful life, if any, and is generally recognised in profit or loss.

The estimated useful lives for the current and comparative periods are as follows:

Patents and technology know-how

5 years

Service concession assets

20-23 years

Amortisation methods, useful lives and residual values are reviewed reviewed at each reporting date and adjusted if appropriate.

#### (i) Leased assets

At inception of a contract, the Group assesses whether the contract is, or contains, a lease. This is the case if the contract conveys the right to control the use of an identified asset for a period of time in exchange for consideration. Control is conveyed where the customer has both the right to direct the use of the identified asset and to obtain substantially all of the economic benefits from that use.

#### (i) As a lessee

Where the contract contains lease component(s) and non-lease component(s), the Group has elected not to separate non-lease components and accounts for each lease component and any associated non-lease components as a single lease component for all leases.

At the lease commencement date, the Group recognises a right-of-use asset and a lease liability, except for leases that have a short lease term of 12 months or less and leases of low-value items such as laptops and office furniture. When the Group enters into a lease in respect of a low-value item, the Group decides whether to capitalise the lease on a lease-by-lease basis. If not capitalised, the associated lease payments are recognised in the income statement on a systematic basis over the lease term.

Where the lease is capitalised, the lease liability is initially recognised at the present value of the lease payments payable over the lease term, discounted using the interest rate implicit in the lease or, if that rate cannot be readily determined, using a relevant incremental borrowing rate. After initial recognition, the lease liability is measured at amortised cost and interest expense is recognised using the effective interest method. Variable lease payments that do not depend on an index or rate are not included in the measurement of the lease liability, and are charged to profit or loss as incurred.

For the year ended 31 December 2023 (Expressed in RMB unless otherwise indicated)

#### 2 MATERIAL ACCOUNTING POLICIES (Continued)

#### (i) Leased assets (Continued)

#### (i) As a lessee (Continued)

The right-of-use asset recognised when a lease is capitalised is initially measured at cost, which comprises the initial amount of the lease liability adjusted for any lease payments made at or before the commencement date, plus any initial direct costs incurred and an estimate of costs to dismantle and remove the underlying asset or to restore the underlying asset or the site on which it is located, less any lease incentives received. The right-of-use asset is subsequently stated at cost less accumulated depreciation and impairment losses (see notes 2(g) and 2(j)).

Refundable rental deposits are accounted for separately from the right-of-use assets in accordance with the accounting policy applicable to investments in non-equity securities carried at amortised cost (see notes 2(f)(i), 2(t)(vi) and 2(j)(i)). Any excess of the nominal value over the initial fair value of the deposits is accounted for as additional lease payments made and is included in the cost of right-of-use assets.

The lease liability is remeasured when there is a change in future lease payments arising from a change in an index or rate, if there is a change in the Group's estimate of the amount expected to be payable under a residual value guarantee, or if the Group changes its assessment of whether it will be reasonably certain to exercise a purchase, extension or termination option. When the lease liability is remeasured in this way, a corresponding adjustment is made to the carrying amount of the right-of-use asset, or is recorded in profit or loss if the carrying amount of the right-of-use asset has been reduced to zero.

In the consolidated statement of financial position, the current portion of long-term lease liabilities is determined as the present value of contractual payments that are due to be settled within twelve months after the reporting period.

#### (ii) As a lessor

The Group determines at lease inception whether each lease is a finance lease or an operating lease. A lease is classified as a finance lease if it transfers substantially all the risks and rewards incidental to the ownership of an underlying assets to the lessee. Otherwise, the lease is classified as an operating lease.

When a contract contains lease and non-lease components, the Group allocates the consideration in the contract to each component on a relative stand-alone selling price basis. The rental income from operating leases is recognised in accordance with note 2(t)(iv).

When the Group is an intermediate lessor, the sub-leases are classified as a finance lease or as an operating lease with reference to the right-of-use asset arising from the head lease. If the head lease is a short-term lease to which the Group applies the exemption described in note 2(i)(i), then the Group classifies the sub-lease as an operating lease.

For the year ended 31 December 2023 (Expressed in RMB unless otherwise indicated)

#### 2 MATERIAL ACCOUNTING POLICIES (Continued)

#### (j) Credit losses and impairment of assets

#### (i) Credit losses from financial instruments and contract assets

The Group recognises a loss allowance for expected credit losses ("ECL"s) on:

- financial assets measured at amortised cost (including cash and cash equivalents, trade and other receivables, and long-term receivables); and;
- contract assets (see note 2(I));

#### Measurement of ECLs

ECLs are a probability-weighted estimate of credit losses. Generally, credit losses are measured as the present value of all expected cash shortfalls between the contractual and expected amounts.

The expected cash shortfalls are discounted using the following rates if the effect is material:

- fixed-rate financial assets, trade and other receivables and contract assets: effective interest rate determined at initial recognition or an approximation thereof; and
- variable-rate financial assets: current effective interest rate.

The maximum period considered when estimating ECLs is the maximum contractual period over which the Group is exposed to credit risk.

ECLs are measured on either of the following bases:

- 12-month ECLs: these are the portion of ECLs that result from default events that are possible
  within the 12 months after the reporting date (or a shorter period if the expected life of the
  instrument is less than 12 months); and
- lifetime ECLs: these are the ECLs that result from default events over the expected lives of the items to which the ECL model applies.

The Group measures loss allowances at an amount equal to lifetime ECLs, except for the following, which are measured at 12-months ECLs:

- financial instruments that are determined to have low credit risk at the reporting date; and
- other financial instruments (including loan commitments issued) for which credit risk (i.e. the risk of default occurring over the expected life of the financial instrument) has not increased significantly since initial recognition.

Loss allowances for trade receivables and contract assets are always measured at an amount equal to lifetime ECLs.

For the year ended 31 December 2023 (Expressed in RMB unless otherwise indicated)

#### 2 MATERIAL ACCOUNTING POLICIES (Continued)

#### (j) Credit losses and impairment of assets (Continued)

#### (i) Credit losses from financial instruments and contract assets (Continued)

Significant increases in credit risk

When determining whether the credit risk of a financial instrument (including a loan commitment) has increased significantly since initial recognition and when measuring ECLs, the Group considers reasonable and supportable information that is relevant and available without undue cost or effort. This includes both quantitative and qualitative information and analysis, based on the Group's historical experience and informed credit assessment, that includes forward-looking information.

ECLs are remeasured at each reporting date to reflect changes in the financial instrument's credit risk since initial recognition. Any change in the ECL amount is recognised as an impairment gain or loss in profit or loss. The Group recognises an impairment gain or loss for all financial instruments with a corresponding adjustment to their carrying amount through a loss allowance account, except for investments in non-equity securities that are measured at FVOCI (recycling), for which the loss allowance is recognised in OCI and accumulated in the fair value reserve (recycling) does not reduce the carrying amount of the financial asset in the statement of financial position.

#### Credit-impaired financial assets

At each reporting date, the Group assesses whether a financial asset is credit-impaired. A financial asset is credit-impaired when one or more events that have a detrimental impact on the estimated future cash flows of the financial asset have occurred.

Evidence that a financial asset is credit-impaired includes the following observable events:

- significant financial difficulties of the debtor;
- a breach of contract, such as a default or being more than 90 days past due;
- the restructuring of a loan or advance by the Group on terms that the Group would not consider otherwise;
- it is probable that the debtor will enter bankruptcy or other financial reorganisation; or
- the disappearance of an active market for a security because of financial difficulties of the issuer.

#### Write-off policy

The gross carrying amount of a financial asset or contract asset is written off to the extent that there is no realistic prospect of recovery. This is generally the case when the Group otherwise determines that the debtor does not have assets or sources of income that could generate sufficient cash flows to repay the amounts subject to the write-off.

Subsequent recoveries of an asset that was previously written off are recognised as a reversal of impairment in profit or loss in the period in which the recovery occurs.

For the year ended 31 December 2023 (Expressed in RMB unless otherwise indicated)

#### 2 MATERIAL ACCOUNTING POLICIES (Continued)

#### (j) Credit losses and impairment of assets (Continued)

#### (ii) Impairment of other non-current assets

At each reporting date, the Group reviews the carrying amounts of its non-financial assets (other than property carried at revalued amounts, inventories and other contract costs, contract assets and deferred tax assets) to determine whether there is any indication of impairment. If any such indication exists, then the asset's recoverable amount is estimated.

For impairment testing, assets are grouped together into the smallest group of assets that generates cash inflows from continuing use that are largely independent of the cash inflows of other assets or cash-generating units ("CGU"s).

The recoverable amount of an asset or CGU is the greater of its value in use and its fair value less costs of disposal. Value in use is based on the estimated future cash flows, discounted to their present value using a pre-tax discount rate that reflects current market assessments of the time value of money and the risks specific to the asset or CGU.

An impairment loss is recognised if the carrying amount of an asset or CGU exceeds its recoverable amount.

Impairment losses are recognised in profit or loss. An impairment loss is reversed only to the extent that the resulting carrying amount does not exceed the carrying amount that would have been determined, net of depreciation or amortization, if no impairment loss had been recognised.

#### (k) Inventories and other contract costs

#### (i) Inventories

Inventories are measured at the lower of cost and net realisable value.

Cost is calculated using the weighted average cost formula and comprises all cost of purchase and other costs incurred in bringing the inventories to their present location and condition.

Net realisable value is the estimated selling price in the ordinary course of business less the estimated costs of completion and the estimated costs necessary to make the sale.

For the year ended 31 December 2023 (Expressed in RMB unless otherwise indicated)

#### 2 MATERIAL ACCOUNTING POLICIES (Continued)

#### (k) Inventories and other contract costs (Continued)

#### (ii) Other contract costs

Other contract costs are either the incremental costs of obtaining a contract with a customer or the costs to fulfil a contract with a customer which are not capitalised as inventory (see note 2(k)(i)), property, plant and equipment (see note 2(g)) or intangible assets (see note 2(h)).

Incremental costs of obtaining a contract e.g. sales commission, are capitalised if the costs relate to revenue which will be recognised in a future reporting period and the costs are expected to be recovered. Other costs of obtaining a contract are expensed when incurred.

Costs to fulfil a contract are capitalised if the costs relate directly to an existing contract or to a specifically identifiable anticipated contract; generate or enhance resources that will be used to provide goods or services in the future; and are expected to be recovered. Otherwise, costs of fulfilling a contract, which are not capitalised as inventory, property, plant and equipment or intangible assets, are expensed as incurred.

Capitalised contract costs are stated at cost less accumulated amortisation and impairment losses. Amortisation of capitalised contract costs is recognised in the income statement when the revenue to which the asset relates is recognised (see note 2(t)).

#### (I) Contract assets and contract liabilities

A contract asset is recognised when the Group recognises revenue (see note 2(t)) before being unconditionally entitled to the consideration under the terms in the contract. Contract assets are assessed for ECLs (see note 2(j)(j)) and are reclassified to receivables when the right to the consideration becomes unconditional (see note 2(m)).

A contract liability is recognised when the customer pays consideration before the Group recognises the related revenue (see note 2(t)). A contract liability is also recognised if the Group has an unconditional right to receive consideration before the Group recognises the related revenue. In such latter cases, a corresponding receivable is also recognised (see note 2(m)).

When the contract includes a significant financing component, the contract balance includes interest accrued under the effective interest method (see note 2(t)).

#### (m) Trade and other receivables

A receivable is recognised when the Group has an unconditional right to receive consideration and only the passage of time is required before payment of that consideration is due.

Trade receivables that do not contain a significant financing component are initially measured at their transaction price. Trade receivables that contain a significant financing component and other receivables are initially measured at fair value plus transaction costs. All receivables are subsequently stated at amortised cost (see note 2(j)(i)).

For the year ended 31 December 2023 (Expressed in RMB unless otherwise indicated)

#### 2 MATERIAL ACCOUNTING POLICIES (Continued)

#### (n) Interest-bearing borrowings

Interest-bearing borrowings are recognised initially at fair value less transaction costs. Subsequently, these borrowings are stated at amortised cost using the effective interest method. Interest expense is recognised in accordance with note 2(v).

#### (o) Trade and other payables

Trade and other payables are initially recognised at fair value. Subsequent to initial recognition, Trade and other payables are stated at amortised costs unless the effect of discounting would be immaterial, in which case they are stated at invoice amounts.

#### (p) Cash and cash equivalents

Cash and cash equivalents comprise cash at bank and on hand, demand deposits with banks and other financial institutions, and other short-term, highly liquid investments that are readily convertible into known amounts of cash and which are subject to an insignificant risk of changes in value, having been within three months of maturity at acquisition. Bank overdrafts that are repayable on demand and form an integral part of the Group's cash management are also included as a component of cash and cash equivalents for the purpose of the consolidated cash flow statement. Cash and cash equivalents are assessed for ECL (see note 2(j)(i)).

#### (q) Employee benefits

#### (i) Short-term employee benefits and contributions to defined contribution retirement plans

Short-term employee benefits are expensed as the related service is provided. A liability is recognised for the amount expected to be paid if the Group has a present legal or constructive obligation to pay this amount as a result of past service provided by the employee and the obligation can be estimated reliably.

Obligations for contributions to defined contribution retirement plans are expensed as the related service is provided.

#### (ii) Termination benefits

Termination benefits are expensed at the earlier of when the Group can no longer withdraw the offer of those benefits and when the Group recognises costs for a restructuring.

For the year ended 31 December 2023 (Expressed in RMB unless otherwise indicated)

#### 2 MATERIAL ACCOUNTING POLICIES (Continued)

#### (r) Income tax

Income tax expense comprises current tax and deferred tax. It is recognised in the income statement except to the extent that it relates to a business combination, or items recognised directly in equity or in OCI.

Current tax comprises the estimated tax payable or receivable on the taxable income or loss for the year and any adjustments to the tax payable or receivable in respect of previous years. The amount of current tax payable or receivable is the best estimate of the tax amount expected to be paid or received that reflects any uncertainty related to income taxes. It is measured using tax rates enacted or substantially enacted at the reporting date. Current tax also includes any tax arising from dividends.

Current tax assets and liabilities are offset only if certain criteria are met.

Deferred tax is recognised in respect of temporary differences between the carrying amounts of assets and liabilities for financial reporting purposes and the amounts used for taxation purposes. Deferred tax is not recognised for:

- temporary differences on the initial recognition of assets or liabilities in a transaction that is not a
  business combination and that affects neither accounting nor taxable profit or loss and does not give
  rise to equal taxable and deductible temporary differences;
- temporary differences related to investment in subsidiaries and associates to the extent that the Group
  is able to control the timing of reversal of the temporary differences and it is probable that they will not
  reverse in the foreseeable future; and
- those related to the income taxes arising from tax laws enacted or substantively enacted to implement the Pillar Two model rules published by the Organisation for Economic Co-operation and Development.

The Group recognised deferred tax assets and deferred tax liabilities separately in relation to its lease liabilities and right-of-use assets.

Deferred tax assets are recognised for unused tax losses, unused tax credits and deductible temporary differences to the extent that it is probable that future taxable profits will be available against which they can be used. Future taxable profits are determined based on the reversal of relevant taxable temporary differences. If the amount of taxable temporary differences is insufficient to recognise a deferred tax asset in full, then future taxable profits, adjusted for reversals of existing temporary differences, are considered, based on the business plans for individual subsidiaries in the Group. Deferred tax assets are reviewed at each reporting date and are reduced to the extent that it is no longer probable that the related tax benefit will be realised; such reductions are reversed when the probability of future taxable profits improves.

Deferred tax assets and liabilities are offset only if certain criteria are met.

For the year ended 31 December 2023 (Expressed in RMB unless otherwise indicated)

# 2 MATERIAL ACCOUNTING POLICIES (Continued)

### (s) Provisions, contingent liabilities

Generally provisions are determined by discounting the expected future cash flows at a pre-tax rate that reflects current market assessment of the time value of money and the risks specific to the liability.

A provision for onerous contracts is measured at the present value of the lower of the expected cost of terminating the contract and the expected net cost of continuing with the contract, which is determined based on the incremental costs of fulfilling the obligation under that contract and an allocation of other costs directly related to fulfilling that contract. Before a provision is established, the Group recognises any impairment loss on the assets associated with that contract (see note 2(j)(ii)).

Where it is not probable that an outflow of economic benefits will be required, or the amount cannot be estimated reliably, the obligation is disclosed as a contingent liability, unless the probability of outflow of economic benefits is remote. Possible obligations, whose existence will only be confirmed by the occurrence or non-occurrence of one or more future events are also disclosed as contingent liabilities unless the probability of outflow of economic benefits is remote.

Where some or all of the expenditure required to settle a provision is expected to be reimbursed by another party, a separate asset is recognised for any expected reimbursement that would be virtually certain. The amount recognised for the reimbursement is limited to the carrying amount of the provision.

### (t) Revenue and other income

Income is classified by the Group as revenue when it arises from the sale of goods or the provision of services.

Revenue is recognised when control over a product or service is transferred to the customer, at the amount of promised consideration to which the Group is expected to be entitled, excluding those amounts collected on behalf of third parties such as value added tax or other sales taxes.

Further details of the Group's revenue and other income recognition policies are as follows:

### (i) Sale of goods

Revenue from the sale of goods is measured at the fair value of the consideration received or receivable, net of returns and allowances, trade discounts and volume rebates and excluding value added tax or other sales taxes. Revenue is recognised when the customer takes possession of and accepts the products which is taken to be the point in time when the final testing of goods is completed at the customers' premises and there is no continuing management involvement with the goods.

For the year ended 31 December 2023 (Expressed in RMB unless otherwise indicated)

# 2 MATERIAL ACCOUNTING POLICIES (Continued)

### (t) Revenue and other income (Continued)

### (ii) Service fee income

Service fee income is recognised when services are rendered to customers. For consulting service, the service fee income is recognised on a straight-line basis over the service period. For after-sales services, service fee income is deferred over the warranty period or when services are rendered to customers if the after-sales services are not covered by the warranty period.

### (iii) Construction projects

The Group's construction activities under construction contracts with customers create or enhance an asset controlled by the customers.

When the outcome of a construction project can be reasonably measured, revenue from the contract is recognised over time during the construction process using the cost-to-cost method. Under the cost-to-cost method, revenue is recognised based on the proportion of the actual costs incurred relative to the estimated total costs to provide a faithful depiction of the transfer of those services, with reference to written documentation from customers indicating their acceptance of the work performed to reporting date on projects.

The likelihood of the Group earning contractual bonuses for early completion or suffering contractual penalties for late completion are taken into account in making these estimates, such that revenue is only recognised to the extent that it is highly probable that a significant reversal in the amount of cumulative revenue recognised will not occur. The Group applies the most likely amount approach to estimate such variable consideration by considering the single most likely amount in a limited range of possible consideration amount, taking into account the Group's current progress and future performance expectations compared to the agreed completion timeline.

When the outcome of the project cannot be reasonably measured, revenue is recognised only to the extent of contract costs incurred that are expected to be recovered.

If at any time the costs to complete the project are estimated to exceed the remaining amount of the consideration under the project, then a provision is recognised in accordance with the policy set out in note 2(s).

### (iv) Rental income from operating leases

Rental income from operating leases is recognised in profit or loss on a straight-line basis over the term of the lease.

### (v) Dividends

Dividend income is recognised in profit or loss on the date on which the Group's right to receive payment is established.

For the year ended 31 December 2023 (Expressed in RMB unless otherwise indicated)

# 2 MATERIAL ACCOUNTING POLICIES (Continued)

### (t) Revenue and other income (Continued)

### (vi) Interest income

Interest income from bank deposits is recognised using the effective interest method. In calculating interest income, the effective interest rate is applied to the gross carrying amount of the asset (when the asset is not credit-impaired). However, for financial assets that have become credit-impaired, subsequent to initial recognition, interest income is calculated by applying the effective interest rate to the amortised cost of the financial asset. If the asset is no longer credit-impaired, then the calculation of interest income reverts to the gross basis.

### (vii) Government grants

Government grants are recognised in the statement of financial position initially when there is reasonable assurance that they will be received and that the Group will comply with the conditions attaching to them.

Grants that compensate the Group for expenses incurred are recognised as income in profit or loss on a systematic basis in the same periods in which the expenses are incurred.

Grants that compensate the Group for the cost of an asset are recognised as income in profit or loss on a systematic basis over the useful life of the asset.

### (u) Translation of foreign currency transactions

Transactions in foreign currencies are translated into the respective functional currencies of group companies at the exchange rates at the dates of the transactions.

Monetary assets and liabilities denominated in foreign currencies are translated into the functional currency at the exchange rate at the reporting date. Non-monetary assets and liabilities that are measured at fair value in a foreign currency are translated into the functional currency at the exchange rate when the fair value was determined. Non-monetary assets and liabilities that are measured based on historical cost in a foreign currency are translated at the exchange rate at the date of the transaction. Foreign currency differences are generally recognised in profit or loss.

The assets and liabilities of foreign operations are translated into Hong Kong dollars at the exchange rates at the reporting date. The income and expenses of foreign operations are translated into Hong Kong dollars at the exchange rates at the dates of the transactions.

Foreign currency differences are recognised in OCI and accumulated in the exchange reserve, except to the extent that the translation difference is allocated to NCI.

When a foreign operation is disposed of in its entirety or partially such that control, significant influence or joint control is lost, the cumulative amount in the exchange reserve related to that foreign operation is reclassified to profit or loss as part of the gain or loss on disposal. On disposal of a subsidiary that includes a foreign operation, the cumulative amount of the exchange differences relating to that foreign operation that have been attributed to the NCI shall be derecognised, but shall not be reclassified to profit or loss. If the group disposes of part of its interest in a subsidiary but retains control, then the relevant proportion of the cumulative amount is reattributed to NCI. When the group disposes of only part of an associate or joint venture while retaining significant influence or joint control, the relevant proportion of the cumulative amount is reclassified to profit or loss.

For the year ended 31 December 2023 (Expressed in RMB unless otherwise indicated)

# 2 MATERIAL ACCOUNTING POLICIES (Continued)

### (v) Borrowing costs

Borrowing costs that are directly attributable to the acquisition, construction or production of an asset which necessarily takes a substantial period of time to get ready for its intended use or sale are capitalised as part of the cost of that asset. Other borrowing costs are expensed in the period in which they are incurred.

### (w) Related parties

- A person, or a close member of that person's family, is related to the Group if that person:
  - (a) has control or joint control over the Group;
  - (b) has significant influence over the Group; or
  - (c) is a member of the key management personnel of the Group or of a parent of the Group.
- (ii) An entity is related to the Group if any of the following conditions applies:
  - (a) the entity and the Group are members of the same group (which means that each parent, subsidiary and fellow subsidiary is related to the others).
  - (b) one entity is an associate or joint venture of the other entity (or an associate or joint venture of a member of a group of which the other entity is a member).
  - (c) both entities are joint ventures of the same third party.
  - (d) one entity is a joint venture of a third entity and the other entity is an associate of the third entity.
  - (e) the entity is a post-employment plan for the benefit of employees of either the Group or an entity related to the Group.
  - (f) the entity is controlled or jointly-controlled by a person identified in (i).
  - (g) a person identified in (i)(a) has significant influence over the entity or is a member of the key management personnel of the entity (or of a parent of the entity).
  - (h) the entity, or any member of a group of which it is a part, provides key management personnel services to the Group or to the Group's parent.

Close members of the family of a person are those family members who may be expected to influence, or be influenced by, that individual in their dealings with the entity.

For the year ended 31 December 2023 (Expressed in RMB unless otherwise indicated)

# 2 MATERIAL ACCOUNTING POLICIES (Continued)

### (x) Segment reporting

Operating segments, and the amounts of each segment item reported in the financial statements, are identified from the financial information provided regularly to the Group's most senior executive management for the purposes of allocating resources to, and assessing the performance of, the Group's various lines of business and geographical locations.

Individually material operating segments are not aggregated for financial reporting purposes unless the segments have similar economic characteristics and are similar in respect of the nature of products and services, the nature of production processes, the type or class of customers, the methods used to distribute the products or provide the services, and the nature of the regulatory environment. Operating segments which are not individually material may be aggregated if they share a majority of these criteria.

### 3 REVENUE

The Group are principally engaged in integrated and comprehensive urban smart energy saving services. Its business covers three major segments including smart transportation, smart building and complex and smart energy, providing the customers with smart energy management products, solutions and integrated services throughout their full life cycles.

### (a) Disaggregation of revenue

Disaggregation of revenue from contracts with customers by service lines is as follows:

	2023 RMB'000	2022 RMB'000
Revenue from smart transportation business Revenue from smart building and complex business Revenue from smart energy business	467,056 822,510 548,444	349,528 892,492 496,858
	1,838,010	1,738,878

Disaggregation of revenue from contracts with customers by the timing of revenue recognition and by geographic markets is disclosed in notes 4(a) and 4(c) respectively.

# (b) Revenue expected to be recognised in the future arising from contracts with customers in existence at the reporting date

As at 31 December 2023, the aggregated nominal contract amount allocated to the remaining performance obligations under the Group's existing contracts is approximately RMB3,561,744,000 (2022: RMB2,724,461,000). This amount represents revenue expected to be recognised in the future from construction projects entered into by the customers with the Group. The Group will recognise the expected revenue in future when or as the work is completed.

The above amount also does not include any amounts of additional consideration that the Group may earn in the future by meeting the conditions set out in the Group's construction projects with the customers, unless at the reporting date it is highly probable that the Group will satisfy the conditions for earning the additional consideration.

For the year ended 31 December 2023 (Expressed in RMB unless otherwise indicated)

### 4 SEGMENT REPORTING

The Group manages its businesses by divisions. In a manner consistent with the way in which information is reported internally to the Group's most senior executive management for the purposes of resource allocation and performance assessment, the Group has presented the following three reportable segments. No operating segments have been aggregated to form the following reportable segments:

Smart transportation business ("STB"): It comprises a series of proprietary software and hardware products and systems for rail transit such as Integrated Supervision and Control System ("ISCS"), Building Automation System ("BAS") for rail transit and safety door system, providing integrated solutions with full life cycles ranging from planning, procurement, installation and commissioning to aftersales service.

Smart building and complex business ("SBB"): It provides integrated intelligence solutions and efficiency management services, namely integrated energy consumption monitoring, energy-saving consultation and reformation services and integration and product supply of intelligence system for buildings, aimed at different building and complex and rendering full life-cycle services of which reduces energy consumption and operating costs of buildings.

Smart energy business ("SEB"): It comprises a series of leading technologies such as regional energy planning, integrated utilisation of industrial waste heat recovery technology, heat pump technology, independent temperature and humidity control technology and variable air rate technology applied in the energy cascade utilisation as well as optimisation and transformation of energy system. The Group possess self-owned core leading technologies (in the field of urban heating network) such as heating network & heating source monitoring and optimal regulation, distributed variable frequency heating technology, cooling and heating network balancing technology, combined multi-heat sources heating technology.

### (a) Information about reportable segments

For the purposes of assessing segment performance and allocating resources between segments, the Group's senior executive management monitors the results attributable to each reportable segment on the following bases:

Revenue and expenses are allocated to the reportable segments with reference to sales generated by those segments and the expenses incurred by those segments or which otherwise arise from the depreciation or amortisation of assets attributable to those segments. However, other than reporting inter-segment sales of products, assistance provided by one segment to another, including sharing of assets and technical know-how, is not measured.

The measure used for reporting segment results is profit or loss before income tax adjusted for items not specifically attributed to individual segments, such as finance cost, depreciation and amortisation, and certain allocated head office and corporate expenses/(gains). Segment profit or loss is used to measure performance as management believes that such information is the most relevant in evaluating the results of certain segments relative to other entities that operate within these industries.

For the year ended 31 December 2023 (Expressed in RMB unless otherwise indicated)

# 4 SEGMENT REPORTING (Continued)

### (a) Information about reportable segments (Continued)

In addition to receiving segment information concerning segment results, management is provided with segment information concerning revenue (including inter-segment sales), interest income and impairment losses. Inter-segment pricing is determined on a consistent basis using market benchmarks.

Segment assets and liabilities are not regularly reported to the Group's senior executive management and therefore information of reportable segment assets and liabilities are not presented in the consolidated financial statements.

Disaggregation of revenue from contracts with customers by timing of revenue recognition, as well as information regarding the Group's reportable segments as provided to the Group's most senior executive management for the purposes of resource allocation and assessment of segment performance for the years ended 31 December 2023 and 2022 is set out below:

	S	ГВ	SE	3B	SE	В	To	tal
	2023 RMB'000	2022 RMB'000	2023 RMB'000	2022 RMB'000	2023 RMB'000	2022 RMB'000	2023 RMB'000	2022 RMB'000
Disaggregated by timing of revenue recognition								
Point in time	13,863	12,331	133,954	146,799	99,892	80,799	247,709	239,929
Over time	453,193	337,197	688,556	745,693	448,552	416,059	1,590,301	1,498,949
Revenue from external customers	467,056	349,528	822,510	892,492	548,444	496,858	1,838,010	1,738,878
Inter-segment revenue	-	-	-	-	-	-	-	-
Reportable segment revenue	467,056	349,528	822,510	892,492	548,444	496,858	1,838,010	1,738,878
Reportable segment profit	7,382	25,930	(5,760)	72,227	33,506	98,838	35,128	196,995
Interest income	2,037	2,891	1,684	2,865	20,866	21,876	24,587	27,632
Impairment loss on trade and other receivables and contract assets	(17,076)	(13,692)	(26,587)	(34,616)	(13,987)	(13,859)	(57,650)	(62,167)
Impairment loss on property, plant and equipment	_	_	_	_	(24,528)	_	(24,528)	_
Impairment reversals/(loss) on prepayments	899	(274)	1,583	(700)	(2,384)	(815)	98	(1,789)

### (b) Reconciliations of reportable segment profit or loss

	2023 RMB'000	2022 RMB'000
Profit		
Reportable segment profit	35,128	196,995
Depreciation and amortisation	(113,817)	(113,681)
Finance costs	(8,454)	(6,687)
Unallocated head office and corporate expenses	(12,533)	(11,211)
Consolidated (loss)/profit before taxation	(99,676)	65,416

For the year ended 31 December 2023 (Expressed in RMB unless otherwise indicated)

# 4 SEGMENT REPORTING (Continued)

# (c) Geographic information

For the year ended 31 December 2023, as the Group does not have material operations outside the People's Republic of China ("PRC"), no geographic segment information is presented.

# 5 OTHER REVENUE AND OTHER NET GAIN

### (a) Other revenue

	2023 RMB'000	2022 RMB'000
Government grants Interest income Others	2,931 24,587 196	5,347 27,632 218
	27,714	33,197

# (b) Other net gain

	2023 RMB'000	2022 RMB'000
Net foreign exchange gain Net loss on disposal of property, plant and equipment Others	702 - 128	2,652 (2) 9,243
	830	11,893

# 6 (LOSS)/PROFIT BEFORE TAXATION

(Loss)/profit before taxation is arrived at after charging:

### (a) Finance costs

	2023 RMB'000	2022 RMB'000
Interest on loans and borrowings Interest on lease liabilities (Note 18(b))	8,315 139	6,630 57
	8,454	6,687

For the year ended 31 December 2023 (Expressed in RMB unless otherwise indicated)

# 6 (LOSS)/PROFIT BEFORE TAXATION (Continued)

### (b) Staff costs

	2023 RMB'000	2022 RMB'000
Salaries and other benefits  Contributions to defined contribution retirement schemes	181,482 25,140	189,591 25,847
	206,622	215,438

Staff costs include directors' and senior management's remuneration (notes 8 and 27(d)).

Pursuant to the relevant labour rules and regulations in the PRC, the Group's PRC subsidiaries participate in a defined contribution retirement scheme (the "Scheme") organised by the local authorities whereby the subsidiaries are required to make contributions to the Scheme at 16% of the eligible employees' salaries from 1 May 2019. Contributions to the Scheme vest immediately.

For the Group's subsidiaries in countries other than the PRC, the Group pays contributions to publicly or privately administered pension insurance plans on a mandatory, contractual or voluntary basis. The Group has no further payment obligations once the contributions have been paid. The contributions are recognised as employee benefit expenses when they are due. Prepaid contributions are recognised as an asset to the extent that a cash refund or a reduction in the future payments is available.

Save for the above, the Group has no other material obligation for payment of retirement benefits beyond the contributions described above.

### (c) Other items

	2023 RMB'000	2022 RMB'000
Cost of inventories (Note 15(b))	1,488,376	1,262,497
Research and development expenses	18,394	15,210
Amortisation of intangible assets (Note 12)	82,597	72,722
Depreciation (Note 11)		
<ul> <li>owned property, plant and equipment</li> </ul>	28,993	38,937
- right-of-use assets	2,227	2,022
Impairment losses/(reversals)		
- property, plant and equipment	24,528	_
– prepayment	(98)	1,789
Auditors' remuneration		
- audit services	3,700	3,230
<ul><li>non-audit services</li></ul>	126	126

For the year ended 31 December 2023 (Expressed in RMB unless otherwise indicated)

### 7 INCOME TAX

### (a) Income tax in the consolidated income statement represents:

	2023 RMB'000	2022 RMB'000
Current tax		
Provision for the year	11,899	18,030
Under/(over)-provision in respect of prior years	127	(1,442)
	12,026	16,588
Deferred tax		
Origination and reversal of temporary differences (Note 22(a))	(11,755)	(6,890)
	271	9,698

# (b) Reconciliation between income tax expense and (loss)/profit before taxation at applicable tax rates:

	Note	2023 RMB'000	2022 RMB'000
(Loss)/profit before taxation		(99,676)	65,416
Expected tax calculated at the respective tax rates Tax effect on non-deductible expenses Effect of tax concession Tax effect of unused tax losses and temporary differences Under/(over)-provision in respect of prior years	(i)/(ii) (iii)	(23,931) 13,500 (1,309) 11,884 127	17,242 1,606 (12,595) 4,887 (1,442)
Actual income tax expense		271	9,698

### Notes:

- (i) The Company is subject to Singapore corporate income tax at 17% for the years ended 31 December 2023 and 2022. No provision for Singapore income tax was made because the Company sustained tax losses for the years ended 31 December 2023 and 2022.
- (ii) The subsidiaries of the Group established in the PRC are subject to PRC corporate income tax ("CIT") rate of 25% for the years ended 31 December 2023 and 2022.

The subsidiary of the Group established in the Cayman Islands is not subject to any income tax pursuant to the rules and regulations of the Cayman Islands.

The subsidiary of the Group established in Hong Kong is subject to Hong Kong profits tax rate of 16.5% for the years ended 31 December 2023 and 2022.

(iii) Tongfang Technovator Int (Beijing) Co., Ltd. ("Technovator Beijing") is recognised as a high and new technology enterprise and is eligible to enjoy a preferential tax rate of 15% until December 2026.

Tongfang Energy Saving Engineering Technology Co., Ltd. ("Tongfang Energy Saving") is recognised as a high and new technology enterprise and is eligible to enjoy a preferential tax rate of 15% until December 2025.

Tongfang Technovator Software (Beijing) Co., Ltd. ("Tongfang Software") is recognised as a high and new technology enterprise and is eligible to enjoy a preferential tax rate of 15% until December 2024.

For the year ended 31 December 2023 (Expressed in RMB unless otherwise indicated)

#### 8 **DIRECTORS' REMUNERATION**

Directors' remuneration disclosed pursuant to section 383(1) of the new Hong Kong Companies Ordinance and Part 2 of the Companies (Disclosure of Information about Benefits of Directors) Regulation are as follows:

		Year ended 31 December 2022				
	Directors' fees RMB'000	Salaries, allowances and benefits in-kind RMB'000	Discretionary bonuses RMB'000	Retirement scheme contributions RMB'000	Sub-total RMB'000	Total RMB'000
Executive directors						
Zhao Xiaobo	_	601	613	_	1,214	1,214
Qin Xuzhong	-	-	_	-	_	-
Non-executive directors						
Zeng Xuejie	-	-	-	-	-	_
Liang Wuquan	-	-	-	-	-	-
Zhang Jian	-	-	-	-	_	_
Independent non-executive directors						
Fan Ren Da Anthony	322	_	_	-	322	322
Chia Yew Boon	322	-	_	_	322	322
Chen Hua	250	-	-	-	250	250
	894	601	613	-	2,108	2,108

	Year ended 31 December 2023				3	
	Directors' fees RMB'000	Salaries, allowances and benefits in-kind RMB'000	Discretionary bonuses	Retirement scheme contributions RMB'000	Sub-total RMB'000	Total RMB'000
Executive directors						
Zhao Xiaobo	_	602	613	_	1,215	1,215
Qin Xuzhong	-	-	-	-	-	-
Non-executive directors						
Zeng Xuejie	-	-	-	-	-	-
Liang Wuquan	-	-	-	-	-	-
Zhang Jian	-	-	-	-	-	-
Independent non-executive directors						
Fan Ren Da Anthony	326	-	-	-	326	326
Chia Yew Boon	326	-	-	-	326	326
Chen Hua (resigned on 29 May 2023)	106	-	-	-	106	106
Lu Yao (appointed on 29 May 2023)	151	-	-	-	151	151
	909	602	613	-	2,124	2,124

### 9 INDIVIDUALS WITH HIGHEST EMOLUMENTS

Of the five individuals with the highest emoluments, one (2022: one) is a director whose emoluments are disclosed in note 8. The aggregate of the emoluments in respect of the other individuals are as follows:

	2023 RMB'000	2022 RMB'000
Salaries and other benefits Discretionary bonuses	2,404 1,640	2,511 2,374
	4,044	4,885

The emoluments of the four (2022: four) individuals with the highest emoluments are within the following bands:

	2023 Number of Individuals	2022 Number of Individuals
HK\$500,001 - HK\$1,000,000	1	-
HK\$1,000,001 - HK\$1,500,000	2	3
HK\$1,500,001 - HK\$2,000,000	1	1

# 10 (LOSS)/EARNINGS PER SHARE

The calculation of the basic and diluted (loss)/earnings per share is based on the following data:

### (a) Basic (loss)/earnings per share

The calculation of basic (loss)/earnings per share is based on the loss attributable to ordinary equity shareholders of the Company of RMB100,964,000 (2022: profit of RMB55,127,000) and the weighted average number of ordinary shares of 782,192,189 (2022: 782,192,189) in issue during the year, calculated as follows:

Weighted average number of ordinary shares:

	2023 Number of shares	2022 Number of shares
Issued ordinary shares at 1 January Effect of purchase of own shares	782,192,189 -	782,192,189 -
Weighted average number of ordinary shares at 31 December	782,192,189	782,192,189

### (b) Diluted (loss)/earnings per share

There were no dilutive potential shares outstanding during the years ended 31 December 2023 and 2022.

# 11 PROPERTY, PLANT AND EQUIPMENT

# (a) Reconciliation of carrying amount

	Leasehold improvements RMB'000	Furniture and fittings RMB'000	Computers and office equipment RMB'000	Plant and machinery RMB'000	Motor vehicles RMB'000	Leasehold land and buildings RMB'000	Construction in progress ("CIP") RMB'000	Total RMB'000
Cost:	10.007	0.000	0.000	005 000	0.004	0.000	00.474	4E0 004
At 1 January 2022	19,307	3,053	9,609	365,928	6,221	8,039	38,174	450,331
Additions	1,372	94	319	8,623	94	1,239	23,232	34,973
Transfer in/(out)	-	-	-	42,638	-	-	(42,638)	-
Disposals	-	-	(32)	-	-	(629)	-	(661)
Exchange adjustments	109	54	46	-	13	67	-	289
At 31 December 2022 and 1 January 2023	20,788	3,201	9,942	417,189	6,328	8,716	18,768	484,932
Additions	17	188	311	39	_	2,998	5,127	8,680
Transfer in/(out)	_	-	-	14,747	_	_	(14,747)	_
Disposals	(1,303)	-	(8)	(70,909)	(329)	(3,922)	-	(76,471)
Exchange adjustments	11	11	9	-	3	24	-	58
At 31 December 2023	19,513	3,400	10,254	361,066	6,002	7,816	9,148	417,199
Accumulated depreciation and impairme	nt:							
At 1 January 2022	9,079	1,409	6,621	289,613	5,006	3,313	-	315,041
Charge for the year	495	287	1,160	36,714	281	2,022	-	40,959
Written back on disposals	-	-	(30)	-	-	(629)	-	(659)
Exchange adjustments	103	48	39	-	3	34	-	227
At 31 December 2022	9,677	1,744	7,790	326,327	5,290	4,740	_	355,568
At 1 January 2023	9,677	1,744	7,790	326,327	5,290	4,740	-	355,568
Charge for the year	533	227	739	27,337	157	2,227	-	31,220
Impairment loss	-	-	-	15,526	-	-	9,002	24,528
Written back on disposals	(1,303)	-	(8)	(70,362)	(301)	(3,922)	-	(75,896)
Exchange adjustments	11	10	8	-	1	3	-	33
At 31 December 2023	8,918	1,981	8,529	298,828	5,147	3,048	9,002	335,453
Net book value:								
At 31 December 2022	11,111	1,457	2,152	90,862	1,038	3,976	18,768	129,364
At 31 December 2023	10,595	1,419	1,725	62,238	855	4,768	146	81,746

For the year ended 31 December 2023, impairment loss amounting to RMB24,528,000 (2022: Nil) was recognised in SEB segment relate to certain Energy Management Contract projects. The primary factors resulting in the impairment losses were due to the termination of the project, and evidence that indicate the carrying amounts was lower than their recoverable amounts. The impairment loss has been included in "Administrative and other operating expenses" in the consolidated income statement.

For the year ended 31 December 2023 (Expressed in RMB unless otherwise indicated)

# 11 PROPERTY, PLANT AND EQUIPMENT (Continued)

# (b) Right-of-use assets

The analysis of the net book value of right-of-use assets by class of underlying asset is as follows:

	31 December 2023 RMB'000	31 December 2022 RMB'000
Leasehold land and buildings, carried at depreciated cost	4,768	3,976

The analysis of expense items in relation to leases recognised in the income statement is as follows:

	2023 RMB'000	2022 RMB'000
Depreciation charge of right-of-use assets by class of underlying asset:  - Leasehold land and buildings	2,227	2,022
Interest on lease liabilities (Note 6(a)) Expense relating to short-term leases	139 7,882	57 10,995

During the year, additions to right-of-use assets were RMB2,998,000, which is comprised of leasehold buildings.

Details of total cash outflow for leases and the maturity analysis of lease liabilities are set out in notes 18(c) and 21, respectively.

For the year ended 31 December 2023 (Expressed in RMB unless otherwise indicated)

# 12 INTANGIBLE ASSETS

	Trade name RMB'000	Patents and technology know-how RMB'000	Service concession assets RMB'000	Total RMB'000
Cost:				
At 1 January 2022 Additions Disposals	4 - -	526,041 89,259 (6,394)	194,663 8,843 -	720,708 98,102 (6,394)
At 31 December 2022	4	608,906	203,506	812,416
At 1 January 2023 Additions Disposals	4 - -	608,906 98,125 (17,875)	203,506 10,503 -	812,416 108,628 (17,875)
At 31 December 2023	4	689,156	214,009	903,169
Accumulated amortisation:				
At 1 January 2022 Charge for the year Written back on disposals	- - -	164,030 66,748 (6,394)	23,451 5,974 -	187,481 72,722 (6,394)
At 31 December 2022	_	224,384	29,425	253,809
At 1 January 2023 Charge for the year Written back on disposals	- - -	224,384 76,362 (17,875)	29,425 6,235 -	253,809 82,597 (17,875)
At 31 December 2023	<del>-</del>	282,871	35,660	318,531
Net book value:				
At 31 December 2022	4	384,522	174,081	558,607
At 31 December 2023	4	406,285	178,349	584,638

The amortisation charge for the year is included in "Cost of sales" and "Administrative and other operating expenses" in the consolidated income statement.

For the year ended 31 December 2023 (Expressed in RMB unless otherwise indicated)

### 12 INTANGIBLE ASSETS (Continued)

The Group has entered into a service concession arrangement with certain government authorities in the PRC on a Build-operate-transfer ("BOT") basis in respect of its heating or power supplying service. Pursuant to the service concession arrangement contracts, the Group (i) is responsible for the construction of the underlying assets, and the acquisition of the related facilities and equipment; (ii) has the contractual obligations to maintain the infrastructure at a specified level of serviceability and also maintain the infrastructure to an acceptable level of working conditions before handing over the infrastructure to the grantors; and (iii) is entitled to operate the underlying assets upon completion for a specified concession period for 20 to 30 years by charging user or grantors of the public service. The Group will not hold any residual interest in the underlying assets upon expiration of the concession period. As such, the service concession arrangement contracts are accounted for as service concession arrangements and an intangible asset was recognised at an amount equal to the fair value of the consideration for provision of construction service upon initial recognition.

### 13 FINANCIAL ASSETS MEASURED AT AMORTISED COST

	2023 RMB'000	2022 RMB'000
Long-term receivables Less: current portion of long-term receivables	580,635 (236,839)	614,566 (204,178)
	343,796	410,388

At 31 December 2023, long-term receivables included receivables of Karamay construction project of RMB54,222,280 (2022: RMB54,222,280). Karamay construction project ("Karamay project") is a construction project entered into among Karamay Construction Management Co., Ltd. ("Karamay Construction"), THTF and Technovator Beijing in 2013. Pursuant to Karamay contract, Karamay Construction engaged THTF as the contractor to carry out the construction project with the finance and major equipment supply provided by Technovator Beijing. The estimated total financing provided by Technovator Beijing is approximately RMB180 million. Karamay Construction should repay Technovator Beijing by five annual instalments, with an investment return charged at 140% of the then prevailing lending interest rate in respect of loans for the same term as quoted by the People's Bank of China. Karamay Construction didn't grant any security to Technovator Beijing.

The remaining balance of long-term receivables mainly represent trade receivables of certain construction projects which are repayable by instalments over a 2 to 14 years period.

For the year ended 31 December 2023 (Expressed in RMB unless otherwise indicated)

# 14 INVESTMENTS IN SUBSIDIARIES

The following list contains the particulars of the Company's principal subsidiaries at 31 December 2023.

				Proportion of ownership interest			
Name of company	Place and date of incorporation/ establishment	Principal country of operation	Particulars of issued and fully paid up share/ registered capital	Group's effective interest	Held by the Company	Held by a subsidiary	Principal activity
Technovator Beijing	Beijing, PRC 7 August 2006	PRC	USD83,000,000	100%	100%	-	Design, manufacturing and marketing of building automation solutions
Tongfang Energy Saving	Beijing, PRC 21 June 2002	PRC	RMB231,812,167	100%	-	100%	Energy management services, marketing of heating power equipment
Tongfang Software	Beijing, PRC 22 November 2013	PRC	RMB10,000,000	100%	-	100%	Software development, technology development, marketing, service and consulting

All the above subsidiaries were established as limited liability companies in the PRC.

# 15 INVENTORIES

(a) Inventories in the statement of financial position comprise:

	31 December 2023 RMB'000	31 December 2022 RMB'000
Raw materials Work in progress Finished goods	401,357 10,920 870,404	386,526 17,225 787,438
	1,282,681	1,191,189

**(b)** The analysis of the amount of inventories recognised as an expense and included in the consolidated income statement is as follows:

	2023 RMB'000	2022 RMB'000
Carrying amount of inventories sold	1,488,376	1,262,497

For the year ended 31 December 2023 (Expressed in RMB unless otherwise indicated)

# 16 CONTRACT ASSETS AND CONTRACT LIABILITIES

# (a) Contract assets

	31 December 2023 RMB'000	31 December 2022 RMB'000
Contract assets		
Arising from performance under construction projects	976,224	842,869
Receivables from contracts with customers within the scope of HKFRS 15, which are included in "Trade and other receivables" (Note 17)	1,669,643	1,560,008

Typical payment terms which impact on the amount of contract assets recognised are as follows:

### Construction projects

The Group's construction projects include payment schedules which require stage payments over the construction period once milestones are reached. These payment schedules prevent the build-up of significant contract assets.

# (b) Contract liabilities

	31 December 2023 RMB'000	31 December 2022 RMB'000
Contract liabilities		
Construction projects Billings in advance of performance	73,582	107,880

For the year ended 31 December 2023 (Expressed in RMB unless otherwise indicated)

# 16 CONTRACT ASSETS AND CONTRACT LIABILITIES (Continued)

# (b) Contract liabilities (Continued)

Typical payment terms which impact on the amount of contract liabilities recognised are as follows:

### Construction projects

When the Group receives a deposit before the production activity commences this will give rise to contract liabilities at the start of a contract, until the revenue recognised on the project exceeds the amount of the deposit. The amount of deposit, if any, was negotiated on a case by case basis with customers.

### Movements in contract liabilities

	2023 RMB'000	2022 RMB'000
Balance at 1 January	107,880	117,700
Decrease in contract liabilities as a result of recognising revenue during the year that was included in the contract liabilities at the beginning of the period Increase in contract liabilities as a result of billing in advance of	(66,365)	(42,187)
construction activities	32,067	32,367
Balance at 31 December	73,582	107,880

The amount of contract liabilities expected to be recognised as income after more than one year is RMB31,299,000 (2022: RMB43,793,000).

For the year ended 31 December 2023 (Expressed in RMB unless otherwise indicated)

# 17 TRADE AND OTHER RECEIVABLES

	2023 RMB'000	2022 RMB'000
Trade debtors due from related parties Other trade debtors Bills receivable Less: Allowance for doubtful debts	273,971 1,547,848 30,061 (182,237)	368,896 1,340,669 4,303 (153,860)
Other receivables  - amounts due from related parties  - amounts due from third parties  Less: Allowance for doubtful debts	1,669,643 1,697 89,656 (12,826)	1,560,008 3,737 81,516 (8,726)
	1,748,170	1,636,535

All of the trade and other receivables are expected to be recovered or recognised as expense within one year.

### Ageing analysis

Included in trade and other receivables are trade debtors and bills receivable (net of allowance for doubtful debts) with the following ageing analysis as of the end of the reporting period:

	2023 RMB'000	2022 RMB'000
Current	1,618,425	1,511,748
Less than 1 month past due More than 1 month but less than 3 months past due More than 3 months but less than 12 months past due More than 12 months past due	5,368 6,131 25,729 13,990	5,842 6,538 26,811 9,069
	51,218	48,260
	1,669,643	1,560,008

Trade debtors and bills receivable are due within 1–180 days from the date of billing. Further details of the Group's credit policy are set out in note 25(a).

# 18 CASH AND CASH EQUIVALENTS

# (a) Cash and cash equivalents comprise:

	2023 RMB'000	2022 RMB'000
Deposit with banks and other financial institutions Cash at bank and in hand	8,535 354,783	7,228 346,812
Cash and cash equivalents in the consolidated statement of financial position	363,318	354,040
Restricted deposit	(8,535)	(7,228)
Cash and cash equivalents in the consolidated cash flow statement	354,783	346,812

# (b) Reconciliation of liabilities arising from financing activities

	Loans and borrowings RMB'000 (Note 20)	Lease liabilities RMB'000 (Note 21)	Total RMB'000
At 1 January 2022	99,388	2,486	101,874
Changes from financing cash flows:			
Proceeds from loans and borrowings Repayment of loans and borrowings Capital element of lease rentals paid Interest element of lease rentals paid Other borrowing costs paid	190,414 (99,288) - - (6,720)	- (2,115) (57) -	190,414 (99,288) (2,115) (57) (6,720)
Total changes from financing cash flows	84,406	(2,172)	82,234
Other changes:			
Increase in lease liabilities from entering into new			
leases during the year Interest expenses	6,630	1,422 36	1,422 6,666
ппатем ехрапово	0,030	30	0,000
Total other changes	6,630	1,458	8,088
At 31 December 2022	190,424	1,772	192,196

# 18 CASH AND CASH EQUIVALENTS (Continued)

# (b) Reconciliation of liabilities arising from financing activities (Continued)

	Loans and borrowings RMB'000 (Note 20)	Lease liabilities RMB'000 (Note 21)	Total RMB'000
At 1 January 2023	190,424	1,772	192,196
Changes from financing cash flows:			
Proceeds from loans and borrowings	264,528	_	264,528
Repayment of loans and borrowings	(236,186)	-	(236,186)
Capital element of lease rentals paid	_	(2,420)	(2,420)
Interest element of lease rentals paid	-	(139)	(139)
Other borrowing costs paid	(8,114)	-	(8,114)
Total changes from financing cash flows	20,228	(2,559)	17,669
Other changes:			
Increase in lease liabilities from entering into new			
leases during the year	_	3,184	3,184
Bank loans arising from supplier finance			
arrangement (Note 20(d))	72,379	_	72,379
Interest expenses	8,315	169	8,484
Others	(5,500)	_	(5,500)
Total other changes	75,194	3,353	78,547
At 31 December 2023	285,846	2,566	288,412

# (c) Total cash outflow for leases

Amounts included in the cash flow statement for leases comprise the following:

	2023 RMB'000	2022 RMB'000
Within operating cash flows Within financing cash flows	7,882 2,420	10,995 2,115
	10,302	13,110

These amounts relate to the following:

	2023 RMB'000	2022 RMB'000
Leasehold land and buildings	10,302	13,110

For the year ended 31 December 2023 (Expressed in RMB unless otherwise indicated)

# 19 TRADE AND OTHER PAYABLES

	2023 RMB'000	2022 RMB'000
Trade and bills payables due to related parties Other trade and bills payables	100,601 1,942,390	92,939 1,593,442
	2,042,991	1,686,381
Other payables and accruals  – amounts due to related parties  – amounts due to third parties	21,383 158,604	7,994 229,871
Financial liabilities measured at amortised cost	2,222,978	1,924,246

All of the above balances are expected to be settled within one year or are repayable on demand. Included in trade and other payables are trade and bills payables with the following ageing analysis as of the end of reporting period:

	2023 RMB'000	2022 RMB'000
By date of invoice:		
Within 3 months More than 3 months but within 6 months More than 6 months but within 12 months More than 12 months	1,393,654 79,559 83,810 485,968	1,202,994 65,283 90,872 327,232
	2,042,991	1,686,381

For the year ended 31 December 2023 (Expressed in RMB unless otherwise indicated)

### 20 LOANS AND BORROWINGS

(a) The analysis of carrying amount of loans and borrowings is as follows:

	2023 RMB'000	2022 RMB'000
Bank loans  - unsecured and unguaranteed  - guaranteed	276,846 9,000	180,424 10,000
	285,846	190,424

**(b)** At the end of reporting period, loans and borrowings were repayable as follows:

	2023 RMB'000	2022 RMB'000
Within 1 year or on demand After 1 year but within 3 years	275,846 10,000	190,424

(c) The amounts of banking facilities and the utilisation at the end of reporting period are set out as follows:

	2023 RMB'000	2022 RMB'000
Unsecured banking facilities	1,010,000	700,000

At 31 December 2023, the facilities were utilised to the extent of RMB285,846,000 (2022: RMB190,424,000).

At 31 December 2023, none of the Group's banking facilities are subject to the fulfilment of covenants.

**(d)** Bank loans arising from supplier finance arrangements:

As included in unsecured and unguaranteed bank loans, RMB72,379,000 mainly represents supplier finance arrangements.

The Group has entered into certain reverse factoring arrangements with banks, under which the Group obtained extended credit in respect of the invoice amounts owed to certain suppliers.

In the consolidated statement of financial position, the Group has presented payables to the banks under these arrangements as "Loans and borrowings", having compared the nature and function of such liabilities with trade payables to suppliers. In the consolidated cash flow statement, payments to the banks are included within financing cash flows based on the nature of the arrangements, and payments to the suppliers by the banks amounting to RMB72,379,000 are non-cash transactions.

For the year ended 31 December 2023 (Expressed in RMB unless otherwise indicated)

# 21 LEASE LIABILITIES

At 31 December 2023, the lease liabilities were repayable as follows:

	2023 RMB'000	2022 RMB'000
Within 1 year After 1 year but within 2 years	1,934 632	926 846
	2,566	1,772

# 22 INCOME TAX IN THE STATEMENT OF FINANCIAL POSITION

# (a) Deferred tax assets and liabilities recognised

The components of deferred tax (assets)/liabilities recognised in the consolidated statement of financial position and movements during the year are as follows:

	Credit loss allowance and impairment loss RMB'000	Receipts by instalment RMB'000	Right-of- use assets RMB'000	Lease liabilities RMB'000	Total RMB'000
At 1 January 2022 (Credited)/charged to the consolidated income statement	(33,975)	27,259	549	(549)	(6,716)
(Note 7(a))	(5,314)	(1,576)	(234)	234	(6,890)
At 31 December 2022	(39,289)	25,683	315	(315)	(13,606)
At 1 January 2023 (Credited)/charged to the consolidated income statement (Note 7(a))	(39,289)	25,683	315 256	(315)	(13,606)
At 31 December 2023	(47,750)	22,389	571	(571)	(25,361)

	2023 RMB'000	2022 RMB'000
Represented by:		
Deferred tax assets	(47,750)	(39,289)
Deferred tax liabilities	22,389	25,683
	(25,361)	(13,606)

For the year ended 31 December 2023 (Expressed in RMB unless otherwise indicated)

# 22 INCOME TAX IN THE STATEMENT OF FINANCIAL POSITION (Continued)

### (b) Deferred tax assets not recognised

At 31 December 2023, in accordance with the accounting policy set out in note 2(r), the Company did not recognise deferred tax assets in respect of unused tax losses of RMB231,647,610 (2022: RMB219,107,000) and the Group did not recognise deferred tax assets in respect of unused tax losses of RMB357,206,673 (2022: RMB243,585,000), as it is not probable that future taxable profits against which the losses can be utilised will be available to the relevant tax entities. The tax losses of the Company do not expire under tax legislation. The remaining unrecognised tax losses of RMB121,706,988 will not expire until after 2024.

### (c) Deferred tax liabilities not recognised

At 31 December 2023, no deferred tax liability was recognised on the taxable temporary differences in respect of the tax that would be payable on the distribution of the undistributed profits of certain subsidiaries of the Company amounting RMB1,682,969,000 (2022: RMB1,772,180,000), as the Group controls the dividend policy of these subsidiaries and it has been determined that it is probable that such profits will not be distributed in the foreseeable future.

According to the CIT Law and its implementation rules, non-PRC-resident enterprises are levied withholding tax at 10%, subject to any double tax treaty relief, on dividends from their PRC-resident investees for earnings accumulated beginning on 1 January 2008. According to the double tax treaty between the PRC and Singapore, the dividend withholding tax rate could be reduced to 5% provided that a Singapore parent company is the "beneficial owner" and holds directly at least 25% of the equity interest of a PRC company. Distributions of earnings generated prior to 1 January 2008 are exempt from such withholding tax.

### 23 DEFERRED INCOME

Deferred income of the Group mainly represents subsidies relating to the construction of property, plant and equipment, which would be recognised in other revenue on a straight-line basis over the expected useful life of the relevant assets.

For the year ended 31 December 2023 (Expressed in RMB unless otherwise indicated)

# 24 CAPITAL, RESERVES AND DIVIDENDS

### (a) Movements in components of equity

The reconciliation between the opening and closing balances of each component of the Group's consolidated equity is set out in the consolidated statement of changes in equity.

Details of the changes in the Company's individual components of equity between the beginning and the end of the year are set out below:

	Share capital RMB'000 Note 24(c)	Translation reserve RMB'000 Note 24(d)(ii)	Retained profits RMB'000	Total equity RMB'000
At 1 January 2022 Loss for the year Other comprehensive income	1,189,968 - -	30,745 - 148,771	395,306 (11,212) -	1,616,019 (11,212) 148,771
At 31 December 2022	1,189,968	179,516	384,094	1,753,578

	Share capital RMB'000 Note 24(c)	Translation reserve RMB'000 Note 24(d)(ii)	Retained profits RMB'000	Total equity RMB'000
At 1 January 2023 Loss for the year Other comprehensive income	1,189,968 - -	179,516 - 29,688	384,094 (12,533) -	1,753,578 (12,533) 29,688
At 31 December 2023	1,189,968	209,204	371,561	1,770,733

### (b) Dividends

There were no dividends payable to equity shareholders attributable to the previous financial year, and no dividends were approved and paid during 2023 and 2022.

### (c) Share capital

	202 Number of shares	3 Amounts RMB'000	202 Number of shares	Amounts RMB'000
Ordinary shares issued and fully paid: At 1 January Shares repurchased and cancelled	782,192,189 -	1,189,968 -	782,192,189 –	1,189,968 -
At 31 December	782,192,189	1,189,968	782,192,189	1,189,968

The holders of ordinary shares are entitled to receive dividends as declared from time to time and are entitled to one vote per share at meetings of the Company. All ordinary shares rank equally with regard to the Company's residual assets.

(i) There were no shares issued by the Company during 2023 and 2022.

For the year ended 31 December 2023 (Expressed in RMB unless otherwise indicated)

# 24 CAPITAL, RESERVES AND DIVIDENDS (Continued)

### (d) Nature and purpose of reserves

### (i) Statutory reserves

Transfers from retained profits to statutory reserves are made in accordance with the relevant PRC rules and regulations and the articles of association of the Company's PRC subsidiaries and were approved by the respective board of directors.

The subsidiaries in the PRC are required to appropriate 10% of its after-tax profit, as determined in accordance with the PRC accounting rules and regulations, to the general reserve fund until the statutory reserve balance reaches 50% of the registered capital. The transfer to this reserve must be made before distribution of a dividend to equity owners.

The statutory reserve can be utilised to offset prior year's losses or converted into capital of the subsidiary.

### (ii) Translation reserve

The translation reserve comprises all foreign exchange differences arising from the translation of the financial statements of foreign operations. The reserve is dealt with in accordance with the accounting policies set out in note 2(u).

### (iii) Other reserves

Other reserves are resulted from transactions with equity holders in their capacity as equity holders. The balance comprises capital reserve movements arising from difference between fair value of consideration paid and the net assets acquired in a business combination under common control or the amount by which the non-controlling interests are adjusted to reflect the changes in its interests in the subsidiary.

# (iv) Distributable reserves

At 31 December 2023, the aggregate amount of reserves available for distribution to equity shareholders of the Company was RMB371,561,000 (2022: RMB384,094,000).

### (v) Special reserves

According to relevant PRC rules and regulations, the Group is required to transfer an amount to specific reserve for the safety production fund based on the contract amount. The amount of safety production fund utilised would be transferred from the specific reserve back to retained profits.

For the year ended 31 December 2023 (Expressed in RMB unless otherwise indicated)

### 25 FINANCIAL RISK MANAGEMENT AND FAIR VALUES

Exposure to credit, liquidity, interest rate and currency risks arises in the normal course of the Group's business. The Group's exposure to these risks and the financial risk management policies and practices used by the Group to manage these risks are described below.

### (a) Credit risk

Credit risk refers to the risk that a counterparty will default on its contractual obligations resulting in a financial loss to the Group. The Group's credit risk is primarily attributable to trade and other receivables and contract assets. Management has a credit policy in place and the exposure to credit risk is monitored on an ongoing basis. Credit evaluations are performed on all customers requiring credit over a certain amount. The Group does not require collateral in respect of financial assets.

In respect of trade and other receivables and contract assets, individual credit evaluations are performed on all customers requiring credit over a certain amount. These evaluations focus on the customer's past history of making payments when due and current ability to pay, and may take into account information specific to the customer as well as pertaining to the economic environment in which the customer operates. The Group requires certain customers to pay deposits upfront and the remaining trade receivables are due within 1-180 days from the date of billing. Normally, the Group does not obtain collateral from customers.

The Group has no significant concentration of credit risk in industries or countries in which the customers operate. Significant concentrations of credit risk primarily arise when the Group has significant exposure to individual customers. At 31 December 2023, 4.6% (2022: 2.1%) and 11% (2022: 7.2%) of the total trade and other receivables and contract assets was due from the Group's largest customer and the five largest customers respectively.

The Group measures loss allowances for trade receivables and contract assets at an amount equal to lifetime ECLs, which is calculated using a provision matrix. As the Group's historical credit loss experience does not indicate significantly different loss patterns for different customer segments, the loss allowance based on past due status is not further distinguished between the Group's different customer bases.

# 25 FINANCIAL RISK MANAGEMENT AND FAIR VALUES (Continued)

### (a) Credit risk (Continued)

The following table provides information about the Group's exposure to credit risk and ECLs for trade receivables and contract assets:

	2023			
	Expected loss rate %	Gross carrying amount RMB'000	Loss allowance RMB'000	
Current (not past due) Less than 1 year past due More than 1 year but less than 2 years past due More than 2 years but less than 3 years past due More than 3 years past due	1.89% 24.00% 62.00% 87.00% 99.83%	2,614,101 48,985 29,326 20,377 118,724	(49,514) (11,756) (18,182) (17,728) (118,527)	
		2,831,513	(215,707)	

	2022		
	Expected	Gross carrying	Loss
	loss rate	amount	allowance
	%	RMB'000	RMB'000
Current (not past due) Less than 1 year past due More than 1 year but less than 2 years past due More than 2 years but less than 3 years past due More than 3 years past due	1.00%	2,374,055	(23,740)
	10.00%	43,546	(4,355)
	65.00%	22,767	(14,799)
	88.00%	3,187	(2,805)
	99.39%	117,393	(116,675)
		2,560,948	(162,374)

Movement in the loss allowance account in respect of trade receivables and contract assets during the year is as follows:

	2023 RMB'000	2022 RMB'000
Balance at 1 January	162,374	143,938
Amounts written-off during the year Impairment losses recognised during the year	53,333	(35,220) 53,656
Balance at 31 December	215,707	162,374

The following significant changes in the gross carrying amounts of trade receivables and contract assets contributed to the increase in the loss allowance:

- origination of new trade receivables net of those settled resulted in an increase in loss allowance of RMB33,175,000; and
- increase in the gross carrying amounts of trade receivables past due over 2 years but less than 3 years, resulted in an increase in loss allowance of RMB14,923,000.

For the year ended 31 December 2023 (Expressed in RMB unless otherwise indicated)

# 25 FINANCIAL RISK MANAGEMENT AND FAIR VALUES (Continued)

# (b) Liquidity risk

The Group's policy is to regularly monitor its liquidity requirements and its compliance with lending covenants of each company, to ensure that it maintains sufficient reserves of cash and adequate committed lines of funding from major financial institutions to meet its liquidity requirements in the short and longer term.

The following table details the remaining contractual maturities at the end of reporting periods of the Group's non-derivative financial liabilities, which are based on contractual undiscounted cash flows (including interest payments computed using contractual rates or, if floating, based on rates current at the end of reporting period) and the earliest date the Group can be required to pay:

	Co	2023 Contractual undiscounted cash flow			
	Within 1 year or on demand RMB'000	More than 1 year but less than 2 years RMB'000	More than 2 years but less than 3 years RMB'000	Total RMB'000	Balance sheet carrying amount RMB'000
Trade and other payables measured					
at amortised costs	2,222,978	-	-	2,222,978	2,222,978
Loans and borrowings	277,872	-	11,029	288,901	285,846
Lease liabilities	2,009	645	_	2,654	2,566
	2,502,859	645	11,029	2,514,533	2,511,390

	С		22 counted cash flow	N	
	Within 1 year or on demand RMB'000	More than 1 year but less than 2 years RMB'000	More than 2 years but less than 3 years RMB'000	Total RMB'000	Balance sheet carrying amount RMB'000
Trade and other payables measured at					
amortised costs	1,924,246	_	_	1,924,246	1,924,246
Loans and borrowings	192,638	_	_	192,638	190,424
Lease liabilities	1,036	445	445	1,926	1,772
	2,117,920	445	445	2,118,810	2,116,442

For the year ended 31 December 2023 (Expressed in RMB unless otherwise indicated)

# 25 FINANCIAL RISK MANAGEMENT AND FAIR VALUES (Continued)

### (c) Interest rate risk

Interest rate risk is the risk that the fair value or future cash flows of a financial instrument will fluctuate because of changes in market interest rates. The Group's interest rate risk arises primarily from interest bearing long-term receivables, loans and borrowings that expose the Group to cash flow interest rate risk and fixed rates that expose the Group to fair value interest rate risk. The Group's interest rate profile as monitored by management is set out in (i) below.

### (i) Interest rate profile

The following table, as reported to the management of the Group, details the interest rate risk profile of the Group's borrowings at the end of the reporting period:

	Notional amount	
	2023	2022
	RMB'000	RMB'000
Fixed rate borrowings:		
Lease liabilities	2,566	1,772
Bank loans	146,946	118,014
	149,512	119,786
Variable rate borrowings:		
Bank loans	138,900	72,410
Less: interest bearing long-term receivables	54,222	54,222
	84,678	18,188

### (ii) Sensitivity analysis

At 31 December 2023, it is estimated that a general increase/decrease of 100 basis points in interest rates, with all other variables held constant, would have decreased/increased the Group's profit after tax and retained profits by approximately RMB710,000 (2022: decreased/increased RMB155,000).

The sensitivity analysis above relates to the exposure to cash flow interest rate risk arising from floating rate non-derivative instruments held by the Group at the end of the reporting period, and the impact on the Group's profit after tax (and retained profits) is estimated as an annualised impact on interest exposure or income of such a change in interest rates. The analysis is performed on the same basis for 2022.

# 25 FINANCIAL RISK MANAGEMENT AND FAIR VALUES (Continued)

### (d) Currency risk

The Group is exposed to currency risk primarily through sales and purchases which give rise to receivables, payables and cash balances that are denominated in a foreign currency, i.e. a currency other than the functional currency of the operations to which the transactions related. The currencies giving rise to this risk are primarily Singapore Dollars, Canadian Dollars, United States Dollars and Hong Kong Dollars.

### (i) Exposure to currency risk

The following table details the Group's exposure at the end of the reporting period to currency risk arising from recognised assets or liabilities denominated in a currency other than the functional currency of the entity to which they relate. For presentation purposes, the amounts of the exposure are shown in RMB translated using the spot rate at the year end date. Differences resulting from the translation of the financial statements of foreign operations into the Group's presentation currency are excluded.

	2023 Exposure to foreign currencies (expressed in RMB)		ies (expressed
	Singapore Dollars RMB'000	Canadian Dollars RMB'000	United States Dollars RMB'000
Trade and other receivables Cash and cash equivalents Trade and other payables	349 1,234 (1,047)	18,459 1,335 -	2,265 (1,893)
Net exposure arising from recognised assets and liabilities	536	19,794	372

	2022 Exposure to foreign currencies (expressed in RMB)		
	Singapore	United States	Hong Kong
	Dollars	Dollars	Dollars
	RMB'000	RMB'000	RMB'000
Trade and other receivables Cash and cash equivalents Trade and other payables	351	20,964	-
	1,171	-	1,960
	(1,045)	-	(1,866)
Net exposure arising from recognised assets and liabilities	477	20,964	94

For the year ended 31 December 2023 (Expressed in RMB unless otherwise indicated)

# 25 FINANCIAL RISK MANAGEMENT AND FAIR VALUES (Continued)

### (d) Currency risk (Continued)

### (ii) Sensitivity analysis

The following table indicates the instantaneous change in the Group's profit after tax (and retained profits) that would arise if foreign exchange rates to which the Group has significant exposure at the end of reporting period had changed at that date, assuming all other risk variables remained constant.

	Increase/ (decrease) in foreign exchange rates	Effect on profit after tax and retained profits RMB'000	20 Increase/ (decrease) in foreign exchange rates	Effect on profit after tax and retained profits RMB'000
Singapore Dollars	5%	22	5%	20
	(5)%	(22)	(5)%	(20)
United States Dollars	5%	838	5%	891
	(5)%	(838)	(5)%	(891)
Hong Kong Dollars	5%	15	5%	4
	(5)%	(15)	(5)%	(4)

Results of the analysis as presented in the above table represent an aggregation of the instantaneous effects on each of the Group's entities' profit after tax and retained profits measured in the respective functional currencies, translated into RMB at the exchange rate ruling at the end of reporting period for presentation purposes.

The sensitivity analysis assumes that the change in foreign exchange rates had been applied to remeasure those financial instruments held by the Group which expose the Group to foreign currency risk at the end of reporting period, including inter-company payables and receivables within the Group which are denominated in a currency other than the functional currencies of the lender or the borrower. The analysis excludes differences that would result from the translation of the financial statements of foreign operations into the Group's presentation currency. The analysis is performed on the same basis for 2022.

### (e) Fair values

### (i) Financial assets and liabilities measured at fair value

There were no financial instruments measured at fair value at the end of the reporting periods.

### (ii) Fair values of financial instruments carried at other than fair value

The carrying amounts of the Group's financial instruments carried at cost or amortised cost are not materially different from their fair value at 31 December 2023.

For the year ended 31 December 2023 (Expressed in RMB unless otherwise indicated)

# **26 COMMITMENTS**

Commitments outstanding at 31 December 2023 not provided for in the financial statements were as follows:

	2023 RMB'000	2022 RMB'000
Contracted for	198,508	214,564

# 27 MATERIAL RELATED PARTY TRANSACTIONS

### (a) Name and relationship with related parties

During the years ended 31 December 2023 and 2022, transactions with the following parties are considered as related party transactions:

### Name of parties

THTF\* (同方股份有限公司)

Tongfang Kawasaki Advanced Energy-saving Machine Co., Ltd.\* (同方節能裝備有限公司)

Tsinghua Tongfang Artificial Environment Co., Ltd. \* ("Tongfang Artificial") (同方人工環境有限公司)

Biyang Tongfang Thermal Power Co., Ltd.\* (泌陽同方熱力有限公司)

Beijing Tongfang Property Management Co., Ltd.\* (北京同方物業管理有限公司)

NUCTECH Co., Ltd.\* (同方威視技術股份有限公司)

Tongfang Technology Park Co., Ltd.\* (同方科技園有限公司)

Guangdong Tongfang Lighting Co., Ltd.\* (廣東同方照明有限公司)

Wuxi Tongfang Artificial Environment Co., Ltd.\* (無錫同方人工環境有限公司)

Tongfang Energy Technology Development Co., Ltd.\* (同方能源科技發展有限公司)

Tongfang Ruian Technology Co., Ltd.\* (同方鋭安科技有限公司)

Beijing Yirenyiben Information Technology Co., Ltd.\* (北京壹人壹本信息科技有限公司)

Beijing Tongfang Lingxun Technology Co., Ltd.\* (北京同方淩訊科技有限公司)

Yangxin Tongfang Thermal Power Co., Ltd.\* (陽信同方熱力有限公司)

Tongfang Computer (Suzhou) Co., Ltd.\* (同方計算機 (蘇州) 有限公司)

Beijing Tongfang Clean Technology Co., Ltd.\* (北京同方潔淨技術有限公司)

Tongfang Youyun (Beijing) Technology Co., Ltd.\* (同方有雲 (北京) 科技有限公司)

Tongfang (Chengdu) Intelligent Industrial Development Co., Ltd.\* (同方(成都)智慧產業發展有限公司)

Beijing Boruisai Science & Technology Co., Ltd.\* (北京博瑞塞科技有限責任公司)

THTF is the controlling shareholder of the Company, incorporated in the PRC and produces financial statements available for public use. Other related parties listed above are subsidiaries of THTF or CNNC.

<sup>\*</sup> The official name of these entities is in Chinese. The English translation of the name is for reference only.

For the year ended 31 December 2023 (Expressed in RMB unless otherwise indicated)

# 27 MATERIAL RELATED PARTY TRANSACTIONS (Continued)

# (b) Material related party transactions

Particulars of material related party transactions during the years ended 31 December 2023 and 2022 are as follows:

	2023 RMB'000	2022 RMB'000
Sales to THTF and its subsidiaries	139,922	226,532
Purchases from THTF and its subsidiaries	119,592	95,228
Receipt for miscellaneous products and services from THTF and		
its subsidiaries	16,296	28,024
Payments transferred by THTF to the Group	681,421	886,303
Payments transferred by the Group to THTF	371,172	582,355
Sales to CNNC and its subsidiaries	77,448	10,775
Purchases from CNNC and its subsidiaries	919	3,376

Other than the above related party transactions, certain trademarks are used by the Group in the PRC licensed by THTF at nil consideration.

# (c) Amounts due from/(to) related parties

At 31 December 2023 and 2022, the Group had the following material related party balances:

	2023 RMB'000	2022 RMB'000
Trade and other receivables due from THTF and its subsidiaries Trade and other payables due to THTF and its subsidiaries Trade and other receivables due from CNNC and its subsidiaries Trade and other payables due to CNNC and its subsidiaries	250,176 (121,589) 25,492 (395)	363,530 (98,936) 9,103 (1,997)

For the year ended 31 December 2023 (Expressed in RMB unless otherwise indicated)

# 27 MATERIAL RELATED PARTY TRANSACTIONS (Continued)

### (d) Key management personnel remuneration

Remuneration for key management personnel of the Group, including amounts paid to the Company's executive directors as disclosed in note 8 and certain of the highest paid employees as disclosed in note 9, is as follows:

	2023 RMB'000	2022 RMB'000
Short-term employee benefits	2,182	2,473

Total remuneration was included in "staff costs" (see note 6(b)).

(e) The related party transactions in respect of sales, purchases, payments transferred by THTF to the Group, payments transferred by the Group to THTF, and receipts of miscellaneous products and services above constitute continuing connected transactions as defined in Chapter 14A of the Listing Rules. The disclosures required by Chapter 14A of the Listing Rules are provided in the reports of the directors. The related party transaction in respect of financial assistance received from THTF constitutes a continuing connected transaction as defined in Chapter 14A of the Listing Rules, however, they are exempt from the disclosure requirements in Chapter 14A of the Listing Rules.

### (f) Transactions with other state-controlled entities in the PRC

The controlling shareholder of the Company, THTF, is a state-controlled enterprise controlled by the PRC government. Apart from transactions with THTF and its subsidiaries and associate which were disclosed in note 27(a) above, the Group also has transactions with other state-controlled entities, included but not limited to the following:

- sales of products and provision of services;
- purchase of materials; and
- bank deposits and borrowings.

For the year ended 31 December 2023 (Expressed in RMB unless otherwise indicated)

# 28 COMPANY-LEVEL STATEMENT OF FINANCIAL POSITION

Note	31 December 2023 RMB'000	31 December 2022 RMB'000
Non-current assets Property, plant and equipment Intangible assets	983	1,427
Investments in subsidiaries	1,760,408	1,731,054
Current assets Trade and other receivables Cash and cash equivalents	411 32,126 32,537	1,376 40,505 41,881
Current liabilities Trade and other payables Lease liabilities	22,319 439	19,538 404
	22,758	19,942
Net current assets	9,779	21,939
Total assets less current liabilities	1,771,174	1,754,424
Non – current liabilities Lease liabilities	441	846
	441	846
NET ASSETS	1,770,733	1,753,578
CAPITAL AND RESERVES 24		
Share capital Reserves	1,189,968 580,765	1,189,968 563,610
TOTAL EQUITY	1,770,733	1,753,578

Approved and authorised for issue by the board of directors on 28 March 2024.

	)	
Zhao Xiaobo	)	Directors
Wang Zhiqiang	)	
	)	

For the year ended 31 December 2023 (Expressed in RMB unless otherwise indicated)

### 29 ACCOUNTING ESTIMATES AND JUDGEMENTS

### Key sources of estimation uncertainty

The Group believes the following critical accounting policies involve the significant judgements and estimates used in the preparation of the financial statements.

Information about assumptions and estimation uncertainties that may have a significant risk of resulting in a material adjustment in the year ending 31 December 2023 are included in the following notes:

### (i) Construction projects

As explained in policy note 2(t), revenue from construction projects are recognised over time. Such revenue and profit recognition on uncompleted projects is dependent on estimating the total outcome of the project, as well as the work done to date. Based on the Group's recent experience and the nature of the manufacturing and construction activities undertaken by the Group, the Group has made estimates of the point at which it considered the work was sufficiently advanced such that the outcome of the contract can be reasonably measured. Until this point is reached the related contract assets disclosed in note 16 do not include profit which the Group might eventually realise from the work done to date. In addition, actual outcomes in terms of total cost or revenue may be higher or lower than estimated at the end of the reporting period, which would affect the revenue and profit recognised in future years as an adjustment to the amounts recorded to date.

### (ii) Valuation of contract assets and trade receivables

The management measures loss allowances on contract assets and trade receivables at amounts equal to lifetime ECL using a provision matrix which involved significant management judgement in estimating loss rate and adjusting factors that are specific to the debtors and an assessment of both the current and forecast industries in which they operate at the reporting date.

### (iii) Impairment losses of non-current assets

In considering the impairment losses that may be required for certain of the Group's assets which include property, plant and equipment, lease prepayments and intangible assets, recoverable amount of the asset needs to be determined. The recoverable amount is the greater of the fair value less costs to sell and the value in use. It is difficult to precisely estimate selling price because quoted market prices for these assets may not be readily available. In determining the value in use, expected cash flow generated by the asset are discounted to their present value, which requires significant judgment relating to items such as level of revenue and amount of operating costs. The Group uses all readily available information in determining an amount that is reasonable approximation of recoverable amount, including estimates based on reasonable and supportable assumptions and projections of items such as revenue and amount of operating costs.

For the year ended 31 December 2023 (Expressed in RMB unless otherwise indicated)

# 29 ACCOUNTING ESTIMATES AND JUDGEMENTS (Continued)

Information about other judgements made and estimates applied are included in the following notes:

### (i) Net realisable value of inventories

Net realisable value of inventories is the estimated selling price in the ordinary course of business, less estimated costs of completion and distribution expenses. These estimates are based on the current market condition and historical experience of selling products of similar nature. It could change significantly as a result of competitor actions in response to changes in market conditions. Management reassesses these estimations at the end of the reporting period to ensure inventory is shown at the lower of cost and net realisable value.

### (ii) Depreciation

Items of property, plant and equipment are depreciated on a straight-line basis over the estimated useful lives of the assets, after taking into account the estimated residual value. The management reviews the estimated useful lives of the assets regularly in order to determine the amount of depreciation expense to be recorded during any reporting period. The useful lives are based on the Group's historical experience with similar assets and taking into account anticipated technological changes. The depreciation expense for future periods is adjusted if there are significant changes from previous estimates.

### (iii) Income tax

Determining income tax provisions involves judgement on the future tax treatment of certain transactions. The management carefully evaluates tax implications of transactions and tax provisions are set up accordingly. The tax treatment of these transactions is reconsidered periodically to take into account all changes in tax legislations. Deferred tax assets are recognised for deductible temporary differences and unused tax losses. As those deferred tax assets can only be recognised to the extent that it is probable that future taxable profit will be available against which they can be utilised, management's judgement is required to assess the probability of future taxable profits. Management's assessment is constantly reviewed and additional deferred tax assets are recognised if it becomes probable that future taxable profits will allow the deferred tax assets to be recovered.

Deferred tax liability was not recognised in respect of the withholding income tax that would be payable on the distribution of retained profits of the Company's subsidiaries as the Company considers that it is probable that such profits will not be distributed in the foreseeable future. Any changes in dividend policy may result in the recognition of the related deferred tax liabilities.

### (iv) Development costs

Critical judgement by the Group's management is applied when deciding whether the recognition requirements for development costs have been met. This is necessary as the economic success of any product development is uncertain and may be subject to future technical problems at the time of recognition. Judgements are based on the best information available at the end of the reporting period. In addition, all internal activities related to the research and development of new products is continuously monitored by the Group management.

For the year ended 31 December 2023 (Expressed in RMB unless otherwise indicated)

# 30 POSSIBLE IMPACT OF AMENDMENTS, NEW STANDARDS AND INTERPRETATIONS ISSUED BUT NOT YET EFFECTIVE DURING THE YEAR ENDED 31 DECEMBER 2023

Up to the date of issue of these financial statements, the HKICPA has issued a number of new or amended standards, which are not yet effective for the year ended 31 December 2023 and which have not been adopted in these financial statements. These developments include the following which may be relevant to the Group.

	Effective for accounting periods beginning on or after
Amendments to HKAS 1, Presentation of financial statements:  Classification of liabilities as current or non-current ("2020 amendments")	1 January 2024
Amendments to HKAS 1, Presentation of financial statements: Non-current liabilities with covenants ("2022 amendments")	1 January 2024
Amendments to HKFRS 16, Leases: Lease liability in a sale and leaseback	1 January 2024
Amendments to HKAS 7, Statement of cash flows and HKFRS 7, Financial Instruments: Disclosures: Supplier finance arrangements	1 January 2024
Amendments to HKAS 12, Income taxes: Deferred tax related to assets and liabilities arising from a single transaction	1 January 2024

The Group is in the process of making an assessment of what the impact of these developments is expected to be in the period of initial application. So far it has concluded that the adoption of them is unlikely to have a significant impact on the consolidated financial statements.